





REGULAR SEASON WEEK FIVE HOUSTON TEXANS AT MINNESOTA VIKINGS U.S. BANK STADIUM • 10/9/16





NEWS RELEASE

U.S. BANK STADIUM INAUGURAL SEASON

9520 VIKING DRIVE, EDEN PRAIRIE, MN 55344 • VIKINGS.COM

WEEK 5 - HOUSTON TEXANS AT MINNESOTA VIKINGS

SUNDAY, OCTOBER 9, 2016 - U.S. BANK STADIUM - NOON CT - CBS

2016 VIKINGS SCHEDULE PRESEASON (4-0)

Date		Opponent	Time (CT)	TV/Result	
	8/12 (Fri.)	at Cincinnati	6:30 p.m.	W, 17-16	
	8/18 (Thurs.)	at Seattle	9:00 p.m.	W, 18-11	
	8/28 (Sun.)	SAN DIEGO	Noon	W, 23-10	
	9/1 (Thurs.)	LOS ANGELES	7:00 p.m.	W, 27-25	
	REGULAR SEASON (4-0)				
	Date	Opponent	Time (CT)	TV/Result	
	9/11 (Sun.)	at Tennessee	Noon	W, 25-16	
	9/18 (Sun.)	GREEN BAY	7:30 p.m.	W, 17-14	

9/25 (Sun.)	at Carolina	Noon	W, 22-10
10/3 (Mon.)	NEW YORK GIANTS	7:30 p.m.	W, 24-10
10/9 (Sun.)	HOUSTON	Noon	CBS
10/16 (Sun.)	BYE WEEK		
10/23 (Sun.)	at Philadelphia	Noon*	FOX
10/31 (Mon.)	at Chicago	7:30 p.m.	ESPN
11/6 (Sun.)	DETROIT	Noon*	FOX
11/13 (Sun.)	at Washington	Noon*	FOX
11/20 (Sun.)	ARIZONA	Noon*	FOX
11/24 (Thurs.)	at Detroit	11:30 a.m.	CBS
12/1 (Thurs.)	DALLAS	7:25 p.m.	NBC/NFLN
12/11 (Sun.)	at Jacksonville	Noon*	FOX
12/18 (Sun.)	INDIANAPOLIS	Noon*	CBS
12/24 (Sat.)	at Green Bay	Noon*	FOX
1/1/17 (Sun.)	CHICAGO	Noon*	FOX
*Subject to flex so	cheduling d regular season games w	ill he radio hro	adcast on
	00.3) / (AM 1130)	iii oc idalo oro	aucust OII

WEEKLY MEDIA SCHEDULE

Tuesday, October 4

4:00 p.m. - Zimmer Press Conference

Wednesday, October 5

11:00 a.m. – Zimmer/Bradford Press Conferences & Open Locker Room

3:15 p.m. – Practice (Filming available at beginning)

Thursday, October 6

11:00 a.m. – Coordinators Press Conferences & Open Locker Room

1:00 p.m. – Practice (Filming available at beginning)

Friday, October 7

11:00 a.m. – Practice (Filming available at beginning)

12:30 p.m. – Zimmer Press Conference & Open Locker Room

Saturday, October 8

No Media Access

Sunday, October 9

Noon CT – Houston Texans at Minnesota Vikings on CBS *Practice open to media at the beginning Reminder - No tweeting or live streaming from practice field during open

Reminder - No tweeting or live streaming from practice field during oper portion of practice

STAT OF THE WEEK

Opposing starting QBs have not had a passer rating higher than 86.5 against the Vikings and have collectively posted a 67.6 rating while throwing 3 TDs and 6 INTs.

QB, Team	Passer Rating
1. Marcus Mariota, TEN	86.5
2. Aaron Rodgers, GB	70.7
3. Eli Manning, NYG	63.3
4 Cam Newton CAR	47.6

GAME SUMMARY



The Minnesota Vikings (4-0), winners of 7 straight regular season games, host the Houston Texans (3-1) at U.S. Bank Stadium in Week 5. The matchup is the 2nd-straight home game for Minnesota. The Vikings hold the edge in the all-time series, 3-0, with the last matchup between the franchises coming in 2012, a 23-6 Vikings win in Houston.

The Vikings defense, which ranks 2nd in the NFL with 12.5 points allowed per game, has totaled 15 sacks, the 2nd most in the NFL. DE **Everson Griffen** (tied 3rd with 4.0), DE **Danielle Hunter** (tied 12th with 3.0) and DT **Linval Joseph** (tied 12th with 3.0) each rank in the top 15 in the NFL in sacks. The Vikings defense limited the Giants to 10 points, led by CB **Xavier Rhodes**, who snagged his 3rd career INT in the 24-10 win in Week 4.

TE **Kyle Rudolph** has hauled in TDs in 3 consecutive weeks, tying him for 1st in the NFL among all TEs with 3 on the season. Rudolph also ranks 5th in receiving yards (221) and 6th in recptions (19) among TEs this season. Vikings QB **Sam Bradford** has recorded a 105.5 passer rating - 3rd in the NFL - and has thrown for 719 yards, 4 TDs and 0 INTs in his 3 starts with the Vikings. Bradford's 69.5 completion percentage also ranks 3rd in the NFL through Week 4.

BROADCAST COVERAGE

NATIONAL TELEVISION: CBS

Play-by-Play: Spero Dedes

Analyst: Solomon Wilcots

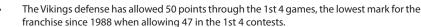


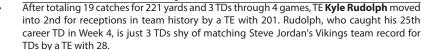
Play-by-Play: Wayne Randazzo Analyst: John Robinson

LOCAL RADIO: KFAN-FM 100.3/KTLK-AM 1130
Play-by-Play: Paul Allen Analyst: Pete Bercich
Sideline Reporters: Greg Coleman and Ben Leber
Pre-Game Show: Mike Mussman – 10:00 a.m. CT

KFAN and KTLK serve as the flagship stations for the 72-station, 5-state Vikings Radio Network.

NORSEMAN NOTABLES





- The Vikings defense is 2nd in the NFL with 15 sacks, tied for 2nd in INTs (6), tied for 4th in forced fumbles (5) and has allowed only 9 plays for 20+ yards, tied for 3rd in the NFL.
- WR **Stefon Diggs**, who is 5th in the NFL with 372 receiving yards, is tied for 4th in the NFL with 18 receptions resulting in a 1st down. The Vikings are 4-0 in games where **Diggs** records 100+ receiving yards.
- The Vikings rank 1st in the NFL with a +10 TO differential and have not committed an offensive turnover this season.
- The Vikings defense sacked Cam Newton 8 times in Week 3, marking the 9th time in 36 regular season games under Zimmer the Vikings have recorded at least 5 sacks in a game.
- DE **Everson Griffen** had his 7th career game of at least 2.0 sacks vs. Carolina in Week 3 when he brought down Cam Newton 3 times. Griffen earned his 2nd career NFC Defensive Player of the Week honor for his effort.
- DE **Danielle Hunter**, who was 2nd in the NFL among all rookies with 6.0 sacks last season, has 3.0 sacks through the first 4 games. Hunter, who turned 21 last October 29, is still the 2nd-youngest player on the Vikings roster (Laquon Treadwell).
- **Hunter** recorded the Vikings 1st safety since Jared Allen tackled Willis McGahee in the end zone vs. Denver (12/4/11). Hunter is also the 1st player since Allen in 2009 to record a safety and return a fumble for a TD in the same season.
- The Vikings have won 7 consecutive regular season games for the 1st time since Minnesota won 9 in row at the end of the '02 season to the start of the '03 campaign.



HEAD COACH MIKE ZIMMER

MIKE ZIMMER



NFL Head Coach: 3rd year Overall NFL Experience: 23rd Year Coaching Experience: 38th Year Overall NFL Record: 22-15 (.595) Regular Season: 22-14 (.611) Postseason: 0-1 (.000) Record with MIN: 22-15 (.595)

Mike Zimmer enters his 3rd season as Vikings Head Coach in 2016 with a team gaining confidence and a roster full of young talent hungry to build on the foundation that begun in 2014. The team moves into state-of-the-art U.S. Bank Stadium poised for sustained success.

Zimmer was hired as the 9th head coach in Vikings history on Jan. 15, 2014. A veteran defensive coordinator,

Zimmer enters his 23rd season on an NFL sideline in 2016.

In his 2nd season leading the Vikings in 2015, Zimmer piloted the club to an NFC North title and a Wild Card Playoff berth. The team played clean, smart football down the stretch and won 3 in a row to end the regular season, capturing the division crown at Green Bay and taking the title from the 4-time defending NFC North champs. The Vikings 11-5 mark tied for the 2nd-best record since 2000, gave the Vikings their 1st North crown since 2009, and the club gained valuable playoff experience. Minnesota was the least-penalized team in the NFL with 88 and lowest penalized offense in the NFL, with only 30 on the season.

The 2015 Vikings earned their success with a strong running game and stingy defense. Adrian Peterson led the NFL in rushing for the 3rd time in his career en route to 1st-Team All-Pro and Pro Bowl honors. Teddy Bridgewater continued to grow in his role as a play-maker and engineering the offense, improving throughout his 2nd pro season. The defense improved to #13 in total defense, jumping from the #25 rush defense to #17. The Vikings defense ranked 5th in the NFL by allowing only 18.9 points per game. It marked the 4th time in the past 5 seasons a Zimmer defense ranked in the top 5 in NFL points allowed.

The Vikings rookies made strong contributions for the 2nd straight season. The club was led in tackles by rookie LB Eric Kendricks and in receiving by WR Stefon Diggs. Rookie DE Danielle Hunter ranked 2nd on the team in sacks, and the team tied a franchise record by having 6 rookies start in a game, at Arizona.

The 2014 Vikings turned to Bridgewater to start 12 games of his rookie season, and he responded with a 6-6 record, going 3-2 in his final 5 starts, and set virtually every frachise record for a rookie QB. Defensively, the 2014 Vikings improved from #31 in total defense to #14 in the NFL with a new lineup. The Vikings #7 ranking in the NFL in passing defense was the highest finish since the 1993 season when the club was #6. The Vikings had a 113-point improvement in offensive points allowed from 2013 to 2014, the biggest improvement in the NFL in that span.

In his NFL tenure, Zimmer has been a part of 12 playoff teams and teams that have won 8 Division titles. He coached the Cowboys DBs when Dallas won Super Bowl XXX over Pittsburgh after the 1995 season. From 2009-13, Zimmer's Bengals defenses ranked in the NFLs top 10 in total defense 4 times, climbing to #3 in 2013. From 2011-13, the Bengals ranked #2 in the NFL with 139 sacks (46.3 per season) and allowed 18.8 points per game, ranking #4 in the NFL in points allowed. The 2013 Bengals posted 20 INTs, the 5th-best mark in the NFL.

Zimmer's arrival in Cincinnati for the 2008 season signaled a franchise turnaround on the defensive side of the ball. The Bengals notched top-10 defensive rankings in 2009, '11,

'12 and '13 after only cracking the NFL's top 10 once in 18 seasons prior to Zimmer joining the team. During his tenure, Zimmer coached Geno Atkins as he became one of the top DTs in the NFL, earning consensus All-Pro honors in 2012 and Pro Bowl berths in 2011 and 2012. In 2013, LB Vontaze Burfict continued his rise from an undrafted rookie free agent in 2012 to a Pro Bowler in 2013. Atkins became the 1st Bengals defensive lineman since Tim Krumrie in 1988 to earn a Pro Bowl trip, and Burfict was the 1st Bengals LB to be honored since Jim LeClair in 1976. Over the 2012 and 2013 seasons, the Bengals had 4 different players earn AFC Defensive Player of the Week honors - Michael Johnson, Carlos Dunlap, Atkins and Burfict.

Zimmer led top-10 defenses for Dallas in both a 4-3 and 3-4 scheme. The 2003 Cowboys defense ranked #1 in the NFL with only 253.3 yards per game allowed. During Zimmer's tenure in Dallas as DBs coach (1994-99) and defensive coordinator (2000-06) the team ranked in the top 5 of NFL scoring defense a total of 6 times. The 1995 Cowboys hoisted the Lombardi Trophy in Super Bowl XXX with a win over Pittsburgh, and one of Zimmer's pupils, CB Larry Brown, won the Super Bowl MVP award with a pair of INTs in the game. Brown is 1 of only 3 DBs to earn Super Bowl MVP honors in the history of the game.

Before moving to the NFL ranks, Zimmer spent 15 seasons coaching at the collegiate level. He spent his final 5 seasons in the college ranks as defensive coordinator at Washington State from 1989-93. Zimmer was at Weber State from 1981-88, serving as defensive coordinator from '83-88. He entered the profession at Missouri as an assistant from 1979-80.

Zimmer played QB and later LB at Illinois State, earning a degree in physical education. He has 3 children - son, Adam, and daughters, Corri and Marki. Adam is coaching the Vikings LBs after having spent time with Kansas City, New Orleans and Cincinnati as an assistant LBs and DBs coach. The father and son have each both earned Super Bowl titles with Adam's coming after the 2009 season when the Saints won Super Bowl XLIV over Indianapolis. Coaching is a family tradition with the Zimmers as Mike's father, Bill, earned Illinois Hall of Fame honors as a prep football and wrestling coach. Zimmer played football, baseball and wrestled at Lockport Township High School in suburban Chicago. Both Bill and Mike Zimmer have been inducted into the Lockport Hall of Fame, and Bill is also in the Bradley University (Peoria, IL) and Illinois High School Halls of Fame.

Vikki Zimmer, Mike's wife of 27 years, passed away in Cincinnati on Oct. 8, 2009. The Pro Football Writers of America recognized Zimmer overcoming the tragedy and the Bengals #4 ranked defense playing a key role in winning the AFC North title by voting him the winner of the Halas Award for the season, an annual award presented to the individual in the NFL that overcame the most adversity to succeed.

Zimmer's Background **Player** 1974-76. ... Illinois State (QB/LB) Coach 1979 Missouri (Assistant Coach) 1981-82 Weber State (Assistant Coach 1983-88 Weber State (Defensive Coordinator) 1989-93 Washington State (Defensive Coordinator) 1994-1999 Dallas Cowboys (Assistant Coach) Dallas Cowboys (Defensive Coordinator) 2000-06. 2007 Atlanta Falcons (Defensive Coordinator) Cincinnati Bengals (Defensive Coordinator) 2008-13... 2014-... .. Minnesota Vikings (Head Coach)

ZIMMER'S COACHING BACKGROUND

Year	Team	Position	W-L-T	Result	NFL Ranking Yds/Off Pts allowed
1979	Missouri	Assistant Coach	7-5	Hall of Fame Bowl (W)	
1980	Missouri	Assistant Coach	8-4	Liberty Bowl (L)	
1981	Weher State	Assistant Coach	7-4		
1982	Weber State	Assistant Coach	4-7		
1983	Weber State	Def. Coordinator	6-5		
1984	Weber State	Def. Coordinator	5-6		
1985	Weber State	Def. Coordinator	6-5		
1986	Weber State	Def. Coordinator	3-8		
1987	Weber State	Def. Coordinator	10-3	FCS Playoffs – 2nd Round	
1988	Weber State	Def. Coordinator	5-6	,	
1989	Washington State	Def. Coordinator	6-5		
1990	Washington State	Def. Coordinator	3-8		
1991		Def. Coordinator	4-7		
1992	Washington State	Def. Coordinator	9-3	Copper Bowl	
1993	Washington State	Def. Coordinator	5-6		
1994	Dallas	DBs	12-4	NFC East Champs, NFC Championship Game NFC East Champs, Super Bowl XXX Champions NFC East Champs, Divisional	
1995	Dallas	DBs	12-4	NFC East Champs, Super Bowl XXX Champions	
1996	Dallas	DBs	10-6	NFC East Champs, Divisional	
1997	Dallas	DBs	6-10		
1998	Dallas	DBs	10-6	NFC	
	Dallas	DBs	8-8	Wild Card	
2000	Daḷḷas		5-11		19/21
2001	Dallas	Def. Coordinator	5-11		4/19
2002	Daḷḷas	Def. Coordinator	5-11		18/12
2003	Dallas	Def. Coordinator	10-6	NFC East Champs, Wild Card	
2004	Dallas	Dei. Coordinator	0-10		10/Z/
	Dallas	Def. Coordinator	9-7		10/11
	Dallas	Det. Coordinator	9-7	Wild Card	
2007	Atlanta	Def. Coordinator	4-12		29/25t
2008	Cincinnați	Det. Coordinator	4-11-1	AFC North Champs, Wild Card	
2009	Cincinnați	Det. Coordinator	10-6	AFC North Champs, Wild Card	4/8t
2010	Cincinnati	Det. Coordinator	4-12	Net LC L	15/19
2011	Cincinnați	Det. Coordinator	9-7	Wild Card	7/9
2012	Cincinnati	Def. Coordinator	10-6	Wild Card	
2013	Cincinnati	Def. Coordinator	11-5	AFC North Champs, Wild Card	
2014	Minnesota	Head Coach	/-9	NECN AL CLASS WILL COLL	
2015	Minnesota	Head Coach	11-5	NFC North Champs, Wild Card	13/9
2016	viinnesota	Head Coach	4-0		//2

FROM HEAD COACH MIKE ZIMMER



SUNDAY, OCTOBER 3, 2016 Vikings Head Coach Mike Zimmer

I thought it was a good team win tonight. I thought the offense did some good things. We converted a bunch of key third downs. We had 22 first downs which we talked about last week at Carolina. We had 11 in the first half and we wanted to get to 22 tonight. We did that. We scored some points in the red zone. Defensively, I thought for the most part we did a pretty good job. We gave up the big play on the screen. I thought the fans were unbelievable tonight. They had this place rocking. That Skol Chant, the energy in this stadium is really fun to see. All in all, it was a good win. On to the next one.

Q: Does it feel like you're 4-0?

A: No, It feels like we just won one game.

Q: How were you able to get the running game going?

A: Well it helps. We hit some big plays tonight to Charles Johnson; [Kyle] Rudolph had some nice catches. So it's starting to open things up a little bit in the running game. I think Jerick [McKinnon] could have run better than he did. He was kind of tip-toeing in there a lot of times. So we've got to get that fixed. Obviously the third-and-one that we tried to run we didn't get. We gave up a screen pass for a big play tonight. Defensively, we tried to knock people down instead of tackling them a few times. So we've got a lot of things to clean up. It's going to be a short week; we've got to get ready to go.

Q: To be 4-0 without Adrian or Teddy, what does that say about the foundation of this team?

A: Well as long as I'm here, our expectations are never going to change, number one. It doesn't matter who is playing; we expect them to perform. Rick has done a great job of bringing in here a lot of depth, a lot of high character guys. Really, I say it all the time because it's true about this football team. It's so important to have the right kind of guys in here. Guys that when it gets down to it, we fight. It's like they scored there at the end and the offense takes the ball 85 or however many yards to score a touchdown. It showed a lot of moxy on their part and determination. We have that kind of team here.

Q: What did you do well to take away their passing attack?

A: I think the guys covered good tonight. We did a nice job there. There was some cat and mouse games going on, like there always is. But it was good.

Q: How good is it to see Cordarrelle Patterson out there contributing?

A: We talked about getting him more involved in the game. He caught some passes tonight. He did some good things. I talked to him during the week. I told him, 'We're going to get you in the game plan. Now it's up to you what you do with it. It's up to you.'He responded well. He keeps working hard. I think it's good for all guys to see. If you work hard good things come. You keep fighting, you keep working and you get your opportunity and you take advantage of it.

Q: Why does the gunner position seem to excite him?

A: Yeah, well he did a great job tonight. That first seven points in the game, I believe, was because he basically forced the fumble. That was huge. He's taken a lot of ownership in that part.

Q: What do you try to do as a coaches when players' tempers start to flare?

A: I only worry about my players. I don't care about the other team's players. They know when I come over and talk to them that it's time to chill out.

Q: Did you like the defensive line's performance?

A: We didn't get any sacks but he was short-dropping and getting the ball out quickly, for the most part. So we didn't get a lot of opportunities to get him but it was important for us to stop the run tonight. We had to stop the run. I thought we did a nice job with that. There was a couple that scooted through there but for the most part I thought the linebackers and the defensive line did a nice job. They had a couple good schemes against us and we had to make some adjustments in-game but it was good.

Q: Any concerns with Andre Smith and how was Jeremiah as a fill-in?

A: Well it's good, and he played a different position tonight. It's guys like him that go in there, they do well and earn opportunities to play. That's kind of like Trae Waynes; he's earned opportunities to play. He made some nice plays tonight and we'll see how Andre Smith is. I'm not concerned.

Q: As the momentum builds, how are you going to be able to keep guys hungry?

A: I think this team likes to win. I don't think it's about... I just think they like to win. I think they like to compete. I think they like to go out there and prove to everybody that they can be talked about with as good of teams as there are in the league. We still got a long way to go. We're not handing out any medals tonight. This attitude, I mean the attitude of this team, they like to work. It's good and they actually tell me I'm getting soft sometimes.

Q: Is that true? Are you getting soft?

A: Yeah, they do. They tell me all the time, "What are you doing? How come we're not in pads today? What are we doing?"

Q: How is your confidence in Blair Walsh?

A: I don't know. I wish I knew; I wish I knew. We need to make those or it's going to bite us in the rear end. Our team is going to be playing close games. That's how we're built, but I think over the course of the last three years we're learned how to play in close games. We've learned how to be tough in the critical situations of the game. Even there at the end, being able to get a couple of first downs to get the clock going down. I try to teach this team about field position and doing the right things to win as a team and they seem to be responding with those things.

Q: Does this offense look different than you expected?

A: Well yeah, I mean we're missing a lot of guys over there. In the NFL it's adapt or you get eaten up. I think our offensive coaches have done a nice job adapting to the personnel that we have and trying to use everybody that we have. I thought (Sam) Bradford played well tonight. Again knock on wood, we haven't turned the ball over yet, which is big. Those kinds of things. I think we had two (takeaways) and they had zero. All those things. The third down, we talked about third down conversions and our third downs were good and theirs weren't really good. All those things are really, really important that are small factors in the game that lead to big wins.

FROM HEAD COACH MIKE ZIMMER



Q: What do you like from Sam Bradford?

A: He's pretty poised in there and we protected for him well tonight. They have some good pass rushers over there but we protected for him good tonight. He made two great throws to Charles Johnson. He made some big throws to (Kyle) Rudolph; the touchdown to Rudolph I thought was big. He continues to do the things we're asking him to do.

Q: What have you done with Sam Bradford to make him as comfortable as possible?

A: Lots of things. We've changed some names to make him more comfortable. There's numerous things but he's done a great job of studying, learning. This offense, like I said, we've had to adapt in a lot of things. He's done a great job of studying, learning terminology, number one. When you first come in, that's always big. Then protections, route combinations, run checks, there's so many things. He's done a remarkable job, number one, and number two, he's been awful really gritty in the ball games.

Q: What has Cordarrelle Patterson been doing to get all the playing time?

A: Well we decided to get him in a personnel group this week because we wanted to try and use some of the abilities that he has and I thought he did a nice job. When you work hard good things happen. I think that guys see that, especially young guys. We have some rookies in here that they have to see, 'Ok this guy works hard and he does this and he gets an opportunity to play,' and maybe he didn't get the opportunity a year ago or something. I think it's good for our football team that guys get rewarded when they do good things and they practice hard and perform when they have the opportunity.

that guys get rewarded when they do good things and they practice hard and perform when they have the opportunity.
Q: Do you see his role expanding? A: I don't know; we'll see. Each week will be different. We're just going to try to figure out to get one more win each week. One thing our guys don't really care about very much is stats. We didn't get any sacks on defense tonight but Everson Griffen and those defensive linemen were as happy as anybody. We're not going to concern ourselves about stats; we're concerned about wins.
Q: The 67- yard catch and run they had, was that on a blitz? A: No, it wasn't a blitz. They blocked us, and we missed some tackles and we overran some things.

VIKINGS-TEXANS GAME INFORMATION



BILL O'BRIEN



NFL Head Coach: 3rd Overall NFL Experience: 8th Year Coaching Experience: 24th Year Overall NFL Record: 21-16 (.568) Regular Season: 21-15 (.583) Postseason: 0-1 (.000) Record with HOU: 21-16 (.568) Record vs. MIN: 0-0 (.000) College: Brown '92

- Bill O'Brien was named the third head coach in Houston Texans franchise history on January 3, 2014.
- O'Brien, who owns 23 years of collegiate and NFL coaching experience, led the Texans to a second straight winning season in 2015 and their first AFC South Division championship since 2012. Houston became the first NFL team since 1950 to earn a trip to the postseason with four different starting quarterbacks winning at least one regular season game and set the franchise single-season record for sacks (45.0) in 2015. Under O'Brien in 2014, Houston's seven-win improvement led the NFL and made the Texans the sixth team since 1978 to post a winning season following a season in which it won two or less games.
- Prior to Houston, O'Brien was head coach at Penn State from 2012-13 and led the storied program through one of the greatest periods of strife any major college program has endured.
- O'Brien was named the Bear Bryant, Maxwell Football Club and ESPN National Coach of the Year as well as the Big Ten Coach of the Year by media and coaches.
- From 2007-2011, O'Brien helped lead the New England Patriots to a pair
 of Super Bowl berths, rising from offensive assistant his first season to
 wide receivers coach in 2008 and then quarterbacks coach from 2009-10
 prior to his promotion to offensive coordinator/quarterbacks coach in
 2011. That season, the Patriots ranked third in the NFL in scoring, second
 in total offense and advanced to Super Bowl XLVI.
- O'Brien previoulsy coached collegiately at Duke (2005-06), Maryland (2003-04), Georgia Tech (1995-2002) and Brown (1993-94).
- BACKGROUND: O'Brien grew up in Andover, Mass. and graduated from St. John's Preparatory School in Danvers. He played linebacker and defensive end at Brown from 1990-92 and graduated with a double concentration in political science and organizational behavioral management.
- **PERSONAL:** Born on October 23, 1969 in Dorchester, Mass. He and his wife, Colleen, have two sons: Jack, 12, and Michael, 9.

O'BRIEN'S COACHING BACKGROUND				
Coach				
1993Tight Ends				
1994Inside Linebackers				
1995-97Georgia TechGraduate Assistant				
1998-2000Georgia TechRunning Backs				
2001 Offensive Coordinator/Quarterbacks				
2002 Assistant Head Coach				
2003-04University of Maryland Running Backs				
2005-06DukeDukeOffensive Coordinator/Quarterbacks				
2007Offensive Assistant				
2008Wide Receivers				
2009-10New England Patriots Quarterbacks				
2011Offensive Coordinator/Quarterbacks				
2012-13Penn StateHead Coach				
2014-16Houston TexansHead Coach				

VIKINGS-TEXANS CONNECTIONS

VIKINGS-TEXANS CONNECTIONS

- Texans LB Brian Peters signed with the Vikings during the 2015 offseason after playing in the CFL. Peters was added to the Vikings practice squad in 2015 before signing with the Texans to their active roster on 9/30/15.
- Texans T Chris Clark spent the 2008 and '09 seasons on the Vikings practice squad. Clark spent the 2010 offseason with the Vikings before being released during final cuts.
- Vikings Director of College Scouting Jamaal Stephenson spent 2 years with the Texans as a College Administrator prior to joining Minnesota in 2002.

LOCAL CONNECTIONS

- Texans Secondary Coach John Butler coached at University of Minnesota from 2007-10 serving as the Special Teams Coordinator/LBs Coach.
- Texans Offensive Quality Control/Assistant OL Coach Tim Kelly at Minnesota State-Moorehead.
- The Vikings have 4 players on their active roster who hail from Texas DE Danielle Hunter (Katy), TE David Morgan (Marble Falls), DE Brian Robison (Splendora) and S Andrew Sendejo (San Antonio). Joining Morgan (UT-San Antonio), Robison (Texas) and Sendejo (Rice), FB Zach Line (SMU) completes the list of Vikings who attended college in Texas.

COLLEGE CONNECTIONS

- Vikings rookie DBs CB Mackensie Alexander and S Jayron Kearse were teammates with Texans rookie NT D.J. Reader.
- Texans TE Ryan Griffin and Vikings DT Shamar Stephen were teammates at Connecticut.
- CB Trae Waynes played at Michigan State with Texans LB Max Bullough DE Joel Heath and WR Keith Mumphery.
- Texans G Xavier Su'a-Filo played at UCLA with Vikings LBs Anthony Barr and Eric Kendricks, P Jeff Locke and LS Kevin McDermott.



Vikings S Jayron Kearse and Texans NT D.J. Reader combine for a tackle while teammates at Clemson.

VIKINGS-TEXANS GAME INFORMATION



VIKINGS TOP PERFORMERS VS. TEXANS

Sam Bradford	1 game, 12-for-17, 117 yards, 3 TDs, 0 INTs, 134.6 passer rating
Chad Greenway	2 games, 14 tackles, 1.0 sack, 1 FF
Kyle Rudolph	1 game, 3 receptions, 39 yards, 1 TD
Harrison Smith	1 game, 7 tackles, 1.0 sack, 1 FF, 1 PBU

VIKINGS BIG DAYS VS. TEXANS

- Vikings QB Sam Bradford, as a member of Rams in 2013, threw for 117 yards, career-high 3 TDs, 0 INTs and a career-high 134.6 passer rating at Houston (10/13/13).
- LB Chad Greenway totaled 9 tackles, 1.0 sack, 2 TFLs and 1 FF vs. Houston (11/2/08). Greenway sacked QB Matt Schaub for his 2nd career sack.
- TE **Kyle Rudolph** caught 3 passes for 39 yards and a TD at Houston (12/23/12) in a Vikings 23-6 win.
- Vikings S Harrison Smith corralled his 1st career sack on QB T.J. Yates during his rookie campaign at Houston (12/23/12). Smith totaled 7 tackles, 1.0 sack, 1 FF and 1 PBU in the victory.

VIKINGS-TEXANS SERIES NOTES

- The Vikings are a perfect 3-0 in the young series against the Texans.
- The last time the Vikings and Texans met was in Week 16 of the 2012 season, a 23-6 Vikings win.
- This will be the 1st meeting between Minnesota and Houston since Mike Zimmer became head coach of the Vikings.
- The Vikings and Texans have played in 1 overtime game against each other, a Vikings 34-28 win in Week 5 of the 2004 season at Reliant Stadium, the first matchup between the two teams.

A WIN WOULD

- Give the Vikings 8-game regular season win streak, the longest for Minnesota since 2002-03.
- Improve Mike Zimmer's overall record to 23-15 including playoffs.
- Give the Vikings momentum going into the Bye Week at 5-0. The Vikings are 1-1 under Zimmer after the Bye.
- Keep the Vikings pefect at home, with a 3-0 record at U.S. Bank Stadium



Blair Walsh tied the team record for longest FG in the history of the franchise with a 56-yarder in the last contest vs Houston (12/23/12). The 56-yard FG is the longest ever by a Viking in a road game.

VIKINGS VS. TEXANS ALL-TIME Won 3, Lost 0, Tie 0; Home 1-0, Away 2-0

Year	Site	Result
2004	Houston	Minnesota 34-28 (OT)
2008	Minnesota	Minnesota 28-21
2012	Houston	Minnesota 23-6



Harrison Smith recorded 1 of his career 6.5 sacks at Houston (12/23/12). Smith's 6.5 career sacks ties him with CB Antoine Winfield for most career sacks by a Vikings DB.

VIKINGS-TEXANS SERIES BY THE NUMBERS

Record vs. Texans	Vikings 3-0
Last regular season game	Vikings 23, Texans 6 (2012)
Vikings largest winning margin	17; Vikings 23, Texans 6 (2012)
Texans largest winning margin	N/A
Current series streak	Vikings 3
Vikings longest win streak	3, (2004-Present)
Texans longest win streak	N/A
Most Points, Vikings	34, (2004)
Most Points, Texans	28, (2004)
Most Points, both teams	62; Vikings 34, Texans 28 (OT) (2004)
Fewest Points, Vikings	23, (2012)
Fewest Points, Texans	6, (2012)
Fewest Points, both teams	29: Vikings 23, Texans 6 (2012)

VIKINGS-TEXANS GAME INFORMATION



2016 INDIVIDUAL LEADERS

	2016 Minn			
	ing Players Only/2010			
Category	Player			
Scoring	Walsh			
Passing Yds.	Bradford	719	14	28
Passing TDs	Bradford	4	11t	20t
Passer Rating	Bradford	105.6	2	3
Completion Pct.	Bradford	69.5	2	3
Rushing Att.	McKinnon	37	13	28
Rushing Yds.	McKinnon	138	14	29
Rushing TDs	Asiata/McKinnon	1	11t	22t
Receptions	Diggs	25	2t	6t
Receiving Yds.	Diggs	372	3	5
Receiving TDs	Rudolph	3	3t	5t
Interceptions	Waynes	2	1t	4t
Tackles*	Kendricks/Smith	31	12t	22t
Forced Fumbles	5 tied	1	5t	10t
Fumble Rec.	Sendejo	2	1t	1t
Sacks	Griffen	4.0	2t	3t
FGs Made	Walsh	8	2t	5t
FG Pct.	Walsh	72.7	13	25
Net Punting Avg	.Locke	40.6	7	15
Punt Ret. Avg.				

Patterson......1 *League Stats #Rookie

KO Ret. Avg.

2016 Houston Texans				
Category	Player	Total	AFC Rank	NFL Rank
Scoring	Novak	33	6	9t
Passing Yds.	Osweiler	949	11	21
Passing TDs	Osweiler	5	8t	16t
Passer Rating	Osweiler	74.8	14	28
Completion Pct.	Osweiler	61.6	13	23
Rushing Att.	Miller	93	1	2
Rushing Yds.	Miller	351	3	4
Rushing TDs	N/A			
Receptions	Fuller#	19	16t	30t
Receiving Yds.	Fuller#	323	6	12
Receiving TDs	Fuller#/Hopkins	2	7t	15t
Interceptions	Demps/Hal	1	11t	18t
Tackles*	McKinney	38	3	7t
Forced Fumbles	4 tied	1	6t	10t
Opp. FR	3 tied	1	3t	6t
Sacks	Simon	2.5	17t	30t
FGs Made	Novak	9	3	4
FG Pct.	Novak	81.8	9	17
Net Punting Avg	 Lechler 	39.6	11	19
Punt Ret. Avg.	Ervin#	6.4	11	20
KO Ret. Avg.	Ervin#	21.6	7	12

*League Stats #Rookie

2016 NFL WEEK 5 SCHEDULE

THURSDAY, SEPTEMBER 15	
Arizona at San Francisco	7:25p
SUNDAY, OCTOBER 9, 2016	
Washington at Baltimore	Noon
New England at Cleveland	Noon
	Noon
Chicago at Indianapolis	Noon
Tennessee at Miami	Noon
Houston at Minnesota	Noon
New York Jets at Pittsburgh	Noon
Atlanta at Denver	3:05p
Cincinnati at Dallas	3:25p
	3:25p
	3:25p
New York Giants at Green Bay	/*7:30p
•	·
MONDAY, OCTOBER 10, 20	16
Tampa Bay at Carolina	7:30p

Byes: Jacksonville, Kansas City, New Orleans, Seattle *All times central

2016 STATISTICAL SNAPSHOT

2016 NFL rankings in parenthesis	
<u>Vikings</u>	<u>Texans</u>
4-0 Record	3-1
88Total Points Scored	69
22.0 (16)Points Per Game	17.3 (29)
65First Downs	72
290.5 (31) Total Offense Per Game	334.5 (25)
4.8 Avg. Yards Per Play Avg. Yards Per Play	4.9
64.3 (32)Net Rushing Yards Per Game	112.5 (11t)
226.3 (24)Net Passing Yards Per Game	
0/0Had Intercepted/Yards Returned	6/74
1Total Giveaways	
6/50Sacks Allowed/Yards Lost	7/61
30:08Possession Average	
21/56Third Down Efficiency	
1/2Fourth Down Efficiency	1/5
28/255Penalties/Yards	23/215
50Opp. Total Points Scored	73
12.5 (2) Opp. Points Per Game	18.3 (8)
75 Opp. First Downs	59
306.0 (7) Opp. Total Offense Per Game	287.7 (5)
4.6 Opp. Avg. Yards Per Play	
82.5 (8) Opp. Net Rushing Yards Per Game	` '
223.5 (9)Opp. Net Passing Yards Per Game	` '
26/216 Opp. Penalties/Yards	
6/114Defensive Interceptions/Yards Returned .	
11 Total Takeaways	
15/116 Defensive Sacks/Yards	
+10 Turnover Ratio	
23/40.6Punts/Net Punting Avg	19/39.6

2016 NFC NORTH STANDINGS

Team	WLT Pct.	Home Away Div.	Conf. PF	PA Streak
Minnesota	4 0 0 1.000	2-0 2-0 1-0	3-0 88	50 Won 4
Green Bay	2 1 0 .667	1-0 1-1 1-1	1-1 75	67 Won 1
Detroit	1 3 0 .250	0-1 1-2 0-2	0-2 95	102 Lost 3
Chicago	1 3 0 .250	1-1 0-2 1-0	1-2 62	97 Won 1

VIKINGS VS. NFC NORTH

Team	Total Games	All-Time Series	Titles*
Green Bay Packers	112	51-59-2	7
Detroit Lions	109	70-36-2	0
Chicago Bears	109	56-51-2	2

^{*} Since 2002 division realignment

The following numbers are combined NFC Central and NFC North since 1961:

Playoff Appearances	Western Conf./Division Titles	
28 Minnesota Vikings	19 Minnesota Vikings	
27 Green Bay Packers	17 Green Bay Packers	
15Chicago Bears	8 Chicago Bears	
10Detroit Lions	3 Detroit Lions	
6Tampa Bay Buccaneers	3Tampa Bay Buccaneers	

VIKINGS MEDIA-ONLY FTP SITE

For instructions on how to access the Vikings media-only FTP site, which contains transcripts, headshots, press conference audio files and other valuable media information, please visit the final page of this section.

2016 VIKINGS COACHING STAFF





*NORV TURNER
Offensive Coordinator

Norv Turner enters his 32nd season of NFL coaching in 2016 and his 3rd as Offensive Coordinator of the Vikings. A veteran head coach and coordinator, Turner has 15 seasons as a head coach under his belt, and as offensive coordinator for Dallas, he helped the Cowboys win Super Bowl XXVII (vs. Buffalo, 1992) and XXVIII (vs. Buffalo, 1993).

The 2015 Vikings continued to grow offensively with 2nd-year QB Teddy Bridgewater leading the way and benefited from the return of All-Pro RB Adrian Peterson. Peterson led the NFL with 1,485 yards and 11 TDs on the ground en route to AP 1st Team All-Pro honors and his 7th career Pro Bowl berth. The Vikings rode the NFL's #4-ranked rushing attack to an 11-5 mark, the NFC North title for the 1st time since 2009 and a home Wild Card playoff berth. The Vikings also featured the least-penalized offensive unit in the NFL and had the 4th-fewest turnovers in the league. The offense overcame injuries to starters at C and RT during the preseason and fielded a shuffled O-line that started all 16 games and the playoff game as a unit - the only group in the NFL to do so. Along with Bridgewater's accuracy, the offense found a playmaker in All-Rookie WR Stefon Diggs, who became the 1st Vikings rookie to lead the team in catches in club history.

In his 1st season with the Vikings, Turner's offense hit its stride during the second half of the season after a myriad of circumstances led to early struggles. Turner led Bridgewater to the best season for a rookie QB in team history. Bridgewater was thrust into the starting lineup after starting QB Matt Cassel suffered a season-ending foot injury in the 3rd game of the season. Bridgewater set virtually every franchise rookie passing record and had the 3rd-best completion percentage (64.6%) and the 7th-highest passer rating (85.2) in a season in NFL history by a rookie.

Before joining the Vikings, Turner most recently served as offensive coordinator in Cleveland for the 2013 season and had 8 total seasons as a coordinator with other teams: Dallas (1991-93), San Diego (2001), Miami (2002-03), San Francisco (2006) and Cleveland (2013). His 3 stints as a head coach came with Washington (1994-2000), Oakland (2004-05) and San Diego (2007-12). Turner has amassed a 114-122-1 record in the regular season as a head coach and has a 4-4 postseason mark, earning playoff berths in 4 seasons as head coach. During his head coaching career, Turner has won 4 division titles, adding 3 more division crowns and 7 more playoff seasons as an assistant.

Since 2007, Turner's teams have ranked in the NFL's top 5 in offensive points 3 times, and the 2010 Chargers notched the #1 offense in the league with a 395.6 yards-per-game output. Turner's system has produced the NFL's leading rusher on 5 different occasions: Emmitt Smith (1991-93), Ricky Williams (2002) and LaDainian Tomlinson (2007). With Cleveland in 2013, Browns WR Josh Gordon led the NFL with 1,646 yards and 9 TDs on 87 catches in only 14 games, doubling his yardage output from the season before. Gordon joined Michael Irvin as WRs under Turner who led the NFL in receiving. Since 1991, when Turner joined Dallas as offensive coordinator, he has had backs rush for 1,000+ yards 15 times and boasted a 1,000-yard receiver 15 times.

Turner was raised in the Bay Area suburb of Martinez, CA and attended Alhambra High. As a standout QB and DB, Turner earned a scholarship to Oregon where he was a 3-year letterman for the Ducks (1972-74). Turner and wife, Nancy, have 3 children. The eldest, Scott, serves on the Vikings coaching staff working with the QBs after working as an assistant coach with Carolina (2011-12) and Cleveland (2013).



GEORGE EDWARDSDefensive Coordinator

The Vikings defense under George Edwards has made steady improvements in the past 2 seasons. His ability to get production out of young players and pair schemes to play to the strengths of his personnel has the Vikings poised for a top-10 defense.

Edwards' stint with the Vikings marks his 3rd as an NFL defensive coordinator: Washington (2003) and Buffalo (2010-2011). The

sive coordinator: Washington (2003) and Buffalo (2010-2011). Th 2016 season will be Edwards' 19th in the NFL and 27th as a coach, all spent on defense.

The 2015 Vikings won the NFC North and hosted a Wild Card Playoff game, highlighted by a stingy defense that jumped to #5 in the NFL in points allowed at 18.9, after ranking #11 in 2014. For the 1st time since the inaugural season in 1961, the team was led in tackles by a rookie when LB Eric Kendricks posted 105 stops. A fellow rookie, DE Danielle Hunter, ranked 2nd on the team with 6.0 sacks, the 2nd-highest total among 2015 NFL rookies and the most by a rookie defensive lineman. The Vikings defense was honored with 3 NFC Defensive Players of the Week - DT Linval Joseph vs. St. Louis, CB Terence Newman at Oakland and Everson Griffen at Green Bay. Kendricks and Hunter were each named to the PFWA All-Rookie Team.

Inheriting the defense that allowed the most points per game and 2nd-most yards per game in 2013, Edwards helped turn the Vikings defense around in 2014, his 1st season as defensive coordinator. With the help of rookie LB Anthony Barr, 1st-year starter Griffen and S Harrison Smith, the Vikings had the NFL's most-improved defense in 2014, allowing 7.1 fewer offensive points per game in 2014 than in 2013. With a revamped defense that included 8 new starters, Edwards helped numerous Vikings have breakout seasons. Griffen recorded a career-best 12.0 sacks and was named NFC Defensive Player of the Month in October after recording 6.0 sacks and a forced fumble in a 4-game span. Smith led the Vikings defense with 5 interceptions and was the only player in the NFL with 3+ interceptions and 3.0+ sacks. Edwards played an instrumental role in the development of Barr, a rookie 1st-round pick (#9 overall). Barr was named NFC Defensive Player of the Week in Week 8 after forcing and recovering a fumble in OT and returning it for a TD. Free agent pickup DT Tom Johnson notched a career-high 6.5 sacks as he found a home on the Vikings line after a journeyman career.

Edwards entered the NFL with the Dallas Cowboys and remained there from 1998-2001. Serving as the LBs coach, Edwards worked under Defensive Coordinator Mike Zimmer, who led the Cowboys' defensive attack. Under Edwards' guidance, Dexter Coakley, a 3rd-round draft choice in 1997, was selected to the Pro Bowl twice over the 4-year span (1999, 2001).

Before making the leap to the NFL ranks, Edwards held collegiate assistant posts at Florida (1991), Appalachian State (1992-95), Duke (1996) and Georgia (1997). A 4-year letterman at Duke University, Edwards was twice named the special teams captain and an honorable mention All-ACC selection at linebacker in 1989. A native of Siler City, N.C., Edwards and his wife, Jami, have a son, B.J.



MIKE PRIEFER
Special Teams Coordinator

Mike Priefer enters his 6th year with the Vikings as the special teams coordinator. The 15-year NFL coaching veteran has held the same title with the Denver Broncos and Kansas City Chiefs in years past.

Priefer's special teams units are known for creating big-play opportunities. Since entering the NFL, Priefer has seen his units account for 23 scores (11 KOR, 7 PR, 3 blocked punts, 1 botched fake FG and 1

safety). He has also seen his squads block 23 kicks (9 punts, 9 FGs and 5 PATs) since 2002. Since Priefer joined the Vikings in 2011, Minnesota is tied with the Eagles for the most special teams TDs with 11 (6 KOR, 3 PR and 2 blocked punts) over that 5-year span.

Priefer has helped David Tyree (ST), Chris Hanson (P), Blair Walsh (K) and Cordarrelle Patterson (RS) earn Pro Bowl nods. Both Walsh and Patterson were named 1st-team All Pro as rookies in 2012 and 2013, respectively. Priefer went to the playoffs with the Giants in 2005 (NFC East Champions), 2006 with Kansas City (Wild Card), 2012 with the Vikings (Wild Card) and 2015 (NFC North Champions). In 2012, Priefer was named Special Teams Coach of the Year as voted on by his NFL counterparts, and his units ranked #1 in the NFL by the acclaimed Dallas Morning News special teams rankings.

In 2015, the Vikings ST special teams units were again among the NFL's best. For the 2nd time in the last 3 years, the Vikings led the NFL in kick return average. Patterson led the way with a 31.8 kick return average and tied for the NFL lead with 2 KR TDs. Patterson was selected as an All-Pro by the PFWA. PR Marcus Sherels continued to be one of the most reliable and elusive return men in the league. Sherels took back his franchise-best 3rd PR for a TD at Chicago (11/1/15), earning NFC Special Teams Player of the Week honors for his performance against the Bears. Since 2013, Sherels leads the NFL in PR average with an 11.4 clip. The former Gopher has the most 50+ yard punt returns in team history with 5. P Jeff Locke continues to hold the career-best net punting average for Minnesota at 38.7. Locke stopped 23 punts inside the 20 in 2015. K Blair Walsh led the NFL with 34 FGs (2nd most in team history), including 2 game-winners: at Chicago (11/1/15) and vs. St. Louis (11/8/15). Walsh connected on 6 FGs of 50+ yards, 2nd-best in the NFL (Robbie Gould, 7). Since 2012, Walsh leads the NFL with 23 FGs of 50+ yards and has the 3rd-most FGs (121). Walsh earned NFC Special Teams Player of the Week Honors vs NYG (12/27/15) for his 5-FG performance.

In 2013, the Vikings showcased the #1 KR man in the NFL, Cordarrelle Patterson, and the #2 PR man in Marcus Sherels. Patterson was named 1st-Team All-Pro and selected to the Pro Bowl after his record-breaking season. Patterson was also named NFC Special Teams Player of the Month for September and NFC Special Teams Player of the Week for his performance vs. Green Bay (Week 8). The rookie broke the Vikings' single-season record with 1,393 KR yards on 43 returns (32.4 average) with 2 KR TDs, leading the NFL in all categories. The 32.4 KR average is 4th-highest in the NFL since the 1970 merger and highest since 1985. Not to be outdone, PR Marcus Sherels set the team record with a 15.2 PR average (2nd in the NFL).

The 2012 Vikings' special teams units reached new heights. Priefer's $\overline{\text{KOR}}$ unit ranked 2nd in the NFL with a 24.6 average start following kickoffs. Rookie K Blair Walsh made NFL history going 10-10 on FGs of 50+ yards, earning Pro Bowl and 1st-Team All-Pro by the AP.

Prior to joining the Vikings in 2011, Priefer served as an NFL special teams coach for 9 seasons: Jacksonville (2002), New York Giants (2003-05), Kansas City (2006-08) and Denver (2009-10). From 1994-2001, Priefer coached special teams at the collegiate level, working for Navy (1994-96), Youngstown State (1997-98), VMI (1999) and Northern Illinois (2000-01).

Priefer owns a bachelor's degree from Navy and a master's degree from the University of Maryland. His father, Chuck, was a long-time coach who worked in the NFL (Detroit, Green Bay and San Diego) for 17 seasons and college ranks for 12 years. Priefer was born in Cleveland and moved frequently as a coach's son, graduating high school in Green Bay. He is married to Debbie, with whom he has 4 children: Samantha, Michael Jr., Wilson and Katie.

2016 ASSISTANT COACHES



RYAN FICKEN Assistant Special Teams Coach

*HANK FRALEY Assistant Offensive Line Coach

*JONATHAN GANNON Assistant Defensive Backs Coach

JERRY GRAY Defensive Backs Coach

*JEFF HOWARD Defensive Assistant

JEFF HURD Assistant Strength & Conditioning Coach

*ANDREW JANOCKO Quality Control-Offense

CHAZ MAHLE Assistant Strength & Conditioning Coach

ANDRE PATTERSON Defensive Line Coach

*DREW PETZING Assistant Wide Receivers Coach

*ROBERT RODRIGUEZ Assistant Defensive Line Coach

BRENT SALAZAR Strength & Conditioning Coach

PAT SHURMUR Tight Ends Coach

TONY SPARANAO Offensive Line Coach

KEVIN STEFANSKI Running Backs Coach

GEORGE STEWART Wide Receivers Coach

SCOTT TURNER Ouarterbacks Coach

*ADAM ZIMMER Linebackers Coach

* Denotes in booth on game day

2016 SCHEDULE NOTES



Date	Opponent	Series	Notes
9/11	at Tennessee W, 26-15	9-4-0 (2-3-0)	The Vikings captured their 1st victory of the season thanks to suffocating defense. LB Eric Kendricks scored on a 77-yard INT return and DE Danielle Hunter returned a fumble 24 yards for a TD, carrying the Vikings to a 25-16 win. QB Shaun Hill, who made his 1st start as a Viking, threw for 236 yards and helped lead an offense that did not turn the ball over once. Defensively, the Vikings created 3 turnovers and held the Titans to only 64 yards rushing in the Kickoff Weekend contest. WR Stefon Diggs recorded his 3rd career 100+ yard receiving effort with a 7-catch 103-yard peformance.
9/18	Green Bay W, 17-14	51-59-2 (27-28-0)	QB Sam Bradford led the Vikings to a 17-14 victory in his 1st game with Minnesota. Bradford threw for 286 yards, 2 TDs and 0 INTs on 22-of-31 passing. WR Stefon Diggs had a career night hauling in 9 passes for 182 yards and 1 TD. Diggs' 182 yards is the 8th most in Vikings history in a single game. The Vikings defense got to Aaron Rodgers for 5 sacks and forced 4 fumbles, recovering 2 of them. For the 1st time since 2009, the Vikings secured back-to-back wins over the Packers.
9/25	at Carolina W, 22-10	8-5-0 (2-2-0)	In the team's first trip to Carolina since Oct. 30, 2011, the Vikings brought home their 6th-straight regular season win with a 22-10 victory over the defending NFC Champions. The Vikings totaled 8 sacks, 1 shy of tying the team record, had 3 INTs and registered the 1st safety since 2011. DE Everson Griffen tied his career high with 3.0 sacks in the game. QB Sam Bradford and TE Kyle Rudolph connected for a TD for the 2nd consecutive game.
10/3	NY Giants W, 24-10	16-12-0 (8-5-0)	The Vikings extended their regular season win streak to 7 after defeating the New York Giants, 24-10, on Monday Night Football in Week 4. QB Sam Bradford threw for 262 yards, 1 TD, 0 INTs and compiled a passer rating of 101.9. TE Kyle Rudolph caught a TD for the 3rd consecutive game and CB Xavier Rhodes secured his 3rd career INT to help power the Vikings to a 4-0 record.
10/9	Houston	3-0-0 (1-0-0)	The Houston Texans travel north to face the Vikings in the 4th meeting between the franchises. Minnesota holds a 3-0 record against the Texans and won the only contest between the two teams in Minnesota by a score of 28-21, on Nov. 2, 2008. In 2012 the Vikings defeated the Texans 23-6 in Week 16 in Houston.
10/23	at Philadelphia	13-12-0 (6-8-0)	The Philadelphia Eagles play host to the Minnesota Vikings for the 1st time since the 2010 season, a 24-14 Viking win in the NFL's 1st Tuesday night game since 1946, a postponement forced by a winter storm. In their most recent contest, the Vikings downed the Eagles 48-30 in the final season at the H.H.H. Metrodome.
10/31	at Chicago	57-51-2 (22-30-2)	The Vikings look to post their 2nd-straight win at Soldier Field for the 1st time since the 1999-2000 seasons. Last season, the Vikings won in Chicago, 23-20, marking the 1st time since 2007 Minnesota won at Soldier Field. In the 2015 matchup at Chicago, RB Adrian Peterson rushed for 103 yards and K Blair Walsh kicked a 36-yard FG as time expired to earn the Vikings a 23-20 win, ending a 7-game skid at Solider Field. QB Teddy Bridgewater engineered two late scoring drives fueled by long completions to WRs Stefon Diggs and Charles Johnson to avoid OT and lift the Vikings to 5-2 on the season.
11/6	Detroit	71-36-2 (39-14-1)	Minnesota hosts Detroit for the 55th time in franchise history. The Vikings improved their home record against the Lions to 39-14-1 with a 26-16 win in Week 2 of the 2015 campaign. In RB Adrian Peterson's 1st game in Minnesota in 658 days, the Pro Bowler accounted for 192 total yards, including 134 yards rushing.
11/13	at Washington	12-12-0 (6-6-0)	The Vikings will travel to the Nation's Capital looking to capture the lead over the Washington Redskins in the series that stands at 12-12 overall and 6-6 both in Washington and Minnesota. The Vikings own a 2-game win streak over the Redskins, with both wins taking place in Minnesota. The Vikings fell to the Redskins 38-26 in Washington during the 2012 campaign. The game marks the 6th time in 7 seasons for Minnesota to square off against Washington.
11/20	Arizona	15-11-0 (9-4-0)	A season ago, Minnesota squared off against Arizona in a <i>Thursday Night Football</i> , a game that ended with a 23-20 Cardinals win, the Vikings final loss of the 2015 regular season. QB Teddy Bridgewater threw for a career-high 336 yards and posted a 108.0 passer rating, but the Vikings' rally fell short in the desert.
11/24	at Detroit	71-36-2 (32-22-1)	Coming off a season sweep of the Lions during the 2015 campaign, the Vikings look to improve on their 5-1 Thanksgiving record as they head to Detroit. In last season's Week 7 contest at Ford Field, Minnesota prevailed 28-19, as rookie WR Stefon Diggs burst onto the scene. The rookie pass catcher hauled in six catches for 108 yards and a highlight-reel diving TD grab. In his 1st three NFL games, Diggs recorded 19 catches for 324 yards and one TD.
12/1	Dallas	14-15-0 (7-9-0)	The Dallas Cowboys and Minnesota Vikings square off in the regular season for the first time since 2013, a 27-23 Cowboys win at AT&T Stadium. The Cowboys lead the series 15-14 and have won 7 of 9 games played in the Land of 10,000 Lakes. The last game in Minnesota between the two teams was a 24-21 Viking win on Oct. 17, 2010.
12/11	at Jacksonville	4-1-0 (1-0-0)	Minnesota returns to Jacksonville for only the 2nd time in franchise history, looking to remain perfect against the Jaguars in their stadium. In the last meeting between the two teams it took overtime to decide the outcome. The Vikings won the 2012 regular season opener 26-23 to start their 2012 playoff campaign against Minnesota native Gus Bradley, the Jaguars head coach.
12/18	Indianapolis	7-16-1 (7-5-1)	The Vikings look to snap a 4-game skid against the Indianapolis Colts dating back to Dec. 24, 2000, a 31-10 Colts win. In the most recent matchup, Minnesota fell to Indianapolis 23-20 in Indianapolis on Sept. 16, 2012. The Vikings hold a 7-5-1 record at home against the Colts despite an 0-11 record on the road.
12/24	at Green Bay	50-59-2 (24-31-2)	In the 2015 season finale at Lambeau Field, Minnesota won its 1st contest in Green Bay since 2009 in QB Brett Favre's return to Lambeau. The Vikings 20-13 victory a season ago earned Minnesota the NFC North crown breaking a 4-year run by Green Bay. The win also gave 2nd-year head coach Mike Zimmer his 1st playoff appearance as a head coach and was the 1st time since 2012 Minnesota earned a playoff berth.
1/1/17	Chicago	57-51-2 (35-21-0)	In the 1st of three wins to end the 2015 campaign and capture the NFC North the Vikings downed the Bears 38-17 in the 3rd meeting between the franchises at TCF Bank Stadium. In the win, 2nd-year QB Teddy Bridgewater accounted for 5 TDs (4 passing, 1 rushing) in his most productive day as a pro.

2016 TEAM NOTES



2016 CAPTAINS

The Minnesota Vikings named LB **Chad Greenway**, DE **Everson Griffen**, RB **Adrian Peterson**, DE **Brian Robison** and TE **Kyle Rudolph** the team captains for the entire 2016 season. In addition to the season captains another Viking will be selected to join on a game-by-game basis.

Game	Weekly Game Captair
at Tennessee (9/11)	
vs. Green Bay (9/18)	
at Carolina (9/25)	
vs. New York Giants (10/3)	



2016 ATTENDANCE BY GAME

Game	. Attendance
at Tennessee (9/11)	63,816
vs. Green Bay (9/18)	66,813 (Vikings home game record)
at Carolina (9/17)	73,813
vs. New York Giants (10/3)	66,690

2016 GJALLARHORN SOUNDERS

Game	. Sounder (Description)
vs. San Diego (8/28)	David Plummer (2016 Olympic medalist and former Gopher swimmer)
vs. Los Angeles (9/1)	Dave Mansell (Mortenson Construction General Superintendant)
vs. Green Bay (9/18)	Bud Grant (Former Vikings Head Coach and Pro Football HOF'er)
N V. 1 C' (10/2)	Daniel Mana (Faura au Villia au MD)



2016 NEW FACES

FREE AGENTS/TRADES/WAIVERS (5)			
Player	Pos.	School	
Sam Bradford (T-Phi.)	QB	Oklahoma	
Alex Boone (FA-S.F.)	G	Ohio State	
Ronnie Hillman (FA-Den.)	RB	San Diego State	
Emmanual Lamur (FA-Cin.).	LB	Kansas State	
Andre Smith (FA-Cin.)	T	Alabama	

DRAFTED ROOKIES BY I	ROUND	(6)
Player	Pos.	School
1) Laquon Treadwell (#23)	WR	Mississippi
2) Mackensie Alexander (#54	4)CB	Clemson
4) Willie Beavers (#121)	G	Western Michigan
5) Kentrell Brothers (#160)	LB	Missouri
6) David Morgan (#188)	TE	Texas-San Antonio
		Clemson



2016 VIKINGS PRACTICE SQUAD

The following 10 players make up the Vikings practice squad in 2016:

Player			
Moritz Böhringer	WR	N/A (Germany)	R
Kyle Carter	TE	Penn State	R
Isame Faciane	OL	Florida International	1
Isaac Fruechte	WR	Minnesota	1
C.J. Ham	RB	Augustana	R
Sean Hickey	T	Syracuse	1
Toby Johnson	DT	Géorgia	1
		Illinois State	
Joel Stave	QB	Wisconsin	R
Stephen Weatherly	DE	Vanderbilt	R

VIKINGS TEAM NOTES



2016 VIKINGS SEASON HONOR ROLL

WR Stefon Diggs

NFC Offensive Player of the Week - Week 2, 2016 - vs. GB (9/18)

- Set career highs in receptions (9) and receiving yards (182).
- Hauled in a 25-yard TD reception, his 1st TD of the 2016 season, in the 17-14 win over Green Bay in the inaugural game at U.S. Bank Stadium.



DE Everson Griffen

NFC Defensive Player of the Week - Week 3, 2016 - at CAR (10/3)

- Tied career high with 3.0 sacks on Cam Newton.
- Totaled 4 tackles and 3 TFLs, helping the Minnesota defense hold the league's No. 1 scoring offense to 10 points.



LB Eric Kendricks

NFC Defensive Player of the Week - Week 1, 2016 - at TEN (9/11)

- Returned his 1st career INT 77 yards for a his 1st career TD.
- Had 7 tackles, including 1 TFL, and added 1 PD in the road victory.



VIKINGS NFC PLAYERS OF THE WEEK

Minnesota has 12 current players that have earned 22 NFC Player of the Week honors as members of the Vikings. Below is the list of honorees in the Mike Zimmer era.

Anthony Barr - Defensive Player of the Week at TB (10/26/14)

- Finished with 9 tackles, 1 sack, 3 QB hurries and 1 PD.
- Forced a fumble, recovered it and returned it 27 yards for the game-winning TD in OT.

Stefon Diggs - Offensive Player of the Week vs. GB (9/18/16)

- Set career highs in receptions (9) and receiving yards (182).
- Scored on a 25-yard reception, his 1st TD of the 2016 season and 5th of his career.

Everson Griffen - Defensive Player of the Week at CAR (9/25/16)

- Tied career high with 3.0 sacks on Cam Newton
- Totaled 4 tackles and 3 TFLs, helping the Minnesota defense hold the league's No. 1 scoring offense to 10 points.

Linval Joseph - Defensive Player of the Week vs. STL (11/8/15)

- Joseph was credited with 10 tackles (7 solo), 0.5 sacks, 3 TFLs and 2 pressures in the victory.
- The 10 combined tackles from Joseph was tied for the most by a DT in a game that season.

Eric Kendricks - Defensive Player of the Week at TEN (9/11/16)

- Returned his 1st career INT 77 yards for his 1st career TD.
- Had 7 tackles, including 1 TFL, and added 1 PD in the road victory.

Terence Newman - Defensive Player of the Week at OAK (11/15/15)

- Newman picked off 2 passes, the 6th time in his career that he recorded multiple INTs in a game.
- Had a career-high 5 passes defensed and 4 tackles in the road victory.

Marcus Sherels - Special Teams Player of the Week at CHI (11/1/15)

- Returned a punt 65 yards for a touchdown in the 1st quarter to give the Vikings a 7-3 lead against the Bears at Soldier Field.
- He also returned a punt 12 yards to kick-start the Vikings game-winning drive.
- Sherels averaged 25.7 yards on 3 returns and led the Vikings with 2 special teams tackles.

Adam Thielen - Special Teams Player of the Week vs. CAR (11/30/14)

- Blocked a punt in the first quarter of the contest and returned it 30 yards for a touchdown, the Vikings first blocked punt return touchdown since October 12, 1986 (Issiac Holt). Also added 2 special teams tackles.
- The 30-yard return on the blocked punt was the longest in franchise history until Everson Griffen returned a Jasper Brinkley blocked punt 43 yards in the second quarter of the game. The two blocked punt return touchdowns marked the 4th time since the 1970 merger and the 1st time since September 30, 1990 (Kansas City Chiefs) that the feat has occurred.

Blair Walsh - Special Teams Player of the Week vs. NYG (12/27/15)

- Was a perfect 5-for-5 on field goals of 32, 52, 22, 53 and 27 yards. He also made four of the five extra points from this year's new distance of 33 yards.
- Scored 19 points, the most in a game by an NFC player in 2015.

2016 ROSTER NOTES



2016 SCHEDULE STRENGTH

A look at the most difficult schedules in 2016 based on opponents' 2015 record.

Rank Team	.Combined W-LPct.
T-1. San Francisco 49ers	142-114555
T-1. Atlanta Falcons	
3. Los Angeles Rams	141-115551
4. New Orleans Saints	140-116547
T-5. Seattle Seahawks	
T-5. Tampa Bay Buccaneers	139-117543
T-7. Arizona Cardinals	136-120531
T-7. New York Jets	
9 .New England Patriots	134-122523
10. Buffalo Bills	133-123520
11. Miami Dolphins	132-124516
12. Carolina Panthers	
13. San Diego Chargers	
14. Denver Broncos	129-127504
15. Oakland Raiders	
16. Kansas City Chiefs	
17. Washington Redskins	
18. Minnesota Vikings	.125-131488
T-19. Houston Texans	
T-19. Baltimore Ravens	124-132484
21. Cleveland Browns	
22. Indianapolis Colts	
T-23. Pittsburgh Steelers	
T-23. Tennessee Titans	
T-23. Jacksonville Jaguars	
26. Philadelphia Eagles	
T-27. Cincinnati Bengals	
T-27. Detroit Lions	
T-27. Dallas Cowboys	
T-30. Chicago Bears	
T-30. New York Giants	
32. Green Bay Packers	.117-139457

PRONUNCIATION GUIDE

PLAYER	PRONUNCIATION
Matt Asiata	ah-SEE-ah-ta
Moritz Böhringer	MO-ritz BO-ringer
Joe Berger	BUR-jur
Audie Cole	
Stefon Diggs	Steff-ON
Isame Faciane	EYE-sum fa-SHON
Brandon Fusco	
Taylor Heinicke	high-na-KEY
Danielle Hunter	duh-KNEEL
Linval Joseph	lin-VALL
Matt Kalil	
Jayron Kearse	JAY-rahn
Zac Kerin	
Emmanuel Lamur	luh-MER
Cordarrelle Patterson	core-DARE-ul
Brian Robison	
Andrew Sendejo	sin-DAY-ho
Joel Stave	
Shamar Stephen	STEF-an
Marcus Sherels	SHARE-els
COACUEC	

COACHES	PRONUNCIATION
Mike Priefer	PREE-fer
Andrew Janocko	juh-NO-coe

ROSTER NOTES

Oldest Viking Player	Terence Newman	38, born 9/7/78
Youngest Viking Player	Laquon Treadwell	21, born 6/14/95
Most Seasons as a Viking	Chad Greenway	11
Most NFL Seasons	Shaun Hill	15
*College with the most Vikings	UCLA	4
*Conference with the most Vikings	SEC	10 players on roster
Largest Viking	Linval Joseph	6-4, 329 lbs
Smallest Viking	Blair Walsh	5-10, 170 lbs
Former 1st-Round Draft Picks	14	Anthony Barr Sam Bradford Teddy Bridgewater Sharrif Floyd Chad Greenway Matt Kalil Terence Newman Cordarrelle Patterson Adrian Peterson Xavier Rhodes Andre Smith Harrison Smith Laquon Treadwell Trae Waynes
Pro Bowlers	11	Anthony Barr Teddy Bridgewater Chad Greenway Everson Griffen Matt Kalil Terence Newman Cordarrelle Patterson Adrian Peterson Kyle Rudolph Harrison Smith Blair Walsh
Coaches who played in the NFL	3	Hank Fraley Jerry Gray George Stewart

^{*}According to the 53-man roster

VIKINGS TEAM NOTES



2016 BY THE NUMBERS

0

Turnovers by the Vikings offense through the 1st 4 weeks of the 2016 regular season.

11

Defensive starters returning for the Vikings for a unit that ranked 5th in points allowed in 2015.

12

Career interceptions for S **Harrison Smith** since entering the League in 2012. Smith is 1 of 3 players (Luke Kuechly, CAR; Reshad Jones, MIA) in the NFL to have at least 12 INTs and 6.0 sacks since 2012.

23

Receiving yards for Odell Beckham, Jr. against the Vikings defense in Week 4, the lowest total of his career.

24

Career 50+ yard FGs for K **Blair Walsh**, marking a team record and the most in the NFL since he entered the League in 2012. Dan Bailey and Justin Tucker are tied for 2nd with 21.

47.6

Cam Newton's passer rating against the Vikings in Week 3. It is the 4th-lowest passer rating of Newton's career.

61

WR/KR **Cordarrelle Patterson** returned a kick 61 yards at Tennessee (9/11). It was Patterson's 11th career 50+ yard KR, the most in franchise history. Patterson currently leads the NFL in KOR avg with 32.0.

70.7

Aaron Rodgers' passer rating against the Vikings in Week 2. It is the lowest passer rating of Rodgers career in his 17 games vs. the Vikings.

122

Consecutive passes without an INT for QB **Sam Bradford** dating back to last season, ranking as the 3rd-longest streak of his career.

236

QB **Shaun Hill's** passing yards at Tennessee (9/11) in his 1st start as a Viking. Hill was on Minnesota's 53-man roster for 80 games before seeing his first action as a Viking.

1,092

Receiving yards for 2nd-year WR **Stefon Diggs** in his 1st 17 career games. Diggs also has 77 receptions and 5 TDs.



2016 NFL STANDINGS

Name	AFGE										
New England	T	144		D-4	_			Comf	DE	DΛ	Causale
Buffalo						•					
Name	3										
Namin											
Team											
Pittsburgh	iviiaiiii	'	3 (.230	1-0	0-3	0-1	1-2	/ 1	09	LOSU
Pittsburgh					Δ	EC No	rth				
Pittsburgh	Team	w		Dct	· ·			Conf	DE	РΔ	Stroak
Baltimore						•					
Cincinnation	3										
Note											
Parish											
Property of the content of the co	Cievelaria	U	7 0	.000	0 1	0 3	0 1	0 2	7 -	113	LOSC 4
Property of the content of the co					Δ	FC Soi	ıth				
Houston	Team	w	. т	Pct				Conf	PF	ΡΔ	Streak
Indianapolis											
Name											
Team											
Team		-									
Team National Proces Jacoba Proces Pack Streak Denver 4 0 1.00 2-0 2-0 2-0 2-0 11 64 Won 4 Oakland 3 1.0 .750 0-1 3-0 0-0 2-0 108 106 Won 2 Kansas City 2 2.0 .500 2-0 0-2 1-0 2-2 83 92 Lost 1 San Diego 1 2.0 1-1 0-2 0-1 1-2 120 108 Lost 2 Secure New Secure	Termessee	'	5 0	.230	0-2	1-1	0-1	0-2	02	04	LUST Z
Team National Proces Jacoba Proces Pack Streak Denver 4 0 1.00 2-0 2-0 2-0 2-0 11 64 Won 4 Oakland 3 1.0 .750 0-1 3-0 0-0 2-0 108 106 Won 2 Kansas City 2 2.0 .500 2-0 0-2 1-0 2-2 83 92 Lost 1 San Diego 1 2.0 1-1 0-2 0-1 1-2 120 108 Lost 2 Secure New Secure					,	NEC Wa	ct				
Denver 4 0 0 1.00 0.750 2-0 0.00 2-0 0.00 2-0 108 106 0.00 2 0 0.00 2-0 108 106 0.00 2-0 0.00 2-0 108 106 0.00 2-0 0.00 2-0 0.00 2-0 0.00 2-0 0.00 2-0 0.00 2-0 0.00 2-0 0.00 2-0 0.00 2-0 0.00 2-0 0.00 2-0 0.00 2-0 0.00 2-0 0.00 2-0 0.00 2-0 0.00 1-0 0.00 2-0 0.00	Team	w		Dct	_			Conf	DE	РΔ	Stroak
Oakland 3 1 0 .750 0-1 3-0 0-0 2-0 108 106 Won 2 Lost 1 Kansas City 2 2 0 .500 2-0 0-2 1-0 2-2 83 92 Lost 1 San Diego 1 3 0 .250 1-1 0-2 0-1 1-2 121 108 Lost 2 Incompletion of the property of the proper						•					
Kansas Cityl 2 2 0 500 2-0 0-2 1-0 2-2 83 92 Lost 2 NFC East Team NW L T Pct. NFC East Philadelphia 3 0 0 1.000 2-0 1-0 0-0 1-0 92 27 Won 3 Dallas 3 0 0 7.500 1-1 2-0 1-1 3-1 101 77 Won 3 Washington 2 2 0 .500 1-2 1-0 1-1 2-0 1-1 1-1 99 112 Won 3 NY Giants 2 0 .500 1-1 1-1 1-1 1-1 99 112 Won 2 NY Giants 2 0 .500 1-1 1-1 1-1 1-1 99 112 Won 3 NY Giants V V T Pct. Home Away Div. Conft. PF PA Streak Minnesota 4 0 0 1.00 2-0 2-0 1-0 3-0 88 50 Won 1 Green Bay 1 3 0 .650											
Note											
Note	•										
Team W L T Pct. Home Away Div. Conf. PF PA Streak Philadelphia 3 0 0 1.000 2-0 1-0 0-0 1-0 92 27 Won 3 Dallas 1 0 750 1-1 2-0 1-1 3-1 101 77 Won 3 Washington 2 2 0 5.000 1-2 1-0 1-1 1-1 99 112 Won 2 NY Giants Substantial Stream NY Giants Substantial Stream NY L T Pct. Home Away Div. Conf. PF PA Streak Minnesota 1 1 0 0 0 0.000 2-0 1-0 1-1 1-	San Diego		5 0	.230	' '	0 2	0 1	1 2	121	100	L03(2
Team W L T Pct. Home Away Div. Conf. PF PA Streak Philadelphia 3 0 0 1.000 2-0 1-0 0-0 1-0 92 27 Won 3 Dallas 1 0 750 1-1 2-0 1-1 3-1 101 77 Won 3 Washington 2 2 0 5.000 1-2 1-0 1-1 1-1 99 112 Won 2 NY Giants Substantial Stream NY Giants Substantial Stream NY L T Pct. Home Away Div. Conf. PF PA Streak Minnesota 1 1 0 0 0 0.000 2-0 1-0 1-1 1-						NFC Ea	st				
Philadelphia 3 0 1 0 1.000 2-0 1-0 2-0 1-1 3-1 101 77 Won 3 Dallas 3 1 0 .750 1-1 2-0 1-1 3-1 101 77 Won 3 Washington 2 2 0 .500 1-2 1-0 1-1 1-1 99 112 Won 2 NY Giants 2 2 0 .500 1-1 1-1 1-1 1-1 2-2 73 85 Lost 2 NFC North Team W L T Pct. Home Away Div. Conf. PF PA Streak Minnesota 4 0 0 1.000 2-0 2-0 2-0 1-0 3-0 88 50 Won 4 Won 1 Green Bay 2 1 0 .667 1-0 1-1 1-1 1-1 7-1 75 67 Won 1 Won 1 Detroit 1 3 0 .250 0-1 1-2 0-2 0-2 0-2 95 102 Lost 3 Chicago 1 3 0 .250 1-1 0-2 1-0 1-2 0-2 0-2 95 102 Lost 3 Chicago 1 3 0 .250 1-1 0-2 1-0 1-2 0-2 0-2 95 102 Lost 3 Atlanta 3 1 0 .750 1-1 0-2 0-1 1-2 0-2 1-0 1-2 0-2 1-1 152 124 Won 3 Carolina 1 3 0 .250 1-1 0-2 0-1 1-2 109 118 Lost 2 New Orleans 1 3 0 .250 1-1 0-2 0-1 1-2 10-2 114 130 Won 1 Tampa Bay 1 3 0 .250 0-2 1-1 0-1 0-1 0-2 114 130 Won 1 Tampa Bay 1 3 0 .750 0 1-1 0-2 1-1 1-0 1-2 77 128 Lost 3 Seattle 3 1 0 .750 1-0 0-2 1-1 1-1 1-1 1-1 79 54 Won 2 Los Angeles	Team	w	LI	Pct.	_			Conf.	PF	PA	Streak
Dallas 3 1 0 .750 1-1 2-0 1-1 3-1 77 Won 3 Washington 2 2 0 .500 1-2 1-0 1-1 1-1 99 112 Won 2 NY Giants 2 2 0 .500 1-1 1-1 1-1 1-1 99 112 Won 2 NY Giants Sector NEC Noth Team NY L T Pct. Home Away Div. Conf. PF PA Streak Minnesota 4 0 0 1.000 2-0 2-0 1-0 3-0 88 50 Won 4 Green Bay 2 1 0 .667 1-0 1-1 1-1 1-1 75 67 Won 1 Detroit 1 3 0 .250 0-1 1-2 0-2 0-2 95 102 Lost 3 Chicago 1 3 0 .250 1-1 2-0 2-1 2-1 152 124 Won 3 Carolina 1 3 0 .250 <						•					
Washington 2 2 0 500 500 1-2 1-0 1-1 1-1 99 112 Won 2 NY Giants Section 1.00 1-1 1-1 1-1 1-1 2-2 73 85 Lost 2 Team NE Text Div. Conf. PF PA Streak Minnesota 4 0 0 1.000 2-0 2-0 1-0 3-0 88 50 Won 4 Green Bay 2 1 0 6667 1-0 1-1 1-1 1-1 75 67 Won 1 Detroit 1 3 0 250 0-1 1-2 0-2 0-2 95 102 Lost 3 Chicago Text Next Text Te	•					2-0	1-1	3-1	101		
NY Giants	Washington	2	2 0		1-2	1-0	1-1	1-1	99	112	
Team											
Team W L T Pct. Home Away Div. Conf. PF PA Streak Minnesota 4 0 0 1.000 2-0 2-0 1-0 3-0 88 50 Won 1 Green Bay 2 1 0 .667 1-0 1-1 1-1 75 67 Won 1 Detroit 1 3 0 .250 0-1 1-2 0-2 0-2 95 102 Lost 3 Chicago Team NF L T Pct. NFC Solve Team NF L T Pct. Home Away Div. Conf. PF PA Streak Atlanta 3 1 0 .750 1-1 0-2 0-1 1-2 109 118 Lost 2 New Orleans 1 3 0 .250 0-2 1-1 0-1 0-2 114 130 Won 1 Tampa Bay 1 3 0 .250 0-2 1-1 1-0 1-2 77 128 Lost 3 Team W L T Pct. <											
Team W L T Pct. Home Away Div. Conf. PF PA Streak Minnesota 4 0 0 1.000 2-0 2-0 1-0 3-0 88 50 Won 1 Green Bay 2 1 0 .667 1-0 1-1 1-1 75 67 Won 1 Detroit 1 3 0 .250 0-1 1-2 0-2 0-2 95 102 Lost 3 Chicago Team NF L T Pct. NFC Solve Team NF L T Pct. Home Away Div. Conf. PF PA Streak Atlanta 3 1 0 .750 1-1 0-2 0-1 1-2 109 118 Lost 2 New Orleans 1 3 0 .250 0-2 1-1 0-1 0-2 114 130 Won 1 Tampa Bay 1 3 0 .250 0-2 1-1 1-0 1-2 77 128 Lost 3 Team W L T Pct. <					N	FC No	rth				
Green Bay 2 1 0 .667 of .667 1-0 of .667 of .70 1-1 of .70 1-1 of .75 of .70 Won 1 of .75 of .70 Detroit 1 3 0 .250 of .250 of .70 1-2 of .20 of .20 of .72 of .70 95 of .70 Lost 3 of .750 NFC South Team NF conf. PF PA Streak Atlanta 3 1 0 .750 of .750 of .1-1 of .70 of .70 2-1 of .70	Team	w	LI	Pct.				Conf.	PF	PA	Streak
Detroit 1 3 0 .250 0-1 1-2 0-2 1-0 0-2 1-0 0-2 62 95 102 Lost 3 10	Minnesota	4	0 0	1.000	2-0	2-0	1-0	3-0	88	50	Won 4
Detroit 1 3 0 .250 0-1 1-2 0-2 0-2 95 102 Lost 3 Chicago 1 3 0 .250 1-1 0-2 1-0 1-2 95 102 Lost 3 Corbina N=Csuth Team W L T Pct. Home Away Div. Conf. PF PA Streak New Orleans 1 3 0 .250 0-2 1-1 0-1 0-2 114 130 Won 1 Tampa Bay 1 3 0 .250 0-2 1-1 1-0 1-2 77 128 Lost 3 Team W L T Pct. Home Away Div. Conf. PF PA Streak Seattle 3 1 0 .750 2-0 1-1 1-1 1-1 79 54 Won 2 Los Angeles 3 1 0 .750 1-0 2-1 2-1 3-1 63 76 Won 3 Arizona 1 3 0 .250 1-2 </td <td>Green Bav</td> <td>2</td> <td>1 0</td> <td>.667</td> <td>1-0</td> <td>1-1</td> <td>1-1</td> <td>1-1</td> <td>75</td> <td>67</td> <td>Won 1</td>	Green Bav	2	1 0	.667	1-0	1-1	1-1	1-1	75	67	Won 1
Chicago 1 3 0 250 250 1-1 0-2 1-0 1-2 62 97 Won 1 Team W L T Pct. How Div. Conf. PF PA Streak New Orleans 1 3 0 250 0-2 1-1 0-1 0-2 1-1 1-2 109 118 Lost 2 New Orleans 1 3 0 250 0-2 1-1 0-1 0-2 114 130 Won 1 Tampa Bay 1 3 0 250 0-2 1-1 1-0 1-2 77 128 Lost 3 Team W L T Pct. How Away Div. Conf. PF PA Streak Seattle 3 1 0 .750 2-0 1-1 1-1 1-1 79 54 Won 2 Los Angeles 3 1 0 .750 1-0 2-1 2-1 3-1 63 76 Won 3 Arizona 1 3 0 .250	•	1	3 0		0-1	1-2	0-2	0-2			
Team	Chicago	1	3 0	.250	1-1		1-0	1-2	62	97	Won 1
Team W L T Pct. Home Hway Div. Conf. PF. PA Streak Atlanta 3 1 0 .750 1-1 2-0 2-1 2-1 152 124 Won 3 Carolina 1 3 0 .250 1-1 0-2 0-1 1-2 109 118 Lost 2 New Orleans 1 3 0 .250 0-2 1-1 0-1 0-2 114 130 Won 1 Tampa Bay 1 3 0 .250 0-2 1-1 1-0 1-2 77 128 Lost 3 Team By L T Pct. Home Away Div. Conf. PF PA Streak Seattle 3 1 0 .750 2-0 1-1 1-1 1-1 79 54 Won 2 Los Angeles 3 1 0 .750 1-0 2-1 2-1 3-1 3-1 6 Won 3 Arizona 1 3 0 .250 1-2 0-1 0-1 1-1 92 80 Lost 2	J										
Atlanta 3 1 0 .750 1-1 2-0 2-1 2-1 152 124 Won 3 Carolina 1 3 0 .250 1-1 0-2 0-1 1-2 109 118 Lost 2 New Orleans 1 3 0 .250 0-2 1-1 0-1 0-2 114 130 Won 1 Tampa Bay 1 3 0 .250 0-2 1-1 1-0 1-2 77 128 Lost 3 **Team** **W L T Pct.** **Home Away** **Div.** **Conf.** **PF*** **PA** **Seattle** **Sea					N	FC Sou	ıth				
Carolina 1 3 0 .250 1-1 0-2 0-1 1-2 109 118 Lost 2 New Orleans 1 3 0 .250 0-2 1-1 0-1 0-2 114 130 Won 1 Tampa Bay 1 3 0 .250 0-2 1-1 1-0 1-2 77 128 Lost 3 Sective Sective Sective Conf. PF PA Streak Seattle 3 1 0 .750 2-0 1-1 1-1 1-1 79 54 Won 2 Los Angeles 3 1 0 .750 1-0 2-1 2-1 3-1 63 76 Won 3 Arizona 1 3 0 .250 1-2 0-1 0-1 1-1 92 80 Lost 2	Team	w	LI	Pct.				Conf.	PF	PA	Streak
New Orleans 1 3 0 250 0-2 1-1 0-1 0-2 114 130 Won 1 Tampa Bay Tampa Bay Image: Normal Section of the Colspan="8">Image: Normal Section of	Atlanta	3	1 0	.750	1-1	2-0	2-1	2-1	152	124	Won 3
Tampa Bay 1 3 0 .250 0-2 1-1 1-0 1-2 77 128 Lost 3 IFC W=5T Team W L T Pct. Home Away Div. Conf. PF PA Streak Seattle 3 1 0 .750 2-0 1-1 1-1 1-1 79 54 Won 2 Los Angeles 3 1 0 .750 1-0 2-1 2-1 3-1 63 76 Won 3 Arizona 1 3 0 .250 1-2 0-1 0-1 1-1 92 80 Lost 2	Carolina	1	3 0	.250	1-1	0-2	0-1	1-2	109	118	Lost 2
Tampa Bay 1 3 0 .250 0-2 1-1 1-0 1-2 77 128 Lost 3 Intermole Bay 1 and 1	New Orleans	1	3 0	.250	0-2	1-1	0-1	0-2	114	130	Won 1
NFC West Team W L T Pct. Home Away Div. Conf. PF PA Streak Seattle 3 1 0 .750 2-0 1-1 1-1 79 54 Won 2 Los Angeles 3 1 0 .750 1-0 2-1 2-1 3-1 63 76 Won 3 Arizona 1 3 0 .250 1-2 0-1 0-1 1-1 92 80 Lost 2	Tampa Bav				0-2		1-0		77	128	Lost 3
Team W L T Pct. Home Away Div. Conf. PF PA Streak Seattle 3 1 0 .750 2-0 1-1 1-1 1-1 1-1 7-9 5-4 Won 2 54 Won 2 Won 3 Los Angeles 3 1 0 .750 1-0 2-1 2-1 1-1 1-1 7-1 7-9 7-9 7-9 54 Won 3 Won 3 Arizona 1 3 0 .250 1-2 0-1 1-1 1-1 1-1 7-9 80 Lost 2	,										
Team W L T Pct. Home Away Div. Conf. PF PA Streak Seattle 3 1 0 .750 2-0 1-1 1-1 1-1 1-1 1-1 7-9 5-4 Won 2 54 Won 2 Los Angeles 3 1 0 .750 1-0 2-1 2-1 1-1 1-1 1-1 1-1 7-9 7-9 Won 3 76 Won 3 Arizona 1 3 0 .250 1-2 0-1 1-1 1-1 1-1 1-1 1-1 1-1 1-1 1-1 1-1	NFC West										
Seattle 3 1 0 .750 2-0 1-1 1-1 1-1 79 54 Won 2 Los Angeles 3 1 0 .750 1-0 2-1 2-1 3-1 63 76 Won 3 Arizona 1 3 0 .250 1-2 0-1 0-1 1-1 92 80 Lost 2					1	NFC We	st				
Los Angeles 3 1 0 .750 1-0 2-1 2-1 3-1 63 76 Won 3 Arizona 1 3 0 .250 1-2 0-1 0-1 1-1 92 80 Lost 2	Team	w	LI	Pct.	_			Conf.	PF	PA	Streak
Arizona 1 3 0 .250 1-2 0-1 0-1 1-1 92 80 Lost 2					Home	Away	Div.				
	Seattle	3	1 0	.750	Home 2-0	Away 1-1	Div. 1-1	1-1	79	54	Won 2
	Seattle Los Angeles	3	1 0	.750 .750	2-0 1-0	Away 1-1 2-1	Div. 1-1 2-1	1-1 3-1	79 63	54 76	Won 2 Won 3

VIKINGS 2016 TEAM NOTES



FIRST ROUND FOCUS

The Vikings feature 14 players on the roster who entered the NFL as 1st-round draft choices, 11 of which were selected by the Vikings.

VIKINGS 1ST-ROUND TALENTS

PLAYER, TEAM	SEASON, SELECTION
Terence Newman, Dallas	2003, #5
Chad Greenway, Minnesota	2006, #17
Adrian Peterson, Minnesota	2007, #7
Andre Smith, Cincinnati	2009, #6
Sam Bradford, St. Louis	2010, #1
Matt Kalil, Minnesota	2012, #4
Harrison Smith, Minnesota	2012, #29
Sharrif Floyd, Minnesota	2013, #23
Xavier Rhodes, Minnesota	2013, #25
Cordarrelle Patterson, Minnesota	2013, #29
Anthony Barr, Minnesota	2014, #9
Teddy Bridgewater, Minnesota	2014, #32
Trae Waynes, Minnesota	2015, #11
Laquon Treadwell, Minnesota	2016, #23

ALOHA VIKINGS

The Vikings have 11 players who have earned a combined 19 Pro Bowl honors during their careers.

PRO BOWL BERTHS AMONG VIKINGS

PLAYER	SEASONS
Adrian Peterson, RB, 7	.2007, '08, '09, '10, '12, '13, '15
Chad Greenway, LB, 2	2011, '12
Terence Newman, CB, 2 (Dallas)	2007, '08
Matt Kalil, T, 1	2012
Kyle Rudolph, TE, 1	2012
Blair Walsh, K, 1	2012
Cordarrelle Patterson, KR, 1	2013
Everson Griffen, DE, 1	2015
Harrison Smith, S, 1	2015
Anthony Barr, LB, 1	2015
Teddy Bridgewater, QB, 1	2015

HOUSEWARMING PARTY

The Vikings opened U.S. Bank Stadium in style with a nationally-televised NBC Sunday Night Football game vs. border rival Green Bay (9/18). The 17-14 win gave the Vikings a 3-0 mark when opening their home fields, at Met Stadium in 1961 (the opening game of the franchise), the Metrodome in 1982 and now U.S. Bank Stadium. Packers WR Jordy Nelson scored the 1st TD in the new stadium on a 1-yard pass from Aaron Rodgers at 5:04 in the 1st quarter. Vikings TE Kyle Rudolph scored the 1st Vikings TD in the venue at 10:14 of the 2nd quarter on an 8-yard scoring throw from Sam Bradford.

VIKINGS OPENING GAMES AT THEIR STADIUMS

GAME	SCORE
Met Stadium, 9/17/61 vs. Chicago (32,236)	W 37-13
HHH Metrodome, 9/12/82 vs. Tampa Bay (58,44)	W 17-10
U.S. Bank Stadium, 9/18/16 vs. Green Bay (68,813)	W 17-14

SUPER MEN

The Vikings have 3 players and 4 coaches who have been in the Super Bowl, including Head Coach Mike Zimmer, who helped Dallas claim Super Bowl XXX.

VIKINGS WITH SUPER BOWL EXPERIENCE

PARTICIPANT, TEAM	SUPER BOWL
Mike Zimmer, Dallas	XXX vs. Pittsburgh
Norv Turner, Dallas	XXVII vs. Buffalo, XXVIII vs. Buffalo
Hank Fraley, Philadelphia (player)	XXXIX vs. New England
Adam Zimmer, New Orleans	XLIV vs. Indianapolis
Linval Joseph, NY Giants (player)	XLVI vs. New England
Justin Trattou, NY Giants (player)	XLVI vs. New England
Alex Boone, San Francisco (player)	XLVII vs. Baltimore
Ronnie Hillman, Denver (player)	50 vs. Carolina

TEAM RECORDS SINCE 1970 MERGER

The Vikings **401** wins since the **1970** AFL-NFL merger rank 7th in the NFL over that span and trail only behind Dallas and San Francisco in the NFC. The Vikings have won 17 Division titles since the 1970 season, the 4th-most among NFL teams, and have made 26 playoff appearances, the 3rd-most in the NFL and 2nd in the NFC behind only Dallas.

Wins by NFL teams since the 1970 AFL-NFL merger

Team	Wins
1) Pittsburgh	436
2) Denver	421
3) Dallas	416
4) Miami	415
5) New England	402
6t) Minnesota	401
6t) San Francisco	401

Playoff berths by NFL teams since the 1970 AFL-NFL merger

ieam	Piayoπs
1) Pittsburgh	28
2) Dallas	27
3) Minnesota	26
4) San Francisco	24

Division titles by NFL teams since the 1970 AFL-NFL merger

lealli	riayons
1) Pittsburgh	21
2) San Francisco	19
3) Dallas	18
4t) Minnesota	17
4t) New England	17

HOME FIELD ADVANTAGE

The Vikings began a 2-year stint at TCF Bank Stadium in 2014 hoping to continue the strong home record they have held throughout their history. The Vikings finished 11-6 (11-5 in 2014-15) in their 17 regular season games at TCF Bank Stadium. The Vikings have amassed the 3rd-most home wins by an NFL team since the 1970 AFL-NFL merger. The club moved from Metropolitan Stadium following the 1981 season, playing at Mall of America Field at HHH Metrodome starting in 1982. The Vikings played 260 regular season and playoff games indoors, notching a 168-92 record. In 2010 the team endured the loss of the final 2 home games of the season following the collapse of the Dome roof due to heavy snows and blizzard conditions. The Vikings played "host" to the NY Giants at Detroit's Ford Field and played the regular season home finale at TCF Bank Stadium on the University of Minnesota campus when Chicago visited for a Monday Night Football matchup on 12/20/10. Ironically, the game was 29 years to the day since the last outdoor Vikings game in Minnesota, the finale at Met Stadium on 12/20/81 against Kansas City.

Home records of NFL teams since the 1970 AFL-NFL merger

realli	VVIIIS
Pittsburgh	258-99-1
Denver	251-104-4
Minnesota	240-118-1
Miami	235-120-1
Dallas	232-126
New England	231-127
Green Bay	225-126-6
San Francisco	221-134-3

Vikings best home records- regular season

Team	Record	
1989	8-0	
1998	8-0	9-1 w/playoffs
2009	8-0	9-0 w/playoffs
1969	7-0	9-0 w/playoffs
1970	7-0	
1973	7-0	9-0 w/playoffs
1975	7-0	

VIKINGS 2015 TEAM NOTES



4 OUARTERS OR MORE

The Vikings OT win vs. St. Louis in 2015 was the 2nd in TCF Bank Stadium and the current 4-game OT win streak is the longest in Vikings history. The Vikings are 3-0 in OT games under Mike Zimmer.

Vikings Recent OT Games	
Game	Score
11/8/15 vs. St. Louis	21-18 W
12/7/14 vs. NY Jets	30-24 W
10/26/14 at Tampa Bay	19-13 W
12/1/13 vs. Chicago	23-20 W
11/24/13 at Green Bay	26-26 T
9/9/12 vs. Jacksonville	26-23 W

SPECIAL DELIVERY

The Vikings have notched 6 KO Return TDs, 4 PR TDs and 2 TDs on blocked punt returns during the 6 seasons (2011-16) Mike Priefer has led the Vikings special teams units. The Vikings return and coverage units rank among the NFL leaders in recent seasons. Marcus Sherels extended his own team record with his 4th career PRTD at Carolina (9/25/16), double the number of the next 2 Vikings punt returners.

2011-16 NFL Special Teams TDs Team S 1) Minnesota 12- (4 2) Philadelphia 11- 3) Baltimore 10- (4 PR, 4	(5 PR, 2 KR, 4 BPR)
2013-16 NFL Punt Return Average	
Team 1) Baltimore	
2011-16 NFL Kickoff Return Average	
Team	KOR Avg.
1) Baltimore	
2) Minnesota	
3) Kansas City	24.6
2011-16 NFL Kickoff Return Touchdown Team 1) Minnesota 2) Baltimore	KO Returns/TDs 269/6
3) Kansas City	238/3

VIKINGS BLOCK PARTY

The Vikings set a club record with 2 blocked punts for TDs vs. Carolina (11/30/14). Vikings WR Adam Thielen blocked the 1st punt of the day and returned it for the TD, becoming only the 4th Viking to do so in team history and the 1st since 1973. In the 2015 season opener at San Francisco (9/14), Andrew Sendejo blocked Phil Dawson's 1st FG attempt of the season and Marcus Sherels returned it 44 yards, the 2nd-longest in Vikings history. Longest Blocked FG Return-Vikings

Placked EG Pat

Player, Game	Blocked FG Ket.
Antoine Winfield, at New Orleans, 10/6/08	59t
Marcus Sherels, at San Francisco, 9/14/15	
Blocked Punts Returned for TDs in a Game- NFL	(*- both in a half, both in 1st)
Game	TDs
NY Giants vs. Philadelphia, 10/24/43	2
Miami vs. Baltimore, 11/11/73	2
Detroit vs. Green Bay, 9/21/75	2*
Kansas City vs. Cleveland, 9/30/90	
Minnesota vs. Carolina, 11/30/14	
Longest Blocked Punt Return TDs - Vikings Player, Game Everson Griffen, vs. Carolina, 11/30/14 Adam Thielen, vs. Carolina, 11/30/14 Nate Allen, vs. NY Giants, 10/17/76	30t
Most Blocked Punts in a Game - Vikings Players, Game Adam Thielen, Jasper Brinkley; vs. Carolina, Rick Bell, Randy Holloway; vs. Chicago, 12/11/8:	

SCORING SPREE

Cordarrelle Patterson tied the 3rd-fastest score to open a game in Vikings history twice with 105 and 109-yard kickoff returns.

Fastest Scores in Vikings History	
Player, Game, Play	Elapsed Time
Gerald Hodges, vs. NY Jets (12/7/14), 27t INT Retur	n0:12
Percy Harvin, at Detroit (9/30/12), 105t KOR	0:12
Cordarrelle Patterson, vs. Green Bay (10/27/13), 10	9t KOR 0:13
Cordarrelle Patterson, at Chicgao (9/15/13), 105	t KOR 0:13
Napolean Harris, at Jacksonville (11/23/08), 27t FR.	0:13
Travis Taylor, vs. New Orleans (9/25/05), 24t Pass	0:13

THE REAL CORDARRELLE DEAL

Cordarrelle Patterson returned his 4th career KOR TD vs. Seattle (12/6/15), 1 shy of matching the team record and tied the team mark with 2 in a season. Patterson led the NFL in KO return average at 31.8 in 2015 and as a rookie in 2013.

in 2013.
2016 NFL Kickoff Return Leaders Player, Team Cordarrelle Patterson, Minnesota
2013-16 NFL Kickoff Return Touchdowns Player, Season TDs Cordarrelle Patterson, Minnesota
Jacoby Jones
Longest Kickoff Returns- Vikings
Player, Game Yards Cordarrelle Patterson, vs. Green Bay, 10/27/13 109t Cordarrelle Patterson, at Chicago, 9/15/13 105t Percy Harvin, at Detroit, 9/30/12 105t Percy Harvin, at Atlanta, 11/27/11 104 Aundrae Allison, vs. Detroit, 12/2/07 104t Percy Harvin, at San Diego, 9/11/11 103t Cordarrelle Patterson, vs. Seattle, 12/6/15 101t Percy Harvin, vs. San Francisco, 9/27/09 101t Lance Rentzel, vs. Baltimore, 11/14/65 101t Eddie Payton, vs. Oakland, 9/14/81 99t Clinton Jones, vs. NY Giants, 11/5/67 96t Percy Harvin, vs. Dallas, 10/17/10 95t Cordarrelle Patterson, at Oakland, 11/15/15 93t Herschel Walker, vs. Philadelphia, 11/19/89 93t
Cordarrelle Patterson, at Chicago, 9/15/13105t Percy Harvin, at Detroit, 9/30/12105t
Percy Harvin, at Atlanta, 11/27/11
Percy Harvin, at San Diego, 9/11/11 103t
Percy Harvin, vs. San Francisco, 9/27/09
Eddice Nertizer, vs. Baltimore, 11/14/05
Percy Harvin, vs. Dallas, 10/17/10
Herschel Walker, vs. Philadelphia, 11/19/8993t
Vikings Kickoπ Keturn Average- Season
Player, Season Avg Cordarrelle Patterson, 2013 32.4 yds Cordarrelle Patterson, 2015 31.8 yds Aundrae Allison, 2007 28.7 yds
Aundrae Allison, 2007
NFL Kickoff Return Average in a Season since 1970 NFL Merger
Player, Team, Season Avg Jim Duncan, Baltimore, 1970 35.4 Ron Brown, LA Rams, 1985 32.8 Cecil Turner, Chicago, 1970 32.7
Cecil Turner, Chicago, 1970
Career KO Return TDs- Vikings
Player KORTDs Percy Harvin5
Cordarrelle Patterson
Single-Season KO Return TDs- Vikings
Player KORTDs Cordarrelle Patterson, 20152 (93t, 101t)
Cordarrelle Patterson, 2015
Career 50+ Yard KO Returns- Vikings
Player 50+ Returns Cordarrelle Patterson11
Percy Harvin9
Single-Season 50+ Yard KO Returns- Vikings Player 50+ Returns
Cordarrelle Patterson, 2013
Longest Plays in NFL History
Player, Game Play Cordarrelle Patterson, Minn vs. GB (10/23/07)109t KOR
Antonio Cromartie, SD at Minn (11/4/07)109t missed FG return Jacoby Jones, Balt vs. Dall (10/14/12)108t KOR
Kandali Cobb, GB vs. NO (9/8/11)108t KOR Ellis Hobbs, NE at NY Jets (9/9/07)108t KOR
Player, Game Playe



REACHING 100

Adrian Peterson holds the Vikings career record with **49 regular season** games (**50 with playoffs**) of 100+ yards rushing:

Peterson's Regular Season 100-Yard Rushing Performances (Yds/Att/TD)

retersorrs negatar season roo	rara masining
vs. Atlanta, 9/9/07	103/19/0
at Kansas City, 9/23/07	102/25/1
vs. Green Bav, 9/30/07	112/12/0
at Chicago, 10/14/07	224/20/3
at Chicago, 10/14/07vs. San Diego, 11/4/07*	296/30/3
vs. Detroit, 12/2/07	116/15/2
at Green Bay, 9/8/08	103/19/1
vs. Indianapolis, 9/14/08	160/29/0
vs. Detroit, 10/12/08	111/25/0
at Chicago, 10/19/08	
vs. Houston, 11/2/08	
vs. Green Bay, 11/9/08	
vs. Chicago, 11/30/08	
at Detroit, 12/7/08	105/22/0
at Arizona, 12/14/08	
vs. N.Y. Giants, 12/28/08	
at Cleveland, 9/13/09	180/25/3
vs. Baltimore, 10/18/09	143/22/0
vs. Detroit, 11/15/09	133/18/2
at New Orleans, 1/24/10#	122/25/3
vs. Miami, 9/19/10	145/28/1
vs. Detroit, 9/26/10	160/23/2
at Green Bay, 10/24/10	131/28/1
vs. Buffalo, 12/5/10	107/16/3
at Philadelphia, 12/28/10	118/22/1
vs. Tampa Bay, 9/18/11	
vs. Arizona, 10/9/11	122/29/3
vs. Green Bay, 10/23/11	175/24/1
@ Detroit, 9/30/12	102/21/0
vs. Arizona, 10/21/12	153/23/1
vs. Tampa Bay, 10/25/12	123/15/1
@ Seattle, 11/4/12	182/17/2
vs. Detroit, 11/11/12	171/27/1
@ Chicago, 11/25/12	108/18/0
@ Green Bay, 12/2/12	210/21/1
vs. Chicago, 12/9/12	154/31/2
@ St. Louis, 12/16/12	
vs. Green Bay, 12/30/12	199/34/1
@ Chicago, 9/15/13	100/26/0
vs. Pittsburgh, 9/29/13^	140/23/2
@ Dallas, 10/3/13	140/25/1
@ Green Bay, 11/24/13	146/32/1
vs. Chicago, 12/1/13	211/35/0
vs. Detroit, 9/20/15	134/29/0
vs. San Diego, 9/27/15	126/20/2
@ Chicago, 11/1/15	103/20/0
vs. St. Louis, 11/8/15	125/29/1
@ Oakland, 11/15/15	
@ Atlanta, 11/29/15	
vs. NY Giants, 12/27/15	104/22/1
* NFL Record, # Playoffs, ^ Interna	tional Series
The freeding in Flayons, " litterno	donar Jenes

SINGLE-GAME RUSHING HIGHS

 $\textbf{Peterson} \ \text{owns 10 of the top 11 Vikings single-game rushing totals}.$

. the top viimigs single game rasining total
Rushing Yards - Vikings
Player, Game
Adrian Peterson, vs. San Diego, 11/4/07
Adrian Peterson, at Chicago, 10/14/07
Adrian Peterson, at St. Louis, 12/16/12
Adrian Peterson, vs. Chicago, 12/1/13
Adrian Peterson, at Green Bay, 12/2/12
Adrian Peterson, at Oakland, 11/15/15
Chuck Foreman, at Philadelphia, 10/24/76
Adrian Peterson, vs. Green Bay, 12/30/12
Adrian Peterson, vs. Green Bay, 11/9/08
Adrian Peterson, at Seattle, 11/4/12
Adrian Peterson, at Cleveland, 9/13/09

PETERSON'S CAREER TDS

Game, Date * Playoffs @International Series Game at London Pla	
vs. Atlanta, 9/9/07 60 pass from T. Jackso	
at Kansas City, 9/23/0711 ru	
at Chicago, 10/14/07 (3)67 run, 73 run, 35 ru	
at Dallas, 10/21/07	
vs. San Diego, 11/4/07 (3)	
vs. Detroit, 12/2/07 (2)	
at Green Bay, 9/8/08	
at Tennessee, 9/28/08 (2)	
at Chicago, 10/19/08 (2)	
vs. Houston, 11/2/08	
vs. Green Bay, 11/9/0829 ru	
at Jacksonville, 11/23/08	
vs. Chicago, 11/30/081 ru	
vs. N.Y. Giants, 12/30/0867 ru	
vs. Philadelphia, 1/4/09 * (2)	ın
at Cleveland, 9/13/09 (3)1 run, 1 run, 1 run, 64 ru	in
at Detroit, 9/20/0927 ru	
vs. Green Bay, 10/5/09 1 ru	
at St. Louis, 10/11/09 (2)5 run, 7 ru	
at Pittsburgh, 10/25/092 ru	
at Green Bay, 11/1/091 ru	
vs. Detroit, 11/15/09 (2)	
vs. Chicago, 11/29/095 ru	
vs. Cincinnati, 12/13/09 (2)1 run, 3 ru	
at Carolina, 12/20/094 ru	
at Chicago, 12/28/09 (2)1 run, 1 ru	
vs. N.Y. Giants, 1/3/10	
at New Orleans, 1/24/10 * (3)	
vs. Detroit, 9/26/10 (2)	n
vs. Dallas, 10/17/10	
at Green Bay, 10/24/10	
at New England, 10/31/10	
vs. Arizona, 11/7/10 (2)12 pass from Favre, 4 ru	
at Washington, 11/28/105 ru	
vs. Buffalo, 12/5/10 (3)2 run, 3 run, 43 ru	
at Philadelphia, 12/28/10	
vs. Tampa Bay, 9/18/11 (2)1 run, 9 ru	
vs. Detroit, 9/25/116 ru	
vs. Arizona, 10/9/11 (3) 4 run, 24 run, 14 ru	
at Chicago, 10/16/114 ru	in
vs. Green Bay, 10/23/111 ru	
at Carolina, 10/30/11 (2) 19 pass from Ponder, 9 ru	
at Green Bay, 11/14/113 ru	
vs. Oakland, 11/20/1112 ru	n
at Washington, 12/24/111 ru	
vs. Jacksonville, 9/9/12 (2)3 run, 2 ru	
vs. Arizona, 10/21/1213 ru	n
vs. Tampa Bay, 10/25/1264 ru	
at Seattle, 11/4/12 (2)1 run, 4 ru	
vs. Detroit, 11/11/12	
at Green Bay, 12/2/1282 ru	
vs. Chicago, 12/9/12 (2)1 run, 1 ru	
at St. Louis, 12/16/12	
vs. Green Bay, 12/30/12 (2)7 run, 2 pass from Ponde at Detroit, 9/8/13 (3)78 run, 4 run, 4 pass from Ponde	
vs. Cleveland, 9/22/132 ru	
vs. Cleveland, 9/22/13	
vs. Green Bay, 10/27/138 ru	
at Dallas, 11/3/1311 ru	
vs. Washington, 11/7/13 (2)	
at Green Bay, 11/24/131 ru	
vs. San Diego, 9/27/15 (2)	
at Denver, 10/4/15	
vs. St. Louis, 11/8/15	
at Oakland, 11/15/1580 ru	
vs. Green Bay, 11/22/156 ru	
at Atlanta, 11/29/151 run, 35 ru	
at Arizona, 12/10/159 ru	
vs. NY Giants, 12/27/152 ru	
at Green Bay, 1/3/163 ru	
Totals 107 (102 regular season; 97 rushing, 5 receiving	J)



RUSHING TO THE TOP

Since entering the league in 2007, Peterson has rushed for 11,725 yards and 97 TDs. Peterson is the 3rd-fastest in NFL history to break the 11,000-yard mark.

NFL Rushing Yards - current playe	ers			
Player	Rushi	ing Yards		
1) Frank Gore, SF/IND		12,293		
2) Adrian Peterson, MIN	•••••	11,725		
NFL Rushing Touchdowns - currer	nt plavers			
Player	Touchdow	ns		
1) Adrian Peterson, MIN		97		
2) Frank Gore, SF/IND		.70		
Career Rushing Leaders - Vikings				
Player	Att.	Yds.	Avg.	TD
1) Adrian Peterson, 2007-present	2,412	11,725	4.9	97
2) Robert Smith, 1993-00	1,411	6,818	4.8	32

Player	Rec.
1) Ted Brown	339
2) Chuck Foreman	336
3) Rickey Young	292
4) Bill Brown	284
5) Darrin Nelson	251
6) Adrian Peterson	240

GLASS HALF FULL

Peterson has rushed for 100 yards or more in a half 18 times in his career, 10 times in the 1st half, 8 in the 2nd half- most recently 110 yards in the 2nd half at Atlanta (11/29/15).

100 Yards Rushing In A Half - Vikings	
Plaver Ga	imes
1) Adrian Peterson, 2007-present 1	
2) Robert Smith, 1993-00	2
<u>Vikings Rushing Yards in a Half</u>	
Player	
Adrian Peterson vs. San Diego (11/4/07) 253 (2nd half)
Adrian Peterson @ Cleveland (9/13/09)	
Adrian Peterson @ Oakland (11/15/15)	154 (2nd half)
Chuck Foreman @ Philadelphia (10/24/76))145 (2nd half)
Adrian Peterson @ Seattle (11/4/12)	144 (1st half)
Adrian Peterson vs. Chicago (12/1/13)	139 (2nd half)
Adrian Peterson @ Green Bay (12/2/12)	126 (1t half)
Adrian Peterson vs. Chicago (12/9/12)	125 (1st half)
Robert Smith @ St. Louis (9/13/98)	121 (1st half)
Adrian Peterson @ St. Louis (12/16/12).	119 (1st half)

Adrian Peterson @ Chicago (10/14/07) 119 (2nd half) Adrian Peterson vs. Indianapolis (9/14/08)118 (1st half)

ABOVE THE AVERAGE

Adrian Peterson has moved among the NFL's all-time greats in rushing average in his career.

NFL Single-Season Rushing Average Leaders - I	minimum 200 attempts
Player	Avg.
Jim Brown, 1963 (291 att / 1,863 yds)	6.4
Jamaal Charles, 2010 (230 att / 1,467 yds)	6.4
Barry Sanders, 1997 (334 att / 2,053 yds)	6.1
Adrian Peterson, 2012 (348 att / 2,097 yds)	6.0
O.J. Simpson, 1973 (332 att / 2,003 yds)	6.0

RUSHING RACE

Adrian Peterson led the NFL in rushing in 2015 with 1,485 yards. Peterson is the only Vikings RB to lead the NFL in rushing, achieving the feat 3 times in his career, also in 2008 (1,760 yards) and in 2012 (2,097 yards) when he was named NFL MVP.

Adrian Peterson in the N	
Season	Yards/Rank
2007	1,342/#2
2008	1,760/#1
2009	1,383/#5
2010	1,298/#6
2011	970/#18
2012	2,097/#1
2013	1,266/#5
2015	1,485/#1

200 HUNDY RUNNING

Peterson broke the 200-yard plateau for the 6th time in his career at Oakland to tie an NFL record held by O.J. Simpson. Peterson broke the 10,000-yard barrier with a 200-yard rushing game (211 vs. Chicago on 12/1/13) and also broke the 11,000-yard plateau with a 200-yard effort at Oakland (11/15/15).

Career Games with 200+ Rushin	<u>ig Yards</u>
Player, Years	200+ Games
1t) Adrian Peterson	6
1t) O.J. Simpson	6
3t) Tiki Barber	
3t) LaDainian Tomlinson	

NFL Career Rushing TDs	
Player	TDs
1) Emmitt Smith	164
2) LaDainian Tomlinson	145
3) Marcus Allen	123
4) Walter Payton	110
5) Jim Brown	
6) John Riggins	104
7t) Marshall Faulk	100
7t) Shaun Alexander	100
9) Barry Sanders	99
10) Adrian Peterson	97
11t) Franco Harris	
11t) Jerome Bettis	
,	

NFL Career TDs (*active)	
Player	TDs (Rush/Rec/Ret)
1) Jerry Rice	208 (10/197/1)
2) Emmitt Smith	175 (164/11/0)
3) LaDainian Tomlinson	162 (145/17/0)
4) Randy Moss	157 (0/156/1)
5) Terrell Owens	156 (3/153/0)
6) Marcus Allen	
7) Marshall Faulk	136 (100/36/0)
8) Cris Carter	131 (0/130/1)
9) Marvin Harrison	128 (0/128/0
10) Jim Brown	126 (106/20/0)
11) Walter Payton	125 (110/15/0)
12) John Riggins	116 (104/12/0)
13) Lenny Moore	
14) Shaun Alexander	112 (100/12/0)
15) Tony Gonzalez	111 (0/111/0)
16) Barry Sanders	
17t) Tim Brown	105 (1/100/4)
17t) Don Hutson	
19) Antonio Gates*	
20) Adrian Peterson*	
21t) Larry Fitzgerald*	
21t) Steve Largent	
23t) Franco Harris	
23t) Curtis Martin	
25) Eric Dickerson	96 (90/6/0)



ADRIAN PETERSON'S LONG RUNS

Peterson owns 4 of the 8 longest runs in Vikings history and is the only Viking with a pair of 80-yard runs in a single season.

NFL Career Runs of 70+ Yards	
Player	70+ Runs
1t) Adrian Peterson	8
1t) Fred Taylor	7
1t) Chris Johnson	7
	_

re, burry surracts	,
Vikings Career 50+ Yard Plays	
Player	50+ Plays
1) Adrian Peterson 27 (2	3 runs, 2 catches, 2 KOR)
2) Randy Moss	26 (25 catches, 1 PR)

·	
Longest Runs in Vikings History	
Player, Game	Run
1) Chester Taylor, at Seattle, 10/22/06	95t
2) Michael Bennett, at Tampa Bay, 11/3/02	85t
3) Chester Taylor, at San Francisco, 12/9/07	84t
4t) Adrian Peterson, at Green Bay, 12/2/12	82t
4t) Adrian Peterson, at St. Louis, 12/16/12	82t
6t) Adrian Peterson, at Oakland, 11/15/15	80t
6t) Adrian Peterson, vs. Detroit, 9/26/10	80t
6t) Clinton Jones, vs. Chicago, 11/2/69	80t

The following is a look at **Peterson's** longest career runs:

<u>Yards</u>	Game	W/L
1t) 82t	at St. Louis, 12/16/12	W
1t) 82t	at Green Bay, 12/2/12	L
3t) 80t	at Oakland, 11/15/15	W
3t) 80t	vs. Detroit, 9/26/10	W
5) 78t	at Detroit, 9/8/13	L
6) 75	at Detroit, 10/25/15	W
7) 74	at Seattle, 11/4/12	L
8) 73t	at Chicago, 10/14/07	W
9t) 67t	vs. N.Y. Giants, 12/28/08	W
	at Chicago, 10/14/07	
11t) 64t	vs. Tampa Bay, 10/25/12	L
	vs. San Diego, 11/4/07	
11t) 64t	at Cleveland, 9/13/09	W
	Series game in London	

CENTURY MARK

Peterson holds the Vikings mark for career 100-yard rushing performances with **49 in 122 career games** and has added 1 in playoff action. In 2012, Peterson had a streak of 8 consecutive 100-yard rushing games, a team record. Peterson led the NFL with 10 games over 100 yards during the 2012 season.

4) Adrian Peterson, 20157
5t) Adrian Peterson, 20076
5t) Robert Smith, 1997 6

TOPS IN TDS

Through 122 career games, Peterson has 97 rushing TDs, the most in team history. He has **102 total TDs**, the 2nd-most in Vikings history.

Most Career Rushing TDs - Vikings

Player	TDs
1) Adrian Peterson, 2007-present	97
2t) Chuck Foreman, 1973-79	52
2t) Bill Brown, 1962-74	52
Most Career Overall TDs - Vikings	
Most Career Overall TDs - Vikings Player, Years	TDs
•	

CLIMBING INTO IMMORTALITY

Adrian Peterson has climbed amongst the all-time leaders in NFL career rushing rushing leaders. His **11,725 career yards is currently 16th in NFL history**. Peterson is 2nd among active rushers behind Indianapolis' Frank Gore.

NFL Career Rushing Yards - * active

Player, Games	Yards
1) Emmitt Smith, 226	18,355
2) Walter Payton, 190	16,726
3) Barry Sanders, 153	15,269
4) Curtis Martin, 168	14,101
5) LaDainian Tomlinson, 170	13,684
6) Jerome Bettis, 192	13,662
7) Eric Dickerson, 146	13,259
8) Tony Dorsett, 173	12,739
9) Jim Brown, 118	12,312
10) Frank Gore*, 168	12,293
11) Marshall Faulk, 176	12,279
12) Edgerrin James, 148	12,246
13) Marcus Allen, 222	12,243
14) Franco Harris, 173	12,120
15) Thurman Thomas, 182	12,074
16) Adrian Peterson*, 122	11,725
17) Fred Taylor, 153	11,695
18) Steven Jackson, 161	11,438
19) John Riggins, 175	11,352
20) Corey Dillon, 150	11,241
21) O.J. Simpson, 135	11,236

PETERSON'S RECORD BOOK RE-DO

NFL 150+ Yard Games in a Season

Player 150+ Yd Game	s
1t) Adrian Peterson, 2012	7
1t) Earl Campbell, 1980	

NFL 150+ Yard Games in a Career

Player	150+ Yd Games
1) Barry Sanders	
2) Jim Brown	
3) Walter Payton	
4t) Adrian Peterson	18
4t) Eric Dickerson	
4t) Fmmitt Smith	

Top Rushing Games in NFL History

Player Yard	as
1) Ádrian Peterson, Minnesota vs. San Diego (11/4/07)29	96
2) Jamal Lewis, Baltimore vs. Cleveland (9/14/03)29	95
3) Jerome Harrison, Cleveland vs. Kansas City (12/20/09)28	36

Top Rushing Seasons in NFL History

Player	Yards
1) Eric Dickerson, LA Rams, 1984	
2) Adrian Peterson, Minnesota, 2012	2,097
3) Jamal Lewis, Baltimore, 2003	2,066
4) Barry Sanders, Detroit, 1997	2,053
5) Terrell Davis, Denver, 1998	2,008
6) Chris Johnson, Tennessee, 2009	2,006
7) O.J. Simpson, Buffalo, 1973	2,003

Most Seasons with 10+ Rushing TDs - NFL

Player	Seasons w/ 10+ Rushing TDs
1) LaDainian Tomlinson, 2001-09.	9
2t) Adrian Peterson, 2007-13, '1	58
2t) Emmitt Smith, 1990-92, '94-96	, '98-998

Single Season Rushing Leaders - Vikings

. laye.	
1) Adrian Peterson, 2012	.2,097
2) Adrian Peterson, 2008	.1,760
3) Robert Smith, 2000	1,521
4) Adrian Peterson, 2015	.1,485
5) Adrian Peterson, 2009	.1,383
6) Adrian Peterson, 2007	.1,341
7) Adrian Peterson, 2010	.1,298



TRADE BRINGS BRADFORD ABOARD

Sam Bradford was acquired on September 3 in a trade with Philadelphia that sent the Vikings 1st-round pick in 2017 and a 4th-round pick in 2018 to the Eagles. The former #1 overall pick in 2010, Bradford joins the Vikings with some key friendships already in place. He was college teammates with Adrian Peterson, played with fellow QB Shaun Hill in St. Louis (2014) and was coached by Vikings TÉ coach Pat Shurmur in both St. Louis (2010) and Philadelphia (2015) when Shurmur was the offensive coordinator for both clubs. Bradford had a career-high 3,725 yards and career-best 65.0 completion % for the Eagles in 2015. In his 65 career starts, Bradford has had a 100-yard rusher in the backfield with him 10 times, he has notched a 6-3-1 record in those games. Bradford started his 1st game as a Viking in the home opener against Green Bay (9/18), opening U.S. Bank Stadium with a strong performancethrowing for 286 yards and 2 TDs in the win. Bradford won his 2nd start as a Viking at defending NFC champion Carolina (9/25), leading a 2ndhalf surge that keyed a 22-10 Vikings win. Dating back to the 2015 Eagles season finale, Bradford has won 4 straight starts, the longest streak of his career. Bradford did not thow an interception and was not sacked vs. NY Giants (10/3) as the club won its 1st game on Monday Night Football since 2009. Bradford has a streak of 53 passing attempts without a sack or INT dating back to the last Vikings pass attempt of the 1st half at Carolina (9/25). Dating back to the 2015 season finale, Bradford has 3 games with a passer rating of 100+ points in the 4 contests.

2016 NFL Passer Rating Leaders

Matt Ryan, Atlanta	126.3
Jimmy Garoppolo, New England	119.0
Sam Bradford, Minnesota	105.5
David Carr, Oakland	104.6
Philip Rivers, San Diego	104.5

2016 NFL Passing Completion % Leaders (min. 75 attempts)

· iuye.	
Matt Ryan, Atlanta72	2.1
Sam Bradford, Minnesota69	.5

<u>2015-16 NFL Completion % - Since Week 17 2015 (1/3/16 - present)</u> Player (min 75 att)

Sam Bradford	72.2
Matt Ryan	71.0
Dak Prescott	67.9

<u>2015-16 NFL Passer Rating - Since Week 17 2015 (1/3/15 - present)</u> Plaver (min 75 att)

Matt Ryan	121.6
Sam Bradford	106.7
Carson Wentz	103.8

Bradford Career-High Passer Rating Games

u	2111	ıe	
-+	ш		

at Houston, 10/13/13	12/16, 11/ yds, 3 ID, 0 IN1, 134.6
at Washington, 10/4/15	15/28, 270 yds, 3 TD, 0 INT, 122.6
vs. Green Bay, 9/18/16	22/31, 286 yds, 2 TD, 0 INT, 121.2

Passing Yards in a Vikings QB's 1st Start

Player

Juni Diagram and Circuit Day (57 107 107 1107	
Sam Bradford, vs. Green Bay (9/18/16)	286
Teddy Bridgewater, vs. Atlanta (9/28/14)	317
Todd Bouman, vs. Tennessee (12/9/01)	348

TAKING CARE OF THE BALL

The Vikings have started 2 different QBs in the opening 3 games of the season and gone 4-0 behind Sam Bradford and Shaun Hill. Neither QB has thrown an INT on the season and the Vikings have not had an offensive turnover. The Vikings lone lost fumble on the season came on a defensive play when a Vikings player picked up a Green Bay fumble and then fumbled the ball back to the Packers in the home opener.

NFL Turnover Ratio

Team

Minnesota	+10 (11 takeaways, 1 turnovers)
Philadelphia	+6 (6 takeaways, 0 turnovers)
Buffalo	+6 (8 takeaways, 2 turnovers)

BRADFORD'S CAREER PASSING

PASSING

YearGP/GS	Att.	Comp.	Pct.	YardsY	ds/Att	TD	INT	LG	Sk/Yds I	Rating
2010 (St. L) 16/16	590	354	60.0	3,512	6.0	18	15	49	34/244	76.5
2011 (St. L) 10/10	357	191	53.5	2,164	6.1	6	6	68	36/248	70.5
2012 (St. L) 16/16	551	328	59.5	3,702	6.7	21	13	80t	35/233	82.6
2013 (St. L) 7/7	262	159	60.7	1,687	6.4	14	4	73	15/97	90.9
2014 (St. L)i	njured	reserve								
2015 (Phil)14/14	532	346	65.0	3,725	7.0	19	14	78t	28/200	86.4
2016 (MIN) 3/3	95	66	69.5	919	7.6	4	0	46	6/50	105.5
Totals66/66	2,387	1,444	60.5	15,509	6.5	82	52	80t	154/1072	81.9
Record as Starter (regular/playoffs): 28-37-1; 7-9 in 2010, 1-9 in 2011, 7-8-1 in 2012, 3-4 in 2013, 7/7 in 2015, 3-0 in 2016.										

BRADFORD'S TOUCHDOWNS

BRADFORD'S TOUCHDON	WNS
GAME	Plav
	1 pass to L. Robinson
	7 pass to M. Clayton, 17 pass to M. Clayton
	3 pass to D. Fells
vs. San Diego, 10/17/10	38 pass to D. Alexander
at Tampa Bay, 10/24/10	
vs. Carolina, 10/31/10	2 pass to D. Amendola, 23 pass to D. Fells
	5 pass to D. Amendola
vs. Atlanta, 11/21/10	
at Denver, 11/28/1036	pass to M. Hoonmanawanui, 2 pass to B. Bajema, 26 pass to Bajema
vs. New Orleans, 12/12/10	1 run
vs. San Francisco, 12/26/10	3 pass to L. Robinson
at NY Giants, 9/19/11	19 pass to D. Alexander
vs. Baltimore, 9/25/11	
vs. Washington, 10/2/11	15 pass to S. Jackson
	7 pass to B. Lloyd
vs. Seattle, 11/20/11	30 pass to B. Lloyd
	16 pass to B. Lloyd
	23 pass to B. Gibson
	1 pass to D. Amendola, 34 pass to B. Gibson, 1 pass to M. Mulligan
	7 pass to L. Kendricks, 51 pass to C. Givens
	1 run
	3 pass to A. Pettis
	50 pass to C. Givens
	36 pass to B. Quick, 2 pass to A. Pettis
	1 pass to B. Gibson, 2 pass to B. Gibson
	37 pass to L. Kendricks, 37 pass to C. Givens
	4 pass to B. Quick, 6 pass to D. Amendola, 6 pass to L. Kendricks
	80 pass to L. Kendricks, 5 pass to A. Pettis
	2 pass to A. Pettis
	13 pass to J. Cook, 1 pass to J. Cook
	6 pass to T. Austin, 3 pass to A. Pettis, 10 pass to T. Austin
	4 pass to A. Pettis
	23 pass to R. Mathews
	41 pass to J. Huff, 13 pass to B. Celek
	41 pass to J. Matthews
	2 pass to J. Huff
	5 pass to Z. Ertz, 10 pass to J. Mathews
	53 pass to N. Agholor
	4 pass to J. Mathews, 3 pass to J. Mathews
	8 pass to K. Rudolph, 25 pass to S. Diggs
	7 pass to K. Rudolph
	. ,

OFFENSE NOTES



DIGG THIS

Vikings rookie WR **Stefon Diggs** notched his 1st career 100-yard receiving game in his 1st career start and his 2nd career game played. Diggs' 129-yard outing vs. Kansas City (10/18/15) is the 5th-best among NFL rookies in 2015. **Diggs became the 1st Vikings rookie to lead the team in receptions (52) in the 55-season history of the Vikings franchise. Diggs notched his 4th career 100-yard game in the in the Vikings home opener vs. Green Bay (9/18). The Vikings are 4-0 when Diggs goes for 100 yards.**

(5, 10, 111c 111111g) and 1 0 1111cm 2.995 gods 101 11	, , , , , , , , , , , , , , , , , , , ,
2016 NFL Receiving Yards in a Game	
Player, Game	Yards
Marvin Jones, Detroit at Green Bay (9/25)	205
Stefon Diggs, Minnesota vs. Green Bay (9/18)	182
A.J. Green, Cincinnati at NY Jets (9/11)	
T.Y. Hilton, Indianapolis vs. San Diego (9/25)	
2016 NFL Receiving Yards	Yards
Player Julio Jones, Atlanta	
Marvin Jones, DetroitAJ. Green, Cincinnati	
Jarvis Landry, Miami	
Stefon Diggs, Minnesota	373 273
Steron Diggs, Milinesota	
2016 NFL Receptions for 1st Downs	
Player	1st Down Rec
Mike Evans, Tampa Bay	21
Michael Crabtree, Oakland	21
Antonio Brown, Pittsburgh	19
Stefon Diggs, Minnesota	18
A.J. Green, Cincinnati	18
Diggs' Career 100-Yard Games	
Game	Rec/Yds/TD
vs. Kansas City, 10/18/15, W 16-10	7/129/0
at Detroit, 10/25/15, W 28-19	6/108/1
at Tennessee, 9/11/16, W 25-16	7/103/0
vs. Green Bay, 9/18/16, W 17-14	9/182/1
Vikings 100-Yard Games in Opening 2 Seasons	
Player, Seasons	100+ Games
Randy Moss, 1998-99	11
John Gilliam, 1972-73	9
Cris Carter, 1990-91	6
Anthony Carter, 1985-86	
Stefon Diggs, 2015-16	
Sammy White, 1976-77	
Ahmad Rashad, 1976-77Nate Burleson, 2003-04	
Bernard Berrian, 2008-09	
Percy Harvin, 2009-10	
Vikings Receiving Yards in Opening 3 Games of a	
Player, Season	Yards
Gene Washington, 1969	397
Stefon Diggs, 2016 Cris Carter, 1997	325
CIIS Carler, 1997	297
Vikings With 100+ Receiving in Opening 2 Games	of a Season
Player, Season	Yards
Gene Washington, 1969	152, 172
Cris Carter, 1997	
Stefon Diggs, 2016	
Vikings Single-Game Receiving Yards	
Player, Game	Yards
Sammy White, vs. Detroit, 11/7/76	
Randy Moss, at Chicago, 11/14/99	204
Paul Flatley, at San Francisco, 10/24/65	202
Sidney Rice, vs. Detroit, 11/15/09	
Randy Moss, at Green Bay, 10/5/98	190
Anthony Carter, vs. Detroit, 11/6/88	
Antony Carter, at Dallas, 11/26/87	184
Stefon Diggs, vs. Green Bay, 9/18/16	182
Vikings Rookie Receptions in a Season	
Player, Season	Receptions
Randy Moss, 1998	
Percy Harvin, 2009	60

Stefon Diggs, 2015 52

HILL AT THE HELM

Shaun Hill enters his 15th NFL season in 2016, joining Vikings CB Terence Newman as the most veteran players on the roster. Hill originally entered the NFL as a rookie free agent in 2002 with the Vikings, serving as a backup QB from 2002-05. Hill signed with San Francisco as a free agent where he spent 2006-09, getting his first experience working with offensive coordinator Norv Turner and getting his first career starts, opening 16 games over 3 seasons for the Niners and posting a 10-6 record. Hill went on to start a career-high 10 games for Detroit in 2010 and played for the Lions from 2010-13. He spent 2014 with St. Louis where he started 8 games before returning to Minnesota for the 2015 season. Hill won his 1st start as a Viking in the 2016 opener at Tennessee. Hill's smart play is one of the key reasons the Vikings joined only Oakland and Dallas in Week 1 as teams without a sack or turnover.

HIII	1′5	$C\Delta$	REER	PASS	ING

	S		

YearGP/GS	Att.	Comp.	Pct.	Yards	Yds/Att	TD	INT	LG	Sk/Yds	Rating
2005 (Min)1/0	0	0	0.0	0	0.0	0	0	0	0/0	0.0
2007 (SF) 3/2	79	54	68.4	501	6.3	5	1	26	6/31	101.1
2008 (SF) 9/8	288	181	62.8	2,046	7.1	13	8	48t	23/148	87.5
2009 (SF) 6/6	155	87	56.1	843	6.1	5	2	61	18/107	79.6
2010 (Det) 11/10	416	257	61.8	2,686	6.5	16	12	75t	17/113	81.3
2011 (Det)2/0	3	2	66.7	33	11.0	0	0	28	0/0	103.5
2012 (Det) 1/0	13	10	76.9	172	13.2	2	0	46t	0/0	157.9
2013 (Det) 1/0	0	0	0.0	0	0.0	0	0	0	0/0	0.0
2014 (StL)9/8	229	145	63.3	1,657	7.2	8	7	63t	18/116	83.9
2015 (Min)3/0	7	2	28.6	15	2.1	0	0	9	1/11	39.6
2016 (Min)1/1	33	18	54.5	236	7.1	0	0	33	0/0	77.3
Totals47/35	1,223	756	61.8	8,289	6.8	49	30	75t	83/526	85.0

Record as Starter (regular/playoffs): 17-18; 2-0 in 2007, 5-3 in 2008, 3-3 in 2009, 3-7 in 2010, 3-5 in 2014, 1-0 in 2016

RUSHING

YearAtt.	Yards	Avg.	LG	TD
2005 (Min)2	-2	-1.0	-1	0
2007 (SF) 12	14	1.2	12	1
2008 (SF) 24	115	4.8	24	2
2009 (SF)8	70	8.8	22	0
2010 (Det)22	123	5.6	40	0
2011 (Det)1	-1	-1.0	-1	0
2012 (Det)1	-1	-1.0	-1	0
2013 (Det)2	-2	-1.0	-1	0
2014 (St. L) 10	10	1.0	9	1
2015 (Min)4	-5	-1.3	-1	0
2016 (Min)2	8	4.0	9	0
Totals88	329	3.7	40	4

HILL'S TOUCHDOWNS

HILL'S TOUCHDOWNS	
GAME	PLAY
vs. Minnesota, 12/9/07	5 pass to A. Battle
vs. Tampa Bay, 12/23/07	21 pass to D. Jackson, 5 pass to V. Davis, 23 pass to Gore
	2 pass to J. Hill
@ Arizona, 11/10/08	31 pass to J. Morgan, 18 pass to V. Davis
vs. St. Louis, 11/16/08	2 pass to V. Davis, 2 pass to B. Johnson, 1 run
@ Dallas, 11/23/08	18 pass to I. Bruce, 9 pass to D. Foster
@ Buffalo, 11/30/08	12 pass to I. Bruce
vs. New York Jets, 12/7/08	4 pass to F. Gore, 3 pass to B. Johnson
@ St. Louis, 12/21/08	3 pass to I. Bruce, 48 pass to J. Morgan
vs. Washington, 12/28/08	2 run, 9 pass to J. Hill
@ Arizona, 9/13/09	3 pass to F. Gore
@ Minnesota, 9/27/09	5 pass to V. Davis, 20 pass to V. Davis
vs. St. Louis, 10/4/09	13 pass to V. Davis, 24 pass to J. Morgan
vs. Philadelphia, 9/19/10	75 pass to J. Best, 19 pass to C. Johnson
	5 pass to T. Scheffler
@ Green Bay, 10/3/10	23 pass to C. Johnson, 21 pass to C. Johnson
vs. St. Louis, 10/10/101 pass	s to C. Johnson, 3 pass to B. Pettigrew, 26 pass to N. Burleson
@ New York Giants, 10/17/10	14 pass to N. Burleson
@ Dallas, 11/21/10	9 pass to N. Burleson, 14 pass to C. Johnson
vs. New England, 11/25/10	
@ Miami, 12/26/10	20 pass to B. Pettigrew, 53 pass to J. Best
	7 pass to N. Burleson
@ Tennessee, 9/23/12	3 pass to C. Johnson, 46 pass to T. Young
	63 pass to K. Britt
	35 pass to T. Mason, 4 pass to C. Harkey, 2 run
	35 pass to J. Cook, 1 pass to J. Cook
vs. New York Giants, 12/21/14	23 pass to L. Kendricks, 47 pass to C. Givens
TOTAL	53 (49 passing, 4 rushing)



RUDOLPH THE RED ZONE REINDEER

Kyle Rudolph is averaging a TD every 8.0 catches for his career (201rec/25 TDs). Rudolph became the 6th Vikings TE to break the 100-yard mark receiving in a game and his 106 yards vs. Green Bay rank 6th by a Vikings TE. The 2012 Pro Bowl MVP is set to break the Vikings career TD receptions by a TE mark of 28 by Steve Jordan. Rudolph scored the 1st Vikings TD in U.S. Bank Stadium during the home opener against Green Bay (9/18), catching an 8-yard TD pass from Sam Bradford at the 10:14 mark of the 2nd quarter.

2016 NFL 3rd-Down Receiving Leaders	Brd-Down Rec.
Player Kyle Rudolph, Minnesota	sra-Down Kec.
Cole Beasley, Dallas	
Jordan Reed, Washington	I I
Vikings Career TD Receptions by TEs	
Player	TDs
Steve Jordan	28
Kyle Rudolph	25
Visanthe Shiancoe	24
Vikings Single-Season TD Receptions by TEs	
Player	TDs
Visanthe Shiancoe, 2009	
Kyle Rudolph, 2012	
Joe Senser, 1981	
Joe Senser, 1961	0
Vikings Single-Game Receiving Yards by TEs	
Player, Game	Yards
Steve Jordan, at Washington, 11/2/86	
Visanthe Shiancoe, vs. Atlanta, 12/21/08	
Gordon Smith, at San Francisco, 11/26/61	
Joe Senser, vs. NY Jets, 12/26/82Steve Jordan, vs. Green Bay, 9/28/86	
Kyle Rudolph, vs. Green Bay, 11/22/15	
	100
Vikings Career Receptions by TEs	
Player Steve Jordan	Receptions
Visanthe Shiancoe	
Kyle Rudolph	
Jim Kleinsasser	
Vikings Career Yards by TEs	
Player	Yards
Steve Jordan	6,307
Visanthe Shiancoe	,
Kyle Rudolph	2.002

O-LINE OVERHAUL

The Vikings offensive line went through an overhaul with only C Joe Berger returning to start at the same spot as they did during 2015. Brandon Fusco moved from LG to RG to make way for free agent pickup LG Alex Boone, T.J. Clemmings moved into LT following Matt Kalil's injury and RT Andre Smith came from Cincinnati. Veteran line coach Tony Sparano was hired to tutor the unit for 2016.

Kyle Rudolph......2,002

2016 Vikings Offensive Line Starters

LT T.J. Clemmings ^	4th round, 2015, #110
LG Alex Boone	undrafted, 2009 (San Francisco)
C Joe Berger*	6th Round, 2005, #183 overall (Carolina)
RG Brandon Fusco^	6th Round, 2011, #172 overall
RT Andre Smith	1st Round, 2009, #6 overall (Cincinnati)
W	141

*returns to same position as 2015; ^starter in 2015 at different position

Vikings NFL Rushing Champions

2008	Adrian Peterson- 1,760
2012	Adrian Peterson- 2,097
2015	Adrian Peterson - 1.485

A SPECIAL KIND OF THIELEN

WR **Adam Thielen**, a native of Detroit Lakes, MN and product of Minnesota State University (formerly Mankato State), has been making the most of his opportunities since he was signed as a rookie free agent following the rookie tryout camp and eventually landed a spot on the 2013 Vikings practice squad where he stayed all season. He earned his 1st career start in 2014 at New Olreans and led the team in catches in 2014 at Green Bay. For his performance against Carolina in 2014, Thielen was recognized as the **NFC Special Teams Player of the Week**. In the 2014 finale vs. Chicago, Thielen notched his 1st career receiving TD on a 44-yard strike from Teddy Bridgewater, the only TD scored in the 13-9 Vikings victory.

,-
Minnesota State Players in the NFL Player, Position, Teams Seasons Bob Bruer, TE, San Francisco/Minnesota 1979-83 Tywan Mitchell, WR/TE, Arizona
Vikings Blocked Punt and Return TD on Same Play
Player, Game Play
Adam Thielen, vs. Carolina, 11/30/1430t return
Wally Hilgenberg, vs. Detroit, 11/11/732t return
Mike Reilly, vs. Chicago, 10/12/690t return
Jim Hargrove, vs. Pittsburgh, 11/26/670t return
Vikings Longest Fake Punts (* punter, others were up-backs)
Player, Game Play
Andrew Sendejo, at Chicago, 11/16/1448 run
*Bobby Walden, vs. San Francisco, 10/30/6645 run
Adam Thielen, at Green Bay, 1/3/1641 run
•
Rushing Yards in a Game by Vikings WRs
Player, Game Yards
Cordarrelle Patterson, at St. Louis, 9/7/14102
Adam Thielen, at Green Bay, 1/3/1667
Percy Harvin, at Kansas City, 10/2/1167
R U D-2?
Vikings players who attended Division II institutions.
Player, School CAREER GP/GS
Adam Thielen, WR, Minnesota State, Mankato36/5
Joe Berger, C, Michigan Tech119/58
Brandon Fusco, G, Slippery Rock 57/54
Charles Johnson, WR, Grand Valley State26/12
Edmond Robinson, LB, Newberry11/2

PATTERSON PILES UP YARDS

Cordarrelle Patterson had one of the best rookie seasons in Vikings history and started his 2014 campaign with a bang, rushing for 102 yards in the opener at St. Louis, setting a Vikings record for yards in a game and for longest rush by a WR with his 67-yard TD jaunt.

Rushing Yards In a Game by NFL WRs - Since 1970 Merger Player, Game Cordarrelle Patterson, Minnesota at St. Louis, 9/7/14 102 Brad Smith, NY Jets vs. Cincinnati, 1/3/10
Longest Rushes by Vikings WRs Player, Game Yards Cordarrelle Patterson, at St. Louis, 9/7/1467t Bob Grim, at NY Giants, 10/31/7154 Cordarrelle Patterson, vs. Detroit, 12/29/1350t
Rushing Yards In a Game by Vikings WRs Player, Game Yards Cordarrelle Patterson, @ St. Louis, 9/7/14 Percy Harvin, @ Kansas City, 10/2/11 Adam Thielen, @ Green Bay, 1/3/16 67
Rushing Yards In a Career by Vikings WRs Player Yards Percy Harvin

DEFENSE NOTES



TURNING OVER A NEWMAN LEAF \

Veteran DB **Terence Newman** is in his 15th NFL season in 2016 and celebrated his 38th birthday on September 4 heading into the regular season opener. Newman has the 2nd-most career INTs by an active NFL player. Newman's 194 games played ranks among the active leaders in the NFL.

Interception Leaders Among A Player, Team	Active Players
Player, Team	INTs
DeÁngelo Hall, Washington	43
Terence Newman, Minnesota.	41

Antonio Gates......193

Terence Newman, Minnesota41		
<u>Career Games by Active NFL Position Players (excluding specialists)</u>		
Player Tom Brady	Games	
Tom Brady	225	
Julius Peppers Drew Brees	222	
Drew Bree's	221	
Jason Witten	211	
Steve Smith	209	
Dwight Freeney	198	
Terence Newman	194	

MR. SMITH GOES TO THE ENDZONE\\\

Vikings S Harrison Smith set the Vikings record with his 4th career INT return TD vs. NY Giants (12/27/15) on the night the club clinched a playoff spot. The INT marked the 2nd time during 2015 that Smith snared an INT off a Manning, having picked Peyton Manning at Denver (10/2/15). The INT marked Smith's 12th of his career.

Vikings Career INT-return TDs	
Player	TDs/INTs
Harrison Smith	4/12
Darren Sharper	3/18
Jimmy Hitchcock	3/9
Dewayne Washington	
Audray McMillian	
Joey Browner	
Bobby Bryant	
Ed Sharockman	
Rip Hawkins	3/12

Smith's INT-Return TDs	
Game Play	,
vs. Arizona, 10/21/12 31 INT Return off John Skelton	
vs. Chicago, 12/9/1256 INT Return off Jay Cutler	
at St. Louis, 9/7/1481t INT Return off Austin Davis	,
vs. NY Giants, 12/27/1535 INT return off Eli Manning	

Vikings Career Sacks by a DB Player, Seasons Joey Browner, 1983-91 Robert Griffith, 1994-01 Karl Kassulke, 1963-72 Harrison Smith, 2012-16 Antoine Winfield, 2004-12	7.5 7.5 6.5	
<u>Vikings Career INT Returns of 50+ Yards</u> Player 50+ Returns		
Player 50+ Harrison Smith, 2012-14 3 (56t		
Charlie West, 1968-733 (56)		

B-ROB BRINGS IT

Crafty veteran DE Brian Robison has a pair of sacks early this season and has crossed the 50-sack plateau for his career. He currently ranks 11th in team history with 50.5. His 146 career games played ranks 5th by a Vikings DE, chasing Mark Mullaney's 151 for 4th place.

icks 30.0
30.0
27.0
14.0
08.5
96.5
85.5
50.5
60.0
56.0
53.0
0.5

SHUTTING IT DOWN

The Vikings under Mike Zimmer have put pressure on opposing QBs and rank among the NFL leaders over the 2014-16 seasons with **99 sacks. The Vikings tallied 8 sacks at Carolina (9/25) in a win over the defending NFC champs.**

2014-16 NFL Sacks	
Team	Sacks
Denver	110
Minnesota	99
Kansas City	98
Philadelphia	96
New England	96
TVCVV Erigiaria	
2016 NFL Sacks	
Team	Sacks
Denver	17
Minnesota	
2016 NFL Offensive Points Allowed	
Team	Off Pts Allowed
Philadelphia	6.7 ppg
Minnesota	12.5 ppg

GRIFFEN GRINDING

Vikings DE Everson Griffen set a new career-high in 2014 with 12.0 sacks, passing his 2012 season total of 8.0. Since the start of the 2014 season when Griffen took over as the starter at RDE for the Vikings he has 26.5 sacks.

differ took over as the starter at NDE for the vikings no	1103 20.3
2014-16 NFL Sacks	
Player, Team	Sacks
J.J. Watt, Houston, DE	
Von Miller, Denver, LB	30.5
Justin Houston, Kansas City, LB	29.5
Everson Griffen, Minnesota, DE	26.5
Ryan Kerrigan, Washington, LB	24.5
Carlos Dunlap, Cincinnati, DE	
Griffen's Career-High Sack Games	
Game	Sacks
vs. Green Bay, 12/30/12	3.0
at Buffalo, 10/19/14	
at Carolina, 9/25/16	3.0
2016 NFL Sacks in a Game	
Player	Sacks
Everson Griffen, Minnesota at Carolina (9/25)	3.0
Shane Ray, Denver at Cincinnati (9/25)	
Von Miller, Denver vs. Indianapolis (9/18)	
Camerson Heyward, Pittsburgh vs. Kansas City (10/2)	
2016 NFL Sacks	
Player	Sacks
Von Miller, Denver	5.5
Kerry Hyder, Detroit	5.0
Everson Griffen, Minnesota and others tied with	4.0

PRESSURE LEADS TO PICKS

The Vikings rank tied for 2nd in the NFL with 5 interceptions through 3 games of 2016 and Trae Waynes leads the way with a pair of picks in consecutive games vs. Green Bay (9/18) and at Carolina (9/25).

2016 NFL Interceptions	
Team	INTs
Kansas City	8
Minnesota	6
San Diego	6
2016 NFL Interceptions	
Player, Team	INTs
Marcus Peters, Kansas City	
Casey Hawyard, San Diego	3
Aqib Talib, Denver	
Trae Waynes, Minnesota and other tied with	2



OPPORTUNISTIC DEFENSE

The Vikings are among the tops in the NFL in opponent passer rating and completion %, allowing QBs only a 58.2% mark and a 67.7 passer rating, aslo good for 6th in NFL.

2016 NFL Opponent Completion %

	%
Houston	52.6
Denver	55.4
Seattle	56.8
Cincinnati	57.6
Philadelphia	57.6
Minnesota	58.2

MILLENIUM MAN

Vikings LB Chad Greenway joined elite company against Dallas in 2013 when he became only the 7th player in Vikings history to notch 1,000+ career tackles and only the 5th LB in club history to reach the mark. Greenway is 4th in career tackles for the Vikings with 1,295 stops in 144 career games.

Vikings Career Defensive Tackles (not including special teams)

Player, Games	Tackles
Scott Studwell, LB, 202	1,928
Matt Blair, LB, 160	
Jeff Siemon, LB, 156	1,375
Chad Greenway, LB, 144	1,295
Alan Page, DT, 160	1,118

Longest INT Returns in Vikings History

Player, Game	Return
Reggie Rutland, vs. LA Rams, 12/15/91	97t
Walker Lee Ashley, vs. Chicago, 12/19/88	94t
Dwight Smith, at NY Giants, 11/25/07	93t
Darren Sharper, at NY Giants, 11/13/05	92t
Chad Greenway, vs. San Diego, 9/27/15	
Issiac Holt vs Detroit 10/8/89	90t

Vikings Career Starts by Linebackers

Player	Starts
Scott Studwell	160
Roy Winston	160
Jeff Siemon	149
Chad Greenway	136
Matt Blair	130

INTERIOR DESIGN

Vikings DT Tom Johnson bounced from team to team and continent to continent before finding a home with the Vikings. Johnson notched a career-best 6.5 sacks in 2014 and started 2 games. Johnson has 13.0 sacks since 2014.

2014-16 NFL Sacks by DTs

Player, Team	Sacks/Draft Position
Aaron Donald, Los Angeles.	21.5/1st round
Gerald McCoy, Tampa Bay	18.5/1st round
Ndamukong Suh, Detroit/W	liami 17.0/1st round
Flethcer Cox, Philadelphia	16.5/ 1st round
Geno Atkins, Cincinnati	16.5/4th round
Kawaan Short, Carolina	15.5/2nd round
Tom Johnson, Minnesota.	13.0/undrafted
Jurrell Casey, Tennessee	12.0/3rd round
Marcell Dareus, Buffalo	12.0/1st round

Vikings Career INTs by DTs

Player	INTs
Kevin Williams	5
Keith Millard	2
Tim Newton	2
Henry Thomas	2
Jason Fisk	
Alan Page	1
Jim Prestel	1
James White	1
Charles Johnson	1
John Randle	1
Tom Johnson	1
Tom Johnson	1

OPPORTUNISTIC DEFENSE

The Vikings lead the NFL with 11 takeaways and lead the NFL with a +10 turnover ratio and have a pair of defensive TDs along with a safety.

2016 NFL Takeaways

Team	Takeaways (INT/FR)
Minnesota	11 (6/5)
Kansas City	
2016 NFL Fumble Reco	veries
Team	FR
Minnesota	5
Los Angeles	5
New Orleans	5
2016 NFL INT Return Ya	ards
Team	FR
Atlanta	133

Minnesota114

HUNTER HUNTING QUARTERBACKS

DE Danielle Hunter joined rare company in the win at Carolina (9/25). He is only the 2nd Vikings player to notch a safety and have a fumble recovery for a TD in the same season, joining Jared Allen in 2009.

Vikings With FR TD and Safety in Same Season

Player, SeasonPlays
Jared Allen, 2009 sack in EZ vs. Green Bay (10/5); 52t FR at St. Louis (10/11)
Danielle Hunter, 2016 24t FR at Tennessee (9/11); sack in EZ at Carolina (9/25

2016 Vikings Defensive Scores

Player, Game	Play
Eric Kendricks, at Tennessee (9/11)	77t INT return
Danielle Hunter, at Tennessee (9/11)	24t FR
Danielle Hunter, at Carolina (9/25)	Safety (sack in EZ)

AYE, AYE CAPTAIN

Vikings free agent CB Captain Munnerlyn was signed to give the Vikings some veteran experience in the defensive backfield and because of his nose for the ball. Munnerlyn's small stature doesn't diminish his ability to make big plays on the field. Hé has returned 5 of his 11 career INTs for TDs.

Career Games Played/Started Among Vikings DBs

Player	Games/Starts
Terrance Newman	193/191
Captain Munnerlyn	112/73
Harrison Smith	

NFL INT Return TDs from 2010-16

i layer	TDs
Aqib Talib	9
Captain Munnerlyn	5
Janoris Jenkins	5
William Gay	5
Charles Tillman	

KENDRICKS COMES UP BIG

The Vikings defense took charge in the season opener with a pair of TDs, a rare feat accomlished with an Eric Kendricks INT return TD and a Danielle Hunter FR TD. Kendricks became the 1st Vikings rookie to lead the team in tackles since the 1st season in franchise history in 1961 when LB Rip Hawkins

Vikings Scoring Defensive TDs on FR and INT Same Game Game

vikings scoring belensive 103 on 1 K and 1141 same dame
Game FR/INT TDs
vs. Green Bay, 10/13/63 (L)Roy Winston (26t FR) & Ed Sharockman (47t INT)
vs. Detroit, 12/11/71 (W)Jim Lindsey (0t FR) & Roy Winston (29t INT)
vs. Tampa Bay, 11/8/92 (W)Carlos Jenkins (25t FR) & Chris Doleman (27t INT)
at Pittsburgh, 9/24/95 (W)Corey Fuller (12t FR) & Orlando Thomas (45t INT)
vs. Detroit, 10/8/06 (W)Ben Leber (0t FR) and EJ Henderson (45t INT)
at Tennessee, 9/11/16 (W) Danielle Hunter (24t FR) & Eric Kendricks (77t INT

2016 NFL Longest Interception Returns

Player, Game	Return
Deion Jones, LB, Atlanta	90t
Eric Kendricks, LB, Minnesota	77t

SPECIAL TEAMS NOTES



THE BLAIR WALSH PROIECT

Blair Walsh notched his 5th career game-winning FG vs. St. Louis (11/8/15), his 2nd straight game with a game-winning kick and he set a team record with his 3rd game-winner in OT. **Walsh's 24 career makes from 50+ ranks him** Rob Bironas.

in a tie for 15th all time v	with former Vikin	g Ryan Longv	vell and R
Walsh's Game-Winning	FGs Kick	Time	Einal
Player 9/9/12 vs. Jacksonville 12/30/12 vs. Green Bay	38 FG	11:06 OT	26-23
12/30/12 vs. Green Bay 12/1/13 vs. Chicago	29 FG 34 FG	0:00 1:43 OT	3/-34 23-20
11/1/15 at Chicago	36 FG	0:00	23-20
11/8/15 vs. St. Louis		9:20 OT	21-18
Vikings Career Game-W Player	-	Game-Win	nina FGs
Ryan Longwell			10
Fred CoxFuad Reveiz			
Blair WalshRick Danmeier	•••••	•••••	<u>5</u>
Vikings Game-Winning Player Ryan Longwell, 2008	FGs in a Season	Game-Win	nina FGs
Ryan Longwell, 2008			3
Rýan Longwell, 2006 Paul Edinger, 2005			3 3
Paul Edinger, 2005 Benny Ricardo, 1983			3
Vikings Career Game-W	/inning FGs in O	T ST Come Win	
Player Blair Walsh) i Game-win	ining FGS 3
Ryan Longwell			2
Fúad Reveiz Benny Ricardo			
2015 NFL FGs Made			
Plaver			FGs
Blair Walsh, Minnesota Stephen Gostowski, New	Fngland	•••••	34 33
Robbie Gould, Chicago			33
Justin Tucker, Baltimore .		•••••	33
2012-16 NFL FGs Made Player			FGs
Stephen Gostowski, New	England		141/157
Justin Tucker, Baltimore Blair Walsh, Minnesota			141/159
		•••••	. 129/133
	Mada		
2012-16 NFL FGs of 50+ Player			50+ FGs
Player Blair Walsh		•••••	24/34
Diamen			24/34 21/27
Player Blair Walsh Dan Bailey Justin Tucker 2015 NFL 50+ FGs Made			24/34 21/27 21/33
Player Blair Walsh Dan BaileyJustin Tucker	<u> </u>		24/34 21/27 21/33
Player Blair Walsh Dan Bailey Justin Tucker 2015 NFL 50+ FGs Made	<u> </u>		24/34 21/27 21/33 50+ FGs
Player Blair Walsh Dan Bailey Justin Tucker 2015 NFL 50+ FGs Made Player Robbie Gould, Chicago Blair Walsh, Minnesota Longest FGs in Vikings	e History		24/34 21/27 21/33 50+ FGs
Player Blair Walsh Dan Bailey Justin Tucker 2015 NFL 50+ FGs Made Player Robbie Gould, Chicago Blair Walsh, Minnesota Longest FGs in Vikings	e History		24/34 21/27 21/33 50+ FGs
Player Blair Walsh Dan Bailey Justin Tucker 2015 NFL 50+ FGs Made Player Robbie Gould, Chicago Blair Walsh, Minnesota Longest FGs in Vikings	e History		24/34 21/27 21/33 50+ FGs
Player Blair Walsh Dan Bailey Justin Tucker 2015 NFL 50+ FGs Made Player Robbie Gould, Chicago Blair Walsh, Minnesota Longest FGs in Vikings	e History		24/34 21/27 21/33 50+ FGs
Player Blair Walsh Dan Bailey Justin Tucker 2015 NFL 50+ FGs Made Player Robbie Gould, Chicago Blair Walsh, Minnesota Longest FGs in Vikings	e History		24/34 21/27 21/33 50+ FGs
Player Blair Walsh	History ston, 12/23/12 sonville, 9/9/12. tle, 11/4/12 ta, 9/28/14		24/34 21/27 21/33 50+ FGs 6 Distance 56 55 55 55
Player Blair Walsh	History ston, 12/23/12 n Bay, 10/23/05 ssonville, 9/9/12. tite, 11/4/12 tita, 9/28/14 o, 10/19/14 cago, 10/14/07		24/34 21/27 21/33 50+ FGs 6 Distance 56 55 55 55
Player Blair Walsh	History ston, 12/23/12 1 Bay, 10/23/05 1 Bay, 10/23/05 1 Bay, 10/23/05 1 Bay, 10/13/14 1 Bay 10/14/12 1 Bay 10/14/14		24/34 21/27 21/33 50+ FGs
Player Blair Walsh	History ston, 12/23/12 1 Bay, 10/23/05 1 Sonville, 9/9/12 1ta, 9/28/14 10, 10/19/14 2ago, 10/14/07 Vikings		24/3421/2721/33 50+ FGs
Player Blair Walsh	History Ston, 12/23/12 1 Bay, 10/23/05 1 Son ville, 9/9/12. Ste, 11/4/12 10, 10/19/14 10, 10/14/07 1/ikings		24/3421/2721/33 50+ FGs
Player Blair Walsh	History ston, 12/23/12 n Bay, 10/23/05 ssonville, 9/9/12 tle, 11/4/12 tta, 9/28/14 o, 10/19/14 cago, 10/14/07 /ikings		24/34 21/27 21/33 50+ FGs 56 56 55 55 55 55
Player Blair Walsh	History Ston, 12/23/12 1 Bay, 10/23/05 1 Son ville, 9/9/12. Itle, 11/4/12 10, 10/19/14 10, 10/19/14 2ago, 10/14/07 2/ikings 2nt		24/3421/2721/33 50+ FGs
Player Blair Walsh	History ston, 12/23/12 sonville, 9/9/12. sle, 11/4/12 ta, 9/28/14 cago, 10/14/07 /ikings ent		24/3421/2721/33 50+ FGs5656555555555555
Player Blair Walsh	History ston, 12/23/12 sonville, 9/9/12. sle, 11/4/12 ta, 9/28/14 cago, 10/14/07 /ikings ent		24/3421/2721/33 50+ FGs5656555555555555
Player Blair Walsh	History ston, 12/23/12 sonville, 9/9/12. sle, 11/4/12 ta, 9/28/14 cago, 10/14/07 /ikings ent		24/3421/2721/33 50+ FGs565655555555555533534
Player Blair Walsh	History ston, 12/23/12 Bay, 10/23/05 Ssonville, 9/9/12.tle, 11/4/12 tta, 9/28/14 o, 10/19/14 zago, 10/14/07 //ikings ent	(16/12)3 (5	24/34 21/27 21/33 50+ FGs 6 Distance 56 55 55 55 55
Player Blair Walsh	History ston, 12/23/12 1 Bay, 10/23/05 1 Sonville, 9/9/12. tle, 11/4/12 10, 10/19/14 10, 10/19/14 10, 10/19/14 10, 10/19/14 10, 10/19/14 10, 10/19/14 10, 10/19/14 10, 10/19/14 10, 10/19/14 10, 10/19/14 10, 10/19/19/19/19/19/19/19/19/19/19/19/19/19/	[16/12)3 (5	24/3421/2721/33 50+ FGs
Player Blair Walsh	History ston, 12/23/12 n Bay, 10/23/05 sonville, 9/9/12. tle, 11/4/12 ta, 9/28/14 cago, 10/14/07 /ikings ent ngs e) a at St. Louis (12/2) e vs. Baltimore (9/27) e vs. Baltimore (10/27)	(16/12)3 (5 (/12)3 (1 (/12)3 (1 (/12)3 (1 (/12)3 (1 (/12)/3 (1	24/34 21/27 21/33 50+ FGs 6 Distance 56 55
Player Blair Walsh	History ston, 12/23/12 n Bay, 10/23/05 sonville, 9/9/12. tle, 11/4/12 ta, 9/28/14 cago, 10/14/07 /ikings ent ngs e) a at St. Louis (12/2) e vs. Baltimore (9/27) e vs. Baltimore (10/27)	(16/12)3 (5 (/12)3 (1 (/12)3 (1 (/12)3 (1 (/12)3 (1 (/12)/3 (1	24/34 21/27 21/33 50+ FGs 6 Distance 56 55
Player Blair Walsh	History ston, 12/23/12 a Bay, 10/23/05 sonville, 9/9/12. tle, 11/4/12 ta, 9/28/14 o, 10/19/14 cago, 10/14/07 //ikings ent a at St. Louis (12/s/s. Baltimore (10/24/04) tle, 11/15 diand vs. Houston vs. Miami (11/15 diand vs. Houston vs. Miami (10/7/07) Seattle (10/24/04)	(16/12)3 (5 1/12)3 (1 1/24/11)3 (1 (10/9/11)3 (1 (10/9)3 (1 3 (1	24/3421/2721/33 50+ FGs
Player Blair Walsh	History ston, 12/23/12 a Bay, 10/23/05 sonville, 9/9/12. tle, 11/4/12 ta, 9/28/14 o, 10/19/14 cago, 10/14/07 //ikings ent a at St. Louis (12/s/s. Baltimore (10/24/04) tle, 11/15 diand vs. Houston vs. Miami (11/15 diand vs. Houston vs. Miami (10/7/07) Seattle (10/24/04)	(16/12)3 (5 1/12)3 (1 1/24/11)3 (1 (10/9/11)3 (1 (10/9)3 (1 3 (1	24/3421/2721/33 50+ FGs

LOCKED IN

Jeff Locke is the highest-drafted punter in Vikings history and is enjoying the best start of his 4-year career in 2016. He tied a Vikings record in the 1st game at U.S. Bank Stadium by landing 5 punts inside the 20 vs. Green Bay (9/18).

at 0.5. Bank Stadium by landing 5 punts inside the 20 vs	. Green ba
Vikings Net Punting Average in a Season (*-rookie) Player, Season Bobby Walden, 1964* Jeff Locke, 2016 Chris Kluwe, 2012 Jeff Locke, 2013* Chris Kluwe, 2010 Bobby Walden, 1967 Jeff Locke, 2014 Mitch Berger, 1999	40.6 39.938.938.838.7
Vilsians Causes Not Breating Assessment (minimum 100)	
Vikings Career Net Punting Average (minimum 100 p Plaver, Seasons	Net Ava.
Jeff Locke, 2013-16	Net Avg.
Bobby Walden, 1964-67	
bobby Walderly 1901 of Illianianianianianianianianianianianianiani	
2016 NFL Punts Inside the 20	
Player	In 20
Jeff Locke, Minnesota	12
Johnny Hekker, Los Angeles	12
2016 NFL Opponent Punt Return Yards	
	pp PR Yds
Jeff Locke, Minnesota	16
Matt Bosher, Atlanta	
<u>Vikings Punts Inside the 20 in a Game</u>	
Player, Game	In 20
Jeff Locke, vs. Green Bay, 9/18/16	5
Chris Kluwe, vs. Atlanta, 9/9/07	5
Mitch Berger, at Indianapolis, 12/24/00	
Mitch Berger, at Chicago, 9/15/96Mike Saxon, vs. New Orleans, 11/6/94	
Fred Cox, vs. Los Angeles, 11/3/63	
11eu Cox, vs. Los Allycies, 11/3/03	

SHIFTY SHERELS

Marcus Sherels holds the Vikings career record with 4 punt return TDs, notching his 4th at Carolina (9/25/16). A rookie free agent with the Vikings, Sherels began his NFL career as the longest of long shots in 2010 and has carved his name into the Vikings record book and established himself as one of the top punt returners in the NFL in the past 5 seasons.

Vikings Career Punt Return TDs Player Marcus Sherels Mewelde Moore David Palmer	2
2012-16 NFL PR TDs Player Marcus Sherels Darren Sproles	PR TDs 4
2012-16 NFL PRs of 20+ Yards Player Marcus Sherels Antonio Brown	PRs of 20+ 16
Career Punt Returns of 50+ Yards in Vikings History Player 50+ Re Marcus Sherels David Palmer	6
Single Season Punt Return Average in Vikings History Player, Season Marcus Sherels, 2013	Avg. 2/335) 6/342)
Punt Return TDs in Vikings History Player, Game Marcus Sherels, at Carolina (9/25/16) Marcus Sherels, at Chicago (11/1/15) Marcus Sherels, at Ny Giants (10/21/13) Marcus Sherels, at Detroit (9/30/12) Bernard Berrian, at Arizona (12/14/08) Mewelde Moore, vs. New England (10/30/06) Mewelde Moore, at NY Giants (11/13/05) Nate Burleson, at Indianapolis (11/8/04) Randy Moss, at Kansas City (12/12/99) David Palmer, at NY Giants (9/29/96) David Palmer, at NY Giants (9/29/96) David Palmer, at Detroit (11/23/95) Leo Lewis, vs. Atlanta (11/22/87) Charlie West, vs. Washington (11/3/68) Billy Butler, vs. San Francisco (9/29/63) Hugh McElhenny, at Chicago (12/17/61)	7182t71t71t91t64t69t78t

U.S. BANK STADIUM SETS PUBLIC-PRIVATE BLUEPRINT



Following more than a dozen years of discussion at the State Capitol and four years of design and construction, the Vikings and the Minnesota Sports Facilities Authority officially opened U.S. Bank Stadium on July 22, 2016, marking the completion of the largest construction project in state history and the celebration of a true public-private partnership that has helped reshape the East Town neighborhood in Minneapolis.

In total, the design and construction of U.S. Bank Stadium involved more than 300 Minnesota businesses, with approximately 90% of the \$1.1 billion construction dollars, or more than \$700 million flowing back to Minnesotans. Approximately 8,000 construction workers spent nearly four million hours on the project, peaking at 1,500 workers on site daily. Even prior to opening the world's largest pivoting glass doors, more than \$1 billion in surrounding development has been generated, further creating and enhancing a vibrant and robust downtown.

In conjunction with the workforce and development impacts, U.S. Bank Stadium immediately began securing national and international events that will bring immeasurable exposure and significant return for Minnesota, including the 2016 International Champions Cup, the 2018 Super Bowl, and the 2019 NCAA Final Four.

From a design perspective, the innovative stadium boasts unique features to any venue in the country, including the largest transparent ETFE roof of a sports facility in the nation, as well as five of the world's largest glass doors, ranging from 75 to 95 feet high and each 55 feet wide. The ETFE roof, combined with nearly 200,000 square feet of glass, gives fans the best of both worlds: an outdoor feel with protection from the elements.

Despite its 1.75 million square foot imprint and 66,655 capacity, the stadium's interior offers an intimate feel, putting fans closer to the action with some of the closest seats and suites in the NFL. Seven levels, including two concourses with 360-degree circulation and views into the bowl, are connected with escalators, elevators, stairs and a continuous ramp. Two of the highest quality video boards in the NFL anchor the east and west end zones and are set low to the field, making it easy for all fans to shift their eyes from the action on the field to the content on the boards.

With each design element the Vikings philosophy was clear: ensure that every fan touchpoint is a memorable one. Local food and beverage favorites, robust technology to keep fans connected, and special projects like the Vikings Voyage, the Legacy Ship and an extensive art collection will all enhance the game experience and further unify the team and its fans.

Stadium Site:

- * East Town Minneapolis, MN.
- Accessible from I-35W and Hwy I-94.
- * Light Rail Transit station steps from the west doors.
 - 33-acres.
- * Access points to city and stadium on all four sides.
- * Three-acre plaza connecting to downtown Minneapolis.
- Two-block city park programmable for Vikings game day activities.
- * Skyway connection to city's sophisticated skyway system.
- Reconfigured tailgating zone in Minneapolis.

Stadium Exterior:

- Bold, iconic design unique to Minnesota.
- Fixed roof with largest span of transparent ethylene tetraflouroethylene (ETFE) in country.
- Lightest and most efficient roof structure in nation.
- Five of the largest pivoting glass doors in the world that open to the fan plaza.
- * Zinc metal panels, glass and glazed curtain wall.
- * Nearly 200,000 square feet of glass and glazed curtain walls, as well as zinc metal panels, make up the façade.

Stadium Interior:

- * 66,655 seats, expandable to 70,000 for Super Bowl LII.
- * 131 suites and 9,300 club seats, including field-level suites.
- * Closest seats and suites to the game action in any NFL
- stadium, just 41 and 25 feet from the sidelines, respectively.

 * Seven levels connected by stairs, ramp, 33 escalators and 11 elevators.
- Two concourses with 360-degree circulation and six views into the howl.
- Highest quality HD video boards located in east and west end zones, totaling 12,560 square feet.
- 2,000 HD televisions located throughout the stadium.
- * Large public gathering spaces inside and outside of stadium.
- * Transparent, open structure connecting fans to outdoors in
- Concourses twice as wide as Metrodome/Mall of America Field,
 50 feet wide in some areas.
- More than twice as many restrooms.
- Enhanced concessions, including food from world-renowned chefs, including Minnesota resident Andrew Zimmern.
- * Accessibility for people with disabilities.
- * Ample space for pre-game events/activities.
- Interactive Vikings Voyage fan entertainment center and team store.

U.S. BANK STADIUM FEATURES UNIQUE DESIGN

Evoking images of ice floes colliding on frozen lakes or the jagged geology that once defined nearby St. Anthony Falls, the authentic design of U.S. Bank Stadium responds to the climate rather than works against it. While the ability to shed snow was of the utmost importance, the stadium's sharp angles and expansive amounts of glass also continue the Minneapolis-St. Paul community's trend toward progressive and modern expression.

The architects behind the design are Dallas-based HKS, who also designed Lucas Oil Stadium, home of the Indianapolis Colts, and AT6T Stadium, home of the Dallas Cowboys. Together with the Vikings and the Minnesota Sports Facilities Authority, HKS focused on three critical points: showcasing local and team heritage through state-of-the-art technology and amenities, creating an outdoor experience with protection from the Minnesota elements, and providing fans with an intimate connection to the team.

Rather than pursue a retractable roof, the design team developed a solution that gives fans the best of both worlds with the only ETFE (ethylene-tetra-fluoro-ethylene) roof on a sports facility in the United States. Comprising more than 240,000 square feet, or 60% of the roof, the transparent ETFE is designed to let light in like glass but is lighter, more economical and self-cleaning.

Adding to the outdoor feel is the 200,000 square feet of glass throughout the building, including the stadium's entire west wall. Within the 27 stories of glass are five of the world's largest doors ranging from 75 to 95 feet high and each measuring 55 feet wide. With the ability to pivot open in less than 10 minutes, the doors contribute to the overall outdoor environment by creating natural air flow.



U.S. Bank Stadium also features a strong connection to downtown Minneapolis. The stadium is integrated into the city's complex skyway system, allowing fans to access the stadium's northwest corner via the enclosed, climate-controlled walkways from nearly any point in the downtown core. A light rail station directly outside the stadium's west side serves as the connecting point for the City's Green Line and Blue Line, and a 30-foot wide pedestrian walkway extends from the light rail platform over the tracks directly to Medtronic Plaza, allowing large groups of fans to move safely to the stadium. Those connections and the stadium's urban location were major factors in the state securing Super Bowl LII in 2018 and the 2019 NCAA Final Four even prior to the building's opening.

MYSTIC LAKE'S CLUB PURPLE HIGHLIGHTS CLUB SEATING

The most unique and dynamic club at U.S. Bank Stadium, Mystic Lake's Club Purple offers not only some of the best seats in the house, but also serves as a fantasy football player's dream. Located in the northwest comer of the stadium, the club features an outdoor balcony on the exterior of the stadium that features firepits and showcases an incredible view of The Commons park and the downtown Minneapolis skyline. On the inside of the club, lounge couches, loge boxes and club seats allow fans to stay on top of the action. During breaks in the game action, fans sitting in Club Purple can receive updates on fantasy football stats and scores from around the NFL from hots located in the space. Club Purple includes all-inclusive food and beverage options from the club's open display kitchen where they can witness "celebrity chef"-style cooking. There are five other club areas throughout the stadium in addition to six different suite options for fans.

Hyundai Club - Boasting 2,800 seats, the Hyundai Club is situated between the 30-yard lines on the stadium's north side. Included in the Hyundai Club are the closest seats from the sidelines in the NFL, just 41 feet away from the game action. The club itself is located directly above the seating area. Aside from the close seats, the key feature of the Hyundai Club are the 25 high-definition televisions providing fans an unparalleled viewing experience.

Delta Sky360 Club - Located on the field level directly next to the Vikings locker room, fans sitting in the Delta Sky360 Club will have an up-close-and-personal experience with Vikings players before and after games as they will have exclusive access to the Vikings tun-nel. Located between the 20-yard lines on the stadium's south side, fans will watch the game in an energetic setting behind the Vikings bench, having access to a field-level patio.

Medtronic Club - Perched in the upper half of the lower concourse, the Medtronic Club offers fans incredible views of the fields as its located between the 30-yard lines. The Medtronic Club is the most exclusive of the six club areas at U.S. Bank Stadium with only 1,100 seats.

Buffalo Wild Wings Club and FMP Club - Located across from each other on the stadium's north and south sides, the Buffalo Wild Wings Club and FMP Club feature state of the art media that provide the image of fire and ice. The nearly 3,000 seats between the two club spaces provide fans with incredible views of the entire building.

Suites - The six suite areas that fans can choose from include Turf, Loft, Touchdown, Norseman, Valhalla and Norseman Lounge.



U.S. BANK STADIUM AWARDED MAJOR EVENTS

Prior to opening its doors, U.S. Bank Stadium was awarded two of the largest sporting events held annually in the United States - Super Bowl LII on February 4, 2018 and the 2019 NCAA Men's Final Four.

After being selected as one of three finalists to host Super Bowl LII In February 2018, the Minnesota Super Bowl Bid Committee delivered a successful presentation to all 32 NFL owners during the NFL's Spring League Meetings in Atlanta and was awarded the game on May 20, 2014. Centered on the theme, "Built for the Bold," the presentation highlighted the new, iconic and bold stadium as a centerpiece and included the many bold moves Minnesotans have made in creating a destination that is ready to host the world's bigeest earne.

"We are thrilled to bring the Super Bowl back to Minnesota," said Richard Davis, chief executive officer of U.S. Bank and bid committee co-chair. "We succeeded in making the best case to the NFL owners by pointing out the many strengths our region offers – a tremendous entertainment and hospitality industry, 17 Fortune 500 companies, great airports and strong connectivity with both our light rail and skyway systems, and perhaps most important, a new, iconic stadium that will be among the best in the country."

"We appreciate the collaborative effort from Minnesota's business and community leadership in putting together this winning bid," said Vikings Owner/ President Mark Wilf. "It was evident to me and my brother Zygi that NFL owners were extremely impressed with everything Minnesota has to offer, and we have no doubt they will be even more excited with what the community will deliver in February 2018."

In addition to Super Bowl LII, the NCAA awarded the new stadium the 2019 Men's Final Four on November 14, 2015. This will mark the third time that the NCAA Final Four has taken place in the state of Minnesota with the Hubert H. Humphrey Metrodome hosting the event in 1992 and 2001. ESPN annouced the X Games will be held in the stadium in 2017 and 2018.



"Strong public-private collaboration, along with an outstanding stadium design,

has allowed Minnesota to already secure two of the world's largest sporting events, both of which will offer unique opportunities to showcase this region on a national and international stage," Wilf said.

The first sporting event at U.S. Bank Stadium, an international soccer match held on August 3, featured Italian power AC Milan against Premier League's Chelsea FC in the International Champions Cup.

VIKINGS EMPHASIZE STADIUM TECHNOLOGY

In order to ensure the best possible game day experience for every fan who walks through the doors of U.S. Bank Stadium, the Vikings placed an emphasis on building a wealth of technological innovations, including a mobile app that seamlessly integrates team and stadium content and makes the stadium technology easily accessible and user friendly.

"Technology was considered from the start to be a key part of the stadium design," said Vikings Vice President of Corporate and Technology Partnerships John Penhollow. "Our core premise was to make technology relevant and useful for our passionate fan base, as well as for our football and game day operations groups. We wanted to build a system that would be flexible enough to accommodate constantly changing technology for years to come."

The core of the unmatched technology begins with the local area network created and built by CenturyLink that connects the stadium's key infrastructure. The stadium also features a neutral host distributed antenna system built by Verizon, which allows all fans regardless of their carrier to have cellular access.

New Vikings Mobile App Brings Stadium Technology Into The Palm of Your Hand

To help elevate the new technology at U.S. Bank Stadium, the Vikings looked to VenueNext to develop a new mobile app that brings the stadium technology directly into fans' hands.

Designed to take fans from their home to the stadium and back, the app gives fans the ability to find their seats, as well as restrooms and concessions through turn-by-turn navigation when connected to stadium Wi-Fi. Nearly 2,000 beacons installed throughout the stadium enhance the app's wayfinding features, while the digital ticketing feature allows easier access into the building as well as complete control of tickets from anywhere. In addition to in-game Vikings content, the app connects fans with the rest of the NFL for fantasy football tracking, real-time stats and scores from other games.

Making the app unique compared to other venues is the combination of team content and stadium utility features, eliminating the need to toggle between apps. In year one, the team is exploring express pick-up, as well as in-seat ordering, from the stadium app in select areas of the stadium with the eventual goal of expanding those services to all fans. In addition to cell service, fans can easily connect to the stadium's Wi-Fi system with 1,300 access points distributed throughout the stadium. Designed and installed by CenturyLink and AmpThink, the Wi-Fi system includes access points built into the handrails of the lower bowl seating sections to allow for enhanced connectivity for fans sitting close to the field.

Vikings fans stay connected to the action with content distributed to 2,000 high-definition televisions located throughout the stadium, including 16 video walls. With a full state-of-the-art 4k production room, U.S. Bank Stadium features 4k technology that brings sharp images to all video boards and televisions, making U.S. Bank Stadium the first NFL facility to implement a full 4k, IP-based video production system.

Two video boards located just above the main concourse anchor the east and west end zones and are purposely situated closer to the field than most stadiums to allow fans to see replays and ingame entertainment by simply shifting their eyes. Totaling more than 12,500 square feet combined, the new boards immediately stand out to fans. At 8,160 square feet, the west video board is the 10th largest in the NFL and 13 times larger than its predecessor at the Metrodome, while on the opposite end of the field, the east end zone board measures 50 feet high by 88 feet wide.

LEGACY SHIP WELCOMES FANS TO U.S. BANK STÁDÍÚM

Even before fans step inside U.S. Bank Stadium, there will be no mistaking which NFL team plays in the building, thanks to a dramatic 160-foot long Legacy Ship that sits as a cornerstone of the three-acre Medtronic Plaza on the stadium's west side.

Inspired by legendary Viking longboats, the Legacy Ship is composed of contemporary metals, stone, concrete and wood and includes landscaping and theatrical lighting. The ship's figurehead is an abstract dragon that stands 43 feet above the ground.

The highlight feature of the Legacy Ship is a 2,000-square foot curved LED video board that serves as the ship's sail and the stadium's marquee. Measuring 40 feet tall by 50 feet wide, the mast's curved shape emulates a strong wind pushing the ship forward. The ship also includes seating and stainless steel railings, along with a timeline exhibit of historical Vikings moments. Eight shields featured on the hull and measuring five feet in diameter recognize U.S. Bank Stadium's Founding Partners.

Making the Legacy Ship even more unique is the incorporation of thousands of commemorative fan bricks that occupy approximately 3,500 square feet of the ship's deck. Established in 2014, the Legacy Brick program allowed Vikings fans a chance to etch their name in

history with a personalized paver, and helped fund the construction of the stadium plaza and features. The 14,400 fans who purchased one of three designs also received a replica brick and a map displaying the location of their paver on the plaza.

"The Legacy Bricks were a perfect opportunity to recognize the passionate fans who have supported this team for more than 50 years," said Vikings Owner/President Mark Wilf.

Complementing the Legacy Ship and further emphasizing the Vikings tradition on Medtronic Plaza is The Horn, an aesthetically striking sculpture consisting of two gold and purple flowing ribbons that intertwine to resemble the Gjallarhorn sounded prior to Vikings games. Paid for privately by Medtronic and located just 85 feet from the world's largest pivoting glass doors, the sculpture is more than 100 feet long, 25 feet high and 30 feet wide and weighs over 38 tons. The Horn is constructed of structural tube steel and plate steel framing, and painted metal panels; the inside surfaces of both ribbons are polished and seamless stainless steel mirrors. Embedded LED lighting will ensure the sculpture remains visible at night.



LOCAL ARTWORK ON DISPLAY IN U.S. BANK STADIÚM

To honor and celebrate Minnesota's talented artists and craftsmen within U.S. Bank Stadium, the Vikings commissioned nearly 40 local artists to contribute to an extensive art collection throughout the building. Funded privately by the Vikings and the Wilf family, the collection includes 350 pieces of original work and 250 oversized photographs that reflect Vikings history and Minnesota culture.

"The team is always focused on ways to celebrate the community and our fans," said Vikings Owner/Chairman Zygi Wilf.
"Soliciting and funding this collection of art from Minnesotans is another way to connect with the community in a very unique way that not only Vikings fans, but all stadium users, can enjoy. The partnership also continues the theme of utilizing Minnesotans throughout the design and construction of U.S. Bank Stadium."

Three prominent Vikings alumni – Matt Blair, Carl Eller and Jim Marshall – along with Hall of Fame Head Coach Bud Grant, contributed to the art collection.

Known as an avid photographer during and after his playing days, Blair's behind-the-scenes access and keen photographic eye led to his capturing a rare glimpse of Vikings history. His photos provide fans with a unique and poignant view into one man's



career and the team for which he played. Eller's ceramic bowl sculpture representing Minnesota lakes and molded to give the effect of water and motion, pay homage to the Land of 10,000 Lakes, while Marshall's recreation of the "Silver Eagle," which he consistently drew on his playing gear during his 17-year Vikings career, brings fans back to the time he dominated Vikings opponents.

Along with photographs and sculptures, two wall murals span the north and south concourses of U.S. Bank Stadium. Minnesota artist Greg Gossel's pop-inspired mural on the stadium's south side represents the rich and storied history of the Vikings franchise. Titled "The Vikings are Coming!" the piece measures 17 feet tall by 85 feet high and incorporates vintage ticket stubs, game programs and other team artifacts.

The selection process of U.S. Bank Stadium's art collection began in January 2015 when nearly 1,100 artists submitted their portfolios and previous works. California-based Sports & the Arts assisted in the curation and placement process.

U.S. BANK STADIUM BY THE NUMBERS

0.5.5	THE STADION OF THE MONEY
1.75 million	Total square footage of the footprint of the building. U.S. Bank Stadium is twice the size of the Metrodome that once stood on the same spot.
5	World's largest pivoting doors on the stadium's west side, ranging in size from 95 to 75 feet high and 55 feet wide.
200,000	Square footage of glass that is used throughout the stadium, including the large glass wall on the stadium's west side that gives fans an excellent view of the downtown Minneapolis skyline.
240,000	Square footage of ETFE, the durable transparent material that makes up 60% of the stadium's roof.
66,655	Stadium's seating capacity for events and Vikings home games. The stadium will accomodate 70,000 people for larger events such as Super LII in 2018.
12,560	Combined square footage of east and west video boards. At 8,160 square feet, the west video board is 13 times larger than its predecessor.
2,000	High-definition televisions that will be spread throughout the stadium, ensuring viewing capabilities for fans at all times.
1,300	Wi-Fi access points scattered within the stadium. "Clam shell" access points will be located within the hand rails of stadium sections connecting all fans even in the seating bowl.
\$1.1 billion	Total cost of U.S. Bank Stadium. The Vikings contributed \$607 million including more than \$130 million in in additional funding from the original team/private \$477 million commitment. The State of Minnesota and City of Minneapolis combined to contibute \$498 million to the project.
41	Feet from the sidelines to the closest seats in the house, bringing fans closer to the action than any other NFL stadium.
30	Months of construction from start to finish. Ground was broken on the new building on December 3, 2013, and the keys to the building were delivered from Minnesota-based Mortenson Construction on June 17, 2016, six weeks ahead of schedule.
272	Feet to the tallest point of the building. Standing nearly 30 stories tall, U.S. Bank Stadium peaks at the stadium's west prow.
\$1 billion	Development in no less than 20 projects announced in the area surrounding U.S. Bank Stadium, generated since the stadium project was announced.
1,500	Workers on site at the peak of the construction process. Nearly 8,000 construction workers that contributed to the construction of U.S. Bank Stadium.
350	Pieces of commissioned artwork will be on display inside U.S. Bank Stadium, including two large murals on the north and south walls of the main concourse. In addition, 250 framed photographs will be hung throughout the new building.
40	Artists from the state of Minnesota were commisioned to be a part of the stadium's high-quality art collection. Included in the collection are three former players Matt Blair, Carl Eller and Jim Marshall and legendary head coach Bud Grant.
300	Minnesota-based companies were involved in the construction of U.S. Bank Stadium. Led by construction manager Mortenson Construction. More than 90% of the companies that had a hand in building the new



Escalators are located throughout the building, connecting fans to the seven levels of the stadium. In

Elevators will allow fans to seamlessly transition between the seven levels of U.S. Bank Stadium.

stadium are based in Minnesota.

comparison, the Metrodome had zero escalators.

33

11

EIGHT COMPANIES JOIN AS STADIUM FOUNDING PARTNERS

On June 15, 2015, U.S. Bank, the fifth-largest commercial bank in the United States, and the Vikings announced a 20-year partnership and introduced U.S. Bank Stadium. The announcement highlighted two prominent and storied Minnesota institutions coming together with a focus on strengthening the economic and social well-being of the state and the Minneapolis-St. Paul community.

Since the U.S. Bank Partnership, the Vikings have added the following eight Founding Partners that will help provide a superior experience for stadium users and align with the Vikings efforts to have a positive impact on the community and the state:

CenturvLink

The Exclusive Communications Provider of the Vikings will provide an integrated IP network, which will enable 1,300 Wi-Fi access points and allow stadium-wide Internet access, as well as provide content distribution to more than 2,000 high-definition televisions.

Hy-Vee

The partnership includes prominent signage throughout the stadium as well as opportunities for branded concessions and specialty food offerings.

Land O' Lakes

The Vikings and Land O' Lakes will collaborate on community outreach and business entertainment opportunities. Land O' Lakes will feature prominent signage throughout U.S. Bank Stadium.

MillerCoors

MillerCoors will continue to host pre-game festivities, building on the popular Party on the Plaza, outside U.S. Bank Stadium prior to Vikings home games. They will also showcase a variety of brands throughout U.S. Bank Stadium.

Danik

Mystic Lake

Mystic Lake's Club Purple is the most unique and dynamic of the stadium's club seating options. With both indoor and outdoor access, the club in the stadium's northwest corner also serves as the building's fantasy football hub.

Pentair

The Official Sustainable Water Partner of the Vikings. In an effort to minimize bottled water use at U.S. Bank Stadium, Pentair-filtered drinking water will be available at water-filling and drinking stations throughout the stadium concourses, as well as in the suites and clubs. At the stadium, a combination of Pentair's proprietary advanced filtration technologies will further enhance the taste and quality of the incoming city water.

Polaris

Polaris' extensive offering of powersports, motorcycles, utility and work vehicles will be featured in and around U.S. Bank Stadium on Vikings game days.

Verizon

Helping fans stay connected throughout the game, Verizon will feature branded charging stations throughout U.S. Bank Stadium. The neutral host distributed antenna system in the stadium ensures all building users have cell phone capabilities.



VIKINGS EXTRA POINTS



VOICES OF THE VIKINGS

Entering his 15th season in 2016 as the Vikings radio play-by-play voice is KFAN radio mid-day personality Paul Allen. Joining Allen as the color commentator is former Vikings LB and coach Pete Bercich.

Allen's run started as the Vikings Internet webcast play-by-play voice during the 2000 season and called one Vikings game during the 2001 season. He has become the "Voice of the Vikings."

Bercich returns for his 11th season with the broadcasts in 2016 and brings a decade of NFL experience from the field and sideline. A 7th-round draft pick by the Vikings in 1994, Bercich overcame the odds and played for the team from 1995-2000. A standout special teamer, Bercich parlayed his knowledge of the game into a coaching job with the team from 2002-05.

Joining Allen and Bercich from the sidelines will be former Vikings punter Greg Coleman. Coleman punted for the Vikings from 1978-87 and is the team's all-time leader in punts (721) and punting yards (29,391). He also ranks 2nd in punts inside the 20-yard line (154).

Entering his first season as part of the Vikings Radio Network broadcast, former Vikings LB Ben Leber will bring a new perspective to the team as he joins Coleman on the sidelines in 2016. Leber played for the Vikings from 2006-10 and has been a regular contributor to KFAN and VEN.

MINNESOTA

MINNESOTA					
Market	Station	Freq.	Thief River	KTRF-AM	1230
Twin Cities	KFAN-FM	100.3	Wadena	KKWS-FM	105.9
Twin Cities	KTLK-AM	1130	Waseca	KRUE-AM	1170
Aitkin	KKIN-FM	94.3	Willmar	KWLM-AM	1340
Albert Lea	KQPR-FM	96.1	Winona	KWNO-AM	1380
Alexandria	KIKV-FM	100.7	Worthington	KWOA-AM	730
Bemidji	KBUN-AM	1450			
Blue Earth	KBEW-FM	98.1	IOWA		
Brainerd	KBLB-FM	93.3	Des Moines	KXNO-AM	1460
Brainerd	KBLB-AM	1380	Sioux City	KMNS-AM	620
Crookston	KROX-AM	1260	Spencer	KICD-AM	1240
Dassel-Hutch	KARP-FM	106.9			
Detroit Lakes	KBOT-FM	104.1	NORTH DAKOTA	1	
Detroit Lakes	KDLM-AM	1340	Bismark	KFYR-AM	550
Duluth	KQDS-FM	92.1	Carrington	KDAK-AM	1600
Duluth	KQDS-AM	1490	Devils Lake	KDLR-AM	1240
Ely	WELY-AM	1450	Dickinson	KLTC-AM	1460
Eveleth	KRBT-AM	1340	Fargo	KRWK-FM	101.9
Fergus Falls	KBRF-AM	1250	Fargo	KVOX-AM	740
Grand Rapids	KMFY-FM	96.9	Grand Forks	KKXL-AM	1440
Glencoe	KGLB-AM	1310	Valley City	KOVC-AM	1490
Hibbing	WMNT-AM	650	Williston	KEYZ-AM	660
Int'l Falls	KSDM-FM	104.1			
Jackson	KRAQ-FM	105.7	SOUTH DAKOTA	l.	
Marshall	KARL-FM	105.1	Aberdeen	KSDN-AM	930
Mankato	KYSM-AM	1230	Pierre/Mobridge	KMLO-FM	100.7
Mankato	KXLP-FM	94.1	Sisseton	KBWS-FM	102.9
Morris	KKOK-FM	95.7	Sioux Falls	KWSN-AM	1230
New Ulm	KNUJ-FM	107.3	Watertown	KPHR-FM	106.3
Pine City	WCMP-FM	100.9	Yankton	WNAX-AM	570
Rochester	KRCH-FM	101.7			
Rochester	KWEB-AM	1270	WISCONSIN		
Roseau	KKWQ-FM	92.5	Eau Claire	WMEQ-AM	880
Saint Cloud	WJON-AM	1240	Hayward	WHSM-FA	101.0
Saint Cloud	KXXS-AM	1390	LaCrosse	KQYB-FM	98.3
Spring Grove	KQYB-FM	98.3	Rice Lake	WKFX-FM	99.1



VEN KEEPS FANS IN THE GAME

Vikings Entertainment Network (VEN) is the umbrella for all Vikings content and entertainment initiatives including Preseason TV, team TV shows, Vikings. com, in-stadium programming as well as the Minnesota Vikings Cheerleaders (MVC), Skol Line Drum Team, and Viktor the Viking.

In 2016, Vikings Preseason TV will again be simulcast with games airing LIVE locally on FOX 9 KMSP as well as on KFAN 100.3 FM and the Vikings Radio Network. The simulcast team of Paul Allen, Pete Bercich, Greg Coleman and Ben Leber will return.

Vikings GamePlan returns for a 10th season featuring the "Voice of the Vikings" Paul Allen, as well as head coach Mike Zimmer, a weekly player guest, game film review and expert analysis. Vikings GamePlan is produced by VEN and airs Saturdays on FOX 9 KMSP and Sundays on FOX Sports North.

Vikings: Beyond the Gridiron, the Emmy Award winning documentary-style show focuses on the rare inside access that only a team network can provide. Beyond the Gridiron is in its 5th season and is co-produced by VEN and Elite Edge Productions and airs Fridays on My 29 WFTC, and Sundays on FOX 9 KMSP and Fox Sports North.

Vikings Connected is a Vikings fan-centric show driven by digital content and is co-hosted by Erin Newburg and Chris Hawkey from the Vikings Radio Flagship KFAN. Fans can interact with the show throughout the season by using #VikingsConnected. Vikings Connected is produced by VEN and airs Saturday nights on My 29 WFTC and Sundays on Fox Sports North.

New this year is Vikings GameDay LIVE, the team's live one hour pregame TV show. Featuring in-depth analysis and commentary to get you ready for each week's game, Vikings GameDay LIVE will bring you live reports from the field each week, all leading up to gameday. Vikings GameDay LIVE is produced by VEN in conjunction with FOX 9 KMSP and airs Sunday mornings on FOX 9 KMSP.

Also new this season is Vikings Huddle, a show for our young Vikings fans. Each week will feature a chance for fans to get to know their favorite Vikings players in a fun, entertaining way both on and off the field. Plus we'll teach you how lessons learned on the football field can be used in everyday life. Vikings Huddle is produced by VEN and airs Saturday mornings on FOX 9.

Vikings.com provides the most team content, with daily in-season video features and team updates. Vikings.com is your source for everything purple. For comments or questions regarding Vikings Entertainment Network, please email entertainment@vikings.nfl.net.



QUICK HITS

Franchise Founded: January 28, 1960 First Head Coach: Norm Van Brocklin

First Regular Season Game: 9/17/61 - Vikings 37, Chicago Bears 13 First Playoff Game: 12/22/68 - Vikings 14, Baltimore Colts 24 First Super Bowl: Super Bowl IV (1/11/70) Vikings 7, Chiefs 23

Playoff Appearances/Games: 27/46

Super Bowl Appearances: 4 - Super Bowls IV, VIII, IX and XI All-Time Record (Reg. Season & Postseason): 472-407-10 All-Time NFC Record (Reg. Season & Postseason): 387-316-10 All-Time Home Record (Reg. Season & Postseason): 280-159-4 All-Time Away Record (Reg. Season & Postseason): 192-244-6

Home Stadiums:

Metropolitan Stadium (1961-1981) - 97-59-4 HHH Metrodome (1982-2013) - 168-92-0 TCF Bank Stadium (2014-2015) - 11-7-0 U.S. Bank Stadium (2016-present) - 2-0-0

Stadium Info: U.S. Bank Stadium

Capacity: 66,655 (expandable to 72,000)
Address: 900 S. 5th St., Minneapolis, MN 55415

Playing Surface: UBU Sports' Speed Series S5-M synthetic turf

Training Facilities: Winter Park

Address: 9520 Viking Drive, Eden Prairie, MN 55344
Ticket Office Address: 801 4th St. S., Minneapolis, MN 55415
Training Camp: Minnesota State University-Mankato
Address: 700 Ellis Avenue, Mankato, MN 56002

Owner/Chairman: Zygi Wilf Owner/President: Mark Wilf

VIKINGS EXTRA POINTS



U.S. BANK STADIUM GAME DAY INFO

Credential requests are honored for accredited media on specific assignments and must be made through the Vikings' PR department. Credentials will NOT be issued to writers or photographers working on a free-lance basis unless the request is made by a recognized publication or news entity. The Vikings PR staff will evaluate online entities, including blogs, and determine whether or not those entities will be issued credentials.

2016 SEASON PRESS CREDENTIALS

- * All press credential requests for the full 2016 season must be submitted via email to Vikings Public Relations Manager Jon Ekstrom (ekstromj@vikings. nfl.net). Faxes will not be accepted.
- * Requests are to be submitted on company letterhead by your editor or station manager and should include the name of the person(s) that will be using the credential(s) as well as the specific job function (photographer, reporter, etc.).
- Upon review of request, outlets will be notified of acceptance or denial, and credentials will be distributed prior to the first preseason game.

2016 SINGLE-GAME PRESS CREDENTIALS

- * Media representatives who have not been issued season press credentials must request single-game credentials no later than Monday of the specific game week.
- Requests must be submitted via email to Jon Ekstrom (ekstromj@vikings. nfl.net). Faxes will not be accepted.
- * Requests are to be submitted on company letterhead by your editor or station manager. They should include the name of the person(s) that will be using the credential(s) as well as the specific job function (photographer, reporter, etc.).

2016 ROAD GAME PRESS CREDENTIALS

- * For road games, members of the media must request credentials no later than Thursday prior to the specific game week.
- * Requests must be submitted via email to Bob Hagan (haganb@vikings.nfl.net).

PRESS WILL CALL/PRESS ENTRANCE

- * The Sid Hartman Media Entrance at U.S. Bank Stadium is located on the southeast side of the stadium near the player parking lot and Pentair Gate.
- * Working media must enter the stadium through the Sid Hartman Media Entrance, which has direct elevator access to the press box.

SECURITY

- Picture identification is required at the press will call, and all bags will be searched. Any bag without a security tag is subject to removal by Vikings security.
- * A valid credential is required and should be displayed at all times while at U.S. Bank Stadium. This credential is not transferable between parties, even among members of the same media outlet. If the name on the credential does not match the name on the Vikings master list, the credential is subject to revocation by Vikings security.

VIKINGS YEAR-BY-YEAR

<u>Year</u>	Preseason	Regular Season	Playoffs
1961	0-5-0	3-11-0	0-0
1962	2-3-0	2-11-1	0-0
1963	4-1-0	5-8-1	0-0
1964	5-0-0	8-5-1	0-0
1965	5-0-0	7-7-0	0-0
		4-9-1	
1967	2-3-0	3-8-3	0-0
		8-6-0	
		12-2-0	
		12-2-0	
		11-3-0	
		7-7-0	
		12-2-0	
		10-4-0	
		12-2-0	
		11-2-1	
		9-5-0	
		7-9-0	
		9-7-0	
		7-9-0	
		5-4-0	
		8-8-0	
		3-13-0	
		7-9-0	
		9-7-0	
		8-7-0	
		11-5-0	
		10-6-0	
1990	3-1-0	6-10-0	0-0
1991	2-2-0	8-8-0	0-0
1992	4-0-0	11-5-0	0-1
1993	4-1-0	9-7-0	0-1
1994	3-2-0	10-6-0	0-1
		8-8-0	
		9-7-0	
		9-7-0	
		15-1-0	
		11-5-0	
		5-11-0	
		6-10-0	
		9-7-0	
		9-7-0	
		6-10-0	
		8-8-0	
2007	=		
		6-10-0	
		3-13-0	
		10-6-0	
		5-10-1	
		7-9-0	
		11-5	
		4-0	
		453-379-10 (.549)	
		,	,

VIKINGS COACHES

<u>Years</u>	Head Coach	Total Games	Regular Season (%)	Playoffs (%)	Overall (%)
1961-66	Norm Van Brocklin	84	29-51-4 (.369)	0-0-0 (.000)	29-51-4 (.369)
1967-83, 1985	Bud Grant	281	158-96-5 (.618)	10-12-0 (.454)	168-108-5 (.607)
1984	Les Steckel	16	3-13-0 (.188)	0-0-0 (.000)	3-13-0 (.188)
1986-91	Jerry Burns	101	52-43-0 (.547)	3-3-0 (.500)	55-46-0 (.544)
1992-2001	Dennis Green	171	97-62-0 (.610)	4-8-0 (.333)	101-70-0 (.591)
2002-05	Mike Tice	67	32-33-0 (.492)	1-1-0 (.500)	33-34-0 (.493)
2006-2010	Brad Childress	77	39-35-0 (.527)	1-2-0 (.333)	40-37-0 (.519)
2010-2013	Leslie Frazier	55	21-32-1 (.398)	0-1-0 (.000)	21-33-1 (.391)
2014-Present	Mike Zimmer	37	22-14-0 (.611)	0-1-0 (.000)	22-15-0 (.594)

VIKINGS 2016 MEDIA INFORMATION



VIKINGS PUBLIC RELATIONS STAFF



Bob Hagan Exec. Director of PR 612-327-7069 haganb@vikings.nfl.net



Tom West Asst. Director of PR 612-327-7075 westt@vikings.nfl.net



Jeff Anderson Exec. Director of Communications 612-247-4482 andersonj@vikings.nfl.net



Jon Ekstrom PR Manager 612-418-6265 ekstromj@vikings.nfl.net



Sam Newton PR Assistant 612-965-4712 newtons@vikings.nfl.net



Lester Bagley
Exec.VP of Public Affairs &
Stadium Devlopment
612-237-7560
bagleyl@vikings.nfl.net



Kelly Kleine College Scouting Assistant 612-619-4976 kleinek@vikings.nfl.net



Chase Russell PR Intern 612-718-4093 russellc@vikings.nfl.net



Walt Scher PR Intern 612-518-8963 scherw@vikings.nfl.net



Chuck Whitlock PR/Digital Media Intern 612-210-0074 whitlockc@vikings.nfl.net

WEEKLY MEDIA SCHEDULE

The typical Vikings weekly media schedule during the season is below:

MONDAY

12:15 p.m. - Open Locker Room 2:00 p.m. - Zimmer Press Conference

TUESDAY

Players Day Off - No Media Access

WEDNESDAY

11:35 a.m. - Zimmer Available 11:05 - 11:50 a.m. - Open Locker Room 1:00 - Practice*

THURSDAY

11:00 a.m. - Turner/Edwards/Priefer Available 11:05 a.m. - 11:50 p.m. - Open Locker Room/Peterson 1:00 - Practice*

FRIDAY

11:00 a.m. - Practice*
12:30 p.m. - Coach Zimmer Press Conference

12:30 p.m. - 1:15 p.m. - Open Locker Room

SATURDAY

No Media Access

SUNDAY

Post-Game - Coach Zimmer Press Conference Post-Game - Open Locker Room

* Practice is open to media through individual drills **Practice schedule subject to change**

VIKINGS ON THE WEB

The Minnesota Vikings official website, which can be viewed at http://www.vikings.com, provides Vikings fans with everything they need to follow their favorite team. Vikings.com is one of the league's most trafficked sites and is the only place on the web that provides complete video and audio of all Vikings press conferences. Additionally, the website provides unique and exclusive written and video content that can only be found on Vikings.com.

Vikings media members can find stats, press releases, weekly game releases and updated rosters under the press tab.

COACH ZIMMER PRESS CONFERENCES



Head Coach **Mike Zimmer** will be available in the fieldhouse or on the outdoor practice field on Mondays, Wednesdays and Fridays during the regular season.

COORDINATOR AVAILABILITY



Offensive Coordinator **Norv Turner**, Defensive Coordinator **George Edwards** and Special Teams Coordinator **Mike Priefer** will be available every Thursday during the regular season. All other interview requests for coordinators should be directed to a member of the PR staff.

ASSISTANT COACH AVAILABILITY



All position coach interviews must be scheduled through the PR department a day in advance. Position coaches are available for questions on specific players and the position group but coordinators will always serve as the primary spokesmen in their areas.

VIKINGS 2016 MEDIA INFORMATION



PRESS BOX

- * The press box is located above the Sid Hartman media entrance on the southeast side of the stadium. Media check-in and elevators are located directly inside the media entrance.
- * Seating charts and booth locations are located in the press box along with wireless internet information.
- * Pre-game meal and halftime snack will be available in the back of the press box.
- Vikings PR representatives will be located in seats 9-12 in row 2 of the main press box.
- * The visiting team PR staff is located in seats 41-44 in row 2 of the main press box.
- Play-by-play account, statistics and quotes will be distributed in the press box during and after the game.
- * For field/locker room access, take the elevators to -2 and follow the signage to your respective area.

STILL PHOTO/TV CAMERA/PRE-POST

- * There are three photo workrooms located inside the stadium. The main photo workroom is located by the broadcast compound on level -2. All seats will be assigned in this area. The 2nd area is the postgame press conference room for the Vikings that is located on level -2. Tables will be placed along the wall to serve as work stations. All seats along the tables will be assigned. The 3rd, and largest, area is the broadcast dining room. We will have access to this space 2 hours prior to kickoff after the Network TV meal has been served. This room is located next to the main photo workroom. This room will be open seating and is best for media that have pre/post area and that are not taking still photographs during the game.
- * All media members with a pre/post credential will be staged in either the Vikings press conference room of the broadcast dining room during the game. Media with a pre/post credential will not have access to the press box but will have access to both locker rooms and press conference rooms following the game.
- * Prior to going on the field, photographers must sign a liability waiver upon entering the Sid Hartman media entrance. If you need to check out a photo vest or register your wireless frequency this must also be done at the media entrance prior to entering the field.
- * Photographers, videographers and media members with a pre/post credential will have access to one meal on game day. Waters will be provided throughout the day in the photo workrooms.
- * Wireless internet and the ability to watch the game on TV is available in all photo workrooms.

POST GAME FIELD/LOCKER ROOM/PRESS CONFERENCE ACCESS

- * Media members are allowed on the field to interview Vikings players coming off the field.
- Both home and visiting locker rooms will open approximately 10 minutes after the game.
- * The Vikings press conference room is directly across from the locker room on level -2.
- * Head Coach Mike Zimmer will address the media following every game. Quarterbacks and notable players will also address the media.
- * Post-game transcripts will be available in the press box after the game.

VIKINGS MEDIA-ONLY FTP SITE

The Minnesota Vikings media-only FTP site is designed to assist media members with their daily coverage needs. Along with access to audio files from press conferences, the site includes team logos, coach and player headshots, press releases, year-by-year media guides, among other media-related items. For more information on the FTP site, media members may contact Vikings Public Relations Assistant Sam Newton at 952-828-8382 or newtons@vikings.nfl.net.

VIKINGS MEDIA-ONLY FTP SITE INSTRUCTIONS

FIREFOX/CHROME

- 1) Enter the URL ftp://vikings.flashspot.tv/
- 2) Enter the following username and password (case sensitive) when prompted:

Username: vPR-Read Password: M!nn3apolis-612

INTERNET EXPLORER

- 1) Enter the URL ftp://vikings.flashspot.tv/
- 2) Enter the following username and password (case sensitive) when prompted:

Username: vPR-Read Password: M!nn3apolis-612

Vikings online content (media guides, weekly books, schedule notes, draft guides and more) visit http://vikings.1stroundmediagroup.com/weeklybooks/

ONLINE DIGITAL MEDIA GUIDE

For instant access to the Minnesota

- Page will refresh and appear like the example below. Click the 'Page' dropdown and select 'Open FTP Site in Windows Explorer.'
- A new pop up window will open. Enter the same username and password as above (may have to enter it twice).
- FTP site will open via Windows Explorer and folders/files can be navigated/downloaded.



U.S. BANK STADIUM INAUGURAL SEASON

VIKINGS VITALS

- Offensive and Defensive Statistics
 - Rosters and Depth Chart
 - · Participation Chart
 - · How The Vikings Were Built
 - · Roster Moves
 - · Game-By-Game Statistics
 - The Last Time

VIKINGS 2016 REGULAR SEASON STATISTICS



Won 4, Los	to		
9/11	W, 25-16	at Tennessee	63,816
9/18	W, 17-14	vs Green Bay	66,813
9/25	W, 22-10	at Carolina	73,813
10/3	W, 24-10	vs NY Giants	66,690

10/3		*5	VI Giairi	.5	00,00	0		
		Minnesota	Or	ponent				
Total First Downs		65		75				
Rushina		13		19				
Passing		48		45				
Penalty		4		11				
3rd Down: Made/Att		21/56		22/55				
3rd Down Pct.		37.5%		40.0%				
4th Down: Made/Att		1/2		0/5				
4th Down Pct.		50.0%		0.0%				
Possession Avg.		30:08		29:52				
Total Net Yards		1162		1224				
Avg. Per Game		290.5		306.0				
Total Plays		241		264				
Avg. Per Play		4.8		4.6				
Net Yards Rushing		257		330				
Avg. Per Game		64.3		82.5				
Total Rushes		107		91				
Net Yards Passing		905		894				
Avg. Per Game		226.3		223.5				
Sacked/Yards Lost		6/50		15/116				
Gross Yards		955		1010				
Attempts/Completio	ns	128/84		158/92				
Completion Pct.		65.6%		58.2%				
Had Intercepted		0		6				
Punts/Average		23/43.0	2	0/44.7				
Net Punting Avg.		40.6		38.2				
Penalties/Yards		28/255	- 2	26/216				
Fumbles/Ball Lost		3/1		7/5				
Touchdowns		9		6				
Rushing		2		3				
Passing		4		3				
Returns		3		0				
Score By Periods	Q1	Q2	Q3	Q4	OT	Pts		
Vikings	9	23	30	26	0	88		
Opponents	20	10	0	20	0	50		
Scoring	TD	Ru	Pa	Rt	PAT	FG	2Pt	Pts
B.Walsh	0	0	0	0	6/8	8/11	0	30
K.Rudolph	3	0	3	0	0/0	0/0	0	18
J.McKinnon	1	1	0	0	0/0	0/0	1	8
D.Hunter	1	0	0	1	0/0	0/0	0	8
S.Diggs	1	0	1	0	0/0	0/0	0	6
M.Sherels	1	0	0	1	0/0	0/0	0	6
E.Kendricks	1	0	0	1	0/0	0/0	0	6
M.Asiata	1	1	0	0	0/0	0/0	0	6
Vikings	9	2	4	3	6/8	8/11	1	88
Opponents	6	3	3	0	5/5	3/4	Ö	50
opponents	3	•	,	•	3,3	317	•	50

2-Pt. Conversions: Team 1/1, Opponents: 0/1

Sacks: Sacks: E.Griffen 4.0, D.Hunter 3.0, L.Joseph 3.0, B.Robison 2.0, A.Barr 1.0, H.Smith 1.0,

Team: 15.0, Opponents: 6.0

RUSHING J.McKinnon A.Peterson M.Asiata C.Patterson S.Hill Z.Line S.Bradford S.Diggs Vikings Opponents	No. 37 31 22 3 2 3 7 2 107 91	Yds 138 50 48 8 6 1 -2 257 330	Avg 3.7 1.6 2.2 2.7 4.0 2.0 0.1 -1.0 2.4 3.6	Long 25 9 12 8 9 2 5 -1 25 17	TD 1			
RECEIVING S.Diggs K.Rudolph A.Thielen C.Patterson J.McKinnon C.Johnson M.Asiata R.Ellison A.Peterson M.Pruitt Vikings Opponents	No. 25 19 13 7 6 5 4 2 2 1 84 92	Yds 372 221 145 52 14 90 27 20 7 7 955 1010	Avg 14.9 11.6 11.2 7.4 2.3 18.0 6.8 10.0 3.5 7.0 11.4 11.0	Long 46 21 21 21 6 40 11 18 7 7 46 67	TE 1 3 3 0 0 0 0 0 0 0 0 0 0 0 0 0 0 0 0 0	3 3 0 0 0 0 0		
INTERCEPTIONS T.Waynes E.Kendricks X.Rhodes T.Johnson T.Newman Vikings	No. 2 1 1 1 1 6	Yds 4 77 29 4 0 114	Avg 2.0 77.0 29.0 4.0 0.0 19.0	Long 4 77t 29 4 0 77t	TD (1 () () ())))		
PUNTING J.Locke Vikings Opponents	No. 23 23 20	Yds 989 989 893	Avg 43.0 43.0 44.7	Net 40.6 40.6 38.1	TB 2 2 2 2	12 12 12 7	Lg 62 62 64	
PUNT RETURNS M.Sherels C.Patterson Vikings Opponents		7 0 7 5	6 0 6 11	Yds 81 9 90 16	Avg 11.6 0 12.9 3.2	54t 9 54t 14	TD 1 0 1 0	
KICKOFF RETURI C.Patterson M.Sherels L.Treadwell Vikings Opponents	NS No. 6 1 1 8 11		Avg 32.0 18.0 0.0 26.3 25.2	61 18		0 0 0 0 0		
FIELD GOALS B.Walsh Vikings Opponents Fumbles Lost: A		0/0 0/0 0/0	1/1 1/1 1/1	3/4 3/4 0/0	3/4 3/4 2/2	50+ 1/2 1/2 0/1		

Fumbles Lost: A. Sendejo 1 Total: 1 Opponent Fumble Recoveries: A.Sendejo 2, S.Stephen 1, D.Hunter 1, M.Sherels 1 Total: 5 Walsh: (37WL, 56WL, 50, 33, 45, 30) (46) (28, 31) (46WL, 44) Opponent: (28) () (48, 54RU) (40)

PASSING	Att	Cmp	Yds	Cmp%	Yds/Att	TD	TD%	Int	Int%	Long	Sack	Rating
S.Bradford	95	66	719	69.5%	7.6	4	4.2%	0	0.0%	46	6/50	105.6
S.Hill	33	18	236	54.5%	7.2	0	0.0%	0	0.0%	33	0/0	77.3
Vikings	128	84	955	65.6%	7.5	4	3.1%	0	0.0%	46	6/50	98.3
Opponents	158	92	1010	58.2%	6.4	3	1.9%	6	3.8%	67	15/116	67.7

VIKINGS 2016 REGULAR SEASON STATISTICS



	TKL	AST	СОМВ	SACK	TFL	QBH	INT	PD	FF	FR
Harrison Smith	23	9	32	1.0	2	1	0	1	0	1
Eric Kendricks	21	11	32	0.0	2	0	1	2	1	0
Andrew Sendejo	18	8	26	0.0	0	0	0	0	0	2
Linval Joseph	11	15	26	3.0	5	11	0	0	1	0
Trae Waynes	20	3	23	0.0	1	0	2	6	0	0
Captain Munnerlyn	13	8	21	0.0	1	0	0	1	0	0
Anthony Barr	16	4	20	1.0	1	7	0	2	0	0
Terence Newman	15	4	19	0.0	0	0	1	3	0	0
Danielle Hunter	9	6	15	3.0	3	11	0	0	1	1
Shamar Stephen	5	7	12	0.0	0	5	0	0	0	1
Everson Griffen	9	2	11	4.0	5	19	0	0	1	0
Tom Johnson	7	3	10	1.0	3	21	1	1	0	0
Brian Robison	4	3	7	2.0	3	3	0	1	1	0
Chad Greenway	3	3	6	0.0	1	0	0	0	0	0
Xaiver Rhodes	2	0	2	0.0	0	0	1	2	0	0
Emmanuel Lamur	1	0	1	0.0	0	0	0	0	0	0
Mackensie Alexander	0	1	1	0.0	0	0	0	0	0	0
Marcus Sherels	0	0	0	0.0	0	0	0	1	0	0
Justin Trattou	0	0	0	0.0	0	1	0	0	0	0
TOTALS	177	87	264	15.0	27	79	6	24	5	5

SACKS

	SACKS
E. Griffen	4.0
D. Hunter	3.0
L. Joseph	3.0
B. Robison	2.0
T. Johnson	1.0
A. Barr	1.0
H. Smith	1.0
TOTALS	15.0

TACKLES FOR LOSS

	TFL
L. Joseph	5
E. Griffen	5
D. Hunter	3
B. Robison	3
T. Johnson	3
E. Kendricks	2
H. Smith	2
A. Barr	1
C. Greenway	1
C. Munnerlyn	1
T. Waynes	1
TOTALS	27

QUARTERBACK HURRIES

	QBH
T. Johnson	21
E. Griffen	19
D. Hunter	11
L. Joseph	11
A. Barr	7
S. Stephen	5
B. Robison	3
H. Smith	1
J. Trattou	1
TOTALS	79

SPECIAL TEAMS

	SOLO	AST	TOT	FF	FR	BL
A. Harris	3	1	4	0	0	0
A. Thielen	3	0	3	0	0	0
J. McKinnon	1	1	2	0	0	0
A. Sendejo	1	1	2	0	0	0
E. Lamur	0	2	2	0	0	0
A. Cole	1	1	2	0	0	0
J. Kearse	1	0	1	0	0	0
Z. Line	1	0	1	0	0	0
J. McKinnon	1	0	1	0	0	0
M. Sherels	2	0	1	0	1	0
C. Patterson	1	0	1	0	0	0
J. Trattou	1	0	1	0	0	0
M. Alexander	0	1	1	0	0	0
D. Hunter	0	1	1	0	0	0
E. Robinson	0	11	11	0	0	0
TOTALS	16	0	25	0	1	0

PASSES DEFENSED

	PD
T. Waynes	6
E. Kendricks	5
X. Rhodes	3
T. Newman	3
A. Barr	2
C. Munnerlyn	1
B. Robison	1
H. Smith	1
M. Sherels	1
T. Johnson	1
TOTALS	24

INTERCEPTIONS

	INTS
T. Waynes	2
E. Kendricks	1
X. Rhodes	1
T. Newman	1
T. Johnson	1
TOTALS	6

VIKINGS 2016 ALPHABETICAL ROSTER



UPDATED: OCTOBER 4, 2016

No.	Name	Pos	Ht	Wt	Age	Birthdate	Ехр	College	HS Hometown	Acquired
20	Alexander, Mackensie	CB	5-10	192	22	11/12/93	R	Clemson	Immokalee, FL	D2'16
44	Asiata, Matt	RB	6-0	219	29	7/24/87	5	Utah	Santa Ana, CA	FA '12
55	Barr, Anthony	LB	6-5	255	24	3/18/92	3	UCLA	San Pedro, CA	D1a'14
64	Beavers, Willie	G	6-5	322	22	10/2/93	R	Western Michigan	Southfield, MI	D4'16
61	Berger, Joe	С	6-5	305	34	5/25/82	12	Michigan Tech	Newaygo, MI	FA '11
76	Boone, Alex	G	6-8	310	29	5/4/87	7	Ohio State	Lakewood, OH	UFA '16
8	Bradford, Sam	QB	6-4	224	28	11/8/87	7	Oklahoma	Oklahoma City, OK	T (PHI) '16
40	Brothers, Kentrell	LB	6-1	242	23	2/8/93	R	Missouri	Edmond, OK	D5 '16
68	Clemmings, T.J.	Т	6-5	309	24	11/18/91	2	Pittsburgh	Teaneck, N.J.	D4'15
57	Cole, Audie	LB	6-5	248	27	6/1/89	5	NC State	Monroe, MI	D7a'12
14	Diggs, Stefon	WR	6-0	191	22	11/29/93	2	Maryland	Gaithersburg, MD	D5b'15
62	Easton, Nick	C	6-3	303	24	6/16/92	2	Harvard	Lenoir, N.C.	T (SF) '15
85	Ellison, Rhett	TE	6-5	250	27	10/3/88	5	Southern California	Portola Valley, CA	D4b'12
73	Floyd, Sharrif	DT	6-3	311	25	5/28/91	4	Florida	Philadelphia, PA	D1a'13
63	Fusco, Brandon	G	6-4	306	28	7/26/88	6	Slippery Rock	Cranberry Township, PA	D6c'11
52	Greenway, Chad	LB	6-3	237	33	1/12/83	11	Iowa	Mt. Vernon, S.D.	D1 '06
97	Griffen, Everson	DE	6-3	273	28	12/22/87	7	Southern California	Avondale, AZ	D4'10
41	Harris, Anthony	S	6-1	192	24	10/9/91	2	Virginia	Chesterfield, VA	UDFA'15
13	Hill, Shaun	QB	6-3	230	36	1/9/80	15	Maryland	Parsons, KS	FA '15
33	Hillman, Ronnie	RB	5-9	195	25	9/14/91	5	San Diego State	La Harba, CA	FA '16
99	Hunter, Danielle	DE	6-5	252	21	10/29/94	2	LSU	Katy, TX	D3'15
12	Johnson, Charles	WR	6-2	217	27	2/27/89	4	Grand Valley State	Erlanger, KY	PS (CLE) '14
92	Johnson, Tom	DT	6-3	288	32	8/30/84	6	Southern Mississippi	Moss Point, MS	FA '14
98	Joseph, Linval	DT	6-4	329	27	10/10/88	7	East Carolina	Gainesville, FL	FA '14
27	Kearse, Jayron	S	6-4	215	22	2/11/94	R	Clemson	Ft. Myers, FL	D7b'16
54	Kendricks, Eric	LB	6-0	232	24	2/29/92	2	UCLA	Fresno, CA	D2'15
67	Kerin, Zac	G	6-5	305	25	8/13/91	2	Toledo	Lewis Center, OH	UDFA'14
59	Lamur, Emmanuel	LB	6-4	245	27	6/8/89	5	Kansas State	West Palm Beach, FL	UFA '16
48	Line, Zach	FB	6-1	233	26	4/26/90	4	SMU	Oxford, MI	UDFA'13
18	Locke, Jeff	Р	6-0	195	27	9/27/89	4	UCLA	Glendale, AZ	D5 '13
47	McDermott, Kevin	LS	6-5	240	26	1/12/90	4	UCLA	Nashville, TN	FA '15
21	McKinnon, Jerick	RB	5-9	205	24	5/3/92	3	Georgia Southern	Marietta, GA	D3b′14
89	Morgan, David	TE	6-4	265	23	5/19/93	R	Texas-San Antonio	Marble Falls, TX	D6b′16
24	Munnerlyn, Captain	CB	5-9	195	28	4/10/88	8	South Carolina	Mobile, AL	FA '14
23	Newman, Terence	CB		197	38	9/4/78	14	Kansas State	Salina, KS	FA '15
84	Patterson, Cordarrelle	WR	6-2	220	25	3/17/91	4	Tennessee	Rockhill, S.C.	D1c'13
83	Pruitt, MyCole	TE	6-2	258	24	3/24/92	2	Southern Illinois	St. Louis, MO	D5a'15
29	Rhodes, Xavier	CB	6-1	218	26	6/19/90	4	Florida State	Miami, FL	D1b′13
51	Robinson, Edmond	LB	6-3	245	24	2/23/92	2	Newberry	Wadmalaw Island, S.C.	D7b′15
<u>96</u>	Robison, Brian	DE	6-3	259	33	4/27/83	10	Texas	Splendora, TX	D4'07
82	Rudolph, Kyle	TE	6-6	265	26	11/9/89	6	Notre Dame	Cincinnati, OH	D2'11
34	Sendejo, Andrew	S	6-1	210	29	9/9/87	6	Rice	San Antonio, TX	FA'11
35	Sherels, Marcus	CB		175	28	9/30/87	6	Minnesota	Rochester, MN	UDFA'10
78	Sirles, Jeremiah	T		315	25	8/8/91	3	Nebraska	Lakewood, CO	T (SD) '15
71	Smith, Andre	T	6-4		29	1/25/87	8	Alabama	Birmingham, AL	UFA '16
22	Smith, Harrison	S		214	27	2/2/89	5	Notre Dame	Knoxville, TN	D1b'12
93	Stephen, Shamar	DT		310	25	2/25/91	3	Connecticut	Westbury, N.Y.	D7a'14
19	Thielen, Adam	WR	6-2	200	26	8/22/90	3	Minnesota State	Detroit Lakes, MN	UDFA'13
94	Trattou, Justin	DE	6-4	258	28	8/28/88	5	Florida	Ramsey, N.J.	FA'13
11	Treadwell, Laquon	WR		215	21	6/14/95	R	Mississippi	Crete, IL	D1'16
3	Walsh, Blair	K		170	26	1/8/90	5	Georgia Michigan State	Boca Raton, FL	D6'12
26 17	Waynes, Trae	CB	6-0 5 10	190	24	7/25/92	2	Michigan State	Kenosha, WI	D1'15
17	Wright, Jarius	WR	5-10	191	26	11/25/89	5	Arkansas	Warren, AR	D4a '12

ACTIVE ROSTER - 53

2016 MINNESOTA VIKINGS COACHING STAFF

Head Coach: Mike Zimmer

Coordinators: George Edwards (Defensive Coordinator), Mike Priefer (Special Teams Coordinator), Norv Turner (Offensive Coordinator). Assistants: Tony Sparano (Offensive Line), Ryan Ficken (Assistant Special Teams), Hank Fraley (Assistant Offensive Line), Jonathan Gannon (Assistant Defensive Backs), Jerry Gray (Defensive Backs), Jeff Howard (Defensive Assistant), Jeff Hurd (Assistant Strength & Conditioning Coach), Andrew Janocko (Quality Control - Offense), Chaz Mahle (Assistant Strength & Conditioning Coach), Brent Salazar (Strength & Conditioning Coach), Andre Patterson (Defensive Line), Drew Petzing (Assistant Wide Receivers), Robert Rodriguez (Assistant Defensive Line), Pat Shurmur (Tight Ends), George Stewart (Wide Receivers), Scott Turner (Quarterbacks), Kevin Stefanski (Running Backs), Adam Zimmer (Linebackers).

VIKINGS 2016 NUMERICAL ROSTER

(V	

No.	ATED: OCTOBER 4, 2016 Name	Pos	Ht	Wt	Age	Birthdate	Exp	College	HS Hometown	Acquired
3	Blair Walsh	K	5-10	170	26	1/8/90	5	Georgia	Boca Raton, FL	D6'12
3	Sam Bradford	QB	6-4	224	28	11/8/87	7	Oklahoma	Oklahoma City, OK	T (PHI) '16
1	Laguon Treadwell	WR	6-2	215	21	6/14/95	R	Mississippi	Crete, IL	D1'16
12	Charles Johnson	WR	6-2	217	27	2/27/89	4	Grand Valley State	Erlanger, KY	PS (Cle.) '14
13	Shaun Hill	QB	6-3	230	36	1/9/80	15	Maryland	Parsons, KS	FA '15
14	Stefon Diggs	WR	6-0	191	22	11/29/93	2	Maryland	Gaithersburg, MD	D5b '15
17	Jarius Wright	WR	5-10	191	26	11/25/89	5	Arkansas	Warren, AR	D4a '12
18	Jeff Locke	Р	6-0	195	27	9/27/89	4	UCLA	Glendale, AZ	D5 '13
19	Adam Thielen	WR	6-2	200	26	8/22/90	3	Minnesota State	Detroit Lakes, MN	UDFA '13
20	Mackensie Alexander	CB	5-10	192	22	11/12/93	R	Clemson	Immokalee, FL	D2'16
21	Jerick McKinnon	RB	5-9	205	24	5/3/92	3	Georgia Southern	Marietta, GA	D3b'14
22	Harrison Smith	S	6-2	214	27	2/2/89	5	Notre Dame	Knoxville, TN	D1b'12
23	Terence Newman	CB	5-10	197	38	9/4/78	14	Kansas State	Salina, KS	FA '15
24	Captain Munnerlyn	CB	5-9	195	28	4/10/88	8	South Carolina	Mobile, AL	FA '14
26	Trae Waynes	CB	6-0	190	24	7/25/92	2	Michigan State	Kenosha, WI	D1'15
27	Jayron Kearse	S	6-4	215	22	2/11/94	R	Clemson	Ft. Myers, FL	D7b '16
29	Xavier Rhodes	CB	6-1	218	26	6/19/90	4	Florida State	Miami, FL	D1b'13
33	Ronnie Hillman	RB	5-9	195	25	9/14/91	5	San Diego State	La Harba, CA	FA '16
34	Andrew Sendejo	S	6-1	210	29	9/9/87	6	Rice	San Antonio, TX	FA '11
35	Marcus Sherels	CB	5-10	175	28	9/30/87	6	Minnesota	Rochester, MN	UDFA '10
40	Kentrell Brothers	LB	6-1	242	23	2/8/93	R	Missouri	Edmond, OK	D5'16
41	Anthony Harris	S	6-1	192	24	10/9/91	2	Virginia	Chesterfield, VA	UDFA'15
44	Matt Asiata	RB	6-0	219	29	7/24/87	5	Utah	Santa Ana, CA	FA '12
47	Kevin McDermott	LS	6-5	240	26	1/12/90	4	UCLA	Nashville, TN	FA '15
48	Zach Line	FB	6-1	233	26	4/26/90	4	SMU	Oxford, MI	UDFA '13
51	Edmond Robinson	LB	6-3	245	24	2/23/92	2	Newberry	Wadmalaw Island, S.C.	D7b '15
52	Chad Greenway	LB	6-3	237	33	1/12/83	11	Iowa	Mt. Vernon, S.D.	D1 '06
54	Eric Kendricks	LB	6-0	232	24	2/29/92	2	UCLA	Fresno, CA	D2'15
55	Anthony Barr	LB	6-5	255	24	3/18/92	3	UCLA	San Pedro, CA	D1a'14
57	Audie Cole	LB	6-5	248	27	6/1/89	5	NC State	Monroe, MI	D7a '12
59	Emmanuel Lamur	LB	6-4	245	27	6/8/89	5	Kansas State	West Palm Beach, FL	UFA '16
61	Joe Berger	C	6-5	305	34	5/25/82	12	Michigan Tech	Newaygo, MI	FA'11
62	Nick Easton	C	6-3	303	24	6/16/92	2	Harvard	Lenoir, N.C.	T (SF) '15
63	Brandon Fusco	Ğ	6-4	306	28	7/26/88	6	Slippery Rock	Cranberry Township, PA	D6c'11
64	Willie Beavers	G	6-5	322	22	10/2/93	R	Western Michigan	Southfield, MI	D4'16
67	Zac Kerin	G	6-5	305	25	8/13/91	2	Toledo	Lewis Center, OH	UDFA 14
68	T.J. Clemmings	T	6-5	309	24	11/18/91	2	Pittsburgh	Teaneck, N.J.	D4'15
71	Andre Smith	Ť	6-4	325	29	1/25/87	8	Alabama	Birmingham, AL	UFA '16
73	Sharrif Floyd	DT	6-3	311	25	5/28/91	4	Florida	Philadelphia, PA	D1a'13
76	Alex Boone	G	6-8	310	29	5/4/87	7	Ohio State	Lakewood, OH	UFA '16
78	Jeremiah Sirles	T	6-6	315	25	8/8/91	3	Nebraska	Lakewood, CO	T (SD) '15
82	Kyle Rudolph	TE	6-6	265	26	11/9/89	6	Notre Dame	Cincinnati, OH	D2'11
83	MyCole Pruitt	TE	6-2	258	24	3/24/92	2	Southern Illinois	St. Louis, MO	D5a 115
84	Cordarrelle Patterson	WR	6-2	220	25	3/17/91	4	Tennessee	Rockhill, S.C.	D1c'13
85	Rhett Ellison	TE	6-5	250	27	10/3/88	5	Southern California	Portola Valley, CA	D4b 12
89	David Morgan	TE	6-4	265	23	5/19/93	R	Texas-San Antonio	Marble Falls, TX	D6b 12
92	Tom Johnson	DT	6-3	288	32	8/30/84	6	Southern Mississippi	Moss Point, MS	FA '14
93	Shamar Stephen	DT	6-5	310	25	2/25/91	3	Connecticut	Westbury, N.Y.	D7a '14
94	Justin Trattou	DE	6-4	258	28	8/28/88	5	Florida	Ramsey, N.J.	FA '13
96	Brian Robison	DE	6-3	259	33	4/27/83	10	Texas	Splendora, TX	D4'07
97	Everson Griffen	DE	6-3	273	28	12/22/87	7	Southern California	Avondale, AZ	D4'10
98	Linval Joseph	DT	6-4	329	27	10/10/88	7	East Carolina	Gainesville, FL	FA '14
90 99	Danielle Hunter	DE	6-5	252	21	10/10/88	2	LSU	Katy, TX	D3'15
99	Danielle Hunter	DE	0-3	232	21	10/29/94	2	L30		CTIVE ROSTER - 53
									•	
PRAG	TICE SQUAD									
No.	Name	Pos	Ht	Wt	Age	Birthdate	Ехр	College	HS Hometown	Acquired
2	Joel Stave	QB	6-5	230	24	5/16/92	R	Wisconsin	Greenfield, WI	UDFA '16
15	Isaac Fruechte	WR	6-3	210	25	3/7/91	1	Minnesota	Caledonia, MN	UDFA '15
30	C.J. Ham	RB	5-11	235	23	7/22/93	R	Augustana	Duluth, MN	UDFA '16
36	Tre Roberson	CB	6-0	200	23	10/22/92	R	Illnois State	Indianapolis, IN	UDFA'16
60	Sean Hickey	T	6-5	305	24	9/29/91	1	Syracuse	Murrysville, PA	FA '16
69	Isame Faciane	G	6-4	302	25	5/11/91	2	Florida International	Slidell, LA	UDFA '14
81	Moritz Böhringer	WR	6-4	225	22	10/16/93	R	N/A	Aalen, Germany	D6a '16
86	Kyle Carter	TE	6-3	245	23	12/17/92	R	Penn State	New Castle, DE	UDFA '16
90	Toby Johnson	DT	6-4	325	25	9/1/91	1	Georgia	College Park, GA	PS' 15
91	Stephen Weatherly	DE	6-5	265	22	3/19/94	R	Vanderbilt	Snellville, GA	D7a'16
	RVE/NON-FOOTBALL INJ		<i>c</i> 1	210	22	2/15/02	2	Old Dansinian	C	LIDEA/15
6	Taylor Heinicke	QB	6-1	210	23	3/15/93	2	Old Dominion	Suwanee, GA	UDFA 15
RESE	RVE/NON-FOOTBALL ILLI	NESS								
79	Mike Harris	G	6-5	338	27	12/5/88	5	UCLA	Duarte, CA	W (SD) '14
IN II I	RED RESERVE									
טכאוו 5	Teddy Bridgewater	QB	6-2	215	23	11/10/92	3	Louisville	Miami, FL	D1b'14
25	Jabari Price	CB	5-11	200	23 24	8/31/92	3	North Carolina	Pompano Beach, FL	D7c 14
	Adrian Peterson							Oklahoma	Palestine, TX	D1 '07
20	Aurian Peterson	RB	6-1 6-0	220 219	31 25	3/21/85 2/27/91	10		Glen Allen, VA	D1 07 D6a 114
	Antono Evum Iz				/7	2/2//91	3	Virginia Tech	Gien Allen, VA	Doa:14
28 32	Antone Exum Jr.	S								
32 75	Matt Kalil	Т	6-7	317	27	7/6/89	5	Southern California	Corona, CA	D1a'12

VIKINGS 2016 ROSTER-BY-POSITION



UPDATED: OCTOBER 4, 2016 OFFENSE (25): Norv Turner

Quarterbacks (2): Scott Turner No. Name 8 Bradford, Sam 13 Hill, Shaun	Pos QB QB	Ht 6-4 6-3	Wt 224 230	Age 28 36	Birthdate 11/8/87 1/9/80	Exp 7 15	College Oklahoma Maryland	Hometown Oklahoma City, OK Parsons, KS	How Acq T (PHI) '16 FA '15
Running Backs (4): Kevin Stefa No. Name 44 Asiata, Matt 33 Hillman, Ronnie 48 Line, Zach 21 McKinnon, Jerick	Anski Pos RB RB FB FB RB	Ht 6-0 5-9 6-1 5-9	Wt 219 195 233 205	Age 29 25 26 24	Birthdate 7/24/87 9/14/91 4/26/90 5/3/92	Exp 5 5 4 3	College Utah San Diego State SMU Georgia Southern	Hometown Santa Ana, CA La Harba, CA Oxford, MI Marietta, GA	How Acq FA'12 FA'16 UDFA'13 D3b'14
Wide Receivers (6): George Sto No. Name 14 Diggs, Stefon 12 Johnson, Charles 84 Patterson, Cordarrelle 19 Thielen, Adam 11 Treadwell, Laquon 17 Wright, Jarius	Pos WR WR WR WR WR WR WR	Ht 6-0 6-2 6-2 6-2 6-2	217 217 220 200 215 191	Age 22 27 25 26 21 26	Birthdate 11/29/93 2/27/89 3/17/91 8/22/90 6/14/95 11/25/89	Exp 2 4 4 3 R 5	College Maryland Grand Valley State Tennessee Minnesota State Mississippi Arkansas	Hometown Gaithersburg, MD Erlanger, KY Rockhill, S.C. Detroit Lakes, MN Crete, IL Warren, AR	How Acq D5b'15 PS (CLE)'14 D1c'13 UDFA'13 D1'16 D4a'12
Tight Ends (4): Pat Shurmur/A No. Name 85 Ellison, Rhett 89 Morgan, David 83 Pruitt, MyCole 82 Rudolph, Kyle	ndrew Ja Pos TE TE TE TE	Anock Ht 6-5 6-4 6-2 6-6	Wt 250 265 258 265	Age 27 23 24 26	Birthdate 10/3/88 5/19/93 3/24/92 11/9/89	Exp 5 R 2	College Southern California Texas-San Antonio Southern Illinois Notre Dame	Hometown Portola Valley, CA Marble Falls, TX St. Louis, MO Cincinnati, OH	How Acq D4b'12 D6b'16 D5a'15 D2'11
Offensive Line (9): Tony Spara No. Name 64 Beavers, Willie 61 Berger, Joe 76 Boone, Alex 68 Clemmings, T.J. 62 Easton, Nick 63 Fusco, Brandon 67 Kerin, Zac 78 Sirles, Jeremiah 71 Smith, Andre	no/Hank Pos G C G T C G G T T	6-5 6-5 6-8 6-5 6-3 6-4 6-5 6-6	Wt 322 305 310 309 303 306 305 315 325	Age 22 34 29 24 24 28 25 25	Birthdate 10/2/93 5/25/82 5/4/87 11/18/91 6/16/92 7/26/88 8/13/91 8/8/91 1/25/87	Exp R 12 7 2 2 6 2 3 8	College Western Michigan Michigan Tech Ohio State Pittsburgh Harvard Slippery Rock Toledo Nebraska Alabama	Hometown Southfield, MI Newaygo, MI Lakewood, OH Teaneck, N.J. Lenoir, N.C. Cranberry Township, PA Lewis Center, OH Lakewood, CO Birmingham, AL	How Acq D4'16 FA'11 UFA'16 D4'15 T (SF)'15 D6c'11 UDFA'14 T (SD)'15 UFA'16
DEFENSE (25): George Edward	ls								
Defensive Line (8): Andre Patt No. Name 73 Floyd, Sharrif 97 Griffen, Everson 99 Hunter, Danielle 92 Johnson, Tom 98 Joseph, Linval 96 Robison, Brian 93 Stephen, Shamar 94 Trattou, Justin	erson/R	6-3 6-3 6-5 6-3 6-4 6-3 6-5 6-4	Rodrigu Wt 311 273 252 288 329 259 310 258	Age 25 28 21 32 27 33 25 28	Birthdate 5/28/91 12/22/87 10/29/94 8/30/84 10/10/88 4/27/83 2/25/91 8/28/88	Exp 4 7 2 6 7 10 3 5	College Florida Southern California LSU Southern Mississippi East Carolina Texas Connecticut Florida	Hometown Philadelphia, PA Avondale, AZ Katy, TX Moss Point, MS Gainesville, FL Splendora, TX Westbury, N.Y. Ramsey, N.J.	How Acq D1a'13 D4'10 D3'15 FA'14 FA'14 D4'07 D7a'14 FA'13
Defensive Line (8): Andre Patt No. Name 73 Floyd, Sharrif 97 Griffen, Everson 99 Hunter, Danielle 92 Johnson, Tom 98 Joseph, Linval 96 Robison, Brian 93 Stephen, Shamar 94 Trattou, Justin Linebackers (7): Adam Zimme No. Name 55 Barr, Anthony 40 Brothers, Kentrell 57 Cole, Audie 52 Greenway, Chad 54 Kendricks, Eric 59 Lamur, Emmanuel 51 Robinson, Edmond	r Pos LB	Ht 6-3 6-3 6-5 6-4 6-3 6-5 6-4 Ht 6-5 6-1 6-5 6-3 6-0 6-4 6-3	Wt 3111 273 252 288 329 310 258 Wt 255 242 248 237 232 245	Age 25 28 21 32 27 33 25 28 Age 24 23 27 27 24	5/28/91 12/22/87 10/29/94 8/30/84 10/10/88 4/27/83 2/25/91	4 7 2 6 7 10 3	Florida Southern California LSU Southern Mississippi East Carolina Teast Connecticut	Philadelphia, PA Avondale, AZ Katy, TX Moss Point, MS Gainesville, FL Splendora, TX Westbury, N.Y.	D1a '13 D4 '10 D3 '15 FA '14 FA '14 D4 '07 D7a '14
Defensive Line (8): Andre Patt No. Name 73 Floyd, Sharrif 97 Griffen, Everson 99 Hunter, Danielle 92 Johnson, Tom 98 Joseph, Linval 96 Robison, Brian 93 Stephen, Shamar 94 Trattou, Justin Linebackers (7): Adam Zimme No. Name 55 Barr, Anthony 40 Brothers, Kentrell 57 Cole, Audie 52 Greenway, Chad 54 Kendricks, Eric 59 Lamur, Emmanuel	r Pos LB	Ht 6-3 6-5 6-3 6-5 6-4 Ht 6-5 6-3 6-0 6-4 6-1 5-10 6-1 6-1 5-10 6-2	Wt 311 273 252 288 329 259 310 258 Wt 255 242 245 245 245 245 245 192 192 215 195 197 218 210 175	Age 25 28 21 32 27 33 25 28 Age 24 23 27 27 24	5/28/91 12/22/87 10/29/94 8/30/84 10/10/88 4/27/83 2/25/91 8/28/88 Birthdate 3/18/92 2/8/93 6/1/89 1/12/83 2/29/92 6/8/89	4 7 2 6 6 7 10 3 5 5 Exp 3 R 5 11 2 5 5	Florida Southern California LSU Southern Mississippi East Carolina Texas Connecticut Florida College UCLA Missouri NC State lowa UCLA Kansas State	Philadelphia, PA Avondale, AZ Katy, TX Moss Point, MS Gainesville, FL Splendora, TX Westbury, N.Y. Ramsey, N.J. Hometown San Pedro, CA Edmond, OK Monroe, MI Mt. Vernon, S.D. Fresno, CA West Palm Beach, FL	D1a'13 D4'10 D3'15 FA'14 FA'14 D4'07 D7a'14 FA'13 How Acq D1a'14 D5'16 D7a'12 D1'06 D2'15 UFA'16

ACTIVE ROSTER - 53

VIKINGS 2016 ROSTER BY EXPERIENCE



15th Year (1) Shaun Hill

14th Year (1) Terence Newman

12th Year (1) Joe Berger

11th Year (1) Chad Greenway

10th Year (1) Brian Robison

8th Year (2) Captain Munnerlyn Andre Smith

7th Year (4) Alex Boone Sam Bradford Everson Griffen Linval Joseph

6th Year (5)Brandon Fusco
Tom Johnson
Kyle Rudolph
Andrew Sendejo
Marcus Sherels

5th Year (9)

Matt Asiata Audie Cole Rhett Ellison Emmanuel Lamur Harrison Smith Justin Trattou Blair Walsh Jarius Wright Ronnie Hillman

4th Year (7)
Sharrif Floyd
Charles Johnson
Zach Line
Jeff Locke
Kevin McDermott
Cordarrelle Patterson
Xavier Rhodes

3rd Year (5)Anthony Barr
Jerick McKinnon
Jeremiah Sirles
Shamar Stephen
Adam Thielen

2nd year (10)
T.J. Clemmings
Stefon Diggs
Nick Easton
Anthony Harris
Danielle Hunter
Eric Kendricks
Zac Kerin
MyCole Pruitt

Edmond Robinson

Trae Waynes

Rookies (6)
Mackensie Alexander
Kentrell Brothers
Jayron Kearse
David Morgan
Laquon Treadwell
Willie Beavers



VIKINGS 2016 UNOFFICIAL DEPTH CHART



OFFENSE

WR:	12	Charles Johnson	<u>11</u>	Laquon Treadwell			
LT:	68	T.J. Clemmings	78	Jeremiah Sirles			
LG:	76	Alex Boone	67	Zac Kerin			
C:	61	Joe Berger	62	Nick Easton			
RG	63	Brandon Fusco	64	Willie Beavers			
RT:	71	Andre Smith					
TE:	82	Kyle Rudolph	85	Rhett Ellison	83	MyCole Pruitt	89 David Morgan
WR:	14	Stefon Diggs	19	Adam Thielen	84	Cordarrelle Patterson	17 Jarius Wright
QB:	8	Sam Bradford	13	Shaun Hill			
FB:	48	Zach Line					
HB:	21	Jerick McKinnon	44	Matt Asiata	33	Ronnie Hillman	

DEFENSE

LE:	96	Brian Robison	99	Danielle Hunter		
DT:	73	Sharrif Floyd	92	Tom Johnson		
NT:	98	Linval Joseph	93	Shamar Stephen		
RE:	97	Everson Griffen	94	Justin Trattou		
WLB:	52	Chad Greenway	59	Emmanuel Lamur		
MLB:	54	Eric Kendricks	57	Audie Cole	<u>40</u>	Kentrell Brothers
SLB:	55	Anthony Barr	51	Edmond Robinson		
LCB:	23	Terence Newman	26	Trae Waynes	35	Marcus Sherels
RCB:	29	Xavier Rhodes	24	Captain Munnerlyn	20	Mackensie Alexander
SS:	34	Andrew Sendejo	<u>27</u>	Jayron Kearse		
FS:	22	Harrison Smith	41	Anthony Harris		

SPECIALISTS

P: 18 Jeff Locke
K: 3 Blair Walsh
LS: 47 Kevin McDermott
H: 18 Jeff Locke

KR: 84 Cordarrelle Patterson 35 Marcus Sherels **PR:** 35 Marcus Sherels 19 Adam Thielen

PRONUNCIATION GUIDE

PLAYER	PRONUNCIATION
Matt Asiata	ah-SEE-ah-ta
Joe Berger	BUR-jur
Audie Cole	
Stefon Diggs	
Brandon Fusco	FUSS-co
Taylor Heinicke	high-na-KEY
Danielle Hunter	duh-KNEEL
Linval Joseph	lin-VALL
Jayron Kearse	JAY-rahn
Zac Kerin	
Emmanuel Lamur	luh-MER
Cordarrelle Patterson	
Brian Robison	ROB-ah-sin
Andrew Sendejo	sin-DAY-ho
Marcus Sherels	
Jeremiah Sirles	
Shamar Stephen	
Adam Thielen	
Justin Trattou	

COACH	PRONUNCIATION
Andrew Janocko	Juh-NO-ko
Mike Priefer	PREE-fer

^{*} Underlined players denotes rookies

HOW THE 2016 VIKINGS WERE BUILT

N	4	
	To the second	
	_//	

YEAR		DRAFT		TRADES		FREE AGENCY/WAIVERS
2006	LB	Chad Greenway (1)				
<u>2007</u> 2010	DE DE	Brian Robison (4) Everson Griffen (4)			СВ	Marcus Sherels*
2010	TE	Kyle Rudolph (2)			RB	Matt Asiata*
2011	G	Brandon Fusco (6)			C	Joe Berger**
	J	Dianaoni asco (o)			Š	Andrew Sendejo**
2012	S	Harrison Smith (1)				
	WR	Jarius Wright (4)				
	TE	Rhett Ellison (4)				
	K	Blair Walsh (6)				
2013	LB_	Audie Cole (7)			- FD	Zach Line*
2013	DT CB	Sharrif Floyd (1) Xavier Rhodes (1)			FB DE	Justin Trattou**
	WR	Cordarrelle Patterson (1)			WR	Adam Thielen*
	P	Jeff Locke (5)			VVII	Additificien
2014	LB	Anthony Barr (1)			DT	Tom Johnson**
	RB	Jerick McKinnon (3)			DT	Linval Joseph**
	DT	Shamar Stephen (7)			WR	Charles Johnson**
					G	Zac Kerin*
2015	CD.	T 14/ (4)		N: 1 = .	CB	Captain Munnerlyn**
2015	CB LB	Trae Waynes (1)	Ç	Nick Easton Jeremiah Sirles	QB CB	Shaun Hill** Terence Newman**
	DE	Eric Kendricks (2) Danielle Hunter (3)	1	Jeremian Siries	LS	Kevin McDermott**
	T	T.J. Clemmings (4)			S	Anthony Harris*
	ΤĖ	MyCole Pruitt (5)			3	Anthony Hams
	WR	Stefon Diggs (5)				
	LB	Edmond Robinson (7)				
2016	WR	Laquon Treadwell (1)	QB	Sam Bradford	G	Alex Boone**
	CB	Mackensie Alexander (2)			LB	Emmanuel Lamur**
	G	Willie Beavers (4)			T	Andre Smith**
	LB	Kentrell Brothers (5)			RB	Ronnie Hillman**
	TE S	David Morgan (6)				
	5	Jayron Kearse (7)				

^{*} Rookie free agent prior to joining Vikings ** NFL veteran or had been in other NFL camps prior to joining Vikings



VIKINGS 2016 ROSTER MOVES



DATE P	os	PLAYER	TRANSACTION	DATE		5 PLAYER	TRANSACTION
September 27	G	BEAVERS, Willie	Signed to Active Roster	June 16	LB	LEWIS, Travis	Released
	WR	FRUECHTE, Isaac	Signed to Practice Squad	June 16	DT	GASTON, Bruce	Waived
	G	HICKEY, Sean	Signed to Practice Squad	May 31	DT DT	GASTON, Bruce DUBOSE, B.J.	Signed Waived/Injured
	CB	WILSON, Julian	Released from Practice Squad	May 31 May 23	DT	RACITI, Travis	Signed
	RB RB	PETERSON, Adrian HILLMAN, Ronnie	Placed on Injured Reserve Signed	May 23	RB	ROSS, Brandon	Wavied
	T	KALIL, Matt	Placed on Injured Reserve	May 12	WR	TREADWELL, Laquon	Signed
	CB	WILSON, Julian	Signed to Practice Squad	May 10	RB	HAM, C.J.	Signed
	CB	ROBERSON, Tre	Signed to Practice Squad	May 10	S	LOWDERMILK, John	Waived
	S	GARY, Shamiel	Released from Practice Squad	May 9	CB	ROBERSON, Tre STOUDERMIRE, Troy	Signed
	Ţ	BYKOWSKI, Carter	Released from Practice Squad	May 9 May 6	WR CB	BAXTER, Keith	Signed Signed
	S T	GRIFFIN, Michael BYKOWSKI, Carter	Released from Injured Reserve Signed to Practice Squad	May 6	QB	STAVE, Joel	Signed
September 6 September 6	CB	ROBERSON, Tre	Released from Practice Squad	May 6	RB	ROSS, Brandon	Signed
	S	GARY, Shamiel	Signed to Practice Squad	May 6	RB	PRESSLEY, Jhurell	Signed
	G	BEAVERS, Willie	Signed to Practice Squad	May 6	DE	PERINE, Denzell	Signed
	WR	BÖRINGER, Moritz	Signed to Practice Squad	May 6 May 6	WR LB	MICHEL, Marken GANUS, Jake	Signed Signed
	TE	CARTER, Kyle	Signed to Practice Squad	May 6	DE	COCKRAN, Theiren	Signed
	G RB	FACIANE, Isame HAM, C.J.	Signed to Practice Squad Signed to Practice Squad	May 6	TE	CARTER, Kyle	Signed
	DT	JOHNSON, Toby	Signed to Practice Squad	May 6	DE	WEATHERLY, Stephen	Signed
	CB	ROBERSON, Tre	Signed to Practice Squad	May 6	TE	MORGAN, David	Signed
September 4	QB	STAVE, Joel	Signed to Practice Squad	May 6	S	KEARSE, Jayron	Signed
	DE	WEATHERLY, Stephen	Signed to Practice Squad	May 6 May 6	LB G	BROTHERS, Kentrell BEAVERS, Willie	Signed Signed
	QB	BRADFORD, Sam	Acquired via trade with Philadelphia	May 6	DB	ALEXANDER, Mackensie	Signed
	G WR	BEAVERS, Willie BÖRINGER, Moritz	Waived Waived	May 2	WR	BOHRINGER, Moritz	Signed
	T	BYKOWSKI, Carter	Wavied	April 18	FB	LINE, Zach	Re-signed
	ΤΈ	CARTER, Kyle	Wavied	April 13	LB	PLUMMER, Terrance	Waived
	DT	ELLIS, Kenrick	Released	April 13	LB	SINGLETON, Alex	Waived
	G	FACIANE, Isame	Waived	April 11 March 21	LB TE	GREENWAY, Chad LEONHARDT, Brian	Re-signed
	WR	FRUECHTE, Isaac	Wavied	March 18	DE	TRATTOU, Justin	Signed Re-signed
	LB S	GANUS, Jake GRIFFIN, Michael	Wavied	March 18	T	SMITH, Andre	Signed
	RB	HAM, CJ.	Placed on Injured Reserve Wavied	March 18	CB	NEWMAN, Terence	Re-signed
	DT	JOHNSON, Toby	Wavied	March 16	RB	ASIATA, Matt	Re-signed
September 3	DE	MOORE, Zach	Wavied	March 15	TE	ELLISON, Rhett	Re-signed
	DE	PERINE, Denzell	Wavied	March 15 March 14	CB S	SHERELS, Marcus GRIFFIN, Michael	Re-signed Signed
	RB	PRESSLEY, Jhurell	Wavied	March 10	LB	LEWIS, Travis	Signed
	CB DT	PRICE, Jabari RACITI, Travis	Placed on Injured Reserve Wavied	March 10	LB	LAMUR, Emmanuel	Signed
	FB	RENAUD, Blake	Wavied	March 10	G	BOONE, Alex	Signed
September 3	CB	ROBERSON, Tre	Wavied	March 9	OL	HARRIS, Mike	Re-signed
	QB	SORENSEN, Brad	Wavied	March 9 March 8	DT OL	ELLIS, Kenrick WENTWORTH, Austin	Re-signed Waived
	QB	STAVE, Joel	Wavied	March 8	WR	WALLACE, Mike	Released
	LB DE	WATTS, Brandon WEATHERLY, Stephen	Wavied Wavied	March 8	LB	COLE, Audie	Re-signed
	QB		ed on Reserve/Non-Football Injury List	March 7	S	SENDEJO, Andrew	Re-signed
	QB	BRIDGEWATER, Teddy	Placed on Injured Reserve	March 7	WR	THIELEN, Adam	Re-signed
	DT	CRICHTON, Scott	Placed on Injured Reserve	March 7	T	BYKOWSKI, Carter	Re-signed
	S	EXUM JR., Antone	Placed on Injured Reserve	January 23 Signing	WR	SINKFIELD, Terrell	Reserve/Future Free Agent
	QB DE	SORENSEN, Brad COCKRAN, Theiren	Signed Waived	January 15	CB	WHITE, Melvin	Reserve/Future Free Agent
	DT	CRICHTON, Scott	Waived/Injured	Signing			3· ·
	CB	EXUM JR., Antone	Waived/Injured	January 11	LB	SINGLETON, Alex	Reserve/Future Free Agent
	G	HARRIS, Mike Place	ed on Reserve/Non-Football Illness List	Signing		RENAUD, Blake	December /Frataura France Assessed
	G	HICKEY, Sean	Waived	January 11 Signing	FB	RENAUD, Blake	Reserve/Future Free Agent
	TE DE	LEONHARDT, Brian LOUIS, Claudell	Waived Waived	January 11	LB	PLUMMER, Terrance	Reserve/Future Free Agent
	WR	MICHEL, Marken	Waived	Signing		,	3· ·
	LB	PLUMMER, Terrance	Waived	January 11	DB	LOWDERMILK, John	Reserve/Future Free Agent
	G	SHEPHERD, Austin	Waived	Signing	БТ	IOUNGON T.I	D /F : F A :
	WR	SINKFIELD, Terrell	Waived	January 11 Signing	DT	JOHNSON, Toby	Reserve/Future Free Agent
	QB	SORENSEN, Brad	Waived	January 11	WR	FRUECHTE, Isaac	Reserve/Future Free Agent
	WR C	STOUDERMIRE, Troy SULLIVAN, John	Waived Released	Signing	••••		neserve, ratare rice rigent
	CB	WHITE, Melvin	Waived	January 11	G	FACIANE, Isame	Reserve/Future Free Agent
	TE		from Physically Unable to Perform List	Signing			
	QB	SORENSEN, Brad	Signed				
	RB	MONANGAI, Kevin	Waived				
	rb Lb	MONANGAI, Kevin	Signed Signed				
	CB	PLUMMER, Terrance BAXTER, Keith	Signed Waived				
	LB	WHITTINGHAM, Jason	Waived				
Julý 31	DT	ELLIS, Kenrick	Placed on Active Roster				
	DT	LOUIS, Claudell	Signed				
	QB DT	HEINICKE, Taylor ELLIS, Kenrick Place	Placed on Non-Football Injury List ed on Physically Unable to Perform List				
	TE		ed on Physically Unable to Perform List ed on Physically Unable to Perform List				
	G	HARRIS, Mike	Placed on Non-Football Illness List				
July 27	LB	WHITTINGHAM, Jason	Signed	1			
	T	HICKEY, Sean	Signed	1			
July 25	T	LOADHOLT, Phil	Reserve/Retired				

VIKINGS 2016 SEASON PARTICIPATION

105 20																						
Date	9/11	9/18	9/25	10/3	10/9	10/23	10/31	11/8	11/13	11/20	11/24	12/1	12/11	12/18	12/24	1/1		2016	Season		Ca	areer
Opponent	@ TEN	GB	@ CAR	NYG	HOU	@ PHI	@ CHI	DET	@ WAS	CAR	@ DET	DAL	@ JAX	IND	@ GB	CHI	GP	GS	DNP	IA	GP	GS
Alexander, Mackensie	P	P	P	P													4	0	-	-	4	0
Asiata, Matt	P	Р	S	P													4	1	-	-	61	11
Barr, Anthony	S	S	S	S													4	4	-	-	29	29
Beavers, Willie	PS	PS	PS	- 1													0	0	-	1	0	0
Berger, Joe	S	S	S	S													4	4	-	•	118	57
Böhringer, Moritz	PS	PS	PS	PS													0	0		-	0	0
Boone, Alex	S	S	S	S													4	4	-	-	82	64
Bradford, Sam	DNP	S	S	S													3	3	1	-	66	66
Bridgewater, Teddy	IR	IR	IR	IR													0	0	-	-	28	27
Brothers, Kentrell	- 1	-	- 1	- 1													0	0	-	4	0	0
Bykowski, Carter	PS	N	N	N													0	0	-		0	0
Carter, Kyle	PS	PS	PS	PS													0	0	-		0	0
Clemmings, T.J.	DNP	Р	S	S													3	2	1	-	18	17
Cole, Audie	Р	Р	Р	Р													4	0	-		45	7
Crichton, Scott	IR	IR	IR	IR													0	0	-	-	21	0
Diggs, Stefon	S	S	S	S													4	4	-		16	12
DuBose, B.J.	IR	IR	IR	IR													0	0	-		0	0
Easton, Nick	1	1	1	1													0	0	-	4	0	0
Ellison, Rhett	P	P	S	S													4	2	-	-	61	36
		IR				_											0		-	-		2
Exum Jr., Antone	IR PS	PS	IR PS	IR PS		 	 	<u> </u>	 				 				0	0	-	÷	27 0	0
Faciane, Isame	PS P	_	I I	I I		 	 	<u> </u>	 				_							_	43	23
Floyd, Sharrif		I N			\vdash	-	-	-	1		\vdash		-				1	0	-	3	_	_
Fruechte, Isaac	N	N	N	PS		 	 	<u> </u>	<u> </u>								-	-	<u> </u>	-	0	0
Fusco, Brandon	S	S	S	S	\vdash	 	 	<u> </u>	<u> </u>		\vdash	<u> </u>	<u> </u>		-		4	4	-	-	56	53
Gary, Shamiel	PS	N	N	N		<u> </u>	 	<u> </u>	<u> </u>								0	0	-	-	0	0
Greenway, Chad	S	P	P	P		ļ	 	ļ	<u> </u>						L		4	1	-	-	143	135
Griffen, Everson	S	S	S	S			ļ										4	4	-	-	93	35
Ham, C.J.	PS	PS	PS	PS			ļ		<u> </u>								0	0	-	-	0	0
Harris, Anthony	Р	Р	Р	Р		<u> </u>	<u> </u>		<u> </u>								4	0	-	-	7	2
Harris, Mike	NFI	NFI	NFI	NFI													0	0	-	-	47	32
Heinicke, Taylor	NFI	NFI	NFI	NFI													0	0	-	•	0	0
Hickey, Sean	N	N	N	PS														-		-	0	0
Hill, Shaun	S	DNP	DNP	DNP													1	1	3	-	47	35
Hillman, Ronnie	N	N	- 1	ı													0	0	-	2	48	14
Hunter, Danielle	Р	Р	Р	Р													4	0	-	-	17	1
Johnson, Charles	S	S	Р	Р													4	2	-	-	26	12
					_																	
Johnson, Toby	PS	PS	PS	PS													0	0	-	-	0	0
Johnson, Tom	Р	Р	Р	P													4	0	-	-	75	9
Joseph, Linval	S	S	S	S													4	4	-	-	85	78
Kalil, Matt	S	S	IR	IR													2	2		•	65	65
Kearse, Jayron	Р	Р	Р	Р													4	0	-	-	4	0
Kendricks, Eric	S	S	S	S													4	4	-	-	17	14
Kerin, Zac	DNP	DNP	DNP	Р													1	0	3	-	4	0
Lamur, Emmanuel	Р	Р	Р	Р													4	0	-	-	44	15
Line, Zach	S	Р	Р	S													4	2	-	-	23	8
Locke, Jeff	P	P	P	P													4	0	-	-	51	0
McDermott, Kevin	P	P	P	P													4	0	_	-	42	0
McKinnon, Jerick	P	P	Р	S													4	1			30	7
Morgan, David	P	P	P	ı													3	0	<u> </u>	1	3	0
						-		-	-								_		-			
Munnerlyn, Captain	P	S	S	S													4	3	-	-	112	74
Newman, Terence	S	S	S	S													4	4	•	-	193	191
Patterson, Cordarrelle	P	P	S	P		<u> </u>	 	<u> </u>	<u> </u>								4	1	-	-	51	15
Peterson, Adrian	S	S	IR	IR		<u> </u>	 	<u> </u>	<u> </u>								2	2	-	-	121	114
Price, Jabari	IR	IR	IR	IR		<u> </u>	 	<u> </u>	<u> </u>						ļ		0	0	-	-	14	0
Pruitt, MyCole	Ι	I	I	Р			ļ										1	0	-	3	16	3
Rhodes, Xavier	- 1	- 1	S	S			<u> </u>		<u> </u>								2	2	-	2	46	35
Roberson, Tre	N	PS	PS	PS													0	0	•	,	0	0
Robinson, Edmond	Ι	- 1	Р	Р													2	0	-	2	10	2
Robison, Brian	S	S	S	S													4	4	-	-	145	89
Rudolph, Kyle	S	S	S	S													4	4	-	-	67	59
Sendejo, Andrew	S	S	S	S			i										4	4	-	-	66	29
Sherels, Marcus	P	P	P	P		1		1	1								4	0	-	-	84	7
Sirles, Jeremiah	-	DNP	P	P		l	l										2	0	1	1	5	1
Smith, Andre	S	S	S	S			l										4	4	-	-	87	78
Smith, Harrison	S	S	S	S		-	 		-		\vdash						4	4	-	-	56	55
			_			1	 	1	 		\vdash				 		-		H	-	_	
Stave, Joel	PS	PS	PS	PS		<u> </u>	 	<u> </u>	<u> </u>						 		0	0	H	_	0	0
Stephen, Shamar	S	S	S	S		<u> </u>		<u> </u>	<u> </u>								4	4	-	-	25	7
Thielen, Adam	Р	S	Р	Р		ļ	 	ļ	<u> </u>						L		4	1	-	-	35	5
Trattou, Justin	Р	Р	Р	Р		ļ	ļ	ļ	ļ								4	0	-	-	24	0
Treadwell, Laquon	DNP	Р	- 1	Р													2	0	1	1	2	0
har i i Bi i	Р	Р	Р	Р		L			<u> </u>								4	0	-	-	67	0
Walsh, Blair				Р													4	2	-	-	18	3
Walsh, Blair Waynes, Trae	S	S	Р	r													_ '					
	S PS	S PS	P PS	PS													0	0	-	-	0	0
Waynes, Trae																	-	0	-			0
Waynes, Trae Weatherly, Stephen	PS	PS	PS	PS													0			-	0	

VIKINGS GAME-BY-GAME STATISTICS



VIKINGS

1s	t Dow	ns				Total 0)ffense					INTs By	/ Minn.		Punts		Pι	ınt Ref	turns			KO Ret	urns		Pen	Fum		:	coring	
T	R P	a Pe	Yd	Ru	At	Pa S	Sk/Yd	Α	C	- 1	N	Yd	Lg T	D	N/Avg.	N	Yd	FC	Lg	TD	N	Yd	Lg	TD	N/Yd	N/LT	R	P Rt	PAT	FG S
at TN - 9/11 15	3	12 0	301	65	28	236	0/0	33	18	0	1	77	77	1	3/37.7	3	19	1	12	0	1	61	61	0	3/39	0/0	0	0 2	1/2	4/6 0
vs. GB - 9/18 15	2	11 2	284	30	22	254	4/32	31	22	0	1	4	4	0	7/38.7	0	0	3	0	0	2	62	31	0	13/137	2/1	0	2 0	1/1	1/1 (
at CAR - 9/25 13	2	11 0	211	58	24	153	2/18	28	18	0	3	4	4	0	7/48.4	2	58	1	54	1	3	58	25	0	6/42	1/0	0	1 1	1/2	2/2 1
vs. NYG - 10/3 22	6	14 2	366	104	33	262	0/0	36	26	0	1	29	29	0	6/44.0	2	13	1	8	0	2	29	29	0	6/37	0/0	2	1 0	3/3	1/2 0
vs. HOU 10/9 -	-			-	-	-	-	-	-	-	-	-	-	-	-	-	-	-	-	-	-	-	-	-	-	-			-	
at PHI - 10/23 -	-			-	-	-	-	-	-	-	-	-	-	-	-		-	-	-	-	-	-	-	-	-	-			-	
at CHI - 10/31 -	-		-	-	-	-		-	-	-	-	-		-	-	-	-	-	-		-	-	-	-	-	-				
vs. DET - 11/8 -	-				-	-		-	-	-	-	-	-	-	-	-	-	-	-	-	-	-	-	-	-	-	-		-	
at WAS - 11/13 -	-			-	-	-		-	-	-	-	-	-	-	-	-	-	-	-	-	-	-	-	-	-	-	-		-	
vs. CAR - 11/20 -	-			-	-	-		-	-	-	-	-	-	-	-	-	-	-	-	-	-	-	-	-	-	-	-		-	
at DET - 11/24 -	-		-	-	-	-	-	-	-	-	-	-	-	-	-	-	-	-	-	-	-	-	-	-	-	-	-		-	
vs. DAL - 12/1 -	-		-	-	-	-	-	-	-	-	-	-	-	-	-	-	-	-	-	-	-	-	-	-	-	-	-		-	
at JAX - 12/11 -	-		-	-	-	-	-	-	-	-	-	-	-	-	-	-	-	-	-	-	-	-	-	-	-	-	-		-	
vs. IND - 12/18 -	-		-	-	-	-	-	-	-	-	-	-	-	-	-		-	-	-	-	-	-	-	-	-	-			-	
vs. CB - 12/24 -	-		-	-	-	-	-	-	-	-	-	-	-	-	-		-	-	-	-	-	-	-	-	-	-			-	
at CHI - 1/1/17 -	-			-	-	-	-	-	-	-	-	-	-	-	-		-	-	-	-	-	-	-	-	-	-			-	
TOTALS 65 1:	3	48 4	1162	257	107	905	6/50	128	84	0	6	114	0	1	17/42.6	7	90	6	54	1	8	210	61	0	22/218	3/1	2	4 3	3/5	7/9 1

THIRD DOWN EFFICIENCY: 21/56, 37.5% at TN - 9/11 6/14 42.8%

THIND DOWN LITTUILING	1. 2 1/ 30,	, 31.370						
at TN - 9/11	6/14	42.8%	at PHI - 10/23	0	0	at DET - 11/24	0	0
vs. GB - 9/18	4/14	28.6%	at CHI - 10/31	0	0	vs. DAL - 12/1	0	0
at CAR - 9/25	3/12	25.0%	vs. DET - 11/8	0	0	at JAX - 12/11	0	0
vs. NYG - 10/3	8/16	50.0%	at WAS - 11/13	0	0	vs. IND - 12/18	0	0
vs. HOU 10/9	0	0	vs. CAR - 11/20	0	0	at GB - 12/24	0	0

OPPONENTS

1st Downs	Total Offense	INTs By Opp.	Punts Punt Returns	KO Returns Pen	Fum Scoring
T R Pa Pe Yd	Ru At Pa Sk/Yd A	C I N Yd Lg TD	N/Avg. N Yd FC Lg TD I	N Yd Lg TD N/Yd	I N/LT R P Rt PAT FG S
at TN - 9/11 19 2 16 1 316	65 22 252 2/19 41	25 1 0 0 0 0	5/46.2 1 14 2 14 0	5 118 31 0 2/10	0 2/2 0 2 0 1/2 1/1 0
vs. GB - 9/18 20 5 10 5 263	83 23 180 5/33 36	20 1 0 0 0 0	5/38.6 1 2 5 2 0	1 21 21 0 6/72	2 4/2 1 1 0 2/2 0/0 0
at CAR - 9/25 18 6 10 2 306	105 28 201 8/64 36	22 3 0 0 0 0	4/47.3 2 0 1 1 0	2 44 26 0 10/65	5 0/0 1 0 0 1/1 1/1 0
vs. NYG - 10/3 18 6 9 3 339	78 18 261 0/0 45	25 1 0 0 0 0	6/46.7 1 0 3 0 0	3 94 44 0 8/69	9 1/1 1 0 0 1/1 1/1 0
vs. HOU 10/9					<u> </u>
at PHI - 10/23					<u> </u>
<u>at CHI - 10/31 </u>					<u> </u>
vs. DET - 11/8				<u> </u>	<u> </u>
at WAS - 11/13					<u> </u>
vs. CAR - 11/20					<u> </u>
at DET - 11/24					<u> </u>
vs. DAL - 12/1					<u> </u>
at JAX - 12/11					<u> </u>
vs. IND - 12/18					<u> </u>
vs. CB - 12/24					<u> </u>
<u>at CHI - 1/1/17</u>					<u> </u>
TOTALS 75 19 45 11 1224	331 91 894 15/116 158	92 6 0 0 0 0	14/43.8 5 16 11 17 0	11 277 122 0 18/147	7 6/4 3 3 0 4/5 2/2 0

THIRD DOWN EFFICIENCY: 22/55, 40.0%

at TN - 9/11	8/14	42.8%	at PHI - 10/23	0	0	at DET - 11/24	0	0
	-,			0	0		0	0
vs. GB - 9/18	6/13	46.2%	at CHI - 10/31	0	0	vs. DAL - 12/1	0	0
at CAR - 9/25	6/16	37.5%	vs. DET - 11/8	0	0	at JAX - 12/11	0	0
vs. NYG - 10/3	2/12	16.7%	at WAS - 11/13	0	0	vs. IND - 12/18	0	0
vs. HOU 10/9	0	0	vs. CAR - 11/20	0	0	at GB - 12/24	0	0

SCORING SUMMARY

				VIIVINGS			
				VIKINGS			
	1ST	2ND	3RD	4TH	OT.	TOTAL	MINN. FG
AT TN - 9/11	0	0	12	13	-	25	37WL, 56WL, 50, 33, 45, 30
VS. GB - 9/18	0	10	7	0	-	17	46
AT CAR - 9/25	2	6	8	6	-	22	28, 31
VS. NYG - 10/3	7	7	3	7	-	24	46WL, 44
VS. HOU 10/9	-	-	-	-	-	-	-
AT PHI - 10/23	-	-	-	-	-	-	<u>-</u>
AT CHI - 10/31	-	-	-	-	-	-	<u>-</u>
VS. DET - 11/8	-	-	-	-	-	-	-
AT WAS - 11/13	} -	-	-	-	-	-	<u>-</u>
VS. CAR - 11/20	0 -	-	-	-	-	-	<u> </u>
AT DET - 11/24	-	-	-	-	-	-	-
VS. DAL - 12/1	-	-	-	-	-	-	-
AT JAX - 12/11	-	-	-	-	-	-	<u> </u>
VS. IND - 12/18	} -	-	-	-	-	-	-
AT. GB - 12/24	-	-	-	-	-	-	-
VS. CHI - 1/1/1	7 -	-	-	-	-	-	

OPPONENTS												
1	ST	2ND	3RD	4TH	OT	TOTAL	OPP. FG					
AT TN - 9/11	3	7	0	6	-	16	28					
VS. GB - 9/18	7	0	0	7	-	14	_					
AT CAR - 9/25	10	0	0	0	-	10	48, 54RU					
VS. NYG - 10/3	0	3	0	7	-	10	40					
VS. HOU 10/9	-	-	-	-	-	-	_					
AT PHI - 10/23	-	-	-	-	-	-						
AT CHI - 10/31	-	-	-	-	-	-						
VS. DET - 11/8	-	-	-	-	-	-	_					
AT WAS - 11/13	} -	-	-	-	-	-						
VS. CAR - 11/20) -	-	-	-	-	-						
AT DET - 11/24	-	-	-	-	-	-						
VS. DAL - 12/1	-	-	-	-	-	-						
AT JAX - 12/11	-	-	-	-	-	-						
VS. IND - 12/18	} -	-	-	-	-	-						
AT. GB - 12/24	-	-	-	-	-	-						
VS. CHI - 1/1/1	7 -	-	-	-	-	-						
TOTALS	20	10	0	20	0	50						

vs. CHI - 1/1/17

vs. CHI - 1/1/17

0

GAME-BY-GAME RUSHING STATISTICS

at DET - 11/24

vs. DAL - 12/1

at JAX - 12/11

vs. IND - 12/18

at GB - 12/24

vs. CHI - 1/1/17

2016 TOTALS

CAREER



8	· SAM BR	ANFORN	· OR				13 · SHAUI	N HILL - O	ıR				4 · STEFOI	י חוככב •	WR		
OPPONENT	No	Yds	Avg	Lg	TD	OPPONENT	No	Yds	Avg	Lg	TD	OPPONENT	No No	Yds	Avg	Lg	TD
at TN - 9/11	0	0	0.0	0	0	at TN - 9/11*	2	8	4.0	9	0	at TN - 9/11*	1	-1	-1.0	-1	0
vs. GB - 9/18*	1	-3	-3.0	-3	0	vs. GB - 9/18		DID NO			<u> </u>	vs. GB - 9/18*	0	0	0.0	0	0
at CAR - 9/25*	0	0	0.0	0	0	at CAR - 9/25		DID NO				at CAR - 9/25*	0	0	0.0	0	0
vs. NYG - 10/3*	4	6	1.5	5	0	vs. NYG - 10/3	-	DID NO				vs. NYG - 10/3*	1	-1	-1.0	-1	0
vs. HOU 10/9	-	-	-					-	-			vs. HOU 10/9	<u> </u>	<u> </u>	-	÷	-
•						vs. HOU 10/9		-				· ·		_			
at PHI - 10/23	_	-		_		at PHI - 10/23	-					at PHI - 10/23		_			
at CHI - 10/31 vs. DET - 11/8		-		_		at CHI - 10/31		-	-	_		at CHI - 10/31		_	-	_	_
	_			_		vs. DET - 11/8		_		-		vs. DET - 11/8		_			_
at WAS - 11/13						at WAS - 11/13						at WAS - 11/13			_		
vs. CAR - 11/20				_		vs. CAR - 11/20	-					vs. CAR - 11/20					
at DET - 11/24						at DET - 11/24		-				at DET - 11/24					
vs. DAL - 12/1						vs. DAL - 12/1		-				vs. DAL - 12/1					
at JAX - 12/11				-		at JAX - 12/11		-				at JAX - 12/11					
vs. IND - 12/18						vs. IND - 12/18	-	-				vs. IND - 12/18		-			
at GB - 12/24						at GB - 12/24						at GB - 12/24					
vs. CHI - 1/1/17	-	-	-	-		vs. CHI - 1/1/17	-	-	- 4.0	-		vs. CHI - 1/1/17	-	-	- 10	- 1	-
2016 TOTALS	5	3	0.6	5	0	2016 TOTALS	2	8	4.0	9	0	2016 TOTALS	2	-2	-1.0	-1	0
CAREER	127	286	2.3	23	2	CAREER	87	329	3.8	40	4	CAREER	5	11	2.2	10	0
21 -	· JERICK M	cKINNON	I · RB			28 ·	ADRIAN F	PETERSON	I · RB				44 · MATT	ASIATA -	RB		
OPPONENT	No	Yds	Avg	Lg	TD	OPPONENT	No	Yds	Avg	Lg	TD	OPPONENT	No	Yds	Avg	Lg	TD
at TN - 9/11	1	6	6.0	6	0	at TN - 9/11*	19	31	1.6	9	0	at TN - 9/11	4	13	3.3	6	0
vs. GB - 9/18	2	2	1.0	2	0	vs. GB - 9/18*	12	19	1.6	5	0	vs. GB - 9/18	6	14	2.3	12	0
at CAR - 9/25	16	45	2.8	14	0	at CAR - 9/25		INJURED	RESER\	/E		at CAR - 9/25*	6	15	2.5	8	0
vs. NYG - 10/3*	18	85	4.7	25	1	vs. NYG - 10/3		INJURED	RESER\	/E		vs. NYG - 10/3	6	6	1.0	4	1
vs. HOU 10/9	-	-	-			vs. HOU 10/9	-	-	-	-		vs. HOU 10/9			-	-	-
at PHI - 10/23		-	-	-		at PHI - 10/23		-	-	-		at PHI - 10/23		-	-	-	-
at CHI - 10/31	-	-	-	-		at CHI - 10/31	-	-	-	-		at CHI - 10/31	-	-	-	-	-
vs. DET - 11/8			_			vs. DET - 11/8		_	-			vs. DET - 11/8		_	_		-
at WAS - 11/13				-		at WAS - 11/13		_	-	-		at WAS - 11/13	-	_		-	-
								_									
vs. CAR - 11/20 at DET - 11/24	_	-	_			vs. CAR - 11/20 at DET - 11/24	-	-				vs. CAR - 11/20 at DET - 11/24	-	-	-		_
· ·			-			vs. DAL - 12/1		_		-		vs. DAL - 12/1		_	_	-	_
vs. DAL - 12/1	_			_			-			_							
at JAX - 12/11						at JAX - 12/11		_				at JAX - 12/11					
vs. IND - 12/18	_	-	_	_		vs. IND - 12/18	-	_	-	-		vs. IND - 12/18	-	-	-	_	
at GB - 12/24						at GB - 12/24		-			<u> </u>	at GB - 12/24					
vs. CHI - 1/1/17	37	138	3.7	25	0	vs. CHI - 1/1/17	31	50	1.6	9	0	vs. CHI - 1/1/17	22	48	2.2	12	0
2016 TOTALS						2016 TOTALS						2016 TOTALS					
CAREER	202	947	4.7	68t	2	CAREER	2,412	11,725	4.9	82t	97	CAREER	262	905	3.5	39	12
	48 · ZACI	H LINE: F	В			84 CORI	DARRELLE	PATTERS	SON · V	VR							
OPPONENT	No	Yds	Avg	Lg	TD	OPPONENT	No	Yds	Avg	Lg	TD						
at TN - 9/11	0	0	0.0	0	0	at TN - 9/11	1	8	8.0	8	0						
vs. GB - 9/18	0	0	0.0	0	0	vs. GB - 9/18	1	-2	-2.0	-2	0						
at CAR - 9/25	0	0	0.0	0	0	at CAR - 9/25*	0	0	0.0	0	0						
vs. NYG - 10/3*	3	6	2.0	2	0	vs. NYG - 10/3	1	2	2.0	2	0						
vs. HOU 10/9	-	-	-	-		vs. HOU 10/9	-	-	-	-							
at PHI - 10/23		-	-	-	_	at PHI - 10/23		-	-	-							
at CHI - 10/23	-	-	_			at CHI - 10/31	-	-	_								
		-				vs. DET - 11/8		_									
vs. DET - 11/8 at WAS - 11/13		-		_		at WAS - 11/13	-	-			<u> </u>						
		-	_	_				-	_	_							
vs. CAR - 11/20						vs. CAR - 11/20		•	-								

298

11.0 67t

27

at DET - 11/24

vs. DAL - 12/1

at JAX - 12/11

vs. IND - 12/18

at GB - 12/24

vs. CHI - 1/1/17

2016 TOTALS

CAREER

2.0

1.8 5

16

GAME-BY-GAME PASSING STATISTICS



8 · SAM BRADFORD · QB

				0 0/11-1 0/10	4	-				
OPPONENT	Att	Comp	Yds	Pct.	TD	INT	Lng	Sack	Lost	Rating
at TN - 9/11					DID NOT	PLAY				
vs. GB - 9/18*	31	22	286	71.0%	2	0	46	4	32	121.2
at CAR - 9/25*	28	18	171	64.3%	1	0	19	2	18	93.0
vs. NYG - 10/3*	36	26	262	72.2%	1	0	40	0	0	101.9
vs. HOU 10/9		-	-	-	-	-	-	-	-	-
at PHI - 10/23	-	-	-	-	-	-	-	-	-	-
at CHI - 10/31		-	-	-	-	-	-	-	-	-
vs. DET - 11/8	-	-	-	-	-	-	-	-	-	-
at WAS - 11/13		-	-	-	-	-	-	-	-	-
vs. CAR - 11/20	-	-	-	-	-	-	-	-	-	-
at DET - 11/24	-	-	-	-	-	-	-	-	-	-
vs. DAL - 12/1	-	-	-	-	-	-	-	-	-	-
at JAX - 12/11	-	-	-	-	-	-	-	-	-	-
vs. IND - 12/18	-	-	-	-	-	-	-	-	-	-
at GB - 12/24	-	-	-	-	-	-	-	-	-	-
vs. CHI - 1/1/17	-	-	-	-	-	-	-	-	-	-
2016 TOTALS	95	66	719	69.5%	4	0	46	6	50	105.5
CAREER	2,387	1,444	15,509	60.5%	82	52	80t	154	1072	81.9
OPPONENT	Att	Comp	Yds	Pct.	N HILL · QB TD	INT	Lng	Sack	Lost	Rating
OPPONENT		Comp						Sack		Rating
at TN - 9/11*	33	18	236	54.5%	0	0	33	0	0	77.3
vs. GB - 9/18					DID NOT					
at CAR - 9/25					DID NOT					
vs. NYG - 10/3					DID NOT					
vs. HOU 10/9		-	-	-	-	-	-	-	-	-
at PHI - 10/23	-	-	-	-	-	-	-	-	-	-
at CHI - 10/31		-	-	-	-	-	-	-	-	-
vs. DET - 11/8	-	-	-	-	-	-	-	-	-	-
at WAS - 11/13		-	-	-	-	-	-	-	-	-
vs. CAR - 11/20	-	-	-	-	-	-	-	-	-	-
at DET - 11/24		-	-	-	-	-	-	-	-	-
vs. DAL - 12/1	-	-	-	-	-	-	-	-	-	-
at JAX - 12/11		-	-	-	-	-	-	-	-	-
vs. IND - 12/18	-	-	-	-	-	-	-	-	-	-
at GB - 12/24		-	-	-	-	-	-	-	-	-
vs. CHI - 1/1/17	-	-	-	-	-	-	-	-	-	-
2016 TOTALS	33	18	236	54.5%	0	0	33	0	0	77.3
CAREER	1,223	756	8,289	61.8%	49	30	75t	83	526	85.2

GAME-BY-GAME RECEIVING STATISTICS



OPPONENT	AQUON No	Yds	Avg	Lg	TD	OPPONENT	HARLES No	Yds	Avg	Lg	TD	OPPONENT	4 · STEFO No	Yds	Avg	Lg	TD
at TN - 9/11	INU		ID NOT PL		טו	at TN - 9/11*	1 1	rus 5	5.0	<u>г</u> д	0	at TN - 9/11*	7	103	Avg 14.7	13 33	0
vs. GB - 9/18		0	0.0	0	0	vs. GB - 9/18*	2	15	7.5	10	0	vs. GB - 9/18*	9	182	20.2	46	1
at CAR - 9/25			INACTIVE			at CAR - 9/25	0	0	0.0	0	0	at CAR - 9/25*	4	40	10.0	16	0
vs. NYG - 10/3	0	0	0.0	0	0	vs. NYG - 10/3	2	70	35.0	40	0	vs. NYG - 10/3*	5	47	9.4	21	0
vs. HOU 10/9	-	-	-	-		vs. HOU 10/9	-		-	-		vs. HOU 10/9	-	-	-	-	_
at PHI - 10/23	_	-	-	-	_	at PHI - 10/23	_	-	-	-		at PHI - 10/23		-	-	-	
at CHI - 10/31	-	-	-	-	_	at CHI - 10/31	-	-	-	-		at CHI - 10/31	-	-	-	-	-
vs. DET - 11/8		-	-	-		vs. DET - 11/8		-	-	-		vs. DET - 11/8		-	-	-	-
at WAS - 11/13	-	-	-	-		at WAS - 11/13	-	-	-	-		at WAS - 11/13	-	-	-	-	-
vs. CAR - 11/20		-	-	-		vs. CAR - 11/20		-	-	-		vs. CAR - 11/20		-	-	-	-
at DET - 11/24	-	-	-	-	_	at DET - 11/24	-	-	-	-		at DET - 11/24	-	-	-	-	-
vs. DAL - 12/1		_	-	-	_	vs. DAL - 12/1		-	-	_		vs. DAL - 12/1		-	-	_	
at JAX - 12/11	-	-	-	-	_	at JAX - 12/11	-	-	-	-	-	at JAX - 12/11	-	-	-	-	-
vs. IND - 12/18		-	-	-		vs. IND - 12/18		-	-	-		vs. IND - 12/18		-	_	-	
at GB - 12/24	-	-	-	-		at GB - 12/24	-	-	-	-		at GB - 12/24	-	-	_	_	-
vs. CHI - 1/1/17		-				vs. CHI - 1/1/17						vs. CHI - 1/1/17				_	
2016 TOTALS	0	0	0.0	0	0	2016 TOTALS	5	90	18.0	40	0	2016 TOTALS	25	372	14.9	46	1
CAREER	0	0	0.0	0	0	CAREER	45	692	15.4	56t	2	CAREER	77	1092	14.2	46	5
O, II (LLI)						O/ II (EEI (10	002	10.1	001	-	O/ WEEK		1002		10	Ü
17	7 · JARIU	s WRIG	HT · WR			19 ·	ADAM 1	THIELEI	١٠wĸ			21	JERICK N	AcKINNO	N · RB		
OPPONENT	No	Yds	Avg	Lg	TD	OPPONENT	No	Yds	Avg	Lg	TD	OPPONENT	No	Yds	Avg	Lg	TD
at TN - 9/11			INACTIVE	E		at TN - 9/11	4	54	13.5	21	0	at TN - 9/11	1	3	3.0	3	0
vs. GB - 9/18			INACTIVE	E		vs. GB - 9/18*	4	41	10.3	15	0	vs. GB - 9/18	1	-1	-1.0	-1	0
at CAR - 9/25	0	0	0.0	0	0	at CAR - 9/25	3	29	9.7	19	0	at CAR - 9/25	1	2	2.0	2	0
vs. NYG - 10/3			INACTIVE	E		vs. NYG - 10/3	2	21	10.5	18	0	vs. NYG - 10/3*	3	10	3.3	6	0
vs. HOU 10/9	-	-	-	-	-	vs. HOU 10/9	-	-	-	-	-	vs. HOU 10/9	-	-	-	-	-
at PHI - 10/23	-	-	-	-	-	at PHI - 10/23	-	-	-	-	-	at PHI - 10/23	-	-	-	-	-
at CHI - 10/31	-	-	-	-	-	at CHI - 10/31	-	-	-	-	-	at CHI - 10/31	-	-	-	-	-
vs. DET - 11/8	-	-	-	-	-	vs. DET - 11/8	-	-	-	-	-	vs. DET - 11/8	-	-	-	-	-
at WAS - 11/13	-	-	-	-	-	at WAS - 11/13	-	-	-	-	-	at WAS - 11/13	-	-	-	-	-
vs. CAR - 11/20	-	-	-	-	-	vs. CAR - 11/20	-	-	-	-	-	vs. CAR - 11/20	-	-	-	-	-
at DET - 11/24	-	-	-	-	-	at DET - 11/24	-	-	-	-	-	at DET - 11/24	-	-	-	-	-
vs. DAL - 12/1	-	-	-	-	-	vs. DAL - 12/1	-	-	-	-	-	vs. DAL - 12/1	-	-	-	-	-
at JAX - 12/11	-	-	-	-	-	at JAX - 12/11	-	-	-	-	-	at JAX - 12/11	-	-	-	-	-
vs. IND - 12/18	-	-	-	-	-	vs. IND - 12/18	-	-	-	-	-	vs. IND - 12/18	-	-	-	-	-
at GB - 12/24	-	-	-	-	-	at GB - 12/24	-	-	-	-	-	at GB - 12/24	-	-	-	-	-
vs. CHI - 1/1/17		-	-	-	-	vs. CHI - 1/1/17	_	-	-	-	-	vs. CHI - 1/1/17	-	-	-	-	-
2016 TOTALS	0	0	0.0	0	0	2016 TOTALS	13	145	11.2	21	0	2016 TOTALS	6	14	2.3	6	0
CAREER	124	1,774	14.3	87t	7	CAREER	33	426	12.9	44t	1	CAREER	54	322	6.0	30	1
28	· ADRIAI	N PETER	RSON · R	B		44	· MATT	ASIAT	A · RB				48 · ZAC	H LINE ·	FB		
OPPONENT	No	Yds	Avg	Lg	TD	OPPONENT	No	Yds	Avg	Lg	TD	OPPONENT	No	Yds	Avg	Lg	TD
at TN - 9/11*	0	0	0.0	0	0	at TN - 9/11	0	0	0.0	0	0	at TN - 9/11*	0	0	0.0	0	0
vs. GB - 9/18*	2	7	3.5	7	0	vs. GB - 9/18	1	11	11.0	11	0	vs. GB - 9/18	0	0	0.0	0	0
at CAR - 9/25		INJL	JRED RES	ERVE		at CAR - 9/25*	1	4	4.0	4	0	at CAR - 9/25	0	0	0.0	0	0
vs. NYG - 10/3	_	INJU	JRED RES	ERVE		vs. NYG - 10/3	2	12	6.0	7	0	vs. NYG - 10/3*	0	0	0.0	0	0
vs. HOU 10/9		-	-	-	-	vs. HOU 10/9	_	-	-	-	-	vs. HOU 10/9		-	-	-	-
at PHI - 10/23	-	-	-	-	-	at PHI - 10/23	-	-	-	-	-	at PHI - 10/23	-	-	-	-	-
at CHI - 10/31	-	-	-	-	-	at CHI - 10/31	-	-	-	-	-	at CHI - 10/31	-	-	-	-	-
vs. DET - 11/8	-	-	-	-	-	vs. DET - 11/8	-	-	-	-	-	vs. DET - 11/8	-	-	-	-	-
at WAS - 11/13		-	-	-	-	at WAS - 11/13	-	-	-	-	-	at WAS - 11/13		-	-	-	-
vs. CAR - 11/20	-	-	-	-	-	vs. CAR - 11/20	-	-	-	-	-	vs. CAR - 11/20	-	-	-	-	-
at DET - 11/24	-	-	-	-	-	at DET - 11/24	-	-	-	-	-	at DET - 11/24	-	-	-	-	-
vs. DAL - 12/1	-	-	-	-	-	vs. DAL - 12/1	-	-	-	-	-	vs. DAL - 12/1	-	-	-	-	-
at JAX - 12/11	-	-	-	-	-	at JAX - 12/11	-	-	-	-	-	at JAX - 12/11	-	-	-	-	
vs. IND - 12/18		-	-	-	-	vs. IND - 12/18	-	-	-	-	-	vs. IND - 12/18	-	-	-	-	-
,		-	-	-	-	at GB - 12/24	-	-	-	-	-	at GB - 12/24	-	-	-	-	
at GB - 12/24	-																
at GB - 12/24 vs. CHI - 1/1/17		-	-	-	-	vs. CHI - 1/1/17	-	-	-	-	-	vs. CHI - 1/1/17	-	-	-	-	-
at GB - 12/24 vs. CHI - 1/1/17 2016 TOTALS		7	- 0.0	- 7	- 0	vs. CHI - 1/1/17 2016 TOTALS	- 4	- 27	6.8	- 11	0	vs. CHI - 1/1/17 2016 TOTALS	- 0	- 0	0.0	- 0	0

GAME-BY-GAME RECEIVING STATISTICS



82 · KYLE RUDOLPH · TE												
OPPONENT		No	Yds	Avg	Lg	TD						
at TN - 9/11*		4	65	16.3	21	0						
vs. GB - 9/18*		3	31	10.3	19	1						
at CAR - 9/25*		7	70	10.0	18	1						
vs. NYG - 10/3*		5	55	11.0	16	1						
vs. HOU 10/9		-	-	-	-	-						
at PHI - 10/23		-	-	-	-	-						
at CHI - 10/31		-	-	-	-	-						
vs. DET - 11/8		-	-	-	-	-						
at WAS - 11/13		-	-	-	-	-						
vs. CAR - 11/20		-	-	-	-	-						
at DET - 11/24		-	-	-	-	-						
vs. DAL - 12/1		-	-	-	-	-						
at JAX - 12/11		-	-	-	-	-						
vs. IND - 12/18		-	-	-	-	-						
at GB - 12/24		-	-	-	-	-						
vs. CHI - 1/1/17		-	-	-	-	-						
2016 TOTALS		19	221	11.6	21	3						
CAREER		201	2,002	10.0	47t	25						

83 · MyCOLE PRUITT· TE													
OPPONENT	No	Yds	Avg	Lg	TD								
at TN - 9/11		II.	IACTIVE										
vs. GB - 9/18		II.	IACTIVE										
at CAR - 9/25		II.	IACTIVE										
vs. NYG - 10/3	1	7	7.0	7	0								
vs. HOU 10/9	-	-	-	-	-								
at PHI - 10/23	-	-	-	-	-								
at CHI - 10/31	-	-	-	-	-								
vs. DET - 11/8	-	-	-	-	-								
at WAS - 11/13	-	-	-	-	-								
vs. CAR - 11/20	-	-	-	-	-								
at DET - 11/24	-	-	-	-	-								
vs. DAL - 12/1	-	-	-	-	-								
at JAX - 12/11	-	-	-	-	-								
vs. IND - 12/18	-	-	-	-	-								
at GB - 12/24	-	-	-	-	-								
vs. CHI - 1/1/17	-	-	-	-	-								
2016 TOTALS	1	7	7.0	7	0								
CAREER	11	96	8.7	13	0								

A CORRADDELLE DATTERCON MO													
84 · CORDARRELLE PATTERSON · WR													
OPPONENT	No	Yds	Avg	Lg	TD								
at TN - 9/11	1	6	6.0	6	0								
vs. GB - 9/18	0	0	0.0	0	0								
at CAR - 9/25*	1	8	8.0	8	0								
vs. NYG - 10/3	5	38	7.6	21	0								
vs. HOU 10/9	-	-	-	-	-								
at PHI - 10/23	-	-	-	-	-								
at CHI - 10/31	-	-	-	-	-								
vs. DET - 11/8	-	-	-	-	-								
at WAS - 11/13	-	-	-	-	-								
vs. CAR - 11/20	-	-	-	-	-								
at DET - 11/24	-	-	-	-	-								
vs. DAL - 12/1	-	-	-	-	-								
at JAX - 12/11	-	-	-	-	-								
vs. IND - 12/18	-	-	-	-	-								
at GB - 12/24	_	-	-	-	-								
vs. CHI - 1/1/17	-	-	-	-	-								
2016 TOTALS	7	52	7.4	21	0								
CAREER	87	915	10.5	79t	5								

85 · RHETT ELLISON · TE													
OPPONENT		No	Yds	Avg	Lg	TD							
at TN - 9/11		0	0	0.0	0	0							
vs. GB - 9/18		0	0	0.0	0	0							
at CAR - 9/25*		1	18	18.0	18	0							
vs. NYG - 10/3*		1	2	2.0	2	0							
vs. HOU 10/9		-	-	-	-	-							
at PHI - 10/23		-	-	-	-	-							
at CHI - 10/31		-	-	-	-	-							
vs. DET - 11/8		-	-	-	-	-							
at WAS - 11/13		-	-	-	-	-							
vs. CAR - 11/20		-	-	-	-	-							
at DET - 11/24		-	-	-	-	-							
vs. DAL - 12/1		-	-	-	-	-							
at JAX - 12/11		-	-	-	-	-							
vs. IND - 12/18		-	-	-	-	-							
at GB - 12/24		-	-	-	-	-							
vs. CHI - 1/1/17		-	-	-	-	-							
2016 TOTALS		2	20	10.0	18	0							
CAREER		44	478	10.9	41	3							

89 ·	DAVID	MORGA	N · TE		
OPPONENT	No	Yds	Avg	Lg	TD
at TN - 9/11	0	0	0.0	0	0
vs. GB - 9/18	0	0	0.0	0	0
at CAR - 9/25	0	0	0.0	0	0
vs. NYG - 10/3		11	NACTIVE		
vs. HOU 10/9	-	-	-	-	-
at PHI - 10/23	-	-	-	-	-
at CHI - 10/31	-	-	-	-	-
vs. DET - 11/8	-	-	-	-	-
at WAS - 11/13	-	-	-	-	-
vs. CAR - 11/20	-	-	-	-	-
at DET - 11/24	-	-	-	-	-
vs. DAL - 12/1	-	-	-	-	-
at JAX - 12/11	-	-	-	-	-
vs. IND - 12/18	-	-	-	-	-
at GB - 12/24	-	-	-	-	-
vs. CHI - 1/1/17	-	-	-	-	-
2016 TOTALS	0	0	0.0	0	0
CAREER	0	0	0.0	0	0



GAME-BY-GAME SPECIAL TEAMS STATISTICS



KICK RETURNS

	11 · LAQ	UON TRE	ADWELL	WR		84 · CORDARRELLE PATTERSON · WR 35 · MARCUS SHERELS · CB														
OPPONENT	No 0	Yds 0	Avg 0.0	FC 0	Lg 0	TD 0	OPPONENT	No 1	Yds 61	Avg 61.0	FC 0	Lg 61	TD 0	OPPONENT	No 0	Yds 0	Avg 0.0	FC 0	Lg n	TD 0
at TN - 9/11 vs. GB - 9/18	0	0	0.0	0	0	0	at TN - 9/11 vs. GB - 9/18	2	62	31.0	0	37	0	at TN - 9/11 vs. GB - 9/18	0	0	0.0	0	0	0
at CAR - 9/25*	0	0	0.0	0	0	0	at CAR - 9/25*	2	40	20.0	0	25	0	at CAR - 9/25	1	18	18.0	0	18	0
vs. NYG - 10/3	1	0	0.0	0	0	0	vs. NYG - 10/3	1	29	29.0	0	29	0	vs. NYG - 10/3	0	0	0.0	0	0	0
vs. HOU 10/9	-	-	-	-	-	-	vs. HOU 10/9		-	-	-	-	-	vs. HOU 10/9		-	-	-	-	-
at PHI - 10/23	-	-	-	-	-	-	at PHI - 10/23	-	-	-	-	-	-	at PHI - 10/23	-	-	-	-	-	-
at CHI - 10/31	-	-	-	-	-	-	at CHI - 10/31		-	-	-	-	-	at CHI - 10/31	-	-	-	-	-	-
vs. DET - 11/8	-	-	-	-	-	-	vs. DET - 11/8	-	-	-	-	-	-	vs. DET - 11/8	-	-	-	-	-	-
at WAS - 11/13	-	-	-	-	-	-	at WAS - 11/13		-	-	-	-	-	at WAS - 11/13	-	-	-	-	-	-
vs. CAR - 11/20	-	-	-	-	-	-	vs. CAR - 11/20	-	-	-	-	-	-	vs. CAR - 11/20	-	-	-	-	-	-
at DET - 11/24	-	-	-	-	-	-	at DET - 11/24		-	-	-	-	-	at DET - 11/24		-	-	-	-	-
vs. DAL - 12/1	-	-	-	-	-	-	vs. DAL - 12/1	-	-	-	-	-	-	vs. DAL - 12/1	-	-	-	-	-	-
at JAX - 12/11	-	-	-	-	-	-	at JAX - 12/11		-	-	-	-	-	at JAX - 12/11		-	-	-	-	-
vs. IND - 12/18	-	-	-	-	-	-	vs. IND - 12/18	-	-	-	-	-	-	vs. IND - 12/18	-	-	-	-	-	-
at GB - 12/24	-	-	-	-	-	-	at GB - 12/24		-	-	-	-	-	vs. CB - 12/24		-	-	-	-	-
vs. CHI - 1/1/17	-	-	-	-	-	-	vs. CHI - 1/1/17	-	-	-	-	-	-	at CHI - 1/1/17	-	-	-	-	-	-
2016 TOTALS	1	0	0.0	0	0	0	2016 TOTALS	6	192	32.0	0	61	0	2016 TOTALS	1	18	18.0	0	18	0
CAREER	1	0	0.0	0	0	0	CAREER	115	3475	30.2	0	109t	4	CAREER	39	1028	26.4	0	78	0

PUNT RETURNS

	35 · MA	RCUS SH	ERELS	- СВ		
OPPONENT	No	Yds	Avg	FC	Lg	TD
at TN - 9/11	3	10	3.3	1	12	0
vs. GB - 9/18	0	0	0.0	3	0	0
at CAR - 9/25	2	58	29.0	1	54t	1
vs. NYG - 10/3	2	13	6.5	1	8	0
vs. HOU 10/9	_	-	-	-	-	
at PHI - 10/23	-	-	-	-	-	-
at CHI - 10/31	_	-	-	-	-	-
vs. DET - 11/8	-	-	-	-	-	-
at WAS - 11/13	_	-	-	-	-	
vs. CAR - 11/20	-	-	-	-	-	
at DET - 11/24	_	-	-	-	-	-
vs. DAL - 12/1	-	-	-	-	-	-
at JAX - 12/11	_	-	-	-	-	-
vs. IND - 12/18	-	-	-	-	-	-
at GB - 12/24	_	-	-	-	-	
vs. CHI - 1/1/17	-	-	-	-	-	-
2016 TOTALS	7	81	11.6	6	54t	1
CAREER	155	1,588	10.2	121	86t	4

GAME-BY-GAME SPECIAL TEAMS STATISTICS



PUNTS

18 · JEFF LOCKE · P

OPPONENT	No	Yds	Avg	Ret.	Ret. Yds.	Net Yds.	Net Avg.	TB	120	LG	BL
at TN - 9/11	3	113	37.7	1	14	99	33.0	0	1	51	0
vs. GB - 9/18	7	273	39.0	1	2	271	39.0	0	5	50	0
at CAR - 9/25	7	339	48.4	2	0	319	45.6	1	3	62	0
vs. NYG - 10/3	6	264	44.0	1	0	244	40.7	1	3	53	0
vs. HOU 10/9		-	-	-	-	-	-	-	-	-	-
at PHI - 10/23	-	-	-	-	-	-	-	-	-	-	-
at CHI - 10/31		-	-	-	-	-	-	-	-	-	-
vs. DET - 11/8	-	-	-	-	-	-	-	-	-	-	-
at WAS - 11/13		-	-	-	-	-	-	-	-	-	-
vs. CAR - 11/20	-	-	-	-	-	-	-	-	-	-	-
at DET - 11/24		-	-	-	-	-	-	-	-	-	-
vs. DAL - 12/1	-	-	-	-	-	-	-	-	-	-	-
at JAX - 12/11		-	-	-	-	-	-	-	-	-	-
vs. IND - 12/18	-	-	-	-	-	-	-	-	-	-	-
at GB - 12/24		-	-	-	-	-	-	-	-	-	-
vs. CHI - 1/1/17	-	-	-	-	-	-	-	-	-	-	-
2016 TOTALS	23	989	43.0	5	16	933	40.6	2	12	62	0
CAREER	239	10,369	43.4	108	741	9,328	39.0	16	79	65	1

KICKING

3 · BLAIR WALSH · K

	1-	19	20	-29	30	-39	40	-49	50)+	F	Gs	FG	PA	λTs
OPPONENT	M	Α	М	Α	M	Α	М	Α	М	Α	М	Α	Pct	М	Α
at TN - 9/11	0	0	0	0	2	3	1	1	1	2	4	6	66.7%	1	2
vs. GB - 9/18	0	0	0	0	0	0	1	1	0	0	1	1	100.0%	2	2
at CAR - 9/25	0	0	1	1	1	1	0	0	0	0	2	2	100.0%	0	1
vs. NYG - 10/3	0	0	0	0	0	0	1	2	0	0	1	2	50.0%	3	3
vs. HOU 10/9	_	-	-	-	-	-	-	-	-	-	-	-	-	-	-
at PHI - 10/23	-	-	-	-	-	-	-	-	-	-	-	-	-	-	-
at CHI - 10/31	_	-	-	-	-	-	-	-	-	-	-	-	-	-	-
vs. DET - 11/8	-	-	-	-	-	-	-	-	-	-	-	-	-	-	-
at WAS - 11/13	_	-	-	-	-	-	-	-	-	-	-	-	-	-	-
vs. CAR - 11/20	-	-	-	-	-	-	-	-	-	-	-	-	-	-	-
at DET - 11/24		-	-	-	-	-	-	-	-	-	-	-	-	-	-
vs. DAL - 12/1	-	-	-	-	-	-	-	-	-	-	-	-	-	-	
at JAX - 12/11	_	-	-	-	-	-	-	-	-	-	-	-	-	-	-
vs. IND - 12/18	-	-	-	-	-	-	-	-	-	-	-	-	-	-	-
at GB - 12/24	_	-	-	-	-	-	-	-	-	-	-	-	-	-	
vs. CHI - 1/1/17	-	-	_	-	-	-	_	-	-	-	_	-	-	-	
2016 TOTALS	0	0	1	1	3	4	3	4	1	2	8	11	72.7%	6	8
CAREER	2	2	31	32	44	50	28	35	24	34	129	153	84.3%	147	154

GAME-BY-GAME DEFENSIVE STATISTICS



0000115115			KENSII					I		0000115115			HARRI							000001515		3 · TEF							
OPPONENT at TN - 9/11	U 0	A 0	T 0	TFL 0.0	SK 0.0	QH 0	FF 0	FR II	IT PD	OPPONENT at TN - 9/11*	U 6	A 3	T 9	1.0	0.0	QH 0	FF F		PD 1	OPPONENT at TN - 9/11*	U 6	A 1	T 7	TFL 0.0	SK 0.0	QH 0		FR INT 0 0	PD 0
vs. GB - 9/18	0	0	0	0.0	0.0	0	0		0 0	vs. GB - 9/18*	- 5	3	8	0.0	0.0	0	0 0		0	vs. GB - 9/18*	2	1	3	0.0	0.0	0	0	0 0	2
at CAR - 9/25	0	1	1	0.0	0.0	0	0		0 0	at CAR - 9/25*	6	0	6	1.0	1.0	1	0 1		0	at CAR - 9/25*	4	1	5	0.0	0.0	0		0 1	1
vs. NYG - 10/3	0	0	0	0.0	0.0	0	0	0	0 0	vs. NYG - 10/3*	6	3	9	0.0	0.0	0	0 0		0	vs. NYG - 10/3*	3	1	4	0.0	0.0	0	0	0 0	0
vs. HOU 10/9		-	-	-	-	-	-			vs. HOU 10/9	-	-	-	-	-	-				vs. HOU 10/9		-	-	-	-	-	-		
at PHI - 10/23 at CHI - 10/31	-					-	-			at PHI - 10/23 at CHI - 10/31						-			-	at PHI - 10/23 at CHI - 10/31	÷			-	-	-	-		<u> </u>
vs. DET - 11/8		-	-	-	-	-	-	-		vs. DET - 11/8	_	-	-	-	-	-		-	-	vs. DET - 11/8	-	-	-	-	-	-	-		-
at WAS - 11/13	_	-	-	-	-	-	-	-		at WAS - 11/13		-	-	-	-	-		-	-	at WAS - 11/13	-	-	-	-	-	-	-		-
vs. CAR - 11/20	-	-	-	-	-	-	-			vs. CAR - 11/20	-	-	-	-	-	-			-	vs. CAR - 11/20	-	-	-	-	-	-			-
at DET - 11/24 vs. DAL - 12/1	_	-	-	-	-	-	-	-		at DET - 11/24 vs. DAL - 12/1	_	-	-	-	-	-		-	-	at DET - 11/24 vs. DAL - 12/1	-	-	-	-	-	-	-		-
at JAX - 12/11		-	-	-	-	-	÷	-		at JAX - 12/11		-			-	-		-		at JAX - 12/11		-	-	-	-	-	-		-
vs. IND - 12/18	-	-	-	-	-	-	-	-		vs. IND - 12/18	-	-	-	-	-	-		-	-	vs. IND - 12/18	-	-	-	-	-	-	-		-
at GB - 12/24		-	-	-	-	-	-			at GB - 12/24		-	-	-	-	-		-	-	at GB - 12/24		-	-	-	-	-			-
vs. CHI - 1/1/17 2016 TOTALS	- 0	1	1	0.0	0.0	0	0		0 0	vs. CHI - 1/1/17 2016 TOTALS	23	9	32	2.0	1.0	1	0 1	0	1	vs. CHI - 1/1/17 2016 TOTALS	15	4	19	0.0	0.0	0		0 1	3
CAREER	0	1	1	0.0	0.0		0		0	CAREER	290		434	13.0				12		CAREER	695				2.0	0		11 41	
				•				- 1																				1	
			PTAIN I					1					· TRAE					_ 1				27 · J						1	
OPPONENT	U 1	A 1	T 2	0.0	SK 0.0	QH 0	FF 0	FR II		OPPONENT	U	A 1	T 12	1.0	SK 0.0	QH 0	FF F		PD 2	OPPONENT	0	A 0	T 0	TFL	SK	QH 0		FR INT 0 0	
at TN - 9/11 vs. GB - 9/18*	2	3	5	1.0	0.0	0	0		0 0	at TN - 9/11* vs. GB - 9/18*	11	2	5	0.0	0.0	0	0 0		2	at TN - 9/11 vs. GB - 9/18	0	0	0	0.0	0.0	0		0 0	0
at CAR - 9/25*	3	3	6	0.0	0.0	0	0		0 0	at CAR - 9/25	6	0	6	0.0	0.0	0	0 0		1	at CAR - 9/25	0	0	0	0.0	0.0	0		0 0	0
vs. NYG - 10/3*	7	1	8	0.0	0.0	0	0		0 0	vs. NYG - 10/3	0	0	0	0.0	0.0	0	0 0		1	vs. NYG - 10/3	0	0	0	0.0	0.0	0		0 0	0
vs. HOU 10/9		-	-	-	-	-	-	-		vs. HOU 10/9		-	-	-	-	-			-	vs. HOU 10/9		-	-	-	-	-	-		-
at PHI - 10/23 at CHI - 10/31	-	-	-	-	-	-	-	-	<u> </u>	at PHI - 10/23 at CHI - 10/31	-		-	-	-	-		-		at PHI - 10/23 at CHI - 10/31	-	-	-	-	-	-	-		
vs. DET - 11/8	_	-	-	-	-	-	-	-		vs. DET - 11/8	_	-	-		-	-				vs. DET - 11/8	-	-	-	-	-	-	-		
at WAS - 11/13	-	-	-	-	-	-	-	-		at WAS - 11/13		-	-	-	-	-		-	-	at WAS - 11/13	-	-	-	-	-	-	-		-
vs. CAR - 11/20	-	-	-	-	-	-	-			vs. CAR - 11/20	-	-	-	-	-	-			-	vs. CAR - 11/20	-	-	-	-	-	-			-
at DET - 11/24		-	-	-	-	-	-	-		at DET - 11/24	-	-	-	-	-	-		-		at DET - 11/24		-	-	-	-	-	-		
vs. DAL - 12/1 at JAX - 12/11						-	-	-		vs. DAL - 12/1 at JAX - 12/11						-			<u> </u>	vs. DAL - 12/1 at JAX - 12/11	-			-	-		-		<u> </u>
vs. IND - 12/18	-	-	-	-	-	-	-	-		vs. IND - 12/18	-	-	-	-	-	-		-	-	vs. IND - 12/18	-	-	-	-	-	-	-		-
at GB - 12/24	_	-	-	-	-	-	-	-		at GB - 12/24		-	-	-	-	-			-	at GB - 12/24	-	-	-	-	-	-	-		-
vs. CHI - 1/1/17 2016 TOTALS	- 12	-	-	-	-	-	-	-		vs. CHI - 1/1/17 2016 TOTALS	-	3	-	-	-	- 1			-	vs. CHI - 1/1/17 2016 TOTALS	-	-	-	-	-	-	-		-
CAREER	13 338	8 105	21 443	1.0 6.0	0.0 6.5		0 5		0 1 1 53	CAREER	20 34	8	23 42	1.0	0.0	0	0 0		6 11	CAREER	0	0	0	0.0	0.0	0		0 0	0
						-		- 1						1				–								- 1			
			XAVIEF					1					ANDRE					_ 1				5 · M/						1	
OPPONENT	U	29 · 3		TFL	SK	QH	FF	FR I	IT PD	OPPONENT	U	Α	Т	TFL	SK	QH	FF FI			OPPONENT	U	Α	Т	TFL	SK	QH		R INT	
at TN - 9/11	U			TFL IN		QH /E	FF	FR II	IT PD	at TN - 9/11*	U 3 8						FF FI 0 1 0 1	0	PD 0 0	at TN - 9/11							0	R INT 0 0 0 0	PD 0 0
	U 0			TFL IN	SK ACTI\	QH /E	FF 0	•	T PD		3	A 2	T 5	TFL 0.0	SK 0.0	QH 0	0 1	0	0		U 0	A 0	T 0	TFL 0.0	SK 0.0	QH 0	0	0 0	0
at TN - 9/11 vs. GB - 9/18 at CAR - 9/25* vs. NYG - 10/3*		A	Т	TFL IN IN	SK ACTIV ACTIV	QH /E /E		0	0 1	at TN - 9/11* vs. GB - 9/18* at CAR - 9/25* vs. NYG - 10/3*	3 8 4 3	A 2 3	T 5 11	0.0 0.0	SK 0.0 0.0	QH 0	0 1	0 0	0	at TN - 9/11 vs. GB - 9/18 at CAR - 9/25 vs. NYG - 10/3	0 0	A 0	T 0	TFL 0.0 0.0	SK 0.0	QH 0 0	0 0	0 0 0 0 0 0	0
at TN - 9/11 vs. GB - 9/18 at CAR - 9/25* vs. NYG - 10/3* vs. HOU 10/9	0	A 0	T 0	TFL IN IN 0.0	SK ACTIV ACTIV 0.0	QH /E /E 0	0	0) 1	at TN - 9/11* vs. GB - 9/18* at CAR - 9/25* vs. NYG - 10/3* vs. HOU 10/9	3 8 4	A 2 3 2	T 5 11 6	0.0 0.0 0.0	SK 0.0 0.0 0.0	QH 0 0 0	0 1 0 1	0 0	0 0	at TN - 9/11 vs. GB - 9/18 at CAR - 9/25 vs. NYG - 10/3 vs. HOU 10/9	0 0 0	A 0 0	0 0 0	TFL 0.0 0.0 0.0	SK 0.0 0.0 0.0	QH 0 0	0 0	0 0 0 0 0 0	0 0 1
at TN - 9/11 vs. GB - 9/18 at CAR - 9/25* vs. NYG - 10/3* vs. HOU 10/9 at PHI - 10/23	0	A 0	T 0	TFL IN IN 0.0	SK ACTIV ACTIV 0.0	QH /E /E 0	0	0	0 1	at TN - 9/11* vs. GB - 9/18* at CAR - 9/25* vs. NYG - 10/3* vs. HOU 10/9 at PHI - 10/23	3 8 4 3	A 2 3 2	T 5 11 6	0.0 0.0 0.0	SK 0.0 0.0 0.0	QH 0 0 0	0 1 0 1	0 0	0 0	at TN - 9/11 vs. GB - 9/18 at CAR - 9/25 vs. NYG - 10/3 vs. HOU 10/9 at PHI - 10/23	0 0 0	A 0 0	0 0 0	TFL 0.0 0.0 0.0	SK 0.0 0.0 0.0	QH 0 0	0 0	0 0 0 0 0 0	0 0 1
at TN - 9/11 vs. GB - 9/18 at CAR - 9/25* vs. NYG - 10/3* vs. HOU 10/9	0	A 0	T 0	TFL IN IN 0.0	SK ACTIV ACTIV 0.0	QH /E /E 0	0	0	0 1 1 2	at TN - 9/11* vs. GB - 9/18* at CAR - 9/25* vs. NYG - 10/3* vs. HOU 10/9	3 8 4 3	A 2 3 2	T 5 11 6	0.0 0.0 0.0	SK 0.0 0.0 0.0	QH 0 0 0	0 1 0 1	0 0 0 0 0	0 0 0 0	at TN - 9/11 vs. GB - 9/18 at CAR - 9/25 vs. NYG - 10/3 vs. HOU 10/9	0 0 0	A 0 0	0 0 0	TFL 0.0 0.0 0.0	SK 0.0 0.0 0.0	QH 0 0	0 0 0	0 0 0 0 0 0	0 0 1
at TN - 9/11 vs. GB - 9/18 at CAR - 9/25* vs. NYG - 10/3* vs. HOU 10/9 at PHI - 10/23 at CHI - 10/31 vs. DET - 11/8 at WAS - 11/13	0 2	0 0 - -	0 2 - -	TFL IN 0.0 0.0 - -	SK ACTIV 0.0 0.0	QH /E /E 0 0	0 0 -	0 0	0 1 1 2	at TN - 9/11* vs. GB - 9/18* at CAR - 9/25* vs. NYG - 10/3* vs. HOU 10/9 at PHI - 10/23 at CHI - 10/31 vs. DET - 11/8 at WAS - 11/13	3 8 4 3 -	A 2 3 2 1	T 5 11 6 4	0.0 0.0 0.0 0.0 - -	SK 0.0 0.0 0.0 0.0 - - -	QH 0 0 0 0 - -	0 1 0 0 0 0 	0 0 0	0 0 0 0 -	at TN - 9/11 vs. GB - 9/18 at CAR - 9/25 vs. NYG - 10/3 vs. HOU 10/9 at PHI - 10/23 at CHI - 10/31 vs. DET - 11/8 at WAS - 11/13	U 0 0 0 0 -	A 0 0 0 0 -	T 0	TFL 0.0 0.0 0.0 0.0	SK 0.0 0.0 0.0 0.0	QH 0 0 0 0	0 0 0	0 0 0 0 0 0 0 0 	0 0 1 0 -
at TN - 9/11 vs. GB - 9/18 at CAR - 9/25* vs. NVG - 10/3* vs. HOU 10/9 at PHI - 10/23 at CHI - 10/31 vs. DET - 11/8 at WAS - 11/13 vs. CAR - 11/20	0 2	0 0 - -	0 2 - -	TFL IN 0.0 0.0 - -	SK ACTIV 0.0 0.0	QH /E /E 0 0	0 0 -	0 0	0 1 1 2 	at TN - 9/11* vs. GB - 9/18* at CAR - 9/25* vs. NVG - 10/3* vs. HOU 10/9 at PHI - 10/23 at CHI - 10/31 vs. DET - 11/8 at WAS - 11/13 vs. CAR - 11/20	3 8 4 3 - - - - -	A 2 3 2 1	T 5 11 6 4	0.0 0.0 0.0 0.0 - -	SK 0.0 0.0 0.0 0.0	QH 0 0 0 0 - -	0 1 0 0 0 0 	0 0 0 0 0	0 0 0 0 -	at TN - 9/11 vs. GB - 9/18 at CAR - 9/25 vs. NVG - 10/3 vs. NVG - 10/23 at CHI - 10/23 at CHI - 10/31 vs. DET - 11/8 at WAS - 11/13 vs. CAR - 11/20	U 0 0 0 0 -	A 0 0 0 0 -	T 0	TFL 0.0 0.0 0.0 0.0	SK 0.0 0.0 0.0 0.0	QH 0 0 0 0	0 0 0	0 0 0 0 0 0 	0 0 1 0 -
at TN - 9/11 vs. GB - 9/18 at CAR - 9/25* vs. NVG - 10/3* vs. HOU 10/9 at PHI - 10/23 at CHI - 10/31 vs. DET - 11/8 at WAS - 11/13 vs. CAR - 11/20 at DET - 11/24	0 2	0 0 - -	0 2 - -	TFL IN 0.0 0.0 - -	SK ACTIV 0.0 0.0	QH /E /E 0 0	0 0 -	0 0	0 1 1 2 	at TN - 9/11* vs. GB - 9/18* at CR - 9/25* vs. NYC - 10/3* vs. HOU 10/9 at CHI - 10/23 at CHI - 10/31 vs. DET - 11/8 at WAS - 11/13 vs. CAR - 11/20 at DET - 11/24	3 8 4 3 - -	A 2 3 2 1	T 5 11 6 4	0.0 0.0 0.0 0.0 - -	SK 0.0 0.0 0.0 0.0 - - -	QH 0 0 0 0 - -	0 1 0 0 0 0 	0 0 0 0 0 0 0 0 0 0 0 0 0 0 0 0 0 0 0 0	0 0 0 0 -	at TN - 9/11 vs. GB - 9/18 at CAR - 9/25 vs. NYG - 10/3 vs. HOU 10/9 at PHI - 10/23 at CHI - 10/31 vs. DET - 11/8 at WAS - 11/13 vs. CAR - 11/20 at DET - 11/24	U 0 0 0 0 -	A 0 0 0 0 -	T 0	TFL 0.0 0.0 0.0 0.0	SK 0.0 0.0 0.0 0.0	QH 0 0 0 0	0 0 0	0 0 0 0 0 0 0 0 	0 0 1 0 -
at TN - 9/11 vs. GB - 9/18 at CAR - 9/25* vs. NVG - 10/3* vs. HOU 10/9 at PHI - 10/23 at CHI - 10/31 vs. DET - 11/8 at WAS - 11/13 vs. CAR - 11/20	0 2 - - - - -	0 0 - - - -	T 0 2	TFL IN	SK ACTIN 0.0 0.0 - - - - -	QH /E //E //E 0 0	0 0	0 0) 1 1 2 	at TN - 9/11" vs. GB - 9/18" at CAR - 9/25" vs. NYG - 10/3" vs. H0U 10/9 at PHI - 10/23 at CHI - 10/31 vs. DET - 11/8 at WAS - 11/13 vs. CAR - 11/20 at DET - 11/24 at DAL - 12/1 at JAX - 12/1	3 8 4 3 - - - -	A 2 3 2 1	T 5 11 6 4	TFL 0.0 0.0 0.0 0.0 	SK 0.0 0.0 0.0 0.0 - - - -	QH 0 0 0 0	0 1 0 1 0 0 0 0 	0 0 0 0 0 0 0 0 0 0 0 0 0 0 0 0 0 0 0 0	0 0 0 0 - - - - -	at TN - 9/11 vs. GB - 9/18 at CAR - 9/25 vs. NVG - 10/3 vs. NVG - 10/23 at CHI - 10/23 at CHI - 10/31 vs. DET - 11/8 at WAS - 11/13 vs. CAR - 11/20	U 0 0 0 0 - - - - -	A 0 0 0 0 - - - -	T 0	TFL 0.0 0.0 0.0 0.0 - - - - -	SK 0.0 0.0 0.0 0.0 - - - - -	QH 0	0 0 0 0	0 0 0 0 0 0 0 0 	0 0 1 0
at TN - 9/11 vs. GB - 9/18 at CAR - 9/25* vs. HVC - 10/3* vs. HVU 10/9 at PHI - 10/23 at CHI - 10/23 vs. DET - 11/8 at WAS - 11/13 vs. CAR - 11/20 at DET - 11/24 vs. DAL - 12/1 at JAX - 12/11 vs. IND - 12/18	0 2 - - - - - - -	0 0 - - - -	T 0 2	TFL IN	SK ACTIN 0.0 0.0 - - - - -	QH /E //E //E 0 0	0 0 - - - - - -	0 0) 1 1 2 	at TN - 9/11* vs. GB - 9/18* at CAR - 9/25* vs. NYG - 10/3* vs. HOU 10/9 at CHI - 10/23 at CHI - 10/21 vs. DET - 11/8 at WAS - 11/13 vs. CAR - 11/20 at DET - 11/24 vs. DAL - 12/1 at JAX - 12/11	3 8 4 3 - - - - -	A 2 3 2 1	T 5 11 6 4	TFL 0.0 0.0 0.0 	SK 0.0 0.0 0.0 0.0 - - - -	QH 0 0 0 0	0 1 0 1 0 0 0 0 	0 0 0 0 0	0 0 0 0 - - - - - -	at TN - 9/11 vs. GB - 9/18 at CAR - 9/25 vs. NYG - 10/3 vs. HOU 10/9 at PHI - 10/23 at CHI - 10/31 vs. DET - 11/8 at WAS - 11/13 vs. CAR - 11/20 at DET - 11/24 vs. DAL - 12/1 at JAX - 12/11 ts. IND - 12/18	U 0 0 0 0 - - - - - -	A 0 0 0 0 - - - -	T 0	TFL 0.0 0.0 0.0 0.0 - - - - -	SK 0.0 0.0 0.0 0.0 - - - - -	QH 0	0 0 0 0	0 0 0 0 0 0 0 0 	0 0 1 0
at TN - 9/11 vs. GB - 9/18 at CAR - 9/25* vs. NVG - 10/3* vs. HOU 10/9 at CHI - 10/23 at CHI - 10/23 at CHI - 10/23 vs. DET - 11/8 at WAS - 11/20 vs. DET - 11/8 at WAS - 11/21 vs. DAL - 12/1 at [XX - 12/11 st. NAC - 12/18 at GB - 12/24	0 2 - - - - - - - - - - - - - -	0 0 - - - - - -	T 0 2	TFL IN	SK ACTIN 0.0 0.0 - - - - -	QH /E //E //E 0 0	0 0 - - - - - -	0 0	0 1 2	at TN - 9/11" vs. GB - 9/18" at CAR - 9/25" vs. NVC - 10/3" vs. HOU 10/9 at PHI - 10/23 at CHI - 10/31 vs. DET - 11/8 at WAS - 11/13 vs. CAR - 11/20 at DET - 11/24 vs. DAL - 12/1 at JAX - 12/11 vs. IND - 12/18 at GB - 12/24	3 8 4 3 - - - - - - - - - - - - - - - -	A 2 3 2 1	T 5 11 6 4	TFL 0.0 0.0 0.0 0.0 	SK 0.0 0.0 0.0 0.0 - - - - -	QH 0 0 0 0	0 1 0 0 0 0 0 0 	0 0 0 0 0	0 0 0 0 - - - - - - - - -	at TN - 9/11 vs. GB - 9/18 at CAR - 9/25 vs. NVG - 10/3 vs. HOU 10/9 at PHI - 10/23 at CHI - 10/31 vs. DET - 11/8 at WAS - 11/13 vs. CAR - 11/20 at DET - 11/24 vs. DAX - 12/1 at JAX - 12/1 at JAX - 12/1 at JAX - 12/1 at GB - 12/24	U 0 0 0 0 - - - - - -	A 0 0 0 0 - - - -	T 0	TFL 0.0 0.0 0.0 0.0 - - - - -	SK 0.0 0.0 0.0 0.0 - - - - -	QH 0	0 0 0 0	0 0 0 0 0 0 0 0 	0 0 1 0
at TN - 9/11 vs. GB - 9/18 at CAR - 9/25* vs. NYG - 10/3* vs. H0U 10/9 at CHI - 10/23 at CHI - 10/31 vs. DET - 11/8 at WAS - 11/30 vs. CAR - 11/20 at DET - 11/24 vs. DAL - 12/11 vs. IND - 12/18 vs. IND - 12/14 vs. CHI - 11/17	0 2 - - - - - - - - - - - - - - - - - -	A 0 0 0	T 0 2	TFL IN IN. 0.0 0.0	SK ACTIV 0.0 0.0 - - - - - - - -	QH //E //E //E 0 0	0 0	0 0	D 1 1 2 -	at TN - 9/11" vs. GB - 9/18" at CAR - 9/25" vs. NYG - 10/3" vs. HOU 10/9 at PHI - 10/23 at CHI - 10/31 vs. DET - 11/8 at WAS - 11/13 vs. CAR - 11/20 at DET - 11/24 at DAT - 12/11 vs. IND - 12/18 at JAX - 12/11 vs. IND - 12/18 at GB - 12/24 vs. CHI - 11/177	3 8 4 3 	A 2 3 2 1 1	T 5 11 6 4	TFL 0.0 0.0 0.0 0.0 	SK 0.0 0.0 0.0 0.0 - - - - - - - - - -	QH 0	0 1 0 0 0 0 0 0 		0 0 0 0 - - - - - - - - - - - - - - -	at TN - 9/11 vs. GB - 9/18 at CAR - 9/25 vs. NVG - 10/3 vs. H0U 10/9 at PHI - 10/23 at CHI - 10/31 vs. DET - 11/8 at WAS - 11/13 vs. DET - 11/20 at DET - 11/24 vs. DAL - 12/11 at JAX - 12/11 vs. IND - 12/18 at GB - 12/24 vs. CHI - 11/1/17	U 0 0 0 0 0	A 0 0 0 0 - - - - - - - - -	T 0	TFL 0.0 0.0 0.0 0.0	SK 0.0 0.0 0.0 0.0 - - - - - - - -	QH 0	0 0 0 0	0 0 0 0 0 0 0 0 -	0 0 1 0 - - - - - - - - - - - - - - -
at TN - 9/11 vs. GB - 9/18 at CAR - 9/25* vs. NVG - 10/3* vs. HOU 10/9 at CHI - 10/23 at CHI - 10/23 at CHI - 10/23 vs. DET - 11/8 at WAS - 11/20 vs. DET - 11/8 at WAS - 11/21 vs. DAL - 12/1 at [XX - 12/11 st. NAC - 12/18 at GB - 12/24	0 2 - - - - - - - - - - - - - -	A 0 0 0	T 0 2	TFL IN	SK ACTIN 0.0 0.0 - - - - -	QH //E //E //E //E //E //E //E //E //E /	0 0 - - - - - -	0 0 - - - - - - - - - -	0 1 2	at TN - 9/11" vs. GB - 9/18" at CAR - 9/25" vs. NVC - 10/3" vs. HOU 10/9 at PHI - 10/23 at CHI - 10/31 vs. DET - 11/8 at WAS - 11/13 vs. CAR - 11/20 at DET - 11/24 vs. DAL - 12/1 at JAX - 12/11 vs. IND - 12/18 at GB - 12/24	3 8 4 3 - - - - - - - - - - - - - - - -	A 2 3 2 1 1 8	T 5 11 6 4	TFL 0.0 0.0 0.0 0.0 	SK 0.0 0.0 0.0 0.0 - - - - -	QH 0 0 0 0	0 1 0 0 0 0 0 0 	0 0 0 0 0 0 0 0 0 0	0 0 0 0 - - - - - - - - - - - - - - - -	at TN - 9/11 vs. GB - 9/18 at CAR - 9/25 vs. NVG - 10/3 vs. HOU 10/9 at PHI - 10/23 at CHI - 10/31 vs. DET - 11/8 at WAS - 11/13 vs. CAR - 11/20 at DET - 11/24 vs. DAX - 12/1 at JAX - 12/1 at JAX - 12/1 at JAX - 12/1 at GB - 12/24	U 0 0 0 0 - - - - - -	A 0 0 0 0 - - - -	T 0	TFL 0.0 0.0 0.0 0.0 0.0 0.0	SK 0.0 0.0 0.0 0.0 - - - - -	QH 0	0 0 0 0 - - - - - - - - - - - - -	0 0 0 0 0 0 0 0 	0 0 1 0
at TN - 9/11 vs. GB - 9/18 at CAR - 9/25* vs. NVG - 10/3* vs. HOU 10/9 at PHI - 10/23 at CHI - 10/31 vs. GET - 11/8 at WAS - 11/13 vs. CAR - 11/20 at DET - 11/24 vs. DAL - 12/1 at JAX - 12/11 vs. IND - 12/18 at GET - 11/24 vs. DAL - 12/1 vs. IND - 12/18 at GE - 12/24 vs. CHI - 11/17 2016 TOTALS	0 2 	0 0 - - - - - - - - - - - - - - - - 0 0 3 6	0 2 - - - - - - - - - - - - - - - - - -	TFL IN	SK ACTIN ACTIN 0.0 0.0 0.0	QH //E //E	0 0 - - - - - - - - - - -	0 0 - - - - - - - - - -	0 1 1 2 	at TN - 9/11* vs. GB - 9/18* at CAR - 9/25* vs. NYG - 10/3* vs. HOU 10/9 at PHI - 10/23 at CHI - 10/31 vs. DET - 11/8 at WAS - 11/13 vs. CAR - 11/20 at DET - 11/24 vs. DAL - 12/11 at JAX - 12/11 vs. IND - 12/18 at GB - 12/24 vs. CHI - 1/1/17 2016 TOTALS	3 8 4 3 	A 2 3 2 1 8 8 94	T 5 111 6 4 4	TFL 0.0 0.0 0.0 0.0 	SK 0.0 0.0 0.0 0.0 - - - - - - - - - - 0.0 0.5	QH 0 0 0 0 0 0 0 0 0 0 0 0 0 0 0 0 0 0	0 1 0 0 0 0 0 	0 0 0 0 0 0 0 0 0 0	0 0 0 0 - - - - - - - - - - - - - - - -	at TN - 9/11 vs. GB - 9/18 at CAR - 9/25 vs. NVG - 10/3 vs. HOU 10/9 at PHI - 10/23 at CHI - 10/23 at CHI - 10/31 vs. DET - 11/8 at WAS - 11/13 vs. CAR - 11/20 at DET - 11/24 vs. DAL - 12/1 at JAX - 12/11 at JAX - 12/11 at JAX - 12/11 at GB - 12/24 vs. CHI - 17/17 2016 TOTALS	U 0 0 0 0 	A 0 0 0 0 - - - - - - - - - - - - - - -	T 0 0 0 0 0 	TFL 0.0 0.0 0.0 0.0	SK 0.0 0.0 0.0 0.0 - - - - - - - - - - - -	QH 0 0 0 0 0 0 0 0	0 0 0 0 - - - - - - - - - - - - -	0 0 0 0 0 0 0 0 	0 0 1 0
at TN - 9/11 vs. GB - 9/18 at CAR - 9/18 at CAR - 9/25* vs. NVG - 10/3* vs. HOU 10/9 at CHI - 10/23 at CHI - 10/23 vs. DET - 11/8 at WAS - 11/3 vs. CAR - 11/20 at OET - 11/24 vs. DAL - 12/1 at JAX - 12/11 vs. IND - 12/18 at CB - 12/24 vs. CHI - 11/17 CAREER		0 0 0 - - - - - - - - - - - - - 0 0 3 6 6 9 9 9 9 9 9 9 9 9 9 9 9 9 9 9 9 9	0 2 - - - - - - - - - - - - - - - - - -	TFL IN IN. 0.0 0.0 0.0	SK ACTIN ACTIN 0.0 0.0 0.0	QH //E //E	0 0 - - - - - - - - - - - - - 0 1	0 0 - - - - - - - - - - 0 0	0 1 1 2 	at TN - 9/11* vs. GB - 9/18* at CAR - 9/25* vs. NVC - 10/3* vs. HOU 10/9 at PHI - 10/23 at CHI - 10/31 vs. DET - 11/8 at WAS - 11/13 vs. CAR - 11/20 at JAX - 12/1 cs. IND - 12/18 at GB - 12/24 vs. CHI - 1/1/17 2016 TOTALS CAREER	3 8 4 3	A 2 3 2 1 1 8 8 94	T 5 111 6 4	TFL 0.0 0.0 0.0 0.0 	SK 0.0 0.0 0.0 	QH 0 0 0 0 0 	0 1 0 0 0 0 0 0 	0 0 0 0 0 0 0 0 0 0 0 0 0 0 0 0 0 0 0	0 0 0 0 	at TN - 9/11 vs. GB - 9/18 at CAR - 9/25 vs. NYG - 10/3 vs. HOU 10/9 at PHI - 10/23 at CHI - 10/23 at CHI - 10/31 vs. DET - 11/8 at WAS - 11/13 vs. CAR - 11/20 at DET - 11/24 vs. DAL - 12/1 at JAX - 12/11 at JAX - 12/11 at GB - 12/24 vs. CHI - 11/17 2016 TOTAL S CAREER	U 0 0 0 0 0 0 62 51	A 0 0 0 0 0 - - - - - - - - - 0 14	T 0	TFL 0.0 0.0 0.0 0.0 0.0	SK 0.0 0.0 0.0 0.0 - - - - - - - - - - 0.0 1.0	QH 0 0 0 0 0 	0 0 0 0 - - - - - - - - - - - - - - 0 1 - - - -	0 0 0 0 0 0 0 0 	0 0 1 0
at TN - 9/11 vs. GB - 9/18 at CAR - 9/25* vs. NVG - 10/3* vs. HOU 10/9 at PHI - 10/23 at CHI - 10/31 vs. GET - 11/8 at WAS - 11/13 vs. CAR - 11/20 at DET - 11/24 vs. DAL - 12/1 at JAX - 12/11 vs. IND - 12/18 at GET - 11/24 vs. DAL - 12/1 vs. IND - 12/18 at GE - 12/24 vs. CHI - 11/17 2016 TOTALS	0 2 	0 0 - - - - - - - - - - - - - - - - 0 0 3 6	T 0 2 2 184	TFL IN	SK ACTIN ACTIN 0.0 0.0 0.0	QH /E //E //E 0 0 0	0 0 - - - - - - - - - - - - - - - - - -	0 0 0 0 FR IN	0 1 1 2 	at TN - 9/11* vs. GB - 9/18* at CAR - 9/25* vs. NYG - 10/3* vs. HOU 10/9 at PHI - 10/23 at CHI - 10/31 vs. DET - 11/8 at WAS - 11/13 vs. CAR - 11/20 at DET - 11/24 vs. DAL - 12/11 at JAX - 12/11 vs. IND - 12/18 at GB - 12/24 vs. CHI - 1/1/17 2016 TOTALS	3 8 4 3 	A 2 3 2 1 8 8 94	T 5 111 6 4	TFL	SK 0.0 0.0 0.0 0.0 - - - - - - - - - - - -	QH 0 0 0 0 0 0 0 0 0 0 0 0 0 0 0 0 0 0	0 1 0 0 0 0 0 0 	0 0 0 0 0 0 0 0 0 0 0 0 0 0 0 0 0 0 0	0 0 0 0 	at TN - 9/11 vs. GB - 9/18 at CAR - 9/25 vs. NVG - 10/3 vs. HOU 10/9 at PHI - 10/23 at CHI - 10/23 at CHI - 10/31 vs. DET - 11/8 at WAS - 11/13 vs. CAR - 11/20 at DET - 11/24 vs. DAL - 12/1 at JAX - 12/11 at JAX - 12/11 at JAX - 12/11 at GB - 12/24 vs. CHI - 17/17 2016 TOTALS	U 0 0 0 0 	A 0 0 0 0 0 - - - - - - - - - 0 14	T 0	TFL 0.0 0.0 0.0 0.0	SK 0.0 0.0 0.0 0.0 - - - - - - - - - - 0.0 1.0	QH 0 0 0 0 0 0 0 1 • LB QH	0 0 0 0 - - - - - - - - - - - - - - 0 1 - - - -	0 0 0 0 0 0 0 0 	0 0 1 0
at TN - 9/11 vs. GB - 9/18 at CAR - 9/25* vs. NYG - 10/3* vs. HOU 10/9 at CHI - 10/31 vs. DET - 11/8 at WAS - 11/3 vs. CAR - 11/20 at DET - 11/24 vs. CAR - 11/20 at DET - 11/24 vs. CAR - 11/20 at DET - 11/24 vs. CAR - 11/20 CAREER OPPONENT	0 2 	0 0 0 - - - - - - - - - - - - - - - - -	T 0 2 2 184	TFL	SK ACTIN ACTIN 0.0 0.0 0.0	QH /E //E //E 0 0 0	0 0 - - - - - - - - - - - - - - - - - -	0 0	0) 1 1 2 	at TN - 9/11* vs. GB - 9/18* at CAR - 9/25* vs. NVG - 10/3* vs. HOU 10/9* at CHI - 10/31 at CHI - 10/31 vs. DET - 11/8 at WAS - 11/13 vs. CAR - 11/20 at DET - 11/24 vs. DAL - 12/1 at JAX - 12/11 vs. IND - 12/18 at GB - 12/24 vs. CHI - 11/1/17 2016 TOTALS CAREER	3 8 4 3	A 2 3 2 1 1 8 8 94	T 5 111 6 4	TFL	SK 0.0 0.0 0.0 	QH 0 0 0 0 0 0 0 0 0 0 0 0 0 0 0 0 0 0	0 1 0 0 0 0 0 0 	0 0 0 0 0 0 0 0 0 0 0 0 0 0 0 0 0 0 0	0 0 0 0 	at TN - 9/11 vs. GB - 9/18 at CAR - 9/25 vs. NVG - 10/3 vs. HOU 10/9 vs. HOU 10/9 at PHI - 10/23 at CHI - 10/31 vs. DET - 11/8 at WAS - 11/13 vs. CAR - 11/20 at DET - 11/24 vs. DAI - 12/1 at JAX - 12/11 vs. IND - 12/18 at GB - 12/24 vs. CHI - 11/1/17 20:16 TOTALS CAREER OPPONENT	U 0 0 0 0 0 0 62 51	A 0 0 0 0 0 - - - - - - - - - 0 14	T 0	TFL 0.0 0.0 0.0 0.0	SK 0.0 0.0 0.0 0.0 - - - - - - - - - - - -	QH 0 0 0 0 0 0	0 0 0 0 - - - - - - - - - - - - - - 0 1 - - - -	0 0 0 0 0 0 0 0 	0 0 1 0
at TN - 9/11 vs. GB - 9/18 at CAR - 9/25* vs. NYG - 10/3* vs. HOU 10/9 at CHI - 10/31 vs. DET - 11/8 at WAS - 11/3 vs. CAR - 11/20 at DET - 11/2 at DET - 11/2 at DET - 11/2 vs. DAL - 12/1 vs. IND - 12/18 at CB - 12/24 vs. CHI - 11/17 2016 TOTALS CAREER OPPONENT at TN - 9/11 vs. GB - 9/18 at CAR - 9/25	0 2 	A 0 0 0 0 0 0 0 0 0 0 0 0 0 0 0 0 0 0 0	T 0 0 2 2 184 ANTHO ID T 0 0 0 0	TFL IN IN IN IN IN IN IN I	SK ACTIV 0.0 0.0 0.0 0.0 0.0 0.0 0.0 0.0 0.0 0.	QH VE	0 0 - - - - - - - - - - - - - 1 1	0 0	0 1 1 2 	at TN - 9/11* vs. GB - 9/18* at CAR - 9/25* vs. NVG - 10/3* vs. HOU 10/9 at CHI - 10/23 at CHI - 10/31 vs. DET - 11/8 at WAS - 11/13 vs. CAR - 11/20 at DET - 11/24 vs. DAL - 12/1 at JAX - 12/1 vs. IND - 12/18 at GB - 12/24 vs. CHI - 11/1/17 2016 TOTALS CAREER OPPONENT at TN - 9/11 vs. GB - 9/18 at CAR - 9/25	3 8 4 3	A 2 3 2 1 1 8 8 94	T 5 111 6 4	TFL 0.0	SK 0.0 0.0 0.0 0.0 0.0 	QH 0 0 0 0 0 0 0 0 0 0 0 0 0 0 0 0 0 0	0 1 0 0 0 0 0 0 	0 0 0 0 0 0 0 0 0 0 0 0 0 0 0 0 0 0 0	0 0 0 0 	at TN - 9/11 vs. GB - 9/18 at CAR - 9/25 vs. NVG - 10/3 vs. HOU 10/9 at PHI - 10/23 at CHI - 10/23 at CHI - 10/23 at CHI - 10/23 at CHI - 10/31 vs. DET - 11/8 at WAS - 11/13 vs. CAR - 11/20 at DET - 11/24 vs. CAR - 11/20 at DET - 11/24 vs. CHI - 11/17 20.16 TOTALS CAREER OPPONENT at TN - 9/11 vs. GB - 9/18 at CAR - 9/25	U 0 0 0 0 0 0 0 0 0 0 0 0 0 0 0 0 0 0 0	A 0 0 0 0 - - - - - - - - - - - - - - -	T 0 0 0 0 0 	TFL 0.0 0.0 0.0 0.0	SK 0.0 0.0 0.0 0.0 	QH 0	0 0 0 0 	0 0 0 0 0 0 0 0 0 0 0 0 0 0 0 0 0 0 0	0 0 1 1 0 - - - - - - - - - - - - - - -
at TN - 9/11 vs. GB - 9/18 at CAR - 9/25* vs. NYG - 10/3* vs. HOU 10/9 at CHI - 10/31 vs. DET - 11/8 at WAS - 11/30 vs. CAR - 11/20 at UAY - 12/11 vs. IND - 12/18 at GB - 12/24 vs. CHI - 11/17 ZO16 TOTALS CAREER OPPONENT at TN - 9/11 vs. GB - 9/18 at CAR - 9/25 vs. NYG - 10/3	0 2 	0 0 0	T 0 2 2 184 ANTHO 0 0 0 0 0	TFL IN IN IN IN IN IN IN I	SK ACTIV ACTIV 0.0 0.0	QH /E //E //E 0 0 0	0 0 - - - - - - - - - 0 1	0 0 	0 1 1 2 	at TN - 9/11* vs. GB - 9/18* at CAR - 9/25* vs. NYG - 10/3* vs. HOU 10/9 at PHI - 10/23 at CHI - 10/31 vs. DET - 11/8 at WAS - 11/13 vs. CAR - 11/20 at DET - 11/24 vs. DAL - 12/1 at JAX - 12/11 vs. IND - 12/18 at GB - 12/24 vs. CHI - 1/1/17 2016 TOTALS CAREER OPPONENT at TN - 9/11 vs. GB - 9/18 at CAR - 9/25 vs. NYG - 10/3	3 8 4 3 	A 2 3 2 1 8 8 94 KA	T 5 11 6 4 4 26 250 T	TFL 0.0	SK 0.0 0.0 0.0 0.0 0.0 0.0 0.0 0.0 0.5 THERS SK NACTIV VIACTIV	QH 0 0 0 0 0 0 0 0 0 0 0 0 0 0 0 0 0 0	0 1 0 1 0 0 0 0 0 0 0 0 0 0 0 0 0 0 0 0	0	0 0 0 0 	at TN - 9/11 vs. GB - 9/18 at CAR - 9/25 vs. NYG - 10/3 vs. HOU 10/9 at PHI - 10/23 at CHI - 10/31 vs. DET - 11/8 at WAS - 11/13 vs. CAR - 11/20 at DET - 11/24 vs. DAI - 12/11 at JAX - 12/11 vs. IND - 12/18 at GB - 12/24 vs. CHI - 1/1/17 2016 TOTALS CAREER OPPONENT at TN - 9/11 vs. GB - 9/18 at CAR - 9/25 s. WyG - 10/3	U 0 0 0 0 0	A 0 0 0 0 - - - - - - - - - - - - - - -	T 0 0 0 0 0 	TFL 0.0 0.0 0.0 0.0	SK 0.0 0.0 0.0 0.0 	QH 0 0 0 0 0 0 0 0 0 0 0 0 0 0 0 0 0 0	0 0 0 0 	0 0 0 0 0 0 0 0 0 0 0 0 0 0 0 0 0 0 0	0 0 1 1 0 - - - - - - - - - - - - - - 1 20 - - - - - - - - - - - - - - - - - -
at TN - 9/11 vs. 68 - 9/18 at CAR - 9/25* vs. NVG - 10/3* vs. HOU 10/9 at CHI - 10/23 at CHI - 10/23 vs. DET - 11/8 at WAS - 11/3 vs. CAR - 11/20 at US - 11/2 vs. DAL - 12/1 at IAX - 12/11 vs. DAL - 12/1 at IAX - 12/11 vs. IND - 12/18 at CB - 12/24 vs. CHI - 11/17 COPPONENT at TN - 9/11 vs. 68 - 9/18 at CAR - 9/25 vs. NVG - 10/3 vs. NUO 10/9	0 2 	A 0 0 0 0 0 0 0 0 0 0 0 0 0 0 0 0 0 0 0	T 0 0 2 2 184 ANTHO ID T 0 0 0 0	TFL IN IN IN IN IN IN IN I	SK ACTIV 0.0 0.0 0.0 0.0 0.0 0.0 0.0 0.0 0.0 0.	QH VE	0 0 - - - - - - - - - - - - - 1 1	0 0	0 1 1 2 	at TN - 9/11* vs. GB - 9/18* at CAR - 9/25* vs. NVC - 10/3* vs. HOU 10/9 at PHI - 10/23 at CHI - 10/31 vs. DET - 11/8 at WAS - 11/13 vs. CAR - 11/20 at DET - 11/24 vs. DAL - 12/1 at JAX - 12/11 vs. IND - 12/18 at GB - 12/24 vs. CHI - 11/17/17 2016 TOTALS CAREER OPPONENT at TN - 9/18 at CAR - 9/25 vs. NVC - 10/3 vs. HOU 10/9	3 8 4 3	A 2 3 2 1 1 8 8 94	T 5 111 6 4	TFL 0.0	SK 0.0 0.0 0.0 0.0 0.0 	QH 0 0 0 0 0 0 0 0 0 0 0 0 0 0 0 0 0 0	0 1 0 0 0 0 0 0 	0	0 0 0 0 	at TN - 9/11 vs. GB - 9/18 at CAR - 9/25 vs. NYG - 10/3 vs. HOU 10/9 at PHI - 10/23 at CHI - 10/23 at CHI - 10/23 at CHI - 10/31 vs. DET - 11/8 at WAS - 11/13 vs. CAR - 11/20 at DET - 11/24 vs. DAL - 12/1 at JAX - 12/1 at GB - 12/24 vs. CHI - 11/17 2016 TOTAL S CAREER OPPONENT at TN - 9/11 vs. GB - 9/18 at CAR - 9/25 vs. NYG - 10/3 vs. NYG - 10/3	U 0 0 0 0 0 0 0 0 0 0 0 0 0 0 0 0 0 0 0	A 0 0 0 0 - - - - - - - - - - - - - - -	T 0 0 0 0 0 	TFL 0.0 0.0 0.0 0.0	SK 0.0 0.0 0.0 0.0 	QH 0	0 0 0 0 	0 0 0 0 0 0 0 0 0 0 0 0 0 0 0 0 0 0 0	0 0 1 1 0 - - - - - - - - - - - - - - -
at TN - 9/11 vs. GB - 9/18 at CAR - 9/25* vs. NYG - 10/3* vs. HOU 10/9 at CHI - 10/31 vs. DET - 11/8 at WAS - 11/30 vs. CAR - 11/20 at UAY - 12/11 vs. IND - 12/18 at GB - 12/24 vs. CHI - 11/17 ZO16 TOTALS CAREER OPPONENT at TN - 9/11 vs. GB - 9/18 at CAR - 9/25 vs. NYG - 10/3	0 2 	0 0 0	T 0 2 2 184 ANTHO 0 0 0 0 0	TFL IN IN IN IN IN IN IN I	SK ACTIV ACTIV 0.0 0.0	QH /E //E //E 0 0 0	0 0 - - - - - - - - 0 1 1 FF 0 0 0	0 0	3 1 2	at TN - 9/11* vs. GB - 9/18* at CAR - 9/25* vs. NYG - 10/3* vs. HOU 10/9 at PHI - 10/23 at CHI - 10/31 vs. DET - 11/8 at WAS - 11/13 vs. CAR - 11/20 at DET - 11/24 vs. DAL - 12/1 at JAX - 12/11 vs. IND - 12/18 at GB - 12/24 vs. CHI - 1/1/17 2016 TOTALS CAREER OPPONENT at TN - 9/11 vs. GB - 9/18 at CAR - 9/25 vs. NYG - 10/3	3 8 4 3 	A 2 3 2 1 8 8 94 KA	T 5 11 6 4 4 26 250 T	TFL 0.0	SK 0.0 0.0 0.0 0.0 0.0 0.0 0.0 0.0 0.0 0.	QH 0 0 0 0 0 0 0 0 0 0 0 0 0 0 0 0 0 0	0 1 0 1 0 0 0 0 0 0 0 0 0 0 0 0 0 0 0 0	0	0 0 0 0 	at TN - 9/11 vs. GB - 9/18 at CAR - 9/25 vs. NYG - 10/3 vs. HOU 10/9 at PHI - 10/23 at CHI - 10/31 vs. DET - 11/8 at WAS - 11/13 vs. CAR - 11/20 at DET - 11/24 vs. DAI - 12/11 at JAX - 12/11 vs. IND - 12/18 at GB - 12/24 vs. CHI - 1/1/17 2016 TOTALS CAREER OPPONENT at TN - 9/11 vs. GB - 9/18 at CAR - 9/25 s. WyG - 10/3	U 0 0 0 0 0	A 0 0 0 0 - - - - - - - - - - - - - - -	T 0 0 0 0 0 	TFL 0.0 0.0 0.0 0.0	SK 0.0 0.0 0.0 0.0 	QH 0 0 0 0 0 0 0 0 0 0 0 0 0 0 0 0 0 0	0 0 0 0 	0 0 0 0 0 0 0 0 0 0 0 0 0 0 0 0 0 0 0	0 0 1 1 0 - - - - - - - - - - - - - - 1 20 - - - - - - - - - - - - - - - - - -
at TN - 9/11 vs. GB - 9/18 at CAR - 9/25* vs. NVG - 10/3* vs. HOU 10/9 at CHI - 10/23 at CHI - 10/23 at CHI - 10/23 vs. DET - 11/8 at WAS - 11/13 vs. CAR - 11/20 at WAS - 11/21 at [AX - 12/11 vs. IND - 12/18 at CB - 12/24 vs. CHI - 11/17 vs. GB - 9/18 at CR - 9/25 vs. NVG - 10/3 vs. HOU 10/9 at CHI - 10/23 at CHI - 10/23 vs. HOU 10/9 at CHI - 10/23 at CHI - 10/23 vs. HOU 10/9 at CHI - 10/23 at CHI - 10/23	0 2 	0 0 0	T 0 2 2 184 ANTHO 0 0 0 0 0	TFL IN IN IN IN IN IN IN I	SK ACTIV ACT	QH VE VE O O O O O O O O O	0 0 - - - - - - - 0 1 1 FF 0 0 0	0 0 0 0 0 0 0 0	0 1 1 2	at TN - 9/11* vs. GB - 9/18* at CAR - 9/25* vs. NVC - 10/3* vs. HOU 10/9 at CHI - 10/23 at CHI - 10/31 vs. DET - 11/8 at WAS - 11/13 vs. CAR - 11/20 at DET - 11/24 vs. DAL - 12/1 at JAX - 12/11 vs. IND - 12/18 at GB - 12/24 vs. CHI - 11/17/17 2016 TOTALS CAREER OPPONENT at TN - 9/11 vs. GB - 9/18 at CAR - 9/25 vs. NVG - 10/3 vs. HOU 10/9 at CHI - 10/23 at CHI - 10/23 vs. CHI - 10/23	3 8 4 3 3 	A 2 3 2 1 8 8 94 KA	T 5 11 6 4 4 26 250 T	TFL 0.0	SK 0.0 0.0 0.0 0.0 0.0 - - - - - - - - - -	QH 0 0 0 0 0 0	0 1 0 1 0 0 0 0 0 0 0 0 0 0 0 0 0 0 0 0	0	0 0 0 0 0 0 	at TN - 9/11 vs. GB - 9/18 at CAR - 9/25 vs. NVG - 10/3 vs. HOU 10/9 at PHI - 10/23 at CHI - 10/31 vs. DET - 11/8 at WAS - 11/13 vs. CAR - 11/20 at DET - 11/24 vs. DAL - 12/1 at JAX - 12/1 at JAX - 12/1 at JAX - 12/1 vs. IND - 12/18 at GB - 12/24 vs. CHI - 11/17 2016 TOTALS CAREER OPPONENT at TN - 9/11 vs. GB - 9/18 at CAR - 9/25 vs. NVG - 10/3 vs. HOU 10/9 at PHI - 10/23 at CHI - 10/31 vs. DET - 11/8	U 0 0 0	A 0 0 0 0 - - - - - - - - - - - - - - -	T 0 0 0 0 0 0 0 0 0 0 0 0 0 0 0 0 0 0	TFL 0.0 0.0 0.0 0.0 0.0 0.0 0.0 1.0 0.0 0.0 0.0 0.0 0.0 0.0	SK 0.0 0.0 0.0 0.0 0.0 0.0 0.0 0.0	QH 0	0 0 0 0 - - - - - - - - - - - - - - - 0 1	0 0 0 0 0 0 0 0 0 0 0 0 0 0 0 0 0 0 0	0 0 1 1 0 - - - - - - - - - - - - - - -
at TN - 9/11 vs. 08 - 9/18 at CAR - 9/25* vs. NYG - 10/3* vs. HOU 10/9 at CHI - 10/31 vs. DET - 11/8 at WAS - 11/3 vs. CAR - 11/20 at DET - 11/24 vs. CHI - 11/24 vs. CHI - 11/24 vs. CHI - 11/24 vs. CHI - 11/27 2016 TOTALS CAREER OPPONENT at TN - 9/11 vs. CB - 9/18 at CAR - 9/25 vs. NYG - 10/3 vs. HOU 10/9 at CHI - 10/31 vs. CARE - 11/20 vs. HOU 10/9 at CHI - 10/31 vs. DET - 11/8 at WAS - 11/18	0 2 	A 0 0 0 0 0 0 0 0 0 0 0 0 0 0 0 0 0 0 0	T 0 2	TFL IN IN O.0	SK ACTIV ACT	QH VE VE VE VE VE VE VE V	0 0 - - - - - - 0 1 1 FF 0 0 0	0 0 0 0 0 0 0 0 0 0 0 0 0 0 0 0	UT PD 0 0 0 0 0 0 0 0 0 0 0 0 0 0 0 0 0 0	at TN - 9/11* vs. GB - 9/18* at CAR - 9/25* vs. NYG - 10/3* vs. HOU 10/9 at CHI - 10/23 at CHI - 10/31 vs. DET - 11/8 at WAS - 11/13 vs. CAR - 11/20 at DET - 11/24 vs. DAL - 12/1 at JAX - 12/11 vs. IND - 12/18 at GB - 12/24 vs. CHI - 11/1/17 2016 TOTALS CAREER OPPONENT at TN - 9/11 vs. GB - 9/18 at CAR - 9/25 vs. NYG - 10/3 vs. HOU 10/9 at CHI - 10/23 at CHI - 10/31 vs. DET - 11/8 at WAS - 11/13	3 8 4 4 3 3	A 2 3 3 2 1 1	T 5 11 6 4 4	TFL 0.0	SK 0.0 0 0.0 0.0 0.0 0.0 0.0 0.0 0.0 0.0	QH 0 0 0 0 0 0	0 1 0 1 0 0 0 0 0 0 0 0 0 0 0 0 0 0 0 0	0	0 0 0 0 0 0 	at TN - 9/11 vs. GB - 9/18 at CAR - 9/25 vs. NYG - 10/3 vs. HOU 10/9 at PHI - 10/23 at CHI - 10/31 vs. DET - 11/8 at WAS - 11/13 vs. CAR - 11/20 at US - 11/20 vs. CAR - 11/20 at US - 11/20 vs. GB - 9/18 at CAR - 9/25 vs. NYG - 10/3 vs. HOU 10/9 at PHI - 10/23 at CHI - 11/8 at CAR - 11/18	U 0 0 0	A 0 0 0 0 - - - - - - - - - - - - - - -	T 0 0 0 0 0 	TFL 0.0 0.0 0.0 0.0	SK 0.0 0.0 0.0 0.0 0.0 0.0 1.0 NSON SK NACTI NACTI 0.0 0.0	QH 0	0 0 0 0 	0 0 0 0 0 0 0 0 0 0 0 0 0 0 0 0 0 0 0	0 0 1 1 0
at TN - 9/11 vs. GB - 9/18 at CAR - 9/25* vs. NVG - 10/3* vs. HOU 10/9 at PHI - 10/23 at CHI - 10/31 vs. CAR - 11/20 st. WAS - 11/3 vs. CAR - 11/20 at DET - 11/8 at UAS - 11/3 vs. CAR - 11/20 at DET - 11/24 vs. DAL - 12/1 at IAX - 12/11 vs. IAX - 12/11 vs. IAX - 12/11 vs. CAR - 12/20 OPPONENT at TN - 9/11 vs. CB - 9/18 at CAR - 9/25 vs. NVG - 10/3 vs. HOU 10/9 at PHI - 10/23 vs. HOU 10/9 at CHI - 10/23 vs. CAR - 11/3 vs. CAR - 11/30 vs. CAR - 11/30 vs. CAR - 11/30	0 2 	A 0 0 0 0 0 0 0 0 0 0 0 0 0 0 0 0 0 0 0	T 0 2	TFL IN IN O.0	SK ACTIV ACT	QH VE VE O O O O O O O O O	0 0 - - - - - - - 0 1 1 FF 0 0 0	0 0 0	0 1 1 2	at TN - 9/11* vs. GB - 9/18* at CAR - 9/25* vs. NYG - 10/3* vs. HOU 10/9 at PHI - 10/23 at CHI - 10/31 vs. DET - 11/8 at WAS - 11/13 vs. CAR - 11/20 at DET - 11/24 vs. DAL - 12/1 at JAX - 12/11 vs. IND - 12/18 at GB - 12/24 vs. CHI - 1/1/17 COPPONENT at TN - 9/11 vs. GB - 9/18 at CAR - 9/25 vs. NYG - 10/3 vs. HOU 10/9 at PHI - 10/23 at CHI - 10/31 vs. DET - 11/8 at WAS - 11/13 vs. CET - 11/8 at WAS - 11/13	3 8 4 3 3 	A 2 3 3 2 1 1 8 8 9 4 4 0 · KE A	T 5 11 6 4	TFL 0.0	SK 0.0 0.0 0.0 0.0 0.0 - - - - - - - - - -	QH 0 0 0 0 0 0	0 1 0 1 0 0 0 0 0 0 0 0 0 0 0 0 0 0 0 0	0	0 0 0 0 0 0 	at TN - 9/11 vs. GB - 9/18 at CAR - 9/25 vs. NVG - 10/3 vs. HOU 10/9 at PHI - 10/23 at CHI - 10/31 vs. DET - 11/8 at WAS - 11/13 vs. CAR - 11/20 at DET - 11/24 vs. DAL - 12/1 at JAX - 12/11 at JAX - 12/11 at JAX - 12/11 at JAX - 12/11 vs. IND - 12/18 at GB - 12/24 vs. CHI - 17/17 2016 TOTALS CAREER OPPONENT at TN - 9/11 vs. GB - 9/18 at CAR - 9/25 vs. NVG - 10/3 vs. HOU 10/9 at PHI - 10/23 at CHI - 10/31 vs. DET - 11/8 at WAS - 11/13 vs. CAR - 11/20	U 0 0 0	A 0 0 0 0	T 0	TFL 0.0 0.0 0.0 0.0 0.0 0.0 0.0 0.0	SK 0.0 0.0 0.0 0.0 0.0 0.0 0.0 0.0	QH 0	0 0 0 0 	0 0 0 0 0 0 0 0 0 0 0 0 0 0 0 0 0 0 0	0 0 1 1 0 - - - - - - - - - - - - - - -
at TN - 9/11 vs. 08 - 9/18 at CAR - 9/25* vs. NYG - 10/3* vs. HOU 10/9 at CHI - 10/31 vs. DET - 11/8 at WAS - 11/3 vs. CAR - 11/20 at DET - 11/24 vs. CHI - 11/24 vs. CHI - 11/24 vs. CHI - 11/24 vs. CHI - 11/27 2016 TOTALS CAREER OPPONENT at TN - 9/11 vs. CB - 9/18 at CAR - 9/25 vs. NYG - 10/3 vs. HOU 10/9 at CHI - 10/31 vs. CARE - 11/20 vs. HOU 10/9 at CHI - 10/31 vs. DET - 11/8 at WAS - 11/18	0 2 2	0 0 0 	T 0 2 0 0 0 0	TFL IN IN O.0	SK ACTIV ACT	QH VE VE VE VE VE VE VE V	0 0 - - - - - - 0 1 1 FF 0 0 0 0	0 0 0	1 3 3 57 IT PD 0 0 0 0 0 0 0 0 0 0 0 0 0 0 0 0 0 0 0	at TN - 9/11* vs. GB - 9/18* at CAR - 9/25* vs. NYG - 10/3* vs. HOU 10/9 at CHI - 10/23 at CHI - 10/31 vs. DET - 11/8 at WAS - 11/13 vs. CAR - 11/20 at DET - 11/24 vs. DAL - 12/1 at JAX - 12/11 vs. IND - 12/18 at GB - 12/24 vs. CHI - 11/1/17 2016 TOTALS CAREER OPPONENT at TN - 9/11 vs. GB - 9/18 at CAR - 9/25 vs. NYG - 10/3 vs. HOU 10/9 at CHI - 10/23 at CHI - 10/31 vs. DET - 11/8 at WAS - 11/13	3 8 4 3 3 	A 2 3 3 2 1 1 8 8 94 A40 · KE	T 5 11 6 4 4	TFL 0.0	SK 0.0 0.0 0.0 0.0 0.0 - - - - - - - - - -	QH 0 0 0 0 0 0	0 1 1 0 1 1 0 1 1 0 1 1 0 1 1 0 1 1 0 1 1 0 1	0	0 0 0 0 0 0 	at TN - 9/11 vs. GB - 9/18 at CAR - 9/25 vs. NYG - 10/3 vs. HOU 10/9 at PHI - 10/23 at CHI - 10/31 vs. DET - 11/8 at WAS - 11/13 vs. CAR - 11/20 at US - 11/20 vs. CAR - 11/20 at US - 11/20 vs. GB - 9/18 at CAR - 9/25 vs. NYG - 10/3 vs. HOU 10/9 at PHI - 10/23 at CHI - 11/8 at CAR - 11/18	U 0 0 0	A 0 0 0 0	T 0 0 0 0 0 	TFL 0.0 0.0 0.0	SK 0.0 0.0 0.0 0.0	QH 0	0 0 0 0 	0 0 0 0 0 0 0 0 0 0 0 0 0 0 0 0 0 0 0	0 0 1 1 0
at TN - 9/11 vs. GB - 9/18 at CAR - 9/25* vs. NVG - 10/3* vs. HOU 10/9 at CHI - 10/23 at CHI - 10/23 at CHI - 10/23 vs. DAT - 11/8 at WAS - 11/3 vs. CAR - 11/20 at WAS - 12/1 at WAS - 12/1 vs. DAT - 12/1 at WAS - 12/1 vs. DAT - 12/2 vs. CAR - 11/20 at CAR - 12/2 vs. CAR - 12/2 vs. CAR - 12/2 vs. CAR - 12/2 vs. CAR - 12/3 at CAR - 12/3 at CAR - 12/3 vs. CAR - 10/3 vs. CAR - 10/3 vs. CAR - 10/3 vs. HOU 10/9 at CHI - 10/21 at CHI - 10/21 vs. DET - 11/8 at WAS - 11/18	0 2 2	0 0 0 	T 0 2 0 0 0 0	TFL IN IN O.0	SK ACTIV ACT	QH VE VE VE VE VE VE VE V	0 0 - - - - - - 0 1 1 FF 0 0 0 0	0 0 0	1 3 3 57 IT PD 0 0 0 0 0 0 0 0 0 0 0 0 0 0 0 0 0 0 0	at TN - 9/11* vs. GB - 9/18* at CAR - 9/25* vs. NVC - 10/3* vs. HOU 10/9 at PHI - 10/23 at CHI - 10/31 vs. DET - 11/8 at WAS - 11/13 vs. CAR - 11/20 at DET - 11/24 vs. DAL - 12/1 at JAX - 12/1 tj. NA - 12/1 2016 TOTALS CAREER OPPONENT at TN - 9/11 vs. GB - 9/18 at CAR - 9/25 vs. NYG - 10/3 vs. HOU 10/9 at PHI - 10/23 at CHI - 11/24 vs. DAL - 12/1 at JAX - 12/1 vs. CHI - 11/1/17 conditional conditio	3 8 4 3 3 	A 2 3 3 2 1 1 8 8 94 A40 · KE	T 5 11 6 4 4	TFL 0.0	SK 0.0 0.0 0.0 0.0 0.0 - - - - - - - - - -	QH 0 0 0 0 0 0	0 1 1 0 1 1 0 1 1 0 1 1 0 1 1 0 1 1 0 1 1 0 1	0 0 0 0 0 0 0 0 0 0	0 0 0 0 0 0 	at TN - 9/11 vs. GB - 9/18 at CAR - 9/25 vs. NVG - 10/3 vs. HOU 10/9 at PHI - 10/23 at CHI - 10/31 vs. DET - 11/8 at WAS - 11/13 vs. CAR - 11/20 at DET - 11/24 vs. DAT - 12/1 at JAX - 12/1 vs. DAT - 11/17 at TA - 9/1 vs. GB - 9/18 at CAR - 9/25 vs. NVG - 10/3 vs. HOU 10/9 at PHI - 10/23 at CHI - 10/31 vs. DET - 11/8 at WAS - 11/13 vs. CAR - 11/20 at DET - 11/24	U 0 0 0	A 0 0 0 0	T 0 0 0 0 0 	TFL 0.0 0.0 0.0	SK 0.0 0.0 0.0 0.0	QH 0	0 0 0 0 - - - - - - - - - - - 1 1 FF I	0 0 0 0 0 0 0 0 0 0 0 0 0 0 0 0 0 0 0	0 0 1 1 0
at TN - 9/11 vs. GB - 9/18 at CAR - 9/25* vs. NVG - 10/3* vs. HOU 10/9 at CHI - 10/31 vs. DET - 11/8 at WAS - 11/3 vs. CAR - 11/20 at US - 11/24 vs. CAR - 11/20 at CBI - 11/24 vs. CAR - 11/20 at CBI - 11/24 vs. CAR - 11/20 at CBI - 11/24 vs. CAR - 11/20 cAREER OPPONENT at TN - 9/11 vs. CB - 9/18 at CAR - 9/25 vs. NVG - 10/3 vs. CBI - 11/24 vs. CBI - 11/28 vs. IND - 12/18	0 2 2	0 0 0 	T 0 2 0 0 0 0	TFL IN IN O.0	SK ACTIV ACT	QH VE VE VE VE VE VE VE V	0 0 	0 0	0 1 1 2	at TN - 9/11* vs. GB - 9/18* at CAR - 9/25* vs. NVC - 10/3* vs. HOU 10/9 at PHI - 10/23 at CHI - 10/31 vs. DET - 11/8 at WAS - 11/13 vs. CAR - 11/20 at DET - 11/24 vs. DAL - 12/1 at JAX - 12/11 vs. IND - 12/18 at GB - 12/24 vs. CHI - 11/17 2016 TOTALS CAREER OPPONENT at TN - 9/11 vs. GB - 9/18 at CAR - 9/25 vs. NVC - 10/3 vs. HOU 10/9 at PHI - 10/23 at CHI - 10/31 vs. DET - 11/8 at WAS - 11/18 at WAS - 11/19 at WAS - 11/19 vs. CAR - 11/24 vs. DAL - 12/1 at JAX - 12/11 vs. IND - 12/18	38844333	A 2 3 3 2 1 1 8 8 94 A40 · KE	T 5 11 6 4 4	TFL 0.0	SK 0.0 0.0 0.0 0.0 0.0 - - - - - - - - - -	QH 0 0 0 0 0 	0 1 0 0 1 0 0 0 0 0 0 0 0 0 0 0 0 0 0 0	0 0 0 0 0 0 0 0 0 0 0 0 0 0 0 0 0 0 0	0 0 0 0 0 0 - - - - - - - - - - - - - -	at TN - 9/11 vs. GB - 9/18 at CAR - 9/25 vs. NVG - 10/3 vs. HOU 10/9 at PHI - 10/23 at CHI - 10/31 vs. DET - 11/8 at WAS - 11/13 vs. CAR - 11/20 at DET - 11/24 vs. DAI - 12/1 at JAX - 12/11 at JAX - 12/1 at JAX - 12/11 at JAX - 12/11 at JAX - 12/11	U 0 0 0	A 0 0 0 0	T 0 0 0 0 0 	TFL 0.0 0.0 0.0	SK 0.0 0.0 0.0 0.0	QH 0	0 0 0 0 - - - - - - - - - - - - - - - 0 1 1	0 0 0 0 0 0 0 1 1	0 0 1 0
at TN - 9/11 vs. GB - 9/18 at CAR - 9/25* vs. NYG - 10/3* vs. HOU 10/9 at CHI - 10/31 vs. DET - 11/8 at WAS - 11/3 vs. DET - 11/24 vs. CHI - 11/27 2016 TOTALS CAREER OPPONENT at TN - 9/11 vs. CB - 9/18 at CAR - 19/20 vs. HOU 10/9 at PHI - 10/23 at CHI - 10/23 vs. CAR - 11/20 vs. CAR - 11/20 vs. CAR - 11/20 vs. CAR - 11/20 vs. DET - 11/8 at WAS - 11/3 vs. CAR - 11/20 vs. DET - 11/8 at WAS - 11/3 vs. CAR - 11/21 at JAX - 12/11 at JAX - 12/11 at JAX - 12/11 vs. IND - 12/18 at CB - 12/24	0 2 	A 0 0 0 0 0 0 0 0 0 0 0 0 0 0 0 0 0 0 0	T 0 2	TFL INN 0.0	SK ACTIV	QH V/E V/E O O O O O O O O O	0 0 - - - - - - 0 1 1 FF 0 0 0 - - - - - - - - - - - - - - -	0 0 0	1 1 2	at TN - 9/11* vs. GB - 9/18* at CAR - 9/25* vs. NYG - 10/3* vs. HOU 10/9 at PHI - 10/23 at CHI - 10/31 vs. DET - 11/8 at WAS - 11/13 vs. CAR - 11/20 at DET - 11/24 vs. DAL - 12/1 at JAX - 12/1 vs. IND - 12/18 at GB - 12/24 vs. CHI - 11/1/17 2016 TOTALS CAREER OPPONENT at TN - 9/11 vs. GB - 9/18 at CAR - 9/25 vs. NYG - 10/3 vs. HOU 10/9 at PHI - 10/23 at CHI - 10/31 vs. CAR - 11/20 at DET - 11/8 at WAS - 11/13 vs. CAR - 11/20 at DET - 11/24 vs. DAL - 12/1 at JAX - 12/11 at JAX - 12/12	38 84 43 33 	A 2 2 3 2 1 1	T 5 111 6 4 4	TFL 0.0	SK 0.0 0.0 0.0 0.0 0.0 0.0 0.0 0.0 0.0 0.	QH 0 0 0 0 0 	0 1 0 0 0 0 0 0 0 0 0 0 0 0 0 0 0 0 0 0	0 0 0 0 0 0 0 0 0 0	0 0 0 0 0 0 - - - - - - - - - - - - - -	at TN - 9/11 vs. GB - 9/18 at CAR - 9/25 vs. NYG - 10/3 vs. HOU 10/9 at PHI - 10/23 at CHI - 10/31 vs. DET - 11/8 at WAS - 11/13 vs. DET - 11/8 at WAS - 11/13 vs. CAR - 11/20 at DET - 11/24 vs. CAR - 11/20 at DET - 11/24 vs. DAL - 12/1 at JAX - 12/11 vs. IND - 12/18 at GB - 12/24 vs. CHI - 11/1/17 20:16 TOTALS CAREER OPPONENT at TN - 9/11 vs. GB - 9/18 at CAR - 9/25 vs. NYG - 10/3 vs. HOU 10/9 at PHI - 10/23 at CHI - 10/21 at DET - 11/24 vs. CAR - 11/19 vs. CAR - 11/19 vs. CAR - 11/19 vs. CAR - 11/20 at DET - 11/24 vs. DAL - 12/1 at JAX - 12/11	U 0 0 0	A 0 0 0 0	T 0 0 0 0 0 	TFL 0.0 0.0 0.0 0.0	SK 0.0 0.0 0.0 0.0 0.0 0.0 0.0 0.0 0.0 0.	QH 0 0 0 0 0 0 0 0 0 0 0 0 0 0 0 0 0 0	0 0 0 0 	0 0 0 0 0 0 0 0 0 0 0 0 0 0 0 0 0 0 0	0 0 1 0
at TN - 9/11 vs. GB - 9/18 at CAR - 9/25* vs. NVG - 10/3* vs. HOU 10/9 at CHI - 10/31 vs. DET - 11/8 at WAS - 11/3 vs. CAR - 11/20 at US - 11/24 vs. CAR - 11/20 at CBI - 11/24 vs. CAR - 11/20 at CBI - 11/24 vs. CAR - 11/20 at CBI - 11/24 vs. CAR - 11/20 cAREER OPPONENT at TN - 9/11 vs. CB - 9/18 at CAR - 9/25 vs. NVG - 10/3 vs. CBI - 11/24 vs. CBI - 11/28 vs. IND - 12/18	0 2 	0 0 0 - - - - - - - - - - - - - - - 0 0 36 0 0 0 0 0 0 0 0 0 0 0 0 0 0 0 0	T 0 2	TFL INN 0.0	SK ACTIN ACT	QH V/E V/E O O O O O O O O O	0 0 - - - - - - - - 0 1 1	0 0 0 0 0 0 0 0 0 0 0 0 0 0 0 0 0 0 0	0 1 1 2	at TN - 9/11* vs. GB - 9/18* at CAR - 9/25* vs. NVC - 10/3* vs. HOU 10/9 at PHI - 10/23 at CHI - 10/31 vs. DET - 11/8 at WAS - 11/13 vs. CAR - 11/20 at DET - 11/24 vs. DAL - 12/1 at JAX - 12/11 vs. IND - 12/18 at GB - 12/24 vs. CHI - 11/17 COPPONENT at TN - 9/11 vs. GB - 9/18 at CAR - 9/25 vs. NVC - 10/3 vs. HOU 10/9 at PHI - 10/23 at CHI - 10/31 vs. CAR - 11/20 at DET - 11/24 vs. DAL - 12/1 at JAX - 12/11 vs. IND - 12/18 at WAS - 11/13 vs. CAR - 11/20 at DET - 11/24 vs. DAL - 12/1 vs. IND - 12/18 at GB - 12/24 vs. CHI - 11/19 vs. IND - 12/18 at GB - 12/14 vs. IND - 12/19 at GB - 12/24 vs. CHI - 11/17	38 84 43 33 	A 2 2 3 2 1 1	T 5 111 6 4 4	TFL 0.0	SK 0.0 0.0 0.0 0.0 0.0 0.0 0.0 0.0 0.0 0.	QH 0 0 0 0 0 0 0 0 0 0 0 0 0 0 0 0 0 0	0 1 0 0 1 0 0 0 0 0 0 0 0 0 0 0 0 0 0 0	0	0 0 0 0 0 0 0 	at TN - 9/11 vs. GB - 9/18 at CAR - 9/25 vs. NVG - 10/3 vs. HOU 10/9 at PHI - 10/23 at CHI - 10/31 vs. DET - 11/8 at WAS - 11/13 vs. CAR - 11/20 at DET - 11/24 vs. DAI - 12/1 at JAX - 12/11 at JAX - 12/1 at JAX - 12/11 at JAX - 12/11 at JAX - 12/11	U 0 0 0	A 0 0 0 0	T 0 0 0 0 0 	TFL 0.0 0.0 0.0	SK 0.0 0.0 0.0 0.0 0.0 0.0 0.0 0.0 0.0 0.	QH 0	0 0 0 0 	0 0 0 0 0 0 0 1 1	0 0 1 0
at TN - 9/11 vs. GB - 9/18 at CAR - 9/25* vs. NVG - 10/3* vs. HOU 10/9 at CHI - 10/23 at CHI - 10/23 at CHI - 10/23 vs. DET - 11/8 at WAS - 11/3 vs. CAR - 11/20 at DET - 11/24 vs. DAL - 12/1 at JAX - 12/11 vs. IND - 12/18 at CB - 12/24 vs. CHI - 10/31 vs. CAREER	0 2 	A 0 0 0 0 0 0 0 0 0 0 0 0 0 0 0 0 0 0 0	T 0 2	TFL INN INN	SK ACTIV	QH V/E	0 0 0 - - - - - - 0 1 1 FF 0 0 0 - - - - - - - - - - - - - - -	0 0 0		at TN - 9/11* vs. GB - 9/18* at CAR - 9/25* vs. NYG - 10/3* vs. HOU 10/9 at PHI - 10/23 at CHI - 10/31 vs. DET - 11/8 at WAS - 11/13 vs. CAR - 11/20 at DET - 11/24 vs. DAL - 12/1 at JAX - 12/1 vs. IND - 12/18 at GB - 12/24 vs. CHI - 11/1/17 2016 TOTALS CAREER OPPONENT at TN - 9/11 vs. GB - 9/18 at CAR - 9/25 vs. NYG - 10/3 vs. HOU 10/9 at PHI - 10/23 at CHI - 10/31 vs. CAR - 11/20 at DET - 11/8 at WAS - 11/13 vs. CAR - 11/20 at DET - 11/24 vs. DAL - 12/1 at JAX - 12/11 at JAX - 12/12	38 84 43 33 	A 2 2 3 2 2 1 1	T 5 111 6 4 4	TFL	SK 0.0 0.0 0.0 0.0 0.0 0.0 0.0 0.0 0.0 0.	QH 0 0 0 0 0 0 0 0 0 0 0 0 0 0 0 0 0 0	0 1 0 1 0 0 1 0 0 0 0 0 0 0 0 0 0 0 0 0	0	0 0 0 0 0 0 0 	at TN - 9/11 vs. GB - 9/18 at CAR - 9/25 vs. NYG - 10/3 vs. HOU 10/9 at PHI - 10/23 at CHI - 10/31 vs. DET - 11/8 at WAS - 11/13 vs. CAR - 11/20 at DET - 11/24 vs. DAL - 12/1 at JAX - 12/11 vs. IND - 12/18 at GB - 12/24 vs. CHI - 11/17 2016 TOTAL S CAREER OPPONENT at TN - 9/11 vs. GB - 9/18 at CAR - 9/25 vs. NYG - 10/3 vs. DAL - 12/1 vs. DAL - 12/1 at JAX - 11/19 at WAS - 11/13 vs. CAR - 11/20 at DET - 11/24 vs. DAL - 12/1 at JAX - 12/11 vs. DAL - 12/1 vs. IND - 12/18 at JAX - 12/11 vs. IND - 12/18 at JAX - 12/11 vs. IND - 12/18 at GB - 12/14 vs. DAL - 12/1 vs. IND - 12/18 at GB - 12/14 vs. IND - 12/18 at GB - 12/14 vs. IND - 12/18 at GB - 12/14 vs. CHI - 11/17/17	U 0 0 0	A 0 0 0 0	T 0 0 0 0 0 	TFL 0.0 0.0 0.0 0.0	SK 0.0 0.0 0.0 0.0 0.0 0.0 0.0 0.0 0.0 0.	QH 0 0 0 0 0 0 0 0 0 0 0 0 0 0 0 0 0 0	0 0 0 0 	0 0 0 0 0 0 0 0 0 0 0 0 0 0 0 0 0 0 0	0 0 1 0

GAME-BY-GAME DEFENSIVE STATISTICS



OPPONENT U A T TFL SK QH FF FR INT PD OPPONENT U A T TFL SK QH FF FR INT PD OPPONENT U A at IN -9/III* 5 2 7 1.0 0.0 0 0 0 0 1 1 at IN -9/III* 2 1 at IN -9/II* 2 1 at IN -9/III* 2 1 at IN -9/II* 2	NTHONY BARR - LB T
at TN - 9/11*	3 0.0 0.0 3 0 0 0 1 3 0.0 0.0 2 0 0 0 0 111 1.0 1.0 2 0 0 0 0 1
S. GB -9/18	3 0.0 0.0 2 0 0 0 0 0 11 1.0 1.0 2 0 0 0 0 0 1 1
at CAR - 9/25	11 1.0 1.0 2 0 0 0 0 1 3 0.0 0.0 0 0 0 0 0 0 0 0 0 0 1
vs. NVG-10/3 0 <t< td=""><td>3 0.0 0.0 0 0 0 0 1</td></t<>	3 0.0 0.0 0 0 0 0 1
vs. HOU 10/9 at PHI - 10/23	
at PHI - 10/23	
at CHI-10/31	
VS. DET-11/8	
at WAS-11/13	
VS. CAR - 11/20	
at DET - 11/24	
VS. DAL - 12/1	
at JAX-12/II	
VS. IND - 12/18	
at CB-12/24	
VS. CHI - 1/1/17	
2016 TOTALS 3 3 6 1.0 0.0 0 0 0 0 0 0 2016 TOTALS 21 11 32 2.0 0.0 0 1 0 1 5 2016 TOTALS 16 4 CAREER 860 435 1.295 64.0 18.0 55 10 11 10 45 CAREER 101 36 137 13.0 4.0 9 1 0 1 7 CAREER 149 50	
CAREER 860 435 1285 64.0 18.0 55 10 11 10 45 CAREER 101 36 137 13.0 4.0 9 1 0 1 7 CAREER 149 50	
Part	20 1.0 1.0 7 0 0 0 2
OPPONENT U A T TFL SK QH FF FR NT PD OPPONENT U A T TFL SK QH FF FR NT PD OPPONENT U A A T TFL SK QH FF FR NT PD OPPONENT U A A T TFL SK QH FF FR NT PD OPPONENT U A A T TFL SK QH FF FR NT PD OPPONENT U A A T TFL SK QH FF FR NT PD OPPONENT U A A T TFL SK QH FF FR NT PD OPPONENT U A A T TFL SK QH FF FR NT PD OPPONENT U A T TFL SK QH FF FR NT PD OPPONENT U A T TFL SK QH FF FR NT PD OPPONENT U A T TFL SK QH FF FR NT PD OPPONENT U A T TFL SK QH FF FR NT PD OPPONENT U A T TFL SK QH FF FR NT PD OPPONENT U A T TFL SK QH FF FR NT PD OPPONENT U A T TFL SK QH FF FR NT PD OPPONENT U A T TFL SK QH FF FR NT PD OPPONENT U A T TFL SK QH FF FR NT PD OPPONENT U A T TFL SK QH FF FR NT PD OPPONENT U A T TFL SK QH FF FR NT PD OPPONENT U A T TFL SK QH FF FR NT PD OPPONENT U A T TFL SK QH FF FR NT PD OPPONENT U A T TFL SK QH FF FR NT PD OPPONENT U A T TFL SK QH FF FR NT PD OPPONENT U A T TFL SK QH TFL SK QH FF FR NT PD OPPONENT U A T TFL SK QH T	199 11.0 8.5 32 5 3 1 12
OPPONENT U A T TFL SK QH FF FR NT PD OPPONENT U A T TFL SK QH FF FR NT PD OPPONENT U A A T TFL SK QH FF FR NT PD OPPONENT U A A T TFL SK QH FF FR NT PD OPPONENT U A A T TFL SK QH FF FR NT PD OPPONENT U A A T TFL SK QH FF FR NT PD OPPONENT U A A T TFL SK QH FF FR NT PD OPPONENT U A A T TFL SK QH FF FR NT PD OPPONENT U A T TFL SK QH FF FR NT PD OPPONENT U A T TFL SK QH FF FR NT PD OPPONENT U A T TFL SK QH FF FR NT PD OPPONENT U A T TFL SK QH FF FR NT PD OPPONENT U A T TFL SK QH FF FR NT PD OPPONENT U A T TFL SK QH FF FR NT PD OPPONENT U A T TFL SK QH FF FR NT PD OPPONENT U A T TFL SK QH FF FR NT PD OPPONENT U A T TFL SK QH FF FR NT PD OPPONENT U A T TFL SK QH FF FR NT PD OPPONENT U A T TFL SK QH FF FR NT PD OPPONENT U A T TFL SK QH FF FR NT PD OPPONENT U A T TFL SK QH FF FR NT PD OPPONENT U A T TFL SK QH FF FR NT PD OPPONENT U A T TFL SK QH FF FR NT PD OPPONENT U A T TFL SK QH TFL SK QH FF FR NT PD OPPONENT U A T TFL SK QH T	
at TN - 9/11	HARRIF FLOYD · DT
vs. CB - 9/18 0 0 0 0 0.0 0.0 0 0 0 0 0 0 0 0 0 0 0	T TFL SK QH FF FR INT PD
at CAR - 9/25	0 0.0 0.0 0 0 0 0 0
vs. NYG - 10/3 0 0 0 0 0.0 0.0 0 0 0 0 0 0 0 0 0 0 0	INACTIVE
vs. HOU 10/9 vs. HOU 10/9 vs. HOU 10/9	INACTIVE
	INACTIVE
6.111 10/L3 4.111 10/L3	
at CHI - 10/31 at CHI - 10/31 at CHI - 10/31 at CHI - 10/31	
vs. DET - 11/8 vs. DET - 11/8 vs. DET - 11/8 vs. DET - 11/8	
at WAS - 11/13 at WAS - 11/13 at WAS - 11/13 at WAS - 11/13	
vs. CAR - 11/20	
at DET - 11/24 at DET - 11/24 at DET - 11/24 at DET - 11/24	
vs. DAL - 12/1	
at JAX - 12/11 at JAX - 12/11 at JAX - 12/11 at JAX - 12/11	
vs. IND - 12/18 vs. IND - 12/18 vs. IND - 12/18 vs. IND - 12/18	
at GB - 12/24 at GB - 12/24 at GB - 12/24 at GB - 12/24	
vs. CHI - 1/1/17 vs. CHI - 1/1/17 vs. CHI - 1/1/17 vs. CHI - 1/1/17	<u> </u>
2016 TOTALS 0 0 0 0.0 0.0 0 0 0 0 0 0 0 0 1 0 0 0 0	0 0.0 0.0 0 0 0 0
CAREER 48 19 67 4.0 1.0 7 1 0 0 4 CAREER 26 54 80 4.0 0.5 3 1 1 2 11 CAREER 65 56	121 25.5 9.5 70 0 0 0 6
	JSTIN TRATTOU · DE
OPPONENT U A T TEL SK QH FF FR INT PD OPPONENT U A T TEL SK QH FF FR INT PD OPPONENT U A	T TFL SK QH FF FR INT PD
at TN - 9/11 0 0 0 0.0 0.0 3 0 0 0 at TN - 9/11* 1 0 1 0.0 0.0 0 0 0 at TN - 9/11 0 0	0 0.0 0.0 0 0 0 0 0
vs. GB - 9/18 2 3 5 2.0 1.0 7 0 0 0 0 vs. GB - 9/18* 3 2 5 0.0 0.0 0 0 1 0 0 vs. GB - 9/18* 0 0	0 0.0 0.0 1 0 0 0 0
at CAR - 9/25 3 0 3 0.0 0.0 10 0 0 1 1 at CAR - 9/25* 1 4 5 0.0 0.0 5 0 0 0 at CAR - 9/25 0 0	0 0.0 0.0 0 0 0 0 0
vs. NYG - 10/3 2 0 2 1.0 0.0 1 0 0 0 0 0 vs. NYG - 10/3* 0 1 1 0.0 0.0 0 0 0 0 0 0 0 0 0 vs. NYG - 10/3* 0 0	0 0.0 0.0 0 0 0 0
vs. HOU 10/9 vs. HOU 10/9 vs. HOU 10/9	
at PHI - 10/23 at PHI - 10/23 at PHI - 10/23 at PHI - 10/23	
at CHI - 10/31 at CHI - 10/31 at CHI - 10/31	
vs. DET - 11/8 vs. DET - 11/8 vs. DET - 11/8 vs. DET - 11/8	
at WAS - 11/13 at WAS - 11/13 at WAS - 11/13	
vs. CAR - 11/20 vs. CAR - 11/20	
at DET - 11/24 at DET - 11/24 at DET - 11/24 at DET - 11/24	
vs. DAL -12/1 vs. DAL -12/1 vs. DAL -12/1	
at JAX - 12/11 at JAX - 12/11 at JAX - 12/11	
vs. IND - 12/18 vs. IND - 12/18 vs. IND - 12/18 vs. IND - 12/18	
at CB -12/24 at CB -12/24 at CB -12/24 at CB -12/24	
vs. CHI - 1/1/17 vs. CHI - 1/1/17 vs. CHI - 1/1/17	
2016 TOTALS 7 3 10 3.0 1.0 21 0 0 1 1 2016 TOTALS 5 7 12 0.0 0.0 5 0 1 0 0 2016 TOTALS 0 0	
CAREER 92 70 162 13 18.0 71 2 0 1 2 CAREER 34 33 67 0.0 0.0 12 0 2 0 0 CAREER 1 3	0 0.0 0.0 1 0 0 0
	0 0.0 0.0 1 0 0 0 0 4 0.0 0.0 4 0 0 2 2

GAME-BY-GAME DEFENSIVE STATISTICS



96 · BRIAN ROBISON · DE													
OPPONENT	U	Α	Т	TFL	SK	QH	FF	FR	INT	PD			
at TN - 9/11*	1	1	2	1.0	0.0	0	0	0	0	1			
vs. GB - 9/18*	1	1	2	1.0	1.0	1	1	0	0	0			
at CAR - 9/25*	2	1	3	1.0	1.0	2	0	0	0	0			
vs. NYG - 10/3*	0	0	0	0.0	0.0	0	0	0	0	0			
vs. HOU 10/9	-	-	-	-	-	-	-	-	-	-			
at PHI - 10/23	-	-	-	-	-	-	-	-	-	-			
at CHI - 10/31	-	-	-	-	-	-	-	-	-	-			
vs. DET - 11/8	-	-	-	-	-	-	-	-	-	-			
at WAS - 11/13	-	-	-	-	-	-	-	-	-	-			
vs. CAR - 11/20	-	-	-	-	-	-	-	-	-	-			
at DET - 11/24	-	-	-	-	-	-	-	-	-	-			
vs. DAL - 12/1	-	-	-	-	-	-	-	-	-	-			
at JAX - 12/11	-	-	-	-	-	-	-	-	-	-			
vs. IND - 12/18	-	-	-	-	-	-	-	-	-	-			
at GB - 12/24	-	-	-	-	-	-	-	-	-	-			
vs. CHI - 1/1/17	-	-	-	-	-	-	-	-	-	-			
2016 TOTALS	4	3	7	3.0	2.0	3	1	0	0	1			
CARFER	188	105	293	66.0	50.5	246	11	8	0	22			

		97 · E	VERSO	N GRII	FFEN -	DE				
OPPONENT	U	Α	Т	TFL	SK	QH	FF	FR	INT	PD
at TN - 9/11*	3	0	3	0.0	0.0	5	0	0	0	0
vs. GB - 9/18*	2	1	3	2.0	1.0	5	1	0	0	0
at CAR - 9/25*	3	1	4	3.0	3.0	9	0	0	0	0
vs. NYG - 10/3*	1	0	1	0.0	0.0	0	0	0	0	0
vs. HOU 10/9	-	-	-	-	-	-	-	-	-	-
at PHI - 10/23	-	-	-	-	-	-	-	-	-	-
at CHI - 10/31	-	-	-	-	-	-	-	-	-	-
vs. DET - 11/8	-	-	-	-	-	-	-	-	-	-
at WAS - 11/13	-	-	-	-	-	-	-	-	-	-
vs. CAR - 11/20	-	-	-	-	-	-	-	-	-	-
at DET - 11/24	-	-	-	-	-	-	-	-	-	-
vs. DAL - 12/1	-	-	-	-	-	-	-	-	-	-
at JAX - 12/11	-	-	-	-	-	-	-	-	-	-
vs. IND - 12/18	-	-	-	-	-	-	-	-	-	-
at GB - 12/24	-	-	-	-	-	-	-	-	-	-
vs. CHI - 1/1/17	-	-	-	-	-	-	-	-	-	-
2016 TOTALS	9	2	11	5.0	4.0	19	1	0	0	0
CAREER	139	84	223	66.0	44.0	232	4	3	1	12

CAREER	139	84	223	66.0	44.0	232	4	3	1	12	
		99 - [ANIELI	E HUI	NTER-	DE					
OPPONENT	U	Α	Т	TFL	SK	QH	FF	FR	INT	PD	
at TN - 9/11	3	1	4	1.0	1.0	5	0	1	0	0	
/s. GB - 9/18	3	1	4	1.0	1.0	2	1	0	0	0	
at CAR - 9/25	_1	4	5	1.0	1.0	4	0	0	0	0	
/s. NYG - 10/3	2	0	2	0.0	0.0	0	0	0	0	0	
/s. HOU 10/9	-	-	-	-	-	-	-	-	-	-	
at PHI - 10/23	-	-	-	-	-	-	-	-	-	-	
at CHI - 10/31	-	-	-	-	-	-	-	-	-	-	
/s. DET - 11/8	-	-	-	-	-	-	-	-	-	-	
at WAS - 11/13	-	-	-	-	-	-	-	-	-	-	
/s. CAR - 11/20	-	-	-	-	-	-	-	-	-	-	
at DET - 11/24	-	-	-	-	-	-	-	-	-	-	
/s. DAL - 12/1	-	-	-	-	-	-	-	-	-	-	
at JAX - 12/11		-	-	-	-	-	-	-	-	-	
/s. IND - 12/18	-	-	-	-	-	-	-	-	-	-	
at GB - 12/24	-	-	-	-	-	-	-	-	-	-	
/s. CHI - 1/1/17	-	-	-	-	-	-	-	-	-	-	
2016 TOTALS	9	6	15	3.0	3.0	11	1	1	0	0	
CAREER	33	16	49	13.0	9.0	36	2	1	0	1	

			1813/6		EDU . I	nт				
ODDONENT	u		T	L JOSI	SK		FF		INIT	PD
OPPONENT	-	Α				QH			INT	
at TN - 9/11*	2	6	8	1.0	1.0	2	1	0	0	0
vs. GB - 9/18*	5	3	8	3.0	1.0	5	0	0	0	0
at CAR - 9/25*	2	5	7	1.0	1.0	3	0	0	0	0
vs. NYG - 10/3*	2	1	3	0.0	0.0	1	0	0	0	0
vs. HOU 10/9	-	-	-	-	-	-	-	-	-	-
at PHI - 10/23	-	-	-	-	-	-	-	-	-	-
at CHI - 10/31	-	-	-	-	-	-	-	-	-	-
vs. DET - 11/8	-	-	-	-	-	-	-	-	-	-
at WAS - 11/13	-	-	-	-	-	-	-	-	-	-
vs. CAR - 11/20	-	-	-	-	-	-	-	-	-	-
at DET - 11/24	-	-	-	-	-	-	-	-	-	-
vs. DAL - 12/1	-	-	-	-	-	-	-	-	-	-
at JAX - 12/11	-	-	-	-	-	-	-	-	-	-
vs. IND - 12/18	-	-	-	-	-	-	-	-	-	-
at GB - 12/24	-	-	-	-	-	-	-	-	-	-
vs. CHI - 1/1/17	-	-	-	-	-	-	-	-	-	-
2016 TOTALS	11	15	26	5.0	3.0	11	1	0	0	0
CAREER	230	147	377	13.0	15.0	37	4	3	0	6



Minnesota Vikings DE Everson Griffen is picking up right where he left off in 2015. Through the the first four games of the 2016 season, Griffen has recorded 11 combined tackles, 4.0 sacks, 5 tackles for loss and 1 forced fumble.

Griffen was named NFC Defensive Player of the Week for his Week Three performance against the Carolina Panthers. Vikings coaches credited him with 4 combined tackles, 3.0 sacks and 9 quarterback hurries in that game.

* Denotes started game

GAME-BY-GAME SPECIAL TEAMS STATISTICS



	40 - IEEE LOCKE - D		10 .	A D A M TI II E I E I	u - WD		20 - MA	CVENCIE	A1 E1	/ A NIDI			
OPPONENT	18 · JEFF LOCKE · P U A T FF	FR BK	OPPONENT	ADAM THIELEI U A	T FF	FR BK	OPPONENT	CKENSIE U		T	FF	FR	BK
at TN - 9/11	0 0 0 0	0 0	at TN - 9/11	2 0	2 0	0 0	at TN - 9/11	0	A 1	1	гг О	0	0
vs. GB - 9/18	0 0 0 0	0 0	vs. GB - 9/18*	0 0	0 0	0 0	vs. GB - 9/18	0	0	0	0	0	0
at CAR - 9/25	0 0 0 0	0 0	at CAR - 9/25	1 0	1 0	0 0	at CAR - 9/25	0	0	0	0	0	0
vs. NYG - 10/3	0 0 0 0	0 0	vs. NYG - 10/3	0 0	0 0	0 0	vs. NYG - 10/3	0	0	0	0	0	0
vs. HOU 10/9			vs. HOU 10/9				vs. HOU 10/9	-	-	-	-	-	-
at PHI - 10/23			at PHI - 10/23				at PHI - 10/23		_	_	_		
at CHI - 10/31			at CHI - 10/31				at CHI - 10/31	-	-	-	-		
vs. DET - 11/8			vs. DET - 11/8				vs. DET - 11/8		-	-	-	-	
at WAS - 11/13			at WAS - 11/13				at WAS - 11/13	-	-	-	-	-	
vs. CAR - 11/20			vs. CAR - 11/20				vs. CAR - 11/20	-	-	-	-	-	-
at DET - 11/24			at DET - 11/24				at DET - 11/24	-	-	-	-	-	-
vs. DAL - 12/1			vs. DAL - 12/1				vs. DAL - 12/1	-	-	-	-	-	-
at JAX - 12/11			at JAX - 12/11				at JAX - 12/11	-	-	-	-	-	-
vs. IND - 12/18			vs. IND - 12/18				vs. IND - 12/18	-	-	-	-	-	-
at GB - 12/24			at GB - 12/24				at GB - 12/24	-	-	-	-	-	-
vs. CHI - 1/1/17			vs. CHI - 1/1/17				vs. CHI - 1/1/17	-	-	-	-	-	-
2016 TOTALS	0 0 0 0	0 0	2016 TOTALS	3 0	3 0	0 0	2016 TOTALS	0	1	1	0	0	0
71	· JERICK McKINNON · RB		26.	TRAE WAYNE	.c.cp		77	· JAYRON	IVEA	DCE.	c		
OPPONENT	U A T FF	FR BK	OPPONENT	U A	T FF	FR BK	OPPONENT 27	U	A	T	FF	FR	BK
at TN - 9/11	1 1 2 0	0 0	at TN - 9/11*	0 0	0 0	0 0	at TN - 9/11	1	0	1	гг О	0	0
vs. GB - 9/18	0 0 0 0	0 0	vs. GB - 9/18*	0 0	0 0	0 0	vs. GB - 9/18	0	0	0	0	0	0
at CAR - 9/25	0 0 0 0	0 0	at CAR - 9/25	0 0	0 0	0 0	at CAR - 9/25	0	0	0	0	0	0
vs. NYG - 10/3*	0 0 0 0	0 0	vs. NYG - 10/3	0 0	0 0	0 0	vs. NYG - 10/3	0	0	0	0	0	0
vs. HOU 10/9			vs. HOU 10/9				vs. HOU 10/9	-	-	-	-	-	
at PHI - 10/23			at PHI - 10/23				at PHI - 10/23		-	-	-	-	
at CHI - 10/31			at CHI - 10/31				at CHI - 10/31	-	-	-	-	-	
vs. DET - 11/8			vs. DET - 11/8				vs. DET - 11/8		-	-	-	-	
at WAS - 11/13			at WAS - 11/13				at WAS - 11/13	-	-	-	-	-	-
vs. CAR - 11/20			vs. CAR - 11/20				vs. CAR - 11/20		-	-	-		
at DET - 11/24			at DET - 11/24				at DET - 11/24	-	-	-	-	-	
vs. DAL - 12/1			vs. DAL - 12/1				vs. DAL - 12/1	-	-	-	-	-	
at JAX - 12/11			at JAX - 12/11				at JAX - 12/11	-	-	-	-		-
vs. IND - 12/18			vs. IND - 12/18				vs. IND - 12/18	-	-	-	-	-	-
at GB - 12/24			at GB - 12/24				at GB - 12/24	-	-	-	-	-	-
vs. CHI - 1/1/17			vs. CHI - 1/1/17				vs. CHI - 1/1/17	-	-	-	-	-	-
2016 TOTALS	1 1 2 0	0 0	2016 TOTALS	0 0	0 0	0 0	2016 TOTALS	1	0	_	0	0	0
_0.0.0			_0.0.0	0 0	0 0	0 0	2010 101ALS		U	1	U		
	. ANDDEW CENDEIO . C					0 0			-	•	-		
34	· ANDREW SENDEJO · S	בט טע	35 · N	AARCUS SHERI	ELS · CB		40 · KI	ENTRELL	BRO	THERS	5 · LB	- ED	DV
34 OPPONENT	U A T FF	FR BK	35 · N Opponent	MARCUS SHERI U A	ELS · CB T FF	FR BK	40 · KI Opponent		-	THER!	5 • LB	FR	ВК
34 OPPONENT at TN - 9/11*	U A T FF 1 1 2 0	0 0	35 · N OPPONENT at TN - 9/11	MARCUS SHERI U A 1 0	ELS · CB T FF 1 0	FR BK	40 · K I OPPONENT at TN - 9/11	ENTRELL	BRO	THERS	FF TIVE	FR	ВК
34 OPPONENT at TN - 9/11* vs. GB - 9/18*	U A T FF 1 1 2 0 0 0 0 0	0 0	35 · N OPPONENT at TN - 9/11 vs. GB - 9/18	######################################	ELS · CB T FF 1 0 0 0	FR BK 0 0	40 · K I OPPONENT at TN - 9/11 vs. GB - 9/18	ENTRELL	BRO	THER!	FF TIVE	FR	ВК
OPPONENT at TN - 9/11* vs. GB - 9/18* at CAR - 9/25*	U A T FF 1 1 2 0 0 0 0 0 0 0 0	0 0 0 0 0 0	35 · N OPPONENT at TN - 9/11 vs. GB - 9/18 at CAR - 9/25	U A 1 0 0 0 0 0	ELS · CB T FF 1 0 0 0 0 0	FR BK 0 0 0 0 0 0 0	40 · KI OPPONENT at TN - 9/11 vs. GB - 9/18 at CAR - 9/25	ENTRELL	BRO	THERS	FF TIVE TIVE	FR	BK
OPPONENT at TN - 9/11* vs. GB - 9/18* at CAR - 9/25* vs. NYG - 10/3*	U A T FF 1 1 2 0 0 0 0 0 0 0 0 0 0 0	0 0 0 0 0 0	35 · N OPPONENT at TN - 9/11 vs. GB - 9/18 at CAR - 9/25 vs. NYG - 10/3	U A 1 0 0 0 0 0 1 0	ELS · CB T FF 1 0 0 0 0 0 1 0	FR BK 0 0 0 0 0 0 1 0	40 · KI OPPONENT at TN - 9/11 vs. GB - 9/18 at CAR - 9/25 vs. NYG - 10/3	U	BRO A	THERS T INAC INAC INAC	FF TIVE TIVE TIVE	FR	
OPPONENT at TN - 9/11* vs. GB - 9/18* at CAR - 9/25* vs. NYG - 10/3* vs. HOU 10/9	U A T FF 1 1 2 0 0 0 0 0 0 0 0 0 0 0 0 0	0 0 0 0 0 0 0 0 	35 · M OPPONENT at TN - 9/11 vs. GB - 9/18 at CAR - 9/25 vs. NVG - 10/3 vs. HOU 10/9	U A 1 0 0 0 0 0	ELS · CB T FF 1 0 0 0 0 0	FR BK 0 0 0 0 0 0 0 1 0 0 0 0 0 0 0 0 0 0 0	40 · KI OPPONENT at TN - 9/11 vs. GB - 9/18 at CAR - 9/25 vs. NVG - 10/3 vs. HOU 10/9	ENTRELL	. BRO	THERS T INAC INAC INAC INAC	FF TIVE TIVE	FR -	
OPPONENT at TN - 9/11* vs. GB - 9/18* at CAR - 9/25* vs. NYG - 10/3* vs. HOU 10/9 at PHI - 10/23	U A T FF 1 1 2 0 0 0 0 0 0 0 0 0 0 0 0 0	0 0 0 0 0 0	35 · N OPPONENT at TN - 9/11 vs. GB - 9/18 at CAR - 9/25 vs. NVG - 10/3 vs. HOU 10/9 at PHI - 10/23	### ARCUS SHERI U A 1 0 0 0 0 0 1 0 	FLS · CB T FF 1 0 0 0 0 0 1 0	FR BK 0 0 0 0 0 0 1 0	40 · KI OPPONENT at TN - 9/11 vs. GB - 9/18 at CAR - 9/25 vs. NVG - 10/3 vs. HOU 10/9 at PHI - 10/23	U	BRO A	THERS T INAC INAC INAC	FF TIVE TIVE TIVE TIVE		
OPPONENT at TN - 9/11* vs. GB - 9/18* at CAR - 9/25* vs. NYG - 10/3* vs. HOU 10/9 at PHI - 10/23 at CHI - 10/31	U A T FF 1 1 2 0 0 0 0 0 0 0 0 0 0 0 0 0	0 0 0 0 0 0 0 0 	35 · N OPPONENT at TN - 9/11 vs. GB - 9/18 at CAR - 9/25 vs. NVG - 10/3 vs. HOU 10/9 at PHI - 10/23 at CHI - 10/31	MARCUS SHERI U A 1 0 0 0 0 0 1 0	ELS · CB T FF 1 0 0 0 0 0 1 0 	FR BK 0 0 0 0 0 0 0 0 0 0 0 0 0 0 0 0 0 0	40 · KI OPPONENT at TN - 9/11 vs. GB - 9/18 at CAR - 9/25 vs. NVG - 10/3 vs. HOU 10/9 at PHI - 10/23 at CHI - 10/31	U	. BRO	THER! T INAC INAC INAC INAC	FF TIVE TIVE TIVE TIVE	-	- - -
OPPONENT at TN - 9/11* vs. GB - 9/18* at CAR - 9/25* vs. NYG - 10/3* vs. HOU 10/9 at PHI - 10/23 at CHI - 10/31 vs. DET - 11/8	U A T FF 1 1 2 0 0 0 0 0 0 0 0 0 0 0 0 0 0 0 0	0 0 0 0 0 0 0 0 	35 · N OPPONENT at TN - 9/11 vs. GB - 9/18 at CAR - 9/25 vs. NVG - 10/3 vs. HOU 10/9 at CHI - 10/23 vs. DET - 11/8	MARCUS SHERI U A 1 0 0 0 0 0 1 0	FLS · CB T FF 1 0 0 0 0 0 1 0	FR BK 0 0 0 0 0 0 0 0 0 0 0 0 0 0 0 0 0 0	40 · KI OPPONENT at TN - 9/11 vs. GB - 9/18 at CAR - 9/25 vs. NVG - 10/3 vs. HOU 10/9 at PHI - 10/23	U	. BRO	THER! T INAC INAC INAC INAC INAC	FF TIVE TIVE TIVE	- - -	- - -
OPPONENT at TN - 9/11* vs. GB - 9/18* at CAR - 9/25* vs. NYG - 10/3* vs. HOU 10/9 at PHI - 10/23 at CHI - 10/31 vs. DET - 11/8 at WAS - 11/13	U A T FF 1 1 2 0 0 0 0 0 0 0 0 0 0 0 0 0	0 0 0 0 0 0 0 0 	35 · N OPPONENT at TN - 9/11 vs. GB - 9/18 at CAR - 9/25 vs. NYG - 10/3 vs. HOU 10/9 at PHI - 10/23 vs. DET - 11/8 at WAS - 11/13	MARCUS SHERI U A 1 0 0 0 0 0 1 0	FLS · CB T FF 1 0 0 0 0 0 1 0	FR BK 0 0 0 0 0 0 1 0 0 0 1 0 0 0 0 0 0 0 0	40 · KI OPPONENT at TN - 9/11 vs. GB - 9/18 at CAR - 9/25 vs. NYG - 10/3 vs. HOU 10/9 at PHI - 10/23 at CHI - 10/31 vs. DET - 11/8 at WAS - 11/13	ENTRELL	. BRO	THER! T INAC INAC INAC INAC INAC	FF TIVE TIVE TIVE	- - -	- - -
OPPONENT at TN - 9/11* vs. GB - 9/18* at CAR - 9/25* vs. NYG - 10/3* vs. HOU 10/9 at PHI - 10/23 at CHI - 10/31 vs. DET - 11/8	U A T FF 1 1 2 0 0 0 0 0 0 0 0 0	0 0 0 0 0 0 0 0 	35 · N OPPONENT at TN - 9/11 vs. GB - 9/18 at CAR - 9/25 vs. NVG - 10/3 vs. HOU 10/9 at CHI - 10/23 vs. DET - 11/8	MARCUS SHERI U A 1 0 0 0 1 0	ELS · CB T FF 1 0 0 0 0 0 1 0	FR BK 0 0 0 0 0 0 1 0	40 · KI OPPONENT at TN - 9/11 vs. GB - 9/18 at CAR - 9/25 vs. NYG - 10/3 vs. HOU 10/9 at PHI - 10/23 vs. DET - 11/8	U	. BRO	THERS T INAC INAC INAC	FF TIVE TIVE TIVE TIVE		- - - -
OPPONENT at TN - 9/11* vs. GB - 9/18* at CAR - 9/25* vs. NYG - 10/3* vs. HOU 10/9 at PHI - 10/23 at CHI - 10/31 vs. DET - 11/8 at WAS - 11/13 vs. CAR - 11/20	U A T FF 1 1 2 0 0 0 0 0 0 0 0 0 0 0 0 0	0 0 0 0 0 0 0 0 	35 · M OPPONENT at TN - 9/11 vs. GB - 9/18 at CAR - 9/25 vs. NYG - 10/3 vs. HOU 10/9 at PHI - 10/23 at CHI - 10/31 vs. DET - 11/8 at WAS - 11/13 vs. CAR - 11/20	MARCUS SHERI U A 1 0 0 0 0 0 1 0	ELS · CB T FF 1 0 0 0 0 0 1 0	FR BK 0 0 0 0 0 0 1 0	40 · KI OPPONENT at TN - 9/11 vs. GB - 9/18 at CAR - 9/25 vs. NYG - 10/3 vs. HOU 10/9 at PHI - 10/23 at CHI - 10/31 vs. DET - 11/8 at WAS - 11/13 vs. CAR - 11/20		- - - - -	THERS T INAC INAC INAC	FF TIVE TIVE TIVE		- - - - -
OPPONENT at TN - 9/11* vs. GB - 9/18* at CAR - 9/25* vs. NYG - 10/3* vs. HOU 10/9 at PHI - 10/23 at CHI - 10/31 vs. DET - 11/8 at WAS - 11/13 vs. CAR - 11/20 at DET - 11/24	U A T FF 1 1 2 0 0 0 0 0 0 0 0 0 0 0 0 0	0 0 0 0 0 0 0 0 	35 · M OPPONENT at TN - 9/11 vs. GB - 9/18 at CAR - 9/25 vs. NYG - 10/3 vs. HOU 10/9 at PHI - 10/23 at CHI - 10/31 vs. DET - 11/8 at WAS - 11/13 vs. CAR - 11/20 at DET - 11/24	MARCUS SHERI U A 1 0 0 0 0 0 1 0	ELS · CB T FF 1 0 0 0 0 0 1 0	FR BK 0 0 0 0 0 0 1 0	40 · KI OPPONENT at TN - 9/11 vs. GB - 9/18 at CAR - 9/25 vs. NYG - 10/3 vs. HOU 10/9 at PHI - 10/23 at CHI - 10/31 vs. DET - 11/8 at WAS - 11/13 vs. CAR - 11/20 at DET - 11/24		- - - - -	THERS T INAC INAC INAC	FF TIVE TIVE TIVE		
OPPONENT at TN - 9/11* vs. GB - 9/18* at CAR - 9/25* vs. NYG - 10/3* vs. HOU 10/9 at PHI - 10/23 at CHI - 10/31 vs. DET - 11/8 at WAS - 11/13 vs. CAR - 11/20 at DET - 11/24 vs. DAL - 12/11 vs. IND - 12/18	U A T FF 1 1 2 0 0 0 0 0 0 0 0 0 0 0 0 0	0 0 0 0 0 0 	35 · N OPPONENT at TN - 9/11 vs. GB - 9/18 at CAR - 9/25 vs. NYG - 10/3 vs. HOU 10/9 at PHI - 10/23 at CHI - 10/31 vs. DET - 11/8 at WAS - 11/13 vs. CAR - 11/20 at DET - 11/24 vs. DAL - 12/1 at JAX - 12/11 vs. IND - 12/18	MARCUS SHERI U A 1 0 0 0 0 0 1 0	FELS - CB T FF 1 0 0 0 0 1 0 0	FR BK 0 0 0 0 0 0 1 0	40 · KI OPPONENT at TN - 9/11 vs. GB - 9/18 at CAR - 9/25 vs. NYG - 10/3 vs. HOU 10/9 at PHI - 10/23 at CHI - 10/31 vs. DET - 11/8 at WAS - 11/13 vs. CAR - 11/20 at DET - 11/24 vs. DAL - 12/1 at JAX - 12/11 vs. IND - 12/18			THER! T INAC INAC INAC	FF TIVE TIVE TIVE		
OPPONENT at TN - 9/11* vs. GB - 9/18* at CAR - 9/25* vs. NYG - 10/3* vs. HOU 10/9 at PHI - 10/23 at CHI - 10/31 vs. DET - 11/8 at WAS - 11/13 vs. CAR - 11/20 at DET - 12/11 at JAX - 12/11	U A T FF 1 1 2 0 0 0 0 0 0 0 0 0 0 0 0 0	0 0 0 0 0 0 	35 · N OPPONENT at TN - 9/11 vs. GB - 9/18 at CAR - 9/25 vs. NVG - 10/3 vs. HOU 10/9 at PHI - 10/31 vs. DET - 11/8 at WAS - 11/13 vs. CAR - 11/20 at DET - 11/24 vs. DAL - 12/1 at JAX - 12/11	MARCUS SHERI U A 1 0 0 0 1 0 -	ELS · CB T FF 1 0 0 0 0 0 1 0	FR BK 0 0 0 0 0 0 1 0	40 · KI OPPONENT at TN - 9/11 vs. GB - 9/18 at CAR - 9/25 vs. NYG - 10/3 vs. HOU 10/9 at CHI - 10/31 vs. DET - 11/8 at WAS - 11/13 vs. CAR - 11/20 at DET - 11/24 vs. DAL - 12/1 at JAX - 12/11			THER! T INAC INAC INAC INAC	FF TIVE TIVE TIVE		
OPPONENT at TN - 9/11* vs. GB - 9/18* at CAR - 9/25* vs. NYG - 10/3* vs. HOU 10/9 at PHI - 10/23 at CHI - 10/31 vs. DET - 11/8 at WAS - 11/13 vs. CAR - 11/20 at DET - 11/24 vs. DAL - 12/11 vs. IND - 12/18	U A T FF 1 1 2 0 0 0 0 0 0 0 0 0	0 0 0 0 0 0 0 0 	35 · N OPPONENT at TN - 9/11 vs. GB - 9/18 at CAR - 9/25 vs. NYG - 10/3 vs. HOU 10/9 at PHI - 10/23 at CHI - 10/31 vs. DET - 11/8 at WAS - 11/13 vs. CAR - 11/20 at DET - 11/24 vs. DAL - 12/1 at JAX - 12/11 vs. IND - 12/18	MARCUS SHERI U A 1 0 0 0 1 0	FLS · CB T FF 1 0 0 0 0 0 1 0	FR BK 0 0 0 0 0 0 1 0	40 · KI OPPONENT at TN - 9/11 vs. GB - 9/18 at CAR - 9/25 vs. NYG - 10/3 vs. HOU 10/9 at PHI - 10/23 at CHI - 10/31 vs. DET - 11/8 at WAS - 11/13 vs. CAR - 11/20 at DET - 11/24 vs. DAL - 12/1 at JAX - 12/11 vs. IND - 12/18			THER! T INAC INAC INAC	FF TIVE TIVE TIVE TIVE		
OPPONENT at TN - 9/11* vs. GB - 9/18* at CAR - 9/25* vs. NYG - 10/3* vs. HOU 10/9 at PHI - 10/23 at CHI - 10/31 vs. DET - 11/8 at WAS - 11/13 vs. CAR - 11/20 at DET - 11/24 vs. DAL - 12/1 at JAX - 12/11 vs. IND - 12/18 at GB - 12/24	U A T FF 1 1 2 0 0 0 0 0 0 0 0 0	0 0 0 0 0 0 0 0 	35 · M OPPONENT at TN - 9/11 vs. GB - 9/18 at CAR - 9/25 vs. NYG - 10/3 vs. HOU 10/9 at PHI - 10/23 at CHI - 10/31 vs. DET - 11/8 at WAS - 11/13 vs. CAR - 11/20 at DET - 11/24 vs. DAL - 12/1 at JAX - 12/11 vs. IND - 12/18 at GB - 12/24	MARCUS SHERI U A 1 0 0 0 0 0 1 0	ELS · CB T FF 1 0 0 0 0 1 0	FR BK 0 0 0 0 0 0 1 0	40 · KI OPPONENT at TN - 9/11 vs. GB - 9/18 at CAR - 9/25 vs. NYG - 10/3 vs. HOU 10/9 at PHI - 10/23 at CHI - 10/31 vs. DET - 11/8 at WAS - 11/13 vs. CAR - 11/20 at DET - 11/24 vs. DAL - 12/1 at JAX - 12/11 vs. IND - 12/18 at GB - 12/24			THERS T INAC INAC INAC	FF TIVE TIVE TIVE TIVE		
OPPONENT at TN - 9/11* vs. GB - 9/18* at CAR - 9/25* vs. NYG - 10/3* vs. HOU 10/9 at PHI - 10/23 at CHI - 10/31 vs. DET - 11/8 at WAS - 11/13 vs. CAR - 11/20 at DET - 11/24 vs. DAL - 12/1 at JAX - 12/11 vs. IND - 12/18 at GB - 12/24 vs. CHI - 1/1/17 2016 TOTALS	U A T FF 1 1 2 0 0 0 0 0 0 0 0 0 0 0 0 0 1 1 2 0	0 0 0 0 0 0 0 0 	35 · N OPPONENT at TN - 9/11 vs. GB - 9/18 at CAR - 9/25 vs. NVG - 10/3 vs. HOU 10/9 at PHI - 10/31 vs. DET - 11/8 at WAS - 11/13 vs. CAR - 11/20 at DET - 11/24 vs. DAL - 12/1 at JAX - 12/11 vs. IND - 12/18 at GB - 12/24 vs. CHI - 1/1/17 2016 TOTALS	MARCUS SHERI U A 1 0 0 0 1 0	FLS · CB T FF 1 0 0 0 0 0 1 0	FR BK 0 0 0 0 0 0 1 0	40 · KI OPPONENT at TN - 9/11 vs. GB - 9/18 at CAR - 9/25 vs. NYG - 10/3 vs. HOU 10/9 at PHI - 10/23 at CHI - 10/31 vs. DET - 11/8 at WAS - 11/13 vs. CAR - 11/20 at DET - 11/24 vs. DAL - 12/1 at JAX - 12/11 vs. IND - 12/18 at GB - 12/24 vs. CHI - 1/1/17		0	TTHERS: T INAC INAC INAC INAC INAC INAC INAC INAC	FF TIVE FF TIVE TIVE - - - - - - - - - - -		
OPPONENT at TN - 9/11* vs. GB - 9/18* at CAR - 9/25* vs. NYG - 10/3* vs. HOU 10/9 at PHI - 10/23 at CHI - 10/31 vs. DET - 11/8 at WAS - 11/13 vs. CAR - 11/20 at DET - 11/24 vs. DAL - 12/1 at JAX - 12/11 vs. IND - 12/18 at GB - 12/24 vs. CHI - 1/1/17 2016 TOTALS	U A T FF 1 1 2 0 0 0 0 0 0 0 0 0	0 0 0 0 0 0 	35 · N OPPONENT at TN - 9/11 vs. GB - 9/18 at CAR - 9/25 vs. NVG - 10/3 vs. HOU 10/9 at PHI - 10/23 vs. DET - 11/8 at WAS - 11/13 vs. CAR - 11/20 at DET - 11/24 vs. DAL - 12/1 at JAX - 12/11 vs. IND - 12/18 at GB - 12/24 vs. CHI - 1/1/17 2016 TOTALS	MARCUS SHERI U A 1 0 0 0 0 0 1 0	ELS · CB T FF 1 0 0 0 0 0 1 0 2 0	FR BK 0 0 0 0 0 0 1 0 1 0	40 · KI OPPONENT at TN - 9/11 vs. GB - 9/18 at CAR - 9/25 vs. NVG - 10/3 vs. HOU 10/9 at PHI - 10/23 at CHI - 10/31 vs. DET - 11/8 at WAS - 11/13 vs. CAR - 11/20 at DET - 11/24 vs. DAL - 12/1 at JAX - 12/11 vs. IND - 12/18 at GB - 12/24 vs. CHI - 1/1/17 2016 TOTALS			TTHERS: T INAC INAC INAC INAC INAC INAC INAC INAC	FF FF TIVE TIVE TIVE 0	- - - - - - - - - - 0	- - - - - - - - - - - - - - - - - - -
34 OPPONENT at TN - 9/11* vs. GB - 9/18* at CAR - 9/25* vs. NYG - 10/3* vs. HOU 10/9 at PHI - 10/23 at CHI - 10/31 vs. DET - 11/8 at WAS - 11/13 vs. CAR - 11/20 at DET - 11/24 vs. DAL - 12/11 vs. IND - 12/18 at GB - 12/24 vs. CHI - 1/1/17 2016 TOTALS	U A T FF 1 1 2 0 0 0 0 0 0 0 0 0 1 1 2 0 I ANTHONY HARRIS - S U A T FF	0 0 0 0 0 0 0 0 	35 · N OPPONENT at TN - 9/11 vs. GB - 9/18 at CAR - 9/25 vs. NYG - 10/3 vs. HOU 10/9 at PHI - 10/23 at CHI - 10/31 vs. DET - 11/8 at WAS - 11/13 vs. CAR - 11/20 at DET - 11/24 vs. DAL - 12/1 at JAX - 12/11 vs. IND - 12/18 at GB - 12/24 vs. CHI - 1/1/17 2016 TOTALS	MARCUS SHERI U A 1 0 0 0 0 0 1 0	ELS · CB T FF 1 0 0 0 0 1 0 0	FR BK 0 0 0 0 0 0 1 0 1 0 FR BK	40 · KI OPPONENT at TN - 9/11 vs. GB - 9/18 at CAR - 9/25 vs. NYG - 10/3 vs. HOU 10/9 at PHI - 10/23 at CHI - 10/31 vs. DET - 11/8 at WAS - 11/13 vs. CAR - 11/20 at DET - 11/24 vs. DAL - 12/1 at JAX - 12/11 vs. IND - 12/18 at GB - 12/24 vs. CHI - 1/1/17 2016 TOTALS	ENTRELL U		THERS T INAC INAC INAC T 0	FF	- - - - - - - - - - - - - - - - - - -	
OPPONENT at TN - 9/11* vs. GB - 9/18* at CAR - 9/25* vs. NYG - 10/3* vs. HOU 10/9 at PHI - 10/23 at CHI - 10/31 vs. DET - 11/8 at WAS - 11/13 vs. CAR - 11/24 vs. DAL - 12/1 at JAX - 12/11 vs. IND - 12/18 at GB - 12/24 vs. CHI - 1/1/17 2016 TOTALS	U A T FF 1 1 2 0 0 0 0 0 0 0 0 0 0 0 0 0 0	0 0 0 0 0 0 -	35 · N OPPONENT at TN - 9/11 vs. GB - 9/18 at CAR - 9/25 vs. NYG - 10/3 vs. HOU 10/9 at PHI - 10/23 at CHI - 10/31 vs. DET - 11/8 at WAS - 11/13 vs. CAR - 11/20 at DET - 11/24 vs. DAL - 12/1 at JAX - 12/11 vs. IND - 12/18 at GB - 12/24 vs. CHI - 1/1/17 2016 TOTALS	MARCUS SHERI U A 1 0 0 0 0 0 1 0	ELS · CB T FF 1 0 0 0 0 1 0 2 2 0 A · RB T FF 0 0	FR BK 0 0 0 0 0 0 1 0 1 0 FR BK 0 0	40 · KI OPPONENT at TN - 9/11 vs. GB - 9/18 at CAR - 9/25 vs. NYG - 10/3 vs. HOU 10/9 at PHI - 10/23 at CHI - 10/31 vs. DET - 11/8 at WAS - 11/13 vs. CAR - 11/20 at DET - 11/24 vs. DAL - 12/1 at JAX - 12/11 vs. IND - 12/18 at GB - 12/24 vs. CHI - 1/1/17 2016 TOTALS		0	THERS: T INAC INAC INAC INAC 0 MOTT T	SS-LB FF FF TIVE TIVE TIVE 0 LS FF	- - - - - - - - - - - - - - - - - -	
OPPONENT at TN - 9/11* vs. GB - 9/18* at CAR - 9/25* vs. NYG - 10/3* vs. HOU 10/9 at PHI - 10/23 at CHI - 10/31 vs. DET - 11/8 at WAS - 11/13 vs. CAR - 11/20 at DET - 11/24 vs. DAL - 12/1 at JAX - 12/11 vs. IND - 12/18 at GB - 12/24 vs. CHI - 1/1/17 2016 TOTALS	U A T FF 1 1 2 0 0 0 0 0 0 0 0 0 0	0 0 0 0 0 0 	35 · N OPPONENT at TN - 9/11 vs. GB - 9/18 at CAR - 9/25 vs. NYG - 10/3 vs. HOU 10/9 at PHI - 10/23 at CHI - 10/31 vs. DET - 11/8 at WAS - 11/13 vs. CAR - 11/24 vs. CAR - 11/24 vs. DAL - 12/1 at JAX - 12/11 vs. IND - 12/18 at GB - 12/24 vs. CHI - 1/1/17 2016 TOTALS	ARCUS SHERI	ELS · CB T FF 0 0 0 0 0 1 0 2 0 A · RB T FF 0 0 0 0	FR BK 0 0 0 0 0 0 1 0 1 0 FR BK 0 0 0 0	40 · KI OPPONENT at TN - 9/11 vs. GB - 9/18 at CAR - 9/25 vs. NYG - 10/3 vs. HOU 10/9 at CHI - 10/31 vs. DET - 11/8 at WAS - 11/13 vs. CAR - 11/20 at DET - 11/20 vs. DAL - 12/1 at JAX - 12/11 vs. IND - 12/18 at GB - 12/24 vs. CHI - 1/1/17 2016 TOTALS 47 · I OPPONENT at TN - 9/11 vs. GB - 9/18			THER! T INAC INAC INAC INAC 0	S - LB FF FF FF FF FF FF FF		- - - - - - - - - - 0
OPPONENT at TN - 9/11* vs. GB - 9/18* at CAR - 9/25* vs. NYG - 10/3* vs. HOU 10/9 at PHI - 10/23 at CHI - 10/31 vs. DET - 11/8 at WAS - 11/13 vs. CAR - 11/20 at DET - 11/24 vs. DAL - 12/11 vs. IND - 12/18 at GB - 12/24 vs. CHI - 1/1/17 2016 TOTALS 41 OPPONENT at TN - 9/11 vs. GB - 9/18 at CAR - 9/25	U A T FF 1 1 2 0 0 0 0 0 0 0 0 0	0 0 0 0 0 0 	35 · N OPPONENT at TN - 9/11 vs. GB - 9/18 at CAR - 9/25 vs. NVG - 10/3 vs. HOU 10/9 at PHI - 10/23 at CHI - 10/31 vs. DET - 11/8 at WAS - 11/13 vs. CAR - 11/20 at DET - 11/24 vs. DAL - 12/1 at JAX - 12/11 vs. IND - 12/18 at GB - 12/24 vs. CHI - 1/1/17 2016 TOTALS 44 OPPONENT at TN - 9/11 vs. GB - 9/18 at CAR - 9/25*	ARCUS SHERI	ELS · CB T FF 1 0 0 0 0 0 1 0 2 0 A · RB T FF 0 0 0 0 0 0	FR BK 0 0 0 0 0 0 1 0 1 0 FR BK 0 0 0 0 0 0 0 0	40 · KI OPPONENT at TN - 9/11 vs. GB - 9/18 at CAR - 9/25 vs. NYG - 10/3 vs. HOU 10/9 at PHI - 10/23 at CHI - 10/31 vs. DET - 11/8 at WAS - 11/13 vs. CAR - 11/20 at DET - 11/24 vs. DAL - 12/1 at JAX - 12/11 vs. IND - 12/18 at GB - 12/24 vs. CHI - 1/1/17 2016 TOTALS 47 · I OPPONENT at TN - 9/11 vs. GB - 9/18 at CAR - 9/25			TTHERS: T INAC INAC INAC INAC INAC INAC INAC INAC	FF CO		
340 OPPONENT at TN - 9/11* vs. GB - 9/18* at CAR - 9/25* vs. NYG - 10/3* vs. HOU 10/9 at PHI - 10/23 at CHI - 10/31 vs. DET - 11/8 at WAS - 11/13 vs. CAR - 11/20 at DET - 11/24 vs. DAL - 12/1 at JAX - 12/11 vs. IND - 12/18 at GB - 12/24 vs. CHI - 1/1/17 2016 TOTALS 41 OPPONENT at TN - 9/11 vs. GB - 9/18 at CAR - 9/25 vs. NYG - 10/3	U A T FF 1 1 2 0 0 0 0 0 0 0 0 0 0	0 0 0 0 0 0 	35 · N OPPONENT at TN - 9/11 vs. GB - 9/18 at CAR - 9/25 vs. NYG - 10/3 vs. HOU 10/9 at PHI - 10/23 at CHI - 10/31 vs. DET - 11/8 at WAS - 11/13 vs. CAR - 11/20 at DET - 11/24 vs. DAL - 12/1 at JAX - 12/11 vs. IND - 12/18 at GB - 12/24 vs. CHI - 1/1/17 2016 TOTALS 44 OPPONENT at TN - 9/11 vs. GB - 9/18 at CAR - 9/25* vs. NYG - 10/3	ARCUS SHERI	ELS · CB T FF 0 0 0 0 0 1 0 2 0 A · RB T FF 0 0 0 0	FR BK 0 0 0 0 1 0 1 0 FR BK 0 0 0 0 0 0 0 0 0 0 0 0 0 0 0 0 0 0 0	40 · KI OPPONENT at TN - 9/11 vs. GB - 9/18 at CAR - 9/25 vs. NVG - 10/3 vs. HOU 10/9 at PHI - 10/23 at CHI - 10/31 vs. DET - 11/8 at WAS - 11/13 vs. CAR - 11/20 at DET - 11/24 vs. DAL - 12/1 at JAX - 12/11 vs. IND - 12/18 at GB - 12/24 vs. CHI - 1/1/17 2016 TOTALS 47 · I OPPONENT at TN - 9/11 vs. GB - 9/18 at CAR - 9/25 vs. NYG - 10/3			THER! T INAC INAC INAC INAC 0	S - LB FF FF FF FF FF FF FF		- - - - - - - - - - 0
340 OPPONENT at TN - 9/11* vs. GB - 9/18* at CAR - 9/25* vs. NYG - 10/3* vs. HOU 10/9 at PHI - 10/23 at CHI - 10/31 vs. DET - 11/8 at WAS - 11/13 vs. CAR - 11/20 at DET - 11/24 vs. DAL - 12/1 at JAX - 12/11 vs. IND - 12/18 at GB - 12/24 vs. CHI - 1/1/17 2016 TOTALS 41 OPPONENT at TN - 9/11 vs. GB - 9/18 at CAR - 9/25 vs. NYG - 10/3 vs. HOU 10/9	U A T FF 1 1 2 0 0 0 0 0 0 0 0 0	0 0 0 0 0 0 0 0 0 0 0 0 0 0 0 0 0 0 0	35 · N OPPONENT at TN - 9/11 vs. GB - 9/18 at CAR - 9/25 vs. NYG - 10/3 vs. HOU 10/9 at PHI - 10/23 at CHI - 10/31 vs. DET - 11/8 at WAS - 11/13 vs. CAR - 11/20 at DET - 11/24 vs. DAL - 12/1 at JAX - 12/11 vs. IND - 12/18 at GB - 12/24 vs. CHI - 1/1/17 2016 TOTALS 44 OPPONENT at TN - 9/11 vs. GB - 9/18 at CAR - 9/25* vs. NYG - 10/3 vs. HOU 10/9	MARCUS SHERI U A 1 0 0 0 0 0 1 0	ELS · CB T FF 1 0 0 0 0 0 1 0 2 0 A · RB T FF 0 0 0 0 0 0 0 0 0 0	FR BK 0 0 0 0 1 0 1 0 FR BK 0 0 0 0 0 0 0 0 0 0	40 · KI OPPONENT at TN - 9/11 vs. GB - 9/18 at CAR - 9/25 vs. NYG - 10/3 vs. HOU 10/9 at PHI - 10/23 at CHI - 10/31 vs. DET - 11/8 at WAS - 11/13 vs. CAR - 11/20 at DET - 11/24 vs. DAL - 12/1 at JAX - 12/11 vs. IND - 12/18 at GB - 12/24 vs. CHI - 1/1/17 2016 TOTALS 47 · I OPPONENT at TN - 9/11 vs. GB - 9/18 at CAR - 9/25 vs. NYG - 10/3 vs. HOU 10/9			THERS T INAC INAC INAC INAC INAC INAC INAC INAC	5 · LB FF FF TIVE TIVE	0 0 FR 0 0 0 0 0	
340 OPPONENT at TN - 9/11* vs. GB - 9/18* at CAR - 9/25* vs. NYG - 10/3* vs. HOU 10/9 at PHI - 10/23 at CHI - 10/31 vs. DET - 11/8 at WAS - 11/13 vs. CAR - 11/20 at DET - 11/24 vs. DAL - 12/1 at JAX - 12/11 vs. IND - 12/18 at GB - 12/24 vs. CHI - 1/1/17 2016 TOTALS 41 OPPONENT at TN - 9/11 vs. GB - 9/18 at CAR - 9/25 vs. NYG - 10/3	U A T FF 1 1 2 0 0 0 0 0 0 0 0 0 - 1 1 2 0 1 1 2 0 1 1 2 0 1 1 2 0 1 1 1 2 0 1 ANTHONY HARRIS - S U A T FF 0 1 1 0 0 1 0 1 0 2 0 2 0 0 0 0 0	0 0 0 0 0 0 0 0 0 0 0 0 0 0 0 0 0 0 0	35 · N OPPONENT at TN - 9/11 vs. GB - 9/18 at CAR - 9/25 vs. NYG - 10/3 vs. HOU 10/9 at PHI - 10/23 at CHI - 10/31 vs. DET - 11/8 at WAS - 11/13 vs. CAR - 11/20 at DET - 11/24 vs. DAL - 12/1 at JAX - 12/11 vs. IND - 12/18 at GB - 12/24 vs. CHI - 1/1/17 2016 TOTALS 44 OPPONENT at TN - 9/11 vs. GB - 9/18 at CAR - 9/25* vs. NYG - 10/3	MARCUS SHERI U A 1 0 0 0 0 0 1 0	ELS · CB T FF 1 0 0 0 0 1 0 2 0 A · RB T FF 0 0 0 0 0 0 0 0 0 0 0 0 0 0 0 0 0 0	FR BK 0 0 0 0 0 0 1 0 1 0 FR BK 0 0 0 0 0 0 0 0 0 0	40 · KI OPPONENT at TN - 9/11 vs. GB - 9/18 at CAR - 9/25 vs. NVG - 10/3 vs. HOU 10/9 at PHI - 10/23 at CHI - 10/31 vs. DET - 11/8 at WAS - 11/13 vs. CAR - 11/20 at DET - 11/24 vs. DAL - 12/1 at JAX - 12/11 vs. IND - 12/18 at GB - 12/24 vs. CHI - 1/1/17 2016 TOTALS 47 · I OPPONENT at TN - 9/11 vs. GB - 9/18 at CAR - 9/25 vs. NYG - 10/3	ENTRELLE U		THERS T INAC INAC INAC INAC INAC INAC INAC INAC	S-LB FF FF TIVE TIVE TIVE 0 VLS FF 0 0 0		
OPPONENT at TN - 9/11* vs. GB - 9/18* at CAR - 9/25* vs. NYG - 10/3* vs. HOU 10/9 at PHI - 10/23 at CHI - 10/31 vs. DET - 11/8 at WAS - 11/13 vs. CAR - 11/20 at DET - 11/20 at DET - 11/24 vs. DAL - 12/11 vs. IND - 12/18 at GB - 12/24 vs. CHI - 1/1/17 2016 TOTALS 41 OPPONENT at TN - 9/11 vs. GB - 9/18 at CAR - 9/25 vs. NYG - 10/3 vs. HOU 10/9 at PHI - 10/23 at CHI - 10/31	U A T FF 1 1 2 0 0 0 0 0 0 0 0 0	0 0 0 0 0 0 0 0	35 · N OPPONENT at TN - 9/11 vs. GB - 9/18 at CAR - 9/25 vs. NYG - 10/3 vs. HOU 10/9 at PHI - 10/23 at CHI - 10/31 vs. DET - 11/8 at WAS - 11/13 vs. CAR - 11/20 at DET - 11/20 at DET - 11/20 vs. DAL - 12/1 at JAX - 12/11 vs. IND - 12/18 at GB - 12/24 vs. CHI - 1/1/17 2016 TOTALS 44 OPPONENT at TN - 9/11 vs. GB - 9/18 at CAR - 9/25* vs. NYG - 10/3 vs. HOU 10/9 at PHI - 10/23 at CHI - 10/31	### ARCUS SHERI U A 1 0 0 0 0 0 1 0 2 0 * MATT ASIAT/ U A 0 0 0 0 0 0 0 0 0 0	T FF 1 0 0 0 0 0 1 0	FR BK 0 0 0 0 0 0 1 0 1 0 FR BK 0 0 0 0 0 0 0 0 0 0 0 0 0 0	40 · KI OPPONENT at TN - 9/11 vs. GB - 9/18 at CAR - 9/25 vs. NYG - 10/3 vs. HOU 10/9 at CHI - 10/31 vs. DET - 11/8 at WAS - 11/13 vs. CAR - 11/20 at DET - 11/20 at JAX - 12/1 vs. IND - 12/18 at GB - 12/24 vs. CHI - 1/1/17 2016 TOTALS 47 · I OPPONENT at TN - 9/11 vs. GB - 9/18 at CAR - 9/25 vs. NYG - 10/3 vs. HOU 10/9 at PHI - 10/23 at CHI - 10/31	ENTRELL U		THER! T INAC INAC INAC 0 MOTT T 0 0	5 · LB FF	0 0 0 0	
OPPONENT at TN - 9/11* vs. GB - 9/18* at CAR - 9/25* vs. NYG - 10/3* vs. HOU 10/9 at PHI - 10/23 at CHI - 10/31 vs. DET - 11/8 at WAS - 11/13 vs. CAR - 11/20 at DET - 11/24 vs. DAL - 12/1 at JAX - 12/11 vs. IND - 12/18 at GB - 12/24 vs. CHI - 1/1/17 2016 TOTALS 41 OPPONENT at TN - 9/11 vs. GB - 9/18 at CAR - 9/25 vs. NYG - 10/3 vs. HOU 10/9 at PHI - 10/23	U A T FF 1 1 2 0 0 0 0 0 0 0 0 0 1 1 2 0 I ANTHONY HARRIS - S U A T FF 0 1 1 0 1 0 1 0 2 0 2 0 0 0 0 0	0 0 0 0 0 0 0 0 -	35 · N OPPONENT at TN - 9/11 vs. GB - 9/18 at CAR - 9/25 vs. NYG - 10/3 vs. HOU 10/9 at PHI - 10/23 at CHI - 10/31 vs. DET - 11/8 at WAS - 11/13 vs. CAR - 11/24 vs. DAL - 12/1 at JAX - 12/11 vs. IND - 12/18 at GB - 12/24 vs. CHI - 1/1/17 2016 TOTALS 44 OPPONENT at TN - 9/11 vs. GB - 9/18 at CAR - 9/25* vs. NYG - 10/3 vs. HOU 10/9 at PHI - 10/23	### ARCUS SHERI U A 1 0 0 0 0 0 1 0	ELS · CB T FF 0 0 0 0 1 0	FR BK 0 0 0 0 0 0 1 0 1 0 FR BK 0 0 0 0 0 0 0 0 0 0 0 0 0 0 0 0	40 · KI OPPONENT at TN - 9/11 vs. GB - 9/18 at CAR - 9/25 vs. NYG - 10/3 vs. HOU 10/9 at PHI - 10/23 at CHI - 10/31 vs. DET - 11/8 at WAS - 11/13 vs. CAR - 11/20 at DET - 11/24 vs. DAL - 12/1 at JAX - 12/11 vs. IND - 12/18 at GB - 12/24 vs. CHI - 1/1/17 2016 TOTALS 47 · I OPPONENT at TN - 9/11 vs. GB - 9/18 at CAR - 9/25 vs. NYG - 10/3 vs. HOU 10/9 at PHI - 10/23	ENTRELL U		THER: T INAC INAC INAC INAC INAC INAC INAC INAC	5 · LB FF FF TIVE TIVE TIVE	0 0 0 0	
OPPONENT at TN - 9/11* vs. GB - 9/18* at CAR - 9/25* vs. NYG - 10/3* vs. HOU 10/9 at PHI - 10/23 at CHI - 10/31 vs. DET - 11/8 at WAS - 11/13 vs. CAR - 11/20 at DET - 11/24 vs. DAL - 12/11 vs. IND - 12/18 at GB - 12/24 vs. CHI - 1/1/17 2016 TOTALS 41 OPPONENT at TN - 9/11 vs. GB - 9/18 at CAR - 9/25 vs. NYG - 10/3 vs. HOU 10/9 at PHI - 10/23 at CHI - 10/31 vs. DET - 11/8	U A T FF 1 1 2 0 0 0 0 0 0 0 0 0	0 0 0 0 0 0 0 0 0 0 0 0 0 0 0 0 0 0 0	35 · N OPPONENT at TN - 9/11 vs. GB - 9/18 at CAR - 9/25 vs. NYG - 10/3 vs. HOU 10/9 at PHI - 10/23 at CHI - 10/31 vs. DET - 11/8 at WAS - 11/13 vs. CAR - 11/20 at DET - 11/24 vs. DAL - 12/1 at JAX - 12/11 vs. IND - 12/18 at GB - 12/24 vs. CHI - 1/1/17 2016 TOTALS 44 OPPONENT at TN - 9/11 vs. GB - 9/18 at CAR - 9/25* vs. NYG - 10/3 vs. HOU 10/9 at PHI - 10/23 at CHI - 10/31 vs. DET - 11/8 at WAS - 11/18	MARCUS SHERI U A 1 0 0 0 0 0 1 0 2 0 MATT ASIAT/ U A 0 0 0 0 0 0 0 0 2 0	ELS · CB T FF 1 0 0 0 0 0 1 0 2 0 0 A · RB T FF 0 0 0 0 0 0 0 0 0 0 0 0 0 0 0 0 0 0	FR BK 0 0 0 0 0 0 1 0 1 0 FR BK 0 0 0 0 0 0 0 0 0 0 0 0 0 0 0 0 0 0	40 · KI OPPONENT at TN - 9/11 vs. GB - 9/18 at CAR - 9/25 vs. NYG - 10/3 vs. HOU 10/9 at PHI - 10/23 at CHI - 10/31 vs. DET - 11/8 at WAS - 11/13 vs. CAR - 11/20 at DET - 11/24 vs. DAL - 12/1 at JAX - 12/11 vs. IND - 12/18 at GB - 12/24 vs. CHI - 1/1/17 2016 TOTALS 47 · I OPPONENT at TN - 9/11 vs. GB - 9/18 at CAR - 9/25 vs. NYG - 10/3 vs. HOU 10/9 at PHI - 10/23 at CHI - 10/31 vs. DET - 11/8 at WAS - 11/13	ENTRELLE U		THER: T INAC INAC INAC INAC INAC INAC INAC INAC	5 · LB FF FF TIVE TIVE TIVE	0 0 0 0	
340 OPPONENT at TN - 9/11* vs. GB - 9/18* at CAR - 9/25* vs. NYG - 10/3* vs. HOU 10/9 at PHI - 10/23 at CHI - 10/31 vs. DET - 11/8 at WAS - 11/13 vs. CAR - 11/20 at DET - 11/24 vs. DAL - 12/1 at JAX - 12/11 vs. IND - 12/18 at GB - 12/24 vs. CHI - 1/1/17 2016 TOTALS 41 OPPONENT at TN - 9/11 vs. GB - 9/18 at CAR - 9/25 vs. NYG - 10/3 vs. HOU 10/9 at PHI - 10/23 at CHI - 10/31 vs. DET - 11/8 at WAS - 11/18	U A T FF 1 1 2 0 0 0 0 0 0 0 0 0 1 1 2 0 1 1 2 0 1 1 2 0 1 1 2 0 1 1 1 0 1 0 1 0 2 0 2 0 0 0 0 0 1 0 1 0 2 0 2 0 0 0 0 0	0 0 0 0 0 0 0 0 0 0 0 0 0 0 0 0 0 0 0	35 · N OPPONENT at TN - 9/11 vs. GB - 9/18 at CAR - 9/25 vs. NYG - 10/3 vs. HOU 10/9 at PHI - 10/23 at CHI - 10/31 vs. DET - 11/8 at WAS - 11/13 vs. CAR - 11/20 at DET - 11/24 vs. DAL - 12/1 at JAX - 12/11 vs. IND - 12/18 at GB - 12/24 vs. CHI - 1/1/17 2016 TOTALS 44 OPPONENT at TN - 9/11 vs. GB - 9/18 at CAR - 9/25* vs. NYG - 10/3 vs. HOU 10/9 at PHI - 10/23 vs. DET - 11/8	MARCUS SHERI U A 1 0 0 0 0 0 1 0 2 0 MATT ASIAT/ U A 0 0 0 0 0 0 0 0 0 0	ELS · CB T FF 1 0 0 0 0 0 1 0 2 0 0 A · RB T FF 0 0 0 0 0 0 0 0 0 0 0 0 0 0 0 0 0 0	FR BK 0 0 0 0 1 0 1 0 FR BK 0 0 0 0 0 0 0 0 0 0 0 0 0 0 0 0	40 · KI OPPONENT at TN - 9/11 vs. GB - 9/18 at CAR - 9/25 vs. NYG - 10/3 vs. HOU 10/9 at PHI - 10/23 at CHI - 10/31 vs. DET - 11/8 at WAS - 11/13 vs. CAR - 11/20 at DET - 11/24 vs. DAL - 12/1 at JAX - 12/11 vs. IND - 12/18 at GB - 12/24 vs. CHI - 1/1/17 2016 TOTALS 47 · I OPPONENT at TN - 9/11 vs. GB - 9/18 at CAR - 9/25 vs. NYG - 10/3 vs. HOU 10/9 at CHI - 10/31 vs. DET - 11/8	ENTRELLE U		THER! T INAC INAC INAC INAC INAC INAC INAC INAC	5 · LB FF		
340 OPPONENT at TN - 9/11* vs. GB - 9/18* at CAR - 9/25* vs. NYG - 10/3* vs. HOU 10/9 at PHI - 10/23 at CHI - 10/31 vs. DET - 11/8 at WAS - 11/13 vs. CAR - 11/20 at DET - 11/24 vs. DAL - 12/1 at JAX - 12/11 vs. IND - 12/18 at GB - 12/24 vs. CHI - 1/1/17 2016 TOTALS 41 OPPONENT at TN - 9/11 vs. GB - 9/18 at CAR - 9/25 vs. NYG - 10/3 vs. HOU 10/9 at PHI - 10/23 at CHI - 10/11 vs. DET - 11/8 at WAS - 11/13 vs. CAR - 11/20	U A T FF 1 1 2 0 0 0 0 0 0 0 0 0 1 1 2 0 I ANTHONY HARRIS - S U A T FF 0 1 1 0 0 1 0 1 0 2 0 2 0 0 0 0 0	0 0 0 0 0 0 0 0 0 0 0 0 0 0 0 0 0 0 0	35 · N OPPONENT at TN - 9/11 vs. GB - 9/18 at CAR - 9/25 vs. NYG - 10/3 vs. HOU 10/9 at PHI - 10/23 at CHI - 10/31 vs. DET - 11/20 at DET - 11/20 at DET - 11/24 vs. DAL - 12/1 at JAX - 12/11 vs. IND - 12/18 at GB - 12/24 vs. CHI - 1/1/17 2016 TOTALS 44 OPPONENT at TN - 9/11 vs. GB - 9/18 at CAR - 9/25* vs. NYG - 10/3 vs. HOU 10/9 at PHI - 10/31 vs. DET - 11/8 at WAS - 11/13 vs. CAR - 11/13 vs. CAR - 11/13	MARCUS SHERI U A 1 0 0 0 0 0 1 0 2 0 MATT ASIAT/ U A 0 0 0 0 0 0 0 0 0 0	ELS - CB T FF 1 0 0 0 0 0 1 0 2 0 0 A - RB T FF 0 0 0 0 0 0 0 0 0 0 0 0 0 0 0 0 0 0	FR BK 0 0 0 0 1 0 1 0 FR BK 0 0 0 0 0 0 0 0 0 0 0 0 0 0 0 0 0 0 0	40 · KI OPPONENT at TN - 9/11 vs. GB - 9/18 at CAR - 9/25 vs. NYG - 10/3 vs. HOU 10/9 at PHI - 10/23 at CHI - 10/31 vs. CAR - 11/20 at DET - 11/24 vs. DAL - 12/1 at JAX - 12/11 vs. IND - 12/18 at GB - 12/24 vs. CHI - 1/1/17 2016 TOTALS 47 · I OPPONENT at TN - 9/11 vs. GB - 9/18 at CAR - 9/25 vs. NYG - 10/3 vs. HOU 10/9 at PHI - 10/31 vs. DET - 11/8 at WAS - 11/13 vs. CAR - 11/30	ENTRELLE U		THER! T INAC INAC INAC INAC INAC INAC INAC INAC	5 · LB FF FF TIVE TIVE TIVE	0 0 0	
OPPONENT at TN - 9/11* vs. GB - 9/18* at CAR - 9/25* vs. NYG - 10/3* vs. HOU 10/9 at PHI - 10/23 at CHI - 11/20 at DET - 11/20 by. DAL - 12/1 at JAX - 12/11 vs. IND - 12/18 at GB - 12/24 vs. CHI - 1/1/17 2016 TOTALS OPPONENT at TN - 9/11 vs. GB - 9/18 at CAR - 9/25 vs. NYG - 10/3 vs. HOU 10/9 at PHI - 10/23 at CHI - 10/31 vs. DET - 11/8 at WAS - 11/13 vs. CAR - 11/20 at DET - 11/24	U A T FF 1 1 2 0 0 0 0 0 0 0 0 0	0 0 0 0 0 0 0 0	35 · N OPPONENT at TN - 9/11 vs. GB - 9/18 at CAR - 9/25 vs. NYG - 10/3 vs. HOU 10/9 at PHI - 10/23 at CHI - 10/31 vs. DET - 11/8 at WAS - 11/13 vs. CAR - 11/24 vs. DAL - 12/1 at JAX - 12/11 vs. IND - 12/18 at GB - 12/24 vs. CHI - 1/1/17 2016 TOTALS 44 OPPONENT at TN - 9/11 vs. GB - 9/18 at CAR - 9/25* vs. NYG - 10/3 vs. HOU 10/9 at PHI - 10/23 at CHI - 10/31 vs. DET - 11/8 at WAS - 11/13 vs. CAR - 11/20 at DET - 11/24	### ARCUS SHERI U A 1 0 0 0 0 0 1 0	ELS · CB T FF 1 0 0 0 0 0 1 0	FR BK 0 0 0 0 1 0 1 0 FR BK 0 0 0 0 0 0 0 0 0 0 0 0 0 0 0 0 0 0 0	40 · KI OPPONENT at TN - 9/11 vs. GB - 9/18 at CAR - 9/25 vs. NYG - 10/3 vs. HOU 10/9 at PHI - 10/23 at CHI - 10/31 vs. DET - 11/8 at WAS - 11/13 vs. CAR - 11/24 vs. DAL - 12/1 at JAX - 12/11 vs. IND - 12/18 at GB - 12/24 vs. CHI - 1/1/17 2016 TOTALS 47 · I OPPONENT at TN - 9/11 vs. GB - 9/18 at CAR - 9/25 vs. NYG - 10/3 vs. HOU 10/9 at PHI - 10/23 at CHI - 10/31 vs. DET - 11/20 at DET - 11/20 at DET - 11/20 at DET - 11/20	ENTRELL U		THER! T INAC INAC INAC INAC 0 0 MOTT T 0 0	5 · LB FF FF TIVE TIVE TIVE		
340 OPPONENT at TN - 9/11* vs. GB - 9/18* at CAR - 9/25* vs. NYG - 10/3* vs. HOU 10/9 at PHI - 10/23 at CHI - 10/31 vs. DET - 11/8 at WAS - 11/13 vs. CAR - 11/20 at DET - 11/24 vs. DAL - 12/1 vs. IND - 12/18 at GB - 12/24 vs. CHI - 1/1/17 2016 TOTALS 41 OPPONENT at TN - 9/11 vs. GB - 9/18 at CAR - 9/25 vs. NYG - 10/3 vs. HOU 10/9 at PHI - 10/23 at CHI - 10/31 vs. DET - 11/8 at WAS - 11/13 vs. CAR - 11/20 at DET - 11/24 vs. DAL - 12/1	U A T FF 1 1 2 0 0 0 0 0 0 0 0 0	0 0 0 0 0 0 0 0 0 0 0 0 0 0 0 0 0 0 0	35 · N OPPONENT at TN - 9/11 vs. GB - 9/18 at CAR - 9/25 vs. NYG - 10/3 vs. HOU 10/9 at PHI - 10/23 at CHI - 10/31 vs. DET - 11/8 at WAS - 11/13 vs. CAR - 11/20 at DET - 11/24 vs. DAL - 12/1 vs. IND - 12/18 at GB - 12/24 vs. CHI - 1/1/17 2016 TOTALS 44 OPPONENT at TN - 9/11 vs. GB - 9/18 at CAR - 9/25* vs. NYG - 10/3 vs. HOU 10/9 at PHI - 10/23 at CHI - 10/31 vs. DET - 11/8 at WAS - 11/13 vs. CAR - 11/24 vs. CAR - 11/24 vs. DAL - 12/1	### ARCUS SHERI U A 1 0 0 0 0 0 1 0	ELS · CB T FF 1 0 0 0 0 0 1 0 2 0 A · RB T FF 0 0 0 0 0 0 0 0 0 0 0 0 0 0 0 0 0 0	FR BK 0 0 0 0 0 0 1 0 1 0 FR BK 0 0 0 0 0 0 0 0 0 0 0 0 0 0 0 0 0 0 0	40 · KI OPPONENT at TN - 9/11 vs. GB - 9/18 at CAR - 9/25 vs. NYG - 10/3 vs. HOU 10/9 at PHI - 10/23 at CHI - 11/20 at DET - 11/20 vs. CAR - 11/20 at DET - 11/20 vs. CHI - 1/1/17 2016 TOTALS 47 · I OPPONENT at TN - 9/11 vs. GB - 9/18 at CAR - 9/25 vs. NYG - 10/3 vs. HOU 10/9 at PHI - 10/23 at CHI - 10/31 vs. DET - 11/8 at WAS - 11/13 vs. CAR - 11/24 vs. DAL - 12/1	ENTRELL U		THER: T INAC INAC INAC INAC INAC 0 0 MOTT T 0 0	5 · LB FF FF TIVE TIVE TIVE		
340 OPPONENT at TN - 9/11* vs. GB - 9/18* at CAR - 9/25* vs. NYG - 10/3* vs. HOU 10/9 at PHI - 10/23 at CHI - 10/31 vs. DET - 11/8 at WAS - 11/13 vs. CAR - 11/20 at DET - 11/24 vs. DAL - 12/11 vs. IND - 12/18 at GB - 12/24 vs. CHI - 1/1/17 2016 TOTALS 41 OPPONENT at TN - 9/11 vs. GB - 9/25 vs. NYG - 10/3 vs. HOU 10/9 at PHI - 10/23 at CHI - 10/31 vs. DET - 11/8 at WAS - 11/13 vs. CAR - 11/20 at DET - 11/20 at DET - 11/20 at DET - 11/20 at DET - 11/20	U A T FF 1 1 2 0 0 0 0 0 0 0 0 0 1 1 2 0 I ANTHONY HARRIS - S U A T FF 0 1 1 0 1 0 1 0 2 0 2 0 0 0 0 0	0 0 0 0 0 0 0 0 0 0 0 0 0 0 0 0 0 0 0	35 · N OPPONENT at TN - 9/11 vs. GB - 9/18 at CAR - 9/25 vs. NYG - 10/3 vs. HOU 10/9 at PHI - 10/23 at CHI - 10/31 vs. DET - 11/8 at WAS - 11/13 vs. CAR - 11/20 at DET - 11/24 vs. DAL - 12/1 at JAX - 12/11 vs. IND - 12/18 at GB - 12/24 vs. CHI - 1/1/17 2016 TOTALS 44 OPPONENT at TN - 9/11 vs. GB - 9/18 at CAR - 9/25* vs. NYG - 10/3 vs. HOU 10/9 at PHI - 10/23 at CHI - 10/31 vs. DET - 11/8 at WAS - 11/13 vs. CAR - 11/20 at DET - 11/20 at DET - 11/20 at DET - 11/24 vs. DAL - 12/1	### ARCUS SHERI U A 1 0 0 0 0 0 1 0	ELS · CB T FF 1 0 0 0 0 0 1 0 2 0 0 A · RB T FF 0 0 0 0 0 0 0 0 0 0 0 0 0 0 0 0 0 0	FR BK 0 0 0 0 1 0 1 0 FR BK 0 0 0 0 1 0 1 0 FR BK 0 0 0 0 0 0 0 0 0 0	40 · KI OPPONENT at TN - 9/11 vs. GB - 9/18 at CAR - 9/25 vs. NYG - 10/3 vs. HOU 10/9 at PHI - 10/23 at CHI - 10/31 vs. DET - 11/8 at WAS - 11/13 vs. CAR - 11/20 at DET - 11/24 vs. DAL - 12/1 at JAX - 12/11 vs. IND - 12/18 at GB - 12/24 vs. CHI - 1/1/17 2016 TOTALS 47 · I OPPONENT at TN - 9/11 vs. GB - 9/18 at CAR - 9/25 vs. NYG - 10/3 vs. HOU 10/9 at PHI - 10/23 at CHI - 10/31 vs. DET - 11/8 at WAS - 11/13 vs. CAR - 11/20 at DET - 11/20 at DET - 11/20 at DET - 11/20 at DET - 11/20 at JAX - 12/11	ENTRELL U		THER: T INAC INAC INAC INAC 0 0 0 0	5 · LB FF FF TIVE TIVE TIVE		BK 0 0 0 0
340 OPPONENT at TN - 9/11* vs. GB - 9/18* at CAR - 9/25* vs. NYG - 10/3* vs. HOU 10/9 at PHI - 10/23 at CHI - 10/31 vs. DET - 11/8 at WAS - 11/13 vs. CAR - 11/20 at DET - 11/24 vs. DAL - 12/1 at JAX - 12/11 vs. IND - 12/18 at GB - 12/24 vs. CHI - 1/1/17 2016 TOTALS 41 OPPONENT at TN - 9/11 vs. GB - 9/18 at CAR - 9/25 vs. NYG - 10/3 vs. HOU 10/9 at PHI - 10/31 vs. DET - 11/8 at WAS - 11/13 vs. CAR - 11/20 at DET - 11/24 vs. CAR - 11/20 at DET - 11/24 vs. DAL - 12/11 at JAX - 12/11 vs. IND - 12/18	U A T FF 1 1 2 0 0 0 0 0 0 0 0 0 1 1 2 0 I ANTHONY HARRIS - S U A T FF 0 1 1 2 0 I O 1 0 2 0 2 0 0 0 0 0	0 0 0 0 0 0 0 0 0 0 0 0 0 0 0 0 0 0 0	35 · N OPPONENT at TN - 9/11 vs. GB - 9/18 at CAR - 9/25 vs. NYG - 10/3 vs. HOU 10/9 at PHI - 10/23 at CHI - 10/31 vs. DET - 11/8 at WAS - 11/13 vs. CAR - 11/20 at DET - 11/24 vs. DAL - 12/1 at JAX - 12/11 vs. IND - 12/18 at GB - 12/24 vs. CHI - 1/1/17 2016 TOTALS 44 OPPONENT at TN - 9/11 vs. GB - 9/18 at CAR - 9/25* vs. NYG - 10/3 vs. HOU 10/9 at PHI - 10/23 at CHI - 10/31 vs. DET - 11/8 at WAS - 11/13 vs. CAR - 11/20 at DET - 11/24 vs. DAL - 12/1 at JAX - 12/11 vs. IND - 12/18	MARCUS SHERI U A 1 0 0 0 0 0 1 0 2 0 MATT ASIAT/ U A 0 0 0 0 0 0 0 0 0 0	ELS · CB T FF 1 0 0 0 0 0 1 0 2 0 2 0 0 A · RB T FF 0 0 0 0 0 0 0 0 0 0	FR BK 0 0 0 0 1 0 1 0 FR BK 0 0 0 0 0 0 0 0 0 0 0 0 0 0 0 0 0 0 0	40 · KI OPPONENT at TN - 9/11 vs. GB - 9/18 at CAR - 9/25 vs. NVG - 10/3 vs. HOU 10/9 at PHI - 10/23 at CHI - 10/31 vs. DET - 11/8 at WAS - 11/13 vs. CAR - 11/20 at DET - 11/24 vs. DAL - 12/11 vs. IND - 12/18 at GB - 12/24 vs. CHI - 1/1/17 2016 TOTALS 47 · I OPPONENT at TN - 9/11 vs. GB - 9/18 at CAR - 9/25 vs. NVG - 10/3 vs. HOU 10/9 at PHI - 10/23 at CHI - 10/31 vs. DET - 11/8 at WAS - 11/13 vs. CAR - 11/20 at DET - 11/24 vs. DAL - 12/1 at JAX - 12/11 vs. IND - 12/18	ENTRELLE U		THER! T INAC INAC INAC INAC INAC INAC INAC INAC	5 · LB FF		

GAME-BY-GAME SPECIAL TEAMS STATISTICS



	48 · ZA0	:H LIN	E · FB				51 · ED	MOND	ROBII	NSON	·LB			54 ·	ERIC KI	ENDRI	icks ·	LB		
OPPONENT	U	Α	Т	FF	FR	BK	OPPONENT	U	Α	Т	FF	FR	BK	OPPONENT	U	Α	Т	FF	FR	BK
at TN - 9/11*	0	0	0	0	0	0	at TN - 9/11			INA	TIVE			at TN - 9/11*	0	0	0	0	0	0
vs. GB - 9/18	1	0	1	0	0	0	vs. GB - 9/18			INA	TIVE			vs. GB - 9/18*	0	0	0	0	0	0
at CAR - 9/25	0	0	0	0	0	0	at CAR - 9/25	0	1	1	0	0	0	at CAR - 9/25*	0	0	0	0	0	0
vs. NYG - 10/3*	0	0	0	0	0	0	vs. NYG - 10/3	0	0	0	0	0	0	vs. NYG - 10/3*	0	0	0	0	0	0
vs. HOU 10/9	-	-	-	-	-	-	vs. HOU 10/9	-	-	-	-	-	-	vs. HOU 10/9	-	-	-	-	-	-
at PHI - 10/23		-	-	-	-	-	at PHI - 10/23		-	-	-	-	-	at PHI - 10/23		-	-	-	-	-
at CHI - 10/31	-	-	-	-	-		at CHI - 10/31	-	-	-	-	-	-	at CHI - 10/31	-	-	-	-	-	-
vs. DET - 11/8		-	-	-	-	-	vs. DET - 11/8		-	-	-	-	-	vs. DET - 11/8		-	-	-	-	-
at WAS - 11/13	-	-	-	-	-	-	at WAS - 11/13	-	-	-	-	-		at WAS - 11/13	-	-	-	-	-	-
vs. CAR - 11/20		-	-	-	-		vs. CAR - 11/20		-	-	-	-	-	vs. CAR - 11/20		-	-	-	-	-
at DET - 11/24	-	-	-	-	-	_	at DET - 11/24	-	-	-	-	-	-	at DET - 11/24	-	-	-	-	-	-
vs. DAL - 12/1		-	-	-	-		vs. DAL - 12/1		-	-	-	-	_	vs. DAL - 12/1		-	-	-	_	-
at IAX - 12/11	-	-		-		_	at IAX - 12/11	-	-	-	-	-	_	at IAX - 12/11	-	-	-	_		
vs. IND - 12/18							vs. IND - 12/18							vs. IND - 12/18		_				
at GB - 12/24			-	-			at GB - 12/24	-	-	-	-		-	at GB - 12/24	-				-	
vs. CHI - 1/1/17			-	-	-		vs. CHI - 1/1/17		-		-	-		vs. CHI - 1/1/17		-				-
2016 TOTALS	1	0	1	0	0	0	2016 TOTALS	0	1	1	0	0	0	2016 TOTALS	0	0	0	0	0	0
2010 1017120		Ü	'	Ü	U	Ü	2010 1017120	Ū		'	U	Ü	Ü	2010 10 17 120	Ū	O	Ü	U	U	U
	57 ·AUD	IE COI	.E· LB				59 · EI	JIAMN	JEL LA	MUR	·LB				MyCOL	E PRI	JITT ·	TE		
OPPONENT	U	Α	Т	FF	FR	BK	OPPONENT	U	Α	Τ	FF	FR	BK	OPPONENT	U	Α	Τ	FF	FR	BK
at TN - 9/11	0	0	0	0	0	0	at TN - 9/11	0	1	1	0	0	0	at TN - 9/11			INA	CTIVE		
vs. GB - 9/18	0	1	1	0	0	0	vs. GB - 9/18	0	1	1	0	0	0	vs. GB - 9/18			INA	CTIVE		
at CAR - 9/25	0	0	0	0	0	0	at CAR - 9/25	0	0	0	0	0	0	at CAR - 9/25			INA	CTIVE		
vs. NYG - 10/3	1	0	1	0	0	0	vs. NYG - 10/3	0	0	0	0	0	0	vs. NYG - 10/3	0	0	0	0	0	0
vs. HOU 10/9	-	-	-	-	-	-	vs. HOU 10/9	-	-	-	-	-	-	vs. HOU 10/9	-	-	-	-	-	-
at PHI - 10/23	-	-	-	-	-	-	at PHI - 10/23		-	-	-	-	-	at PHI - 10/23	-	-	-	-	-	-
at CHI - 10/31	-	-	-	-	-	-	at CHI - 10/31	-	-	-	-	-	-	at CHI - 10/31	-	-	-	-	-	-
vs. DET - 11/8		-	-	-	-		vs. DET - 11/8	_	-	-	-	-	-	vs. DET - 11/8		-	-	-	-	-
at WAS - 11/13	-	-	-	-	-	-	at WAS - 11/13	-	-	-	-	-	-	at WAS - 11/13	-	-	-	-	-	-
vs. CAR - 11/20		-	-	-	-	-	vs. CAR - 11/20		-	-	-	-	-	vs. CAR - 11/20	-	-	-		-	-
at DET - 11/24	-	-	-	-	-	-	at DET - 11/24	-	-	-	-	-	-	at DET - 11/24	-	-	-	-	-	-
vs. DAL - 12/1		-	-	-	-		vs. DAL - 12/1		-	-	-	-	-	vs. DAL - 12/1		-	-	-	-	-
at IAX - 12/11	-	-	-	-	-	-	at IAX - 12/11	-	-	-	-	-	-	at IAX - 12/11	-	-	-	-	-	-
vs. IND - 12/18		-	-	-	-	-	vs. IND - 12/18		-	-	-	-	-	vs. IND - 12/18		-	-	-	-	-
at GB - 12/24	-	-	-	-	-	-	at GB - 12/24	-	-	-	-	-	-	at GB - 12/24	-	-	-	-	-	-
vs. CHI - 1/1/17		-	-	-	-	-	vs. CHI - 1/1/17		-	-	-	-	-	vs. CHI - 1/1/17		-	-	-	-	-
2016 TOTALS	1	1	2	0	0	0	2016 TOTALS	0	2	2	0	0	0	2016 TOTALS	0	0	0	0	0	0
	DARREL					D14		RHETT					D.(DAVID					D /-
OPPONENT	U	Α	T	FF	FR	BK	OPPONENT	U	Α	T	FF	FR	BK	OPPONENT	U	Α	T	FF	FR	BK
at TN - 9/11	0	0	0	0	0	0	at TN - 9/11	0	0	0	0	0	0	at TN - 9/11	0	0	0	0	0	0
vs. GB - 9/18	0	0	0	0	0	0	vs. GB - 9/18	0	0	0	0	0	0	vs. GB - 9/18	0	0	0	0	0	0
at CAR - 9/25*	1	0	1	0	0	0	at CAR - 9/25*	0	0	0	0	0	0	at CAR - 9/25	0	0	0	0	0	0
vs. NYG - 10/3	0	0	0	0	0	0	vs. NYG - 10/3*	0	0	0	0	0	0	vs. NYG - 10/3				CTIVE		
vs. HOU 10/9		-	-	-	-		vs. HOU 10/9	_	-	-	-	-		vs. HOU 10/9		-	-	-	-	-
at PHI - 10/23	-	-	-	-	-	-	at PHI - 10/23	-	-	-	-	-	-	at PHI - 10/23	-	-	-	-	-	-
at CHI - 10/31		-	-	-	-	-	at CHI - 10/31		-	-	-	-	-	at CHI - 10/31		-	-	-	-	-
vs. DET - 11/8	-	-	-	-	-	-	vs. DET - 11/8	-	-	-	-	-	-	vs. DET - 11/8	-	-	-	-	-	-
at WAS - 11/13		-	-	-	-		at WAS - 11/13		-	-	-	-	-	at WAS - 11/13		-	-	-	-	-
νς CAD - 11/20					_		νσ CAD - 11/20		_					vc CAD - 11/20				_		

OPPONENT	Ū	Α	Т	FF	FR	BK
at TN - 9/11	0	0	0	0	0	0
vs. GB - 9/18	0	0	0	0	0	0
at CAR - 9/25	0	0	0	0	0	0
vs. NYG - 10/3	1	0	1	0	0	0
vs. HOU 10/9	-	-	-	-	-	-
at PHI - 10/23	-	-	-	-	-	-
at CHI - 10/31	-	-	-	-	-	-
vs. DET - 11/8	-	-	-	-	-	-
at WAS - 11/13	-	-	-	-	-	-
vs. CAR - 11/20	-	-	-	-	-	-
at DET - 11/24	-	-	-	-	-	-
vs. DAL - 12/1	-	-	-	-	-	-
at JAX - 12/11	-	-	-	-	-	-
vs. IND - 12/18	-	-	-	-	-	-
at GB - 12/24	-	-	-	-	-	-
vs. CHI - 1/1/17	-	-	-	-	-	-
2016 TOTALS	1	0	1	0	0	0

94 · JUSTIN TRATTOU · DE

0 0

vs. CAR - 11/20 at DET - 11/24

vs. DAL - 12/1

at JAX - 12/11

vs. IND - 12/18

at GB - 12/24

vs. CHI - 1/1/17 2016 TOTALS

0

0 0 0

0

0

vs. CAR - 11/20 at DET - 11/24

vs. DAL - 12/1

at JAX - 12/11

at GB - 12/24

vs. IND - 12/18

vs. CHI - 1/1/17

2016 TOTALS

vs. CAR - 11/20 at DET - 11/24

vs. DAL - 12/1

at JAX - 12/11

vs. IND - 12/18

at GB - 12/24

vs. CHI - 1/1/17

2016 TOTALS

0 0 0 0

99 · D/	ANIELL	E HUI	NTER	·DE		
OPPONENT	U	Α	Т	FF	FR	BK
at TN - 9/11	0	1	1	0	0	0
vs. GB - 9/18	0	0	0	0	0	0
at CAR - 9/25	0	0	0	0	0	0
vs. NYG - 10/3	0	0	0	0	0	0
vs. HOU 10/9	-	-	-	-	-	-
at PHI - 10/23	-	-	-	-	-	-
at CHI - 10/31	-	-	-	-	-	
vs. DET - 11/8	-	-	-	-	-	-
at WAS - 11/13	-	-	-	-	-	-
vs. CAR - 11/20	-	-	-	-	-	-
at DET - 11/24	-	-	-	-	-	-
vs. DAL - 12/1	-	-	-	-	-	-
at JAX - 12/11	-	-	-	-	-	-
vs. IND - 12/18	-	-	-	-	-	-
at GB - 12/24	-	-	-	-	-	-
vs. CHI - 1/1/17	-	-	-	-	-	-
2016 TOTALS	0	1	1	0	0	0

THE LAST TIME...(playoff games in italics)

BY THE VIKINGS	CATEGORY	BY AN OPPONENT
403 yards, at Oakland, 11/15/15 475 yards, at New Orleans, 1/24/10	400 Yards Total Offense	433 yards, vs. Seattle, 12/6/15 518 yards, at N.Y. Giants, 1/14/01
	500 Yards Total Offense	512 yards, at Miami, 12/21/14 518 yards, at N.Y. Giants, 1/14/01
Teddy Bridgewater, 335 yards, at Arizona, 12/10/15 Brett Favre, 310 yards, at New Orleans, 1/24/10	300 Yards Passing In A Game By A Player	Carson Palmer, 310 yards, at Arizona, 12/10/15 Donovan McNabb, 300 yards, vs. Philadelphia, 1/4/08
Brett Favre, 446 yards, vs. Arizona, 11/7/10 Jeff George, 424 yards, at St. Louis, 1/16/00	400 Yards Passing In A Game By A Player	Nick Foles, 428 yards, vs. Philadelphia, 12/15/13 Has never happened
Teddy Bridgewater, vs. Chicago, 12/20/15 Brett Favre, vs Dallas, 1/17/10	4 TD Passes In A Game By A Player	Ryan Tannehill, at Miami, 12/21/14 Kerry Collins (5), at N.Y. Giants, 1/14/01
Adrian Peterson, 104 yards, vs N.Y. Giants, 12/27/15 Adrian Peterson, 122 yards, at New Orleans, 1/24/10	100 Yards Rushing In A Game By A Player	Thomas Rawls, 101 yards, vs. Seattle, 12/6/15 Terry Kirby, 120 yards, at San Francisco, 1/3/98
Adrian Peterson, 203 yards, at Oakland, 11/15/15 Has never happened	200 Yards Rushing In A Game By A Player	Walter Payton, 275 yards, at Chicago, 11/20/77 Has never happened
Matt Asiata, vs. Washington, 11/2/14 Adrian Peterson, at New Orleans, 1/24/10	3 TDs Rushing In A Game By A Player	Steven Jackson, vs. St. Louis, 12/31/06 Has never happened
Stefon Diggs, 182 yards, vs. Green Bay, 9/18/16 Bernard Berrian, 102 yards, at New Orleans, 1/24/10	100 Yards Receiving In A Game By A Player	James Jones, 102 yards, at Green Bay, 1/3/16 Ike Hilliard, 155 yards, at N.Y. Giants, 1/14/01
Sidney Rice, 201 yards, vs. Baltimore, 10/18/09 Anthony Carter, 227 yards, at S.F., 1/9/88	200 Yards Receiving In A Game By A Player	Alshon Jeffery, 249 yards, vs. Chicago, 12/1/13 Has never happened
Marcus Robinson (15, 15, 2), vs. Cleveland, 11/27/05 Sidney Rice, (47, 16, 45), vs. Dallas, 1/17/10	3 TD Catches In A Game By A Player	Jordan Cameron (19,11,7), vs. Cleveland, 9/22/13 Has never happened
Matt Asiata, vs. Washington, 11/2/14 (3 rushing) Adrian Peterson, at New Orleans, 1/24/10 (3 rushing)	3 TD In A Game By A Player	Marshawn Lynch, at Seattle 11/17/13 (2 rushing, 1 receiving) Mario Bates, vs. Arizona, 1/10/99 (3 rushing)
Ahmad Rashad, vs. San Francisco, 9/2/79 (4 receiving) Has never happened	4 TD In A Game By A Player	Steven Jackson, vs. St. Louis 12/31/06 (3 rushing, 1 receiving) Has never happened
Darren Sharper, at N.Y. Giants, 11/13/05 Has never happened	3 INTs In A Game By A Player	Deltha O'Neal, at Cincinnati, 9/18/05 Has never happened
Marcus Sherels, 54 yards, at Carolina, 9/25/16 Anthony Carter, 84 yards, at New Orleans, 1/3/88	Punt Returned For A TD	Micah Hyde, 93 yards, vs. Green Bay, 10/27/13 Golden Richards, 63 yards, at Dallas, 12/30/73
Cordarrelle Patterson, 101 yards, vs. Seattle, 12/6/15 Has never happened	Kickoff Returned For A TD	Jacoby Jones, 77 yards, at Baltimore, 12/8/13 Tony Horne, 95 yards, at St. Louis, 1/16/00
ric Kendricks, 77 yards, at Tennessee, 9/11/16 leggie Rutland, 27 yards, at San Francisco, 1/9/88	INT Returned For A TD	Vincent Rey, 25 yards, at Cincinnati, 12/22/13 Asante Samuel, 44 yards, vs. Philadelphia, 1/4/08
Danielle Hunter, 24 yards, at Tennessee, 9/11/16 Nate Wright, 20 yards, vs. St. Louis, 12/21/74	Fumble Returned For A TD	Nick Hayden, Recovered in End Zone, at Dallas, 11/3/13 Kevin Miniefield, 48 yards, vs. Chicago, 1/1/95
Adam Thielen and Jasper Brinkley, vs. Carolina, 11/30/14 Cott Studwell, at L.A. Rams, 12/31/78	Punt Blocked	Terrence Fede, at Miami, 12/21/14 Spencer Tillman, at San Francisco, 1/6/90
Adam Thielen, 30 yards and Everson Griffen 43 yards vs. Carolina, 11/30/14 Blocked by Adam Thielen and Jasper Brinkley, respectively) Ferry Brown, recovered in end zone, rs. Pittsburgh 1/12/75 (Blocked by Matt Blair)	Punt Blocked For TD	Garrett Wolfe, 17 yds, at Chicago, 10/19/08 (Blocked by Craig Steltz) Doug Rogers recovered blocked kick in end zone, vs. Atlanta, 1/9/83 (Blocked by Paul Davis)
Mike Merriweather, vs. L.A. Rams, 11/5/89 das never happened	Punt Blocked For Safety	Terrence Fede, at Miami, 12/21/14 Has never happened
Cam Newton sacked in end zone by Danielle Hunter vs. Carolina, 9/25/16 Ron Jaworski tackled in end zone by Doug Martin and Matt Blair, at Philadelphia, 1/3/81	Safety Recorded	Jeff Locke, at Detroit, 10/25/15 Ran out of bounds in the end zone Fran Tarkenton tackled in end zone, vs. Pittsburgh, 1/12/75
Andrew Sendejo, at San Francisco, 9/14/15 Matt Blair, at Philadelphia, 1/3/81	Field Goal Blocked	Keith McGill at Oakland, 11/15/15 at Green Bay, 1/9/05
Antoine Winfield, 59 yards, at New Orleans, 10/6/08 Bobby Bryant, 90 yards, vs. L.A. Rams, 12/26/76	Blocked FG Returned For A TD	Chandler Jones, 58 yards, vs. New England, 9/14/14 Has never happened
Blair Walsh, at Carolina, 10/3/16 Chuck Nelson, at San Francisco, 1/1/89	PAT Missed (1 pt.)	Jason Hanson (kick aborted), at Detroit, 12/19/04 Mike Cofer, at San Francisco, 1/6/90
everson Griffen, at New Orleans, 9/21/14 Carl Eller, at Dallas, 1/1/78	PAT Blocked	Remi Ayodele, at New Orleans, 9/9/10 Has never happened
Ainnesota 50, Jacksonville 10, 12/20/98 Ias never happened	50 Points Scored In A Game	San Francisco 51, Minnesota 7, 12/8/84 Has never happened
Ainnesota 49, N.Y. Giants 17, vs N.Y. Giants, 12/27/15 Ainnesota 41, Arizona 21, 1/10/99	40 Points Scored In A Game	Green Bay 42, Minnesota 10, at Green Bay, 10/2/14 N.Y. Giants 41, Minnesota 0, 1/14/01
Minnesota 13, Detroit 0, 12/5/93 Has never happened	Shutout Scored	Green Bay 34, Minnesota 0, 11/11/07 N.Y. Giants 41, Minnesota 0, 1/14/01
Minnesota 21, St. Louis 18, 11/8/15 Has never happened	Overtime Victory	Detroit 26, Minnesota 23, 9/25/11 New Orleans 31, Minnesota 28, 1/24/10
oviels McKinnon wish at Cavalina 0/25/16		Agran Badgays pass to James Janes vs. Cycon Bay 11/22/15

WEEK 5 - TEXANS AT VIKINGS

Successful Two-Point Conversion

Aaron Rodgers pass to James Jones vs. Green Bay, 11/23/15 Has never happened

Jerick McKinnon rush, at Carolina, 9/25/16 Leroy Hoard run, at St. Louis, 1/16/00



U.S. BANK STADIUM INAUGURAL SEASON

MISCELLANEOUS STATS

- First Downs and Fourth Down Efficiency
 - Red Zone Efficiency
 - Takeaways And Turnovers
 - Scoring Drives
- Individual and Team Single-Game Bests
- Week-by-Week Leaders and Week-by-Week Starters
 - · Vikings Record When
 - · Long Plays
 - · Gameday Inactives
 - Game Summaries

FIRST DOWNS EARNED - 2016 REGULAR SEASON



Total First Downs (First Downs on Third or Fourth Downs) One awarded to passer and receiver on passing plays

PLAYER	RUSHING	RECEIVING	PASSING	TOTAL
Sam Bradford	-	-	32 (12)	32
Stefon Diggs	-	18 (5)	-	15
Shaun Hill	-	-	12 (5)	12
Kyle Rudolph	-	12 (6)	-	9
Adam Thielen	-	7 (3)	-	6
Matt Asiata	3	1 (1)	-	4
Jerick McKinnon	3	1 (1)	-	4
Adrian Peterson	3 (2)	-	-	3
Charles Johnson	-	2	-	2
Zach Line	1	-	-	1
Cordarrelle Patterson	1	2 (1)	-	1
Rhett Ellison	1	-	-	1
Penalty	-	3 (2)	3 (2)	3
TOTAL	12 (2)	47 (19)	47 (19)	59 (21)*

^{*} Does not include passing first downs

2016 FOURTH DOWN EFFICIENCY AND CHALLENGE SUMMARY



FOURTH DOWN EFFICIENCY

h				
	Game	Att.	Quarter	Play/Result/Drive Result
	at Tennessee (9/11)	0/0	-	
	vs. Green Bay (9/18)	4th-and-1 4th-and-19	2nd 4th	S. Bradford 4-yd pass to S. Diggs / Success / Touchdown S. Bradford incomplete pass / Fail / End of Game
	at Carolina (9/25)	0/0	-	
	vs. New York Giants (10/3)	0/0	-	
	vs. Houston (10/9)	-	-	
	at Philadelphia (10/23)	-	-	
	at Chicago (10/31)	-	-	
	vs. Detroit (11/6)	-	-	
	at Washington (11/13)	-	-	
	vs. Arizona (11/20)	-	-	
	at Atlanta (11/30)	-	-	
	at Detroit (11/24)	-	-	
	vs. Dallas (12/1)	-	-	
	at Jacksonville (12/11)	-	-	
	vs. Indianapolis (12/18)	-	-	
	at Green Bay (12/24)			

2016 REPLAY CHALLENGES

vs. Chicago (1/1/17)

Date Opponent Quarter Time on Clock LOS Original Play/Challenge Challenged by Result Play Result

Regular Season

Vikings: 0/0 Opponents: 0/0

2016 RED ZONE EFFICIENCY



AT TENNES	SSEE (9/11/16)						VS. DALL	Δς (12)/1/1	6)						
AI ILIVIAL	1st 2nd 3rd 4t	h OT	Poss.	TDs	FGs	PTs	VJ. DALL				4th	ОТ	Poss.	TDs	FGs	PTs
OFFENSE	0 1 1 1	-	3	0	2	6	OFFENSE		-	-	-	-	-	-	-	-
DEFENSE	1 1 0 1	-	3	2	1	16	DEFENSE	-	-	-	-	-	-	-	-	-
VS GREEN	I BAY (9/18/16)						AT JACKS	SONVII	IIF (12/1	1/16	3				
VJ. GILLIN	1st 2nd 3rd 4t	h OT	Poss.	TDs	FGs	PTs	AI JACK						Poss.	TDs	FGs	PTs
OFFENSE	0 1 0 0	-	1	1	0	7	OFFENSE		-	-	-	-	-	-	-	-
DEFENSE	1 0 1 1	-	3	2	0	14	DEFENSE	-	-	-	-	-	-	-	-	-
AT CAROL	INA (9/25/16)	L OT	D	то.	F.C.	DT:	VS. INDI			-		-	D	TD.	БС.	DT
OFFENCE	1st 2nd 3rd 4t					PTs	OFFENCE		2nd	a 3ra	4tn	ΟI	Poss.	IDS	FGs	PIS
OFFENSE DEFENSE	0 0 1 2 1 0 0 0	-	3 1	1 1	2	13 7	OFFENSE DEFENSE		-	-	-	-	-	-	-	-
DEFENSE	1 0 0 0	-	1	1	-	/	DEFENSE	_	-	-	-	-	-	-	-	-
VS. NEW Y	ORK GIANTS (10	/3/16)				AT GREE	N BAY	(12/2	24/1	6)					
	1st 2nd 3rd 4t	h OT	Poss.	TDs	FGs	PTs		1st	2nd	d 3rd	4th	OT	Poss.	TDs	FGs	PTs
OFFENSE	1 1 0 1	-	3	3	-	21	OFFENSE	-	-	-	-	-	-	-	-	-
DEFENSE	0 1 0 1	-	2	1	1	10	DEFENSE	-	-	-	-	-	-	-	-	-
VC HOLICI	ΓΟΝ (10/9/16)						VS. CHIC	AGO (1	1 /1 /1	7١						
V3.110031	1st 2nd 3rd 4t	h OT	Poss	TDs	FGs	DTc	V3. CITIC				4th	ОТ	Poss	TDc	FGs	PTc
OFFENSE		-	-	-	-	-	OFFENSE		_	<i>-</i>	-	-	-	-	-	-
DEFENSE		_	_	_	_	_	DEFENSE		_	_	_	_	_	_	_	_
AT PHILAD	ELPHIA (10/23/						SEASON									
	1st 2nd 3rd 4t	h OT	Poss.	TDs	FGs	PTs						OT	Poss.			PTs
							OFFERICE	1	3	2	4	-	10	5	4	47
OFFENSE		-	-	-	-	-	OFFENSE		-	_	•				=	
OFFENSE DEFENSE		-	-	-	-	-	DEFENSE		-	1	3	-	9	6	2	47
DEFENSE		-	-	-	-	-	DEFENSE	3	2	1	3	-			=	
DEFENSE		- - h OT	- Poss.	- - TDs	- FGs	- - PTs		3	2	1	3	-			=	
DEFENSE	GO (10/31/16)	- - h OT -	Poss.	- TDs	- - FGs -	PTs	DEFENSE 2016 Date	COIN Oppone	2 N T	1 05	3 S	Ac	9	6 Result	2	47
AT CHICAG	GO (10/31/16)	- - h OT - -	Poss.	- - TDs - -	- - FGs - -	PTs	2016 Date 9/11/16	COII Oppone at Tenne	2 Tent	1 05	3 Sall	Ac He	9 etual	Result	2 vin and re	47
AT CHICAGO OFFENSE	GO (10/31/16) 1st 2nd 3rd 4t 	- - h OT - -	Poss.	- - TDs - -	- - FGs - -	PTs -	2016 Date 9/11/16 9/18/16	Oppone at Tenne vs. Green	2 V T ent essee n Bay	0 S	3 Sall Fails Fails	Ac He Ta	9	Result Tenn. w GB win	2 vin and re	47 ecceive er, Vikings receive
AT CHICAGO OFFENSE DEFENSE	GO (10/31/16) 1st 2nd 3rd 4t 	- - h OT - -	Poss.	- - . TDs - -	- FGs - -	PTs -	2016 Date 9/11/16 9/18/16 9/25/16	Oppone at Tenne vs. Greet at Caroli	2 ent essee en Bay	0 S	3 Sall	Ac He Ta Ta	9	Result Tenn. w GB win MN win	zin and re and defe	47 ecceive er, Vikings receive er
AT CHICAGO OFFENSE DEFENSE	GO (10/31/16) 1st 2nd 3rd 4t	-	-	-	-	-	2016 Date 9/11/16 9/18/16 9/25/16 10/3/16	Oppone at Tenne vs. Green	2 Tent essee in Bay ina iants	0 S	3 Call Fails Fails	Ac He Ta Ta	9 tual eads ils	Result Tenn. w GB win MN win	2 vin and re	47 ecceive er, Vikings receive er
OFFENSE VS. DETRO OFFENSE	GO (10/31/16) 1st 2nd 3rd 4t	-	-	-	-	-	2016 Date 9/11/16 9/18/16 9/25/16 10/3/16	Oppone at Tenne vs. Greet at Caroli vs. NY G	2 ent essee n Bay ina iants	0 S	3 Call Fails Fails	Ac He Ta Ta	9 tual eads ils	Result Tenn. w GB win MN win	zin and re and defe	47 ecceive er, Vikings receive er
OFFENSE DEFENSE VS. DETRO	GO (10/31/16) 1st 2nd 3rd 4t	-	-	-	-	-	DEFENSE 2016 Date 9/11/16 9/18/16 9/25/16 10/3/16 10/9/16	Oppone at Tenne vs. Greet at Caroli vs. NY G vs. Hous	2 Intent essee In Bay ina iants iton delphia	0 S	3 Call Fails Fails	Ac He Ta Ta	9 tual eads ils	Result Tenn. w GB win MN win	zin and re and defe	47 ecceive er, Vikings receive er
OFFENSE OFFENSE OFFENSE OFFENSE DEFENSE	GO (10/31/16) 1st 2nd 3rd 4t DIT (11/6/16) 1st 2nd 3rd 4t	- - h OT - -	-	-	-	-	DEFENSE 2016 Date 9/11/16 9/18/16 9/25/16 10/3/16 10/9/16 10/23/16 10/31/16 11/616	Oppone at Tenne vs. Greet at Caroli vs. NY G vs. Hous at Philac at Chica- vs. Detro	2 Intent essee In Bay Ina Iiants Iia	0 S	3 Call Fails Fails	Ac He Ta Ta	9 tual eads ils	Result Tenn. w GB win MN win	zin and re and defe	47 ecceive er, Vikings receive er
OFFENSE OFFENSE OFFENSE OFFENSE DEFENSE	SO (10/31/16) 1st 2nd 3rd 4t DIT (11/6/16) 1st 2nd 3rd 4t NGTON (11/13/16)	- - h OT - - -	Poss.	- - . TDs - -	- - FGs - -	PTs	DEFENSE 2016 Date 9/11/16 9/18/16 9/25/16 10/3/16 10/9/16 10/23/16 10/31/16 11/616 11/13/16	Oppone at Tenne vs. Greet at Caroli vs. NY G vs. Hous at Philac at Chica- vs. Detro at Washi	2 Tent essee in Bay ina iants ston delphia go bit ington	0 S	3 Call Fails Fails	Ac He Ta Ta	9 tual eads ils	Result Tenn. w GB win MN win	zin and re and defe	47 ecceive er, Vikings receive er
OFFENSE DEFENSE DEFENSE AT WASHIN	GO (10/31/16) 1st 2nd 3rd 4t DIT (11/6/16) 1st 2nd 3rd 4t	- - h OT - - -	Poss.	- - . TDs - -	- - FGs - -	-	DEFENSE 2016 Date 9/11/16 9/18/16 9/25/16 10/3/16 10/9/16 10/31/16 11/616 11/13/16 11/20/16	Oppone at Tenne vs. Greet at Caroli vs. NY G vs. Hous at Philac at Chica vs. Detro at Washi vs. Arizo	2 Tent essee In Bay ina iants iton delphia go bit ington ina	0 S	3 Call Fails Fails	Ac He Ta Ta	9 tual eads ils	Result Tenn. w GB win MN win	zin and re and defe	47 ecceive er, Vikings receive er
OFFENSE OFFENSE DEFENSE OFFENSE AT WASHIN	SO (10/31/16) 1st 2nd 3rd 4t DIT (11/6/16) 1st 2nd 3rd 4t NGTON (11/13/16)	- - h OT - - -	Poss.	- - . TDs - -	- - FGs - -	PTs	DEFENSE 2016 Date 9/11/16 9/18/16 9/25/16 10/3/16 10/9/16 10/31/16 11/616 11/13/16 11/20/16 11/24/16	Oppone at Tenne vs. Greet at Caroli vs. NY G vs. Hous at Philac at Chica vs. Detro at Washi vs. Arizo at Detro	2 NT ent essee n Bay ina iiants cton delphia go oit iington ona iit	0 S	3 Call Fails Fails	Ac He Ta Ta	9 tual eads ils	Result Tenn. w GB win MN win	zin and re and defe	47 ecceive er, Vikings receive er
OFFENSE DEFENSE DEFENSE AT WASHIN	SO (10/31/16) 1st 2nd 3rd 4t DIT (11/6/16) 1st 2nd 3rd 4t NGTON (11/13/16)	- - h OT - - -	Poss.	- - . TDs - -	- - FGs - -	PTs	DEFENSE 2016 Date 9/11/16 9/18/16 9/25/16 10/3/16 10/9/16 10/31/16 11/616 11/13/16 11/20/16	Oppone at Tenne vs. Greet at Caroli vs. NY G vs. Hous at Philac at Chica vs. Detro at Washi vs. Arizo	2 2 2 2 2 2 2 2 2 2 2 2 2	0 S	3 Call Fails Fails	Ac He Ta Ta	9 tual eads ils	Result Tenn. w GB win MN win	zin and re and defe	47 ecceive er, Vikings receive er
OFFENSE OFFENSE OFFENSE OFFENSE AT WASHIN	SO (10/31/16) 1st 2nd 3rd 4t OIT (11/6/16) 1st 2nd 3rd 4t NGTON (11/13/16) 1st 2nd 3rd 4t 1st 2nd 3rd 4t	- - h OT - - -	Poss.	- - . TDs - -	- - FGs - -	PTs	DEFENSE 2016 Date 9/11/16 9/18/16 9/25/16 10/3/16 10/9/16 10/31/16 11/616 11/13/16 11/20/16 11/24/16 12/1/16	Oppone at Tenne vs. Greet at Caroli vs. NY G vs. Hous at Philac at Chica tvs. Detro at Washi vs. Arizo at Detro vs. Dalla	2 2 2 2 2 2 2 2 2 2 2 2 2 2 2 2 2 2 2	05	3 Call Fails Fails	Ac He Ta Ta	9 tual eads ils	Result Tenn. w GB win MN win	zin and re and defe	47 ecceive er, Vikings receive er
OFFENSE OFFENSE OFFENSE OFFENSE AT WASHIN	SO (10/31/16) 1st 2nd 3rd 4t OIT (11/6/16) 1st 2nd 3rd 4t NGTON (11/13/16) 1st 2nd 3rd 4t NGTON (11/13/16) NA (11/20/16)	- h OT - - 6) h OT -	Poss. Poss.	- - TDs - - TDs -	- FGs - - FGs -	PTs - PTs -	DEFENSE 2016 Date 9/11/16 9/18/16 9/25/16 10/3/16 10/9/16 10/31/16 11/616 11/13/16 11/20/16 11/24/16 12/11/16 12/11/16 12/18/16 12/24/16	Oppone at Tenne vs. Greet at Caroli vs. NY G vs. Hous at Philac at Chica vs. Detro at Washi vs. Arizo at Detro vs. Dalla at Jackso vs. India at Green	2 Interest a control of the control	05	3 Call Fails Fails	Ac He Ta Ta	9 tual eads ils	Result Tenn. w GB win MN win	zin and re and defe	47 ecceive er, Vikings receive er
OFFENSE DEFENSE VS. DETRO OFFENSE DEFENSE AT WASHII OFFENSE DEFENSE VS. ARIZO	SO (10/31/16) 1st 2nd 3rd 4t OIT (11/6/16) 1st 2nd 3rd 4t NGTON (11/13/16) 1st 2nd 3rd 4t 1st 2nd 3rd 4t	- h OT - - 6) h OT -	Poss. Poss.	- - TDs - - TDs -	- FGs - - FGs -	PTs	DEFENSE 2016 Date 9/11/16 9/18/16 9/25/16 10/3/16 10/9/16 10/31/16 11/616 11/13/16 11/24/16 12/1/16 12/11/16 12/18/16	Oppone at Tenne vs. Greet at Caroli vs. NY G vs. Hous at Philac at Chica- vs. Detro at Washi vs. Arizo at Detro vs. Dalla at Jacksv vs. India	2 Interest a control of the control	05	3 Call Fails Fails	Ac He Ta Ta	9 tual eads ils	Result Tenn. w GB win MN win	zin and re and defe	47 ecceive er, Vikings receive er
OFFENSE OFFENSE OFFENSE OFFENSE AT WASHIN	SO (10/31/16) 1st 2nd 3rd 4t OIT (11/6/16) 1st 2nd 3rd 4t NGTON (11/13/16) 1st 2nd 3rd 4t NGTON (11/13/16) NA (11/20/16)	- h OT - - 6) h OT -	Poss. Poss.	- - TDs - - TDs -	- FGs - - FGs -	PTs - PTs -	DEFENSE 2016 Date 9/11/16 9/18/16 9/25/16 10/3/16 10/9/16 10/31/16 11/616 11/13/16 11/20/16 11/24/16 12/11/16 12/11/16 12/18/16 12/24/16	Oppone at Tenne vs. Greet at Caroli vs. NY G vs. Hous at Philac at Chica- vs. Detro at Washi vs. Arizo at Detro vs. Dalla at Jackso vs. India at Green vs. Chica	2 Interest a control of the control	05	3 Call Fails Fails	Ac He Ta Ta	9 tual eads ils	Result Tenn. w GB win MN win	zin and re and defe	47 ecceive er, Vikings receive er
OFFENSE OFFENSE OFFENSE OFFENSE OFFENSE AT WASHIN OFFENSE DEFENSE VS. ARIZON OFFENSE DEFENSE	SO (10/31/16) 1st 2nd 3rd 4t OIT (11/6/16) 1st 2nd 3rd 4t NGTON (11/13/1 1st 2nd 3rd 4t NA (11/20/16) 1st 2nd 3rd 4t	- h OT - - 6) h OT -	Poss. Poss.	- - TDs - - TDs -	- FGs - - FGs -	PTs - PTs -	DEFENSE 2016 Date 9/11/16 9/18/16 9/25/16 10/3/16 10/9/16 10/31/16 11/616 11/13/16 11/24/16 11/24/16 12/1/16 12/11/16 12/18/16 12/24/16 1/1/17	Oppone at Tenne vs. Greet at Caroli vs. NY G vs. Hous at Philac at Chica vs. Detro at Washi vs. Arizo at Detro vs. Dalla at Jackso vs. India at Green vs. Chica	2 Interest a control of the control	05	3 Call Fails Fails	Ac He Ta Ta	9 tual eads ils	Result Tenn. w GB win MN win	zin and re and defe	47 ecceive er, Vikings receive er
OFFENSE OFFENSE OFFENSE OFFENSE OFFENSE AT WASHIN OFFENSE DEFENSE VS. ARIZON OFFENSE DEFENSE	SO (10/31/16) 1st 2nd 3rd 4t OIT (11/6/16) 1st 2nd 3rd 4t NGTON (11/13/16) 1st 2nd 3rd 4t NA (11/20/16) 1st 2nd 3rd 4t NA (11/20/16) 1st 2nd 3rd 4t NIT (11/24/16)	- h OT - - 6) h OT - -	Poss Poss	- TDs TDs	FGs FGs FGs -	PTs - PTs PTs	DEFENSE 2016 Date 9/11/16 9/18/16 9/25/16 10/3/16 10/9/16 10/31/16 11/616 11/13/16 11/20/16 11/24/16 12/11/16 12/11/16 12/18/16 12/24/16 1/1/17 Regular Sea	Oppone at Tenne vs. Greet at Caroli vs. NY G vs. Hous at Philac at Chica vs. Detro at Washi vs. Arizo at Detro vs. Dalla at Jackso vs. India at Green vs. Chica	2 Interest a control of the control	05	3 Call Fails Fails	Ac He Ta Ta	9 tual eads ils	Result Tenn. w GB win MN win	zin and re and defe	47 ecceive er, Vikings receive er
OFFENSE DEFENSE VS. DETRO OFFENSE DEFENSE AT WASHIN OFFENSE DEFENSE VS. ARIZO OFFENSE AT DETRO	SO (10/31/16) 1st 2nd 3rd 4t OIT (11/6/16) 1st 2nd 3rd 4t NGTON (11/13/1 1st 2nd 3rd 4t NA (11/20/16) 1st 2nd 3rd 4t	- h OT - - 6) h OT - -	Poss Poss	- TDs TDs	FGs FGs FGs -	PTs - PTs -	DEFENSE 2016 Date 9/11/16 9/18/16 9/25/16 10/3/16 10/9/16 10/31/16 11/616 11/13/16 11/20/16 11/24/16 12/11/16 12/11/16 12/18/16 12/24/16 1/1/17 Regular Sea	Oppone at Tenne vs. Greet at Caroli vs. NY G vs. Hous at Philac at Chica vs. Detro at Washi vs. Arizo at Detro vs. Dalla at Jackso vs. India at Green vs. Chica	2 Interest a second se	05	3 Call Fails Fails	Ac He Ta Ta	9 tual eads ils	Result Tenn. w GB win MN win	zin and re and defe	47 ecceive er, Vikings receive er
OFFENSE OFFENSE OFFENSE OFFENSE OFFENSE AT WASHIN OFFENSE DEFENSE VS. ARIZON OFFENSE DEFENSE	SO (10/31/16) 1st 2nd 3rd 4t OIT (11/6/16) 1st 2nd 3rd 4t NGTON (11/13/16) 1st 2nd 3rd 4t NA (11/20/16) 1st 2nd 3rd 4t NA (11/20/16) 1st 2nd 3rd 4t NIT (11/24/16)	- h OT - - 6) h OT - -	Poss Poss	- TDs TDs	FGs FGs FGs -	PTs - PTs PTs	DEFENSE 2016 Date 9/11/16 9/18/16 9/25/16 10/3/16 10/9/16 10/31/16 11/616 11/13/16 11/20/16 11/24/16 12/11/16 12/11/16 12/18/16 12/24/16 1/1/17 Regular Sea	Oppone at Tenne vs. Greet at Caroli vs. NY G vs. Hous at Philac at Chica vs. Detro at Washi vs. Arizo at Detro vs. Dalla at Jackso vs. India at Green vs. Chica	2 Interest a second se	05	3 Call Fails Fails	Ac He Ta Ta	9 tual eads ils	Result Tenn. w GB win MN win	zin and re and defe	47 ecceive er, Vikings receive er

2016 TAKEAWAYS AND TURNOVERS



TAKEAWAYS

- 11 Takeaways (6 INT, 5 FR)
 3 resulted in 16 Vikings points
 1 inside Vikings 20
- 3 First Half Takeaways (1 INT, 2 FR) 1 resulted in 7 Vikings points 1 inside Vikings 20
- 2 1st Quarter Takeaways (0 INT, 2 FR) 1 resulted in 7 Vikings points 0 inside Vikings 20
- 1 2nd Quarter Takeaway (1 INT, 0 FR) 0 resulted in 0 Vikings points 1 inside Vikings 20
- 8 Second Half Takeaways (5 INT, 3 FR) 4 resulted in 19 Vikings points 0 inside Vikings 20
- 3 3rd Quarter Takeaways (3 INT, 0 FR) 3 resulted in 12 Vikings points 0 inside Vikings 20
- 5 4th Quarter Takeaways (2 INT, 3 FR) 1 resulted in 7 Vikings points 0 inside Vikings 20

TURNOVERS

- 1 Turnovers (0 INT, 1 FL)
 - 0 resulted in 0 opponents points
 - 0 inside opponents 20
- 1 First Half Turnovers (0 INT, 1 FL) 0 resulted in 0 opponents points 0 inside opponents 20
- 1 1st Quarter Turnovers (0 INT, 1 FL) 0 resulted in 0 opponents points 0 inside opponents 20
- 0 2nd Quarter Turnovers (0 INT, 0 FL) 0 resulted in 0 opponents points 0 inside opponents 20
- 0 Second Half Turnovers (0 INT, 0 FL) 0 resulted in 0 opponents points 0 inside opponents 20
- 0 3rd Quarter Turnoves (0 INT, 0 FL) 0 resulted in 0 opponents points 0 inside opponents 20
- 0 4th Quarter Turnovers (0 INT, 0 FL) 0 resulted in 0 opponents points 0 inside opponents 20

PLUS/MINUS TURNOVER RATIO

First Half	3 Takeaways	First Half	1 Turnover
First Quarter	2 Takeaways	First Quarter	0 Turnovers
Second Quarter	1 Takeaways	Second Quarter	0 Turnovers
Second Half	8 Takeaways	Second Half	0 Turnovers
Third Quarter	3 Takeaway	Third Quarter	0 Turnovers
Fourth Quarter	5 Takeaways	Fourth Quarter	0 Turnovers
Overtime	0 Takeaways	Overtime	0 Turnovers
	·		

Totals 11 Takeaways Totals 1 Turnover

KEY

INT = Interception FR = Fumbles Recovered FL = Fumbles Lost +10 Turnover Ratio

2016 TAKEAWAYS AND TURNOVERS BREAKDOWN



TAKEAWAYS - FUMBLE RECOVERIES & INTERCEPTIONS

DATE	OPPONENT	TAKEAWAY	QTR.	YD-LINE	RESULT
9-11	Tennessee	Interception - Eric Kendricks; 77-yard return (TD)	3rd	MIN-23	Touchdown
9-11	Tennessee	Fumble; Recover - Hunter (TD)	4th	TEN-24	Touchdown
9-11	Tennessee	Fumble; Forced- Joseph, Recover - Sendejo	4th	TEN-48	Punt
9-18	Green Bay	Fumble; Forced-Kendricks, Recover-Sendejo	1st	GB-10	Fumble
9-18	Green Bay	Fumble; Forced-Robison, Recover-Stephen	4th	MN-46	Punt
9-18	Green Bay	Interception - Trae Waynes; 4-yd return	4th	MN-45	End of Game
9-25	Carolina	Interception - Trae Waynes; no return	2nd	MN-5	End of Half
9-25	Carolina	Interception - Terence Newman; no return	3rd	CAR-43	Field Goal
9-25	Carolina	Interception - Tom Johnson; 5-yd return	4th	MN-31	Punt
10-3	New York	Fumble; Recover - Sherels	1st	NYG-41	Touchdown
10-3	New York	Interception - Xavier Rhodes 29-yard return	3rd	MN-28	Field Goal

TURNOVERS - FUMBLES LOST & HAD INTERCEPTED

DATE	OPPONENT	TURNOVER	QTR.	YD-LINE	RESULT
9-18	Green Bay	Fumble - Sendejo; Forced - Cobb, Recover-Cobb	1st	GB-13	Punt

FUMBLE BREAKDOWN

FUMBLE BREAKDOWN								
PLAYER	FUMBLES	LOST						
Andrew Sendejo	1	1						
Adam Thielen	1	0						
Tom Johnson	1	0						
TOTAL	3	1						

2016 SCORING DRIVES



		Poss.		Net	How	•
Opponent	Plays	Time	Quarter	Yards	Acquired	Scoring Play
Tennessee Titans (9/11)	4	1:04	3	2	Kickoff	B. Walsh 50-yard Field Goal
Tennessee Titans (9/11)	11	5:31	3	58	Punt	B. Walsh 33-yard Field Goal
Tennessee Titans (9/11)	10	4:05	4	42	Punt	B. Walsh 45-yard Field Goal
Tennessee Titans (9/11)	7	4:33	4	45	Punt	B. Walsh 30-yard Field Goal
Green Bay Packers (9/18)	10	4:46	2	54	Punt	K. Rudolph 8-yard Toouchdown Reception
Green Bay Packers (9/18)	6	2:46	3	87	Downs	S. Diggs 25-yard Touchdown Reception
Carolina Panthers (9/25)	10	5:17	3	79	Kickoff	K. Rudolph 15-yard Touchdown Reception
Carolina Panthers (9/25)	7	2:46	4	33	Interception	B. Walsh 28-yard Field Goal
Carolina Panthers (9/25)	11	5:55	4	49	Punt	B. Walsh 31-yard Field Goal
New York Giants (10/3)	6	2:43	1	41	Fumble	M. Asiata 1-yard Touchdown Run
New York Giants (10/3)	9	4:56	2	75	Punt	K. Rudolph 7-yard Touchdown Reception
New York Giants (10/3)	6	2:16	3	17	Interception	B. Walsh 44-yard Field Goal
New York Giants (10/3)	8	4:18	4	76	Kickoff	J. McKinnon 4-yard Touchdown Run

DEFENSIVE & SPECIAL TEAMS TOUCHDOWNS

Opponent	Quarter	Yards	Scoring Play
Tennesee Titans	3rd	77	Eric Kendricks 77-yard Interception Return
Tennessee Titans	4th	24	Danielle Hunter 24-yard Fumble Return
Carolina Panthers	1st		Danielle Hunter Safety (Cam Newton Sacked)
Carolina Panthers	2nd	54	Marcus Sherels 54-yard Punt Return

2016 LEAGUE LEADERS



OFFENSE

Category	NFC Rank	NFL Rank	Value
Turnover Differential	1st	1st	+10
Giveaways	T1st	T1st	0
Fumbles Lost	T1st	T1st	0
Times Sacked	T3rd	T4th	4
Scoring Differential	2nd	3rd	+38
2nd Half Scoring Differential	2nd	3rd	+36
Passer Rtng on 21-yd+ Att.	3rd	8th	125.0
10-Play Drives	T6th	T13th	7
Five-Minute Drives	T6th	T9th	5
Passer Rating	7th	12th	98.3
Avg. Margin of Victory	7th	13th	+10
3rd and 4th - and -1	T7th	T11th	80%
Points on 10-Play Drives	8th	15th	24
Avg Time of Scoring Drives	9th	17th	3:33
Completion %	9th	13th	65.6%

DEFENSE

Category Opp. 20+ Yard Rushes	NFC Rank T1st	NFL Rank T1st	Value 0
Opp. 4th Down Conversions	T1st	T1st	0
Sacks on First Down	1st	1st	7
Sacks	1st	2nd	15
Sack Yards	1st	1st	116
Opp. Yards Per Play	2nd	4th	4.64
Takeaways	2nd	2nd	11
Opp. Points Per Game	2nd	2nd	12.5
Offensive Points Allowed	2nd	2nd	50
Opp. 20+ Yard Plays	T2nd	T3rd	9
Opp. Yards Per Play Inside-30	3rd	3rd	2.53
Opp. Rush Yds PP Inside-30	3rd	4th	1.67
Opp. Yards Per Play In RZ	3rd	4th	2.05
Opp. Yards Per Game	4th	6th	295.0
Opp. Rushing Yards Per Game	4th	8th	82.5
Opp. Passer Rating	4th	6th	67.7
Points Allowed on First Poss.	4th	8th	22

SPECIAL TEAMS

Category	NFC Rank	NFL Rank	Value
Avg. Starting Position after KO	1st	1st	28.1
Opp. Punt Returns of 20+Yards	T1st	T1st	0
Opp. Punt Return Avg.	1st	2nd	3.2
Kickoff Return Avg.	2nd	5th	26.3
Opp. Two-Point Conversion %	T1st	T1st	0%
Kickoff Return Yds Per Game	4th	9th	52.5
Punt Return Avg.	7th	11th	12.9

2016 VIKINGS INDIVIDUAL SINGLE-GAME BESTS



VIKINGS OFFENSE

RUSHING		
Yards Rushing Rushing Attempts TDs Rushing Longest Rush Longest TD Rush	85 19 1 25 4	Jerick McKinnon vs. New York Giants (10/3/16) Adrian Peterson at Tennessee (9/11/16) 2 times, last Jerick McKinnon vs. New York Giants (10/3/16) Jerick McKinnon vs. New York Giants (10/3/16) Jerick McKinnon vs. New York Giants (10/3/16)
PASSING Yards Passing Passing Attempts Passes Completed TDs Passing Longest Pass Longest TD Pass	286 36 26 2 46 25	Sam Bradford vs. Green Bay (9/18/16) Sam Bradford vs. New York Giants (10/3/16) Sam Bradford vs. New York Giants (10/3/16) Sam Bradford vs. Green Bay (9/18/16) Sam Bradford vs. Green Bay (9/18/16) Sam Bradford vs. Green Bay (9/18/16)
RECEIVING Yards Receiving Receptions Longest Reception TDs Receiving	182 9 46 1	Stefon Diggs vs. Green Bay (9/18/16) Stefon Diggs vs. Green Bay (9/18/16) Stefon Diggs from Sam Bradford vs. Green Bay (9/18/16) 3 times, last Kyle Rudolph vs. New York Giants (10/3/16)

VIKINGS DEFENSE

Interceptions	1	6 times, last Xavier Rhodes vs. New York Giants (10/3/16)
Longes't Interception Return	77t	Eric Kendricks at Tennessee (9/11/16)
Fumble Recoveries	1	4 times, last Shamar Stephen vs. Green Bay (9/18/16)
Longest Fumble Return	24t	Danielle Hunter at Tennessee (9/11/16)
Forced Fumbles	1	2 times, last Brian Robison vs. Green Bay (9/18/16)
QB Sacks	3	Everson Griffen at Carolina (9/25/16)
Solo Tackles	11	Trae Waynes at Tennessee (9/11/16)
Assisted Tackles	6	Linval Joseph at Tennessee (9/11/16)
Combined Tackles	12	2 times, last Eric Kendricks at Carolina (9/25/16)
TFLs	3	2 times, last Everson Griffen at Carolina (9/25/16)
QB Hurries	10	Tom Johnson at Carolina (9/25/16)
Passes Defensed	2	4 times, last Xavier Rhodes vs. New York Giants (10/3/16)

VIKINGS SPECIAL TEAMS

Field Goals Made	4	Blair Walsh at Tennessee (9/11/16)
Field Goals Attempted	6	Blair Walsh at Tennessee (9/11/16)
Longest Field Goal	50	Blair Walsh at Tennessee (9/11/16)
Longest Punt	62	Jeff Locke at Carolina (9/25/16)
Longest Punt Return	54t	Marcus Sherels at Carolina (9/25/16))
Longest Kickoff Return	61	Cordarrelle Patterson at Tennessee (9/11/16)
Field Goal Block	-	
PAT Block	-	
Tackles	2	3 times, last Anthony Harris at Carolina (9/25/16)
Fumble recoveries	1	Marcus Sherels at NÝ Giants (10/3/16)

2016 OPPONENTS INDIVIDUAL SINGLE-GAME BESTS



OPPONENTS OFFENSE

Yards Rushing Rushing Attempts TDs Rushing Longest Rush Longest TD Rush	50 13 1 17 10	Eddie Lacy vs. Green Bay (9/18/16) DeMarco Murray at Tennessee (9/11/16) 3 times, last Orleans Darkwa vs. New York Giants (10/3/16) Orleans Darkwa vs. New York Giants (10/3/16) Aaron Rodgers vs. Green Bay (9/18/16)
PASSING Yards Passing Passing Attempts Passes Completed TDs Passing Longest Pass Longest TD Pass	271 45 25 2 67 6	Marcus Mariota at Tennessee (9/11/16) Eli Manning vs. New York Giants (10/3/16) 2 times, last Eli Manning vs. New York Giants (10/3/16)) Marcus Mariota at Tennessee (9/11/16) Eli Manning vs. New York Giants (10/3/16) Marcus Mariota at Tennessee (9/11/16)
RECEIVING Yards Receiving Receptions Longest Reception TDs Receiving	76 7 67 2	Tajae Sharpe at Tennessee (9/11/16) 2 times, last Bobby Rainey vs. New York Giants (10/3/16) Paul Perkins from Eli Manning vs. New York Giants (10/3/16) DeMarco Murray at Tennessee (9/11/16)

OPPONENTS DEFENSE

OPPONENTS SPECIAL TEAMS

Field Goals Made	1	3 times, last Josh Brown vs. New York Giants (10/3/16)
Field Goals Attempted	1	3 times, last Josh Brown vs. New York Giants (10/3/16
Longest Field Goal	48	Graham Gano at Carolina (9/25/16)
Longest Punt	64	Brett Kern at Tennessee (9/11/16)
Longest Punt Return	14	Marc Mariani at Tennessee (9/11/16)
Longest Kickoff Return	44	Dwayne Harris vs. New York Giants (10/3/16)
Field Goal Block	-	•
PAT Block	-	
Tackles	3	Dwayne Harris vs. New York Giants (10/3/16)

2016 VIKINGS & OPPONENTS TEAM SINGLE GAME BEST



VIKINGS OFFENSE

Points	24	vs. New York Giants (10/3/16)
First Downs	22	vs. New York Giants (10/3/16)
Total Offense	366	vs. New York Giants (10/3/16)
Net Yards Rushing	104	vs. New York Giants (10/3/16)
Net Yards Passing	286	vs. Green Bay (9/18/16)
Rushing Attempts	33	vs. New York Giants (10/3/16)
Passing Attempts	36	vs. New York Giants (10/3/16)
Passes Completed	26	vs. New York Giants (10/3/16)

VIKINGS DEFENSE

Points	10	2 times, last vs. New York Giants (10/3/16)
Interceptions	3	at Carolina (9/25/16)
Longest Interception Return	77t	at Tennessee (9/11/16)
Longest Fumble Return	24t	at Tennessee (9/11/16)
QB Sacks	8	at Carolina (9/25/16)
QB Hurries	36	at Carolina (9/25/16)
Tackles for Loss	8	at Carolina (9/25/16)
Forced Fumbles	4	vs. Green Bay (9/18/16)
Passes Defensed	6	2 times, last at Carolina (9/25/16)
Solo Tackles	54	at Carolina (9/25/16)
Combined Tackles	84	at Carolina (9/25/16)

OPPONENTS OFFENSE

Points	16	at Tennessee (9/11/16)
First Downs	20	vs. Green Bay (9/18/16)
Total Offense	339	vs. New York Giants (10/3/16)
Net Yards Rushing	105	at Carolina (9/25/16)
Net Yards Passing	271	at Tennessee (9/11/16)
Rushing Attempts	28	at Carolina (9/25/16)
Passing Attempts	45	vs. New York Giants (10/3/16)
Passes Completed	25	2 times, last vs. New York Giants (10/3/16)

OPPONENTS DEFENSE

Interceptions	-	
Longest Interception Return	-	
Longest Fumble Return	-	
QB Sacks	4	vs. Green Bay (9/18/16)
QB Hurries	10	vs. Green Bay (9/18/16)
Tackles for Loss	9	vs. Green Bay (9/18/16)
Forced Fumbles	1	vs. Green Bay (9/18/16)
Passes Defensed	5	vs. New York Giants (10/3/16)
Solo Tackles	40	2 times, last vs. Green Bay (9/18/16)
Combined Tackles	54	at Carolina (9/25/16)

2016 WEEK-BY-WEEK LEADERS



OPPONENT RU	JSHES	RUSH YDS	RECEPT.	REC. YDS	SACKS	TACKLES
	eterson (19)	A. Peterson (31)	S. Diggs (7)	S. Diggs (103)	Joseph (1.0) Hunter (1.0)	Waynes (12)
9/18 vs. Green Bay A. Pe	eterson (12)	A. Peterson (19)	S. Diggs (9)	S. Diggs (182)	Robison (1.0) Griffen (1.0) Joseph (1.0) Johnson (1.0) Hunter (1.0)	Sendejo (11)
9/25 at Carolina J. Mc	Kinnon (16)	J. McKinnon (45)	K. Rudolph (7)	K. Rudolph (70)	Griffen (3.0)	Kendricks (12)
10/3 vs. NYG J. McK	innon (18)	J. McKinnon (85)	K. Rudolph (5) S. Diggs (5 C. Patterson (5)	K. Rudolph (55)	None	H. Smith (9)
10/9 vs. Houston	_					
10/23 at Philadelphia	_					
10/31 at Chicago	_					
11/6 vs. Detroit	_					
11/13 at Washington	_					
11/20 vs. Arizona	_					
11/24 at Detroit	_					
12/1 vs. Dallas	_					
12/11 at Jacksonville	_					
12/18 vs. Indianapolis	_					
12/24 at Green Bay	_					
1/1/17 vs. Chicago	_					

2016 GAME-BY-GAME STARTERS



VIKINGS OFFENSE

Date/Opp. 9/11	WR	LT	LG	C	RG	RT	TE	WR/TE	QB	RB	FB/TE/WR
at Tennessee	Diggs	Kalil	Boone	Berger	Fusco	A. Smith	Rudolph	Johnson	Hill	Peterson	<u>Line</u>
9/18 vs. Green Bay	Diggs	Kalil	Boone	Berger	Fusco	A. Smith	Rudolph	Johhnson	Bradford	Peterson	Thielen
9/25 at Carolina	Diggs	Clemmings	Boone	Berger	Fusco	A. Smith	Rudolph	Patterson	Bradford	Asiata	Ellison
10/3 vs. NYG	Diggs	Clemmings	Boone	Berger	Fusco	A. Smith	Rudolph	Ellison	Bradford	McKinnon	Line

10/9 vs. Houston

10/23 at Philadelphia

10/31 at Chicago

11/6 vs. Detroit

11/13 at Washington

11/20 vs. Arizona

11/24 at Detroit

12/1 vs. Dallas

12/11 at Jacksonville

12/18 vs. Indianapolis

12/24 at Green Bay

1/1/17 vs. Chicago

VIKINGS DEFENSE

Date/Opp.	LE	DT	NT	RE	SLB	MLB	WLB/DB	LCB	RCB	FS	SS
9/11 at Tennessee	Robison	Stephen	Joseph	Griffen	Barr	Kendricks	Greenway	Newman	Waynes	H. Smith	<u>Sendejo</u>
9/18 vs. Green Bay	Robison	Stephen	Joseph	Griffen	Barr	Kendricks	Munnerlyn	Newman	Waynes	H. Smith	<u>Sendejo</u>
9/25t at Carolina	Robison	Stephen	Joseph	Griffen	Barr	Kendricks	Munnerlyn	Newman	Rhodes	H. Smith	Sendejo
10/3 vs. NYG	Robison	Stephen	Joseph	Griffen	Barr	Kendricks	Munnerlyn	Newman	Rhodes	H. Smith	<u>Sendejo</u>

10/9 vs. Houston

10/23 at Philadelphia

10/31 at Chicago

11/6 vs. Detroit

11/13 at Washington

11/20 vs. Arizona

11/24 at Detroit

12/1 vs. Dallas

12/11 at Jacksonville

12/18 vs. Indianapolis

12/24 at Green Bay

1/1/17 vs. Chicago

2016 LONG PLAYS

RUSHES OF 15+ YARDS (1)

25 Jerick Mckinnonn vs. New York (10/3/16)

CATCHES OF 20+ YARDS (10)

- Stefon Diggs from Sam Bradford vs. Green Bay (9/18/16) 44 Stefon Diggs from Sam Bradford vs. Green Bay (9/18/16)
- 40 Charles Johnson from Sam Bradford vs. New York (10/3/16)
- 33 Stefon Diggs from Sam Bradford vs. Green Bay (9/18/16) 33
- Stefon Diggs from Shaun Hill at Tennessee (9/11/16) 30 Charles Johnson from Sam Bradford vs. New York (10/3/16)
- 25t Stefon Diggs from Sam Bradford vs. Green Bay (9/18/16)
- Cordarrelle Patterson from Sam Bradford vs. New York (10/3/16) 21
- 21 Stefon Diggs from Sam Bradford vs. New York (10/3/16) 21 Kyle Rudolph from Shaun Hill at Tennessee (9/11/16)
- Adam Thielen from Shaun Hill at Tennessee (9/11/16) 21

PASSES OF 20+ YARDS (10)

- 46 Sam Bradford to Stefon Diggs vs. Green Bay (9/18/16)
- 44 Sam Bradford to Stefon Diggs vs. Green Bay (9/18/16)
- 40 Sam Bradford to Charles Johnson vs. New York (10/3/16)
- Shaun Hill to Stefon Diggs at Tennessee (9/11/16) 33
- 30 Sam Bradford to Charles Johnson vs. New York (10/3/16)
- Sam Bradford to Stefon Diggs vs. Green Bay (9/18/16) 25t
- Sam Bradford to Cordarrelle Patterson vs. New York (10/3/16) 21
- Sam Bradford to Stefon Diggs vs. New York (10/3/16) 21
- 21 Shaun Hill to Kyle Rudolph at Tennessee (9/11/16)
- Shaun Hill to Adam Thielen at Tennessee (9/11/16)

FUMBLE RETURNS OF 10+ YARDS (1)

24t Danielle Hunter at Tennessee (9/11/16)

RETURNS OF 10+ YARDS (2)

- Eric Kendricks at Tennessee (9/11/16) 77t
- Xavier Rhodes vs. New York Giants (10/3/16)

LONG FIELD GOALS OF 40+ (4)

- Blair Walsh at Tennessee (9/11/16)
- Blair Walsh vs. Green Bay (9/18/16)
- 45 Blair Walsh at Tennessee (9/11/16)
- Blair Walsh vs. New York Giants (10/3/16)

LONG TDs OF 15+ YARDS (4)

- Eric Kendricks Interception Return at Tennessee (9/11/16)
- 25 Stefon Diggs from Sam Bradford vs. Green Bay (9/18/16) Danielle Hunter Fumble Return at Tennessee (9/11/16)
- 24 15 Kyle Rudolph from Sam Bradford at Carolina (9/25/16)

PUNTS OF 50+ YARDS (8)

- Jeff Locke at Carolina (9/25/16)
- Jeff Locke at Carolina (9/25/16)
- 53 Jeff Locke at Carolina (9/25/16)
- 53 Jeff Locke vs. New York (10/3/16) 53 Jeff Locke vs. New York (10/3/16)
- 51 Jeff Locke at Tennessee (9/11/16)
- 50 Jeff Locke at Carolina (9/25/16)
- Jeff Locke vs. New York (10/3/16)

2016 GAMEDAY INACTIVES



AT TENNESSEE (9/11/16)

LB Kentrell Brothers, C Nick Easton, TE MyCole Pruitt, CB Xavier Rhodes, LB Edmond Robinson, T Jeremiah Sirles, WR Jarius Wright

VS. GREEN BAY (9/18/16)

LB Kentrell Brothers, C Nick Easton, DT Sharrif Floyd, TE MyCole Pruitt, CB Xavier Rhodes, LB Edmond Robinson, WR J. Wright

AT CAROLINA (9/25/16)

LB Kentrell Brothers, C Nick Easton, DT S harrif Floyd, RB Ronnie Hillman, TE MyCole Pruitt, WR Laquon Treadwell

VS. NY Giants (10/3/16)
G Willie Beavers, LB Kentrell Brothers, C Nick Easton, DT Sharrif Floyd, RB Ronnie Hillman, TE David Morgan, WR Jarius Wright

VS. HOUSTON (10/9/16)

AT PHILADELPHIA (10/23/16)

AT CHICAGO (10/31/16)

VS. DETROIT (11/6/16)

AT WASHINGTON (11/13/16)

VS. ARIZONA (11/20/16)

VS. DALLAS (12/1/16)

AT JACKSONVILLE (12/11/16)

VS. INDIANAPOLIS (12/18/16)

AT GREEN BAY (12/24/16)

VS. CHICAGO (1/1/17)



VIKINGS 25, TITANS 16

At Nissan Stadium, September 11, 2016

Attendance – 63,816

VISITOR:	Minnesota Vikings	0	0	12	13	0	25
HOME:	Tennessee Titans	3	7	0	6	0	16

Scoring Plays

Team	Qtr	Time	Play Description (Extra Point) (Drive Info)	Visitor	Home
Titans	1	4:45	R.Succop 28 yd. Field Goal (8-53, 4:24)	0	3
Titans	2	0:41	D.Murray 6 yd. pass from M.Mariota (R.Succop kick) (13-73, 4:14)	0	10
Vikings	3	13:56	B.Walsh 50 yd. Field Goal (4-2, 1:04)	3	10
Vikings	3	5:59	B.Walsh 33 yd. Field Goal (11-58, 5:31)	6	10
Vikings	3	1:24	E.Kendricks 77 yd. interception return (kick failed, wr)	12	10
Vikings	4	11:17	B.Walsh 45 yd. Field Goal (10-42, 4:05)	15	10
Vikings	4	11:03	D.Hunter 24 yd. fumble return (B.Walsh kick)	22	10
Vikings	4	2:36	B.Walsh 30 yd. Field Goal (7-45, 4:33)	25	10
Titans	4	0:28	D.Murray 4 yd. pass from M.Mariota (pass failed) (9-74, 2:08)	25	16

	VIKINGS	TITANS
First Downs	15	19
Rushes/Yards	28/65	22/64
Passing Yards	236	271
Punt Return/Yards	3/19	1/14
KO Return/Yards	1/61	5/118
Passes (A-C-I)	33-18-0	41-25-1
Times Sacked/Yards	0-0	2-19
Punts	3	5
Fumbles/Lost	0-0	2-2
Penalties/Yards	3-39	2-10
Possession Time	29:35	30:25

PASSING

VIKINGS – Hill 18-33-236, 54.5%, 0 TD, 0 INT - 77.3 **TITANS** – Mariota 25-41-271, 61% 2 TD, 1 INT - 86.5

RUSHING

VIKINGS – A. Peterson 19-31, M. Asiata 4-13, S. Hill 2-8, C. Patterson 1-8, J. McKinnon 1-6

TITANS – D. Murray 13-42, M. Mariota 4-19, D. Henry 5-3

RECEIVING

VIKINGS – S. Diggs.7-103, K. Rudolph 4-65, A. Thielen 4-54, C. Patterson 1-6, C. Johnson 1-5, J. McKinnon 1-3

TITANS – T. Sharpe 7-76, D. Murray 5-35, D. Walker 3-42, A. Johnson 3-30, R. Matthews 3-26, D. Henry 2-41, H. Douglas 2-21

SACKS

VIKINGS – L. Joseph 1.0, D. Hunter, 1.0 **TITANS** –None

TACKLES

VIKINGS – T. Waynes 11-1-12, H. Smith 6-3-9, L. Joseph 2-6-8, E. Kendricks 5-2-7, T. Newman 6-1-7, A. Sendejo 3-2-5, D. Hunter 3-1-4, A. Barr 2-1-3, E. Griffen 3-0-3, B. Robison 1-1-2, C. Munnerlyn 1-1-2, S. Stephen 1-0-1 **TITANS** – D. Searcy 8-0-8, A. Williamson 3-3-6, K. Byard 4-0-4, J. Casey 3-1-4, B. McCain 3-0-3, J. McCourty 3-0-3, P. Cox 3-0-3, D. Stafford 3-0-3, R. Johnson 2-1-3, W. Woodyard 2-0-2, K. Klug 2-0-2, A. Woods 2-0-2, S. Spence 1-1-2, A. Blackson 1-1-2, D. Morgan 0-2-2, Au. Johnson 0-1-1

INTERCEPTIONS

VIKINGS – E. Kendricks (1) TITANS – None

GAME NOTES

- The Vikings are now in 31-24-1 on opening day.
- The duo of Eric Kendricks and Danielle Hunter, each scoring their first career touchdowns, mark the 6th time in team history that one player scored by an interception and one scored by a fumble return.
- 1) 26t Roy Winston (fum), 47t Ed Sharockman (int) vs. Green Bay, 10/13/1963
- 2) 0t Jim Lindsey (fum), 29t Roy Winston (int) vs. Detroit, 12/11/1971
- 3) 25t Carlos Jenkins (fum), 27t Chris Doleman (int) vs. Tampa Bay, 11/8/1992
- 4) 12t Corey Fuller (fum), 45t Orlando Thomas (int) vs. Pittsburgh, 9/24/1995
- 5) 0t Ben Leber (fum), 45t E.J. Henderson (int) vs. Detroit, 10/8/2006
- 6) 24t Danielle Hunter (fum), 77t Eric Kendricks (int) vs. Tennessee, 9/11/2016
- Eric Kendricks 77 yard interception return ranks 6th longest by a linebacker.
- 1) 94t Walker Lee Ashley vs. Chicago, 12/19/1988
- 2) 91t Chad Greenway vs. San Diego, 9/27/2015
- 3) 84t Jack Del Rio @ Chicago, 11/2/1992
- 4) 80t Mike Nattiel vs. Seattle, 12/7/2003
- 5) 78t Jesse Solomon vs. New Orleans, 12/4/1988
- 6) 77t Eric Kendricks @ Tennessee, 9/11/2016
- Kyle Rudolph moved into 4th place all-time among tight ends in career yards.
- 1) 6,307 Steve Jordan, 1982-94
- 2) 2,424 Visanthe Shiancoe, 2007-11
- 3) 1,919 Stu Voigt, 1970-80
- 4) 1,846 Kyle Rudolph, 2011-16
- 5) 1,822 Joe Senser, 1980-84
- Brian Robison becomes only the 5th player in team history to start in 50 consecutive games at defensive end.
- 1) 270 Jim Marshall, 9/17/1961 12/16/1979
- 2) 125 Carl Eller, 9/22/1967 12/20/1975
- 3) 111 Chris Doleman, 12/7/1986 12/31/1993
- 4) 96 Jared Allen, 9/8/2008 12/29/2013
- 5) 50 Brian Robison, 12/30/12 9/11/2016
- The last time the Vikings offense didn't give up a sack or throw an interception in game before today was 9/28/2014, Teddy Bridgewater vs. Atlanta. The last time this happened in a season opener was 9/7/2014 vs. the Rams when Shaun Hill was the QB for St. Louis.



VIKINGS 17, PACKERS 14

At U.S. Bank Stadium, September 18, 2016 Attendance – 66, 813

		1	2	3	4	OI	rotai
VISITOR:	Green Bay Packers	7	0	0	7	0	14
HOME:	Minnesota Vikings	0	10	7	0	0	17

-	Scoring Plays ————					
Team	Qtr	Time	Play Description (Extra Point) (Drive Info)	Visitor	Home	
Packers	1	5:39	J.Nelson 1 yd. pass from A.Rodgers (M.Crosby kick) (5-52, 3:08)	7	0	
Vikings	2	10:14	K.Rudolph 8 yd. pass from S.Bradford (B.Walsh kick) (10-54, 4:46)	7	7	
Vikings	2	0:27	B.Walsh 46 yd. Field Goal (8-59, 4:14)	7	10	
Vikings	3	2:11	S.Diggs 25 yd. pass from S.Bradford (B.Walsh kick) (6-87, 2:46)	7	17	
Packers	4	12:41	A.Rodgers 10 yd. run (M.Crosby kick) (10-75, 4:30)	14	17	
Paid Attenda	ance: 66,8	13		Tir	me: 3:12	

	PACKERS	VIKINGS
First Downs	20	15
Rushes/Yards	23/83	22/30
Passing Yards	180	254
Punt Return/Yards	1/2	0/0
KO Return/Yards	1/21	2/62
Passes (A-C-I)	36-20-1	31-22-0
Times Sacked/Yards	5-33	4-32
Punts	5	7
Fumbles/Lost	4-2	2-1
Penalties/Yards	6-72	13-137
Possession Time	29:42	30:18

PASSING

VIKINGS – Bradford 22-31-286, 71%, 2 TD, 0 INT - 121.2 **PACKERS** – Rodgers 20-36-213, 55.5%, 1 TD, 1 INT - 70.7

RUSHING

VIKINGS – A. Peterson 12-19, M. Asiata 6-14, J. McKinnon 2-2 **PACKERS** – E. Lacy 12-50, A. Rodgers 3-29-1 TD, R. Cobb 1-1

RECEIVING

VIKINGS – S. Diggs 9-182-1 TD, A. Thielen 4-41, K. Rudolph 3-31, C. Johnson 2-15, A. Peterson 2-7, M. Asiata 1-11

PACKERS – J. Nelson 5-73, R. Cobb 5-42, J. Cook 4-31, D. Adams 3-26, R. Rodgers 2-25, J. Starks 1-16

SACKS

VIKINGS – L. Joseph 1.0, D. Hunter 1.0, E. Griffen 1.0, Tom Johnson 1.0, B. Robison 1.0

PACKERS – J. Peppers 1.5, M. Daniels 1.0, C. Matthews 1.0, N. Perry 0.5

TACKLES

VIKINGS – A. Sendejo 8-3-11, H. Smith 5-3-8, L. Joseph 5-3-8, T. Waynes 3-2-5, E. Kendricks 3-2-5, T. Johnson 2-3-5, S. Stephen 3-2-5, D. Hunter 3-1-4, T. Newman 2-1-3, A, Barr 2-1-3, C. Greenway 1-2-3, E. Griffen 2-1-3, B. Robison 1-1-2

PACKERS – L. Gunter 6-0-6, J. Ryan 3-3-6, J. Thomas 5-0-5, B. Martinez 4-1-5, D. Randall 4-0-4, M. Daniels 3-1-4, C. Matthews 3-0-3, H. Clinton-Dix 3-0-3, N. Perry 0-3-3, K. Clark 2-0-2, Q. Rollins 2-0-2, M. Hyde 2-0-2, J. Peppers 1-1-2, L. Guion 1-1-2, D. Jones 1-0-1, K. Fackrell 1-0-1, M. Burnet 0-1-1

INTERCEPTIONS

VIKINGS – T. Waynes 1-4 PACKERS – None

GAME NOTES

- The Vikings are now 18-17 in Sunday Night games and 11-6 at home. Against the Packers, the Vikings are 3-4 on SNF.
- The Vikings improve their record to 51-59-2 vs. the Packers and 27-28 at home. In the month of September, the Vikings are 11-6 vs. Green Bay.
- Jeff Locke tied a team record with 5 punts inside the 20.
 1t) 5 Jeff Locke vs. Green Bay, 9/18/2016
 - 1t) 5 Jen Locke vs. Green bay, 9/16/2019
- 1t) 5 Chris Kluwe vs. Atlanta, 9/9/2007
- 1t) 5 Mitch Berger @ Indianapolis, 12/24/2000
- 1t) 5 Mitch Berger @ Chicago, 9/15/1996 1t) 5 Mike Saxon vs. New Orleans, 11/6/1994
- 1t) 5 Fred Cox vs. Los Angeles, 11/3/1963
- · The Vikings set a new home attendance record.
- 1) 66,813 vs. Green Bay, 9/18/2016
- 2) 64,482 vs. Green Bay, 11/2/2003
- Stefon Diggs becomes only the 3rd receiver to have back to back 100 yard games receiving in weeks one and two and the first since Cris Carter in 1997.
- 1) Gene Washington, 1969 (152, 172)
- 2) Cris Carter, 1997 (121, 107)
- 3) Stefon Diggs, 2016 (103, 182)
- Stefon Diggs receiving yards after two games start of season ranks 2nd most.
- 1) 324 Gene Washington, 1969
- 2) 285 Stefon Diggs, 2016
- 3) 232 Sammy White, 1981
- Sam Bradford set a team record for most passing yards in first game played as Vikings QB.
- 1) 286 Sam Bradford vs. Green Bay, 9/18/2016
- 2) 250 Fran Tarkenton vs. Chicago, 9/17/1961
- 3) 234 Tony Adams vs. Green Bay, 10/4/1987
- The Vikings defense 5 sacks of Aaron Rodgers set a team record for most career opponent QB sacks.
- 1) 52 Aaron Rodgers, Green Bay, 2005-16
- 50 Brett Favre, Green Bay, 1991-2007
- 3) 45 Greg Landry, Detroit, 1969-77
- Kyle Rudolph moved into 4th place all-time among Tight Ends in career receptions.
- 1) 498 Steve Jordan, 1982-94
- 2) 208 Visanthe Shiancoe, 2007-11
- 3) 192 Jim Kleinsasser, 1999-11
- 4) 189 Kyle Rudolph, 2011-16
 - 186 Jermaine Wiggins, 2004-06

5)



VIKINGS 22, PANTHERS 10

At Bank of America Stadium, September 25, 2016 Attendance - 73, 813

		1	2	3	4	ΟI	rotai
VISITOR:	Minnesota Vikings	2	6	8	6	0	22
HOME:	Carolina Panthers	10	0	0	0	0	10

Scoring Plays

Team	Qtr	Time	Play Description (Extra Point) (Drive Info)	Visitor	Home
Panthers	1	10:52	G.Gano 48 yd. Field Goal (7-48, 4:08)	0	3
Panthers	1	5:20	C.Newton 3 yd. run (G.Gano kick) (7-57, 3:51)	0	10
Vikings	1	1:44	C.Newton sacked in end zone by D.Hunter for a Safety	2	10
Vikings	2	3:21	M.Sherels 54 yd. punt return (kick failed, wr)	8	10
Vikings	3	9:43	K.Rudolph 15 yd. pass from S.Bradford (J.McKinnon run) (10-79, 5:17)	16	10
Vikings	4	13:14	B.Walsh 28 yd. Field Goal (7-33, 2:46)	19	10
Vikings	4	5:07	B.Walsh 31 yd. Field Goal (11-49, 5:55)	22	10
Paid Attendance: 73,813			ne: 3:05		

	VIKINGS	PANTHERS
First Downs	13	18
Rushes/Yards	24/58	28/105
Passing Yards	153	201
Punt Return/Yards	2/58	2/0
KO Return/Yards	3/58	2/44
Passes (A-C-I)	28-18-0	36-22-3
Times Sacked/Yards	2-18	8-64
Punts	7	4
Fumbles/Lost	1-0	0-0
Penalties/Yards	6-42	10-65
Possession Time	25:08	34:52

PASSING

VIKINGS - S. Bradford 18-28-171, 64.3%, 1 TD, 0 INT - 93.0 **PANTHERS** – C. Newton 21-35-262, 60%, 0 TD, 3 INT - 47.6, D. Anderson 1-1-3, 100%, 0 TD, 0 INT - 79.2

RUSHING

VIKINGS – J. McKinnon 16-45, M. Asiata 6-15

PANTHERS - C. Artis-Payne 12-47, C. Newton 7-26-1 TD, F. Whittaler 5-22, T. Ginn 2-5, M. Tolbert 2-5

RECEIVING

VIKINGS – K. Rudolph 7-70-1 TD, S. Diggs 4-40, A. Thielen 3-29, R. Ellison 1-18, C. Patterson 1-8, M. Asiata 1-4, J. McKinnon 1-2

PANTHERS – G. Olsen 6-64, F. Whittaker 5-34, C. Brown 4-57, T. Ginn 3-62, M. Tolbert 2-14, E. Dickson 1-23, C. Artis-Payne 1-11

SACKS

VIKINGS – E. Griffen 3.0, H. Smith 1.0, L. Joseph 1.0, A. Barr 1.0, D. Hunter 1.0 B. Robison 1.0

PANTHERS - T. Davis 1.0, L. Edwards 1.0

TACKLES

VIKINGS – E. Kendricks 7-5-12, A. Barr 9-2-11, L. Joseph 2-5-7, T. Waynes 6-0-6, A. Sendejo 4-2-6, H. Smith 6-0-6, C. Munnerlyn 3-3-6, T. Newman 4-1-5, D.Hunter 1-4-5, S. Stephen 1-4-5, E. Griffen 3-1-4, C. Greenway 2-1-3, B. Robison 2-1-3, T. Johnson 3-0-3, E. Lamur 1-0-1, M. Alexander 0-1-1 **PANTHERS** – L. Kuechly 9-4-13, T. Davis 7-3-10, K. Coleman 2-5-7, K. Short 1-4-5, K. Ealy 0-4-4, L. Edwards 2-1-3, J. Bradberry 2-1-3, R. McClain 2-1-3, S. Lotulelei 0-2-2, T. Boston 1-0-1, M. Addison 1-0-1, C. Johnson 1-0-1, V. Butler 0 - 1 - 1

INTERCEPTIONS

VIKINGS – T. Waynes 1-0, T. Newman 1-0, Tom Johnson 1-5 **PANTHERS** - None

GAME NOTES

- The Vikings improve their record to 8-5 vs. Carolina and 2-2 away. In the month of September, the Vikings are 3-2 vs. the Panthers.
- Last time the Vikings were 3-0 was 2009.
- The last time the Vikings had a safety was Jared Allen vs. Denver, 12/4/2011 before Danielle Hunter recorded his career first. This was the first on the road since 10/5/2003 vs. Atlanta.
- Tom Johnson intercepted his first career pass. He becomes the 11th defensive tackle in intercept a pass. He joins Kevin Williams with 5, Keith Millard 2, Tim Newton 2, Henry Thomas 2, Jason Fisk 2, Alan Page 1, Jim Prestel 1, James White 1, Charles Johnson 1, and John Randle with 1.
- Danielle Hunter becomes only the second player in team history to have a safety and fumble returned for a touchdown in the same season.

1t) 1 Jared Allen, 2009 (54t)

1t) 1 Danielle Hunter, 2016 (24t)

- Trae Waynes becomes the first player to have two consecutive games with an interception since Captain Munnerlyn did so back in 10/26/2014 - 11/2/2014.
- Harrison Smith tied Antoine Winfield for 4th place all-time for most QB sacks by a defensive back in a career with 6.5.
- Kyle Rudolph moved into 3rd place all-time among Tight Ends in career receptions.
- 1) 498 Steve Jordan, 1982-94
- 2) 208 Visanthe Shiancoe, 2007-11
- 3) 196 Kyle Rudolph, 2011-16
- 4) 192 Jim Kleinsasser, 1999-11
- Kyle Rudolph moved into 3rd place all-time among tight ends in career yards.
- 1) 6,307 Steve Jordan, 1982-94
- 2) 2,424 Visanthe Shiancoe, 2007-11
- 3) 1,947 Kyle Rudolph, 2011-16
- Kyle Rudolph moved into 2nd place tie all-time among tight ends in career TD's.
- 1) 28 Steve Jordan, 1982-94
- 2t) 24 Kyle Rudolph, 2011-16
- 2t) 24 Visanthe Shiancoe, 2007-11
- Brian Robison passed the 50-sack mark for his career with 50.5 sacks



VIKINGS 24, GIANTS 10

At U.S. Bank Stadium October 3, 2016 Attendance – 66,690

	1	2	3	4	ОТ	Total
New York Giants	0	3	0	7	0	10
Minnesota Vikings	7	7	3	7	0	24

Scoring Plays

Qtr	Time	Play Description (Extra Point) (Drive Info)	Visitor	Home
1	6:28	M.Asiata 1 yd. run (B.Walsh kick) (6-41, 2:42)	0	7
2	7:59	K.Rudolph 7 yd. pass from S.Bradford (B.Walsh kick) (9-65, 4:56)	0	14
2	0:02	J.Brown 40 yd. Field Goal (11-44, 2:44)	3	14
3	7:39	B.Walsh 44 yd. Field Goal (6-17, 2:16)	3	17
4	13:38	O.Darkwa 1 yd. run (J.Brown kick) (5-91, 1:47)	10	17
4	9:20	J.McKinnon 4 yd. run (B.Walsh kick) (8-76, 4:18)	10	24

	GIANTS	VIKINGS
First Downs	18	20
Rushes/Yards	18/78	33/104
Passing Yards	261	262
Punt Return/Yards	1/0	2/13
KO Return/Yards	3/94	2/29
Passes (A-C-I)	45-25-1	36-26-0
Times Sacked/Yards	0-0	0-0
Punts	6	6
Fumbles/Lost	1-1	0-0
Penalties/Yards	8-69	6-37
Possession Time	24:28	35:32

PASSING

VIKINGS – S. Bradford 26-36-262, 72.2%, 1 TD, 0 INT – 101.9 **GIANTS** – E. Manning 25-45-262, 55.5%, 0 TD, 1 INT – 63.3

RUSHING

VIKINGS –J. McKinnon 18-85-1 TD, M. Asiata 6-6-1 TD, S. Bradford 4-6, Z. Line 3-6, C. Patterson 1-2

GIANTS- O. Darkwa 12-48-1 TD, B. Rainey 4-22, P. Perkins 2-8

RECEIVING

VIKINGS – K. Rudolph 5-55-1 TD, S. Diggs 5-47, C. Patterson 5-38, J. McKinnon 3-10, C. Johnson 2-70, A. Thielen 2-21, M. Asiata 2-12, M. Pruitt 1-7, R. Ellison 1-2

GIANTS – B. Rainey 7-43, V. Cruz 5-50, W. Tye 4-43, S. Shepard 4-30, O. Beckham 3-23, P. Perkins 2-72

SACKS

VIKINGS – None GIANTS – None

TACKLES

VIKINGS – H. Smith 6-3-9, C. Munnerlyn 7-1-8, E. Kendricks 6-2-8, A. Sendejo 3-1-4, T. Newman 3-1-4, A. Barr 3-0-3, L. Joseph 2-13, Tom Johnson 2-0-2, X. Rhodes 2-0-2, D. Hunter 2-0-2, E. Griffen 1-0-1, S. Stephen 0-1-1

GIANTS – L. Collins 9-1-10, T. Wade 6-0-6, L. Hall 3-3-6, J. Casillas 3-3-6, K. Robinson 3-3-6, A. Adams 2-4-6, K. Sheppard 2-3-5, D. Harrison 3-1-4, D. Kennard 2-2-4, O. Vernon 3-0-3, J. Pierre-Paul 1-2-3, M. Hunter 2-0-2, J. Jenkins 2-0-2, J. Hankins 1-1-2, J. Bromley 0-1-1, R. Okwara 0-1-1

INTERCEPTIONS

VIKINGS – X. Rhodes 1-29 GIANTS – None

GAME NOTES

- \bullet The Vikings improve their record to 16-12 vs. the Giants, 8-5 at home.
- The Vikings improve their MNF record to 27-31 and 14-9 at home. This ends a seven game losing streak and is the Vikings first MNF win since 10/5/2009 vs. Green Bay.
- This was the first Vikings game since 12/2/2001 @ Pittsburgh, where neither team recorded a quarterback sack.
- Kyle Rudolph tied a team record for most consecutive games with a touchdown by a TE.
- 1t) 3 Joe Senser, 11/2/80 11/16/1980
- 1t) 3 Joe Senser, 12/14/80 9/5/1981
- 1t) 3 Joe Senser, 11/15/81 11/29/1981
- 1t) 3 Visanthe Shiancoe, 10/5/09 10/18/2009
- 1t) 3 Kyle Rudolph, 11/11/12 12/2/2012
- 1t) 3 Kyle Rudolph, 9/18/16 10/3/2016
- Sam Bradford's passing completion pct. ranks 3rd highest in a MNF game in team history.
- 1) 78.7 Daunte Culpepper @ Philadelphia, 9/20/2004
- 2) 77.4 Brett Favre vs. Green Bay, 10/5/2009

3) 72.2 Sam Bradford vs. N.Y. Giants, 10/3/2016

- Stefon Diggs receiving yards after 4 games ranks 6th most.
- 1) 434 Randy Moss, 2003
- 2) 397 Gene Washington, 1969
- 3) 393 Sammy White, 1982
- 4) 390 Jake Reed, 1996
- 5) 388 Ahmad Rashad, 1979

6) 372 Stefon Diggs, 2016

- Kyle Rudolph becomes the 3rd TE to reach 200 career receptions.
- 1) 498 Steve Jordan, 1982-94
- 2) 208 Visanthe Shiancoe, 2007-11
- 3) 201 Kyle Rudolph, 2011-16
- Kyle Rudolph becomes the 3rd TE to reach 2,000 career yards.
- 1) 6,307 Steve Jordan, 1982-94
- 2) 2,424 Visanthe Shiancoe, 2007-11
- 3) 2,002 Kyle Rudolph, 2011-16
- \bullet Kyle Rudolph becomes the 2nd TE to reach 25 career receiving TDs.
- 1) 28 Steve Jordan, 1982-94
- 2) 25 Kyle Rudolph, 2011-16



UPDATED PLAYER BIOS

- Includes Updated Career Statistics
- · Updated Coach and Player Bios Not Included in Media Guide



MACKENSIE ALEXANDER #20

POSITION: CORNERBACK HEIGHT/WEIGHT: 5-10/192 DOB: 11-12-93

HOMETOWN: IMMOKALEE, FL

COLLEGE: CLEMSON ACOUIRED: D2 (#54) '16 NEL SEASON: R VIKINGS SEASON: R

2016 GP/GS 4/0

Career GP/GS

Playoffs GP/GS 0/0

- Semifinalist for the lim Thorpe Award and selected 2nd-team All-American in 2015.
- · Declared for the NFL Draft following his redshirt sophomore season after leading Clemson to a National Championship Game berth against Alabama his final season at Clemson.
- · Proud of his Haitian heritage, his parents moved to Florida in 1980 and earned their living in the fruit and citrus fields.

OFF THE FIELD Honored by Collier County, Florida, when June 28, 2016, was recognized as Mackensie Alexander Day to honor his success and charitable works...Twin brother, Mackenro, played at Auburn and Northeast Mississippi Community College before transferring to Iowa State, where he currently plays...Born to Haitian immigrants in South Florida who picked tomatoes and oranges to provide for the family...Friends with Raiders 2016 1st-round selection S Karl Joseph and his family who also share the Haitian heritage...Teamed up with Adidas to donate \$10,000 worth of shoes to the Collier County Boys and Girls Club in his hometown just days after being drafted... Majored in parks, recreation and tourism.

PRO Notched his 1st career tackle at Carolina (9/25/16)... Made his NFL debut at Tennessee (9/11/16)...Selected with the 54th overall pick in the 2016 NFL Draft...Teammates at Clemson in the defensive backfield with Vikings 7th-rounder Jayron Kearse...Was the 2nd of 9 Clemson Tigers to be picked in the 2016 draft, and 7 of the 9 Clemson selections were on the defensive side of the ball, including 3 DBs.

2016 Competed on special teams vs. NY Giants (10/3)...Posted his 1st career tackles at Carolina (9/25)...Competed on defense and special teams vs. Green Bay (9/18)...Notched 1 special teams tackle in his NFL debut at Tennessee (9/11).

CATCH A TIGER

Mackensie Alexander was the third member of the Clemson draft class in 2016 that saw 9 Tigers get selected, the 2ndmost from a school behind Ohio State's 12. Alexander is the highest-drafted Clemson player by the Vikings in team history, and he marked the 4th time in the past 5 years the Vikings have selected a DB in the 1st or 2nd rounds of the Draft, Alexander was teammates with Vikings 7th-round pick safety Jayron Kearse in the Clemson defensive backfield

2016 DRAFTEES BY COLLEGE

Ohio State	12
Clemson	

COLLEGE Declared for the NFL Draft following his redshirt sophomore season...Allowed only 2 TDs in his collegiate career and none in his final 23 games...Key cog on the back end of 2 nationally ranked defenses in 2014 and '15...Named a semifinalist for the Jim Thorpe Award as well as selected 2nd-team All-American by the AP in his final season at Clemson...Recorded 4 tackles in the National Championship game against Alabama (1/11/16) before leaving the game with a hamstring injury... Had 30 tackles and 6 PBUs in his redshirt sophomore season in 2015...Was selected 1st-team freshman All-American by FWAA and Honorable Mention All-ACC by both the media and coaches in 2014...Had 22 tackles, 2 TFL, 6 PBUs and 1 FR in 13 games as a redshirt freshman...Redshirted in 2013 after suffering an injury in the preseason.

PREP Was rated the #4 overall player in the nation and #2 player in Florida by ESPN...Played in the U.S. Army All-American game...1st-team all state selection as a senior... Helped his Immokalee HS team to an 11-4 record and a berth in 5A title game in 2012...Totaled 139 tackles and 10 INTs in his HS career...Also ran track and wrestled...Rated in the top-15 wrestlers in Florida in his weight class.



ALEXANDER'S NFL TOTALS

					Special					
YearGP/GS	Solo	Asst.	Total	Sacks	INTs	PBU	TFL	QВН	FF/FR	Teams
2016 (Min)4/0	0	1	1	0.0	0	0	0	0	0/0	1
Totals4/0	0	1	1	0.0	0	0	0	0	0/0	1

SINGLE-GAME CAREER HIGHS

Tackles	1	. at Carolina, 9/25/16	
Special Teams Tackle	1	. at Tennessee. 9/11/	16



MATT ASIATA #44

POSITION: RUNNING BACK HEIGHT/WEIGHT: 6-0/219 DOB: 7-24-87 HOMETOWN: SANTA ANA. CA COLLEGE: UTAH
ACQUIRED: FA '12
NFL SEASON: 5
VIKINGS SEASON: 5

2016 GP/GS

Career GP/GS 62/11 Playoffs GP/GS 2/0

- Worked in an industrial supply warehouse and continued to train and pursue his NFL dreams during 2011 season following his release by Vikings.
- Rushed for 3 TDs on 3 different occasions- vs. Philadelphia (12/15/13), vs. Atlanta (9/28/14) and vs. Washington (11/2/14)-2nd most by a Viking in a career trailing only Adrian Peterson who has accomplished the feat 5 times.

OFF THE FIELD Earned degree in criminal justice...Married to Tangi, couple has 5 children...While out of football for most of 2011, he worked in an industrial supply warehouse in Utah... Brother, Shawn, played RB at Utah.

PRO Has appeared in 62 games and started 11 in his career... Ranks 2nd in Vikings history by rushing for 3 TDs in 3 career games: vs. Philadelphia (2/15/13), vs. Atlanta (9/28/14) and vs. Washington (11/2/14)...Contributed primarily on special teams in 2015, recording a career-high 6 special teams tackles... Led team with 10 TDs (9 rushing, 1 receiving) while rushing for a career-best 570 yards in 2014, serving as the Vikings primary ball carrier in the absence of Adrian Peterson...Had 1st career start against Philadelphia (12/15/13) and rushed for 3 TDs...Ran for career-high 115 yards in the 2013 finale vs. Detroit (12/29/13), the final game played in the Metrodome...Signed by Vikings on 1/12/12...Spent part of opening week of 2011 on Vikings practice squad before his release on 9/7/11...Joined Vikings as a rookle free agent for 2011 training camp and preseason.

2016 Scored a 1st quarter TD on a 1-yard rush, finishing with 6 yards on 6 carries, vs. NY Giants (10/3)...Recorded 6 carries for 1 yards and 1 reception for 4 yards at Carolina (9/25)...Posted 14 yards on 6 carries and 11 yards on 1 reception vs. Green Bay (9/18)...Gained 13 yards on 4 carries in the season-opener at Tennessee (9/11).

2015 Played in all 16 games for the 2nd time in his career... Saw action in his 2nd career playoff game...A special teams contributor, corralling a career-high 6 special teams tackles... Had 29 carries for 112 yards yards (3.9 avg) and caught 19 passes for 132 yards (6.9 avg)... Tied his season best with 5 carries and had a season-high 28 urshing yards vs. Chicago (12/20/16).

2014 Appeared in 15 games and started a career-high 9... Set career highs and led the team in rushing attempts (164), rushing yards (570) and rushing TDs (9)...Ranked 3rd in the NFL with 9 rushing TDs...Recorded 3 rushing TDs vs. Atlanta (9/28) and vs. Washington (11/2), both wins...Caught a career-best 7 passes for a career-high 50 receiving yards at Detroit (12/14)... Rushed for a season-high 91 yards on 19 carries in the season finale win vs. Chicago (12/28).

2013 Played an integral part on special teams and filled in at RB late in the season due to injuries...Tied franchise record with 3 rushing TDs in 1st career start against Philadelphia (12/15)... Became the 1st NFL player since Daunte Culpepper (9/3/00) to rush for 3 TDs in his 1st career start...Had 30 carries for 51 yards vs. Philadelphia...Ran for a career-high 115 rushing yards on 14 carries in the season finale vs. Detroit (12/29).

2012 Saw action in all 16 regular season games and Wild Card playoff...Caught 1st career pass and returned a pair of kickoffs in season opener vs. Jacksonville (9/9)...Had 2 rushing attempts vs. Tennessee (10/7)...Made 53-man roster coming out of preseason after being out of football in 2011.

2011 Signed with the Vikings as an undrafted free agent after the lockout was lifted and spent training camp and preseason with the club...Signed to practice squad on 9/5 and released from practice squad 2 days later on 9/7...Spent rest of 2011 out of football.

COLLEGE Ended Utah career ranked 3rd in school history with 24 career rushing TDs...His 26 career TDs tied for 3rd in school history...Had 3 career 100-yard games...Ended tenure at Utah ranked 14th in career rushing yards with 1,748...Scored gamewinning 3-yard TD against BYU as a senior...Ran for career-high 156 yards on 36 carries against Utah State in 2009...Ran for 12 TDs in 2008...Had 3 passing completions in 2008, throwing 2 for TDs...Broke leg in collegiate debut against Oregon State in 2007.

PREP Was a standout RB at Hunter High in West Valley, UT... Played basketball and football...Helped team win Utah Class 5A state titles in football and basketball as a junior.

ASIATA'S NFL TOTALS

		RU	SHING		RECEIVING						
YearGP/GS	No.	Yds.	Avg.	Lg	TD	No	Yds	Avg	Lg	TD	STT
2012 (Min)16/0	3	9	3.0	5	0	1	2	2.0	2	0	4
Playoffs1/0	0	0	0.0	0	0	0	0	0.0	0	0	0
2013 (Min)11/1	44	166	3.8	39	3	5	13	2.6	8	0	0
2014 (Min)15/9	164	570	3.5	19	9	44	312	7.1	41	1	1
2015 (Min)16/0	29	112	3.9	19	0	19	132	6.9	22	0	6
Playoffs1/0	0	0	0.0	0	0	1	13	13.0	13	0	0
2016 (Min) 4/1	22	48	2.2	12	1	4	27	6.8	11	0	0
Total62/11	262	905	3.5	39	13	73	486	6.7	41	1	11
Playoffs2/0	0	0	0.0	0	0	1	13	13.0	13	0	0

Other: 9 KO Returns, 130 yards, 14.4 avg., 22 long

SINGLE-GAME CAREER HIGHS

Rushing Attempts	30 vs. Philadelphia, 12/15/13
Rushing Yards	115 vs. Detroit, 12/29/13
Rushing TDs	3 vs. Philadelphia, 12/15/13; vs. Atlanta, 9/28/14; vs. Washington, 11/2/14
Long Rush	39 vs. Detroit, 12/29/13
Receptions	7 at Detroit, 12/14/14
Long Reception	41 at New Orleans, 9/21/14
Receiving Yards	50 at Detroit, 12/14/14

ASIATA'S 100-YARD GAME GAME vs. Detroit, 12/29/13	
GAME	RUSHES-YDS-TDs
vs. Detroit, 12/29/13	14-115-0

3RD TIME'S A CHARM

Matt Asiata has shown a nose for the end zone, posting 3 career games with 3 rushing TDs. The mark is 2nd best in Vikings history behind backfield mate Adrian Peterson, who has achieved the feat with his feet 5 times in the regular season. Asiata has 13 career rushing TDs on 262 carries, finding the end zone approximately every 21 attempts.

CAREER 3-TD RUSHING GAMES BY VIKINGS Adrian Peterson. 5 Matt Asiata. 3 Chuck Foreman. 2

vs. Detroit, 12/29/13		14-115-	U						
ASIATA CAREER GAME-BY-GAME (*-start)									
2012Att.	Yards	Avg.	Long	TD	No.	Yards	Avg.	Long	TD
9/9 Jacksonville 0	0	0.0	0	0	1	2	2.0	2	0
10/7 Tennessee2	8	4.0	5	0	0	0	0.0	0	0
12/23 @ Houston 1	1	1.0	1	0	0	0	0.0	0	0
Totals GP/GS: 16/03	9	3.0	5	0	1	2	2.0	2	0
PLAYOFFS		3.0	-	·	•	-	2.0	_	٠
1/5/13 @ Green Bay 0	0	0.0	0	0	0	0	0.0	0	0
1, 3, 13 c creen bay	·	0.0	Ü	Ü	· ·	ŭ	0.0	Ü	Ü
2013Att.	Yards	Avg.	Long	TD	No.	Yards	Avg.	Long	TD
12/15 Philadelphia* 30	51	1.7	10	3	3	15	5.0	8	0
12/22 @ Cincinnati				3	5	.5	5.0	Ü	Ü
12/29 Detroit	115	8.2	39	0	2	-2	-1.0	5	0
Totals GP/GS: 11/144	166	3.7	39	3	5	13	2.6	8	0
100013 11111111111111111111111111111111	100	3.7	33	-	-		2.0		٠
2014Att.	Yards	Avg.	Long	TD	No.	Yards	Avg.	Long	TD
9/7@ St. Louis2	10	5.0	5	0	1	5	5.0	5	0
9/14 New England* 13	36	2.8	7	0	5	48	9.6	25t	1
9/21 @ New Orleans* 12	35	2.9	8	0	3	36	12	41	0
9/28Atlanta*20	78	3.9	12	3	3	22	7.3	12	0
10/2 @ Green Bay* 15	72	4.8	11	0	0	0	0.0	0	0
10/12 Detroit2	-5	-2.5	-2	0	1	18	18.0	18	0
10/19 @ Buffalo6	24	4.0	11	0	1	13	13.0	13	0
10/26 @ Tampa Bay 4	1	0.3	5	0	4	26	6.5	10	0
11/2 Washington10	26	2.6	2.6	3	4	31	7.8	11	0
11/16 @ Chicago	20	2.0	2.0	0	3	12	4.0	7	0
11/23 Green Bay		2.0	2	U	,	12	4.0	,	U
11/30 Carolina*14	52	3.7	8	0	4	5	1.3	4	0
12/7 NY Jets*	54	2.8	8	0	3	10	3.3	6	0
12//1VT JELS	34			U	5	10	5.5	0	
17 /14 @ Dotroit* 11	20		0	1	7	FO	71	10	0
12/14 @ Detroit*11	36	3.3	9	1	7	50 10	7.1	10	0
12/21 @ Miami*16	58	3.3 3.6	10	2	3	19	6.3	9	0
12/21 @ Miami* 16 12/28 Chicago* 19	58 91	3.3 3.6 4.8	10 19	2 0	3 2	19 17	6.3 8.5	9 10	0
12/21 @ Miami*16	58	3.3 3.6	10	2	3	19	6.3	9	0
12/21 @ Miami*	58 91 570	3.3 3.6 4.8 3.5	10 19 19	2 0 9	3 2 44	19 17 312	6.3 8.5 7.1	9 10 41	0 0 1
12/21@ Miami*	58 91 570 Yards	3.3 3.6 4.8 3.5 Avg.	10 19 19 Long	2 0 9	3 2 44 No.	19 17 312 Yards	6.3 8.5 7.1 Avg.	9 10 41 Long	0 0 1
12/21@ Miami*	58 91 570 Yards 4	3.3 3.6 4.8 3.5 Avg. 4.0	10 19 19 Long 4	2 0 9 TD 0	3 2 44 No. 2	19 17 312 Yards 28	6.3 8.5 7.1 Avg. 14.0	9 10 41 Long 21	0 0 1 TD 0
12/21@ Miami*	58 91 570 Yards 4 8	3.3 3.6 4.8 3.5 Avg. 4.0 4.0	10 19 19 Long 4 6	2 0 9 TD 0	3 2 44 No. 2	19 17 312 Yards 28 0	6.3 8.5 7.1 Avg. 14.0 0.0	9 10 41 Long 21 0	0 0 1 TD 0
12/21@ Miami*	58 91 570 Yards 4 8	3.3 3.6 4.8 3.5 Avg. 4.0 4.0 5.0	10 19 19 Long 4 6	2 0 9 TD 0 0	3 2 44 No. 2 0 2	19 17 312 Yards 28 0 5	6.3 8.5 7.1 Avg. 14.0 0.0 2.5	9 10 41 Long 21 0 6	0 0 1 TD 0 0
12/21@ Miami*	58 91 570 Yards 4 8 10	3.3 3.6 4.8 3.5 Avg. 4.0 4.0 5.0 3.0	10 19 19 Long 4 6 8	2 0 9 TD 0 0 0	3 2 44 No. 2 0 2	19 17 312 Yards 28 0 5	6.3 8.5 7.1 Avg. 14.0 0.0 2.5 0.0	9 10 41 Long 21 0 6	0 0 1 TD 0 0
12/21 @ Miami*	58 91 570 Yards 4 8 10 3	3.3 3.6 4.8 3.5 Avg. 4.0 4.0 5.0 3.0 5.4	10 19 19 Long 4 6 8 3	2 0 9 TD 0 0 0	3 2 44 No. 2 0 2	19 17 312 Yards 28 0 5	6.3 8.5 7.1 Avg. 14.0 0.0 2.5 0.0 8.0	9 10 41 Long 21 0 6 0	0 0 1 TD 0 0 0
12/21 @ Miami*	58 91 570 Yards 4 8 10 3 27	3.3 3.6 4.8 3.5 Avg. 4.0 4.0 5.0 3.0 5.4	10 19 19 Long 4 6 8 3 11	2 0 9 TD 0 0 0 0	3 2 44 No. 2 0 2 0 1	19 17 312 Yards 28 0 5 0	6.3 8.5 7.1 Avg. 14.0 0.0 2.5 0.0 8.0 2.5	9 10 41 Long 21 0 6 0 8	0 0 1 1 TD 0 0 0 0
12/21@ Miami*	58 91 570 Yards 4 8 10 3 27 0 5	3.3 3.6 4.8 3.5 4.0 4.0 5.0 3.0 5.4 0.0 5.0	10 19 19 Long 4 6 8 3 11 0	2 0 9 10 0 0 0 0 0	3 2 44 No. 2 0 2 0 1 2 3	19 17 312 Yards 28 0 5 0 8 5	6.3 8.5 7.1 Avg. 14.0 0.0 2.5 0.0 8.0 2.5 2.0	9 10 41 Long 21 0 6 0 8 5	0 0 1 TD 0 0 0 0
12/21 @ Miami*	58 91 570 Yards 4 8 10 3 27 0 5	3.3 3.6 4.8 3.5 4.0 4.0 5.0 3.0 5.4 0.0 5.0 2.0	10 19 19 Long 4 6 8 3 11 0 5	2 0 9 1D 0 0 0 0 0 0	3 2 44 No. 2 0 2 0 1 2 3	19 17 312 Yards 28 0 5 0 8 5 6	6.3 8.5 7.1 Avg. 14.0 0.0 2.5 0.0 8.0 2.5 2.0	9 10 41 Long 21 0 6 0 8 5	0 0 1 TD 0 0 0 0
12/21@ Miami*	58 91 570 Vards 4 8 10 3 27 0 5 4 7	3.3 3.6 4.8 3.5 4.0 4.0 5.0 3.0 5.4 0.0 5.0 2.0 3.5	10 19 19 19 Long 4 6 8 3 11 0 5 2 6	2 0 9 TD 0 0 0 0 0 0 0 0 0 0 0 0 0 0 0 0 0 0	3 2 44 No. 2 0 2 0 1 2 3 0	19 17 312 Yards 28 0 5 0 8 5 6	6.3 8.5 7.1 Avg. 14.0 0.0 2.5 0.0 8.0 2.5 2.0 0.0 9.0	9 10 41 Long 21 0 6 0 8 5 12 0	0 0 1 TD 0 0 0 0 0
12/21@ Miami*	58 91 570 Vards 4 8 10 3 27 0 5 4 7	3.3 3.6 4.8 3.5 4.0 4.0 5.0 5.4 0.0 5.0 2.0 3.5	10 19 19 19 Long 4 6 8 3 11 0 5 2 6	2 0 9 TD 0 0 0 0 0 0 0	3 2 44 No. 2 0 2 0 1 2 3 0 2 1 2	19 17 312 Yards 28 0 5 0 8 5 6 0	6.3 8.5 7.1 Avg. 14.0 0.0 2.5 0.0 8.0 2.5 2.0 0.0 9.0	9 10 41 Long 21 0 6 0 8 5 12 0	0 0 1 TD 0 0 0 0 0 0
12/21 @ Miami*	58 91 570 Yards 4 8 10 3 27 0 5 4 7 0	3.3 3.6 4.8 3.5 4.0 4.0 5.0 3.0 5.4 0.0 5.0 2.0 3.5	10 19 19 4 6 8 3 11 0 5 2 6 0 3	2 0 9 TD 0 0 0 0 0 0 0 0	3 2 44 No. 2 0 2 0 1 2 3 0 2 1 3	19 17 312 Yards 28 0 5 0 8 5 0 8 5 0 18 9	6.3 8.5 7.1 Avg. 14.0 0.0 2.5 0.0 8.0 2.5 2.0 0.0 9.0 9.0	9 10 41 Long 21 0 6 0 8 5 12 0	0 0 1 TD 0 0 0 0 0 0
12/21 @ Miami*	58 91 570 Yards 4 8 10 3 27 0 5 4 7 7 0	3.3 3.6 4.8 3.5 Avg. 4.0 4.0 5.0 3.0 5.4 0.0 5.0 2.0 3.5 0.0 3.5	10 19 19 4 6 8 3 11 0 5 2 6 0 3 3	2 0 9 1TD 0 0 0 0 0 0 0 0 0 0 0	3 2 44 No. 2 0 0 1 2 3 0 0 2 1 3 0 0	19 17 312 Yards 28 0 5 0 8 5 0 18 9 17	6.3 8.5 7.1 Avg. 14.0 0.0 2.5 0.0 8.0 2.5 2.0 0.0 9.0 9.0 5.7	9 10 41 Long 21 0 6 0 8 5 12 0 11 9 8	0 0 1 1 0 0 0 0 0 0 0 0 0 0
12/21 @ Miami* 16 12/28 Chicago* 19 Totals GP/GS: 15/9 164 2015 MINNESOTA Att. 9/14 @ San Francisco 1 9/20 Detroit 2 9/27 San Diego 2 10/4 at Denver 1 10/18 Kansas City 5 10/25 @ Detroit 0 11/1 @ Chicago 1 11/8 St. Louis 2 11/15 @ Oakland 2 11/22 Green Bay 0 11/29 @ Atlanta 1 12/6 Seattle 2 12/10 @ Arizona 0	58 91 570 Yards 4 8 10 3 27 0 5 4 7 0 3 	3.3 3.6 4.8 3.5 Avg. 4.0 4.0 5.0 3.0 5.4 0.0 5.0 2.0 3.5 0.0 3.5	10 19 19 4 6 8 3 11 0 5 2 6 0 3 3	2 0 9 TD 0 0 0 0 0 0 0 0 0	3 2 44 No. 2 0 2 0 1 1 2 3 0 2 1 3 0 2 2	19 17 312 Yards 28 0 5 0 8 5 6 0 18 9 17 0	6.3 8.5 7.1 Avg. 14.0 0.0 2.5 0.0 8.0 2.5 2.0 0.0 9.0 9.0 5.7 0.0	9 10 41 Long 21 0 6 0 8 5 12 0 11 9 8	0 0 1 1 0 0 0 0 0 0 0 0
12/21 @ Miami* 16 12/28 Chicago* 19 Totals GP/GS: 15/9 164 2015 MINNESOTA Att. 9/14 @ San Francisco 1 9/20 Detroit 2 9/27 San Diego 2 10/4 at Denver 1 10/18 Kansas City 5 10/25 @ Detroit 0 11/1 @ Chicago 1 11/8 St. Louis 2 11/15 @ Oakland 2 11/22 Green Bay 0 11/29 @ Atlanta 1 12/6 Seattle 2 12/10 @ Arizona 0 12/20 Chicago 5	58 91 570 Yards 4 8 10 3 27 0 5 4 7 7 0 3 3 1-1 0 28	3.3 3.6 4.8 3.5 Avg. 4.0 4.0 5.0 3.0 5.4 0.0 5.0 2.0 3.5 0.0 3.5 0.0 5.0 3.5	10 19 19 4 6 8 3 11 0 5 2 6 0 3 3 0	2 0 9 10 0 0 0 0 0 0 0 0 0 0 0 0 0 0 0 0	3 2 44 No. 2 0 2 0 1 2 3 0 2 1 3 0 2 1 1	19 17 312 Yards 28 0 5 0 8 5 6 0 18 9 17 0 30 6	6.3 8.5 7.1 Avg. 14.0 0.0 2.5 0.0 8.0 2.5 2.0 0.0 9.0 9.0 9.0 15.0 6.0	9 10 41 Long 21 0 6 0 8 5 12 0 11 9 8 0	0 0 1 1 0 0 0 0 0 0 0 0 0 0 0 0 0 0 0 0
12/21 @ Miami*	58 91 570 Vards 4 8 10 3 27 0 5 4 7 0 3 -1 1 0 28	3.3 3.6 4.8 3.5 Avg. 4.0 4.0 5.0 3.0 5.4 0.0 2.0 3.5 0.0 3.5 0.0 3.5 0.0 3.5	10 19 19 4 6 8 3 11 0 5 2 6 0 3 3 0 19 7	2 0 9 10 0 0 0 0 0 0 0 0 0 0 0 0 0 0 0 0	3 2 44 No. 2 0 2 0 1 2 3 0 2 1 3 0 2 1 0 0	19 17 312 Vards 28 0 5 0 8 5 6 0 18 9 17 0 30 6	6.3 8.5 7.1 Avg. 14.0 0.0 2.5 0.0 8.0 2.5 2.0 0.0 9.0 9.0 5.7 0.0 15.0 6.0	9 10 41 Long 21 0 6 0 8 5 12 0 11 9 8 0 22 6	0 0 1 1 0 0 0 0 0 0 0 0 0 0 0 0 0 0 0 0
12/21 @ Miami*	58 91 570 Vards 4 8 10 3 27 0 5 4 7 0 3 -1 0 28 14 0 28	3.3 3.6 4.8 3.5 Avg. 4.0 4.0 5.0 3.0 5.4 0.0 5.0 2.0 3.5 0.0 3.5 0.0 3.5 0.0 3.0 5.0 3.0 5.0 3.0 5.0 3.0 5.0 3.0 5.0 3.0 5.0 3.0 5.0 3.0 5.0 3.0 5.0 3.0 5.0 5.0 5.0 5.0 5.0 5.0 5.0 5	10 19 19 4 6 8 3 11 0 5 2 6 0 3 3 0 19 7	2 0 9 10 0 0 0 0 0 0 0 0 0 0 0 0 0 0 0 0	3 2 44 No. 2 0 2 0 1 2 3 0 2 1 3 0 2 1 0 0 0 0	19 17 312 Yards 28 0 5 0 8 5 0 18 9 17 0 30 6 0 0	6.3 8.5 7.1 Avg. 14.0 0.0 2.5 0.0 8.0 2.5 2.0 0.0 9.0 9.0 5.7 0.0 15.0 6.0 0.0	9 10 41 Long 21 0 6 0 8 5 12 0 11 9 8 0 0 22 6 0	0 0 1 1 0 0 0 0 0 0 0 0 0 0 0 0 0 0 0 0
12/21 @ Miami*	58 91 570 Vards 4 8 10 3 27 0 5 4 7 0 3 -1 1 0 28	3.3 3.6 4.8 3.5 Avg. 4.0 4.0 5.0 3.0 5.4 0.0 2.0 3.5 0.0 3.5 0.0 3.5 0.0 3.5	10 19 19 4 6 8 3 11 0 5 2 6 0 3 3 0 19 7	2 0 9 10 0 0 0 0 0 0 0 0 0 0 0 0 0 0 0 0	3 2 44 No. 2 0 2 0 1 2 3 0 2 1 3 0 2 1 0 0	19 17 312 Vards 28 0 5 0 8 5 6 0 18 9 17 0 30 6	6.3 8.5 7.1 Avg. 14.0 0.0 2.5 0.0 8.0 2.5 2.0 0.0 9.0 9.0 5.7 0.0 15.0 6.0	9 10 41 Long 21 0 6 0 8 5 12 0 11 9 8 0 22 6	0 0 1 TD 0 0 0 0 0 0 0 0 0 0 0 0 0 0 0 0 0 0
12/21 @ Miami*	58 91 570 Vards 4 8 10 3 27 0 5 4 7 0 3 -1 0 28 14 0 28	3.3 3.6 4.8 3.5 Avg. 4.0 4.0 5.0 3.0 5.4 0.0 5.0 2.0 3.5 0.0 3.5 0.0 3.5 0.0 3.0 5.0 3.0 5.0 3.0 5.0 3.0 5.0 3.0 5.0 3.0 5.0 3.0 5.0 3.0 5.0 3.0 5.0 3.0 5.0 5.0 5.0 5.0 5.0 5.0 5.0 5	10 19 19 4 6 8 3 11 0 5 2 6 0 3 3 0 19 7	2 0 9 10 0 0 0 0 0 0 0 0 0 0 0 0 0 0 0 0	3 2 44 No. 2 0 2 0 1 2 3 0 2 1 3 0 2 1 0 0 0 0	19 17 312 Yards 28 0 5 0 8 5 0 18 9 17 0 30 6 0 0	6.3 8.5 7.1 Avg. 14.0 0.0 2.5 0.0 8.0 2.5 2.0 0.0 9.0 9.0 5.7 0.0 15.0 6.0 0.0	9 10 41 Long 21 0 6 0 8 5 12 0 11 9 8 0 0 22 6 0	0 0 1 1 0 0 0 0 0 0 0 0 0 0 0 0 0 0 0 0

		OJIIIIAO				K	LCLIVING		
2016Att.	Yards	Avg.	Long	TD	No.	Yards	Avg.	Long	TD
9/11 @ Tennessee 4	13	3.3	6	0	0	0	0.0	0	0
9/18 vs. Green Bay6	14	2.3	12	0	1	11	11.0	11	0
9/25 @ Carolina*6	15	2.5	8	0	1	4	4.0	4	0
10/36	6	1.0	4	1	2	12	6.0	7	0
10/9 vs. Houston									
10/23 @ Philadelphia									
10/31 @ Chicago									
11/6vs. Detroit									
11/13 @ Washington									
11/20 vs. Arizona									
11/24 @ Detroit									
12/1vs. Dallas									
12/11 @ Jacksonville									
12/18 vs. Indianapolis									
12/24 @ Green Bay									
1/1/17 vs. Chicago									
Totals GP/GS: 4/122	48	2.2	12	1	4	27	6.8	11	0

DIICHING



ANTHONY BARR #55

POSITION: LINEBACKER
HEIGHT/WEIGHT: 6-5/255
DOB: 3-18-92
HOMETOWN: SAN PEDRO. CA

COLLEGE: UCLA
ACQUIRED: D1a (#9) '14
NFL SEASON: 3
VIKINGS SEASON: 3

DECEIVING

2016 GP/GS	Career GP/GS	Playoffs GP/GS
4/4	30/30	1/1

- The 2nd-highest LB drafted by Vikings, behind only Hall of Famer Chris Doleman at #4 in 1985, who later moved to DE.
- Started all 30 games he has appeared in and helped lead the NFL's 5th-ranked scoring defense in 2015 (18.9 ppg).

OFF THE FIELD Majored in business...Launched the Anthony Barr Foundation to benefit single mothers...Collegiate roommate of Vikings LB Eric Kendricks...Father, Tony Brooks, was a 4th-round draft pick RB by the Philadelphia Eagles in 1992 out of Notre Dame...Has 3 uncles who also played in the NFL.

HONORS Selected to 2015 Pro Bowl...Named NFC Defensive Player of the Week for game at Tampa Bay (10/26/14).

PRO Has started all 30 games in which he has appeared...Key cog to a defense that ranked 5th in points allowed (18.9) in 2015...Earned Pro Bowl recognition after posting 80 tackles, 3.5 sacks and 3 FF in 2015...Snared 1st career INT off future Hall of Famer Peyton Manning at Denver (10/4/15)...Ranked 5th in Vikings history for tackles by a rookie with 99 stops...Started 12 games before going on injured reserve (12/27/15), the 3rd-most starts by a rookie LB in team history...Notched the 1st gamewinning FR-TD in OT in club history at Tampa Bay (10/26/14), forcing, recovering and returning the fumble 27 yards for the score on 1st play from scrimmage of the OT period...Selected with the #9 overall pick in 2014 NFL Draft after Minnesota traded from #8 to #9 with Cleveland...The 2nd-highest drafted LB in Vikings history, behind only Chris Doleman at #4 in 1985.

2016 Posted 3 tackles (all solo) and 1 PD vs. NY Giants (10/3)... Totaled 11 tackles (9 solo), 1.0 TFL, 1.0 sack and 2 QBHs at Carolina (9/25)...Tallied 3 tackles (2 solo) and 1 QBH in the regular season home-opener vs. Green Bay (9/18)...Recorded 3 tackles (2 solo), 3 OBHs and 1 PD at Tennessee (9/11).

2015 Started 14 games and helped the Vikings defense rank 5th in scoring (18.9)...Named to Pro Bowl...Started the Wild Card playoff game vs. Seattle (1/10/16), recording 4 tackles and a QB hurry in his 1st playoff game...Totaled 80 tackles, 3.5 sacks, 6 TFLs, 12 QB hurries, 3 FFs, 1 INT and 7 PDs in his sophomore campaign...Set a new career best with 12 tackles in Week 1 at San Francisco (9/14)...Registered 1st sack of the season on Philip Rivers in Week 3 vs. San Diego (9/27)... Snagged 1st career INT at Denver (10/4) when grabbing a Peyton Manning pass and returning it 32 yards... Had a half-sack at Detroit (10/25)... Sacked Matt Ryan for the 2nd time in his career and totaled 9 tackles, 2 TFLs, 1.0 sack, 2 FFs and 1 PD at Atlanta (11/29)... Chased down Falcons RB Tevin Coleman and recorded his 1st of a career-high 2 FFs early in the contest on a huge momentumshifting play, punching the ball out from behind that was recovered by S Antone Exum...In the NFC North-clinching win at Green Bay (1/3/16), had 5 tackles, 2 TFLs, 1.0 sack and had a PD on Aaron Rodgers last-second hail mary attempt.

2014 Named to analyst Gil Brandt's NFL.com All-Rookie team...Started season opener at St. Louis (9/7), the lone rookie starter for the Vikings...Placed on injured reserve on 12/27... Ended season ranked 4th on team with 99 tackles, 2nd among Vikings LBs behind Chad Greenway...Started all 12 games he played, the 3rd-most starts in team history by a rookie LB... Scored game-winning TD at Tampa Bay (10/26) with a 27-vard FR TD on the 1st play from scrimmage of OT, marking the 1st time in team history an OT game was won on a defensive TD and only the 4th time in NFL history an OT game was won on a FR...Totaled 9 tackles, 1.0 sack, 3 QB hurries, 1 FF, 1 FR and 1 PD and was named NFC Defensive Player of the Week for game at Tampa Bay...Notched 11 tackles vs. New England (9/14).... Notched 1st career sack at New Orleans (9/21) and had 10 tackles...Sacked Falcons QB Matt Ryan vs. Atlanta (9/28) late in 4th quarter and recorded 10 tackles that game...Had a pair of FRs at Buffalo (10/19), nearly tying the Vikings record of 3 FRs in a game...Notched sack vs. Washington (11/2)....Inactive for game vs. NY Jets (12/7) and at Detroit (12/14) with knee injury.

COLLEGE Started 37 of his 51 career games for Bruins, 10 as a FB early in his career and 27 at LB...Earned All-America praise as a junior and senior...Capped collegiate career with consensus All-America honors as a senior in 2013 and unanimous All-Pac 12 honors...Earned All-America from Walter Camp, AFCA, USA Today, among others...UCLA defensive MVP and team captain...Was a finalist for Butkus, Lombardi and Bednarik Awards as a senior...Ranked 2nd in country with 4 FRs and 5th in country with 5 FFs...Notched 3 FFs against Nebraska in 2013...Was 2nd-Team All-American by Associated Press as a junior in 2012...Named 1st-Team All-Pac 12 as a junior...Ranked 8th in country with 13.5 sacks...Ranked 2nd on team with 83 tackles...Had 8 tackles and 1.5 sacks against Stanford in Pac-12 Championship Game...Had 9 tackles in Holiday Bowl against Baylor...Began his UCLA career as a FB...Started 7 games as a sophomore blocking back and scored his 1st TDs...Started 4 of his 12 games as a freshman, earning the team Rookie of the Year award

PREP Was ranked the best athlete in the country as a senior at Loyola High (Los Angeles) by Tom Lemming and Max Preps... Selected to US Army All-America game but could not participate...Rivals had him ranked 5th-best athlete and Scout.com ranked him 10th among LBs...Missed majority of senior season with ankle injury...Earned All-State RB honors with 1,890 yards and 20 TDs as a junior...Standout in track.

GIVING BACK TO GIVING MOMS

The Anthony Barr Foundation was launched in spring 2016 as a way to provide support to single mothers through childcare assistance and providing scholarship funds for mothers wishing to continue their education. Barr was raised by his single mother, Lori, and took advantage of his platform as an NFL player to help give back. "As a young child, I witnessed my mother work hard to put herself through college after having me when she was only 19 years old. She worked as a classroom assistant in the morning hours, went to school in the afternoon, and waited tables at night. Even so, she still had to take out student loans to pay for college, loans she is still paying off today.



BARR'S NFL TOTALS

						Special				
YearGP/GS	Solo	Asst.	Total	Sacks	INTs	PBU	TFL	QBH	FF/FR	Teams
2014 12/12	72	27	99	4.0	0	3	4.0	13	2/3	0
201514/14	61	19	80	3.5	1 (32)	7	6.0	12	3/0	0
Playoffs1/1	3	1	4	0.0	0	0	0.0	1	0/0	0
20164/4	16	4	20	1.0	0	2	1.0	7	0/0	0
Totals30/30	149	50	199	8.5	1 (32)	12	11.0	32	5/3	0
Playoffs 1/1	3	1	4	0.0	0	0	0.0	1	0/0	0

SINGLE-GAME CAREER HIGHS

Tackles	12 at San Francisco, 9/14/15
Solo Tackles	10 at St. Louis, 9/7/14; at San Francisco, 9/14/15
Sack	1.07x, last at Carolina, 9/25/16
QB Hurries	3 at Tampa Bay, 10/26/14; vs. Washington, 11/2/14; vs. San Diego, 9/27/15; at Chicago, 11/1/15
Tackles For Loss	2 vs. Washington, 11/2/14; at Atlanta, 11/29/15; at Green Bay 1/3/16
Pass Defensed	11x, last vs. NY Giants, 10/3/16
Forced Fumbles	2 at Atlanta, 11/29/15
Fumble Recoveries	2 at Buffalo, 10/19/14

Despite only playing 12 games during his rookie campaign, LB Anthony Barr was 5th in franchise history among all rookies in tackles with 99. Barr notched the 1st-ever defensive TD to win a game in OT in Vikings history at Tampa Bay in 2014.

MOST TACKLES BY A VIKINGS ROOKIE	TACKLES
Harrison Smith, S, 2012	129
Rip Hawkins, LB, 1961	126
Chris Doleman, LB, 1985	109
Eric Kendricks, LB, 2015	105
Tim Newton, DT, 1985	102
Anthony Barr, LB, 2014	99
SACKS IN A SEASON BY VIKINGS ROOKIE LBs	SACKS
Dwayne Rudd, 1997	5.0
Anthony Barr, 2014	4.0

BARR'S INTERCEPTION		
GAME	QB	INT (Yds)
at Denver, 10/4/15	Peyton Man	ning 1 (32)
BARR'S INTERCEPTION GAME at Denver, 10/4/15 Total		1 (32)

BARR'S SACKS		
GAME	QB	SACKS
at New Orleans, 9/21/14	. Drew Brees	1.0
vs. Atlanta, 9/28/14	. Matt Ryan	1.0
at Tampa Bay, 10/26/14	. Mike Glennon	1.0
vs. Washington, 11/2/14	. Robert Griffin III	1.0
vs. San Diego, 9/27/15	. Philip Rivers	1.0
at Detroit, 10/25/15	. Matthew Stafford	0.5
at Atlanta, 11/29/15	. Matt Ryan	1.0
at Green Bay, 1/3/16	. Aaron Rodgers	1.0
at Carolina, 9/25/16	. Cam Newton	1.0
Total		8.5



Lurtsema and Greg Jennings.

WILLIE BEAVERS #64

POSITION: GUARD **HEIGHT/WEIGHT:** 6-5/322 **DOB:** 10-2-93

HOMETOWN: SOUTHFIELD. MI

COLLEGE: WESTERN MICHIGAN ACQUIRED: D4 (#121) '16 NFL SEASON: R

2016 GP/GS

Career GP/GS 0/0 Playoffs GP/GS 0/0

- Shares Western Michigan alma mater with Vikings alums Bob
- Originally committed to Illinois as a defensive lineman but eventually signed with WMU as offensive lineman.

OFF THE FIELD Majored in business...Grew up a Lions fan in Southfield, MI.

PRO The lone offensive lineman the Vikings drafted in 2016... Is the 2nd Western Michigan player the Vikings have selected in the history of the franchise, joining DE Bill Slater in the 7th round of 1972...Was 1 of 2 Western Michigan players drafted in 2016, joining WR Daniel Braverman (Chicago Bears)...Taken with 4th-round draft pick (#121 overall).

2016 Inactive for his 1st game on the 53-man roster vs. NY Giants (10/3)...Elevated to the Vikings active roster on 9/27... Joined the Vikings practice squad on 9/4.

COLLEGE Full-time starter in his final 3 seasons at Western Michigan, started 40 consecutive games from the end of his redshirt freshman season through his final game...Did not miss a start once he moved into the lineup...Selected to participate in Senior Bowl...Started all 13 games as a senior at LT en route to 1st-Team All-MAC honors...Keyed Broncos to an 8-5 mark and a win over Middle Tennessee State in the Bahamas Bowl, the 1st bowl win in Western Michigan program history...Helped pave the way for rushing attack that averaged 204.6 yards per game, 2nd-best mark in the MAC in 2015...Started all 13 games in 2014 as a junior at LT and earned 2nd-Team All-MAC

honors...Helped Broncos post an 8-5 mark as a junior and play in Famous Idaho Potato Bowl, falling to Boise State...WMU had the top RB in the MAC with Jarvion Franklim...As a sophomore, started all 12 games...As a redshirt freshman in 2012, played in 8 games and earned 2 starts...Made 1st career start vs. Northern Illinois in 2012...Redshirted in 2011 as a freshman.

VIKINGS SEASON: R

PREP Standout at Southfield-Lathrop High School in suburban Detroit...Earned Honorable Mention All-Conference as sophomore, junior and senior...Ranked as #30 recruit in the state by Rivals.com...Consensus 3-star recruit.





JOE BERGER #61

POSITION: CENTER/GUARD HEIGHT/WEIGHT: 6-5/305 DOB: 5-25-82 HOMETOWN: NEWAYGO, MI COLLEGE: MICHIGAN TECH ACQUIRED: FA '11 NFL SEASON: 12 VIKINGS SEASON: 6

2016 GP/GS

Career GP/GS 119/58 (4/0-DAL; 34/20-MIA; 81/38-MIN)

Playoffs GP/GS 2/1-MIN

- Vikings senior statesman on offense line, is in his 12th NFL season and 6th with the Vikings in 2016.
- Started all 16 games and the playoff game at center in 2015, his 1st season starting every game.

OFF THE FIELD Earned mechanical engineering degree from Michigan Tech...Married to Abigail, the couple has 4 children and are active supporters of adoption and adoption family causes...Couple has 2 adopted and 2 biological children...Active with *Team Keegan*, a childhood cancer foundation that sends get-well packages to young patients across the country...Enjoys building furniture and woodworking projects along with trap shooting in his free time...Restored a 1953 Studebaker truck... Avid outdoorsman, enjoys hunting and fishing in his free time.

PRO Has appeared in 81 games, making 38 starts, over the past 6 seasons for Vikings...Has started games at RG, LG and C during his Vikings tenure...His 16 regular season starts and playoff start during the Vikings 2015 run to the NFC North title at center were a career-high...Started his 1st career playoff game in Wild Card matchup vs. Seattle (1/10/16) and both career playoffs games he has played in have been with the Vikings...Helped pave the way for Adrian Peterson to lead the NFL in rushing in 2015 with 1,485 yards...Acquired by Vikings on 9/12/11...Competed in 31 games, making 20 starts, from 2009-11 for Miami under Minnesota's current Offensive Line Coach Tony Sparano, who led the Dolphins from 2008-11... Signed as an unrestricted free agent on 2/27/09 by Miami from Dallas...Spent final part of 2006 season, 2007 and 2008 seasons with Dallas after being claimed off waivers by Dallas from Miami on 11/24/06...Played in Dallas when Mike Zimmer was Cowboys defensive coordinator...Saw action in final 3 games as a rookie with Miami in 2005 after spending opening 11 games of season inactive...Joined Miami after being signed off Carolina practice squad on 9/7/05...Waived by Carolina on 9/3/05 and signed to Panthers practice squad the following day before being signed by Miami to 53-man roster... Spent training camp and preseason with Carolina in 2005 after being drafted in 6th round (#183).

2016 Started at center for an O-line that helped total 104 rushing yards and did not allow a sack vs. NY Giants (10/3)... Started at center at Carolina (9/25) and vs. Green Bay (9/18)... Started at center for an O-line that did not permit a sack at Tennessee (9/11).

2015 Stepped into starting lineup at C for all 16 games and the Wild Card Playoffs...Started every game in a season for the 1st time in his career...Helped Adrian Peterson lead the NFL in rushing for the 3rd time in his career, notching 1,485 yards and powering the Vikings to the NFC North title with an 11-5 mark and earning a home Wild Card playoff game...Vikings posted the #4 rushing offense in the NFL...Part of a shuffled offensive line that was hit by preseason injuries, taking regular starters John Sullivan (C) and Phil Loadholt (RT) away for the season... The Vikings line was the only in the NFL to start all 16 games as a unit (Kalil- LT, Fusco-LG, Berger-C, Harris-RG, Clemmings-RT)...The group helped Peterson earn 2015 FedEx Ground Player of the Year after claiming the weekly FedEx Ground award twice during the season: at Oakland (11/15) and at Atlanta (11/29)... Peterson was named NFC Offensive Player of the Month for November when he ran for 634 yards and 5 TDs, setting a club record for most yards rushing in November as the team went 4-1 in the month...Peterson rumbled for 203 yards in a win at Oakland (11/15), the 6th time in his career he broke the 200-yard plateau, tying him with O.J. Simpson for the NFL record.

2014 Started the final 9 games at RC after starter Brandon Fusco was placed on IR...Team went 5-4 in his starts... Appeared in all 16 games...Frinished the season having played in 61 consecutive games...Protected QB Teddy Bridgewater on his way to the most productive season by a rookie QB in team history...Blocked for RB Jerick McKinnon's 103-rushing yard effort against one of the NFL's best run defenses at Buffalo (10/19).

2013 Appeared in all 16 games, starting 2, contributing on specials teams and providing depth along the offensive line... Started at LC and RC in place of injured starters Charlie Johnson and Brandon Fusco, respectively, vs. Washington (11/7) and vs. Philadelphia (12/15)...Helped backup RB Matt Asiata tie the Vikings record with a 3-TD rushing day in upset win over playoff-bound Eagles...Vikings won both games he started... Played integral role on kickoff return unit that helped rookie WR/KR Cordarrelle Patterson set team records for return yards, return average and return TDs...Team led the NFL in average starting field position after kickoffs (27.2).

2012 Played in all 16 games and saw his 1st career playoff action in Wild Card game at Green Bay (1/5/13)...Primarily played on special teams but saw action on offensive line vs. Tennessee (10/7) and vs. Detroit (11/11)...Regular on KO return unit that ranked among NFL leaders in KO return average and was tied for 3rd in the NFL with 6 KO returns of 40+ yards.

2011 Saw time in 13 games with 7 starts...Started at C, RG and LG during season, opening 1 game at C, 4 at RG and 2 at LG... Started his 1st game of the season at C vs. Green Bay (10/23), the 1st start of rookie QB Christian Ponder's career...Saw 1st extended action of season at Chicago (10/16), replacing injured starter John Sullivan at C in the 2nd half...Started 4-game span at RG in place of starter Anthony Herrera, the 1st of the 4 games coming at Carolina (10/30)...Started final 2 games of season at LG in place of starter Steve Hutchinson...Signed by Vikings on 9/12, a day after the season opener at San Diego...Spent training camp and preseason with Miami.

2010 Saw time in 15 games with Miami with career-high 14 starts at C...Started opening 9 games of the season...Missed lone game of season vs. Chicago (11/18) with knee injury.

2009 Started final 6 games of season at C for Miami...Earned 1st career start at Buffalo (11/29)...Played in all 16 games.

2008 Saw time on special teams for Dallas in opening 3 games

of the season...Inactive for the final 11 games.

2007 Played in 1 game, the regular season finale, at Washington (12/30)...Inactive for 13 games...Dressed but did not play in 2 games...Was inactive for playoff game.

2006 Spent time with Miami and Dallas during season...Was inactive for all 16 games during season between the 2 clubs... Inactive in 11 games with Miami and 5 with Dallas after being claimed off waivers from Miami on 11/24.

2005 Saw action in 3 games as a rookie with Miami, each of the final 3 contests...lnactive in 12 games for the Dolphins... Signed off Carolina practice squad to Miami's 53-man roster in Week 1 of season on 9/7...Waived following preseason by Carolina and signed to Parthers practice squad the following day on 9/4...Originally drafted in 6th round (#183) by Carolina.

COLLEGE Was a 28-game starter at Michigan Tech at RT... Earned 1st-Team All-Great Lakes Intercollegiate Conference honors as a junior and senior...Earned Jim Langer Award as the top lineman in the Cactus Bowl, the Division II all-star game... Started 3 games as a redshirt freshman in 2001 at LT.

PREP Earned All-Conference honors and Academic All-State as a senior...Played 2 seasons of football at Newaygo High in Michigan...Served as team captain as a senior...Competed in field events on track team.

R U D-2?

The Vikings have several key contributors who have been fighting an uphill battle after playing collegiality at smaller Division II institutions. Joe Berger is the Vikings leader among the small-school players with 119 career games and 58 starts.

DIVISION II VIKINGS

DIVISION II VIILINGS	
PLAYER, SCHOOL	CAREER GP/GS
Joe Berger, C/G, Michigan Tech	119/58
Brandon Fusco, G, Slippery Rock	57/54
Adam Thielen, Minnesota State, Mankato	36/5
Charles Johnson, WR, Grand Valley State	26/12
Edmond Robinson, LB, Newberry	10/2
C.I. Ham. RB. AugustanaP	ractice Souad

BERGER'S CAREER GAMES/STARTS	
Year	GP/GS
2005 (Mia)	3/0
2006 (Mia/Dal)	0/0
2007 (Dal)	1/0
2008 (Dal)	3/0
2009 (Mia)	
2010 (Mia)	15/14
2011 (Min)	
2012 (Min)	16/0
Playoffs	
2013 (Min)	16/2
2014 (Min)	16/9
2015 (Min)	16/16
Playoffs	1/1
2016 (Min)	4/4
Totals	119/58
Playoffs	2/1



ALEX BOONE #76

POSITION: GUARD HEIGHT/WEIGHT: 6-8/310 DOB: 5-4-87

JOD. 3-4-07

HOMETOWN: LAKEWOOD, OH

COLLEGE: OHIO STATE ACQUIRED: FA '16 NFL SEASON: 7 VIKINGS SEASON: 1

2016 GP/GS 4/4 Career GP/GS 81/63 (77/59-SF; 4/4-MIN) Playoffs GP/GS 8/6-SF

- · Started Super Bowl XLVII for 49ers against Baltimore.
- · Entered NFL as a rookie free agent with San Francisco in 2009.
- Active supporter of veterans causes and military charities.

OFF THE FIELD Majored in history at OSU...Married to Dana, the couple has 3 children...The San Francisco Zoo named a rhinoceros Boone in his honor...Sought out mentorship from former NFL lineman and fellow Cleveland native LeCharles Bentley early in his NFL career and continues his offseason training with him in Arizona...Has a brother who served in Marine Corps and has a special affection for military charities and programs.

PRO Joined Vikings as a priority free agent acquisition in 2016...Started in Super Bowl XLVII against Baltimore...Has 81 career games under his belt with 63 starts and has started 6 of the 8 playoff games he has been in, all coming with San Francisco...Did not move into starting lineup until his 4th NFL season, beginning his career in 2009 on 49ers practice squad...

SUPER MEN

The 2016 Vikings have several players and coaches who have been on the NFL's biggest stage- the Super Bowl. Vikings free agent pickup Alex Boone helped San Francisco win the NFC title in 2012 and advance to Super Bowl XLVII, a thriller vs. Baltimore played in New Orleans. Defensive tackle Linval Joseph was a starter for the NY Giants when they won Super Bowl XLVI over New England in Indianapolis. Adam Zimmer helped New Orleans claim the Super Bowl XLIV title with a win over Indianapolis following the 2009 season. Zimmer and his father, Head Coach Mike Zimmer, are the rare family with a pair of Lombardi Trophies on the mantle. There are 4 members of the Vikings coaching staff who have played or coached in the big game and 3 who have won the game.

VIKINGS WITH SUPER BOWL EXPERIENCE

PARTICIPANT, TEAM SUPER BOW	L
Mike Zimmer, Dallas (coach)XXX vs. Pittsburg	h
Norv Turner, Dallas (coach) XXVII vs. Buffalo, XXVIII vs. Buffal	0
Hank Fraley, Philadelphia (player) XXXIX vs. New England	d
Adam Zimmer, New Orleans (coach) XLIV vs. Indianapoli	S
Linval Joseph, NY Giants (player) XLVI vs. New Englan	١d
Justin Trattou, NY Giants (player) XLVI vs. New England	d
Alex Boone, San Francisco (player)XLVII vs. Baltimor	e
Ronnie Hillman, Denver (player)50 vs. Carolin	a

Vikings offensive line coach Tony Sparano served as 49ers TEs coach in 2015...Boone was teammates with Vikings backup QB Shaun Hill with the 49ers in 2009, his rookie season...Earned San Francisco's Bobb McKittrick Award in 2013, honoring the 49ers lineman who best displays the qualities of the late offensive line coach for the club.

2016 Started at LG for an offensive line that helped total 104 rushing yards and did not permit a sack vs. NY Giants (10/3)... Started at LG at Carolina (9/25) and vs. Green Bay (9/18)... Started at LG for an O-line that did not permit a sack at Tennessee (9/11).

2015 Started all 13 games he played...Missed final 3 games of the season, going on injured reserve on 12/26...Season-opening game vs. Minnesota (9/14) was the 2nd game of a Monday Night Football double-header for opening weekend...Helped pave the way for Carlos Hyde to run for 168 yards and 2 TDs in the 20-3 upset win over Minnesota (9/14).

2014 Started 14 games and played in 15 on the season...Squad went 8-8 and fell out of the playoffs after a 3-year streak in the postseason...Helped set a franchise record with 355 yards rushing vs. San Diego (12/20), the highest mark in the NFL since 2007.

2013 Started all 16 regular season games and all 3 playoff contests...Helped 49ers go 12-4 and finish 2nd in the NFC West, and advance to NFC Championship game at Seattle, a narrow 23-17 loss to their division rivals...Team piled up 494 yards in the season opener vs. Green Bay (9/8), 404 through the air... Helped 3 San Francisco RBs into the end zone at St. Louis (9/26)...Helped carve up Falcons defense vs. Atlanta (12/23) for 199 yards rushing on 30 carries, an average of 6.6.

2012 In 1st season starting opened all 16 regular season games and all 3 in playoffs, advancing to face Baltimore in Super Bowl XLVII...Niners won the NFC West with an 11-4-1 mark...Topped Green Bay 45-31 in NFC Divisional Playoff (1/12/13) and won at Atlanta 28-24 in NFC Championship game (1/20/13)...Boone and the San Francisco line were honored as 2012 Madden Most Valuable Protectors of the Year...Made 1st career start in season opener at Green Bay (9/9), helping Frank Gore rush for 112 yards to become 1st Niners back to crack 100 yards in opener since Garrison Hearst...Team set club record with 621 yards of offense vs. Buffalo (10/7), 311 rushing and 310 passing, also setting an NFL mark as the 1st team with 300+ passing and rushing in the same game. QB Alex Smith threw for 300+, WR Michael Crabtree (113) and TE Vernon Davis (106) each had 100+

receiving and Gore (106) ran for 100+ while the line did not allow a sack in the game...Set an NFL playoff record vs. Green Bay (1/12/13) in Divisional Playoff with 2 players rushing for 100+ with Gore (119) and QB Colin Kaepernick (181) and had a 100+ receiver with Crabtree (119), helping set a 49ers playoff record with 579 yards of offense in the game...In an extremely close 34-31 Super Bowl loss, the 49ers offense became the 1st in Super Bowl history to have a 300+ passer- Kaepernick (302), a 100+ rusher- Gore (110) and 2 receivers break 100+ with Crabtree (109) and Davis (104).

2011 Played in all 16 regular season games and both playoff contests for the NFC West Champions, posting 13-3 mark... Team won NFC Divisional Playoff game vs. New Orleans 36-32 and advanced to NFC Championship game vs. NY Giants (1/22/12), a 20-17 OT loss to the Giants, who went on to win Super Bowl XLVI...Saw action in short-yardage packages and on special teams...Played extensively at LT when starter Joe Staley left game at Arizona (12/11) with head injury.

2010 Made NFL debut in Week 17 game vs. Arizona (1/2/11), playing at LT...Was inactive each of the opening 15 games of the season...Made 53-man roster following training camp and preseason, his 1st season on the active roster.

2009 Spent rookie campaign on practice squad for all 17 weeks of the season...Released in final roster cuts and then signed to practice squad...Went through training camp and preseason with 49ers...Originally joined San Francisco as a rookie free agent on 4/30/09.

COLLEGE Started 35 of his 46 career games played for Buckeyes...Team went 41-8 during his tenure...Earned All-America honors as a senior...Named 1st-Team All Big Ten as a senior and 2nd-Team as a junior...Regular starter on OSU teams as a sophomore and junior that advanced to the national championship games- losing to Florida as a sophomore and losing to LSU as a junior...Helped Buckeyes to 4 Big Ten titles during his career.

PREP Named All-Ohio as a junior and senior at St. Edward High in Cleveland... A 3-year starter in football...Earned Parade and USA Today All-America honors...Helped football team to state title game as a junior...Competed in track and basketball.

BOONE'S CAREER GAMES/STARTS	
Year	GP/GS
2009 (SF)	PS
2010 (SF)	1/0
2011 (SF)	16/0
Playoffs	2/0
2012 (SF)	16/16
Playoffs	3/3
2013 (SF)	
Playoffs	3/3
2014 (SF)	15/14
2015 (SF)	
2016 (Min)	4/4
Totals	81/63
Playoffs	8/6



MORITZ BÖHRINGER #81

POSITION: WIDE RECEIVER HEIGHT/WEIGHT: 6-4/225 DOB: 10-16-93

HOMETOWN: Aalen, Germany

COLLEGE: NONE
ACQUIRED: D6a (#180) '16
NEL SEASON: R

NFL SEASON: R VIKINGS SEASON: R

2016 GP/GS	Career GP/GS	Playoffs GP/GS
PS	0/0	0/0

- 1st-ever player to be drafted by an NFL team directly from Europe.
- Started playing competitive American football in 2013.

OFF THE FIELD Was majoring in mechanical engineering at University Aalen with an expected graduation date of 2017 prior to being drafted...Started playing competitive American football in 2013...Inspired to pick up the game by watching highlight videos of Vikings running back Adrian Peterson...Played soccer for DJK Aalen and TSG Hofherrnweiler...Father, Guenter, is an engineer and mother, Katrin Fassmeyer, is a museum worker... Has 2 brothers. Paul and Tim. and 1 sister. Ronia.

PRO 1st-ever player to be drafted by an NFL team directly from Europe...Selected in the 6th round (#180) in the 2016 NFL Draft.

2016 Joined the Vikings practice squad on 9/4.

GFL/CLUB Played for the Schwäbisch Hall Unicorns of the German Football League in 2015...Was named the GFL's Rookie of the Year after catching 70 passes for 1,461 yards and 16 TDs in 21 games played...Played for the Crailsheim Titans club

BÖHRINGER'S GFL/CLUB TOTALS

		REU	.EIVING	
YearGP	No.	Yds.	Avg.	TD
2013 (Titans)10	43	1,169	27.2	20
2014 (Titans)9	51	1,697	33.3	21
2015 (Unicorns)21	70	1,461	20.9	16
Total40	164	4,327	26.4	57

team from 2013-14...In 9 games in 2014, totaled 51 receptions for 1,697 yards and 21 TDs...Had 43 catches for 1,169 yards and 20 TDs in 2013 playing in 10 games...Also recorded 6 INTs and returned 3 for TDs during the 2013 season.

PREP Prepped at Schubart-Gymnasium Aalen, where he played soccer.





SAM BRADFORD #8

POSITION: QUARTERBACK **HEIGHT/WEIGHT:** 6-4/224

DOB: 11-8-87

HOMETOWN: OKLAHOMA CITY, OK

COLLEGE: OKLAHOMA ACQUIRED: T (PHI) '16 NFL SEASON: 7 VIKINGS SEASON: 1

2016 GP/GS 3/3 Career GP/GS 66/66 Playoffs GP/GS 0/0

- Has thrown for 15,509 yards, 82 TDs, 52 INTs and an 81.9 passer rating in his 66 career games (all starts).
- Set Eagles franchise records in completions (346) and completion percentage (65.0) and finished 4th in team history with 3,725 passing yards in his lone season with the club (2015).
- Selected No. 1 overall by the St. Louis Rams in the 2010 NFL Draft and earned NFL Offensive Rookie of the Year and set the league's rookie completion record (354).
- Became just the 2nd underclassman in NCAA history to win the **Heisman Trophy**, leading the Sooners to a 2009 BCS National Championship Game appearance.

OFF THE FIELD Was an honor student and finance major at Oklahoma...Rang the opening bell at the New York Stock Exchange 3 days after winning the Heisman Trophy; the Dow rose 100 points that day...Father, Kent, was a 2-year (1977-78) letterman on the Oklahoma offensive line...Enjoys playing golf and was introduced to the sport by his grandfather at age 5.

HONORS Named the 2010 NFL Offensive Rookie of the Year by the Associated Press..Earned the 2008 Heisman Trophy, becoming just the 2nd underclassman in NCAA history to achieve the honor.

PRO Has registered 15,509 yards, 82 TDs, 52 INTs and an 81.9 passer rating in 66 career games (all starts) since entering the league in 2010...Totaled 346 completions for a 65.0% completion rate, both Philadelphia single-season franchise records, and finished fourth in team history with 3,725 passing yards in 2015...Set rookie records in completions (354) and attempts (590), ranking 2nd in NFL history among rookies in passing yards (3,512) and earning NFL Offensive Rookie of the Year honors in 2010...Completed 174-consecutive passes without an interception in 2010, also an NFL rookie record...Became just the 4th rookie quarterback to play all of his team's snaps during a 16-game regular season and the only rookie quarterback to do so in 2010.

2016 Recorded 262 yards and 1 TD on 26 of 36 passing for a 101.9 rating vs. NY Giants (10/3)...Notched the 3rd best completion percentage (72.2) in a Monday Night Football game in team history against the Giants...Was 18-of-28 passing (64.3%) for 171 yards, 1 TD, 0 INTs and a 93.0 passer rating at Carolina (9/25)...Completed 22 of 31 passes (71.0%) for 286 yards, 2 TDs, 0 INTS and a 121.2 passer rating in the 1st-ever regular season game at U.S. Bank Stadium vs. Green Bay (9/18)...Ranked top-5 in multiple passing categories by a QB a debut game for the Vikings: passing yards (1st), passer rating (5th), completions (2nd)...Was active, but did not play at Tennessee (9/11).

2015 Competed in 14 games (all starts), recording Eagles franchise records in completions (346) and completion percentage (65.0%) while totaling the fourth-most passing yards (3,725) in club history...Set a single-game record with a 78.9% completion rate (30-of-38) by an Eagles quarterback with more than 30 attempts, posting 320 yards, 2 TDs and a 108.3 passer rating at NY Giants (1/3/16)...Tied an Eagles franchise record with 37 completions and threw for a careerbest 380 yards vs. Washington (12/26).

2014 Missed the 2014 campaign, his final season with the Rams, after suffering a season-ending injury (anterior cruciate ligament tear) in a preseason matchup vs. Cleveland (8/23/14).

2013 Ranked 8th in the NFL with 159 completions and tied for 5th with 14 TD passes prior to sustaining a season-ending knee injury vs. Carolina (10/23) and being placed in Injured Reserve (10/23)...Tallied a career-high 134.6 passer rating, completing 12 of 16 passes for 117 yards and 3 TDs 3rd 3-TD performance of the season), at Houston (10/13)... Registered a 105.3 passer rating on 222 yards and 3 TDs vs. Jacksonville (10/6)...Recorded 352 passing yards and 3 TDs at Atlanta (9/15)...Completed 27 of 38 passes (71.1%) for 299 yards and 2 TDs (100.7 passer rating) vs. Arizona (9/8).

2012 Threw for 3,702 yards, 21 TDs (career high) and an 82.6 passer rating in 16 games (all starts)...Connected with TE Lance Kendricks on a career-long 80-yard TD strike at Tampa Bay (12/23)...Completed a 13-yard TD pass to WR Brandon Gibson to cap a 14-play, 84-yard game-winning drive in the 4th quarter at Buffalo (12/9)...Posted 275 yards and 2 TDs on 26-of-29 passing at San Francisco (11/11)...Threw for 315 yards and notched a rushing TD at Miami (10/14)...Completed 26 of 35 passes (74.3%) for 310 yards and 3 TDs vs. Washington (9/16).

2011 Started 10 games, missing 6 due to injury, and totaled 2,164 yards and 6 TDs on 191-of-357 passing...Registered 321 yards on 28-of-44 passing at Green Bay (10/16)...Notched a then-career-high 331 passing yards at NY Giants (9/19).

2010 Received NFL Offensive Rookie of the Year accolades by the Associated Press after completing 354 passes on 590 attempts (both league rookie records) for 3,512 yards, 2nd most among rookies in NFL history behind Peyton Manning's 3,739 yards in 1998...Registered the 5th-most passing TDs (18) by a rookie in league history...Completed an NFL-rookie-record 174-consecutive passes without an interceptions...Recorded his 1st-career 300-yard passing game at Den. (11/28), throwing for 308 yards and 3 TDs (113.3 passer rating)...Tallied 253 yards and one touchdown in his first career start, completing 32 of 55 passes, vs. Arizona (9/12).

COLLEGE Became just the 2nd underclassman in NCAA history to win the Heisman Trophy after leading the country in TD passes (50) and passing efficiency (180.84) in 2008...Also won the Davey O'Brien Award, Sammy Baugh Trophy and the Chic Harley Award following the 2008 campaign...Became the program's all-time leader in 15 categories, including passing vards (8.403), passing TDs (88) and completion percentage (67.6) as a 3-year starter... Eclipsed the 8,000-yard passing mark for the first time in program history as a redshirt junior in 2009...Led the Sooners to the 2008 BCS National Championship Game and became the 1st OU quarterback to win 2 Big 12 titles...Earned Big 12 Offensive Player of the Year and 1st-team All-American honors by the Associated Press and Sporting News after setting school records for passing yards (4,720), total offense (4,767), TDs (50) and 300-yard passing games (12)... Finalist for the Manning Award (nation's top quarterback) as a redshirt freshman after setting an NCAA freshman record with 36 TD passes...Named Sporting News Freshman of the Year and garnered freshman All-American honors from several outlets... Redshirted as a true freshman in 2006.

PREP Named to the Oklahoma Coaches Association All-State Team and 2nd-team All-State squad by *The Oklahoman* after throwing for 2,422 yards and 19 TDs as a senior at Putnam City North (OK)...Also earned all-city honors as a junior...Was a standout basketball player, averaging 18.4 points and 10.5 rebounds as a senior, and played on the golf team.

BRADFORD'S NFL TOTALS

YearGP/GS	Att	Comp	Pct	Yds	TD	INT	Lg	Sk/Yds	Rtg	Rush	Yds	TD
2010 (StL) 16/16	590	354	60.0%	3,512	18	15	49	34/244	76.5	27	63	1
2011 (StL)10/10	357	191	53.5%	2,164	6	6	68	36/248	70.5	18	26	0
2012 (StL) 16/16	551	328	59.5%	3,702	21	13	80t	35/233	82.6	36	124	1
2013 (StL)7/7	262	159	60.7%	1,687	14	4	73	15/97	90.9	15	31	0
2014 (StL)0/0				IN	JURED R	ESERV	Έ					
2015 (Phi)14/14	532	346	65.0%	3,725	19	14	78t	28/200	86.4	26	39	0
2016 (Min.)3/3	95	66	69.5%	719	4	0	46	6/50	105.5	7	1	0
Totals66/66	2,387	1,444	60.5%	15,509	82	52	80t 1	54/1,072	81.9	129	284	2

Record as Starter: Record as Starter: 25-37-1; 7-9 in 2010, 1-9 in 2011, 7-8-1 in 2012, 3-4 in 2013, 7-7 in 2015, 3-0 in 2016.

SINGLE-GAME CAREER HIGHS

Attempts56.... vs. Washington, 12/26/15 Completions 37.... vs. Washington, 12/26/15 Passing Yards 380..... vs. Washington, 12/26/15 Passing TDs3..... 7x, last at Washington 10/4/15 Long Pass80t.... at Tampa Bay, 12/23/12 2-Point Conversions 1..... vs. Arizona, 9/8/13 (Run) Rushes...... 6..... vs. San Diego, 10/17/10 Rush Yards...... 34..... at Miami, 10/14/12 Rush Yards...... 43.... vs. Green Bay, 11/22/15

BRADFORD'S CAREER GAME-BY-GAME (*starts; scores for games started only; games with 100+ passer rating in bold)												
2010 ST. LOUIS Att.	Comp.	Yards	Pct.	TD	INT	Lg	Sk/Yds	Rating	Rush	Yds	TD	Score
9/1255	32	253	58.2	1	3	39	2/13	53.1	0	0	0	L 13-27
9/19@ Oakland*25	14	167	56.0	2	1	36	3/32	86.6	0	0	0	L 14-16
9/26 Washington* 37	23	235	62.2	1	1	30	1/3	78.1	1	2	0	W 30-16
10/3 Seattle*41	23	289	56.1	2	1	49	4/28	84.3	2	8	0	W 30-3
10/10@ Detroit* 45	23	215	51.1	0	2	30	1/2	46.1	0	0	0	L 6-44
10/17 San Diego* 31	18	198	58.1	1	0	38t	3/15	87.8	6	8	0	W 20-17
10/24@ Tampa Bay* 26	13	126	50.0	2	0	19	1/2	89.6	2	2	0	L 17-18
10/31 Carolina*32	25	191	78.1	2	0	33	2/7	112.4	5	2	0	W 20-10
11/14@ San Francisco* . 42	30	251	71.4	1	0	25	3/23	94.4	2	11	0	L 20-23
11/21 Atlanta* 42	27	233	64.3	2	1	25t	0/0	84.7	1	17	0	L 17-34
11/28 @ Denver*37	22	308	59.5	3	0	45	2/0	113.3	1	-1	0	W 36-33
12/5 @ Arizona* 29	18	187	62.1	0	1	26	2/18	66.3	3	7	0	W 19-6
12/12 @ New Orleans*32	18	231	56.3	0	2	32	3/40	53	2	5	1	L 13-31
12/19 Kansas City* 43	21	181	48.8	0	2	25	3/26	40.9	2	2	0	L 13-27
12/26San Francisco*37	28	292	75.7	1	0	46	1/17	107	0	0	0	W 25-17
1/2/2011 @ Seattle* 36	19	155	52.8	0	1	20	3/18	52.4	0	0	0	L 6-16
Totals590	354	3,512	60.0	18	15	49	34/244	76.5	27	63	- 1	
2011 ST. LOUIS Att.	Comp.	Yards	Pct.	TD	INT	Lg	Sk/Yds	D-M	Rush	1/1		Score
	comp.	Tarus	PU.	ID	INI	Lg	SK/ TUS	Rating	KUSN	Yds	TD	Store
9/11 Philadelphia* 30	17	188	56.7	0	0	31	4/22	75.4	Rusn 1	Yas -15	0	L 13-31
			56.7 47.8			_		75.4 79.2				
9/11 Philadelphia* 30	17	188	56.7	0	0	31	4/22	75.4	1	-15	0	L 13-31
9/11 Philadelphia* 30 9/19 @ NY Giants* 46 9/25 Baltimore* 32 10/2 Washington* 43	17 22	188 331	56.7 47.8	0 1	0	31 68	4/22 2/23	75.4 79.2 62.8 64.5	1	-15 15	0	L 13-31 L 16-28 L 7-37 L 10-17
9/11Philadelphia* 30 9/19@ NY Giants* 46 9/25Baltimore* 32	17 22 16	188 331 166	56.7 47.8 50.0	0 1 1	0 0 1	31 68 34t	4/22 2/23 5/34	75.4 79.2 62.8	1 3 3	-15 15 22	0 0 0	L 13-31 L 16-28 L 7-37
9/11 Philadelphia* 30 9/19 @ NY Giants* 46 9/25 Baltimore* 32 10/2 Washington* 43	17 22 16 20 29	188 331 166 164 328	56.7 47.8 50.0 46.5	0 1 1 1	0 0 1 0	31 68 34t 25	4/22 2/23 5/34 7/37	75.4 79.2 62.8 64.5	1 3 3 0	-15 15 22 0	0 0 0	L 13-31 L 16-28 L 7-37 L 10-17
9/11Philadelphia* 30 9/19@ NY Giants* 46 9/25Baltimore* 32 10/2Washington* 43 10/16@ Green Bay* 45	17 22 16 20 29 ID NOT P	188 331 166 164 328 LAY	56.7 47.8 50.0 46.5	0 1 1 1	0 0 1 0	31 68 34t 25	4/22 2/23 5/34 7/37	75.4 79.2 62.8 64.5	1 3 3 0	-15 15 22 0	0 0 0	L 13-31 L 16-28 L 7-37 L 10-17
9/11	17 22 16 20 29 ID NOT P	188 331 166 164 328 LAY	56.7 47.8 50.0 46.5	0 1 1 1	0 0 1 0	31 68 34t 25	4/22 2/23 5/34 7/37	75.4 79.2 62.8 64.5	1 3 3 0	-15 15 22 0	0 0 0 0	L 13-31 L 16-28 L 7-37 L 10-17
9/11 Philadelphia* 30 9/19 @ NY Giants* 46 9/25 Baltimore* 32 10/2 Washington* 43 10/16 @ Green Bay* 45 10/23 @ Dallas D 10/30 New Orleans D 11/6 @ Arizona* 36 11/13 @ Cleveland* 25	17 22 16 20 29 ID NOT P	188 331 166 164 328 LAY	56.7 47.8 50.0 46.5 64.4	0 1 1 1 0	0 0 1 0	31 68 34t 25 45	4/22 2/23 5/34 7/37 3/22	75.4 79.2 62.8 64.5 76.9	1 3 3 0 2	-15 15 22 0 0	0 0 0 0	L 13-31 L 16-28 L 7-37 L 10-17 L 3-24
9/11 Philadelphia* 30 9/19 @ NY Giants* 46 9/25 Baltimore* 32 10/2 Washington* 43 10/16 @ Green Bay* 45 10/23 @ Dallas D 10/30 New Orleans D 11/6 @ Arizona* 36	17 22 16 20 29 ID NOT P ID NOT P	188 331 166 164 328 LAY LAY 255	56.7 47.8 50.0 46.5 64.4	0 1 1 1 0	0 0 1 0 1	31 68 34t 25 45	4/22 2/23 5/34 7/37 3/22	75.4 79.2 62.8 64.5 76.9	1 3 3 0 2	-15 15 22 0 0	0 0 0 0	L 13-31 L 16-28 L 7-37 L 10-17 L 3-24
9/11 Philadelphia* 30 9/19 @ NY Giants* 46 9/25 Baltimore* 32 10/2 Washington* 43 10/16 @ Green Bay* 45 10/23 @ Dallas D 10/30 New Orleans D 11/6 @ Arizona* 36 11/13 @ Cleveland* 25	17 22 16 20 29 ID NOT P ID NOT P 23	188 331 166 164 328 LAY LAY 255 155	56.7 47.8 50.0 46.5 64.4 63.9 60.0	0 1 1 1 0	0 0 1 0 1	31 68 34t 25 45	4/22 2/23 5/34 7/37 3/22 4/22 1/7	75.4 79.2 62.8 64.5 76.9	1 3 3 0 2	-15 15 22 0 0	0 0 0 0	L 13-31 L 16-28 L 7-37 L 10-17 L 3-24 L 12-19 W 13-12
9/11 Philadelphia* 30 9/19 @ NY Giants* 46 9/25 Baltimore* 32 10/2 Washington* 43 10/16 @ Green Bay* 45 10/23 @ Dallas D 11/6 @ Arizona* 36 11/13 @ Cleveland* 25 11/20 Seattle* 40	17 22 16 20 29 ID NOT P ID NOT P 23 15 20	188 331 166 164 328 LAY LAY 255 155 181 203	56.7 47.8 50.0 46.5 64.4 63.9 60.0 50.0	0 1 1 1 0	0 0 1 0 1	31 68 34t 25 45 26 24 30t	4/22 2/23 5/34 7/37 3/22 4/22 1/7 5/38	75.4 79.2 62.8 64.5 76.9 73.3 74.6 60.5	1 3 3 0 2	-15 15 22 0 0	0 0 0 0 0 0	L 13-31 L 16-28 L 7-37 L 10-17 L 3-24 L 12-19 W 13-12 L 7-24
9/11 Philadelphia* 30 9/19 @ NY Giants* 46 9/25 Baltimore* 32 10/2 Washington* 43 10/16 @ Green Bay* 45 10/23 @ Dallas D 10/30 New Orleans D 11/6 @ Arizona* 36 11/13 @ Cleveland* 25 11/20 Seattle* 40 11/27 Arizona* 31	17 22 16 20 29 ID NOT P ID NOT P 23 15 20	188 331 166 164 328 LAY LAY 255 155 181 203	56.7 47.8 50.0 46.5 64.4 63.9 60.0 50.0	0 1 1 1 0	0 0 1 0 1	31 68 34t 25 45 26 24 30t	4/22 2/23 5/34 7/37 3/22 4/22 1/7 5/38	75.4 79.2 62.8 64.5 76.9 73.3 74.6 60.5	1 3 3 0 2	-15 15 22 0 0	0 0 0 0 0 0 0	L 13-31 L 16-28 L 7-37 L 10-17 L 3-24 L 12-19 W 13-12 L 7-24
9/11 Philadelphia* 30 9/19 @ NY Giants* 46 9/25 Baltimore* 32 10/2 Washington* 43 10/16 @ Green Bay* 45 10/23 @ Dallas D 10/30 New Orleans D 11/6 @ Arizona* 36 11/13 @ Cleveland* 25 11/20 Seattle* 40 11/27 Arizona* 31 12/4 @ San Francisco D	17 22 16 20 29 ID NOT P ID NOT P 23 15 20 17	188 331 166 164 328 LAY LAY 255 155 181 203 LAY	56.7 47.8 50.0 46.5 64.4 63.9 60.0 50.0 54.8	0 1 1 1 0 0	0 0 1 0 1	31 68 34t 25 45 26 24 30t 35	4/22 2/23 5/34 7/37 3/22 4/22 1/7 5/38 2/17	75.4 79.2 62.8 64.5 76.9 73.3 74.6 60.5 85.8	1 3 3 0 2 1 4 2	-15 15 22 0 0	0 0 0 0 0 0 0	L 13-31 L 16-28 L 7-37 L 10-17 L 3-24 L 12-19 W 13-12 L 7-24 L 20-23
9/11 Philadelphia* 30 9/19 @ NY Giants* 46 9/25 Baltimore* 32 10/2 Washington* 43 10/16 @ Green Bay* 45 10/23 @ Dallas D 10/30 New Orleans D 11/6 @ Arizona* 36 11/13 @ Cleveland* 25 11/20 Seattle* 40 11/27 Arizona* 31 12/4 @ San Francisco D 12/12 @ Seattle* 29	17 22 16 20 29 ID NOT P ID NOT P 23 15 20 17 ID NOT P	188 331 166 164 328 LAY LAY 255 155 181 203 LAY 193	56.7 47.8 50.0 46.5 64.4 63.9 60.0 50.0 54.8	0 1 1 1 0 0	0 0 1 0 1	31 68 34t 25 45 26 24 30t 35	4/22 2/23 5/34 7/37 3/22 4/22 1/7 5/38 2/17	75.4 79.2 62.8 64.5 76.9 73.3 74.6 60.5 85.8	1 3 3 0 2 1 4 2	-15 15 22 0 0	0 0 0 0 0 0 0	L 13-31 L 16-28 L 7-37 L 10-17 L 3-24 L 12-19 W 13-12 L 7-24 L 20-23
9/11 Philadelphia* 30 9/19 @ NY Giants* 46 9/25 Baltimore* 32 10/2 Washington* 43 10/16 @ Green Bay* 45 10/23 @ Dallas D 10/30 New Orleans D 11/6 @ Arizona* 36 11/13 @ Cleveland* 25 11/20 Seattle* 40 11/27 Arizona* 31 12/4 @ San Francisco D 12/12 @ Seattle* 29 12/18 Cincinnati D	17 22 16 20 29 ID NOT P 23 15 20 17 ID NOT P 12 ID NOT P 12 ID NOT P	188 331 166 164 328 LAY LAY 255 181 203 LAY 193 LAY	56.7 47.8 50.0 46.5 64.4 63.9 60.0 50.0 54.8	0 1 1 1 0 0	0 0 1 0 1	31 68 34t 25 45 26 24 30t 35	4/22 2/23 5/34 7/37 3/22 4/22 1/7 5/38 2/17	75.4 79.2 62.8 64.5 76.9 73.3 74.6 60.5 85.8	1 3 3 0 2 1 4 2	-15 15 22 0 0	0 0 0 0 0 0 0	L 13-31 L 16-28 L 7-37 L 10-17 L 3-24 L 12-19 W 13-12 L 7-24 L 20-23

9/16	Washington*35	26	310	74.3	3	1	56	2/9	117.6	3	10	0	W 31-28					
9/23	.@ Chicago*35	18	152	51.4	0	2	30	6/51	39.2	2	14	0	L 6-23					
9/30	Seattle* 30	16	221	53.3	0	1	52	2/12	63.3	2	-2	0	W 19-13					
10/4	Arizona* 21	7	141	33.3	2	1	51t	1/10	69.7	5	0	0	W 17-3					
10/14	.@ Miami* 39	26	315	66.7	0	0	65	3/15	91.3	4	34	1	L 14-17					
10/21	Green Bay* 34	21	255	61.8	1	1	56	3/9	82.4	0	0	0	L 20-30					
10/288	New England* 30	22	205	73.3	1	1	50t	2/25	88.9	2	0	0	L 7-45					
11/11	@ San Francisco*39	26	275	66.7	2	0	36t	2/16	104.1	1	0	0	T 24-24 (OT)					
11/18	NY Jets*44	23	170	52.3	2	1	36	1/3	67.4	1	7	0	L 13-27					
11/25	@ Arizona*17	8	205	47.1	2	1	38	2/11	106.3	2	1	0	W 31-17					
12/2	San Francisco* 39	26	221	66.7	0	0	22	2/13	81.3	3	31	0	W 16-13					
12/9	@ Buffalo* 39	19	209	48.7	1	1	24	1/2	62.9	4	13	0	W 15-12					
12/16	Minnesota*55	35	377	63.6	3	1	26	4/32	94.3	2	9	0	L 22-36					
12/23	.@ Tampa Bay*27	13	196	48.1	2	1	80t	0/0	81.7	2	-1	0	W 28-13					
12/30	@ Seattle* 42	25	252	59.5	1	1	37	0/0	74.7	1	6	0	L 13-20					
Totals	551	328	3,702	59.5	21	13	80t	35/233	82.6	36	124	- 1						
2012 CT 1.0	DUIS Att.	Comp.	Yards	Pct.	TD	INT	la.	Sk/Yds	Rating	Rush	Yds	TD	Score					
	Arizona* 38	27	299		2	1	Lg 47		100.7	Rusii 2	1		W 27-24					
	@ Atlanta*55			71.1	3			0/0										
		32	352	58.2		1	47	0/0	87.8	3	25		L 24-31					
	@ Dallas*48	29	240	60.4	1	0	29	6/43	80.2	0	0		L 7-31					
	San Francisco* 41	19	202	46.3	1	1	27	5/32	59.2	3	-4		L 11-35					
	Jacksonville* 34	19	222	55.9	3	0	31t	2/14	105.3	5	4		W 34-20					
	@ Houston*16	12	117	75.0	3	0	34	0/0	134.6	1	4		W 38-13					
	@ Carolina* 30	21	255	70.0	1	1	73	2/8	93.1	1	1	0	L 15-30					
	Seattle																	
	Tennessee D																	
	@ Indianapolis D																	
	Chicago D																	
	@ San Francisco D																	
	@ Arizona D																	
	New Orleans D																	
	.Tampa Bay D																	
	@ Seattle D																	
iotais	262	159	1,687	60.7	14	4	73	15/97	90.9	15	31	0						
2015 PHIL	ADELPHIAAtt.	Comp.	Yards	Pct.	TD	INT	Lg	Sk/Yds	Rating	Rush	Yds	TD	Score					
9/14	@ Atlanta*52	36	336	69.2	1	2	25	0/0	77.1	0	0	0	L 24-26					
9/20	.Dallas*37	23	224	62.2	1	2	32	1/5	65.6	2	9	0	L 10-20					
9/27	@ NY Jets*28	14	118	50.0	1	0	23t	1/10	73.2	3	-2	0	W 24-17					
10/4	@ Washington* 28	15	270	53.6	3	0	62t	5/37	122.6	1	14	0	L 20-23					
10/11	New Orleans* 45	32	333	71.1	2	2	41t	0/0	88.5	1	3	0	W 39-17					
10/19	NY Giants* 38	24	280	63.2	1	3	43	1/10	61.3	5	2	0	W 27-7					
	.@ Carolina* 46	26	205	56.5	0	1	24	5/33	58.7	3	6	0	L 16-27					
	@ Dallas*36	25	295	69.4	1	0	44	1/8	103.4	1	-1		W 33-27					
	Miami*25	19	236	76.0	1	0	60	4/39	118.1	1	0		L 19-20					
	Tampa Bay D																	
	Detroit D																	
	@ New England*24	14	120	58.3	2	0	20	1/0	99.3	1	-1	0	W 35-28					
	.Buffalo*38	23	247	60.5	1	1	53t	1/15	77.4	3	3		W 23-20					
	Arizona*41	28	361	68.3	2	2	78t	2/11	91.6	1	4		L 17-40					
	.Washington* 56	37	380	66.1	1	0	43	5/27	91.4	2	4		L 24-28					
			500	00.1					108.3	2	-2		W 35-30					
1/3/16			320	78 9	7													
	@ NY Giants* 38	30	320 3.725	78.9 65.0	1/3/16 © NY Giants* 38 30 320 78.9 2 1 60 1/5 108.3 2 -2 0 W 35-30 Totals													
	@ NY Giants* 38	30			2 19	1 14												
	@ NY Giants* 38	30	3,725	65.0	19	14	78t	28/200	86.4									
Totals	@ NY Giants* 38	30 346	3,725 BOU	65.0 NCE-B	19 ACK	14 QU	78t	28/200 ERBACI	86.4	26	39	0						
Totals	@ NY Giants* 38	30 346	3,725 BOU	65.0 NCE-B	19 ACK	14 QU	78t	28/200 ERBACI	86.4	26	39	0						
After mi	@ NY Giants* 38	30 346 gn (ACL),	3,725 BOUI Bradford	65.0 NCE-B	19 ACK	14 QU	78t	28/200 ERBACI	86.4	26	39	0						
After mi	@ NY Giants* 38	30 346 gn (ACL),	3,725 BOUI Bradford	65.0 NCE-B	19 ACK les sir	14 QU	78t ART eason G QB.	28/200 ERBACK	86.4	26 ns and c	39 omplet	0 ion p	percentage.					
After mi	@ NY Giants* 38	30 346 gn (ACL),	BOUI Bradford	65.0 NCE-B	ACK les sir	QU ngle-si	78t ART eason QB. Sa	28/200 ERBACK records in o	86.4 Completion	26 ns and c	39 omplet	0 ion p	percentageCOMPLETIONS					
After mi SINGLE-SE RIK QI 1 Si 2 M	@ NY Giants* 38	30 346 gn (ACL),	BOUI Bradford	65.0 NCE-B	19 ACK les sirPCT 55.0 64.1	QU ngle-si RM 1 2	78t ART eason QB. Sa Do	28/200 ERBACK records in o	86.4 completion i (2015)	26 ns and c	39 omplet	O cion p	Dercentage					
After mi SINGLE-SE RK QI 1 Si 2 M 3 N	@ NY Giants* 38	30 346 gn (ACL), ige by an e	BOUI Bradford	65.0 NCE-B	19 ACK les sirPCT 55.0 64.1 54.0	QU ngle-si Ri 1 2 3	78t ART eason QB. Sa Do Do	28/200 ERBACK records in o	86.4 completion d (2015) labb (2006	26 ns and c	39 omplet	ion p						
After mi SINGLE-SE RK QI 1 Si 2 M 3 N 4 D	@ NY Giants* 38	30 346 gn (ACL), IGE BY AN E	BOUI Bradford	65.0 NCE-B	19 ACK les sirPCT 55.0 64.1 64.0 64.0	QU ngle-si RM 1 2	78t ART eason QB. Sa Do Do Ra	28/200 ERBACK records in of the control of the con	86.4 completion d (2015) labb (2006) labb (2006) ingham (1	26 ns and c 8) 988)	39 omplet	O cion p	Dercentage					

2016 MINNESOTA Att.	Comp.	Yards	Pct.	TD	INT	Lg	Sk/Yds	Rating	Rush	Yds	TD	Score
9/11 @ Tennessee D	ID NOT PI	LAY										
9/18 vs. Green Bay* 31	22	286	71.0%	2	0	46	4/32	121.2	1	-3	0	W 17-14
9/25 @ Carolina* 28	18	171	64.3%	1	0	19	2/18	93.0	2	-2	0	W 22-10
10/3vs. NY Giants*36	26	262	72.2%	1	0	40	0/0	101.9	4	6	0	W 24-10
10/9vs. Houston												
10/23@ Philadelphia												
10/31 @ Chicago												
11/6vs. Detroit												
11/13@ Washington												
11/20 vs. Arizona												
11/24 @ Detroit												
12/1vs. Dallas												
12/11@ Jacksonville												
12/18 vs. Indianapolis												
12/24@ Green Bay												
1/1/17 vs. Chicago												
Totals95	66	719	69.5%	4	0	46	6/50	105.5	7	1	0	

SAM STEPS IN

On Tuesday, August 30, Vikings QB Teddy Bridgewater suffered a season-ending knee injury during a non-contact drill in practice. Four days later (9/3), the Vikings acquired Sam Bradford via trade with the Philadelphia Eagles.

After Shaun Hill led Minnesota to a 25-16 Week 1 victory at Tennessee (9/11), Bradford got the start in the 1st-ever regular season game played in U.S. Bank Stadium against division-rival Green Bay (9/18).

Against the Packers, Bradford set a team record for most passing yards in the 1st game played as the Vikings QB and registered the 5th-best passer rating (121.2) in such contests.

PASSING YARDS IN 1ST GAME AS VIKINGS QB

RK	QB (Opponent)	Yards
1	Sam Bradford (vs. Green Bay, 9/18/2016)	. 286
2	Fran Tarkenton (vs. Chicago, 9/17/1961)	. 250
3	Tony Adams (vs. Green Bay, 10/4/1987)	. 234
2	Fran Tarkenton (vs. Chicago, 9/17/1961)	. 250

PASSER RATING IN 1ST GAME AS VIKINGS QB

RK	QB (Opponent)Passer Ratin	g			
1	Gus Frerotte (vs. San Francisco, 9/28/2003)157.	2			
2	Fran Tarkenton (vs. Chicago, 9/17/1961)148.	6			
3	Todd Bouman (vs. Tennessee, 12/9/2001)131.	5			
4	Matt Cassel (vs. Pittsburgh, 9/29/2013)123	4			
5	Sam Bradford (vs. Green Bay, 9/18/2016) 121.	2			
ATTEMPTS IN 1ST GAME AS VIKINGS QB					

RK QB (Opponent)

2

3	Sam Bradford (vs. Green Bay, 9/18/2016)31
COMPI	LETIONS IN 1ST GAME AS VIKINGS QB
RK	QB (Opponent)Completions
1	Spergon Wynn (vs. Jacksonville, 12/23/2001) 24
2	Sam Bradford (vs. Green Bay, 9/18/2016)22

Spergon Wynn (vs. Jacksonville, 12/23/2001) 39

Warren Moon (at Green Bay, 9/4/1994)20

TD PASSES IN 1ST GAME AS VIKINGS QB

ID I ASSES IN 151 GAI-LE AS VIIGINGS QD					
RK	QB (Opponent)	TD Passes			
1	Fran Tarkenton (vs. Chicago, 9/17/1961)	4			
2t	Matt Cassel (vs. Pittsburgh, 9/29/2013)	2			
2t	Sam Bradford (vs. Green Bay, 9/18/2016)	2			

A QB'S BEST FRIEND

Entering Week 4, the Vikings defense ranks among the NFL's best, allowing the 3rd-fewest points (13.3) and 6th-fewest yards (295.0) per game. During his 1st 6 years in the league, Bradford never benefited from a defense that finished the season ranked higher than 12th in yards or points allowed.

SAM BRADFORD'S DEFENSES BY SEASON

Season (Team)	YPG Allowed	PPG Allowed
2016 (Min.)	306.0 (7th)	12.5 (2nd)
2015 (Phi.)	401.6 (30th)	26.9 (28th)
2014 (StL)	351.6 (17th)	22.1 (t-16th)
2013 (StL)	345.0 (15th)	22.8 (13th)
2012 (StL)	342.6 (14th)	21.8 (t-14th)
2011 (StL)	358.4 (22nd)	25.4 (26th)
2010 (StL)	336.8 (19th)	20.5 (12th)

SAM STAT

Sam Bradford has been 1 of the NFL's most efficient QBs in 2016, ranking 3rd in passer rating (105.5) and completion percentage (69.5) while throwing 4 TDs and 0 INTs.

2016 NFL PASSER RATING LEADERS

RK	QB (Team)	Rating
1	Matt Ryan (Atlanta)	126.3
2	Jimmy Garoppolo (New Englad)	119.0
3	Sam Bradford (Minnesota)	105.5
4	Derek Carr (Oakland)	104.6
5	Philip Rivers (San Diego)	104.5

2016 NFL COMPLETION PERCENTAGE LEADERS

20 IO NEL COMPLETION PERCENTAGE LEADERS						
RK	QB (Team)	.Percentage				
1	Matt Ryan (Atlanta)	72.1				
2	Jimmy Garoppolo (New England)	71.2				
3	Sam Bradford (Minnesota)	69.5				
4	Brian Hoyer (Chicago)	69.1				
5	Derek Carr (Oakland)	68.0				



PDADEODDIC TOUCHDOWNIC	
BRADFORD'S TOUCHDOWNS GAME	Play
	5 pass to D. Amendola
	36 pass to M. Hoonmanawanui, 2 pass to B. Bajema, 26 pass to Bajema
at NY Giants, 9/19/11	
vs. Baltimore, 9/25/11	
at Cleveland, 11/13/11	
vs. Seattle, 11/20/11	
at Detroit, 9/9/12	
vs. Arizona, 10/4/12	
	1 run
vs. Green Bay, 10/21/12	
vs. New England, 10/28/12	50 pass to C. Givens
at San Francisco, 11/11/12	
vs. NY Jets, 11/18/12	
at Arizona, 11/25/12	
at Buffalo, 12/9/12	
vs. Minnesota, 12/16/12	4 pass to B. Quick, 6 pass to D. Amendola, 6 pass to L. Kendricks
at Tampa Bay, 12/23/12	
vs. Arizona, 9/8/13	
at Atlanta, 9/15/13	6 pass to T. Austin, 3 pass to A. Pettis, 10 pass to T. Austin
	6 pass to L. Kendricks
	16 pass to L. Kendricks, 4 pass to A. Pettis, 31 pass to A. Pettis
	5 pass to D. Murray
	6 pass to J. Matthews
	62 pass to R. Cooper,10 pass to B. Celek, 39 pass to M. Austin
	2 pass to J. Huff
	5 pass to Z. Ertz, 10 pass to J. Mathews
	53 pass to N. Agholor
	4 pass to J. Mathews, 3 pass to J. Mathews
	8 pass to K. Rudolph, 25 pass to S. Diggs
	15 pass to K. Rudolph
	7 pass to k. Rudolph
Total	84 (82 passing, 2 rushing)
BRADFORD'S 2-POINT CONVERSIONS	
GAME vs. Arizona. 9/8/13	Play run
	1 (1 rushing)

BRADFORD'S CAREER 4TH-QUARTER/OVERTIME COMEBACK WINS

	Final	Pre Drive		Drive	Drive		Start	Last	Drive	Net	Time
DateOpponent	Score	Score	QTR	Start	End	Scoring Play	LOS	LOS	Plays	Yds	Poss.
11/13/2011 @ Cleveland	13-12	10-12	4	0:33 (3)	7:47	Brown 34 FG	CB35	CB16	6	11	7:18
9/16/2012 Washington	31-28	23-28	4	1:51 (3)	14:55	Mulligan 1t catch	WR24	WR1	4	24	1:56
12/2/2012San Francisco	16-13	13-13	OT	4:11	0:26	Zuerlein 54 FG	SR41	SF37	7	22	3:45
12/9/2012@ Buffalo	15-12	7-12	4	4:55	0:48	Gibson 13t catch	SR16	BB13	14	84	4:07
9/8/2013 Arizona	27-24	24-24	4	1:45	0:40	Zuerlein 48 FG	SR20	AC30	8	50	1:05



TEDDY BRIDGEWATER #5

POSITION: QUARTERBACK HEIGHT/WEIGHT: 6-2/215 DOB: 11-10-92 HOMETOWN: MIAMI, FL COLLEGE: LOUISVILLE
ACQUIRED: D1b (#32) '14
NFL SEASON: 3
VIKINGS SEASON: 3

2016 GP/GS

Career GP/GS 29/28 Playoffs GP/GS 1/1

- Guided Vikings to NFC North title in 2015, going 11-5, and earned a spot in the Pro Bowl.
- Named Pepsi Rookie of the Year, selected as QB on PFWA's All-Rookie team and twice named Pepsi NFL Rookie of the Week for games vs. Atlanta (9/28/14) and vs. Carolina (11/30/14).

OFF THE FIELD Earned bachelor's degree in December 2013, majoring in sports administration...Mother, Rose Murphy, is a breast cancer survivor...Mother took part in Vikings tradition of sounding the Gjallarhorn vs. Detroit (10/12/14) as part of Breast Cancer Awareness Month...Prior to NFL Draft, he followed through on a promise he made his mother as a youngster that he would get her a pink Escalade, presenting the gift to her with the help of Cadillac...Played on the same 7-on-7 team, South Florida Express, as college and current teammate DE B.J. DuBose...Served as Grand Marshall of the 2015 Kentucky Derby and gave the "Riders Up" command at the start of the race... Honored as a Distinguished Alumni by University of Louisville in fall 2015.

STEADY BRIDGEWATER

Teddy Bridgewater has made an impact on the Vikings record book and grown in his role as starting QB. He led the club to the NFC North title with a 11-5 mark while starting all 16 games. His 65.3 completion % in 2015 is the 3rd-best in team history, and he notched the 2nd-best passer rating in a game in 2015 win vs. Chicago.

VIKINGS PASSER RATING IN A GAME

QB, GAME	.RATING
Gus Frerotte, vs. San Francisco (9/28/03)	157.2
Teddy Bridgewater, vs. Chicago (12/20/15)	154.4
Warren Moon, vs. New Orleans (11/19/95)	152.9
Fran Tarkenton, vs. Houston (10/13/74)	151.8

VIKINGS COMPLETION % IN A GAME

QB, GAME	%
Brett Favre, vs. Seattle (11/22/09)	88.0 (22-25)
Brett Favre, at Detroit (9/20/09)	85.2 (23-27)
Teddy Bridgewater, vs. Chicago (12/20/15)	85.0 (17-20)

VIKINGS COMPLETION % IN A SEASON

QB, SEASON	%
Daunte Culpepper, 2004,	69.2 (379-548)
Brett Favre, 2009	68.4 (363-531)
Teddy Bridgewater, 2015	65.3 (292-447)

VIKINGS CAREER 100+ PASSER RATING GAMES

QB	100+ GAMES
Fran Tarkenton	40
Daunte Culpepper	30
Tommy Kramer	
Brad Johnson	
Brett Favre	
Wade Wilson	10
Randall Cunningham	9
Teddy Bridgewater	

HONORS Selected to Pro Bowl following 2015 season...Named the Pepsi NFL Rookie of the Year...Named to 2014 PFWA All-Rookie tearm...Selected twice as Pepsi NFL Rookie of the Week for games vs. Atlanta (9/28/14) and vs. Carolina (11/30/14)...Named Vikings Rookie of the Year and Offensive Player of the Year.

PRO Tied for 4th in the NFL from Week 13 of 2014 through the 2015 season (21 games) with 14 wins as a starter...Has a 17-11 record as a starter...Posted 11-5 mark and started all 16 games for the Vikings in 2015, winning the NFC North for the 1st time since 2009 and hosting a Wild Card Playoff game... Tied Fran Tarkenton (vs. Chicago, 9/17/61) for Vikings record with 4 TD passes and 1 TD run in a game, posting a career-best 154.4 passer rating (2nd in club history) in 38-17 win vs. Chicago (12/20/15)...Set virtually every Vikings rookie QB record... Posted 6-6 record in his 12 starts in 2014...Ranked among the NFL's top QBs in the month of December 2014 in passer rating and completion percentage...Had 3rd-highest completion percentage by a rookie QB in NFL history and the 7th-highest passer rating by a rookie QB...Matched Vikings season record with 4 comeback wins, the most by a rookie...Drafted #32 overall in 2014 with a choice obtained from Seattle in trade... The 4th QB the Vikings have drafted in the 1st round...The 3rd OB selected in 2014 behind Blake Bortles (#3, Jacksonville) and Johnny Manziel (#22, Cleveland).

2016 Placed on Injured Reserve on 8/31.

2015 Started all 16 games and led team to NFC North title and Wild Card playoff berth...Earned Pro Bowl berth...Notched 11-5 mark as a starter, tied for 2nd-best mark for the team since 2000...After a 2-2 start to the season, the Vikings went 9-3 the

DO CALL IT A COMEBACK

Teddy Bridgewater has shown grace under pressure in leading the Vikings to 5 career comeback wins in the 4th quarter or overtime. His 4 comeback victories as a rookie tied the Vikings record for a season.

WING

VIKINGS 4TH QUARTER/OT COMEBACK WINS IN A SEASON

Teddy Bridgewater, 2014, rookie	4
Daunte Culpepper, 2002, 4th year	4
Daunte Culpepper, 2000, 2nd year	4
Jeff George, 1999, 10th year	4
Brad Johnson, 1997, 6th year	4
Brad Johnson, 1996, 5th year	4
Warren Moon, 1994, 11th year	4
Tommy Kramer, 1985, 9th year	4
Tommy Kramer, 1980, 4th year	4
·	

VIKINGS 4TH OUARTER/OT COMEBACK WINS IN A CAREER

QB	WINS
Fran Tarkenton	
Tommy Kramer	18
Daunte Culpepper	14
Brad Johnson	
Warren Moon	8
Wade Wilson	7
Teddy Bridgewater	5

rest of the year, including a 5-game win streak in games 5-9... The Vikings 5-3 mark in road games was the best for the team since the record-setting 1998 team was 7-1...The NFC North crown was 1st for Vikings since 2009, wrestling the title away from Green Bay in the regular season finale at Lambeau Field (1/3/16)...Notched 3rd-best single-season completion percentage in Vikings history at 65.3, trailing only Daunte Culpepper's 69.2 in 2004 and Brett Favre's 68.4 in 2009...Had career-best 154.4 passer rating in 38-17 win vs. Chicago (12/20), the 2nd-best mark in team history and tied a club record held since the 1st game in team history by Fran Tarkenton (vs. Chicago, 9/17/61) with 4 TD passes and 1 TD run in a game...Had 2 games on the season where he distributed passes to 11 different players, the most different receivers in a game by a lone QB in team history...Keyed comeback in the 4th quarter at Chicago (11/1).

2014 Posted best season by a Vikings rookie QB in team history on his way to being named Pepsi NFL Rookie of the Year... Named to PFWA All-Rookie team...Twice named Pepsi NFL Rookie of the Week during season...Saw 1st game action at New Orleans (9/28) when he came in during the 2nd guarter for injured starter Matt Cassel and hit 12 of 20 passes for 150 yards and ran 6 times for 27 yards...Became the 3rd Vikings rookie QB to win his 1st career start with 41-28 outing vs. Atlanta (9/28), throwing for 317 yards, the most by a Vikings rookie in his 1st start, and running for 1st career TD. Led team back from 4th quarter deficit for the win and connected with TE Rhett Ellison on a 2-point conversion pass en route to Pepsi NFL Rookie of the Week honors...Started 2nd career game and suffered 1st loss vs. Detroit (10/12), throwing 1st INTs of career and was sacked 8 times...Threw 1st career TD to Cordarrelle Patterson on a 4-yard score at Buffalo (10/19)...Won 1st career road game and 2nd game overall at Tampa Bay (10/26), leading team back from 4th quarter deficit to tie game 13-13 as time expired and force OT. Game was won on FR TD by fellow rookie Anthony Barr....Won 2nd consecutive game vs. Washington (11/2), bringing team back from a 4th-quarter deficit for the 3rd time on the season...Threw season-high 2 TDs vs. Green Bay (11/23) to Chase Ford and Greg Jennings...Matched season-best 2 TDs vs. Carolina (11/30), hitting Kyle Rudolph and Jennings for scores in 31-13 win to earn 2nd Pepsi NFL Rookie of the Week honor... Engineered 4th comeback win of the season vs. NY Jets (12/7) to tie team record. Hit Jarius Wright on 87-yard TD pass in OT for 2nd-longest OT game winner in NFL history and the 3rd-longest pass play in Vikings history...Set Vikings rookie record with 31 completions at Detroit (12/14).

BRIDGEWATER ANSWERS THE BELL

Teddy Bridgewater had a career game vs. Chicago (12/20/15), throwing for 4 TDs, posting one of the highest passer raings and completion % marks in Vikings history. He earned a spot in the Vikings record book as a rookie with an 87-yard gamewinning TD in OT over the NY Jets (12/7/14). It stands as the 3rd-longest pass play in team history and is the longest OT game-winning pass play in Vikings history.

LONGEST PASS PLAYS IN VIKINGS HISTORY

G. Frerotte to B. Berrian, vs. Chicago (10/30/08)	99t
F. Tarkenton to C. Ferguson, at Chicago (11/11/62)	89t
T. Bridgewater to J. Wright, vs. NYJ (12/7/14)	87t
G. Frerotte to B. Berrian, vs. Detroit (10/12/08)	86t
W. Moon to Q. Ismail, vs. Detroit (9/10/95)	85t
J. Kapp to G. Washington, vs. St. Louis (10/8/67)	85t
LONGEST GAME-WINNING OT TD PASSES IN VIKINGS HISTORY PLAY	vns
T. Bridgewater to J. Wright, vs. NYJ (12/7/14)	
W. Moon to C. Carter, vs. Chicago (12/1/94)	
VIKINGS QBs WITH 4 PASSING TDs AND 1 RUSHING TD PLAYER, GAME	
T. Bridgewater vs. Chicago (12/20/15)	W. 38-17

COLLEGE Helped lead a resurgence at Louisville, winning back-to-back Big East titles (2011-2012) and making 3 bowl appearances, winning 2- the Sugar Bowl over #4-ranked Florida to cap the 2012 season and the Russell Athletic Bowl over Miami in 2013, his final collegiate game...In his final 2 seasons, guided the Cardinals to a 23-3 record...In only 3 seasons at Louisville, left the school tied for the team record with 27 wins (27-9 as a starter), matching the wins of Dave Ragone (27-10)... Set school record with a 68.4% completion percentage and threw only 24 INTs in 1,142 pass attempts...As a junior in 2013, took team to 12-1 mark and win over Miami in bowl game... Only loss of the season came against Central Florida...Named 2nd-Team All-AAC with 1st-Team honors going to fellow 1stround QB Bortles...2012 Big East Offensive Player of the Year as team won 2nd straight Big East title...Named MVP of 2013 Sugar Bowl win over #4-ranked Florida, 33-23...Made 1st start vs. Marshall in 2011...Was 0-3 in 1st 3 starts of his career before notching 1st win over Rutgers...Went 5-2 as a starter for final 7 games of freshman campaign.

PREP 3-year starter at QB for Northwestern (Miami) program... Ranked as #2 dual-threat QB in the country by Rivals.com... Selected to US Army All-American Bowl...Guided team to Class 6A state semi as a senior...Named 2nd-Team All-State (6A) as a junior...Led team to 6A state title game as a sophomore, falling to Seminole High...Set Dade County record with 7 TD passes in a game against Hialeah-Miami Lakes.

TEDDY AS SHE GOES

Since finding his groove as the Vikings starter as a rookie, Teddy Bridgewater has continued to improve statistically and win games, many in comeback fashion. His victories rank among the NFL leaders and his poise is ahead of his years.

NFL OB WINS - 2014 WEEK 13 THROUGH 2015 (21 GMS)

OB	WINS
Cam Newton, Carolina	18
Tom Brady, New England	15
Russell Wilson, Seattle	15
Teddy Bridgewater, Minnesota	14
Aaron Rodgers, Green Bay	14

NEL COMPLETION % - 2014 WEEK 13 THROUGH 2015 (21 CMS)

NFL COMPLETION % - 2014 WEEK 13 THROUGH 2013 (21 GM3)	
QBCOM	1P %
Kirk Cousins, Washington	69.8
Drew Brees, New Orleans	67.8
Teddy Bridgewater, Minnesota	67.0
Ben Roethlisberger, Pittsburgh	67.0

TOUGH IN THE CLUTCH

The 2015 Vikings won the final 3 regular season games to finish 11-5 and claim the NFC North title with a win at Lambeau Field, snapping the Packers 4-season run as champs. It was the 1st Vikings win at Green Bay since 2009, also the last season the Vikings won the NFC North.

2015 NFL 3RD-DOWN PASSER RATING - WEEKS 14-17

ŲBRA	HNG
Kirk Cousins14	10.5
Teddy Bridgewater13	4.4

2015 NFL 3RD-DOWN COMPLETION % - WEEKS 14-17

QD	
Alex Smith	
Russell Wilson	78.4 (29-37)
Teddy Bridgewater	76.5 (26-34)
Jay Cutler	76.5 (26-34)

vnc



		TOTALS

YearGP/GS	Att	Comp	Pct	Yds	TD	INT	Lg	Sk/Yds	Rtg	Rush	Yds	TD
2014 (Min) 13/12	402	259	64.4	2,919	14	12	87t	39/249	85.2	47	209	1
2015 (Min)16/16	447	292	65.3	3,231	14	9	52	44/307	88.7	44	192	3
Playoffs1/1	24	17	70.8	146	0	0	24	3/21	86.5	3	0	0
2016 (Min)0/0			INJ	URED RESE	RVE							
Totals29/28	849	551	64.9	6,150	28	21	87t	83/556	87.0	91	401	4
Playoffs 1/1	24	17	70.8	146	0	0	24	3/21	86.5	3	0	0

Record as Starter (regular/playoffs): 17-11/0-1; 6-6 in 2014, 11-5/0-1 in 2015.

SINGLE-GAME CAREER HIGHS

Attempts	42 at Tampa Bay, 10/26/14; vs. Washington, 11/2/14
Completions	. 31 at Detroit, 12/14/14
Passing Yards3	35 at Arizona, 12/10/15
Passing TDs	4 vs. Chicago, 12/20/15

Rush Yards...... 43..... vs. Green Bay, 11/22/15

Rushing TD......1..... 1..... vs. Atlanta, 9/28/14; vs. Detroit, 9/20/15; vs. St. Louis, 11/8/15; vs. Chicago, 12/20/15

BRIDGEWATER'S CAREER GAME-BY-GAME (* starts; scores for games started only; games with 100+ passer rating in bold)

2014 MINNESOTA Att.	Comp.	Yards	Pct.	TD	INT	Lg	Sk/Yds	Rating	Rush	Yds	TD	Score
9/7 @ St. Louis DIE	NOT PI	AY										
9/14 New England DID	NOT PI	_AY										
9/21@ New Orleans 20	12	150	60.0	0	0	41	2/15	83.3	6	27	0	
9/28 Atlanta* 30	19	317	63.3	0	0	52	0/0	98.9	5	27	1	W 41-28
10/2@ Green Bay INA	ACTIVE											
10/12 Detroit*37	23	188	62.1	0	3	18	8/45	41.3	3	11	0	L 3-17
10/19@ Buffalo* 26	15	157	57.7	1	2	38	5/39	56.1	1	7	0	L 16-17
10/26@ Tampa Bay* 42	24	241	57.1	1	0	28	1/6	81.5	1	3	0	W 19-13(OT)
11/2 Washington* 42	26	268	61.9	1	0	22	2/16	88.2	3	20	0	W 29-26
11/16@ Chicago* 28	18	158	64.2	1	1	24	2/11	76.2	4	2	0	L 13-21
11/23 Green Bay*37	21	210	56.8	2	1	23	2/14	79.8	5	32	0	L 21-24
11/30 Carolina*21	15	138	71.4	2	0	35	3/20	120.7	2	12	0	W 31-13
12/7 NY Jets*27	19	309	70.3	2	1	87t	3/12	117.7	3	7	0	W 30-24(OT)
12/14@ Detroit41	31	315	75.6	1	2	40	4/31	84.9	3	30	0	L 14-16
12/21@ Miami* 26	19	259	73.1	2	1	40	4/12	114.1	5	13	0	L 35-37
12/28Chicago*25	17	209	68.0	1	1	44t	3/19	90.2	6	18	0	W 13-9
Totals402	259	2,919	64.4	14	12	87t	39/249	85.2	47	209	1	

2015 MINNESOTA Att.	Comp.	Yards	Pct.	TD	INT	Lg	Sk/Yds	Rating	Rush	Yds	TD	Score
9/14@ San Francisco*32	23	231	71.9	0	1	27	5/64	79.0	3	16	0	L 3-20
9/20 Detroit*18	14	153	77.8	1	0	49	1/2	120.6	6	21	1	W 26-16
9/27 San Diego*24	13	121	54.4	0	1	19	0/0	50.9	1	-1	0	W 31-14
10/4 @ Denver* 41	27	269	65.9	1	0	25	7/57	92.4	3	23	0	L 20-23
10/18 Kansas City* 31	17	249	54.8	1	2	52	2/12	65.1	3	-5	0	W 16-10
10/25@ Detroit*35	25	316	71.4	2	0	49	4/31	118.0	3	1	0	W 28-19
11/1 @ Chicago* 30	17	187	56.7	1	1	40t	1/7	72.5	2	21	0	W 23-20
11/8 St. Louis* 21	13	144	61.9	0	1	30	0/0	62.4	3	17	1	W 21-18 OT
11/15@ Oakland*22	14	140	63.6	1	0	37	4/18	96.8	2	13	0	W 30-14
11/22 Green Bay*37	25	296	67.6	1	0	47t	6/48	100.7	4	43	0	L 13-30
11/29 @ Atlanta* 28	20	174	71.4	0	1	23	0/0	72.6	4	-3	0	W 20-10
12/6 Seattle* 28	17	118	60.7	0	1	25	4/24	55.4	1	2	0	L 7-38
12/10 @ Arizona*36	25	335	69.4	1	0	41	3/18	108.0	1	3	0	L 20-23
12/20 Chicago* 20	17	231	85.0	4	0	34	1/10	154.4	4	17	1	W 38-17
12/27NY Giants*25	15	168	60.0	1	0	28t	3/18	93.4	2	12	0	W 49-17
1/3 @ Green Bay* 19	10	99	52.6	0	1	22	3/8	45.7	2	2	0	W 20-13
Totals447	292	3,231	65.3	14	9	52	44/307	88.7	44	192	3	
PLAYOFFS												
1/10 Seattle* (WC)24	17	146	70.8	0	0	24	3/21	86.5	3	0	0	L 9-10

BRIDGEWATER'S CAREER 4TH-QUARTER/OVERTIME COMEBACK WINS

	Final	Pre Drive		Drive	Drive		Start	Last	Drive	Net	Time
DateOpponent	Score	Score	QTR	Start	End	Scoring Play	LOS	LOS	Plays	Yds	Poss.
9/28/14vs. Atlanta	41-28	27-28	4	14:41	10:50	Asiata 1 run	MV22	AF1	9	78	3:51
10/26/14 at Tampa Bay^	19-13	10-12	4	2:02	0:00	Walsh 38 FG	MV20	TB19	9	61	2:02
11/2/14 vs. Washington	29-26	21-26	4	9:01	3:27	Asiata 1 run; 2 pt run	MV27	WR1	12	73	5:34
12/7/14vs. NY Jets	30-24	24-24	OT	12:00	10:21	Wright 87t catch	MV8	MV13	3	82	1:39
11/1/15 at Chicago*	23-20	13-20	4	4:55	1:49	Diggs 40t catch	MV16	CB40	7	84	3:06
	23-20	20-20	4	1:00	0:00	Walsh 36 FG	MV34	CB18	4	48	1:00

^{^-} Bridgewater led drive to tie game in 4th Qtr, which was won in OT on a Vikings defensive TD

BRIDGEWATER'S TOUCHDOWNS	
GAME	Play
vs. Atlanta, 9/28/14	13 run
@ Buffalo, 10/19/14	4 pass to C. Patterson
@ Tampa Bay, 10/26/14	17 pass to G. Jennings
vs. Washington, 11/2/14	20 pass to C. Ford
@ Chicago, 11/16/14	7 pass to R. Ellison
vs. Green Bay, 11/23/14	22 pass to C. Johnson, 5 pass to G. Jennings
vs. Carolina, 11/30/14	
vs. Jets, 12/7/14	56 pass to C. Johnson, 87 pass to J. Wright
@ Detroit, 12/14/14	8 pass to G. Jennings
@ Miami, 12/21/14	21 pass to G. Jennings, 8 pass to J. Wright
vs. Chicago, 12/28/14	
vs. Detroit, 9/20/15	5 pass to K. Rudolph, 1 run
at Denver, 10/4/15	4 pass to M. Wallace
vs. Kansas City, 10/18/15	4 pass to K. Rudolph
at Detroit, 10/25/15	
at Chicago, 11/1/15	
vs. St. Louis, 11/8/15	6 run
at Oakland, 11/15/15	11 pass to R. Ellison
vs. Green Bay, 11/22/15	
at Arizona, 12/10/15	7 pass to M. Wallace
vs. Chicago, 12/20/1515 pass to S. D	Diggs, 17 pass to J. McKinnon, 33 pass to S. Diggs, 21 run, 4 pass to Z. Line
vs. NY Giants, 12/27/15	28 pass to K. Rudolph
Total	
BRIDGEWATER'S 2-POINT CONVERSIONS	
GAME	Play
vs. Atlanta, 9/28/14	pass to R. Ellison
vs. Green Bay, 11/23/14	pass to C. Johnson
vs. St. Louis, 11/8/15	run (scored TD on 6-yd run and scored 2-pt conversion on same drive)
Total	



KENTRELL BROTHERS #40

POSITION: LINEBACKER HEIGHT/WEIGHT: 6-1/242 DOB: 2-8-93 HOMETOWN: EDMOND, OK COLLEGE: MISSOURI ACQUIRED: D5 (#160) '16 NFL SEASON: R VIKINGS SEASON: R

2016 GP/GS	Career GP/GS	Playoffs GP/GS
0/0	0/0	0/0

- Helped Guthrie High to 3 state titles, 2 in basketball and 1 in football during prep career.
- · Led the NCAA with 152 tackles as a senior.

OFF THE FIELD Earned degree in arts and sciences at Missouri in December 2015...Active with Boys and Girls Club events...Aspires to a career in counseling or coaching following football...Has never been to an NFL game as a spectator...Mom is a nurse and step-dad is a health care provider.

PRO The lone LB the Vikings drafted in 2016...Trained with fellow Vikings 2016 draftee DE Stephen Weatherly during the pre-draft process in Atlanta...Selected in the 5th round (#160 overall)...Is the 1st Missouri player drafted by the Vikings since DT C.J. Mosley in 2005.

2016 Inactive vs. NY Giants (10/3), at Carolina (9/25), vs. Green Bay (9/18) and at Tennessee (9/11).

COLLEGE Ended career at Mizzou with 358 tackles, 4.5 sacks and 5 INTs...Helped Tigers win consecutive SEC East titles in 2013 and 2014...Defeated Minnesota Golden Cophers in Citrus Bowl to end 2014 season and helped defeat Oklahoma State in Cotton Bowl to end 2013...Capped productive college career

with 1st-Team All-SEC honors for the Tigers after notching 2nd-Team All-SEC as a junior...Named Mizzou MVP as a senior along with LB of the Year for the squad and claimed the "Mo Award"...Led the nation in tackles with 152...Named SEC Defensive Player of the Week for game vs. Arkansas State as a senior when he had 16 tackles and 2 INTS...Posted 7 straight games with 10+ tackles during senior campaign...Had careerbest 17 stops at Georgia as a senior...Led squad in tackles as a junior with 122...Forced 3 fumbles to lead team...Notched season-best 14 tackles vs. Alabama in the SEC title game...Had 11 stops and forced a fumble that sealed the win over Arkansas with 2:13 left in the game...Stepped into starting lineup as a sophomore in 2013 and started every game, the only Tigers LB to do so...Ranked 4th on team with 70 tackles and ranked 2nd on squad with 3 INTs...Had season-high 10 tackles and snared an INT late in the game during win at #7 Georgia...Saw action in 11 games as a redshirt freshman in 2012...Notched season-high 5 tackles in season finale at Texas A&M...Competed in spring practice after being sidelined with injury for all of his true freshman season in 2011...Redshirted as true freshman with leg injury suffered in preseason scrimmage.

PREP Standout WR and LB at Guthrie High in Guthrie, OK... Ranked #9 overall prospect in Oklahoma...Helped team to 2007 Class 5A state title in football...Played guard on basketball team that won 2 state championships...Played tennis in high school.

BROTHERS' NFL TOTALS

YearGP/GS	Solo	Asst.	Total	Sacks	INTs	PBU	TFL	QBH	FF/FR	Teams
2016 (Min)0/0	0	0	0	0.0	0	0	0.0	0	0/0	0
Totals 0/0	0	0	0	0.0	0	0	0.0	0	0/0	0



SEC SUCCESS

The Vikings selected 3 players from the Southeastern Conference in 2016: Laquon Treadwell, Kentrell Brothers and Stephen Weatherly. The Vikings trio marked 3 of the 51 SEC players drafted in 2016, marking the 10th consecutive season that the SEC has led all conferences in the number of draft picks. SEC power Alabama has won 4 of the past 7 college football national championships, in 2015 edging Clemson in a tight game featuring 2 Vikings draftees.

2016 DRAFTEES BY CONFERENCE

SEC	51
Big Ten	47
Pac-12	
ACC	26
Big 12	26



KYLE CARTER #86

POSITION: TIGHT END HEIGHT/WEIGHT: 6-3, 245 DOB: 12-17-92 HOMETOWN: NEW CASTLE. DE COLLEGE: PENN STATE ACQUIRED: UDFA '16 NFL SEASON: R VIKINGS SEASON: R

2016 GP/GS PS Career GP/GS 0/0 Playoffs GP/GS 0/0

- · Appeared in 46 games, making 19 starts during PSU career.
- Academic All-Big Ten all 4 years and selected as the Quarterback Club Award winner for the student-athlete who deserves special recognition.

OFF THE FIELD Graduated in December 2014 with a degree in kinesiology and is interested in a career in physical therapy or as an athletic trainer after his playing career...Father was an Air Force mechanic.

PRO Signed to Minnesota's practice squad on 9/4/16 after being released by the team on 9/3/16...Originally joined the Vikings as a rookie free agent on 5/2/16.

2016 Joined the Vikings practice squad on 9/4/16.

COLLEGE Appeared in 46 games, making 19 starts during PSU career...Academic All-Big Ten all 4 years and selected as the Quarterback Club Award winner for the student-athlete who deserves special recognition...Hauled in the game-tying TD pass that set up the game-winning PAT against Boston College in the 2014 New Era Pinstripe Bowl...Named a consensus 1st-Team Freshman All-American and 1st-Team All-Big Ten Selection by the media in 2012 after recording 36 receptions for 453 yards and 2 TDs...Notched 4 catches, including his 1st career touchdown on an 8-yard connection with Matt McGloin, at Virginia (9/8/12)...Registered a career-high 6 catches for 77 yards and a TD against Ohio State (10/27/12).

PREP 3rd-team all-state selection at William Penn High School (DE) as a senior.



T.J. CLEMMINGS #68

POSITION: TACKLE
HEIGHT/WEIGHT: 6-5/309
DOB: 11-18-91
HOMETOWN: TEANECK, N.J.

COLLEGE: PITTSBURGH ACQUIRED: D4 (#110) '15 NFL SEASON: 2 VIKINGS SEASON: 2

2016 GP/GS 3/2 Career GP/GS 19/18 Playoffs GP/GS 1/1

- Started every game at RT as a rookie, only the 3rd Vikings rookie OT (Matt Kalil, 2012, and Todd Steussie, 1994) to start all 16 games in a season.
- Did not play offensive line until his redshirt junior season at Pitt, having played d-line up to that point.
- Helped Adrian Peterson lead the NFL in rushing en route to the NFC North title and a Wild Card playoff berth.

OFF THE FIELD Earned his degree in administration of justice...Has three sisters...Turned down several Division I basketball scholarships to pursue his football career at Pittsburgh.... Full name is Trevor Anthony Clemmings, Jr.

PRO Started all 16 games and Wild Card playoff contest in 2015...Helped tie a team record when 6 rookies started in a game at Arizona (12/10/15)...Helped Peterson lead NFL in rushing with 1,485 yards and posted #4-ranked rushing attack in the NFL...Selected in the 4th round (#110 overall)...Was the 1st of 3 offensive linemen selected by Minnesota in the 2015 draft... Was the 10th offensive tackle selected in the 2015 draft...Early in college career as a defensive lineman at Pittsburgh, played alongside DT Aaron Donald, who was selected by the St. Louis Rams in the 1st round (#13 overall) in the 2014 NFL Draft.

2016 Started at LT for an O-line that helped total 104 rushing yards and did not allow a sack vs. NY Giants (10/3)...Started at LT at Carolina (9/18)...Competed on special teams vs. Green Bay (9/18)...Was active, but did not play at Tennessee (9/11).

2015 Part of offensive line that started every game as a unit, the only group in the NFL that did so in 2015...Paved way for Peterson to lead the NFL in rushing with 1,485 yards...Helped club go 11-5 and earn 1st NFC North title since 2009...One of two (TB's Donovan Smith) rookie OTs to start all 16 regular season games in 2015...Joined fellow rookies WR Stefon Diggs,

LB Edmond Robinson, LB Eric Kendricks, CB Trae Waynes and S Anthony Harris to tie a Vikings record with 6 rookies starting a game when they all opened the *Thursday Night Footboll* matchup at Arizona (12/10)...Cleared way for Peterson to run for 203 yards at Oakland (11/15), his 6th career 200-yard performance, tying 0,]. Simpson for the NFL record...Stepped into starting lineup at RT during preseason when veteran regular Phil Loadholt was lost to injury for the season.

COLLEGE Named 2nd-Team All-American by Football Writers of America in 2014...First-Team All-ACC by media and coaches in 2014...3-time ACC Offensive Lineman of the Week (Boston College, Virginia Tech, Duke)...Started all 13 games at RT as a junior and senior...Selected to play in the Senior Bowl... Offensive captain for the 2014 season...4-year letterman... Made the switch to offensive line as a redshirt junior in 2013... Spent the 2010-12 seasons as a DE...As a DE in 2012, played in 8 games and started 6...Recorded 20 tackles and 1 TFL on the year...Career-high 8 tackles at Buffalo in 2012...Redshirted in 2011...letted as a true freshman in 2010.

PREP Excelled in basketball at Paterson Catholic in Teaneck, N)...Turned down basketball scholarship offers from Providence and Seton Hall to attend Pittsburgh on a football scholarship...Only played 2 seasons of football but was named the top prospect in New Jersey and the nation's 6th-ranked DE by Scout...Named SuperPrep All-American...Named All-New Jersey and North Jersey Defensive Player of the Year as a senior...Led his team to back-to-back Non-Public Group 1 State Championships...The Cougars went 11-0 his senior season.

CLEMMINGS' CAREER GAMES/STAR' Year. 2015 (Min)	TS
Year	GP/GS
2015 (Min)	16/16
Playoffs	1/1
2016 (Min)	3/2
Totals	19/18
Playoffs	1/1



AUDIE COLE #57

POSITION: LINEBACKER
HEIGHT/WEIGHT: 6-5/248
DOB: 6-1-89
HOMETOWN: MONROE, MI

COLLEGE: NORTH CAROLINA STATE
ACQUIRED: D7a (#210) '12
NFL SEASON: 5
VIKINGS SEASON: 5

2016 GP/GS 4/0 Career GP/GS 45/7 Playoffs GP/GS 1/0

- Has stepped into starting lineup 7 times in 2013-15 for the Vikings, 6 starts at MLB in 2013 and '15 and 1 at WLB in 2014.
- · Involved in Golden Gloves boxing as a youth.

OFF THE FIELD Cut his trademark long hair during 2013 and 2015 offseasons and donated to charity program benefitting youth fighting cancer-Children With Hair Loss- in Michigan...

Took part in 2013, 2015 and 2016 Minnesota Governor's Fishing Opener, helping youth get involved in outdoor activities and promote outdoors programs through Minnesota Department of Natural Resources...Graduated from NCSU in 2011 with a parks, recreation and tourism degree...A Golden Gloves winner in boxing...Enjoys waterfowl and deer hunting along with walleye fishing.

PRO Has played in 45 games making 7 starts...Tallied 2 tackles, 1 FR and 4 special teams stops in 2015 before being placed on injured reserve on 11/10/15...Started 1 game in 2014, contributing mostly on special teams...Has led the team in tackles twice in his 6 career starts...Started 5 games in 2013 after playing in 5 as a rookie in 2012...Was released on 11/7/13 prior to the Washington game and re-signed after clearing waivers on 11/9/13...Made his 1st career start at Green Bay (11/24/13) and had 1st sack when he led team with season-best 18 tackles, 2 TFLs and 1.0 sack... Selected in 7th round (#210) by Vikings in 2012.

2016 Tallied 1 special teams tackle vs. NY Giants (10/3)... Competed on special teams at Carolina (9/25)...Notched 1 special teams tackle vs. Green Bay (9/18)...Competed on special teams at Tennessee (9/11).

2015 Played in 7 games and started 1 before being sidelined by leg injury...Started game vs. St. Louis (11/8), replacing injured Eric Kendricks at MLB before leaving game with an injury himself...Recovered fumble on a muffed punt at San Francisco (9/14) in season opener, the 1st of his career...Had a pair of special teams tackles vs. Detroit (9/20)...Placed on injured reserve on 11/10.

2014 Saw action in all 16 games while starting 1, the season finale vs. Chicago (12/28)...Was 2nd on the team in special teams tackles with 12...Started in place of injured Chad Greenway at WLB vs. Chicago (12/28) and led the team with 14 tackles in regular season finale...Totaled 16 tackles on defense along with 1 TFL and 1 PBU...Had a career-best 2 special teams tackles on 4 occasions - vs. Atlanta (9/28), vs. Washington (11/2), at Chicago (11/16) and vs. NY Jets (12/7).

2013 Appeared in 13 games while starting 5...Was released on 11/7 prior to the Washington game and re-signed after clearing waivers on 11/9...Played mainly on special teams until his 1st career start at Green Bay (11/24) when he had a team season-best 18 tackles, 2 TFLs and 1.0 sack...Started 5 straight games at MLB...Registered 12 tackles at Chicago (12/1) and at Baltimore (12/8)...Totaled 49 tackles, 3.0 TFLs, 1.0 sack and 3 PBUs in limited time...Also added 3 special teams tackles...Was injufred at Cincinnati (12/22) and placed on IR on 12/27.

2012 Earned spot on special teams as a rookie...Saw time in 5 regular season games and in the Wild Card playoff contest at Green Bay (1/5/13)...Made NFL debut vs. San Francisco (9/23)...A longshot to make the team as a 7th-round draft pick, he cracked the 53-man roster with a strong preseason performance, returning a pair of INTs for TDs against Buffalo on back-to-back defensive plays.

COLLEGE Finished his career at N.C. State ranked 12th in school history with 328 tackles...His 32.5 TFLs rank 13th and his 15 sacks rank him 10th in school history...Led the team in tackles in his final 3 seasons at State...A semi-finalist for the 2011 Butkus Award after he led the team with 132 tackles... Started every game at MLB in 2011 after moving to the position during spring drills...Recorded a career-high 16 tackles at Cincinnati and vs. Georgia Tech in 2011...Tied for the team lead in tackles with 97 in 2010 and led the defense with 809 defensive snaps...Led the team with 12 tackles and nabbed his 1st INT at Central Florida in 2010 and was named ACC Defensive Player of the Week by the league for his performance...Team's leading tackler in 2009 with 85 stops while making all 12 starts...Recipient of the team's Al Michaels Award for selfless play...Redshirted in 2007.

PREP Attended Monroe HS in Monroe, MI, where he played QB, S and LB...Threw for 3,285 yards and 23 TDs in his career... Named All-League as a senior...3-year starter at QB and played defense as a senior...Lettered in baseball and basketball, in addition to football.

		Tackles								Special
YearGP/GS	Solo	Asst.	Total	Sacks	INTs	PBU	TFL	QBH	FF/FR	Teams
2012 (Min)5/0	0	0	0	0.0	0	0	0.0	0	0/0	0
Playoffs1/0	0	0	0	0.0	0	0	0.0	0	0/0	0
2013 (Min)13/5	33	16	49	1.0	0	3	3.0	6	1/0	4
2014 (Min)16/1	13	3	16	0.0	0	1	1.0	1	0/0	12
2015 (Min)7/1	2	0	2	0.0	0	0	0.0	0	0/1	4
2016 (Min)4/0	0	0	0	0.0	0	0	0.0	0	0/0	2
Totals45/7	48	19	67	1.0	0	4	4.0	7	1/1	22
Playoffs1/0	0	0	0	0	0	0	0.0	0	0/0	0

SINGLE-GAME CAREER HIGHS

Tackles	18	at Green Bay, 11/24/13
Solos	13	at Green Bay, 11/24/13
Pass Defensed	2	vs. Chicago, 12/1/13
Tackle for Loss	2	at Green Bay, 11/24/13
Sack	1.0	at Green Bay, 11/24/13
Forced Fumbles	1	vs. Chicago, 12/1/13
Fumble Recovery	1	at San Francisco, 9/14/15
Special Teams Tackles	2	4x, last vs. NY Jets, 12/7/14

COLE'S SACK GAME at Green Bay, 11/24/13		
GAME	QB	SACK
at Green Bay, 11/24/13	Scott Tolzien	1.0
Total		1.0



SCOTT CRICHTON #95

POSITION: DEFENSIVE END HEIGHT/WEIGHT: 6-3/273 DOB: 10-30-91 HOMETOWN: TACOMA, WA

ACQUIRED: D3a (#72) '14 NFL SEASON: 3 VIKINGS SEASON: 3

COLLEGE: OREGON STATE

2016 GP/GS

Career GP/GS 21/0 Playoffs GP/GS

- Family hails from Western Samoa. Scott and his siblings are the 1st generation of his family born in the United States.
- Was the 1st Oregon State player drafted by VIkings since WR Bob Grim in 1967.

OFF THE FIELD Majored in human development and family sciences...Father, Lucky, and mother, Malama, are both natives of Western Samoa...Father lost his leg due to health issues but continues to work in a warehouse...The youngest of 4 children.

PRO Regular part of the Vikings defensive line rotation in his 2nd season in 2015...Played in 6 of the final 8 games of his rookie season in 2014 after being inactive for 6 of the opening 8 contests...1 of 3 of the Vikings opening 5 draft picks in 2014 coming from the Pac-12, joining LB Anthony Barr (UCLA, 1st round) and G David Yankey (Stanford, 5th round)...The 1st Oregon State player drafted by the Vikings since 1967 when WR Bob Grim was taken in the 2nd round...Was 1 of 2 OSU players drafted in 2014, joining Saints 1st-round WR Brandin Cooks...Declared early for NFL Draft...Selected in 3rd round (#72 overall).

2016 Placed on Injured Reserve on 8/31.

2015 Saw action in 12 games before being placed on injured reserve for the final 4 games of the regular season...Had season-high 2 tackles in the opening 3 games of the season each...Notched 5 special teams tackles on the season, 1 each in 5 games during the year...Suffered injury at Arizona (12/10) and was placed on injured reserve on 12/19.

2014 Contributed on special teams and saw limited time on defense as a rookie...Playing time increased later in the season, seeing time in 6 of the last 8 games, including the final 3 contests..Saw action in season opener at St. Louis (9/7), notching a tackle for loss and 2 QB hurries...Played in 2nd career game and notched a tackle at Buffalo (10/19)...Played vs. Washington (11/2) and vs. Green Bay (11/23)...Posted special teams tackle vs. Green Bay (11/23)...

COLLEGE Started 38 of the 39 games he played, missing only 1 start in 2012...Declared for NFL Draft following junior season...Set school record with 10 FFs, ranks 3rd all-time at OSU with 22.5 sacks and his 51.0 TFLs are 4th in school history...While playing at OSU in 2013, his 22.5 sacks ranked 11th among all active FBS players nationwide...Helped squad to Hawaii Bowl against Boise State as a junior and Alamo Bowl as a sophomore, facing Texas...Earned 1st-Team All-Pac 12 honors as a sophomore, 2nd-Team All-Pac 12 as a junior and was an honorable mention choice as a freshman in 2011...Selected to Freshman All-America teams in 2011 by College Football News, Sporting News, among others...Named a semi-finalist in 2012 for the Ted Hendricks Award, awarded annually to the top collegiate DE...Notched career-best 9.0 sacks in 2012...As a sophomore, was 1 of 2 Pac-12 underclassmen on the 1st-Team honors unit...Led the Beavers in sacks each of his 3 seasons... Had career-high 74 tackles as a redshirt freshman in 2011 and led team with 6.0 sacks...Redshirted in 2010 and earned scout team defensive co-MVP accolades.

PREP Tabbed as Class 4A All-State as a senior at Henry Foss HS in Tacoma, WA...A 3-star recruit by Rivals.com, ranked as the 44th-best DE prospect in the country...Standout 3-year starter at LB and DE...Earned Narrows League Defensive MVP... Threw shot put and discus and played a season of volleyball.

CRICHTON'S NEL TOTALS

	Tackles									Special		
YearGP/GS	Solo	Asst.	Total	Sacks	INTs	PBU	TFL	QBH	FF/FR	Teams		
2014 (Min)8/0	1	1	2	0.0	0	0	1.0	3	0/0	2		
2015 (Min)13/0	6	3	9	0.0	0	0	0.0	0	0/0	5		
2016 (Min)0/0	INJURED RESERVE											
Total21/0	7	4	11	0.0	0	0	1.0	3	0/0	7		

SINGLE-GAME CAREER HIGHS

Tackles	.2	at San Francisco, 9/14/15; vs. Detroit, 9/20/15; vs. San Diego, 9/27/15
Solo Tackles	.2	vs. Detroit, 9/20/15; vs. San Diego, 9/27/15
Tackle for Loss	. 1	at St. Louis, 9/7/14
OB Hurries	.2	at St. Louis, 9/7/14



STEFON DIGGS #14

POSITION: WIDE RECEIVER
HEIGHT/WEIGHT: 6-0/191
DOB: 11-29-93
HOMETOWN: GAITHERSBURG, MD

COLLEGE: MARYLAND ACQUIRED: D5b (#146) '15 NFL SEASON: 2 VIKINGS SEASON: 2

2016 GP/GS

Career GP/GS 17/13 Playoffs GP/GS 1/1

- Ranks 5th in the NFL with 372 receiving yards in 2016.
- Ranks 3rd in Vikings history for catches by a rookie (52) and 5th in receiving yards by a rookie (720) in a season.
- The 1st Vikings rookie in franchise history to lead the team in receptions.
- Named to PFWA All-Rookie team in 2015.

OFF THE FIELD Younger brother, Trevon Diggs, is a freshman on the Alabama football team in 2016, joining the defending national champion Crimson Tide as a consensus 4-star recruit... Majored in American studies at Maryland...College WRs coach in 2014 was former NFL WR Keenan McCardell...Took part in several community outreach events during his rookie season, including the Vikings Winter Blast in Duluth, MN, an offseason event celebrating winter activities in conjunction with Minnesota-based Polaris...Helped dedicate field along with US Bank Places to Play program, bringing new or refurbished fields, courts and playgrounds to under-funded areas of Minnesota.

HONORS Named All-Rookie by PFWA in 2015...Pepsi Rookie of the Week vs. Kansas City (10/18/15)...Selected as Vikings Vikings Children's Fund Rookie of the Year.

PRO Made huge impact on Vikings passing game despite not playing in the opening 3 games of the season...Led team with 52 receptions, the 1st rookie in team history to achieve the feat...Earned All-Rookie honors from PFWA...Joined 5 other Vikings rookie classmates to tie a team record with 6 rookies starting in a game at Arizona (12/10/15)...Selected in the 5th round (#146) of the 2015 NFL Draft...The 20th WR drafted in 2015...Was the 1st Terrapin selected by the Vikings since TE Jeff Dugan (7th round, #220) in 2004...Played final college game where he began his NFL career, Levi's Stadium, where he was inactive for the 2015 season opener vs. the 49ers.

2016 Ranks 5th in the NFL with 372 receiving yards...Gained 47 yards on 5 receptions, including 3 for 1st downs, vs. NY Giants (10/3)...Netted 40 yards on 4 receptions at Carolina (9/25)... Registered an NFL-high 182 receiving yards on 9 catches (both career highs), including a career-long 46-yarder and 1 TD, vs. Green Bay (9/18)...Posted game highs with 7 receptions and 103 yards, 5th most among NFC wideouts in Week 1, at Tennessee (9/11)...3rd Vikings WR with back-to-back 100-yard receiving

games in Weeks 1 and 2 (1st since Cris Carter in 1997) and 2ndmost receiving yards by a Vikings WR after Weeks 1 and 2 in franchise history (Gene Washington, 324 in 1969).

2015 Became 1st Vikings rookie to lead the team in receptions en route to All-Rookie honors from the PFWA...Ranked 3rd in team history in rookie receptions with 52 and 5th in rookie receiving yards with 720...Became 1st Vikings rookie WR since Randy Moss in 1998 to post consecutive 100-yard games- 129 vs. Kansas City (10/18) and 108 at Detroit (10/25)...Caught 1st career TD pass on a diving 36-yarder from Teddy Bridgewater at Detroit (10/25), earning Pepsi Rookie of the Week honors for the game...Had season-best 2 TD catches vs. Chicago (12/20)... Had 6 catches for 87 yards in his NFL debut at eventual Super Bowl 50 champion Denver, tying a Vikings record for most catches by a player in his debut game and ranking 3rd in club history for most yards receiving in a debut...Joined fellow rookie classmates OT T.I. Clemmings, LB Edmond Robinson, LB Eric Kendricks, CB Trae Waynes and S Anthony Harris to tie a Vikings record with 6 rookies starting a game when they all opened the Thursday Night Football matchup at Arizona (12/10)...His season-long 40-yard TD catch with 1:49 left in game at Chicago (11/1) tied the game 20-20 and set the stage for K Blair Walsh to win the game with a FG as time expired... His 720 receiving yards and 13 catches of 20+ yards on the season ranked 2nd among NFL rookies behind Oakland's Amari Cooper...Caught a pass in every game he played...Helped team to NFC North title and Wild Card playoff berth.

COLLEGE Started 24 of his 28 career games at Maryland... Ended college career with 150 receptions, 2,227 yards and 14 TDs in 28 games...Had 62 receptions for 792 yards and 5 TDs as a junior, his final year at Maryland...Named 2nd-Team All-Big Ten by the league's coaches in 2014...Caught 10 passes totalling 138 yards in the Foster Farms Bowl vs. Stanford (12/30/14) in his last collegiate game...Led the team in receptions his freshman and junior seasons and had his sophomore campaign cut short due to injury...Had 1,896 all-purpose yards his freshman season, the 2nd most in school history.

PREP One of the top recruits in the nation and a consensus 5-star recruit at Good Counsel HS in Gaithersburg, MD...Decided to stay in his home state of Maryland after considering offers from Florida, USC and Auburn...Selected 2012 U.S. Army All-American...Named 1st-Team All-State and runner-up Gatorade Maryland Player of the Year as a junior.

DIGG THIS

Entering Week 5, Stefon Diggs ranks 5th in the NFL in receiving yards (372) and tied for 6th in receptions (25). The 2ndyear standout is off to a record pace, becoming just the 3rd wideout in franchise history to tallied back-to-back 100-yard receiving games in Weeks 1 and 2 (1st since Cris Carter in 1997).

BACK-TO-BACK 100-YARD RECEIVING GAMES IN	WEEKS 1 AND 2 / VIKIN
PLAYER, SEASON	RECEIVING YARDS
Gene Washington, 1969	152, 172
Cris Carter, 1997	121, 107
Stefon Diggs, 2016	103, 182

Only 1 player in team history has totaled more receiving yards after the 1st 2 weeks of the season than Diggs.

REC	IVING YARDS AFTER 2 GAMES / VIKINGS	
RK.	PLAYER, SEASON	RECEIVING YARDS
1	Gene Washington, 1969	324
2	Stefon Diggs, 2016	285
2	Sammy White 1981	222

In Week 2, Diggs chased the single-game record for most receiving yards against the Packers by a Vikings WR, helping elevate Minnesota to victory in the 1st-ever game at U.S. Bank Stadium.

RECEIVING YARDS AGAINST GREEN BAY / VIKINGS RK. PLAYER, DATE...... RECEIVING YARDS Randy Moss, 10/5/1998.....190 Stefon Diggs, 9/18/2016 182

GETTIN' DIGGY WITH IT

Stefon Diggs made an impact on the Vikings passing game and became the 1st rookie in club history to lead the team in receptions, and his 52 catches are the 3rd most by a Vikings rookie in team history. He ranked 2nd in the NFL among rookie WRs with 720 yards receiving, despite only playing 13 games, and earned All-Rookie accolades. .

RECEPTIONS BY VIKINGS ROOKIES PLAYER, SEASON.....RECEPTIONS Randy Moss, 199869 Stefon Diggs, 2015

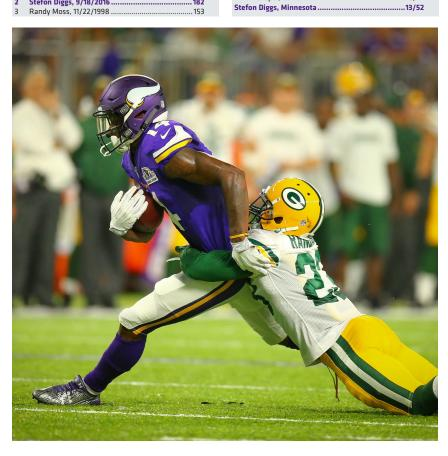
100+ YARD RECEIVING GAMES BY VIKINGS ROOKIES	
PLAYER, SEASON	100+ GAMES
Randy Moss, 1998	4
Sammy White, 1976	3
Hassan Jones, 1986	3
Stefon Diggs, 2015	2
Paul Flatley, 1963	
Ray Poage, 1963	2
RECEIVING YARDS BY 2015 NFL ROOKIES	

Amari Cooper, Oakland	16/1,070/14.9/72							
Stefon Diggs, Minnesota	13/720/13.8/52							
RECEPTIONS OF 20+ YARDS BY 2015 NFL ROOKIES								
PLAYER	20+ CATCHES/TOTAL CATCHES							

Amari Cooper, Oakland......16/72

Stefon Diggs, Minnesota.....13/52

PLAYERGMS/YARDS/AVG/REC



	RECEIVING					RUSHING					
Year GP/GS	No.	Yds.	Avg.	Lg	TD	No.	Yds.	Avg.	Lg	TD	
2015 (Min)13/9	52	720	13.8	40t	4	3	13	4.3	10	0	
Playoffs 1/1	4	26	6.5	9	0	1	6	6.0	6	0	
2016 (Min)4/4	25	372	14.9	46	1	2	-2	-1.0	-1	0	
Total17/13	77	1092	14.2	46	5	5	11	2.2	10	0	
Playoffs 1/1	4	26	6.5	9	0	1	6	6.0	6	0	

SINGLE-GAME CAREER HIGHS

Receptions	9	. vs. Green Bay, 9/18/16
Receiving Yards	.182	. vs. Green Bay, 9/18/16
Long reception	46	. vs. Green Bay, 9/18/16
TD Receptions	2	. vs. Chicago, 12/20/15
Rushing Attempts	1	. 5x, last vs. NY Giants, 10/3/16
Rushing Yards	10	. at Oakland, 11/15/15
	40	. 0 11 1 44 (45 (45

DIGGS' TOUCHDOWNS GAME (*playoffs)	PLAY
	36 pass from T. Bridgewater
at Chicago, 11/1/15	40 pass from T. Bridgewater
vs. Chicago, 12/20/15	15, 33 pass from T. Bridgewater
vs. Green Bay, 9/18/16	25 pass from S. Bradford
Total	5 (5 receiving)

Long Rush10 10 at Oakland, 11/15/15									
	R					RUSHING			
2015 MINNESOTA No.	Yards	Avg.	Long	TD	Att.	Yards	Avg.	Long	TD
9/14 @ San Francisco	IN	ACTIVE							
9/20 Detroit	IN	ACTIVE							
9/27 San Diego	IN	ACTIVE							
10/46	87	14.5	25	0	0	0	0.0	0	0
10/18 Kansas City* 7	129	18.4	31	0	0	0	0.0	0	0
10/25@ Detroit*6	108	18.0	36t	1	1	9	9.0	9	0
11/1@ Chicago*6	95	15.8	40t	1	0	0	0.0	0	0
11/83	42	14.0	30	0	0	0	0.0	0	0
11/15 @ Oakland*2	46	23.0	37	0	1	10	10.0	10	0
11/22 Green Bay*6	66	11.0	17	0	0	0	0.0	0	0
11/29 @ Atlanta* 4	31	7.8	16	0	0	0	0.0	0	0
12/62	22	11.0	14	0	1	-6	-6.0	-6	0
12/10 @ Arizona*2	12	6.0	7	0	0	0	0.0	0	0
12/20 Chicago3	55	18.3	33t	2	0	0	0.0	0	0
12/27 NY Giants 4	19	4.8	10	0	0	0	0.0	0	0
1/3/16 @ Green Bay*1	8	8.0	8	0	0	0	0.0	0	0
Totals GP/GS: 13/9 52	720	13.8	40t	4	3	13	4.3	10	0
PLAYOFFS									
1/10/16 Seattle* 4	26	6.5	9	0	1	6	6.0	6	0
	RECEIVING					RUSHING			
2016No.	Yards	A	Lower	TD	Att.	Yards	Aum	Long	TD
9/11 @ Tennessee* 7	103	Avg. 14.7	Long 33	0	AII. 1	-1	Avg. -1.0	-1	0
9/18 vs. Green Bay* 9	182	20.2	46	1	0	-1	0.0	-1	0
9/25 @ Carolina*	40	10.0	16	0	0	0	0.0	0	0
10/3 vs. NY Giants*	40 47	9.4	21	0	1	-1	-1.0	-1	0
10/9 vs. NY Glants"	4/	9.4	21	U	ı	-1	-1.0	-1	U
10/23 @ Philadelphia									
10/31@ Chicago 11/6vs. Detroit									
·									
11/13 @ Washington									
11/20 vs. Arizona									
11/24 @ Detroit									
12/1vs. Dallas									
12/11 @ Jacksonville									
12/18 vs. Indianapolis									
12/24 @ Green Bay									
1/1/17 vs. Chicago	272	44.0	45		-		10		
Totals GP/GS: 4/425	372	14.9	46	1	2	-2	-1.0	-1	0



B.J. DuBOSE #90

POSITION: DEFENSIVE END HEIGHT/WEIGHT: 6-4/284

DOB: 1-19-92

HOMETOWN: OAKLAND PARK, FL

COLLEGE: LOUISVILLE ACQUIRED: D6b (#193) '15 NFL SEASON: 1 VIKINGS SEASON: 1

2016 GP/GS

Career GP/GS 0/0

Playoffs GP/GS 0/0

- Signed from Vikings practice squad to 53-man roster for Wild Card Playoff game vs. Seattle (1/10/16).
- · College teammates at Louisville with Teddy Bridgewater and played youth football with him in Miami, suiting up for the South Florida Express in 7-on-7 league.

OFF THE FIELD Graduated in the fall of 2014 with a communications degree...Played TE and LB on the same 7-on-7 team, South Florida Express, as college and current teammate QB Teddy Bridgewater.

PRO Placed on injured reserve in spring 2016 after suffering injury in OTA practice...Made move to 53-man roster for week of Wild Card Playoff game vs. Seattle as a rookie...Spent entire regular season of rookie campaign on Vikings practice squad... Selected in the 6th round (#193 overall) in the 2015 NFL Draft... Was the 2nd of 2 DEs drafted by the Vikings in 2015.

2016 Was waived/injured on 5/31.

2015 Signed from Vikings practice squad to the 53-man roster for the Wild Card Playoff game vs. Seattle (1/10/16) and was active for the game but did not play...Spent entire regular season on the club's practice squad...Competed in preseason and throughout training camp for a roster spot before being waived on 9/5 in final roster cuts and signed to practice squad on 9/6.

COLLEGE Appeared in 44 games at Louisville, making 20 starts...Was a member of the same recruiting class as Teddy Bridgewater and also played on the same 7-on-7 team, South Florida Express...Had a career year as a senior earning Honorable Mention All-ACC honors and starting all 13 games totaling 41 tackles, 4.0 sacks and 7.5 TFLs, all career bests.... Totaled 94 tackles, 7.5 sacks and 15.5 TFLs in his 4-year career... Started his 1st career game as a freshman at Cincinnati.

PREP Was named the Fort Lauderdale Sun-Sentinel Broward County Defensive Player of the Year in 2010 at Northeast High... As a senior, led school to its best record in nearly 30 years. finishing 9-4 and reaching the 6A Regional final.

50 GREATEST VIKINGS HONORED DURING VIKINGS 50TH SEASON

The 50 Greatest Vikings were recognized as the pinnacle of a season-long celebration of the club's 50th season in 2010. The Vikings legends took part in a weekend of activities leading up to the regular season home finale vs. Chicago on 12/20/10.

50 GREATEST VIKINGS	
PLAYER, POSITION	SEASONS
Grady Alderman, T	1961-74
Jared Allen, DE	2008-13
Matt Birk, C	1998-2008
Matt Blair, LB	1974-85
Bill Brown, RB	1962-74
Joey Browner, S	
Bobby Bryant, CB	1967-80
Anthony Carter, WR	1985-93
Cris Carter, WR	1990-2001
Fred Cox, K	1963-77
Daunte Culpepper, QB	1999-2005
Chris Doleman, DE	1985-93, '99
Carl Eller, DE	1964-78
Chuck Foreman, RB	1973-79
John Gilliam, WR	
Bud Grant, Head Coach	
Wally Hilgenberg, LB	1968-79
Steve Hutchinson, G	2006-11
Tim Irwin, T	1981-93
Steve Jordan, TE	1982-94
Tommy Kramer, QB	1977-89
Paul Krause, S	
Gary Larsen, DT	1965-74
Carl Lee, CB	1983-93

Randall McDaniel, G	1988-99
Keith Millard, DT	1985-91
Randy Moss, WR	
Dave Osborn, RB	
Alan Page, DT	
Adrian Peterson, RB	
John Randle, DT	
Ahmad Rashad, WR	
Ed Sharockman, CB	1962-72
Jeff Siemon, LB	
Robert Smith, RB	
Scott Studwell, LB	
Doug Sutherland, DT	
Fran Tarkenton, QB	
Henry Thomas, DT	
Mick Tingelhoff, C	1962-78
Stu Voigt, TE	
Gene Washington, WR	
Ed White, G	
Sammy White, WR	
Kevin Williams, DT	
Antoine Winfield, CB	
Roy Winston, LB	1962-76
Ron Yary, T	
Gary Zimmerman. T	





NICK EASTON #62

POSITION: CENTER
HEIGHT/WEIGHT: 6-3/303
DOB: 6-16-92
HOMETOWN: LENOIR. N.C.

COLLEGE: HARVARD ACQUIRED: T (SF) '15 NFL SEASON: 2 VIKINGS SEASON: 2

2016 GP/GS 0/0 Career GP/GS 0/0 Playoffs GP/GS 0/0

- · Joined Vikings in a trade from San Francisco in October 2015.
- Part of Harvard's undefeated season as a senior

OFF THE FIELD Majored in economics...Joins former Vikings standout C Matt Birk as former Harvard players to suit up at center for the Vikings...Teammates in San Francisco with felow lineman Alex Boone and played for 49ers when current Vikings offensive line coach Tony Sparano was tutoring the Niners TEs.

PRO Joined Vikings from San Francisco in trade during 2015 bye week...Inactive for each game with Vikings in 2015... Was traded 2 times during his rookie campaign, sent from Baltimore to San Francisco on 9/5/15 and from San Francisco to Minnesota on 10/6/15...Originally signed as a rookie free agent by Baltimore on 5/8/15.

2016 Inactive vs. NY Giants (10/3), at Carolina (9/25), vs. Green Bay (9/18) and at Tennessee (9/11).

2015 Spent final 12 regular season games and the Wild Card playoff week with Vikings on the 53-man roster but was inactive for each game...Joined Vikings in trade on 10/6...Was active for 49ers for a pair of games but did not see game action... Active for 1st career game as a member of 49ers at Arizona (9/27), but did not play...Active but did not play vs. Green Bay (10/4)...Traded to San Francisco from Baltimore on 9/5...Joined Ravens as a rookie free agent following the 2015 NFL Draft where he competed in training camp and preseason.

COLLEGE Part of lvy League championship at Harvard as a senior, posting an undfeated record...Honored as a 3rd-Team AP FCS All-American as a senior...Earned 1st-Team All-lvy as a junior and senior...Started all 10 games as a senior in 2014.

PREP Was named All-State as a senior in football at Hibriten HS in Lenoir, NC...Team captain as a senior...Helped football squad to 1st-ever undefeated season as a senior...All-Conference and All-County as a junior and senior in football... Standout in discus, earning conference and county titles.



RHETT ELLISON #85

POSITION: TIGHT END
HEIGHT/WEIGHT: 6-5/250
DOB: 10-3-88
HOMETOWN: PORTOLA VALLEY, CA

COLLEGE: SOUTHERN CALIFORNIA ACQUIRED: D4b (#128) '12 NFL SEASON: 5 VIKINGS SEASON: 5

2016 GP/GS 4/2 Career GP/GS 62/37 Playoffs GP/GS 1/0

- Father, Riki, was a 3-time Super Bowl champ and 10-year LB with San Francisco (1983-89) and the LA Raiders (1990-92).
- Spent 3 years in his father's homeland, attending school and playing rugby and cricket in Christchurch, New Zealand, and returned for a visit with his father during the 2015 offseason.

OFF THE FIELD Married to Raina in spring 2016...Earned bachelor's degree in international relations in spring 2011 and master's degree in communication management in 2013 off-season...Father, Riki, was a USC standout at LB from 1978-82, helping the Trojans to the 1978 National Championship, and played for the Trojans when Vikings offensive coordinator Norv Turner served on coaching staff...Riki went on to a 10-year NFL career with San Francisco (1983-89) and LA Raiders (1990-92)... Sister, Wesley, played water polo at Michigan and continues to work in the UM athletic department...Father was the 1st New Zealander to play in the NFL, and Rhett lived in New Zealand from age 4-7...Returned to visit New Zealand and the famous All Blacks rugby team during the 2015 offseason...Has family ties to the Twin Cities and his mother grew up in Edina...Uncle, Dave Maley, played in the NHL.

PRO Recorded a career-long 41-yard reception from QB Teddy Bridgewater at Arizona (12/10/15)...Caught his 1st NFL TD on a 12-yard pass from Christian Ponder at Green Bay (11/24/13).

2016 Started and secured 1 reception for 2 yards vs. NY Giants (10/3)...Started and posted an 18-yard reception at Carolina (9/25)...Subbed and competed on offense and special teams vs. Green Bay (9/18) and in the season opener at Tennessee (9/11).

2015 Valuable part of the Vikings running game as a blocker and capable receiver...Had season cut short by knee injury suffered at Green Bay (1/3/16) in regular season finale...Helped Vikings claim NFC North title with 11-5 mark, winning division crown in final game of the regular season at Green Bay, snapping the 4-season streak the Packers had held...Placed on injured reserve on 1/6/16 and missed Wild Card playoff game... Helped Adrian Peterson lead the NFL in rushing with 1,485 yards on the ground...Caught lone TD of season at Oakland (11/15) on an 11-yarder from Teddy Bridgewater...Helped pave way for Peterson to earn 1st-Team Associated Press All-Pro honors, a Pro Bowl berth and win FedEx Ground Player of the Year...Peterson broke the 100-yard mark in 7 games and cracked the 200-yard plateau at Oakland (11/15), for the 6th time in his career, to tie the NFL record with 0.I. Simpson.

2014 Had a breakout season in 2014 in his 1st year in Offensive Coordinator Now Turner's system, setting career highs in receptions (19), receiving yards (208), long receptions (40) and starts (13)...Doubled his career receptions, receiving yards and TDs in his 3rd NFL season...Saw more time as a pass-catching TE after spending most of his opening 2 seasons as a blocker and special teams player...Caught a career-best 4 passes from rookie QB Teddy Bridgewater in the Vikings win vs. Washington

(11/2), helping the offense also rush for 3 TDs...Caught his 2nd career TD on a 7-yard pass from Bridgewater when the Vikings visited Chicago (11/16)...Hauled in a career-high 47 receiving yards, along with a career-long 40-yard catch at Miami (12/21).

2013 Appeared in 11 games, starting 6 of them during his 2nd NFL season...Started the season opener at Detroit (9/8), serving as the lead blocker on Adrian Peterson's 78-yard TD run on the Vikings 1st play from scrimmage...Hauled in his 1st career TD on a 12-yard pass from Christian Ponder at Green Bay (11/24)...Had a season-best 2 catches at Cincinnati (12/22)...2 separate injuries held him out of 5 games throughout the course of the season...Spent time on special teams, recording 3 tackles on the season...Had 4 of his 5 receptions result in 1st downs for the Vikings.

2012 Started 7 games as a rookie, playing in all 16 regular season games and the Wild Card playoff at Green Bay...Regular on special teams units, ranked 3rd on team with 13 special teams tackles...Had season-best 2 catches with a long of 29 vs. Tennessee (10/7)...Hauled in 16-yard catch at Washington (10/14)...Played as an in-line TE and out of the backfield, paving

the way for 2012 NFL MVP Adrian Peterson to rush for 2,097 yards, the 2nd-best season in NFL history...Started 1st career game at Detroit (9/30).

COLLEGE Started 31 career games...Versatile performer who saw time at TE and FB while excelling on special teams as well....Was a full-time starter as a sophomore and junior before moving to FB as a senior...Started all 25 games over his final 2 seasons...Served as a team captain as a senior...Garnered 15-t-Team All-Pac 12 honors as a special teamer as a senior in 2011...Earned Honorable Mention All-Pac 10 as a junior... Named USC's Co-Lifter of the Year as a junior and won team's Leadership Award...Scored final collegiate TD in final game as a Trojan against UCLA in 2011...Had career-high 45 yards receiving at Minnesota as a junior in 2010...Scored career-best 3 TDs in 2010, catching TDs against Hawaii, Arizona and UCLA...Scored 1st career TD against San Jose State in 2009.

PREP Standout TE and LB at St. Francis High in Mountain View, CA...Earned SuperPrep All-Far West and Prep Star All-West honors as a senior.

ELLISON'S NFL TOTALS

RECEIVING										
Year GP/GS	No.	Yds.	Avg.	Lg	TD	2 PT	STT			
2012 (Min)16/7	7	65	9.3	29	0	0	13			
Playoffs1/0	0	0	0.0	0	0	0	0			
2013 (Min)11/6	5	61	12.2	17	1	0	3			
2014 (Min) 16/13	19	208	10.9	40	1	1 (rec)	7			
2015 (Min)15/9	11	124	11.3	41	1	0	2			
2016 (Min)4/2	2	20	10.0	18	0	0	0			
Total61/36	44	478	10.9	41	3	1	25			
Playoffs 1/0	0	0	0.0	0	0	0	0			

SINGLE-GAME CAREER HIGHS

Receptions	4 vs. Washington, 11/2/14
Receiving Yards	17 at Miami, 12/21/14
Long Reception	41 at Arizona, 12/10/15
Receiving Touchdowns	.1 3x, last at Oakland, 11/15/15
2-Point Conversion	.1 vs. Atlanta, 9/28/14 (receiving)
Forced Fumble	.1 vs. Arizona, 10/21/12
Special Teams Tackles	.2 6x, last vs. St. Louis, 11/8/15

ELLISON'S TOUCHDOWNS
Game Play
@ Green Bay, 11/24/1312 pass from C. Ponder
@ Chicago, 11/16/147 pass from T. Bridgewater
@ Oakland, 11/15/1511 pass from T. Bridgewater
Total 3 (3 receiving)



ANTONE EXUM, JR. #32

POSITION: SAFETY
HEIGHT/WEIGHT: 6-0/219
DOB: 2-27-91
HOMETOWN: GLEN ALLEN, VA

COLLEGE: VIRGINIA TECH ACQUIRED: D6a (#182) '14 NFL SEASON: 3 VIKINGS SEASON: 3

2016 GP/GS

Career GP/GS 27/2 Playoffs GP/GS 0/0

- Active with Vikings breast cancer awareness causes.
- Started 1st career game at Atlanta (11/29/15).

OFF THE FIELD Graduated with a degree in finance and is completing coursework for a 2nd degree in marketing...Mother, a breast cancer survivor, served as the Honorary Captain for the team's game vs. Detroit (10/12/14).

PRO Earned a pair of starts in 2015, opening games at Atlanta and vs. Seattle...Played in 12 games before going on injured reserve (12/18/15)...Saw time in 15 games in 2014, the 2nd most by a Vikings rookie behind DT Shamar Stephen, who played in every game...Saw time on defense in regular season

opener win at St. Louis (9/7/14)...1st S drafted by the Vikings since Harrison Smith (29th overall in 2012)...Highest selection of the 3 DBs picked in the Vikings 2014 draft class.

2016 Placed on Injured Reserve on 8/31.

2015 Started 2 of the 12 games he played...Placed on injured reserve 12/8...Made 1st career start at Atlanta (11/29) and followed it a week later vs. Seattle (12/6)...Replaced injured Harrison Smith in 1st start and injured Andrew Sendejo in the 2nd...Notched career-high 9 tackles to lead the team at Atlanta, including 6 solo stops, a tackle for loss and recovered a fumble after LB Anthony Barr made a big play down the field to strip the Falcons ballcarrier and negate a big gain...Forced and recovered the fumble on same play vs. Seattle (12/6), stripping RB Thomas Rawls on the opening drive of the game.

2014 Tied for 5th on team with 7 special teams tackles...Had 3 special teams tackles in the final 4 games of the season... Saw action in season opener at 5t. Louis (9/7)...Played in 1st home game vs. New England (9/14)...Had 1 special teams tackle vs. Detroit (10/12)...lnactive for game vs. Washington (11/2)...Notched season-high 2 special teams tackles vs. NY Jets (12/7)...Had tackle on defense at Detroit (12/14).

COLLEGE Started the final 30 games he appeared in, totaling 35 starts in 44 games played...Versatile player who saw time at multiple positions while at Virginia Tech, playing 5 and nickel in 2010, 5 and rover in 2011, CB in 2012 and 5 in 2013...Named 2nd-Team All-ACC and SI Honorable Mention All-American in 2012 after recording a career-high 5 INTs and 48 tackles...Named 2012 Russell Athletic Bowl MVP after snaring an INT in the win over Ruteers.

PREP Was an offensive standout at Deep Run HS in Clen Allen, VA, accounting for 2,357 yards and 30 TDs during his senior year...Excelled on both sides of the ball and was ranked the No. 38 thaltet prospect in the nation by Rivals...Named to PrepStar's All-Atlantic Region Team as a QB as well as a 1st-Team All-Metro selection as a defender by the Richmond Times-Dispatch.



Antone Exum, the son of a breast cancer survivor, helps raise awareness of the disease through the Crucial Catch campaign and the Vikings luncheon honoring women each October.

EXUM'S NFL TOTALS

	Tacki	es								Special
YearGP/GS	Solo	Asst.	Total	Sacks	INTs	PBU	TFL	QBH	FF/FR	Teams
2014 (Min)15/0	2	0	2	0.0	0	0	0.0	0	0/0	7
2015 (Min)12/2	12	4	16	0.0	0	0	1.0	0	1/2	6
2016 (Min)0/0			IN	JURED RESI	ERVE					
Totals 27/2	14	4	18	00	0	0	1.0	0	1/2	13

SINGLE-GAME CAREER HIGHS

Tackles 9 at Atlanta, 11/29/1	5
Solo Tackles 6 6 at Atlanta, 11/29/1	5
Forced Fumble1 vs. Seattle, 12/6/15	5
Fumble Recovery1 at Atlanta, 11/29/1	5; vs. Seattle, 12/6/15
Special Teams Tackles 2 vs NV lets 12/7/14	1. at Oakland 11/15/19



ISAME FACIANE #69

POSITION: GUARD HEIGHT/WEIGHT: 6-4/302 DOB: 5-11-91 HOMETOWN: SLIDELL. LA COLLEGE: FLORIDA INTERNATIONAL ACQUIRED: UDFA '14 NFL SEASON: 2 VIKINGS SEASON: 2

2016 GP/GS	Career GP/GS	Playoffs GP/GS
PS	0/0	0/0

- Spent the entire 2014 and 2015 seasons on the Vikings practice squad after signing as undrafted free agent after the 2014 NFL Draft.
- Transitioned to play offensive line in 2015 after playing defensive line as a rookie.

OFF THE FIELD Majored in Liberal Arts at Florida International...Enjoys cooking, which he learned from his grandmother...Raised by his grandparents...Family affected by Hurricane Katrina in August 2005...Played at Florida International under head coach Ron Turner, the brother of Vikings Offensive Coordinator Norv Turner.

PRO Spent all of 2015 on Vikings practice squad working on his new position at guard after coming to the Vikings as a rookie defensive lineman in 2014...Spent rookie season working with Vikings defensive line on practice squad...Signed with the Vikings as an undrafted free agent following the 2014 NFL Draft...Went through training camp and the preseason with the Vikings before being released during final roster cuts...Spent the entire 2014 season on the Vikings practice squad.

2016 Resigned to Minnesota's practice squad on 9/4 after being released on 9/3...Joined Vikings practice squad on 9/4.

2015 Was a member of the Vikings practice squad for the entire 2015 season...Went through training camp and preseason before being waived on 9/5 and signed to practice squad on 9/6 where he spent the rest of the season.

2014 Was a member of the Vikings practice squad for the entire season after going through training camp and preseason with the club...Released on 8/30 and signed to practice squad on 8/31...Signed as an undrafted free agent on 5/13.

COLLEGE Earned Honorable Mention All-Conference USA after a strong senior campaign...Notched a career-high 53 tackles in 12 appearances, 11 starts, in his final season...Blocked a 44-yard FC as time expired to seal a victory over Southern Mississippi...Became the 4th player in school history to block multiple kicks in a season...Started 29-of-49 games during 4-year career...Sun Belt Defensive Player of the Week as a sophomore after recovering a fumble and returning it 51 yards for a TD in a 17-10 victory over Central Florida.

PREP Standout at Salmen High in Slidell, LA...Named to 4A All-State Football Team...2009 All-District Defensive Player of the Year...All-District as a junior and senior...State runner-up in powerlifting in 2009...Competed in shot, discus and javelin.



SHARRIF FLOYD #73

POSITION: DEFENSIVE TACKLE HEIGHT/WEIGHT: 6-3/311

DOB: 5-28-91

HOMETOWN: PHILADELPHIA. PA

COLLEGE: FLORIDA ACQUIRED: D1a (#23) '13 NFL SEASON: 4 VIKINGS SEASON: 4

started Wild Card Playoff game vs. Seattle (1/10/16)....Missed 3

2016 GP/GS

Career GP/GS 44/24 · The 1st of 3 players drafted in the 1st round by the Vikings

1/1

Playoffs GP/GS

straight games mid-season with knee injury...Notched seasonhigh 7 tackles in 3 different games...Posted 2.5 sacks on the season...Sacked Aaron Rodgers in regular season finale at Lambeau Field (1/3/16) en route to wrestling NFC North title away from Packers after 4-season hold on the crown.

in 2013, only the 2nd time the Vikings have had 3 picks in the 1st round and 1st time by an NFL team since St. Louis in 2001. · Set to play 1st career game back in his native Philadelphia in 2016 when the Vikings visit the Eagles on 10/23/16.

OFF THE FIELD Visited and spoke to Gainesville elementary students while at Florida...Position coach at Florida was former NFL All-Pro DT Bryant Young...Majored in social and behavioral sciences...Switched jersey to #73 for the 2014 season, going back to his high school and college number after wearing #95 for his rookie NFL campaign...Visits St. Croix with teammate Linval Joseph, a native of the island, during offseason.

PRO Regular starter at DT and teamed with NT Linval Joseph to give the Vikings a tough interior tandem...Started 12 of the 13 games he played in regular season and started Wild Card Playoff game in 2015...Took over as a starter in 2nd season in 2014, making 11 starts in 14 appearances...Appeared in all 16 games during rookie season...Made 1st career start vs. Washington (11/7/15), finishing with 3 tackles...Selected #23 overall in 2013, the 3rd DT selected overall... Shared 1st NFL sack with Jared Allen during International Series game vs. Pittsburgh in London (9/29/13)...Was the 1st DT selected by the Vikings in the 1st round since 2003 when the club drafted Kevin Williams 9th overall...The 1st of 3 players drafted by the Vikings in the 1st round of 2013, marking only the 2nd time in team history the team had 3 picks in the 1st round and the 1st time for an NFL team since St. Louis did it in 2001... Was 1 of 8 Gators selected in the 2013 NEL Draft

2016 Was inactive vs. NY Giants (10/3) and at Carolina (9/25) after undergoing knee surgery on 9/22... Was inactive (knee) vs. Green Bay (9/18)...Part of a deep rotation on the defensive line in the season opener at Tennessee (9/11).

2015 Helped Vikings defense climb from #25 in the NFL in rushing defense in 2014 to #17 in 2015...Part of defense that keved Vikings 11-5 regular season mark that won the NFC North for the 1st time since 2009...Vikings ranked #13 in the NFL in total defense...Started 12 of the 13 games he played in and

FIRST ROUND FOCUS

The Vikings feature 13 players who entered the NFL as a 1stround draft choices, 11 of which were selected by the Vikings.

VIKINGS 1ST-ROUND TALENTS PLAYER, SCHOOL, POS., TEAMSEASON, SELECTION Terence Newman, Kansas State, CB, Dallas2003, #5 Chad Greenway, Iowa, LB, Minnesota Adrian Peterson, Oklahoma, RB, Minnesota................ 2007, #7 Andre Smith, Auburn, T, Cincinnati2009, #6 Matt Kalil, USC, T, Minnesota.. Harrison Smith, Notre Dame, S, Minnesota......2012, #29 Sharrif Floyd, Florida, DT, MInnesota......2013, #23 Xavier Rhodes, Florida State, CB, Minnesota2013, #25 Cordarrelle Patterson, Tennessee, WR, Minnesota2013, #29 Anthony Barr, UCLA, LB, Minnesota 2014, #9 Teddy Bridgewater, Louisville, QB, Minnesota......... 2014, #32 Trae Waynes, Michigan State, CB, MInnesota......2015, #11 Laquon Treadwell, Mississippi, WR, Minnesota2016, #23 2014 Served as a regular starter during his 2nd NFL season... Part of a defense that, under 1st year Head Coach Mike Zimmer, was the most improved in the NFL in 2014, allowing 7.1 fewer points per game than in 2013...Recorded career highs in tackles (55), sacks (4.5), TFLs (11), and QB pressures (43)...Set career highs in tackles (9) and solo tackles (5) in the Vikings OT victory at Tampa Bay (10/26)...Recorded his 1st sack of the season on Thursday Night Football at Green Bay (10/2)...Had 3 straight games with at least 0.5 sack (at Buffalo, at Tampa Bay, vs. Washington)...Sacked Panthers QB Cam Newton on the 1st series of the Vikings 31-13 victory over Carolina, 1 of his 4.5 sacks on the season...Missed 2 games with a knee injury (vs. Green Bay, 11/23; at Detroit, 12/14).

2013 Saw action in all 16 games, including 1 start, during his rookie season...Recorded the 1st sack of his career when he and Jared Allen shared a sack on Pittsburgh's Ben Roethlisberger during the NFL International Series in London (9/29)...Notched 1st full sack vs. Carolina (10/13) when he wrapped up Panthers QB Cam Newton...Tipped a pass at the line of scrimmage vs. Cleveland (9/22) that resulted in an Erin Henderson INT, a turnover that resulted in a Viking score...Recorded a season-best 4 tackles at Baltimore (12/8)...Finished with 3 tackles in his 1st NFL start at Washington (11/7)...1 of 10 Vikings rookies to see action during the 2013 season.

COLLEGE Played in 37 career games, making 26 starts as a Gator...Declared for the NFL Draft following his junior season... Had 115 career tackles, 26.0 TFL, 4.5 sacks, a pass breakup, 3 blocked FGs and 1 FF...His 3 career kick/punt blocks is tied for 5th in school history...Appeared in and started all 13 games during the 2012 season and was named 1st-Team Defense AP All-SEC (DT), 1st-Team Defense Coaches' All-SEC (DL), Sporting News All-American, Phil Steele Postseason All-SEC 1st-Team (DL)...1st DL at Florida since 2001 to earn All-America honors... Recorded 46 tackles on the season and led the team with 13.0 TFL, added 1 forced fumble and 2 blocked kicks during his junior season...Recorded 5 tackles, including 2.0 sacks for a loss of 12 yards and blocked a field goal against his current Vikings teammate Teddy Bridgewater and Louisville in the Sugar Bowl... Started the final 11 games of the season at DE after being suspended for the 1st 2 games by the NCAA in 2011...Totaled 46 tackles, 6.5 TFL, 1.5 sacks, a pass breakup and a blocked kick during his sophomore campaign...Named to the 2010 Coaches' Freshman All-SEC Team...Had 23 tackles, 13 assisted and 10 solo, with 6.5 for loss in 2010...Was 1 of 7 true freshmen to make a start in 2010... Earned a starting spot and contributed 2 tackles, including 1 for loss, in the Gators' win over Penn State in the Outback Bowl.

PREP Was ranked the No. 1 DT by Scout.com and selected the Maxwell Football Club's National High School Player of the Year in 2009...Attended Philadelphia's George Washington High School...Garnered Public League Player of the Year accolades and was named to the All-City squad by the Daily News his senior year...Also named to the Daily News All-Decade Team as well as naming him the Public League Player of the Decade... Graduated with a 3.0 GPA.

Tackles

YearGP/GS	Solo	Asst.	Total	Sacks	INTs	PBU	TFL	QBH	FF/FR
2013 (Min)16/1	17	12	29	2.5	0	4	7.5	7	0/0
2014 (Min)14/11	27	28	55	4.5	0	1	11.0	43	0/0
2015 (Min)13/12	21	16	37	2.5	0	1	7.0	20	0/0
2016 (Min)1/0	0	0	0	0.0	0	0	0.0	0	0/0
Totals43/24	65	56	121	9.5	0	6	25.5	70	0/0

SINGLE-GAME CAREER HIGHS

QB Pressures6......at Buffalo, 10/19/14; vs. Washington, 11/2/14; vs. Chicago, 12/28/14

DOUBLE TROUBLE

From 2013-15, Sharrif Floyd (9.5) and Tom Johnson (14) combined for 23.5 sacks, the 4th most by a pair of defensive tackles currently on the same NFC roster.

RK	TEAM	PLAYERS	SACKS
1	Tampa Bay	Gerald McCoy & Clinton McDonald	37.0
2	Los Angeles	Aaron Donald & Michael Brockers	30.5
3	Carolina	Kawann Short & Dwan Edwards	24.0
4	Minnesota	Tom Johnson & Sharrif Floyd	23.5

FLOYD'S SACKS		
GAME	QB	SACK
vs. Pittsburgh, 9/29/13	. Ben Roethlisberger	0.5
vs. Carolina, 10/13/13	. Cam Newton	1.0
vs. Chicago, 12/1/13	. Josh McCown	1.0
at Green Bay, 10/2/14	. Aaron Rodgers	1.0
@ Buffalo, 10/19/14	. Kyle Orton	1.0
@ Tampa Bay, 10/26/14	. Mike Glennon	1.0
vs. Washington, 11/2/14	. Robert Griffin III	0.5
vs. Carolina, 11/30/14	. Cam Newton	1.0
vs. San Diego, 9/27/15	. Philip Rivers	0.5
vs. Kansas City, 10/18/15	. Alex Smith	0.5
vs. Chicago, 12/20/15	. Jay Cutler	0.5
@ Green Bay, 1/3/16	. Aaron Rodgers	1.0
Total		9.5



ISAAC FRUECHTE #15

POSITION: WIDE RECEIVER
HEIGHT/WEIGHT: 6-3/210
DOB: 3-7-91
HOMETOWN: CALEDONIA. MN

COLLEGE: MINNESOTA ACQUIRED: UDFA '15 NFL SEASON: 1 VIKINGS SEASON: 1

016 GP/GS	Career GP/GS	Playoffs GP/GS
PS	0/0	0/0

- Spent the entire 2015 season on the Vikings practice squad after signing as undrafted free agent after the 2015 NFL Draft.
- Played collegiately at University of Minnesota and Rochester Community College as well as high school in-state at Caledonia in rural SE Minnesota.

OFF THE FIELD Majored in recreation, parks and leisure...Has completed student-teaching duties and aspires to a career in coaching and teaching after football...Avid outdoorsman, enjoys hunting and fishing in his free time along with golf...Father, Carl Fruechte, is state championship-winning high school coach at his alma mater, Caledonia HS...Has 2 sisters, 1 older and 1 younger, who competed collegiately in volleyball at Minnesota State, Mankato and Winona State, respectively...The Vikings honored Caledonia High in spring 2016 for their state title in 2015 and consistent success as Minnesota High School Football Program of the Year with a special 2-day Town Takeover.

PRO Spent entire rookie season, regular season and playoffs, on Vikings practice squad...Joins CB Marcus Sherels (Rochester John Marshall), WR Adam Thielen (Detroit Lakes), TE Brian Leonhardt (Spring Lake Park), WR Terrell Sinkfield (Hopkins), OT Carter Bykowski (Eden Prairie) and C.J. Ham (Duluth Denfeld) as former Minnesota high school products on the Vikings roster...Shares hometown with Tennessee Titans DT Karl Klue, who played for Fruechte's father at Caledonia

HS...The Caledonia tandem faced each other in the final preseason game of 2015 with a large crowd from their hometown in Nashville.

2016 Joined the Vikings practice squad on 9/27 after brief stint on Detroit's practice squad.

2015 Spent season on Vikings practice squad...Caught 6 passes for 49 yards in preseason action for the Vikings... Competed in training camp and preseason for roster spot... Originally joined Vikings as a rookie free agent following Vikings rookie camp.

COLLEGE Played 3 seasons at Minnesota after transferring from Rochester Community College following his freshman season...Started 18 of the 38 games he played for the Cophers...Reeled in 18 passes for 292 yards and a TD as a senior...Earned UM's Wide Receiver of the Year as a senior and in 2011 as a sophomore...Had career-best 105 yards receiving at Illinois as a senior and scored his lone TD of the year...Caught 2 TD passes as a sophomore, his 1st vs. New Hampshire and 2nd at lowa...Posted career-high 19 catches as sophomore in 2012 at Minnnesota...Had 805 yards and 9 TDs at RCC as a freshman.

PREP Standout on perennial state power Caledonia where he helped Warriors to the 2007 and 2008 state championships in Class 2A, 3 section titles, 3 titles in the 3 Rivers Conference... Named Honorable Mention Associated Press All-State as a junior and senior...Earned berth in state track and field meet 4 times during prep career.



BRANDON FUSCO #63

POSITION: GUARD HEIGHT/WEIGHT: 6-4/306 DOB: 7-26-88

HOMETOWN: CRANBERRY TOWNSHIP. PA

COLLEGE: SLIPPERY ROCK ACQUIRED: D6c (#172) '11 NFL SEASON: 6 VIKINGS SEASON: 6

2016 GP/GS

Career GP/GS 57/54 Playoffs GP/GS 2/2

- The highest-drafted player from Slippery Rock in school history and 1st to be invited to Senior Bowl and Combine.
- High school teammates with Packers G/T Don Barclay at Seneca Valley High and remains close friends.
- Part of Vikings OL in 2012 that started all 16 games as a unit, paving the way for Adrian Peterson to earn NFL MVP honors and rush for 2.097 vards. the 2nd-best total in NFL history.

OFF THE FIELD Majored in safety and environmental management at SRU, earning degree in December 2010...Has a twin brother, Josh, who played rugby at Clarion University...High school honor roll student...Helped teach kids about outdoor activities and fishing at the annual Lake Minnetonka Crappie Contest in 2013, sponsored by Minnesota Bound TV...High school tearmmates with Packers G/T Don Barclay at Seneca Valley High and remains close friends...Had his jersey #74 retired at Slippery Rock in Spring 2016 and was inducted into SRU Athletics Hall of Fame.

PRO Moved from RG to LG for 2015 and started every game for the NFC North champions...Helped Adrian Peterson lead the NFL in rushing for the 3rd time in Peterson's career in 2015... Signed a contract extension with the Vikings prior to the 2014 opener...Started the opening 3 games of the 2014 season before being placed on injured reserve with pectoral injury suffered at New Orleans (9/21/14)...Started all 15 games he appeared in during 2013, missing only the game vs. Philadelphia (12/15/13) due to a knee injury...Helped the Vikings rush for an NFL-best 23 TDs during 2013...Started all 16 games and Wild Card playoff game in 2012 at RG...Helped Peterson lead the NFL in rushing for the 2nd time in his career, the only Vikings player who has led the League in rushing...Saw time in 3 games during rookie season...Spent 13 weeks of his rookie season as an inactive player or did not play as he learned the NFL game...Became the 5th overall player and the highest-drafted player selected from Slippery Rock at #172 overall...Was the 1st SRU player to earn invites to the Senior Bowl and to the Scouting Combine.

2016 Started at RG for an 0-line that helped total 104 rushing yards and did not allow a sack vs. NY Giants (10/3)...Started at RG at Carolina (9/26) and vs. Green Bay (9/18)...Started at RG for an offensive line that did not permit a sack at Tennessee (9/11).

2015 Moved from RG to LG and started every game, helping Adrian Peterson lead the NFL in rushing for the 3rd time in his career and for the 2nd time with Fusco in the starting lineup... The Vikings line started every game as a unit for the NFC North champions, the only line in the NFL to do so in 2015...Part of an offensive line that paved the way for the #4-ranked rushing attack...Peterson amassed 1,485 yards and 11 TDs en route to 1st-Team All-Pro honors, a Pro Bowl berth and winning the FedEx Ground Player of the Year...Peterson broke the 100-yard mark 7 times on the season and had a season-best 203 yards at Oakland (11/15), matching the NFL record with 0.J. Simpson for most career 200-yard games.

2014 Started the 1st 3 games of the season before suffering a season-ending injury at New Orleans (9/21)...Placed on injured reserve on 9/24...Signed a contract extension just prior to the beginning of the season...Part of an OL unit that didn't allow a

sack in the 1st game of the season at St. Louis (9/7), just 1 of 5 teams to do so...Aided the Vikings rushing attack as they went for 186 rushing yards on the day...Protected rookie QB Teddy Bridgewater in his 1st appearance, at New Orleans (9/21), before suffering an injury that sidelined him for the season.

2013 Made 15 starts during his 2nd season as a full-time starter at RG...Part of an offensive line that helped the Vikings finish 8th in the NFL in total rushing yards (2,081) and 1st in rushing TDs (23)...Helped pave the way for Adrian Peterson's 79-yard TD run on the Vikings 1st offensive play of the season vs. Detroit (9/8)...Helped the team set a season-high 232 total rushing yards in a tie at Green Bay (11/24)...Blocked for Adrian Peterson's season-best 211 rushing yards on a career-high 35 carries vs. Chicago (12/1)...In the final game of the season and at Mall of America Field at HHH Metrodome vs. Detroit (12/29) helped Matt Asiata to rush for a career-high 115 yards.

2012 Stepped into starting lineup at RG in his 2nd season... Part of Vikings offensive line that started all 16 games and the Wild Card playoff game as a unit...Started 1st career game in season opener vs. Jacksonville (9/9)...Helped Peterson bounce back from severe knee injury to rush for 2,097 yards, the 2nd-best single-season performance in NFL history, en route to earning NFL MVP honors...Peterson matched his own team record with 10 games of 100+ yards on the season.

2011 Saw action in 3 games...Made NFL debut vs. Green Bay (10/23), getting time at RG in place of injured Anthony Herrera...Helped Adrian Peterson rush for season-high 175 yards in Packers game...Played at RG at Washington (12/24).

COLLEGE Ended collegiate career as one of the most decorated players in Slippery Rock history...Recognized by SRU in a 2016 ceremony in which his jersey number (74) was retired, just the third such honor in program history...Was 1st player in SRU history to be invited to NFL Scouting Combine and play in the Senior Bowl...Winner of the Gene Upshaw Award (top Division II offensive lineman) and the Division II Rimington Award (top centers in college football)...Earned All-America honors as a senior from AFCA, Daktronics and earned a spot on Associated Press Little All-America team honor non-Division I players... Named All-Pennsylvania State Athletic Conference - Western Division as a sophomore, junior and senior...Started all 44 games at Slippery Rock during his career...Named Offensive MVP as a junior...Moved from OT to C during spring practice of his redshirt freshman season...Redshirted in 2006.

PREP Standout OT at Seneca Valley High in Harmony, PA... Named to All-WPIAL Class AAA-1 team as a senior and was honorable mention Quad North All-Star as a junior...High school teammate of Green Bay Packers offensive lineman Don Barclay.

FUSCO'S CAREER GAMES/STARTS Year	
Year	GP/GS
2011 (Min)	3/0
2012 (Min)	16/16
2012 (Min)	1/1
2013 (Min)	15/15
2014 (Min)	3/3
2015 (Min)	16/16
Playoffs	1/1
2016 (Min)	4/4
Totals	57/54
2015 (Min)	2/2



CHAD GREENWAY #52

POSITION: LINEBACKER
HEIGHT/WEIGHT: 6-3/237
DOB: 1-12-83
HOMETOWN: MT. VERNON, S.D.

COLLEGE: 10WA
ACQUIRED: D1 (#17) '06
NFL SEASON: 11
VIKINGS SEASON: 11

2016 GP/GS 4/1 144/136

Playoffs GP/GS 5/5

- · Ranks 4th in team history with 1,289 career tackles.
- Honored as 2015 Byron "Whizzer" White Award winner by NFL Players Association and named Vikings Community Man of the Year in 2011, 2014 and 2015.
- Vikings Defensive MVP in 2010, 2012 and 2013.

OFF THE FIELD Recognized as 2015 Vikings Community Man of the Year for his generosity and charity in the Twin Cities and his home state of South Dakota, his 3rd time earning the honor...Has donated several "Chad's Lockers" to hospitals throughout the Upper Midwest, giving patients and their families a resource to find games and books...Works through his Lead The Way Foundation to enhance education and health opportunities for children...Honing his business accumen by partnering with locally owned Aspire Beverage company, joining the company in winter 2016...Raised on a farm in South Dakota and still involved in farming today, he has been active with the ANF- America Needs Farmers- efforts that have been re-kindled with the lowa football program and lowa Farm Bureau in recent years...Named 2015 Byron "Whizzer" White Award winner from the NFLPA, the honor given by the players association, for his work in the community...Donated funds to build a new track at his alma mater, Mt. Vernon High School... Made generous donation of \$100,000 to Sanford Hospital in Sioux Falls, SD in spring 2008 to help children's cancer patients and families...Recognized by teammates as the 2007 winner of the Ed Block Courage Award for his dedication and effort coming back from season-ending knee injury as a rookie... Graduated with a degree in communication studies from lowa... Married in July 2006 to Jennifer Capista, a former track and field athlete at Iowa...Couple has daughters Maddyn, Beckett and Blakely...Joins his wife in hosting the annual Greenway Gridiron Gallop 5K fun run on Father's Day...Grew up on a hog and crop farm in Mount Vernon, SD, which has a population under 400... Played 9-man football in high school...Had his high school jersey, #8, retired in a winter 2009 event at Mt. Vernon High.

HONORS 2012 Associated Press 2nd Team All-Pro...Earned Pro Bowl berths in 2011 and 2012...Named by NFLPA as the

2015 recipient of the Byron "Whizzer" White Award for his efforts off the field...Recognized as 2012 Korey Stringer Good Guy Award winner...Selected as 2011, 2014 and 2015 Vikings Community Man of the Year...Named Vikings Defensive MVP in 2010, 2012 and 2013 by teammates...NFC Defensive Player of the Week at Detroit (9/20/09)...Voted by Vikings teammates as the Ed Block Courage Award winner in 2007.

PRO Ranks 4th in Vikings history with 1,295 career defensive tackles (not including special teams), trailing only Scott Studwell (1,928), Matt Blair (1,404) and Jeff Siemon (1,375)... Ranks 4th in team history for starts by a LB with 136, trailing only Studwell (160), Roy Winston (160) and Siemon (149)...Has 203 career yards on INT returns, 2nd-most by a Vikings LB in team history, trailing only Rip Hawkins (232)...Ranks 3rd in team history by a LB with 18.0 career sacks, trailing Blair (23) and Ed McDaniel (20.5)...Earned consecutive Pro Bowl berths in 2011 and 2012, the 1st Vikings LB to achieve the feat since Scott Studwell in 1987-88...Voted by teammates as Defensive MVP in 2010, 2012 and 2013...Led Vikings in tackles in 2008-2013 and ranked 2nd in 2007...Posted career-best 191 tackles in 2012... Tied Scott Studwell for the Vikings franchise record by leading the team in tackles for 6 straight seasons (2008-13)...Set a career high with 22 tackles vs. Oakland (11/20/11), the 2nd-most in Vikings history behind Studwell's 24 at Detroit in 1985... Since spending his rookie season on injured reserve with a preseason knee injury, he played in 115 consecutive games before missing his 1st action in 8 seasons vs. Atlanta (9/28/14)...Has started 136 of the 142 career games he has played and all 5 playoff contests...From 2007-13, his 11 FRs ranks tied for 2nd in the NFL...Notched 6 takeaways in each 2007 and 2009... Named NFC Defensive Player of the Week for game at Detroit (9/20/09) when he had 3 takeaways (2 INT, 1 FR) and recovered an onside kick...Tied for NFL lead with 4 FRs in 2007 and tied for 2nd in 2009 with 3...Scored 1st career TD on a 37-yard INT return at NY Giants (11/25/07), part of a record-setting day against Giants as the Vikings returned 3 INTs for TDs...Helped Vikings tie team record with 6 INT-return TDs in 2007, matching the mark of the 1992 team...Helped Vikings rank #1 in the NFL against the run in 2007 and 2008...Is the only lowa LB ever selected in the 1st round of the NFL Draft...Selected #17 overall in the 2006 NFL Draft and was the 3rd LB taken, behind only A.J. Hawk (#5) and Ernie Sims (#9).



Chad Greenway, the Vikings Community Man of the Year 3 times during his career and the 2015 NFLPA Whizzer White Award winner, has made an impact in the community in a variety of ways. One of his favorites is his annual Greenway Gridiron 5k on Father's Day.

2016 Noteched 3 tackles (2 solo) at Carolina (9/25)...Recorded 3 tackles (1 solo), including 1 TFL, vs. Green Bay (9/18)...Started his 141st-career game at Tennessee (9/11).

2015 Saw action in every game with 12 starts...Helped Vikings rank #13 in total defense in NFL en route to winning the NFC North title for the 1st time since 2009...Started in Wild Card Playoff game vs. Seattle (1/10/16), his 5th career playoff game and start...Earned Vikings Community Man of the Year for the 2nd straight season and for the 3rd time in his career... Notched the longest INT-return TD of his career, a 91-yarder, vs. San Diego (9/27), the 5th-longest INT return in Vikings history and the 6th-longest by a LB in NFL history...Made 1st career start at MLB at Oakland (11/15), filling in for injured rookie Eric Kendricks.

2014 Helped lead the most-improved defense in the NFL as the most experienced player on the defensive side of the ball... Was 1 of 3 returning starters on the Vikings defense in 2014, joining DE Brian Robison and 5 Harrison Smith...Sat out his 1st game (vs. Atlanta, 9/28) since the 2007 season with a rib injury, missing 4 total on the season...Despite playing in just 12 games, finished 2nd on the team with 115 (78 solo)...Recorded lone sack of the season vs. Washington (11/2), tying him for 4th in franchise history among Vikings LBs with 15.5 sacks in his career...Forced the 10th career fumble of his career at Buffalo (10/19)...Recorded 10+ tackles 7 times during the season, including a season-high 15 at Chicago (11/16)...Missed the final game of the season with a knee injury after suffering an injury the week before at Miami (12/21).

2013 Played in all 16 games for the 6th consecutive season...
Led the team in tackles (167) for the 6th straight season,
tying former LB Scott Studwell's franchise record...Was voted
by teammates as Vikings Defensive MVP for the 2nd-consecutive season and 3rd time overall...Appeared in his 100th
career game when the Vikings faced the Steelers in the NFL
International Series in London (9/29)...The 7th Vikings player
to record 1.000 career tackles when he tallied 7 at Dallas 11/13).

2012 Named Associated Press 2nd-Team All-Pro...Earned 2nd straight Pro Bowl berth...Selected by teammates as Vikings Defensive MVP...Helped key Vikings defensive effort that jumped from #21 overall to #16 in total defense...Led team with a career-best 191 tackles...Posted 10+ tackles in 11 games in regular season...Led team with 14 tackles in Wild Card Playoff game at Green Bay (1/5/13)...Had career-high 2.0 sacks in win San Francisco (9/23), catching Alex Smith twice.

2011 Selected to Pro Bowl for the 1st time in his career...Led team with a then-career-best 174 tackles...Shattered his previous career-high tackles of 150 set in 2008...Set career-high and notched 2nd-best mark in team history with 22-tackle day vs. Oakland (11/20)...Notched 10+ tackles in 9 games during the season.

PICKIN' AND GRINNIN'

Chad Greenway owns 10 career INTs, tied for 7th in Vikings history by a LB and ranks 3rd among LBs with 18.0 sacks.

VIKINGS CAREER SACKS BY LINEBACKERS

PLAYER	SACKS
Matt Blair	23.0
Ed McDaniel	20.5
Chad Greenway	18.0
· · · · · · · · · · · · · · · · · · ·	

VIKINGS CAREER INTERCEPTIONS BY LINEBACKERS

PLAYER	INTs
Matt Blair	16
Lonnie Warwick	12
Roy Winston	12
Rip Hawkins	12
Scott Studwell	
leff Siemon	11
Jack Del Rio	
Chad Greenway	

2010 Recognized by teammates as Vikings Defensive MVP... Helped Vikings defense rank in NFL's top-10 for 3rd straight season...Led team in tackles for 3rd straight season with 149, just shy of his career-best 150...Notched 10+ tackles in 6 games during the season...Notched a sack vs. Arizona (11/7)... Recovered a Lions fumble on punt coverage vs. Detroit (9/26) that led to a Vikings TD...Posted 14 tackles vs. Detroit.

2009 Led team in tackles for 2nd straight season...Posted team-high 6 takeaways (3 INTs, 3 FRS) which was tops for NFL LBs...Only the 3rd Vikings LB to have a 3-takeaway game at Detroit (9/20) with 2 INTs and a FR, returning an INT 36 yards for his season long...Earned 1st career NFC Defensive Player of the Week honor at Detroit...Key part of the Vikings defense that finished ranked ## in the NFL for total defense for the 2nd straight year...Led team in tackles during NFC Championship game with 9...Posted 1st career playoff sack vs. Dallas in Divisional Playoff game against Tony Romo.

2008 Led the team in tackles with 150 and posted the 4thbest total by a Vikings LB in team history with 5.5 sacks...Key part of the Vikings ranking #1 in the NFL against the run for the 3rd straight season...Helped Vikings rank #6 in the NFL in total defense, the highest rank since 1994...Had sacks in 3 straight games...Had 10+ tackles in 6 games...Led team with 10 tackles in Wild Card playoff game vs. Philadelphia (1/4/09).

2007 Bounced back from knee injury that cost him his rookie year to lead the team in takeaways with 6...Led the team with 4 FFs and finished 2nd in tackles with 130...Part of record-setting defensive effort that matched the Vikings record with 6 INT-return TDs and posted team-best 3 INT-return TDs in a game at NY Giants (11/25), joining Darren Sharper and Dwight Smith scoring on returns...The 3 INT-return TDs tied for the 2nd-most in an NFL game...Scored 1st career TD on a 37-yard INT return at NY Giants (11/25) off Eli Manning, his 2nd straight week with an INT after picking Daunte Culpepper the week before.

2006 Suffered torn ACL in left knee on kickoff coverage in the preseason opener vs. Oakland (8/14)...Placed on injured reserve on 8/17, ending his rookie season.

TOPS IN STOPS

Chad Greenway continues to make a mark on the Vikings record book with his prolific performances, ranking 4th in franchise history in career tackles.

VIKINGS CAREER TACKLES PLAYER, GAMES

Jeff Siemon (1972-82)

Scott Studwell, 202	1,928
Matt Blair, 160	1,404
Jeff Siemon, 156	
Chad Greenway, 144	1,295
Alan Page, 160	. 1,118
TACKLES BY A VIKING IN A GAME	
	CKLES
Scott Studwell, at Detroit (11/17/85)	
Chad Greenway, vs. Oakland (11/20/11)	22
Scott Studwell, at Pittsburgh (9/24/89)	21
Ed McDaniel, at Green Bay (9/4/94)	21
CONSECUTIVE SEASONS LEADING VIKINGS IN TACKLES	
PLAYER, SEASONSCONSECUTIVE SE	
Scott Studwell, 1980-85	
Chad Greenway, 2008-13	6
CAREER GAMES STARTED BY VIKINGS LBs	
PLAYER	
Scott Studwell (1977-90)	
Roy Winston (1962-76)	160

Chad Greenway (2006-Present)......136Matt Blair (1974-85).......130

COLLEGE A 2-time All-Big Ten selection who finished his career ranked 5th in lowa history with 416 tackles...Started 38 of the 45 games he played in and recorded 10+ tackles in a game 25 times...lowa's Co-MVP as a senior...His 156 tackles as a senior in '05 rank 3rd in school history...Earned 2nd-Team All-Big Ten honors as a sophomore...Redshirted in 2001.

PREP A 1st-Team All-State selection as a junior and senior and 3rd-Team as a sophomore at Mount Vernon (SD) High...Played 9-man football in high school...Led team to back-to-back state titles as a QB and FS...Named Gatorade Player of the Year for the state...Team captain in football for 3 straight years...Also lettered in basketball, baseball, and track...Won 4 events at the 2000 state track meet, including the triple jump.

GREENWAY'S NFL TOTALS

	Tackles									Special
YearGP/GS	Solo	Asst.	Total	Sacks	INTs	PBU	TFL	QBH	FF/FR	Teams
2006 (Min)INJ	URED RES	ERVE								
2007 (Min)16/16	83	47	130	0.0	2 (37)	5	3.0	7	4/4	8
2008 (Min)16/15	103	47	150	5.5	0	8	8.0	11	3/0	2
Playoffs1/1	9	1	10	0.0	0	1	1.0	1	0/0	1
2009 (Min)16/16	88	39	127	0.0	3 (49)	7	4.0	4	1/3	1
Playoffs2/2	12	5	17	1.0	0	2	1.0	1	0/0	0
2010 (Min)16/16	106	43	149	1.0	0	2	10.0	1	1/1	5
2011 (Min)16/16	104	70	174	2.0	0	5	13.0	4	0/1	0
2012 (Min)16/16	121	70	191	3.0	1 (3)	7	7.0	6	0/2	0
Playoffs1/1	9	5	14	0.0	0	1	0.0	0	0/0	0
2013 (Min)16/16	113	54	167	3.0	3 (23)	7	10.0	11	0/0	0
2014 (Min)12/12	78	37	115	1.0	0	3	4.0	6	1/0	0
2015 (Min)16/12	61	25	86	2.5	1 (91t)	1	4.0	4	0/0	0
Playoffs1/1	4	0	4	0.0	0	0	0.0	0	0/0	0
2016 (Min)4/1	3	3	6	0.0	0	0	1.0	0	0/0	0
Total144/136	860	435	1,295	18.0	10 (203)	45	64.0	54	10/11	16
Playoffs5/5	34	11	45	1.0	0	4	2.0	2	0/0	1

SINGLE-GAME CAREER HIGHS

Tackles	22 vs. Oakland, 11/20/11
Solo Tackles	15 at Tampa Bay, 11/16/08
Sacks	2.0 vs. San Francisco, 9/23/12
QB Hurries	3 at Arizona, 12/14/08; vs. Chicago, 1/1/12
Passes Defensed	3 at Arizona, 12/14/08; @ Cleveland, 9/13/09
Interceptions	2 at Detroit, 9/20/09
Forced Fumbles	2 vs. Green Bay, 9/30/07
Fumble Recovery	11x, last at St. Louis, 12/16/12
Tackles For Loss	4.0 vs. Oakland, 11/20/11

GREENWAY'S INTERCEPTIONS	GREENWAY'S SACKS (*Playoffs)
GAMEINTs	GAMEQB
vs. Oakland, 11/18/07 Daunte Culpepper 1 (0)	vs. Carolina, 9/21/08 Jake Delhomme 1.0
@ NY Giants, 11/25/07 Eli Manning	vs. Houston, 11/2/08 Matt Schaub1.0
@ Detroit, 9/13/09 Matthew Stafford2 (49)	vs. Green Bay, 11/9/08 Aaron Rodgers 1.0
vs. NY Giants, 1/3/10 Eli Manning1 (0)	@ Tampa Bay, 11/16/08 Jeff Garcia 1.0
vs. Detroit, 11/11/12 Matthew Stafford 1 (3)	@ Arizona, 12/14/081.0
vs. Cleveland, 9/22/13 Brian Hoyer	vs. NY Giants, 12/28/08 David Carr
vs. Pittsburgh, 9/29/13 Ben Roethlisberger 1 (0)	vs. Dallas, 1/17/10* Tony Romo1.0
@ Baltimore, 12/8/13 Joe Flacco	vs. Arizona, 11/7/10 Derek Anderson 1.0
vs. San Diego, 9/27/15 Philip Rivers 1 (91t)	vs. Oakland, 11/20/11
Total	vs. Chicago, 1/1/12 Josh McCown1.0
	vs. San Francisco, 9/23/12 Alex Smith2.0
GREENWAY'S TOUCHDOWNS	@ St. Louis, 12/16/12 Sam Bradford 1.0
GAME Play	vs. Pittsburgh, 9/29/13 Ben Roethlisberger 1.0
@ NY Giants, 11/25/0737 INT return	vs. Green Bay, 10/27/13 Aaron Rodgers 1.0
vs. San Diego, 9/27/1591 INT return	vs. Chicago, 12/1/13 Josh McCown 1.0
Total	vs. Washington, 11/2/14Robert Griffin III1.0
	@ San Francisco, 9/14/15 Colin Kaepernick
	@ Detroit, 10/25/15 Matthew Stafford 1.0
	vs. Chicago, 12/20/15 Jay Cutler
	Total



EVERSON GRIFFEN #97

POSITION: DEFENSIVE END **HEIGHT/WEIGHT:** 6-3/273 **DOB:** 12-22-87

HOMETOWN: AVONDALE, AZ

COLLEGE: SOUTHERN CALIFORNIA ACQUIRED: D4 (#100) '10 NFL SEASON: 7 VIKINGS SEASON: 7

 2016 GP/GS
 Career GP/GS
 Playoffs GP/GS

 4/4
 94/36
 2/1

- · Earned 1st career Pro Bowl berth in 2015.
- Scored 2nd career TD on a 43-yard blocked punt return vs. Carolina (11/30/14), a day the team set a record with 2 blocked punt return TDs.
- Ranks 4th in the NFL since 2014 with 26.5 sacks.
- Attended same high school, Agua Fria in Avondale, AZ, as Vikings Hall of Famer Randall McDaniel.

OFF THE FIELD Spearheaded the Bowl with the Vikings fundraiser for the Vikings Children's Fund during the 2015 season... Active in the *Leaders of Tomorrow* program that makes meals available for school-age kids in Minnesota...Married, has 2 sons, Greyson and Ellis...Takes part in the annual Vikings blood drive and community events with teammates...Has adopted a family during Holiday season to help spread some Christmas cheer...Majored in sociology at USC...Enjoys being on the water in his free time, with boating, wave runners and water skiing among his favorite activities...Enjoys fishing...Looked up to Vikings legend Randall McDaniel as a young athlete.

HONORS Named NFC Defensive Player of the Week for game at Carolina (9/25/16)...Earned Pro Bowl honors in 2015... Named NFC Defensive Player of the Week for game at Green Bay (1/3/16)...Named NFC Defensive Player of the Month in October 2014...2014 Vikings Defensive MVP.

PRO Named to 1st Pro Bowl following 2015 season...Led Vikings with 10.5 sacks in 2015...Earned NFC Defensive Player of the Week in 2015 regular season finale when team clinched NFC North title on Packers home field, taking the title away after a 4-year streak of Green Bay holding it...Has 8.0 career sacks against rival Aaron Rodgers of the Packers, including playoffs, including 3 in 2015...Has scored 2 career TDs, 1 on an INT return at St. Louis (12/16/12) and the 2nd on a blocked punt return vs. Carolina (11/30/14)...Named the Vikings 2014 Defensive MPP...Re-signed with Vikings prior to the opening of free agency in 2014 offseason...Named NFC Defensive Player of the Month in October 2014 after recording 6.0 sacks and a FF in 4 contests...Recorded 5.5 sacks in 2013, including 2.5 in the last 2 games of season...Had 1st FF of his career vs. Pittsburgh

GRIFFEN GRINDING

Everson Griffen ranks 4th in the NFL since 2014 with 26.5 sacks, trailing only JJ. Watt among DEs. Since taking over as the starter in 2014, he has notched 10+ sacks each complete season: 12.0 in 2014 and 10.5 in 2015.

	-15			

2011 15 111 2 511115	
PLAYER	SACKS
J.J. Watt, Houston, DE	39.5
Von Miller, Denver, LB	30.5
Justin Houston, Kansas City, LB	29.5
Everson Griffen, Minnesota, DE	26.5
Carlos Dunlap, Cincinnati, DE	24.5
Ryan Kerrigan, Washington, LB	24.5
Elvis Dumervil, Baltimore, LB	23.0
Connor Barwin, Philadelphia, LB	22.5
Chandler Jones, Arizona, LB	22.5

in the NFL International Series in London (9/29/13)...Made impact on Vikings defense in 2012, ranking 3rd on team with 8.0 sacks...Scored 1st career TD on 1st career INT at St. Louis (12/16/12), taking back a Sam Bradford pass 29 yards for a TD... Posted career-best 3.0 sacks vs. Green Bay (12/30/12) in regular season finale, a must-win game that gave the Vikings a playoff berth...Ranked 4th on team in 2011 with 4.0 sacks despite not starting a game...Notched 18 special teams tackles in 2011 to rank #2 on team...Carved out role on special teams to get playing time as a rookie, seeing action in final 11 games of season... Burst onto scene with 5 tackles in his 1st career game, at Green Bay (11/21/10)...Selected with the 2nd pick in the 4th round of the 2010 NFL Draft, the 100th player selected overall...Declared for draft as a junior.

2016 Recorded 1 solo stop vs. NY Giants (10/3)...Registered 4 tackles (3 solo), 3.0 TFL, 3.0 sacks and 9 QBHs at Carolina (9/25)...His 3 sacks against the Panthers matched a 2016 NFL single-game high (Von Miller and Shane Ray)...Totaled 3 tackles (2 solo), including 2 TFL and 1 sack, 5 QBHs and 1 FF vs. Green Bay (9/18)...Tallied 3 tackles (all solo) and 5 QBHs in the season opener at Tennessee (9/11).

2015 Keyed Vikings run to NFC North title and playoff berth by leading team in sacks with 10.5...Earned Pro Bowl honors for the 1st time in his career and was tabbed NFC Defensive Player of the Week at Green Bay (1/3/16)...Helped Vikings defense rank #13 in total defense...Earned NFC honors for Green Bay game when he had 6 tackles, 2 sacks and forced a fumble on a sack that was returned 55 yards for a TD by Captain Munnerlyn to help win at Lambeau Field for the 1st time since 2009 and wrestle the NFC North title away from the Packers after 4 years...Started playoff game vs. Seattle (1/10/16) and notched a sack on Russell Wilson...Had 3-game streak with a sack in middle of season, at Oakland, vs. Green Bay and at Atlanta... Had season-high 6 tackles at Green Bay (1/3/16) and in Wild Card playoff game vs. Seattle (1/10/16).

2014 Had a breakout season in his 1st year as a full-time starter, helping the Vikings defense have the most improved defense in the NFL in 2014... 2014 Vikings Defensive MVP... Recorded a career-best 12.0 sacks on the season in 16 contests...Started 16 games after entering the season after posting 1 start in his opening 4 seasons...Named NFC Defensive Player of the Month in October after recording 6.0 sacks and a FF in 4 games...Returned a Jasper Brinkley blocked punt 43 yards vs. Carolina (11/30) for the longest blocked punt return TD in franchise history and the 2nd Vikings blocked punt return TD on the day, a franchise record and tying an NFL record for 2 blocked punt return TDs by the same team in 1 game...Recorded a sack in 5 consecutive games, a career-long streak...Had career day at Buffalo (10/19) when he recorded a career-high 9 tackles and tied a career-high with 3.0 sacks...Notched multiple sacks in 3 games, including the season-opening win at St. Louis.

2013 Saw action along the defensive line in all 16 games... Finished with 5.5 sacks, including 2.5 in the final 2 games of the season...Recorded the game-winning strip-sack against Pittsburgh in the NFL International Series in London (9/29), the 1st FF of his career...Tipped a Jay Cutler pass at Chicago (9/15) that led to a Kevin Williams interception in the endzone for a touchback...Recorded sacks in back-to-back games twice during the season...Had a career-best 6 tackles and tied a career high with 3.0 TFLs at Cincinnati (12/22).

2012 Came on strong late in season, posting 5.0 sacks, 1 INT, 1 TD and 16 QB hurries in the final 7 games...Had a sack in his playoff debut at Green Bay (1/5/13) in NFC Wild Card game... Posted career-best 3.0 sacks vs. Green Bay (12/30) in regular season finale win over Packers that gave the Vikings a playoff berth...Started 1st career game at Houston (12/23)...Scored 1st career TD on 1st career INT at 5t. Louis (12/16/12), taking back a Sam Bradford pass 29 yards for a TD...His 29-yard INT return TD ranks as the 4th-longest in Vikings history by a defensive lineman...Posted a 22-yard sack against Andrew Luck at Indianapolis (9/16), the 3rd-longest sack in team history.

2011 Played in all 16 games, notching 4.0 sacks (4th on team)...Ranked 2nd on team with 18 special teams tackles... Posted 1st career sack vs. Tampa Bay (9/18) when he caught Josh Freeman...Notched career-best 3 special teams tackles at Kansas City (10/2) and vs. Green Bay (10/23)...Versatile special teamer played as a gunner on punt coverage at times as well as serving as a regular on return units...Contributed to the Vikings 50.0 sacks on the season, tied for 1st in the NFL...Helped Vikings special teams unit set a then team record with 26.9 kickoff return average for the season and tied for 1st in the NFL with 4 kickoff returns of 50+ yards.

2010 Played in final 11 games after being inactive for the opening 5 contests...Notched career-high 5 tackles vs. Green Bay (11/21)...Had 5 QB hurries in a 5-game span with a season-high 2 vs. Buffalo (12/5)...Posted 8 special teams tackles, notching season-high 2 at Chicago (11/14) and at Detroit (1/2/11).

COLLEGE Helped USC win or tie for PAC 10 titles in 2007 and 2008...Trojans won Rose Bowl as a freshman and sophomore, topping Illinois as a freshman and Penn State as a sophomore... USC won Emerald Bowl over Boston College as a junior...Earned 2nd-Team All-Pac 10 honors as a junior...Burst onto the scene as a true freshman, starting 2 games...Started 2007 opener vs. Idaho as a true freshman, becoming the 1st USC true freshman to start an opener since Tim Ryan in 1986...Notched career-high 3.5 sacks vs. Oregon State as a true freshman.

PREP Attended Agua Fria High in Avondale, AZ...Named Super Prep and Scout.com Player of the Year in Arizona...Consensus All-America...Gatorade Circle of Champions Player of the Year for Arizona...Had 16.0 sacks on defense and ran for 1,251 yards and 20 TDs on offense as a senior...Earned 1st-Team All-Region in basketball...Competed as a shot putter...Played AAU hoops.

	GRIFFEN'S SACKS (*Playoffs)	0.0	CACHE
ı	GAME		
ı	vs. Tampa Bay, 9/18/11		
ı	@ Kansas City, 10/2/11		
ı	vs. Green Bay, 10/13/11	Aaron Rodgers	1.0
ı	@ Atlanta, 11/27/11	Matt Ryan	1.0
ı	@ Indianapolis, 9/16/12	Andrew Luck	1.0
ı	@ Detroit, 9/30/12	Matthew Stafford	2.0
ı	vs. Detroit, 11/11/12	Matthew Stafford	1.0
ı	vs. Chicago, 12/9/12	Jay Cutler	1.0
ı	vs. Green Bay, 12/30/12	Aaron Rodgers	3.0
ı	@ Green Bay, 1/5/13*	Aaron Rodgers	1.0
ı	vs. Pittsburgh, 9/29/13	Ben Roethlisberger.	1.0
ı	@ Dallas, 11/3/13	Tony Romo	1.0
ı	vs. Washington, 11/7/13		
ı	@ Cincinnati, 12/22/13	Andy Dalton	1.5
ı	vs. Detroit, 12/29/13	Matthew Stafford	1.0
ı	@ St. Louis, 9/7/14	Austin Davis	2.0
ı	@ Green Bay, 10/2/14	Aaron Rodgers	1.0
ı	vs. Detroit, 10/12/14	Matthew Stafford	1.0
ı	@ Buffalo, 10/19/14	Kyle Orton	3.0
ı	@ Tampa Bay, 10/26/14	Mike Glennon	1.0
ı	vs. Washington, 11/2/14	Robert Griffin III	1.0
ı	vs. Carolina, 11/30/14	Cam Newton	2.0
ı			

	Geno Smith1.0
@ San Francisco, 9/14/15	Colin Kaepernick0.5
vs. Detroit, 9/20/15	Matthew Stafford 1.0
vs. San Diego. 9/27/15	Philip Rivers1.5
	Matthew Stafford1.5
	Derek Carr 1.0
	Aaron Rodgers 1.0
	Matt Ryan1.0
	Carson Palmer1.0
	Aaron Rodgers2.0
	Russell Wilson 1.0
	Aaron Rodgers 1.0
	Cam Newton3.0
Total	44.0
GRIFFEN'S INTERCEPTION	
GAME	QBINT
@ St. Louis. 12/16/12	Sam Bradford1 (29t)
	1 (29t)
	. (234)
GRIFFEN'S TOUCHDOWNS	
	PLAY
	29 INT Return
	43 BP Return
Total	.2 (1 interception return, 1 blocked punt)



CDIECEN'S NEI TOTALS

	Tackles									Special
YearGP/GS	Solo	Asst.	Total	Sacks	INTs	PBU	TFL	QBH	FF/FR	Teams
2010 (Min)11/0	5	2	7	0.0	0	0	0	5	0/0	8
2011 (Min) 16/0	12	3	15	4.0	0	2	4.0	8	0/1	18
2012 (Min)16/1	21	15	36	8.0	1 (29t)	3	10.0	27	0/2	7
Playoffs 1/0	3	1	4	1.0	0	0	1.0	1	0/0	0
2013 (Min)16/0	19	11	30	5.5	0	1	9.0	27	1/0	2
2014 (Min)16/16	46	29	75	12.0	0	2	21.0	70	1/0	0
2015 (Min)15/15	27	22	49	10.5	0	4	17.0	76	1/0	0
Playoffs1/1	4	2	6	1.0	0	0	2.0	9	0/0	0
2016 (Min)4/4	9	2	11	4.0	0	0	5.0	19	1/0	0
Total94/36	139	84	223	44.0	1 (29t)	12	66.0	232	4/3	35
Playoffs2/1	7	3	10	2.0	0	0	3.0	10	0/0	0

SINGLE-GAME CAREER HIGHS

Tackles
Solo Tackles
Sack
Interception
Long INT Return
Fumble Recovery
Forced Fumble
QB Hurries10 vs. San Diego, 9/27/15
Special Teams Tackles3 at Kansas City, 10/2/11; vs. Green Bay, 10/23/11



C.J. HAM #30

POSITION: RUNNING BACK **HEIGHT/WEIGHT:** 5-11, 235 **DOB:** 7-22-93

HOMETOWN: DULUTH, MN

COLLEGE: AUGUSTANA (SD) ACQUIRED: UDFA '16 NFL SEASON: R VIKINGS SEASON: R

2016 GP/GS PS Career GP/GS 0/0 Playoffs GP/GS

 Played at Division II Augustana College in Sioux Falls, SD, helping the Vikings advance to the NCAA playoffs, and led the Northern Sun Conference in rushing yards and TDs.

• Notched career-high 1,097 rushing yards as a senior and 16 TDs, matching the school record in rushing TDs, and becoming only 4th Augustana RB to top the 1,000-yard plateau.

OFF THE FIELD Earned degree in physical education and health in spring 2016...Aspires to a career in mentoring youth and working with non-profit organizations...Grandfather was a Golden Gloves boxer and a Navy veteran.

PRO Signed to Minnesota's practice squad on 9/4/16 after being released by the team on 9/3/16...Joined Vikings on May 10, 2016, following Vikings rookie camp, signing with the team as a free agent after competing in the rookie camp on a tryout basis...Joins fellow Minnesota high school products Thielen (Detroit Lakes) and Marcus Sherels (Rochester John Marshall).

2016 Joined the Vikings practice squad on 9/4.

COLLEGE Played at Division II Augustana College in Sioux Falls, SD, helping the Vikings advance to the NCAA playoffs, and led the Northern Sun Conference in rushing yards and TDS...

Notched career-high 1,097 rushing yards as a senior and 16 TDs, matching the school record in rushing TDs, and becoming only 4th Augustana RB to top the 1,000-yard plateau...Started all 12 games as a senior and had career-high 160 yards on the ground against Southwest Minnesota State...Ran for 2,662 yards in his career and 29 rushing TDs along with 96 catches for 949 yards and 6 TDs in 43 career games...Played in NSIC along with fellow Vikings TE Brian Leonhardt (Bemidji State), DE Zach Moore (Concordia-St. Paul) and WR Adam Thielen (Minnesota State, Mankato).

PREP Twice named All-Conference and rushed for more than 1,800 yards combined as a junior and senior at Duluth Denfeld High School.



ANTHONY HARRIS #41

POSITION: SAFETY
HEIGHT/WEIGHT: 6-1/192
DOB: 10-9-91
HOMETOWN: CHESTERFIELD. VA

Playoffs GP/GS

1/0

COLLEGE: VIRGINIA ACQUIRED: UDFA '15 NFL SEASON: 2 VIKINGS SEASON: 2

- Joined 5 other Vikings rookie classmates to set a team record with 6 rookies starting a game at Arizona (12/10/15).
- Only 2015 Vikings rookie undrafted free agent to start a game.

OFF THE FIELD Earned degree in sociology in December 2014.

PRO Moved from Vikings practice squad to the 53-man roster for the game at Arizona (12/10) on Thursday Night Football and started the contest...Only Vikings rookie free agent in 2015 to start a game...Spent opening 12 games of the season on Vikings practice squad...Originally joined Vikings as a rookie free agent following the 2015 Draft.

2016 Competed mostly on special teams vs. NY Giants (10/3), at Carolina (9/25), vs. Green Bay (9/18) and at Tennessee (9/11), notching special teams stops in each.

2015 Started 2 games and played in the final 4 of the regular season and the playoff game vs. Seattle (1/10/16)...Moved from practice squad to 53-man roster due to injuries in defensive backfield and started the 1st game he played in, at Arizona

(12/10), matching a Vikings team record with 6 rookies starting in the game (T Clemmings, WR Diggs, CB Waynes, LB Kendricks, LB Robinson, S Harris)...Notched career-high 10 tackles in Arizona game...Started again vs. Chicago (12/20) in place of injured Harrison Smith...Joined only QB Taylor Heinicke as Vikings rookie free agents to make the 53-man roster during the season...Competed during training camp and preseason for roster spot but was released in final roster cuts on 9/5, signed to practice squad on 9/6.

COLLEGE Started 35 of his 49 career games played at Virginia... Ended career ranked 10th in school history with 11 INTs...Named 1st-Team All-ACC as a junior and earned 2nd-Team Walter Camp All-America honors when he had career-high 8 INTs...His 8 picks were most by a Cavalier since Ronde Barber in 1994...Set school record as a junior with an INT in 5 straight games...As a senior, earned 3rd-Team All-ACC when he posted career-high 108 tackles and started all 12 games...Ended college career with 289 tackles, 2.0 sacks, 11 INTs, 2 FFs.

PREP Standout at QB, WR and DB at Lloyd C. Bird High in Chesterfield, VA...Earned All-State honors as junior and senior at DB...Notched over 1,000 passing yards and 800 rushing yards as a junior QB...Starter on the basketball team.

HARRIS' NFL TOTALS

	Tackles									Special
YearGP/GS	Solo	Asst.	Total	Sacks	INTs	PBU	TFL	QBH	FF/FR	Teams
2015 (Min)4/2	11	7	18	0.0	0	2	0.0	0	0/0	0
Playoffs 1/0	0	0	0	0.0	0	0	0.0	0	0/0	0
2016 (Min)4/0	0	0	0	0.0	0	0	0.0	0	0/0	3
Total7/2	11	7	18	0.0	0	2	0.0	0	0/0	3
Playoffs1/0	0	0	0	0.0	0	0	0.0	0	0/0	0

SINGLE-GAME CAREER HIGHS

Pass Defensed 1..... at Arizona, 12/10/15; vs. Chicago, 12/20/15

Special Teams Tackles 1..... at Tennessee, 9/11/16; vs. Green Bav. 9/18/16; at Carolina (9/26)



SEAN HICKEY #66

POSITION: TACKLE
HEIGHT/WEIGHT: 6-5/305
DOB: 9/29/91
HOMETOWN: MURRYSVILLE, PA

COLLEGE: SYRACUSE ACQUIRED: FA '16 NFL SEASON: 1 VIKINGS SEASON: 1

2015 GP/GS

Career GP/GS

Playoffs GP/GS 0/0

0/0

- Joined Vikings as a free agent in July 2016.
- Spent time on the Saints' and Patriots' practices squads before signing with the Jets in January 2016
- Only offensive lineman to start every game for the Orange in 2014, earning Third-Team All-ACC by Coaches and *Phil Steele*

OFF THE FIELD Majored in supply chain management.

PRO Joined Vikings as a free agent entering training camp in 2016...Spent time on New Orleans' and New England's practice squads during his rookie campaign...Originally signed as a rookie free agent by New Orleans on 5/4/15.

2016 Rejoined the Vikings practice squad in 9/27 after spending training camp with Minnesota.

2015 Signed with the Jets in January after spending time on the Saints' and Patriots' practice squads during his rookie year.

COLLEGE Started all 38 games in which he played at Syracuse, earning three letters and Third-Team All-ACC by league coaches and Phil Steele in 2014 as a redshirt senior...Only offensive lineman to start every game (12) for the Orange in 2014...Started all 13 games at left tackle in 2013 and opened 4 games at left tackles and 9 games at right tackle in 2012...Made his college debut against Northwestern in 2012...Missed the entire 2011 campaign with a lower-body injury.

PREP Tallied 20 tackles (17 solo) and 1 sack for the Western Pennsylvania Interscholastic Athletic League champions as a senior captain...2-time (2008 and 2009) all-state and All-WPIAL selection...Set school record for pancake blocks.



MIKE HARRIS #79

POSITION: GUARD HEIGHT/WEIGHT: 6-5/338 DOB: 12-5-88 HOMETOWN: DUARTE, CA

ACQUIRED: W (SD) '14 NFL SEASON: 5 VIKINGS SEASON: 3

COLLEGE: UCLA

2016 GP/GS

Career GP/GS 48/33 (20/12-SD; 28/21-MIN) Playoffs GP/GS 1/1

- Played rookie season under Vikings Offensive Coordinator Norv Turner in San Diego in 2012 when Turner was Chargers head coach, starting 9-of-15 games.
- · Started every game, at RG in 2015 for the Vikings.

OFF THE FIELD Earned degree in history from UCLA in 2011... Spoke at the 2013 Rookie Symposium after not being invited as an undrafted free agent in 2012...Father is a career U.S. Army soldier now working in recruiting.

PRO Stepped into full-time starting job at RG in 2015 for the Vikings, opening all 16 games and playoff contest...Helped Adrian Peterson lead the NFL in rushing in 2015 with 1,485 yards, earn 1st-Team All-Pro, Pro Bowl honors and FedEx Ground Player of the Year...Started final 5 games of 2014 for the Vikings in his 1st season with the club...Started 1st career game on Monday Night Football at Oakland on 9/10/12...Spent final 11 games of the 2013 season on injured reserve with an ankle injury...Played for Chargers Head Coach Norv Turner as a rookie in 2012.

2016 Placed on Reserve/Non-Football Illness List on 8/30.

2015 Started every game at RG for a unit that paced the #4 rushing attack in the NFL and started every game as a unit, the only line in the NFL to achieve the feat during the season... Helped Adrian Peterson lead the NFL in rushing with 1,485 yards, his 3rd time leading the NFL in rushing in his career... Peterson went on to earn 1st-Team All-Pro, Pro Bowl and FedEx Ground Player of the Year honors.

2014 Started 5 games, appearing in 12, during his 1st season with the Vikings...Started final 5 games of season at RT, replacing regular starter Phil Loadholt after he was placed on injured reserve...Helped club go 3-2 in his 5 starts...Made his 1st career appearance at guard, filling in for an injured Vlad Ducasse, at

Buffalo (10/19), when Ducasse left game with injury...Started the final 5 games of the season at RT, protecting rookie QB Teddy Bridgewater...Spent training camp and preseason with San Diego before being claimed off waivers by Vikings on 8/31.

2013 Appeared in the opening 2 games of the season...Started games 3-5 at both LT and RT, replacing King Dunlap and rookie D.J. Fluker...Missed final 11 games with an ankle injury.

2012 Opened 9 of 15 games as an undrafted free agent... Played rookie season under Vikings Offensive Coordinator Norv Turner, who served as San Diego's head coach...Started 1st career game in season opener on *Monday Night Football* at Oakland on 9/10/12...In 2nd career start helped San Diego rush for a season-high 148 yards and 2 TDs in a win over Tennessee.

COLLEGE Started 42 career games at RT for UCLA...Helped team to Pac-12 South title as a senior, finishing collegiate career with an appearance in the Kraft Fight Hunger Bowl...Earned Brown Memorial Award as team's most improved player in 2008...Named to Athletic Director's Honor Roll during redshirt season in 2007.

PREP CIF Southern Section Mid-Valley Team and Lineman of Year in Montview League in final season at Duarte (CA) High School...Played basketball for 4 seasons and participated in track and field in the shot put and discus.

HARRIS' CAREER GAMES/STARTS	
Year	GP/GS
2012 (SD)	15/9
2013 (SD)	5/3
2014 (Min)	12/5
2015 (Min)	16/16
Playoffs	1/1
2016 (Min)	NFI
Totals	
Playoffs	1/1



TAYLOR HEINICKE #6

POSITION: QUARTERBACK HEIGHT/WEIGHT: 6-1/210 DOB: 3-15-93 HOMETOWN: SUWANEE GA COLLEGE: OLD DOMINION ACQUIRED: UDFA '15 NFL SEASON: 2 VIKINGS SEASON: 2

2016 GP/GS

Career GP/GS 0/0 Playoffs GP/GS 0/0

- Joined only S Anthony Harris as Vikings 2015 rookie free agents to make the 53-man roster during their rookie season.
- Won Walter Payton Award in 2012 as the FCS Player of the Year along with AP and Walter Camp All-America honors.

OFF THE FIELD Majored in mechanical engineering at ODU... Late father, Brett, was a collegiate golfer at Hawaii.

PRO Spent entire rookie campaign on Vikings 53-man roster but did not dress for a game...Lone Vikings rookie free agent to make 53-man roster after preseason and was joined on regular roster later in season by S Anthony Harris...Competed during training camp and preseason for roster spot...Like Vikings backup QB Shaun Hill, entered the NFL as an undrafted rookie.

2016 Placed on Reserve/Non-Football Injury List on 9/3.

2015 Did not dress for a game during regular season or playoffs, inactive for every game...Made the 53-man roster following preseason action...Had 279-yard passing performance with 2 TDs in preseason finale at Tennessee (9/3)...Spent training camp and preseason competing for roster spot...Originally joined Vikings as an undrafted rookie following the 2015 Draft.

COLLEGE Started 44 of the 46 games he played at ODU as the school transitioned from FCS to FBS affiliation...Ended collegiate career ranked 4th in FBS history with 132 TD passes and ranked 6th with 14,959 yards passing...Ran for 22 TDs in his career...Played in East-West Shrine All-Star Game to cap his career...Player of the Year as well as All-America honors from Associated Press and Walter Camp...As a sophomore, he led the nation with 5,076 yards passing and 44 TD passes along with 11 rushing TDs...Posted 9 games with 300+ yards passing in record-setting sophomore campaign.

PREP Named Old Spice Player of the Year in Georgia as a senior, guiding Collins Hill to state semi-finals...Went on to earn MVP honors in Georgia North-South All-Star game.

U.S. BANK STADIUM SIGNATURE ITEMS

With plenty of space inside the 1.75 million-square foot building, the Vikings turned to local artists to create a collection that will cover otherwise barren walls. Approximately 40 artists were commissioned following a selection process to create hundreds of pieces of art including 350 original pieces of work, 250 photographs and 12,000 square feet of wall graphics. Included in the stadium's art collection are three former players – Matt Blair (photography), Carl Eller (sculpture) and Jim Marshall (drawing).







SHAUN HILL #13

POSITION: QUARTERBACK HEIGHT/WEIGHT: 6-3/230 DOB: 1-9-80 HOMETOWN: PARSONS. KS COLLEGE: MARYLAND ACQUIRED: FA '15 NFL SEASON: 15 VIKINGS SEASON: 6

2016 GP/GS 1/1 Career GP/GS 47/35 (5/1-MIN; 18/16-SF; 15/10-DET; 9/8-STL) Playoffs GP/GS 0/0

- Started a career-high 10 games with Detroit in 2010 for an injured Matthew Stafford, finishing with 2,686 yards and 16 TDs.
- Played under Vikings Offensive Coordinator Norv Turner in San Francisco during the 2006 season.
- Originally joined Vikings as a rookie free agent from 2002-05, being allocated to Amsterdam of NFL Europa for 2003 season and returning to Minnesota in 2015.

OFF THE FIELD Earned Kinesiology degree from Maryland... Works with causes in his hometown through his Shaun Hill PASS (Parsons Area Support System) and the Parsons Community Foundation...Enjoys fishing in his free time... Married to Ashton and the couple has 2 children.

HONORS Earned NFC Offensive Player of the Week (San Francisco vs. St. Louis, 11/16/08)...2011 Detroit Lions Ed Block Courage Award winner.

PRO Returned to Minnesota in 2015, where he began his NFL career as a rookie free agent from 2002-05...Played in the final game of the Metrodome as a member of the Lions (12/29/13)...Started 14 straight games for San Francisco over 2 seasons (2008-09)...Played in NFL Europa as a member of the Amsterdam Admirals in 2003...Teammates with current Vikings Youth Football Manager E.J. Henderson at Maryland (2000-01) and with the Vikings (2003-05).

2016 Was active, but did not play vs. NY Giants (10/3), at Carolina (9/25) and vs. Green Bay (9/18)...Claimed a win in his 1st start as a Viking, completing 18 of 33 passes for 236 yards without committing a turnover, at Tennessee (9/11)...Ran for 8 yards on 2 carries against the Titans.

2015 Returned to Vikings, where he spent the opening 4 seasons of his career, and saw action in 3 games...Most extensive action came against his former Rams teammates, vs. 5t. Louis (11/8), when starter Teddy Bridgewater left game with injury...Helped lead Vikings down the field on game-winning FG drive in OT to give Vikings win over St. Louis...Went 2-of-6 with 15 yards passing in his 21 offensive plays against St. Louis...Came into game vs. Green Bay (11/22) when Bridgewater left for a play due to injury and attempted 1 pass...Sealed win vs. NY Giants (12/27) in victory formation.

2014 Started 8 games, making 9 appearances in his lone season in St. Louis...Finished the season 145-of-229 passing for 1,657 yards, 8 TDs, 7 INTs and an 83.9 passer rating...Named the starting OB for the season opener vs. Minnesota (9/7) in place of injured Sam Bradford, completing 8-of-13 passes for 81 yards before injuring his quad and leaving game for the 2nd half...Started the final 7 games of the regular season, posting 4 games with a 100.0+ passer rating...In his 1st start back, led the Rams to a 22-7 victory over the eventual AFC West Champions vs. Denver (11/16).

2013 Backed up Lions QB Matthew Stafford for the entire season...Saw 2 snaps, taking kneel-downs in the final seconds, in the Lions victory vs. Green Bay (11/28)...Final game as a Lion came in the final game of the Metrodome at Minnesota (12/29). 2012 Played in 1 game for the Lions, leading a come-from-behind win after entering the game in the final 2 minutes...Became the 1st QB in NFL history to throw 2 TDs in the final 18 seconds to either take the lead or send the game to OT at Tennessee (9/23), he connected with Calvin Johnson on a 3-yard score before a 46-yard Hail Mary pass to Titus Young to extend the game...Finished the game 10-of-13 for 172 yards, 2 TDs and a 157.9 passer rating.

2011 Recognized by Lions teammates with Ed Block Courage Award...Saw action late in 2 victories as the Lions backup QB...A member of the Lions 1st playoff team since the 1999 season... Completed 2-of-3 attempts for 33 yards over the course of the 2 contests...Backed up starter Matthew Stafford, who threw for 5,038 yards, at the time the 5th most in NFL history.

2010 Started 10 games for Detroit, replacing injured Stafford, after being traded from San Francisco for a 7th-round pick during the offseason...Threw for a career-best 2,886 yards on 257-0f-416 passing with 16 TDs and 12 INTs...Replaced Stafford in the 3rd quarter of the regular season opener at Chicago (9/12) and started the next 5 games...Involved in a controversial play in the season opener when he threw what was originally a go-ahead TD to Calvin Johnson in the final minute of the game but was later ruled an incomplete pass...Threw for a career-high 335 yards in his 1st game as a starter with the Lions, including a career-long 75-yard TD pass to RB Jahvid Best vs. Philadelphia (9/19)...Notched wins as a starter in back-to-back games to close the regular season...Threw for 300+ yards 3 times during the season.

2009 Started the opening 6 games of the regular season in his final season in San Francisco...Completed 87-of-155 passes for 943 yards, 5 TDs and 2 INTs helping the 49ers to a 3-3 record...Posted his lone 100+ passer rating (104.9) in a win vs. St. Louis (10/4)... Rushed for a career-high 53 yards vs. Atlanta (10/11).

2008 Started the final 8 games of the season for the 49ers, leading the club to a 4-4 record...Saw 1st game action in the 2nd half vs. Seattle (10/26), interim Head Coach Mike Singletary's 1st game...Led the 49ers to a 4-1 record in their final 5 games... Named NFC Offensive Player of the Week after posting a careerbest 142.3 passer rating in his 1st win of the season, vs. St. Louis (11/16), becoming the 1st starting QB in 49ers history to have a perfect passer rating in a half...Recorded his 1st 300+ yard game when he finished 21-of-33 for 303 at Dallas (11/21)...Completed passes to 10 different receivers in win vs. NY Jets (12/7)...Led come-from-behind victory vs. St. Louis (12/21) after completing 10-of-15 passes for 127 yards and 2 TDs in the 4th quarter.

2007 Saw 1st true game action of career after Trent Dilfer suffered a concussion vs. Minnesota (12/9), facing his old teammates...Started for the 1st time in his career when he led the 49ers to victories in back-to-back weeks...Made 1st career start, leading the 49ers to a 20-13 victory over Cincinnati (12/15) and scored 1st career TD when he rushed from 3 yards out for the opening score of the game...Completed 11-of-24 passes in his 2nd start vs. Tampa Bay (12/23), throwing for 123 yards, 3 TDs and 1 INT in his final action of the season.

2006 Served as the 49ers 3rd QB for the entire season...Played under Vikings Offensive Coordinator Norv Turner in his 1st year in San Francisco...Helped tutor former #1 overall pick Alex Smith in his 2nd NFL season...Did not see game action during the season in his 1st campaign in San Francisco.

2005 The Vikings 3rd QB for the entire season in his final year in Minnesota...Backed up Brad Johnson and Daunte Culpepper...Saw 1st career action when he took 2 kneel-downs in the season finale vs. Chicago (1/1/06).

2004 A member of the Vikings squad that advanced to the Divisional round of the playoffs after earning a Wild Card berth... Inactive for all 16 regular season games and both playoff contests...Backed up Culpepper during his All-Pro season.

2003 The Vikings 3rd QB for 15 games and backup for at Atlanta (10/5)...Allocated to NFL Europa where he played for the Amsterdam Admirals...Twice named NFL Europa's Offensive Player of the Week...Led NFL Europa with 2,256 passing yards.

2002 Inactive for all 16 games in his rookie season in the NFL... Joined the Vikings as an undrafted free agent and spent the entire year on the club's active roster.

COLLEGE Helped lead a turnaround in Terrapin football fortunes... Earned 2nd-Team All-Conference while leading Maryland to its 1st Atlantic Coast Conference title since 1985 as a senior in 2001...School finished #10 in the country and made an appearance in the Orange Bowl in his final year...Lettered in final 2 years after transferring from Hutchinson (KS) Community College...Finished 2 seasons at Maryland with 3,158 passing yards and 19 touchdowns...Earned All-Jayhawk Conference honorable mention as a sophomore at Hutchinson CC... All-Jayhawk Conference choice and an honorable mention NJCAA All-American as a freshman.

PREP A 3-year starter at QB and 2-year starter at S at Parsons (KS) HS...2-time 1st-Team All-Southeast Kansas selection...All-State honorable mention as a senior...Lettered in basketball, baseball and track...A 3-time All-State selection in baseball...State qualifier in track as a senior.

HILL'S NFL TOTALS

PASSING

YearGP/GS	Att.	Comp.	Pct.	Yards	Yds/Att	TD	INT	LG	Sk/Yds	Rating
2005 (Min)1/0	0	0	0.0	0	0.0	0	0	0	0/0	0.0
2007 (SF) 3/2	79	54	68.4	501	6.3	5	1	26	6/31	101.1
2008 (SF)9/8	288	181	62.8	2,046	7.1	13	8	48t	23/148	87.5
2009 (SF)6/6	155	87	56.1	843	6.1	5	2	61	18/107	79.6
2010 (Det)11/10	416	257	61.8	2,686	6.5	16	12	75t	17/113	81.3
2011 (Det)2/0	3	2	66.7	33	11.0	0	0	28	0/0	103.5
2012 (Det)1/0	13	10	76.9	172	13.2	2	0	46t	0/0	157.9
2013 (Det)1/0	0	0	0.0	0	0.0	0	0	0	0/0	0.0
2014 (StL)9/8	229	145	63.3	1,657	7.2	8	7	63t	18/116	83.9
2015 (Min)3/0	7	2	28.6	15	2.1	0	0	9	1/11	39.6
2016 (Min)1/1	33	18	54.5	236	7.2	0	0	33	0/0	77.3
Totals 47/35	1,190	738	62.0	8,053	6.8	49	30	75t	83/526	85.2

Record as Starter (regular/playoffs): 16-18: 2-0 in 2007. 5-3 in 2008. 3-3 in 2009. 3-7 in 2010. 3-5 in 2014. 1-0 in 2016.

RUSHING

YearAtt.	Yards	Avg.	LG	TD
2005 (Min)2	-2	-1.0	-1	0
2007 (SF)12	14	1.2	12	1
2008 (SF)24	115	4.8	24	2
2009 (SF)8	70	8.8	22	0
2010 (Det)22	123	5.6	40	0
2011 (Det)1	-1	-1.0	-1	0
2012 (Det)1	-1	-1.0	-1	0
2013 (Det)2	-2	-1.0	-1	0
2014 (St. L) 10	10	1.0	9	1
2015 (Min)4	-5	-1.3	-1	0
2016 (Min)2	8	4.0	9	0
Totals 86	321	3.7	40	4

SINGLE-GAME CAREER HIGHS

Attempts 54..... at Green Bay, 10/3/10

Completions 34..... at Green Bay, 10/3/10

Passing Yards335..... vs. Philadelphia, 9/19/10

Long Pass 75t..... vs. Philadelphia, 9/19/10

Highest QB Rating...... 142.3.... vs. St. Louis, 11/16/08

Rushing Attempts...... 6..... vs. Tampa Bay, 12/23/07

Rushing Yards......53..... vs. Atlanta, 10/11/09; at Green Bay, 10/3/10

Long Rush 40..... at Green Bay, 10/3/10

Rushing TDs1..... 4x, last vs. Oakland, 11/30/14

HILL'S CAREER GAME-BY-GAME (* start	s; scores fo	r games sta	arted only	; game	s with 1	00+ pa	sser rating in	bold)			
2005 MINNESOTA Att.	Comp.	Yards	Pct.	TD	INT	Lg	Sk/Yds	Rating	Rush	Yds	TD

ZUUS MINNESUTA ALL.	comp.	Tarus	PLL.	ID	IIVI	Lg	OK/ TUS	Rating	Rusii	tus	ID	Score
1/2/06@ Chicago0	0	0	0.0	0	0	0	0/0	0.0	2	-2	0	
Totals0	0	0	0.0	0	0	0	0/0	0.0	2	-2	0	
2007 SAN FRANCISCO Att.	Comp.	Yards	Pct.	TD	INT	Lg	Sk/Yds	Rating	Rush	Yds	TD	Score
12/9 Minnesota27	22	181	81.5	1	0	26	2/8	106.9	1	3	0	
12/15 Cincinnati* 28	21	197	75.0	1	0	19	2/16	105.8	5	12	1	W 20-13
12/22Tampa Bay*24	11	123	45.8	3	1	23t	2/7	83.9	6	-1	0	W 21-19
Totals79	54	501	68.4	5	1	26	6/31	101.3	12	14	1	
2008 SAN FRANCISCO Att.	Comp.	Yards	Pct.	TD	INT	Lg	Sk/Yds	Rating	Rush	Yds	TD	Score
10/26 Seattle23	15	173	65.2	1	0	33	2/11	102.3	2	20	0	
11/10 @ Arizona* 40	19	217	47.5	2	2	31t	0/0	60.1	2	12	0	L 24-29
11/16 St. Louis* 20	15	213	75.0	2	0	42	2/14	142.3	3	5	1	W 35-16
11/23 @ Dallas*33	21	303	63.6	2	1	47	4/25	100.9	1	0	0	L 35-22
11/30 @ Buffalo*23	14	161	60.9	1	0	20	3/28	96.5	4	0	0	W 10-3
12/7 NY Jets* 39	28	285	71.8	2	1	31	2/10	98.8	1	8	0	W 24-14
12/14 @ Miami* 46	30	233	65.2	0	0	20	5/27	77.5	3	17	0	L 9-14
12/21@ St. Louis* 34	18	216	52.9	2	3	48t	4/26	52.9	4	45	0	W 17=16
12/28 Washington* 30	21	245	70.0	1	1	29	1/7	91.7	4	8	1	W 27-24
Totals288	181	2,046	62.8	13	8	48t	23/148	87.5	24	115	2	
2009 SAN FRANCISCO Att.	Comp.	Yards	Pct.	TD	INT	Lg	Sk/Yds	Rating	Rush	Yds	TD	Score
2009 SAN FRANCISCO Att. 9/13@ Arizona*	Comp. 18	Yards 209	Pct. 58.1	TD 1	INT O	Lg 50	Sk/Yds 4/27	Rating 89.3	Rush O	Yds O	TD 0	Score W 20-16
						_	-					
9/13 @ Arizona* 31	18	209	58.1	1	0	50	4/27	89.3	0	0	0	W 20-16
9/13@ Arizona*	18 19	209 144	58.1 73.1	1 0	0	50 17	4/27 4/21	89.3 86.1	0	0 17	0	W 20-16 W 23-10
9/13@ Arizona*	18 19 15	209 144 195	58.1 73.1 60.0	1 0 2	0 0 1	50 17 31	4/27 4/21 1/7	89.3 86.1 94.6	0 1 0	0 17 0	0 0 0	W 20-16 W 23-10 L 24-27
9/13@ Arizona*	18 19 15 14	209 144 195 152	58.1 73.1 60.0 58.3	1 0 2 2	0 0 1 0	50 17 31 24t	4/27 4/21 1/7 4/20	89.3 86.1 94.6 104.9	0 1 0 2	0 17 0 -2	0 0 0	W 20-16 W 23-10 L 24-27 W 35-0
9/13@ Arizona*	18 19 15 14	209 144 195 152 198	58.1 73.1 60.0 58.3 39.5	1 0 2 2 0	0 0 1 0	50 17 31 24t 61	4/27 4/21 1/7 4/20 3/19	89.3 86.1 94.6 104.9 45.7	0 1 0 2 4	0 17 0 -2 53	0 0 0 0	W 20-16 W 23-10 L 24-27 W 35-0 L 10-45
9/13@ Arizona*	18 19 15 14 15 6	209 144 195 152 198 45	58.1 73.1 60.0 58.3 39.5 54.5	1 0 2 2 0	0 0 1 0 1	50 17 31 24t 61 18	4/27 4/21 1/7 4/20 3/19 2/13	89.3 86.1 94.6 104.9 45.7 64.6	0 1 0 2 4	0 17 0 -2 53 2	0 0 0 0 0	W 20-16 W 23-10 L 24-27 W 35-0 L 10-45
9/13@ Arizona*	18 19 15 14 15 6	209 144 195 152 198 45 943	58.1 73.1 60.0 58.3 39.5 54.5 56.1	1 0 2 2 0 0 5	0 0 1 0 1 0 2	50 17 31 24t 61 18 61	4/27 4/21 1/7 4/20 3/19 2/13 18/107	89.3 86.1 94.6 104.9 45.7 64.6 79.6	0 1 0 2 4 1	0 17 0 -2 53 2 70	0 0 0 0 0	W 20-16 W 23-10 L 24-27 W 35-0 L 10-45 L 21-24
9/13@ Arizona*	18 19 15 14 15 6 87 Comp.	209 144 195 152 198 45 943 Yards	58.1 73.1 60.0 58.3 39.5 54.5 56.1 Pct.	1 0 2 2 0 0 5 TD	0 0 1 0 1 0 2 INT	50 17 31 24t 61 18 61 Lg	4/27 4/21 1/7 4/20 3/19 2/13 18/107 Sk/Yds	89.3 86.1 94.6 104.9 45.7 64.6 79.6 Rating	0 1 0 2 4 1 8 Rush	0 17 0 -2 53 2 70 Yds	0 0 0 0 0 0	W 20-16 W 23-10 L 24-27 W 35-0 L 10-45 L 21-24
9/13@ Arizona*	18 19 15 14 15 6 87 Comp.	209 144 195 152 198 45 943 Yards 88	58.1 73.1 60.0 58.3 39.5 54.5 56.1 Pct.	1 0 2 2 0 0 5 TD	0 0 1 0 1 0 2 INT 1	50 17 31 24t 61 18 61 Lg 24	4/27 4/21 1/7 4/20 3/19 2/13 18/107 Sk/Yds 1/9	89.3 86.1 94.6 104.9 45.7 64.6 79.6 Rating 38.9	0 1 0 2 4 1 8 Rush	0 17 0 -2 53 2 70 Yds -4	0 0 0 0 0 0 0	W 20-16 W 23-10 L 24-27 W 35-0 L 10-45 L 21-24
9/13@ Arizona*	18 19 15 14 15 6 87 Comp.	209 144 195 152 198 45 943 Yards 88 335	58.1 73.1 60.0 58.3 39.5 54.5 56.1 Pct. 47.4 55.6	1 0 2 2 0 0 5 TD 0 2	0 0 1 0 1 0 2 INT 1 2	50 17 31 24t 61 18 61 Lg 24 75t	4/27 4/21 1/7 4/20 3/19 2/13 18/107 Sk/Yds 1/9 2/6	89.3 86.1 94.6 104.9 45.7 64.6 79.6 Rating 38.9 75.7	0 1 0 2 4 1 8 Rush 3	0 17 0 -2 53 2 70 Yds -4 16	0 0 0 0 0 0 TD 0	W 20-16 W 23-10 L 24-27 W 35-0 L 10-45 L 21-24 Score
9/13@ Arizona*	18 19 15 14 15 6 87 Comp. 9 25	209 144 195 152 198 45 943 Yards 88 335 237	58.1 73.1 60.0 58.3 39.5 54.5 56.1 Pct. 47.4 55.6 67.4	1 0 2 2 0 0 5 TD 0 2 1	0 0 1 0 1 0 2 INT 1 2 2	50 17 31 24t 61 18 61 Lg 24 75t 24	4/27 4/21 1/7 4/20 3/19 2/13 18/107 Sk/Yds 1/9 2/6 1/5	89.3 86.1 94.6 104.9 45.7 64.6 79.6 Rating 38.9 75.7 69.6	0 1 0 2 4 1 8 Rush 3 3	0 17 0 -2 53 2 70 Yds -4 16 4	0 0 0 0 0 0 TD 0	W 20-16 W 23-10 L 24-27 W 35-0 L 10-45 L 21-24 Score L 32-35 L 10-24
9/13@ Arizona*	. 18 19 15 14 15 6 87 Comp. 9 25 29 34 21	209 144 195 152 198 45 943 Yards 88 335 237 331 227	58.1 73.1 60.0 58.3 39.5 54.5 56.1 Pct. 47.4 55.6 67.4 63.0 65.6 60.0	1 0 2 2 0 0 5 TD 0 2 1 2 3 1	0 0 1 0 1 0 2 INT 1 2 2 2 0 0	50 17 31 24t 61 18 61 Lg 24 75t 24 25 29 22	4/27 4/21 1/7 4/20 3/19 2/13 18/107 Sk/Yds 1/9 2/6 1/5 3/23 1/5 0/0	89.3 86.1 94.6 104.9 45.7 64.6 79.6 Rating 38.9 75.7 69.6 77.0 117.6 99.6	0 1 0 2 4 1 8 Rush 3 3 2 4 2	0 17 0 -2 53 2 70 Yds -4 16 4 53 9	0 0 0 0 0 0 0 0 0 0 0	W 20-16 W 23-10 L 24-27 W 35-0 L 10-45 L 21-24 Score L 32-35 L 10-24 L 26-28 W 44-6 L 20-28
9/13@ Arizona*	18 19 15 14 15 6 87 Comp. 9 25 29 34 21 9	209 144 195 152 198 45 943 Yards 88 335 237 331 227 91 323	58.1 73.1 60.0 58.3 39.5 54.5 56.1 Pct. 47.4 55.6 67.4 63.0 65.6 60.0 58.0	1 0 2 2 2 0 0 5 TD 0 2 1 2 3 1 1	0 0 1 0 1 0 2 INT 1 2 2 2 0 0	50 17 31 24t 61 18 61 Lg 24 75t 24 25 29 22	4/27 4/21 1/7 4/20 3/19 2/13 18/107 Sk/Yds 1/9 2/6 1/5 3/23 1/5 0/0 1/9	89.3 86.1 94.6 104.9 45.7 64.6 79.6 Rating 38.9 75.7 69.6 77.0 117.6 99.6 75.7	0 1 0 2 4 1 8 Rush 3 3 2 4 2 0	0 17 0 -2 53 2 70 Yds -4 16 4 53 9 0	0 0 0 0 0 0 0 0 0 0 0 0 0	W 20-16 W 23-10 L 24-27 W 35-0 L 10-45 L 21-24 Score L 32-35 L 10-24 L 26-28 W 44-6 L 20-28 L 12-14
9/13@ Arizona*	18 19 15 14 15 6 87 Comp. 9 25 29 34 21 9 29 32	209 144 195 152 198 45 943 Yards 88 335 237 331 227 91 323 289	58.1 73.1 60.0 58.3 39.5 54.5 56.1 Pct. 47.4 55.6 67.4 63.0 65.6 60.0 58.0 68.1	1 0 2 2 0 0 5 TD 0 2 1 2 3 1 1 2 2	0 0 1 0 1 0 2 INT 1 2 2 2 2 0 0	50 17 31 24t 61 18 61 Lg 24 75t 24 25 29 22 29 58	4/27 4/21 1/7 4/20 3/19 2/13 18/107 Sk/Yds 1/9 2/6 1/5 3/23 1/5 0/0 1/9 3/26	89.3 86.1 94.6 104.9 45.7 64.6 79.6 Rating 38.9 75.7 69.6 77.0 117.6 99.6 75.7	0 1 0 2 4 1 8 8 8 8 8 8 8 4 2 4 2 0 1	0 17 0 -2 53 2 70 Yds -4 16 4 53 9 0	0 0 0 0 0 0 0 0 0 0 0 0 0	W 20-16 W 23-10 L 24-27 W 35-0 L 10-45 L 21-24 Score L 32-35 L 10-24 L 26-28 W 44-6 L 20-28 L 12-14 L 19-35
9/13@ Arizona*	18 19 15 14 15 6 87 Comp. 9 25 29 34 21 9 29 32 27	209 144 195 152 198 45 943 Yards 88 335 237 331 227 91 323 289 285	58.1 73.1 60.0 58.3 39.5 54.5 56.1 Pct. 47.4 55.6 67.4 63.0 65.6 60.0 58.0 68.1 58.7	1 0 2 2 2 0 0 5 TD 0 2 1 2 3 1 1 2 1	0 0 1 0 1 0 2 INT 1 2 2 2 0 0 1 1	50 17 31 24t 61 18 61 Lg 24 75t 24 25 29 22 29 58 34	4/27 4/21 1/7 4/20 3/19 2/13 18/107 5k/Yds 1/9 2/6 1/5 3/23 1/5 0/0 1/9 3/26 2/8	89.3 86.1 94.6 104.9 45.7 64.6 79.6 Rating 38.9 75.7 69.6 77.0 117.6 99.6 75.7 89.8 65.9	0 1 0 2 4 1 8 8 Rush 3 2 4 2 0 1 0 4	0 17 0 -2 53 2 70 Yds -4 16 4 53 9 0 1 0	0 0 0 0 0 0 0 0 0 0 0 0 0 0 0 0 0 0 0	W 20-16 W 23-10 L 24-27 W 35-0 L 10-45 L 21-24 Score L 32-35 L 10-24 L 26-28 W 44-6 L 20-28 L 12-14 L 19-35 L 24-45
9/13@ Arizona*	18 19 15 14 15 6 87 Comp. 9 25 29 34 21 9 29 32 27 14	209 144 195 152 198 45 943 Yards 88 335 237 331 227 91 323 289 285 222	58.1 73.1 60.0 58.3 39.5 54.5 56.1 Pct. 47.4 55.6 67.4 63.0 65.6 60.0 58.0 68.1 58.7 53.8	1 0 2 2 2 0 0 5 5 TD 0 2 1 2 3 1 1 2 2 1 2 2	0 0 1 0 1 0 2 INT 1 2 2 2 0 0 1 1 1 2 2 2 0 0	50 17 31 24t 61 18 61 Lg 24 75t 24 25 29 22 29 58 34 53t	4/27 4/21 1/7 4/20 3/19 2/13 18/107 5k/Yds 1/9 2/6 1/5 3/23 1/5 0/0 1/9 3/26 2/8 2/14	89.3 86.1 94.6 104.9 45.7 64.6 79.6 Rating 38.9 75.7 69.6 77.0 117.6 99.6 75.7 89.8 65.9 108.2	0 1 0 2 4 1 8 Rush 3 3 2 4 2 0 1 0 4 1	0 17 0 -2 53 2 70 Yds -4 16 4 53 9 0	0 0 0 0 0 0 0 0 0 0 0 0 0 0 0 0 0 0 0	W 20-16 W 23-10 L 24-27 W 35-0 L 10-45 L 21-24 Score L 32-35 L 10-24 L 26-28 W 44-6 L 20-28 L 12-14 L 19-35 L 24-45 W 34-27
9/13@ Arizona*	18 19 15 14 15 6 87 Comp. 9 25 29 34 21 9 29 32 27	209 144 195 152 198 45 943 Yards 88 335 237 331 227 91 323 289 285	58.1 73.1 60.0 58.3 39.5 54.5 56.1 Pct. 47.4 55.6 67.4 63.0 65.6 60.0 58.0 68.1 58.7	1 0 2 2 2 0 0 5 TD 0 2 1 2 3 1 1 2 1	0 0 1 0 1 0 2 INT 1 2 2 2 0 0 1 1	50 17 31 24t 61 18 61 Lg 24 75t 24 25 29 22 29 58 34	4/27 4/21 1/7 4/20 3/19 2/13 18/107 5k/Yds 1/9 2/6 1/5 3/23 1/5 0/0 1/9 3/26 2/8	89.3 86.1 94.6 104.9 45.7 64.6 79.6 Rating 38.9 75.7 69.6 77.0 117.6 99.6 75.7 89.8 65.9	0 1 0 2 4 1 8 8 Rush 3 2 4 2 0 1 0 4	0 17 0 -2 53 2 70 Yds -4 16 4 53 9 0 1 0	0 0 0 0 0 0 0 0 0 0 0 0 0 0 0 0 0 0 0	W 20-16 W 23-10 L 24-27 W 35-0 L 10-45 L 21-24 Score L 32-35 L 10-24 L 26-28 W 44-6 L 20-28 L 12-14 L 19-35 L 24-45

Score

2011 DETROIT Att.	Comp.	Yards	Pct.	TD	INT	Lg	Sk/Yds	Rating	Rush	Yds	TD	Score
9/181	1	28	100.0	0	0	28	0/0	118.8	0	0	0	
10/30 @ Denver 2	1	5	50.0	0	0	5	0/0	56.3	1	-1	0	
Totals3	2	33	66.7	0	0	28	0/0	103.5	1	-1	0	
2012 DETROIT Att.	Comp.	Yards	Pct.	TD	INT	Lg	Sk/Yds	Rating	Rush	Yds	TD	Score
9/23 @ Tennessee13	10	170	76.9	2	0	46t	0/0	157.9	1	-1	0	
Totals 13	10	170	76.9	2	0	46t	0/0	157.9	1	-1	0	
2013 DETROIT Att.	Comp.	Yards	Pct.	TD	INT	Lg	Sk/Yds	Rating	Rush	Yds	TD	Score
11/28 vs. Green Bay 0	0	0	0.0	0	0	0	0/0	0.0	2	-2	0	
Totals0	0	0	0.0	0	0	0	0/0	0.0	2	-2	0	
2014 ST.LOUIS Att.	Comp.	Yards	Pct.	TD	INT	Lg	Sk/Yds	Rating	Rush	Yds	TD	Score
9/7 Minnesota* 13	8	81	61.5	0	1	23	1/6	47.3	1	-1	0	L 6-34
11/2 @ San Francisco 0	0	0	0.0	0	0	0	0/0	0.0	0	0	0	
11/16 vs. Denver* 29	20	220	69.0	1	0	63t	3/14	102.7	0	0	0	W 22-7
11/23@ San Diego*35	18	198	51.4	1	2	27	1/7	54.2	1	0	0	L 24-27
11/30 vs. Oakland*22	13	183	59.1	2	0	35t	1/7	116.3	2	1	1	W 52-0
12/7 @ Washington*22	16	213	72.7	2	0	41	4/15	133.3	2	-1	0	W 24-0
12/11 vs. Arizona* 39	20	229	51.3	0	1	38	2/18	58.6	3	11	0	L 6-12
12/21 vs. NY Giants*32	24	290	75.0	2	1	47t	2/9	110.2	1	0	0	L 27-37
12/28@ Seattle*37	26	243	70.3	0	2	20	4/40	65.5	0	0	0	L 6-20
Totals229	145	1,657	63.3	8	7	63t	18/116	83.9	10	10	1	
2015 MINNESOTA Att.	Comp.	Yards	Pct.	TD	INT	Lg	Sk/Yds	Rating	Rush	Yds	TD	Score
11/8 vs. St. Louis 6	2	15	33.3	0	0	9	1/11	42.4	1	-1	0	
				-			0/0	39.6	0	0	0	
11/22 vs. Green Bay 1	0	Ω	0.0	0	Ω	()						
11/22 vs. Green Bay 1 12/27 vs. NY Giants 0	_	-	0.0 0.0	-	0	0			-	-	-	
12/27 vs. NY Giants 0	0	0 0 15	0.0	0	0	0	0/0	0.0	3	-4	0	
,	_	0		-	0				3	-	0	
12/27 vs. NY Giants 0	0	0	0.0	0	0	0	0/0	0.0	3	-4	0	Score
12/27vs. NY Giants 0 Totals	0	0 15	0.0 28.6	0	0	0 9	0/0 1/11	0.0 39.6	3	-4 -5	0	Score W 25-16
12/27vs. NY Giants 0 Totals	0 2 Comp.	0 15 Yards 236	0.0 28.6 Pct.	0 0 TD	0 0	0 9 Lg	0/0 1/11 Sk/Yds	0.0 39.6 Rating	3 4 Rush	-4 -5 Yds	0 0	
12/27vs. NY Giants	Comp. 18 ID NOT P	0 15 Yards 236 LAY	0.0 28.6 Pct.	0 0 TD	0 0	0 9 Lg	0/0 1/11 Sk/Yds	0.0 39.6 Rating	3 4 Rush	-4 -5 Yds	0 0	
12/27vs. NV Giants0 Totals	Comp. 18 ID NOT P	0 15 Yards 236 LAY LAY	0.0 28.6 Pct.	0 0 TD	0 0	0 9 Lg	0/0 1/11 Sk/Yds	0.0 39.6 Rating	3 4 Rush	-4 -5 Yds	0 0	
12/27vs. NY Giants	Comp. 18 ID NOT P	0 15 Yards 236 LAY LAY	0.0 28.6 Pct.	0 0 TD	0 0	0 9 Lg	0/0 1/11 Sk/Yds	0.0 39.6 Rating	3 4 Rush	-4 -5 Yds	0 0	
12/27vs. NY Giants	Comp. 18 ID NOT P	0 15 Yards 236 LAY LAY	0.0 28.6 Pct.	0 0 TD	0 0	0 9 Lg	0/0 1/11 Sk/Yds	0.0 39.6 Rating	3 4 Rush	-4 -5 Yds	0 0	
12/27vs. NY Giants	Comp. 18 ID NOT P	0 15 Yards 236 LAY LAY	0.0 28.6 Pct.	0 0 TD	0 0	0 9 Lg	0/0 1/11 Sk/Yds	0.0 39.6 Rating	3 4 Rush	-4 -5 Yds	0 0	
12/27vs. NY Giants	Comp. 18 ID NOT P	0 15 Yards 236 LAY LAY	0.0 28.6 Pct.	0 0 TD	0 0	0 9 Lg	0/0 1/11 Sk/Yds	0.0 39.6 Rating	3 4 Rush	-4 -5 Yds	0 0	
12/27vs. NY Giants	Comp. 18 ID NOT P	0 15 Yards 236 LAY LAY	0.0 28.6 Pct.	0 0 TD	0 0	0 9 Lg	0/0 1/11 Sk/Yds	0.0 39.6 Rating	3 4 Rush	-4 -5 Yds	0 0	
12/27vs. NY Giants	Comp. 18 ID NOT P	0 15 Yards 236 LAY LAY	0.0 28.6 Pct.	0 0 TD	0 0	0 9 Lg	0/0 1/11 Sk/Yds	0.0 39.6 Rating	3 4 Rush	-4 -5 Yds	0 0	
12/27vs. NY Giants	Comp. 18 ID NOT P	0 15 Yards 236 LAY LAY	0.0 28.6 Pct.	0 0 TD	0 0	0 9 Lg	0/0 1/11 Sk/Yds	0.0 39.6 Rating	3 4 Rush	-4 -5 Yds	0 0	
12/27vs. NY Giants	Comp. 18 ID NOT P	0 15 Yards 236 LAY LAY	0.0 28.6 Pct.	0 0 TD	0 0	0 9 Lg	0/0 1/11 Sk/Yds	0.0 39.6 Rating	3 4 Rush	-4 -5 Yds	0 0	
12/27vs. NV Giants	Comp. 18 ID NOT P	0 15 Yards 236 LAY LAY	0.0 28.6 Pct.	0 0 TD	0 0	0 9 Lg	0/0 1/11 Sk/Yds	0.0 39.6 Rating	3 4 Rush	-4 -5 Yds	0 0	
12/27vs. NY Giants	Comp. 18 ID NOT P	0 15 Yards 236 LAY LAY	0.0 28.6 Pct.	0 0 TD	0 0	0 9 Lg	0/0 1/11 Sk/Yds	0.0 39.6 Rating	3 4 Rush	-4 -5 Yds	0 0	
12/27vs. NY Giants	Comp. 18 ID NOT P	0 15 Yards 236 LAY LAY	0.0 28.6 Pct.	0 0 TD	0 0	0 9 Lg	0/0 1/11 Sk/Yds	0.0 39.6 Rating	3 4 Rush	-4 -5 Yds	0 0	
12/27vs. NY Giants	Comp. 18 ID NOT P	0 15 Yards 236 LAY LAY	0.0 28.6 Pct.	0 0 TD	0 0	0 9 Lg	0/0 1/11 Sk/Yds	0.0 39.6 Rating	3 4 Rush	-4 -5 Yds	0 0	
12/27vs. NY Giants	Comp. 18 ID NOT P	0 15 Yards 236 LAY LAY	0.0 28.6 Pct.	0 0 TD	0 0	0 9 Lg	0/0 1/11 Sk/Yds	0.0 39.6 Rating	3 4 Rush	-4 -5 Yds	0 0	

HILL'S TOUCHDOWNS	
GAME	Play
	5 pass to A. Battle
	17 pass to V. Davis, 3 run
	21 pass to D. Jackson, 5 pass to V. Davis, 23 pass to Gore
	2 pass to J. Hill
	31 pass to J. Morgan, 18 pass to V. Davis
	2 pass to V. Davis, 2 pass to B. Johnson, 1 run
	18 pass to I. Bruce, 9 pass to D. Foster
	12 pass to I. Bruce
	4 pass to F. Gore, 3 pass to B. Johnson
	3 pass to I. Bruce, 48 pass to J. Morgan
	2 run, 9 pass to J. Hill
	3 pass to F. Gore
	5 pass to V. Davis, 20 pass to V. Davis
	13 pass to V. Davis, 24 pass to J. Morgan
	75 pass to J. Best, 19 pass to C. Johnson
	5 pass to T. Scheffler
	23 pass to C. Johnson, 21 pass to C. Johnson
	. 1 pass to C. Johnson, 3 pass to B. Pettigrew, 26 pass to N. Burleson
	14 pass to N. Burleson
	19 pass to C. Johnson
	20 pass to B. Pettigrew, 53 pass to J. Best
	3 pass to C. Johnson, 46 pass to T. Young
	35 pass to T. Mason, 4 pass to C. Harkey, 2 run
	35 pass to J. Cook, 1 pass to J. Cook
	23 pass to L. Kendricks, 47 pass to C. Givens
Total	

SWEET HOME MINNESOTA

Shaun Hill, who enters his 15th NFL season, returned to Minnesota in 2015 after beginning his professional football career with the Vikings as a rookie free agent in 2002. Hill served as a backup during his first Vikings tenure (2002-05) before moving on to San Francisco, Detroit and St. Louis, where he started 34 combined games. Hill was allocated to Amsterdam of NFL Europa for the 2003 season to hone his skills and thrived when given the opportunity to start. In 2015, Hill saw action in 3 games while backing up 3rd-year QB Teddy Bridgewater, including a game-winning FG drive in OT to lift the Vikings over his former team, St. Louis. While undrafted, Hill's work ethic and ability to adjust have helped him outlast the QBS drafted in 2002.

QBs DRAFTED IN 2002	
PLAYER, COLLEGE	.TEAM, ROUND, SELECTION
David Carr, Fresno State	Houston, 1, #1
Joey Harrington, Oregon	
Patrick Ramsey, Tulane	
Josh McCown, Sam Houston State	
David Garrard, East Carolina	Jacksonville, 4, #108
Randy Fasani, Stanford	Carolina, 5, #137
Kurt Kittner, Illinois	Atlanta, 5, #158
Brandon Doman, Brigham Young	San Francisco, 5, #163
Craig Nall, Northwestern State	Green Bay, 5, #164
J.T. O'Sullivan, California-Davis	New Orelans, 6, #186
Seth Burford, Cal Poly-SLO	San Diego, 7, #216
Jeff Kelly, Southern Mississippi	Seattle, 7, #232
Ronald Curry, North Carolina	Oakland, 7, #235
Wes Pate, Stephen F. Austin	Baltimore, 7, #236





RONNIE HILLMAN #33

POSITION: RUNNING BACK HEIGHT/WEIGHT: 5-9/195 DOB: 9/14/91 HOMETOWN: LA HARBA, CA COLLEGE: SAN DIEGO STATE ACQUIRED: FA '16 NFL SEASON: 5 VIKINGS SEASON: 1

2016 GP/GS 0/0 Career GP/GS 48/14 Playoffs GP/GS 2/0

- Received AFC Offensive Player of the Week after rushing for a career-high 117 yards San Diego (1/3/16).
- Set a Broncos' postseason rookie record by carrying the ball 22 times in the AFC Divisional Playoff Game vs. Baltimore (1/12/13).

OFF THE FIELD Studied social science at San Diego State... Played on a youth football team in Los Angeles coached by rapper Snoop Dogg.

PRO Has appeared in 48 games (14 starts), totaling 1.845 yards and 12 TDs on 453 carries (4.1 average)...Registered career highs in all rushing categories in 2015: 207 rushes for 863 yards (4.2 average) and 7 TDs, including a 72-yard career-long gain... Posted 434 yards and 3 TDs, adding 21 receptions for 139 yards, in 8 games (4 starts) in 2014...Recorded a Broncos postseason rookie-record 22 carries for 83 yards in Denver's AFC Divisional Playoff Game vs. Baltimore (1/12/13)...Selected in the 3rd round (67th overall) by Denver in the 2012 NFL Draft.

Honors Earned **AFC Offensive Player of the Week** after rushing for a career-best 117 yards San Diego (1/3/16).

2016 Was inactive vs. NY Giants (10/3) and at Carolina (9/25)...Signed with Minnesota on 9/21 after being released by Denver on 9/3.

2015 Set career highs in games played (16), starts (10), carries (207), rushing yards (863), rushing average (4.2), rushing TDs (7), 100-yard rushing games (4) and receptions (24)...Saw action in all 3 of Denver's playoff games (2 starts), posting 32 carries for 54 yards...Named AFC Offensive Player of the Week after tallying his 4th 100-yard rushing output of the season – a 117-yard, 1-TD effort – vs. San Diego (1/3)...Posted 21 carries for 102 yards (4.2 avg.) at Chicago (11/22)...Scored on a pair of first half runs vs. Green Bay (11/1)...Totaled a career-high 111 yards on 20 carriers (5.6 avg.) at Cleveland (10/18)...Totaled 11 carries for 103 yards (9.4 average) with a career-long 72-yard TD – 4th longest scoring run in team history – vs. Minnesota (10/4).

2014 Rushed 106 times for 434 yards (4.1 average) with 3 TDs, adding 21 receptions for 139 yards (5.6 average) and 1 TDs..Returned for Denver's final regular-season game (missed games 10-15 with a foot injury) and totaled 56 rushing yards on 15 carries (3.7 average) vs. Oakland (12/28)..Rushed for 109 yards on 20 carries (5.5 average) vs. San Diego (10/23)...Notched his first career multiple-TD game with 2 rushing scores on Sunday Night Football vs. San Francisco (10/19)...Became just the 4th player in team history to reach the century mark in his 1st NFL start when he rushed for a then-career-high 100 yards on 24 carries (4.2 average) at New York Jets (10/12).

2013 Totaled 55 carries for 218 yards (4.0 average)...Posted 4 catches for 42 yards at Dallas (10/6)...Averaged 7.3 yards per carry, rushing 9 times for a game-high 66 yards on Monday Night Football vs. Oakland (9/23).

2012 Finished 3rd on the team with 330 rushing yards and 1 TD on 85 carries...Relieved injured starter Knowshon Moreno in Denver's AFC Divisional Playoff Game vs. Baltimore (1/12) and totaled 83 yards on 22 carries (3.8 average) to mark the most attempts by a Broncos rookie in postseason history...Ran the ball a team-high 12 times for 59 yards vs. San Diego (1/18)... Scored his 1st career TD on a 5-yard run at Carolina (1/17)... Set career marks with 14 carries for 86 yards (6.1 average) and a long of 31 vs. New Orleans (10/28)...Made his NFL debut, registering two carries for seven yards and one catch for one yard vs. Houston (9/23).

COLLEGE Compiled 15 100-yard rushing games and 3 200-yard outputs, while scoring 36 rushing touchdowns...Named first-team All-Mountain West Conference as a redshirt sophomore in 2011 after rushing for a career-high 1,711 yards and 19 TDs on 311 carries (5.5 average) and earning MWC Player of the Week honors on 3 occasions...Ranked 4th in the NCAA in rushing (131.6 ypg) and ninth in scoring (9.2 ppg) in 2011...Selected as the MWC Freshman of the Year in 2010 after totaling 262 carries for 1,532 yards (5.8 avg.) with 17 TDs.

PREP Attended La Habra (CA), where he led his team to the 2008 CIF Southern Section Southwest Division title after rushing for 1,251 yards and 14 TDs on just 97 carries (12.9 average) as a senior...Accounted for 2,104 all-purpose yards and 27 total TDs to earn first-team all-county honors from the Orange County Register...Also selected as the Freeway League MVP... Earned Southeast Division Offensive Player of the Year honors following his junior season in which he amassed 1,615 yards and 20 TDs rushing.

HILLMAN'S NFL TOTALS

		RU	SHING				RE	CEIVING		
YearGP/GS	No.	Yds.	Avg.	Lg	TD	No	Yds	Avg	Lg	TD
2012 (Den) 14/0	85	330	3.9	31	1	10	62	6.2	29	0
2012 (Den)1/0	22	83	3.8	11	0	3	20	6.7	11	0
2013 (Den) 10/0	55	218	4	19	1	12	119	9.9	19	0
2014 (Den)8/4	106	434	4.1	37t	3	21	139	6.6	16	1
2014 (Den)1/0	2	8	4	10	0	0	0	0	0	0
2015 (Den)10/10	207	863	4.2	72t	7	24	111	4.6	14	0
2015 (Den) 3/2	32	54	1.7	9	0	1	7	7	7	0
2016 (Min)0/0	0	0	0.0	0	0	0	0	0.0	0	0
Total48/14	453	1845	4.1	72t	12	67	431	6.4	29	1
Playoffs5/2	56	145	2.6	11	0	4	27	6.8	11	0

SINGLE-GAME CAREER HIGHS

Rushing Attempts	24 at New York Jets, 10/12/14
Rushing Yards	117 vs. San Diego, 1/3/16
Rushing TDs	2 vs. San Francisco, 10/19/14; vs. Green Bay, 11/1/15
Long Rush	72t vs. Minnesota, 10/4/15
Receptions	7 at New England, 11/2/14; vs. Oakland, 12/13/15
Receiving Yards	47 at New England, 11/2/14
Receiving TDs	1 at New England, 11/2/14
Long Reception	29 vs. Oakland, 9/30/12

HILLMAN'S TOUCHDOWNS	
GAME	PLAY
at Carolina, 11/11/12	5 run
vs. Oakland, 9/23/13	1 run
vs. San Francisco, 10/19/14	37 run, 1 run
at New England, 11/2/14	
at Detroit, 9/27/15	1 run
vs. Minnesota, 10/4/15	72 run
vs. Green Bay, 11/1/15	1 run, 15 run
vs. Kansas City, 11/15/15	1 run
vs. New England, 11/29/15	
vs. San Diego, 1/3/16	
Total	13 (12 run, 1 pass)

HILLMAN'S 100-YARD GAMES	
GAME	RUSHES-YDS-TDs
at New York Jets, 10/12/14	24-100-0
vs. San Diego, 10/23/14	
vs. Minnesota, 10/4/15	11-103-1
at Cleveland, 10/18/15	20-111-0
at Chicago, 11/22/15	
vs. San Diego, 1/3/16	15-117-1



DANIELLE HUNTER #99

POSITION: DEFENSIVE END HEIGHT/WEIGHT: 6-5/252 DOB: 10-29-94 HOMETOWN: KATY. TX COLLEGE: LSU
ACQUIRED: D3 (#88) '15
NFL SEASON: 2
VIKINGS SEASON: 2

2016 GP/GS 4/0 Career GP/GS 18/1 Playoffs GP/GS 1/0

- 1/0
- Ranked 2nd in the NFL among 2015 rookies with 6.0 sacks.
- · Born in Jamaica, moved to the United States at age 8.

Earned spot on PFWA All-Rookie team in 2015.

OFF THE FIELD Name is pronounced Duh-neal...Parents are of Jamaican descent; the family moved to the United States when Danielle was 8 years old...Majored in sports administration at LSU...Enjoys flying his Inspire I drone...During 2016 NFL Draft, he announced the Vikings 4th-round pick, Willie Beavers from Western Michigan, during a community event at Mall of America...Enjoys motor sports and is a Mopar enthusiast.

HONORS Named to 2015 PFWA All-Rookie team.

PRO Scored his 1st-career TD on a 24-yard fumble recovery at Tennessee (9/11/16), pairing with LB Eric Kendricks (77-yard INT-TD) to mark the 6th time in team history TDs were scored by INT and fumble returns in a single game...Gained playing time late in his rookie campaign, posting 3.5 sacks in the final 4 regular season games...Selected to Pro Football Writers of America All-Rookie team in 2015...Was the youngest player in the NFL in 2015, born 10/29/94, celebrating his 21st birthday 3 days before notching his 1st career full sack at Chicago (11/1) against Jay Cutler...The 3rd of 3 defensive players drafted by the Vikings was DT Henny Thomas in 3rd round (#72) of 1987 draft, the beginning of a standout career... Played 5 seasons of football, 2 as a prep and 3 in college, before being selected in the NFL...Drafted in 3rd round (#88) in 2015...

2016 Tallied 2 solo stops vs. NY Giants (10/3)...Posted 5 tackles (1 solo), 1.0 TFL, 1.0 sack and 4 QBHs at Carolina (9/25)...
Dropped QB Cam Newton in the Panthers end zone for the Vikings' 1st safety since 12/4/2011 (Jared Allen vs. Denver) and the 1st on the road since 10/5/03 (at Atlanta)... Became the 2nd player in team history (Jared Allen, 2009) to produce a safety (Week 3) and return a fumble for a TD (Week 1) in the same season...Recorded 4 tackles (3 solo), including 1TFL and 1 sack, 2 QBHs and 1 FF vs. Green Bay (9/18)...Scored his 1st-career TD on a 24-yard fumble recovery at Tennessee (9/11)...Paired with LB Eric Kendricks (77-yard INT-TD) to mark the 6th time in team

history TDs were scored by INT and fumble returns in a single game...Also recorded 4 tackles (3 solo), 1 sack, 1 TFL and 5 QBHs against the Titans.

2015 Continued to develop throughout his rookie season, playing his best in the final month of the season...Earned spot on PFWA All-Rookie team...Was 1 of 7 Vikings rookies to start during the season...Ranked 2nd in the NFL for sacks by a rookie with 6.0, trailing only Washington LB Preston Smith...Started 1st career game vs. Kansas City (10/18) and notched 1st shared sack of his career, teaming with Sharrif Floyd to sack Alex Smith...Had season-best 6 tackles and 1.5 sacks vs. Chicago (12/20)...Had 3-game streak late in the regular season when he had a sack in each contest- at Arizona (12/10), vs. Chicago (12/20) and vs. NY Giants (12/27)...Played in 1st career playoff game vs. Seattle (1/10/16), notching 4 tackles in Wild Card Playoff game...Was inactive for a pair of games- vs. Detroit (9/20) and vs. San Diego (9/27).

COLLEGE Full-time starter for the Tigers as a sophomore and junior...Played in 38 games with 23 starts, capping his career with 23 consecutive starts...Had 4.5 sacks and 21.0 tackles for loss in his career along with 142 tackles...Started all 13 games as a junior...Scored lone career TD vs. Mississippi State when he picked up a QB Dak Prescott fumble and rumbled 25 yards for the score on the 1st play of the 2nd half...Led LSU with 13.0 tackles for loss and ranked 10th in the SEC...Keyed Tigers defense that led the SEC with 316.8 yards allowed, 164.2 passing vards allowed and ranked #2 in the conference in points allowed at 17.5 points per game...Notched career-best 12 tackles against Auburn...Helped in upset win over #3 Ole Miss with 9 tackles and 2 tackles for loss in the 10-7 victory... Capped college career with 9 tackles against Notre Dame in Music City Bowl...Started 10 of the 13 games he played as a sophomore...Earned 1st start in 4th game of sophomore season against Auburn and never let go of the job...In 1st career start. had 8 tackles against eventual National Champion runner-up Auburn...Had 4 tackles and a sack in Outback Bowl win over lowa...Saw action in 12 games as a freshman...Played primarily on special teams as a freshman.

PREP Ranked as a 4-star recruit at Morton Ranch High in Katy, TX...Helped school earn 1st Class 5A state playoff appearance... Played DE and TE.

HUNTER'S NFL TOTALS

	Tackles	i								Special
YearGP/GS	Solo	Asst.	Total	Sacks	INTs	PBU	TFL	QBH	FF/FR	Teams
2015 (Min)14/1	24	10	34	6.0	0	1	10.0	25	1/0	5
Playoffs 1/0	2	2	4	0.0	0	0	0.0	8	0/0	0
2016 (Min)4/0	9	6	15	3.0	0	0	3.0	11	1/1	1
Total18/1	33	16	49	9.0	0	1	13.0	36	2/1	6
Playoffs1/0	2	2	4	0.0	0	0	0.0	8	0/0	0

SINGLE-GAME CAREER HIGHS

Tackles 6 vs. Chicago, 12/20/15	
Solo Tackles5 vs. Chicago, 12/20/15	
Sacks 1.5 vs. Chicago, 12/20/15	
Tackles For Loss 2.0 vs. Chicago, 12/20/15	
Forced Fumble12x, last vs. vs. Green Bay 9/18	/16
Fumble Recovery1 at Tennessee, 9/11/16	
QB Hurries7 vs. NY Giants, 12/27/15	

HUNTER'S SACKS		
GAME	QB	SACK
vs. Kansas City, 10/18/15		
@ Chicago, 11/1/15	Jay Cutler	1.0
@ Oakland, 11/15/15	Derek Carr	1.0
@ Arizona, 12/10/15	Carson Palmer	1.0
vs. Chicago, 12/20/15	Jay Cutler	1.5
vs. NY Giants, 12/27/15	Eli Manning	1.0
at Tennessee, 9/11/16	Marcus Mariota	1.0
vs. Green Bay, 9/18/16	Aaron Rodgers	1.0
at Carolina, 9/25/16	Cam Newton	1.0
Total		7.0



CHARLES JOHNSON #12

POSITION: WIDE RECEIVER HEIGHT/WEIGHT: 6-2/217 DOB: 2-27-89 HOMETOWN: ERLANGER, KY COLLEGE: GRAND VALLEY STATE ACQUIRED: PS (CLE) '14 NFL SEASON: 4 VIKINGS SEASON: 3

- Played part of 2013 season under Offensive Coordinator Norv Turner and Quarterbacks Coach Scott Turner in Cleveland.
- Emerged late in the season for the Vikings in 2014, leading primary receivers with 15.3 yards per catch.
- Had 1st career 100-yard game in the OT victory vs. NY Jets (12/7/14).

OFF THE FIELD Earned degree in biology in December 2012...
Active with youth outreach programs...Aspires to a coaching career after his playing days are over...Brother played WR at Kentucky...Enjoys traveling in his free time and is trying to learn guitar...Helped Vikings honor the small Minnesota town of Caledonia and their CHS Warriors as the top football town in the state after another state title in 2015...Visited fans during the 2015 Minnesota State Fair.

PRO Led the Vikings WRs with a 15.3 yard-per-catch average during the 2014 season...Caught his 1st career TD pass on a 22-yard pass from rookie QB Teddy Bridgewater against the team that drafted him - vs. Green Bay (11/23/14)...Originally drafted by the Green Bay Packers in the 7th round (#216 overall) in the 2013 NFL Draft...Went through training camp and the preseason with the Packers before being signed to their practice squad on 9/2/13...Signed to the Cleveland Browns active roster 10/12/13...Placed on Cleveland's reserve/non-football injury list on 10/16/13...Spent the 2014 preseason with Cleveland before being signed to the Vikings active roster on 9/20/14.

2016 Totaled 70 yards on 2 receptions (35.0 average), including a 40-yard grab that set up a Jerick McKinnon 4-yard TD rush on the next play, vs. NY Giants (10/3)...Gained 15 yards on 2 catches vs. Green Bay (9/18)...Secured 1 reception for 5 yards at Tennessee (9/11).

2015 Saw action in 11 games with 4 starts...Had a long of 35 on key drive at Chicago (11/1)...Started season opener at San Francisco (9/14)...Had season-high 3 catches vs. Detroit (9/20) in Vikings 1st win of the season...Had 3-game stretch with a catch of 20+ yards at Detroit (10/25), at Chicago (11/1) and vs. 5t. Louis (11/8) with a 21-yarder, 35-yarder and 25-yarder, respectively...Was inactive for final 3 games of the season and Wild Card Playoff game vs. Seattle (1/10/16).

2014 Had breakout 1st season on the field after spending the entire 2013 season on practice squads (Green Bay and Cleveland) and reserve/non-football injury list (Cleveland)... Signed by the Vikings to the 53-man roster off Cleveland's practice squad on 9/20 and was inactive on game day for opening 2 contests... Appeared in 1st career NFL game against the team that drafted him at Green Bay (10/2)... Started 6 games, appearing in 11 during 1st season seeing the field... Caught 1st career TD in 1st start vs. Green Bay (11/23)... Had lone career 100-yard game in Vikings OT victory vs. NY jets (12/7), ending day with 103 yards on 4 catches with a career-long 56-yard TD from Bridgewater.

2013 Drafted in the 7th round of the 2013 NFL Draft by the Green Bay Packers...Spent the preseason with the Packers before being signed to the practice squdad on 9/2/13...Signed to Cleveland's 53-man roster on 10/12/13 4 days before being placed on reserve/non-football injury.

COLLEGE Earned 2nd-Team All-American honors in his 2nd and final season at Grand Valley State (MI)...Caught 128 passes for 2,229 yards and 31 TDs during time at Grand Valley State... Spent 2007 season at Eastern Kentucky...Spent a season playing at Antelope Valley College (2008) before sitting out of football in 2009.

PREP Attended Lloyd Memorial High in Elsmere, KY... Standout in 3 sports- football, basketball and track...Earned All-State honors in football...Placed 3rd and 4th, respectively, at state track meet as a senior in the 200m and 100m sprints.



JOHNSON'S NFL TOTALS

		REC	EIVING		
YearGP/GS	No.	Yds.	Avg.	Lg	TD
2014 (Min) 11/6	31	475	15.3	56t	2
2015 (Min)11/4	9	127	14.1	35	0
2016 (Min)4/2	5	90	18.0	40	0
Total26/12	45	692	15.4	56t	2

SINGLE-GAME CAREER HIGHS

Receptions	6 vs.	Chicago, 11/16/14
Receiving Yards	103 vs.	NY Jets, 12/7/14
Long Reception	56t vs.	NY Jets, 12/7/14

Touchdown1..... 1..... vs. Green Bay, 11/23/14; vs. NY Jets, 12/7/14

JOHNSON'S TOUCHDOWNS
GamePlay
vs. Green Bay, 11/23/14 22 pass from Bridgewater
vs. NY Jets, 12/7/1456 pass from Bridgewater
Total2 (2 receiving)

JOHNSON'S 100 YARD GAME	
GameYds/Rec	/TD
vs. NY Jets, 12/7/14103/	4/1

JOHNSOI	N'S CAREER GAME-BY-GAME (*-si	tarts)				2015	MINNESOTA No.	Yards	Avg.	Long	TD
2014	MINNESOTA No.	Yards	Avg.	Long	TD	9/14	@ San Francisco* 2	27	13.5	18	0
9/7	@ St. LouisNO	T WITH	TEAM			9/20	vs. Detroit* 3	20	3.3	4	0
9/14	vs. New England NO	T WITH	TEAM			9/27	vs. San Diego*1	9	9.0	9	0
9/21	@ New Orleans IN.	ACTIVE				10/4	@ Denver IN	ACTIVE			
9/28	vs. Atlanta IN.	ACTIVE				10/18	vs. Kansas City IN	ACTIVE			
10/2	@ Green Bay1	7	7.0	7	0	10/25	@ Detroit1	21	21.0	21	0
10/12	vs. Detroit2	22	11.0	15	0	11/1	@ Chicago1	35	35.0	35	0
10/19	@ Buffalo IN.	ACTIVE				11/8	vs. St. Louis1	25	25.0	25	0
10/26	@ Tampa Bay2	18	9.0	12	0	11/15	@ Oakland0	0	0.0	0	0
11/2	vs. Washington1	13	13.0	13	0	11/22	vs. Green Bay0	0	0.0	0	0
11/16	@ Chicago6	87	14.5	24	0	11/29	@ Atlanta0	0	0.0	0	0
11/23	vs. Green Bay* 3	52	17.3	22	1	12/6	vs. Seattle*0	0	0.0	0	0
11/30	vs. Carolina*2	41	20.5	24	0	12/10	@ Arizona0	0	0.0	0	0
12/7	vs. NY Jets*4	103	25.8	56t	1	12/20	vs. Chicago IN	ACTIVE			
12/14	@ Detroit*5	72	14.4	40	0	12/27	vs. NY Giants IN	ACTIVE			
12/21	@ Miami*3	38	12.7	25	0	1/3/16	@ Green Bay IN	ACTIVE			
12/28	vs. Chicago*2	22	11.0	18	0	Totals	GP/GS: 11/49	127	14.1	35	0
Totals	GP/GS: 11/631	475	15.3	56t	2	PLAY0	FFS				
						1/10/16	vs. Seattle IN	ACTIVE			

U.S. BANK STADIUM SIGNATURE ITEMS

Minnesota's largest public works project kept most of the work confined within the state's border. During the duration of the 31-month construction period, more than 300 Minnesota businesses contributed to U.S. Bank Stadium construction with approximately 90% of the construction dollars, or more than \$700 million going back to Minnesotans. Mortenson Construction, based out of Golden Valley, Minn., built the stadium that broke ground on December 3, 2013.



2045 141111155551				
2016 MINNESOTA No.	Yards	Avg.	Long	TD
9/11 @ Tennessee*1	5	5.0	5	0
9/18vs. Green Bay*2	15	7.5	10	0
9/25 @ Carolina 0	0	0.0	0	0
10/3 vs. NY Giants2	70	35.0	40	0
10/9 vs. Houston				
10/23@ Philadelphia				
10/31 @ Chicago				
11/6 vs. Detroit				
11/13@ Washington				
11/20 vs. Arizona				
11/24 @ Detroit				
12/1vs. Dallas				
12/11@ Jacksonville				
12/18 vs. Indianapolis				
12/24@ Green Bay				
1/1/17 vs. Chicago				
Totals (GP/GS: 4/2)5	90	35.0	40	0



TOBY JOHNSON #69

POSITION: DEFENSIVE TACKLE
HEIGHT/WEIGHT: 6-4/325

DOB: 9-1-91

HOMETOWN: COLLEGE PARK, GA

COLLEGE: GEORGIA ACQUIRED: PS '15 NFL SEASON: 1 VIKINGS SEASON: 1

2016 GP/GS

Career GP/GS 0/0 Playoffs GP/GS

Spent 1st week as a Viking on the practice squad for the placeff games is Coattle.

playoff game vs. Seattle.

• Teammates at Hutchinson Community College with Vikings

WR Cordarrelle Patterson.

OFF THE FIELD Majored in sociology at Georgia and is 1 class away from his degree...Hopes to pursue a career in criminal justice following football...Born in Moorhead, MS and moved to College Park, GA as a youngster...Played drums in his church.

PRO Joined Vikings for playoff week on practice squad, signing with club on 1/6/16...Spent time on practice squad with 3 teams during his rookie season: Jacksonville, Chicago and Minnesota...Originally signed with Tennessee as a rookie free agent, spending training camp and preseason with the Titans.

2016 Joined the Vikings practice squad on 9/4.

2015 Finished season on Vikings practice squad during playoff week vs. Seattle, joining club on 1/6/16...Vikings were the 3rd team he was part of practice squad with during his rookie campaign...Spent 1 week with Chicago practice squad during Week 16 of NFL season, signing on 12/15 and released on 12/22...Signed to Jacksonville practice squad for opening week of season, added to Jaguars roster on 9/7 and released on 9/15... Originally signed by Tennessee as a rookie free agent following the 2015 Draft, going through preseason and training camp with Titans before his release on 9/1.

COLLEGE Saw action in 23 career games in his 2 seasons at UCA...Played for 2 seasons at Georgia after transferring from Hutchinson CC...Made 34 tackles and 5 TFLs at Georgia...Piled up 87 tackles, 17 TFLs, 5.0 sacks, 9 PBUs, 1 FF, 1 FR and blocked 2 kicks during his junior college career at Hutchinson.

PREP Attended Banneker High in suburban Atlanta...Earned All-State honors as a TE and All-Region recognition as a DE... Standout in basketball and football.



TOM JOHNSON #92

POSITION: DEFENSIVE TACKLE HEIGHT/WEIGHT: 6-3/288 DOB: 8-30-84 HOMETOWN: MOSS POINT, MS COLLEGE: SOUTHERN MISSISSIPPI ACQUIRED: FA '14 NFL SEASON: 6 VIKINGS SEASON: 3

2016 GP/GS 4/0 Career GP/GS 76/10 (40/0-NO; 36/10-MIN) Playoffs GP/GS 5/0 (1/0-MIN; 4/0-NO)

- Played in NFL Europa, Arena Football League and Canadian Football League before landing a roster spot in 2011 with New Orleans. 5 seasons after his rookie season in 2006.
- Started career-high 8 games in 2015 for the Vikings, with all 10 career starts coming as a Viking in the past 2 seasons.
- Ranked 5th among NFC DTs with 6.5 sacks on the 2014 season, his career high in sacks for his career.

OFF THE FIELD Majored in coaching and sport administration...Aspires to a career in real estate when his football playing days are over...Has started a non-profit in his hometown of Moss Point, MS that promotes youth education...Has a daughter, Autumn Celeste Johnson...Father works as an electrician in the local shipyards in Mississippi.

PRO Ranked 6th in the NFL among interior linemen from 2014-15 with 12.0 sacks, the highest total by an undrafted DT in that span...Played in 5th career playoff game when Vikings hosted Seattle in Wild Card matchup (1/10/16)...Has found a home on the Vikings line, notching best 2 seasons (2014-15) of his career in Minnesota...Re-signed with the Vikings during the 2015 offseason...Signed with the Vikings as a free agent in 2014 and had a career year, recording 6.5 sacks after entering the season with 5.0 sacks in 40 previous career games...Career took a winding path before finally earning a roster spot with New Orleans, playing in NFL Europa, the Arena Football League and Canadian Football League from 2007-10...Notched his 1st NFL sack against the Vikings in 2011...Originally entered NFL as a rookie free agent with Indianapolis in 2006, the same year Chad Greenway was a 1st-round pick by the Vikings, but did not see action in an NFL regular season game until 2011.

2016 Recorded 2 tackles, 1 TFL and 1 QBH vs. NY Giants (10/3)...Posted 3 tackles (all solo) and his 1st career iNT, becoming the 11th Vikings DT to notch a pick and the 1st since Kevin Williams (9/15/13 at Chi.), at Carolina (9/25)...Compiled 5 tackles (2 solo), including 2 TFL and 11 sack, and 7 QBHs vs. Green Bay (9/18)...Registered 3 QBHs at Tennessee (9/11).

2015 Started career-high 8 games and played in all 16 along with Wild Card Playoff game...Helped Vikings claim NFC North title, winning the crown in the regular season finale at Green Bay (1/3/16), snapping the Packers' 4-year streak...Notched 5.5 sacks on the season, trailing only his career-high 6.5 set in his 2014 Vikings debut...Started 8 games at DT when Sharrif Floyd would shift to NT in place of injured Linval Joseph...Posted 1st career multi-sack game vs. NY Giants (12/27) when he caught Eli Manning twice...Had career-high 7 tackles vs. St. Louis (11/8), helping hold rookie phenom Todd Gurley in check during Vikinso OT victory.

2014 Had a breakout season as a reserve with the Vikings after signing as a free agent with the club during the 2014 offseason...Had streak of 4 straight weeks with at least 0.5 sack in a game- vs. Detroit (10/12), at Buffalo (10/19), at Tampa Bay (10/26) and vs. Washington (11/2)...Ranked 5th in NFC for sacks by a DT with 6.5...Started 1st career game against his old teammates at New Orleans (9/21) and later started at Detroit (12/14)...Recorded 6.5 sacks in 16 appearances after entering the season with 5.0 sacks in 40 career games in his 1st 3 seasons...Played a key role in the Vikings defensive transformation, the most improved defense in the NFL in 2014...Started the season with a strip-sack and 2 tackles in opener at St. Louis (9/7)...Notched career-high 5 tackles vs. Carolina (11/30).

2013 Played in 12 games as Saints went 11-5 and earned Wild Card berth in the playoffs...Saw action in Wild Card

Playoff win at Philadelphia (1/4/14) and Divisional Game loss to eventual Super Bowl champions Seattle (1/11/14)... Had season-high 4 tackles at Seattle (12/4)...Had a pair of games with a sack- at New England (10/13) and vs. Dallas (11/10).

2012 Had career-high 33 tackles during the season and 2.0 sacks...Had season-high 4 tackles vs. Carolina (12/30)... Notched sacks at Oakland (11/18) and at Dallas (12/23).

2011 Made debut on an NFL regular-season roster for Saints club that went 13-3 and advanced to the NFC Divisional Playoffs...Played in both New Orleans playoff games, a win over Detroit in Wild Card round and loss at San Francisco in Divisional Round...Posted 1st career sack when he caught Christian Ponder at Minnesota (12/18).

2010 Played for Calgary in CFL...Helped Stampeders go 13-5 in regular season before losing in West Final to Saskatchewan... Had 4.0 sacks and 39 tackles.

2009 Saw action in 6 games for Calgary in his CFL debut season, starting all 6 games...Notched 3.0 sacks and 13 tackles... Club advanced to West Final before losing to Saskatchewan.

2008 Played in the Arena Football League with Philadelphia Soul and Grand Rapids Rampage.

2007 Allocated by Colts to NFL Europa's Cologne Centurions... Notched 2.5 sacks...Returned to the United States to go to training camp with Colts...Released on 8/28 in roster cutdown.

2006 Joined Colts as a rookie free agent on 5/9 and waived following preseason on 9/3...Was out of football for rest of 2006 season.

COLLEGE Played final 2 seasons with 12 starts at Southern Miss after transferring from Gulf Coast CC...Named 2nd-Team All-Conference USA as a senior at Southern Miss...Helped Golden Eagles to consecutive 7-5 seasons in 2004 and 2005, capping each season with victory in New Orleans Bowl, over North Texas and Arkansas State respectively...In 1st career game with Southern Miss, helped upset Nebraska in Lincoln 21-17 in 2004 season opener...Notched 54 tackles as a senior... Earned 2nd-Team NJCAA All-America honors in 2003 at Gulf Coast CC and was team's Defensive Line MVP both seasons

PREP Helped Moss Point (MS) High to Class 5A state title in 2000...Played football as a junior and senior, earning All-State and All-Coast honors as a senior...Invited to play in Mississippi state all-star game...Did not play football until junior year.

SUPERIOR INTERIOR

Vikings DT Tom Johnson has enjoyed the top 2 seasons of his career since Joining the Vikings and helped the club rebuild the defense in the sound, disciplined image Head Coach Mike Zimmer wants. The team climbed to #13 in total defense and #5 in scoring defense, allowing 18.9 points per game. Johnson has not missed a game with the Vikings and has started 10 times. He tied for 6th among DTs with 12.0 sacks from 2014-15.

2014-15 NFL SACKS BY DTs

PLAYER, TEAM	SACKS
Aaron Donald, St. Louis	20.0
Gerald McCoy, Tampa Bay	17.0
Kawaan Short, Carolina	14.5
Ndamukong Suh, Detroit/Miami	14.5
Geno Atkins, Cincinnati	
Tom Johnson, Minnesota	12.0
Marcell Dareus, Buffalo	12.0
lurrell Casev. Tennessee	12.0

	Tackle	s							
YearGP/GS	Solo	Asst.	Total	Sacks	INTs	PBU	TFL	QBH	FF/FR
2011 (NO)13/0	11	14	25	1.0	0	1			1/0
Playoffs2/0	0	1	1	0.0	0	0			0/0
2012 (NO)15/0	21	12	33	2.0	0	0			0/0
2013 (NO) 12/0	6	9	15	2.0	0	0			0/0
Playoffs2/0	0	1	1	0.0	0	0			0/0
2014 (Min)16/2	21	11	32	6.5	0	0	8.0	30	1/0
2015 (Min)16/8	26	21	47	5.5	0	0	10.0	50	0/0
Playoffs 1/0	1	1	2	0.0	0	0	0.0	1	0/0
2016 (Min)4/0	7	3	10	1.0	1	1	3.0	21	0/0
Totals76/10	92	70	162	18.0	1	2			2/0
Playoffs5/0	1	3	4	0.0	0	0		4	0/0

SINGLE-GAME CAREER HIGHS

Tackles	7	. vs. St. Louis, 11/8/15
Solo Tackles	4	. vs. NY Giants, 12/27/15
Sacks	2.0	. vs. NY Giants, 12/27/15
Interception	1	. at Carolina, 9/25/16
Pass Break Up	1	. 2x, last at Carolina, 9/25/16
Tackles For Loss	2.0	. 2x, last vs. Green Bay, 9/18/16
QB Hurries	10	. at Carolina, 9/25/16
Forced Fumble	1	. 2x, last at St. Louis, 9/7/14

IOUNICONIC CACKE		
JOHNSON'S SACKS		
GAME	4-	SACK
@ Minnesota, 12/18/11		
@ Oakland, 11/189/12	Carson Palmer	1.0
@ Dallas, 12/23/12		
@ New England, 10/13/13	Tom Brady	1.0
vs. Dallas, 11/10/13	Tony Romo	1.0
@ St. Louis, 9/7/14	Shaun Hill	1.0
vs. New England, 9/14/14	Tom Brady	1.0
vs. Detroit, 10/12/14	Matthew Stafford	1.0
@ Buffalo, 10/19/14	Kyle Orton	1.0
@ Tampa Bay, 10/26/14	Mike Glennon	1.0
vs. Washington, 11/2/14	Robert Griffin III	0.5
@ Miami, 12/21/14	Ryan Tannehill	1.0
vs. San Diego, 9/27/15	Philip Rivers	1.0
@ Detroit, 10/25/15	Matthew Stafford	1.0
vs. Chicago, 12/20/15	Jay Cutler	1.0
vs. NY Giants, 12/27/15	Eli Manning	2.0
@ Green Bay, 1/3/16	Aaron Rodgers	0.5
vs. Green Bay, 9/18/16	Aaron Rodgers	1.0
Total	-	.18.0

VIKINGS ORIGINAL STARTING LINEUP

The Vikings have seen the NFL change dramatically over the years. The players who started the upset win over Chicago in the 1961 opener were a mix of future stars and aging veterans who were embarking on a new adventure with the NFL's fledgling franchise. The team started veteran signal-caller George Shaw instead of rookie phenom Fran Tarkenton, a footnote in history to Tarkenton's Hall of Fame career. Tarkenton came off the bench late in the 1st quarter to spearhead the Vikings to a win over the same Bears club that posted a dominating 30-7 win only two weeks prior in a preseason game played in Cedar Rapids, IA.

Tarkenton thew 4 TD passes and hit on 17-of-23 for 250 yards. The Vikings opened the scoring in the game with a Mike Mercer FG. Tarkenton connected with Bob Schnelker on the 1st TD pass of his career on a 14-yard toss. Tarkenton went on to throw TDs to Jerry Reichow from 29 yards, Hugh McElhenny from a yard out and ran for a 3-yard TD himself on a QB keeper. He rounded out the day with a 2-yard TD pass to Dave Middleton, and the upstart Vikings notched a 37-13 win.

VIKINGS STARTING LINEUP IN 1961 OPENER VS. CHICAGO

WR...... Dave Middelton, 6-1, 190, 7th Year, Auburn

LTGrady Alderman, 6-3, 235, 2nd Year, Detroit
LGGerry Huth, 5-11, 228, 4th Year, Wake Forest
CBill Lapham, 6-3, 250, 2nd Year, Iowa
RG Mike Rabold, 6-2, 240, 3rd Year, Indiana
RTFrank Youso, 6-4, 260, 4th Year, Minnesota
TEBob Schnelker, 6-4, 215, 9th Year, Bowling Green
WR Dick Haley, 5-10, 195, 2nd Year, Pittsburgh
QBGeorge Shaw, 6-0, 185, 7th Year, Oregon
HB Hugh McElhenny, 6-1, 190, 10th Year, Washington
FBMel Triplett, 6-1, 215, 7th Year, Toledo
DE Jim Marshall, 6-3, 230, 2nd Year, Ohio State
DE Jim Marshall, 6-3, 230, 2nd Year, Ohio State DT Bill Bishop, 6-4, 250, 10th Year, North Texas State
DT Bill Bishop, 6-4, 250, 10th Year, North Texas State
DT Bill Bishop, 6-4, 250, 10th Year, North Texas State DT Ed Culpepper, 6-1, 255, 4th Year, Alabama
DTBill Bishop, 6-4, 250, 10th Year, North Texas State DTEd Culpepper, 6-1, 255, 4th Year, Alabama DEDon Joyce, 6-3, 255, 11th Year, Tulane
DT
DT Bill Bishop, 6-4, 250, 10th Year, North Texas State DT Ed Culpepper, 6-1, 255, 4th Year, Alabama DE Don Joyce, 6-3, 255, 11th Year, Tulane LB Dick Greeni, 6-1, 230, Rookie, Ohio LB Rip Hawkins, 6-3, 230, Rookie, North Carolina
DTBill Bishop, 6-4, 250, 10th Year, North Texas State DTEd Culpepper, 6-1, 255, 4th Year, Alabama DEDon Joyce, 6-3, 255, 11th Year, Tulane LBDick Grecni, 6-1, 230, Rookie, Ohio LBRip Hawkins, 6-3, 230, Rookie, North Carolina LBClancy Osborne, 6-3, 217, 3rd Year, Arizona State
DT





LINVAL JOSEPH #98

POSITION: DEFENSIVE TACKLE HEIGHT/WEIGHT: 6-4/329 DOB: 10-10-88 HOMETOWN: GAINESVILLE. FL COLLEGE: EAST CAROLINA ACQUIRED: FA '14 NFL SEASON: 7 VIKINGS SEASON: 3

2016 GP/GS 4/4 Career GP/GS 85/78 (53/46-NYG; 32/32-MIN) Playoffs GP/GS 5/5 (1/1-MIN, 4/4-NYG)

- Veteran DT earned Super Bowl XLVI title as a starter with NY Giants in win over New England to cap the 2011 season.
- Named NFC Defensive Player of the Week for game vs. St. Louis (11/8/15).
- Was born in the Virgin Islands and moved with his family to Florida when he was 10 years old.

OFF THE FIELD Born in the Virgin Islands and moved to the U.S. at age 10, settling with his family in Florida...Has a daughter, Elani...Active with Open Door Ministry in his home town of Gainesville, FL...Visited his home islands with Vikings defensive lineman Sharrif Floyd...Floyd and Joseph have become friends as Joseph grew up in Gainesville, where Floyd attended UF...Majored in communications at ECU...Has a Maltese-Yorkie cross named Lucky...Was a state-champion weightlifter as a junior in high school...Had his #76 retired at Santa Fe HS during the 2015 offseason.

PRO Named NFC Defensive Player of the Week vs. St. Louis (11/8/15), only the 3rd time in Vikings history a DT has been presented the award and the 1st time in his career earning the honor...Signed with the Vikings as an unrestricted free agent in 2014...Starter on Giants run to Super Bowl XLVI title after the 2011 season when the team went from a 9-7 regular season to the Super Bowl Win, including road wins in the NFC Divisional Round (at Green Bay) and NFC Championship Game (at San Francisco)...Durable player with 62 starts in 69 career games and has missed only 1 game from 2011-14...Originally selected in 2nd round (#46) by Giants in 2010.

HONORS Selected as 2015 Vikings Defensive MVP...Named NFC Defensive Player of the Week vs. St. Louis (11/8/15).

2016 Tallied 3 tackles (2 solo) and 1 QBH vs. NY Giants (10/3)...Posted 7 tackles (2 solo), 1.0 TFL, 1.0 sack and 3 QBHs at Carolina (9/25)...Recorded 8 tackles (5 solo), including 1 sack and a career-high-tying 3 TFL, and 5 QBHs vs. Green Bay (9/18)...Totaled 8 tackles (6 solo), 1TFL, 1 sack, 2 QBHs and 1 FR (recovered by 5 Andrew Sendejo) at Tennessee (9/11).

2015 Had strong season hampered by injuries, but helped lead Vikings stifling defense that keyed run to NFC North title... Played big role in Vikings ranking #5 in the NFL in scoring defense, allowing 18.9 points per game and ranking #13 in total defense...Named NFC Defensive Player of the Week for performance vs. St. Louis (11/8), the 1st time in his career being selected for the honor...Had a pair of 9-tackle games at Oakland (11/15) and vs. Green Bay (11/22)...Missed 4 games during the regular season but returned to start Wild Card Playoff game vs. Seattle (1/10/16), his 5th career playoff start.

2014 1 of 3 new starters along the Vikings defensive line in 2014...Started all 16 games after signing with the club as an unrestricted free agent during the offseason...Finished 2nd along the defensive line with 73 tackles, trailing only Everson Griffen (75)... Made his Vikings debut, which included 6 tackles, 1 TFL, 1.0 sack and 4 QB hurries, in the season opening win at St. Louis (9/7)... Helped the Vikings defense become the NFL's most improved in 2014, allowing 7.1 less offensive points per game than in 2013...1 of 8 new defensive starters for the Vikings in 2014.

2013 Started 15 games...Part of NVG defense that ranked #12 in the NFL in total defense...Posted career-high 10 tackles at Carolina (9/22)...Notched 7 tackles and a sack against eventual Super Bowl champion vs. Seattle (12/15)...Missed 1 game with injury, inactive vs. Philadelphia (10/6)...Notched sack in a game at Philadelphia (10/27) when he caught Matt Barkley...Shared sack on Cowboys' Tony Romo at Dallas (9/8).

2012 Started all 16 games for 1st time in career...Ranked 5th on team with 72 tackles...Notched career-high 4.0 sacks... Posted career-best 2.0 sacks at Dallas (10/28)...Had FF and FR vs. Washington (10/21).

2011 Moved into full-time starter role with 15 starts and played in 16 games...Opened all 4 playoff games en route to Super Bowl XLVI title...Had career-high 9 solo tackles vs. Green Bay (12/4)...Had a tackle and tackle for loss in Super Bowl... Had 3 tackles each in opening 3 playoff games of run to the title...Notched 1st career sack on Dolphins QB Matt Moore vs. Miami (10/30/11).

2010 Saw time in 6 games as a rookie, inactive for 10...Had season-best 5 solo stops at Green Bay (12/26)...Played in 1st NFL game vs. Chicago (10/3).

COLLEGE Started 27 of his 41 career games at ECU, opening 9 at NT and 18 at RDE...Earned 1st-Team All-Conference USA as a senior in 2009...Earned Honorable Mention All-Conference USA as a junior...Scored a rushing TD in 2009 for the Pirates on a 1-yard carry.

PREP Twice named Class AAA All-State and lettered 4 times in football...Earned state title in weightlifting as a junior... Competed in shot put and discus as team advanced to state meet...Holds the school record in the shot put and discus.

LINVAL LEADS THE WAY

The Vikings defense paved the way for the club to go 11-5, win the NFC North and rank #5 in the NFL in scoring defense, largely because of the efforts up front led by Linval Joseph. In his 2nd season with the Vikings, Joseph earned his 1st career NFC Defensive Player of the Week for his breakout game vs. St. Louis in 2015 and was honored by the team as its Defensive MVP at the end of the season. Joseph became only the 3rd Vikings DT to earn the Defensive Player of the Week, joining some elite company in Hall of Famer John Randle and Vikings legend Keith Millard. Joseph is coached by Vikings defensive line mentor Andre Patterson, who also coached Randle during some of his most productive seasons with the Vikings in 1998-99 when Randle was an All-Pro and Pro Bowler.

VIKINGS DTs NAMED NFC DEFENSIVE PLAYER OF THE WEEK PLAYER, GAME

Keith Millard, vs. Det., 10/8/89	3 sacks, 7 tackles, 1 INT
John Randle, @ Chi., 10/25/93	3.5 sacks, 7 tackles
John Randle, vs. SF, 12/26/94	2 sacks, 1 FF, 1 FR, 2 tackles
John Randle, vs. GB, 9/22/96	2 sacks, 2 FF, 3 tackles
John Randle, vs. TB, 10/3/99	2 sacks, 1 FF, 1 FR, 1 PD, 4 tackles
John Randle, vs. Det., 1/2/00	2 sacks, 1 FF, 3 tackles
Kevin Williams, vs. Jax., 11/28/04	1 6 tackles, 1 sack, 1 FRTD
Linval Joseph, vs. StL, 11/8/15	8 tackles, 3 TFL, 0.5 Sack, 4 QBH

STATS

	Tackle	25							
YearGP/GS	Solo	Asst.	Total	Sacks	INTs	PBU	TFL	QBH	FF/FR
2010 (NYG)6/0	8	3	11	0.0	0	0			0/0
2011 (NYG)16/15	34	15	49	2.0	0	3			0/0
Playoffs4/4	6	5	11	0.0	0	0			0/0
2012 (NYG)16/16	39	33	72	4.0	0	0			1/2
2013 (NYG)15/15	51	24	75	3.0	0	0			1/1
2014 (Min)16/16	44	29	73	3.0	0	1	7.0	27	0/0
2015 (Min)12/12	43	28	71	0.5	0	2	8.0	26	1/0
Playoffs1/1	4	2	6	0.0	0	0	0.0	1	0/0
2016 (Min)4/4	11	15	26	3.0	0	0	5.0	11	1/0
Totals85/78	230	147	377	15.5	0	6			4/3
Playoffs5/5	10	7	17	0.0	0	0			0/0

SINGLE-GAME CAREER HIGHS

Tackles for Loss vs. St. Louis, 11/8/15; vs. Green Bay, 9/18/16

Forced Fumble............ vs. Washington, 10/21/12; at Dallas, 9/9/13; at Oakland, 11/15/15; at Tennessee, 9/11/16

Fumble Recovery......1....... vs. Washington, 10/21/12; vs. N.O., 12/9/12; vs. Washington, 12/29/13

TOCKDING CACKE		
JOSEPH'S SACKS	ОВ	SACK
vs. Miami, 10/30/11		
@ San Francisco, 11/13/11		
vs. Dallas, 9/5/12		
@ San Francisco, 10/14/12		
@ Dallas, 10/28/12		
@ Dallas, 9/8/13		
@ Philadelphia, 10/27/13		
vs. Dallas, 11/24/13		
vs. Seattle, 12/15/13		
@ St. Louis, 9/7/14		
vs. Detroit, 10/12/14		
@ Buffalo, 10/19/14		
vs. Chicago, 12/28/14		
vs. St. Louis, 11/8/15		
at Tennessee, 9/11/16		
vs. Green Bay, 9/18/16		
at Carolina, 9/25/16		
Total		15.5

LONDON CALLING

The NFL has raised the profile of the game internationally in recent years, and in 2013, the Vikings experienced the 1st regular season game on international soil in club history, a 34-27 victory over the Pittsburgh Steelers. The Vikings have a proud history of playing internationally and were among the groundbreaking teams in the NFL to play overseas- playing the 1st NFL game in London and the 1st NFL game in Sweden.



Vikings practice in the shadow of Berlin's Olympic Stadium in the 1993 preseason.

VIKINGS INTERNATIONAL GAMES (PRESEASON)

8/6/83... London, England Minnesota 28, St. Louis 10 8/14/88.. Goteborg, Sweden Minnesota 28, Chicago 21 8/7/93... Berlin, Germany Minnesota 20, Buffalo 6 8/6/94... Tokyo, Japan Minnesota 17, Kansas City 9





MATT KALIL #75

POSITION: TACKLE
HEIGHT/WEIGHT: 6-7/317
DOB: 7-6-89
HOMETOWN: CORONA, CA

COLLEGE: SOUTHERN CALIFORNIA ACQUIRED: D1a (#4) '12 NFL SEASON: 5 VIKINGS SEASON: 5

2016 GP/GS 2/2 Career GP/GS 66/66 Playoffs GP/GS 2/2

- The 2nd-highest drafted offensive lineman in Vikings history behind Hall of Famer and fellow USC star Ron Yarv. #1 in 1968.
- Brother, Ryan, is a Pro Bowl C for Carolina and father, Frank, was signed by Buffalo as a C before playing in the USFL.
- Had not missed a game in his opening 5 NFL seasons with 66 consecutive regular season starts and 2 in the playoffs prior to being played on Injured Reserve on 9/23/16.

OFF THE FIELD Strong football family includes father, Frank, who played C at Arkansas and Arizona before being signed by Buffalo (1982) and going on to play in the USFL with the Arizona Wranglers (1983) and Houston Camblers (1984). Brother, Ryan, is a Pro Bowl C for Carollina Panthers...Mother, Cheryl, was Miss California 1981...Sister, Danielle, has performed the National Anthem at NFL games, including Vikings-Carollina game in 2013 when her brothers were playing against each other for the 1st time in their careers...Majored in sociology...Owns several locations of Pieology Pizzeria in California and Minnesota...Married to Haley in 2016 offseason...Active in the Twin Cities through the Minnesota Coalition for Battered Women...Has worked to raise funds for the Cancer Research Center at the University of Minnesota.

HONORS Named to 2012 Pro Bowl...Earned 2012 All-Rookie honors from PFW/PFWA.

PRO Has started all 66 regular season games and 2 playoff games through his opening 5 years in the NFL...Helped Adrian Peterson run to 2nd-best rushing season in NFL history with 2,097 yards in 2012 en route to earning MVP honors...Honored with a Pro Bowl berth and All-Rookie honors in 2012...Stepped into starting lineup at LT as a rookie in 2012, opening all 16 games and Wild Card playoff...Joined Todd Steussie in 1994 as the only OTs to start all 16 games of their rookie campaigns in team history (now includes T.J. Clemmings in 2015)... Was the #4 overall pick in 2012 Draft and the highest-selected offensive lineman...Became the 8th offensive lineman drafted by the Vikings in the 1st round in team history... The 2nd-highest drafted O-lineman in Vikings history behind Hall of Famer and fellow USC OT Ron Yary, the #1 overall pick in 1968...Becomes the 3rd USC OT the Vikings have drafted in the 1st round, joining Yary and Steve Riley, #25 in 1974...Was the highest-drafted Vikings player since Hall of Fame DE Chris Doleman was #4 pick in the 1985 Draft...Declared for the NFL Draft following his junior season.

2016 Placed on Injured Reserve (hip) on 9/23...Started at LT vs. Green Bay (9/18)...Started at LT for an offensive line that did not permit a sack at Tennessee (9/11).

2015 Cleared the way for Adrian Peterson to lead the NFL with 1,485 yards rushing, the 3rd time in his career leading the NFL in rushing...Helped Vikings to 11-5 mark and NFC North championship, the 1st time since 2009 winning the Division and earning a playoff berth for the 2nd time in his career...Provided Vikings consistency at LT as rest of the line was shuffled due to injury, Kalil was the only lineman in 2015 to return to his same position from 2014...Part of offensive line that started every game as a unit, the only 2015 NFL line to do so...Started every game for the 4th consecutive season, including playoff contest vs. Seattle (1/10/16)...Part of a disciplined line unit that committed 30 penalties as an offense, the fewest by an offense in the NFL.

2014 Started all 16 games at LT for 3rd straight season...In the Vikings opening win at St. Louis (9/7), Kalil anchored the left side of the offensive line that paved the way for Cordarrelle Patterson to run for 102 yards, the highest rushing output by a WR in team history...Started all 16 games for the 3rd consecutive season...Anchored the left side of the offensive line that saw 8 different starters and 5 different starting offensive line combinations...Paved the way for 3 different leading rushers in the 1st 4 games of the 2014 campaign...Protected QB Teddy Bridgewater on his way to being named Pepsi Rookie of the Year...Cleared the way for rookie RB Jerick McKinnon to surpass to 100-yard rushing mark twice (vs. Atlanta, 9/28 and at Buffalo, 10/19)...Was the only Vikings OL to play every offensive snap of the season.

2013 Started all 16 games for the 2nd consecutive season... Joins John Sullivan as the only 2 offensive linemen to start in every game over the past 2 seasons...Played a major role in Adrian Peterson eclipsing the 1,000 yard rushing mark with 10+ rushing TDs for the 2nd consecutive season...Paved the way for 3rd-string RB Matt Asiata to tie Vikings record with 3 rushing TDs in a game vs. Philadelphia (12/15) and 2 in the final game played at Mall of America Field...Helped the Vikings offense put up a franchise-record 48 offensive points in the Metrodome vs. Philadelphia (27/15/13)...The Vikings rushing attack ranked 8th in the NFL and led the NFL with 23 rushing TDs as a team.

2012 Part of Vikings line that started all 16 games and the Wild Card playoff game as a unit...Helped Adrian Peterson set franchise record and post the 2nd-best season in NFL history with 2,097 yards en route to earning NFL MVP honors...Tabbed as an All-Rookie choice...Named to Pro Bowl roster as a late injury replacement...Paved the way for Peterson to tie his own Vikings record with 10 games over the 100-yard mark and tied his own team record with 2 games of 200+ yards during the season.

COLLEGE Consensus All-American as a junior in 2011...Joined brother, Ryan, as only the 3rd set of brothers in USC history to each earn 1st-Team All-America honors, joining Marlin and Mike McKeever and Clay and Bruce Matthews...Started his final 26 games at USC at LT along with his 1st career start coming at RT in the 2009 Emerald Bowl...Won the Morris Trophy as a junior, presented to the Pac 12's top offensive lineman, joining brother, Ryan, in winning the award in 2006, the only brother duo to earn the honor...As a junior, notched a pair of blocked PATs and FGs...Tabbed as 1st-Team All-Pac 12 as a sophomore and junior...Started 13 games as junior and 13 games as a sophomore at LT...Started 1st career game at RT in 2009 vs. Boston College in Emerald Bowl...Redshirted in 2008.

PREP Standout at Servite High in Anaheim...Earned consensus All-America honors from Parade, Super Prep and Prep Star...Named 2nd-Team USA Today All-USA honoree...Tabbed as 1st-Team All-State player as a sophomore, junior and senior...Selected as All-Trinity League Co-Lineman of the Year as a senior...A 5-star recruit by Rivals.com.

KALIL'S CAREER GAMES/STARTS	
Year	GP/GS
2012 (Min)	16/16
Playoffs	1/1
2013 (Min)	16/16
2014 (Min)	16/16
2015 (Min)	16/16
Playoffs	1/1
2016 (Min)	2/2
Totals	66/66
Playoffs	2/2



JAYRON KEARSE #27

POSITION: SAFETY HEIGHT/WEIGHT: 6-4/215 DOB: 2-11-94

HOMETOWN: FORT MYERS, FL

COLLEGE: CLEMSON ACOUIRED: D7b (#244) '16 NFL SEASON: R

2016 GP/GS 4/0

Career GP/GS 4/0

Playoffs GP/GS 0/0

VIKINGS SEASON: R

• Nephew of former NFL standout DE Jevon Kearse.

· Played on youth football teams in South Florida with future Clemson and Vikings teammate Mackensie Alexander.

OFF THE FIELD Related to former NFL players DE Jevon Kearse (uncle) and CB Phillip Buchanon (cousin), both 1st-round selections...Majored in communication studies at Clemson... Has a daughter, Ja'riah.

PRO Notched a special teams tackles in his NFL debut at Tennessee (9/11)... Selected in the 7th round (#244) of the 2016 NFL Draft after declaring after his junior year...Clemson's 9 players drafted in 2016 trailed only Ohio State's 12.

2016 Competed on special teams vs. NY Giants (10/3), at Carolina (9/25) and vs. Green Bay (9/18)...Tallied 1 special teams tackle in his NFL debut at Tennessee (9/11).

COLLEGE A 2-year starter at SS, appearing in 40 games with 29 starts at Clemson...Earned 1st-team All-American honors from the AP in 2015, totaling 87 tackles, 6.5 TFLs, 1 INT and 8 PBUs...Shared Player of the Game honors after setting a careerbest with 3 TFLs vs. Georgia Tech (10/10/15)...Had 10 tackles in the Capital One Orange Bowl vs. Oklahoma (12/31/15)... Recorded 3 tackles in the National Championship Game against Alabama (1/11/16)...Had 67 tackles, 5 TFLs, 3.0 sacks, 2 INTs and 7 PBUs in 2014...Collected 4 tackles and 1 INT at #1 Florida State (9/20/14)...Had 4 tackles and 1 FR in the Russell Athletic Bowl vs. Oklahoma (12/29/14)...Totaled 55 tackles. 0.5 TFLs and a career-high 4 INTs in 2013...Had 9 tackles and a key INT vs. Ohio State (1/13/14) in the Orange Bowl.

PREP Was rated the #16 athlete in the nation by Rivals. com...Named the area Defensive Player of the Year at South Fort Myers HS...Helped his team to an 11-2 record as a senior... Scored 10 total TDs on offense as a senior... Had 1,600 rushing yards and 17 TDs as a junior...Attended the same HS as Bills WR Sammy Watkins, who also played at Clemson...Played in the Offense-Defense Bowl in Houston.

KEARSE'S NFL TOTALS

	Tacki	es								Special
YearGP/GS	Solo	Asst.	Total	Sacks	INTs	PBU	TFL	QBH	FF/FR	Teams
2016 (Min)4/0	0	0	0	0.0	0	0	0	0	0/0	1
Totals4/0	0	0	0	0.0	0	0	0	0	0/0	1



ERIC KENDRICKS #54

POSITION: LINEBACKER HEIGHT/WEIGHT: 6-0/232 DOB: 2-29-92 HOMETOWN: FRESNO, CA COLLEGE: UCLA
ACQUIRED: D2 (#45) '15
NFL SEASON: 2
VIKINGS SEASON: 2

 2016 GP/GS
 Career GP/GS
 Playoff GP/GS

 4/4
 18/15
 1/1

• The 2nd Vikings rookie to lead team in tackles in team history and the 1st since 1961 expansion season when Rip Hawkins led the club.

• UCLA's all-time leading tackler with 481 career stops. Led the nation in solo tackles (101) in 2014.

OFF THE FIELD Earned his degree in political science... Father, Horace, was a RB at UCLA and went on to play in the Canadian Football League...Brother, Mychal, attended California and was drafted by the Philadelphia Eagles in the 2nd round (#46 overall) in the 2012 NFL Draft, 1 pick lower than little brother Eric would go 3 years later...The Kendricks brothers will face each other during the 2016 regular season when the Vikings visit Philadelphia...Named to the Athletic Director's Honor Roll each year from 2011-14..."Leap Year" baby born on 2/29/92 in Clovis, CA....1 of 8 siblines.

HONORS Named NFC Defensive Player of the Week for game at Tennessee (9/11/16)...Named to PFWA All-Rookie Team for 2015...Earned NFC Defensive Rookie of the Month for Ortober 2015.

PRO Scored his 1st-career TD, returning an INT 77 yards, at Tennessee (9/11/16)...Paired with DE Danielle Hunter (24-yard FR-TD) to mark the 6th time in team history TDs were scored by INT and fumble returns in a single game...Took over regular starting role for Vikings at MLB as a rookie in 2015...Became the 2nd Vikings rookie to lead team in tackles when he posted 105 in 2015 (Rip Hawkins, 1961)...Selected in the 2nd Round with the #45 overall pick in 2015 NFL Draft...College roommate and teammate of 2014 1st-round selection, Anthony Barr.

2016 Led Vikings LBs with 8 tackles (6 solo), adding 1 PD, at NY Giants (10/3)...Recorded 12 tackles (7 solo) and 1 PD at Carolina (9/25)...Posted 5 stops (3 solo), including 1 TFL, 1 FF (recovered by S Andrew Sendejo) and 1 PD vs. Green Bay (9/18)...Scored his 1st-career TD, returning an INT 77 yards, to give the Vikings its 1st lead of the day in the season opener at Tennessee (9/11)...Paired with DE Danielle Hunter (24-yard FR-TD) to mark the 6th time in team history TDs were scored by INT and furmble returns in a single game...Also posted 7 tackles (5 solo), including 1 TFL, against the Titans.

BIG-PLAY BACKER

Vikings LB Eric Kendricks scored his 1st career TD on a 77-yard INT return in Week 1 at Tennessee (9/11/16), marking the longest INT return by a LB in an NFL season opener.

LONGEST INT RETURNS BY LBS IN SEASON OPENER	
PLAYER, TEAM, DATE	INT RETURN
77t Eric Kendricks, Minnesota, 9/11/2016	77t
70t Derrick Johnson, Kansas City, 9/13/2009	70t
69t Terry Wooden, Seattle, 9/4/1994	69t
59t Gary Guyton, New England, 9/12/2010	59t
58t Wilber Marshall, Chicago, 9/7/1986	58t
57 Scott Brantley, Tampa Bay, 9/7/1986	57
56t John Johnson, San Francisco, 9/6/1992	56t
53 Chuck Howley, Dallas, 9/19/1971	53
51 Michael Boley, N.Y. Giants, 9/5/2012	51
43t Elijah Alexander, Indianapolis, 8/31/1997	43t

2015 Stepped into starting role early in rookie campaign and went on to lead team in tackles with 105, the 2nd time in team history a rookie led the team in stops...Honored in postseason with spot on the PFWA/PFW All-Rookie Team...Selected as NFC Defensive Rookie of the Month for October 2015 when he had 25 tackles and 4 sacks in a 3-game span...Ranked tied for 2nd in Vikings history with 4.0 sacks by a rookie LB and ranks tied for 4th in club history for starts by a rookie LB... Helped Vikings to an 11-5 mark and NFC North title, winning the Division for the 1st time since 2009 and snapping a 4-year streak by Green Bay, winning the crown at Lambeau Field in the regular season finale...Part of rookie group that tied a team record by starting 6 players in a game when Kendricks joined T T.J. Clemmings, WR Stefon Diggs, LB Edmond Robinson, CB Trae Waynes and S Anthony Harris in the starting lineup at Arizona (12/10)...Notched season-best 13 tackles vs. Kansas City (10/18)...Had season-high 2.0 sacks at Detroit...Took over starting duties at MLB at eventual Super Bowl champion Denver (10/4), a narrow 23-20 loss, and notched 1st career sack when he hauled down future Hall of Famer Peyton Manning... Missed 2 games, vs. St. Louis (11/8) and at Oakland (11/15) with injury...Had 3-game streak with a sack- at Denver, vs. Kansas City and at Detroit.

COLLEGE All-time leading tackler in UCLA history with 481 tackles...Started 42 career games for the Bruins...Became UCLA's 1st Butkus Award winner in 2014...Won the Lott IMPACT Trophy, the 2nd straight season a Bruin won that award (Anthony Barr, 2013)...Earned All-American praise as a senior... Led UCLA in tackles each season from 2012-14...INT return for TD vs. Virginia, 3rd TD of his career...Co-Captain in 2014...Presented at team banquet with Best Leadership Award, Heart Award and Most Valuable Player Award...Co-Captain in 2013 earning honorable mention all-conference and all-academic team...Started all 14 games as a sophomore and earned honorable mention All-Pac-12 and academic all-conference as sophomore...Started 3 of his 14 contests as a freshman and ranked 2nd on the team in tackles (76), earning the Bruins Rookie of the Year award... Honorable mention as freshman All-American and Pac-12 allacademic team...Took a redshirt in 2010 and was named the team's Outstanding Scout Team Player.

PREP 3-year letter winner at Herbert Hoover High School in Fresno, CA...Saw action at LB, QB, RB, K and P...Served as team captain during his junior and senior seasons...Notched 117 tack-les and 2 INTs as a senior...Scored 14 TDs on offense...Named 1st-Team All-League defense by the Fresno Bee during junior and senior campaigns...Standout in basketball and baseball... Team captain and 1st-Team All-League in 2009 in basketball... First-Team All-League in 2009-10 in baseball...Named 2010 male Tri-Athlete of the Year at Herbert Hoover HS.

	Tackles								
YearGP/GS	Solo	Asst.	Total	Sacks	INTs	PBU	TFL	QBH	FF/FR
2015 (Min)14/11	80	25	105	4.0	0	2	11.0	9	0/0
Playoffs1/1	4	4	8	0.0	0	2	0.0	0	0/0
2016 (Min)4/4	21	11	32	0.0	1	5	2.0	0	1/0
Totals18/15	101	36	137	4.0	1	7	13.0	9	1/0
Playoffs1/1	4	4	8	0.0	0	2	0.0	0	0/0

SINGLE-GAME CAREER HIGHS

Tackles	13	vs. Kansas City, 10/18/15
Solo Tackles	11	vs. Kansas City, 10/18/15
Sacks	2.0	at Detroit, 10/25/15
Tackles for Loss	0.8	2x, last at Green Bay, 1/3/16
QB Hurries	4	at Detroit, 10/25/15
Interception	1	at Tennessee, 9/11/16
Long INT Return	77t	at St. Louis, 9/7/14
INT Return TDs	1	at Tennessee, 9/11/16
Passes Refersed	2	vs Kansas City 10/18/15

ROOKIE TOPS IN TACKLES

Vikings LB Eric Kendricks became only the 2nd rookie in team history to lead the club in tackles, a feat not accomplished since the inaugural season in 1961 when LB Rip Hawkins notched 126. Kendricks also ranked 2nd in Vikings history for sacks in a season by a rookie LB with 4.0 and tied for 4th for most starts in a season by a rookie LB with 11.

TACKLES IN A SEASON BY	VIKINGS ROOKIES
------------------------	-----------------

PLAYER, SEASON, TEAM RANK	TACKLES
Harrison Smith, S, 2012, #2	129
Rip Hawkins, LB, 1961, #1	126
Chris Doleman, DE, 1985, #3	109
Eric Kendricks, LB, 2015, #1	105

KENDRICKS' INTERCEPTION GAME @ Tennessee, 9/11/16		
GAME	QB	INT (YDS)
@ Tennessee, 9/11/16	Marcus Mariota.	1 (77t)

KENDRICKS' TOUCHDOWN	
GAME	PLAY
@ Tennessee, 9/11/16	77 INT

KENDRICKS' SACKS		
GAME	QB	SACK
@ Denver, 10/4/15	Peyton Manning	1.0
vs. Kansas City, 10/18/15	Alex Smith	1.0
@ Detroit, 10/25/15	Matthew Stafford	2.0
Total		4.0



ZAC KERIN #67

POSITION: GUARD
HEIGHT/WEIGHT: 6-5/305
DOB: 8-13-91
HOMETOWN: LEWIS CENTER. OH

COLLEGE: TOLEDO
ACQUIRED: UDFA '14
NFL SEASON: 2
VIKINGS SEASON: 2

2016 GP/GS	Career GP/GS	Playoff GP/GS
1/0	5/0	1/0

- \bullet Signed as an undrafted free agent following the 2014 NFL Draft.
- Made NFL debut vs. St. Louis (11/8/15).

OFF THE FIELD Will receive bachelor's degree in civil engineering from Toledo upon completion of an internship...Enjoys fishing and paintball...Father is a police officer and mother is an accountant.

PRO Saw action in 4 regular season games and the Wild Card Playoff in 2015...Began 2015 on Vikings 53-man roster but did not play in a game until his debut vs. St. Louis (11/8/15)...Entered the league as an undrafted free agent following the 2014 NFL Draft... Continued to develop throughout rookie season in 2014 spending all 16 weeks on the Vikings practice squad.

2016 Competed on offense and special teams vs. NY Clants (10/3)...Was active, but did not play at Carolina (9/25), vs. Green Bay (9/18) and at Tennessee (9/11).

2015 Spent season as backup and played on special teams... Made NFL game debut vs. St. Louis (11/8) when he replaced injured C Brandon Fusco for 1 play...Played on special teams in final 3 straight regular season games and playoff game...Saw time on career-high 10 special teams snaps vs. NY Giants (12/27) on Sunday Night Football.

2014 Was 1 of 4 Vikings to earn a place on the Vikings practice squad throughout his entire rookie season...Released in roster cuts on 8/30 and signed to practice squad on 8/31 where he remained for rest of rookie campaign...Saw preseason action with Vikings at C and on special teams...Joined Vikings on 5/13 as a rookie free agent.

COLLEGE Selected to the All-MAC team 3 consecutive seasons, 2013 (2nd-Team), 2012 (1st-Team), 2011 (2nd-Team)...Appeared in 50 games, earning 38 career starts. Did not miss a game over the final 3 years of his collegiate career...Anchored an offensive line that allowed only 5 sacks during the 2013 campaign, which ranked 1st nationally.

PREP Named 1st-Team All-District and special mention All-State at Olentangy (OH) HS... Selected to play in the North-South All-Star Game...Played OL and DL.



EMMANUEL LAMUR #59

POSITION: LINEBACKER HEIGHT/WEIGHT: 6-4/245 **DOB**: 6-8-89

COLLEGE: KANSAS STATE ACQUIRED: FA '16 NFL SEASON: 5 HOMETOWN: WEST PALM BEACH, FL VIKINGS SEASON: 1

2016 GP/GS Career GP/GS 4/0 43/15 (29/15-CIN; 4/0-MIN) Playoffs GP/GS 2/1-CIN

- · Originally joined the Bengals as a rookie free agent and went on to start 15 career games.
- · Played in Cincinnati under Mike Zimmer in 2012-13 when he was the Bengals Defensive Coordinator.

OFF THE FIELD Works closely with charities in Haiti and Florida, especially with the Mission of Grace orphanage in Haiti...Returns to Haiti each offseason to do mission work... loined on 2016 Vikings by rookie CB Mackensie Alexander. who also has Haitian roots...Twin brother, Samuel, was his teammate at Kansas State and spent time with Tampa Bay... Majored in sociology...Name is pronounced luh-MUHR.

PRO Started career-best 13 games at SLB in 2014 with Bengals and ranked 3rd on team with 90 tackles... Has 2 career INTs, both coming off Joe Flacco in 2014, 1 each in the road game and home game against Baltimore...Originally joined Cincinnati as a rookie free agent in 2012, moving from practice squad to regular roster and played in 9 regular season games...Was a rookie minicamp tryout player for the Bengals in 2012 and went on to start in the Wild Card Playoff game at Houston that postseason.

2016 Tallied 1 solo stop, his 1st as a Vikings, at Carolina (9/25)...Notched 1 special teams tackle vs. Green Bay (9/18) and in his Vikings debut in the season opener at Tennessee (9/11).

2015 Started 2 games and played in all 16 for the AFC North champion Bengals...Suffered knee injury in regular season finale that kept him out of the playoffs...Started games vs. Kansas City (10/4) and at Buffalo (10/18)...Notched 1st sack of career when he shared a sack when he and Carlos Dunlap teamed to wrangle Russell Wilson down vs. Seattle (10/11)... Recovered a fumble vs. San Diego (9/20) when he jumped on a muffed punt to set up a Bengals TD...Notched season-high 6 tackles at Buffalo (10/18)

2014 Had best season of his career, starting 13 of his 14 games played and ranking 3rd on team with 90 tackles...Had a pair of INTs on season, the first of his career...Started 1st career game in season opener at Baltimore (9/7), posted team-high 10 tackles and snared 1st career INT when he grabbed a Joe Flacco pass...Had 2nd INT of career later in season vs. Baltimore (10/26) when he picked off Flacco again...Had career-best 11 tackles vs. Cleveland (11/6)...Had 6 tackles in Wild Card Playoff at Indianapolis (1/4/15).

2013 Placed on injured reserve on 8/31 with shoulder injury suffered in preseason...Injured shoulder in preseason game vs. Indianapolis (8/29)...Played in 3 preseason games.

2012 Moved from rookie minicamp tryout player to earning spot on practice squad to moving to 53-man roster and eventually starting in playoff game at Houston (1/5/13)...Moved from practice squad to regular roster and played in 9 regular season games...Played in final 9 straight regular season games... Saw action in 1st career game vs. Denver (11/4)...Ranked 5th on team with 8 special teams tackles despite only playing in 9 games on season...Notched season-high 5 tackles vs. Baltimore (12/30).

COLLEGE Saw action in 37 games for K-State after spending 2008 at Independence Community College...Voted by teammates as a team captain in 2010 and 2011...Played safety early in college career before moving to LB as a junior...Named Honorable Mention All-Big 12 as a senior.

PREP Standout at King's Academy in West Palm Beach, FL... Selected to Honorable Mention All-State squad and All-Palm Beach County as a senior...Competed in track and field.

LAMUR'S NFL TOTALS

	Tackle:	5							
YearGP/GS	Solo	Asst.	Total	Sacks	INTs	PBU	TFL	QBH	FF/FR
2012 (Cin)9/0	12	7	19	0.0	0	2			0/0
Playoffs1/1	3	1	4	0.0	0	0			0/0
2013 (Cin)			INJ	URED RESE	ERVE				
2014 (Cin)14/13	52	38	90	0.0	2 (6)	7			0/0
Playoffs1/0	6	0	6	0.0	0	0			0/0
2015 (Cin)16/2	20	12	32	0.5	0	3			1/0
Playoffs			INA	ACTIVE - IN	JURED				
2016 (Cin)4/0	1	0	1	0.0	0	0	0.0	0	0/0
Totals 43/15	85	57	142	0.5	2 (6)	12			1/0
Playoffs2/1	9	1	10	0.0	0	0			0/0

SINGLE-GAME CAREER HIGHS

Tackles	11 vs. Cleveland, 11/6/14
Sack	0.5 vs. Seattle, 10/11/15
Fumble Recovery	1 vs. San Diego, 9/20/15
Interception	1 at Baltimore, 9/7/14
	vs. Baltimore, 10/26/14

LAMUR'S INTERCEPTIONS GAME	OB	INT (YDS)
@ Baltimore, 9/7/14	Joe Flacco	1 (1
vs. Baltimore, 10/26/14		
	· · · · · · · · · · · · · · · · · · ·	
LAMUR'S SACK		
GAME	QB	SACI



7ACH I INF #48

POSITION: FULLBACK HEIGHT/WEIGHT: 6-1/233 **DOB**: 4-26-90 HOMETOWN: OXFORD, MI

COLLEGE: SMU ACOUIRED: UDFA '13 NFL SEASON: 4 VIKINGS SEASON: 4

2016 GP/GS Career GP/GS 4/2

Playoffs GP/GS

. Tied with Eric Dickerson for rushing TDs at SMU with 47, 2nd in SMU history with 4,185 rushing yards, trailing only the

74/8

· Conference USA Offensive Player of the Year in 2012.

OFF THE FIELD Received bachelor's degree in sport management...Married to McKenzie, couple has a daughter, Blake... Prior to game at Detroit in 2013 season opener, was inducted into his high school hall of fame at nearby Oxford, MI...Younger brother. Prescott, is a RB at SMU.

PRO Had best season as a pro in 2015, scoring 3 TDs on 12 offensive touches and helped pave the way for Adrian Peterson to lead the NFL in rushing with 1,485 yards...Played in 1st career game at Detroit (9/8/13) and scored 1st career vs. Detroit (9/20/15) against his home town team he grew up rooting for... Went from rookie free agent to making his 1st career start in his 3rd career game vs. Cleveland (9/22/13)...Made his NFL debut on 9/8/13 at Detroit, caught 1 pass for 8 yards...Signed with the Vikings as an undrafted free agent on 5/3/13...Recorded the longest offensive play in the 2013 preseason with a 61-yard TD reception against Houston (8/9/13).

2016 Gained 6 yards on 3 carries (both career highs) vs. NY Giants (10/3)...Competed from scrimmage and on special teams at Carolina (9/25)...Notched 1 special teams tackle vs. Green Bay (9/18)...Made his 7th-career start, helping block for an offense that did not permit a sack, at Tennessee (9/11).

2015 Scored 3 TDs, 2 by rushing and 1 receiving, on only 12 offensive touches...Key blocker for Adrian Peterson as he led the NFL with 1,485 yards rushing and ran for 11 TDs en route to All-Pro and Pro Bowl honors along with being named FedEx Ground Player of the Year honors...Played in all 16 games with 5 starts and played in Wild Card Playoff...His 3 TDs were tied for 3rd in the NFL among FBs...Started 1st career game and scored 1st career TD on a 1-yard run vs. Detoit (9/20), his hometown team he rooted for as a kid...Hauled in career-long 49-yard reception at Detroit (10/25), the 2nd-longest Vikings pass play of the season behind Jarius Wright's 52-yarder...Scored 1st career receiving TD on a 4-yard pass from Teddy Bridgewater vs. Chicago (12/20)...Caught 2 passes in Wild Card Playoffs vs. Seattle (1/10/16) for 7 yards.

2014 Played in 1 game for the Vikings during the 2014 campaign...Finished the season with 1 assisted special teams tackle in his 1st game active during the 2014 season, the season finale against Chicago (12/28)...Was inactive for 12 games, spent 2 weeks on the practice squad and 1 week not with the team... Assisted on 1 special teams tackle against Chicago (12/28), which was his 1st NFL tackle.

2013 Appeared on offense in his NFL debut at Detroit (9/8) and caught 1 pass for 8 yards...Made his 1st NFL start vs. Cleveland (9/22)...Filled in at FB while regular starter Jerome Felton was serving NFL suspension...Placed on IR with an ankle injury on 9/23...Had impressive start to his NFL career when he caught a 61-yard TD in his 1st preseason action vs. Houston (8/9).

COLLEGE Totaled 4,185 rushing yards, which is 2nd in school history behind Eric Dickerson, and added 47 rushing TDs, which is tied for the most in school history with Dickerson, in 50 career games, including 41 starts...Only player in SMU history to have 3 seasons of 1,200+ rushing yards...Had 4,784 career all-purpose yards (2nd at SMU) and 282 career points (3rd at SMU)...Named the Conference USA Offensive Player of the Year after rushing for 1,278 yards and 13 TDs in 2012...Selected 1st-Team All-C-USA 3 straight seasons (2010-12).

PREP Attended Oxford HS in Michigan where he was an All-State selection after rushing for 1,723 yards and 17 TDs...Threw for 3 TDs as a senior...Recorded 154 tackles, forced 8 fumbles and recovered 4 fumbles while playing defense...Finished 3rd at state in wrestling...Inducted into the Oxford HS Hall of Fame prior to the 2013 NFL season.

LINE'S NFL TOTALS

RUSHING			RECEIVING								
Year GP/GS	No.	Yds.	Avg.	Lg	TD	No.	Yds.	Avg.	Lg	TD	STT
2013 (Min)3/1	0	0	0.0	0	0	1	8	8.0	8	0	0
2014 (Min)1/0	0	0	0.0	0	0	0	0	0.0	0	0	1
2015 (Min)16/5	6	10	1.7	3	2	6	95	15.8	49	1	2
Playoffs1/0	0	0	0.0	0	0	2	7	3.5	11	0	1
2016 (Min)4/2	3	6	2.0	2	0	0	0	0.0	0	0	1
Total24/8	9	16	1.8	3	2	7	103	14.7	49	1	4
Playoffs 1/0	0	0	0.0	0	0	2	7	3.5	11	0	1

SINGLE-GAME CAREER HIGHS

Receptions	1 7x, last vs. Chicago, 12/20/1
Receiving Yards	49 at Detroit, 10/25/15
Long Reception	49 at Detroit, 10/25/15
Receiving TD	1 vs. Chicago, 12/20/15
Rushes	3 vs. NY Giants, 10/3/16
Rushing Yards	6 vs. NY Giants, 10/3/16

Rushing TD......1..... 1..... vs. Detroit, 9/20/15; vs. San Diego, 9/27/15

LINE'S TOUCHDOWNS	
Game	Play
vs. Detroit, 9/20/15	1 run
vs. San Diego, 9/27/15	1 run
vs. Chicago, 12/20/154 pass from	n T. Bridgewater
Total3 (2 rr	ushing, 1 receiving)



JEFF LOCKE #18

POSITION: PUNTER
HEIGHT/WEIGHT: 6-0/195
DOB: 9-27-89
HOMETOWN: GLENDALE, AZ

COLLEGE: UCLA
ACQUIRED: D5 (#155) '13
NFL SEASON: 4
VIKINGS SEASON: 4

2016 GP/GS 4/0 Career GP/GS 52/0 Playoffs GP/GS 1/0

- Set a Vikings rookie record with 75 punts, ranked 2nd with 23 punts inside the 20, ranked 2nd with a 44.2 gross punting average and ranked 3rd in team history with a 39.2 net average in 2013.
- Was born in Germany while his father was stationed there with the U.S. Air Force.

OFF THE FIELD Takes an active role in helping give back to U.S. military veterans, frequently visiting the VA hospital... Along with K Blair Walsh, makes weekly visits to a local children's hospital... Took part in Longest Day of Golf through Tee It Up for the Troops to benefit the troops in 2015 and 2016, playing 70 and 85 holes respectively... Appeared on the UCLA honor roll each year from 2008-2012... Was a 3-year representative on UCLA's student-athlete advisory council... Graduated with a degree in economics... Has interest in going back to school to earn his MBA and run his own business... Earned 1st-Team All-Pac 12 academic honors in 2012, was named 2nd-Team twice... Presented with the Athletic Director's Academic Excellence Award in 2012... Selected as UCLA's 2011-12 Male Student-Athlete of the Year... Enjoys military history books... Was born in Frankfurt, Germany, and has lived in Kansas and Arizona.

PRO Holds Vikings career record with 38.7 net punting average (min. 100 punts) and ranks 4th in team history with a 43.2 gross average (min. 100 punts)...Has only had 16 career touchbacks in 244 punts, a touchback mark of 6.6%, the 3rd-fewest in club history (min. 100 punts)...Ranked 2nd in Vikings rookie history with a 44.2 gross punting average in 2013 and ranked 3rd in team history with a 39.2 net average...Selected in 5th round (#155 overall), the highest-selected punter in Vikings history... Joins several former UCLA teammates with Vikings...The 1st PVK selected in the 2013 NFL Draft.

2016 Registered a 44.0 gross average, 40.7 net average and 3 boots inside the 20-yard line on 6 punts vs. NY Giants (10/3)... Yielded a 48.4-yard gross average, a 45.5-yard net average, 3 boots inside the 20-yard line and a season-long 62-yarder on 7 punts at Carolina (9/25)...Matched a franchise record with 5 punts inside the 20-yard line, including a 50-yarder to the Packers' 9, vs. Green Bay (9/18)...Punted 3 times, downing a 51-yarder on the Titans' 14-yard line, while not allowed a TB... Held for K Blair Walsh, who tied his own team record with 4 FGM in a season opener.

2015 Punted 66 times on the season and handled all holding duties on FGs and PATs for the NFC North champions...Held

for K Blair Walsh as he led the NFL with 34 FGs made on the season...Had season-best 44.0 net average vs. Detroit (9/20)... Season-high 47.7 gross average came at Oakland (11/15)... Booted season-long 61-yarder vs. 5t. Louis...Played in 1st career playoff action in Wild Card game vs. Seattle (1/10/16).

2014 Punted and handled holding duties on FGs and PATs for all 16 games...Booted a season-long 62-yard punt against Atlanta (9/28)...Recorded a 50+ yard punt in 14 of his 16 games for the 2nd-consecutive season...Kicked the exact same number of punts as his rookie campaign...Placed 21 kicks inside the 20-yard line, recorded 20 punts of 50+ yards and posted 2 boots of 60+ yards.

2013 Punted and handled holding duties on FGs and PATs for all 16 games as a rookie...Registered at least 150-yard punt in 14 of his 16 games and had 24 punts of 50+ for the season...Held on Blair Walsh's NFL-record 12th consecutive FG of 50+ yards at Wembley Stadium vs. Pittsburgh (9/29) during International Series game, a 54-yarder...Handled kickoff duties for Blair Walsh vs. Carolina (10/13)...Ranked 2nd in team rookie history with a 44.2 gross punting average...Finished 3rd in team rookie history with a 39.2 net average.

COLLEGE Appeared in 53 games at UCLA...Won back-to-back Pac-12 South Division Championships in 2011-12...Served as a special teams co-captain in 2012...Handled punting and kicking duties for UCLA...Ranks 2nd in UCLA history in punts (275), yardage (12,163) and punting average (44.23)...1st-Team All-Pac-12 as selected by the coaches in 2012, 2nd-Team All-Pac-12 in 2009, "10...Selected to play in the Senior Bowl...Named to The Sporting News All-Freshman team...As a senior, led Pac 12 punters with 35 punts inside the 20 (21 at or inside the opponent's 10-yard line)...Ranked 5th in the nation in gross punting average (44.3) in 2011...Earned the UCLA Tommy Prothro award in "11 for the Outstanding Special Teams Player, also shared the honor in 2009, "10...In 2010, ranked 1st in the Pac-10 and 4th in the NCAA in punting average...Recorded a career-long 81-yard punt at Arizona in 2009...Did not see action in 2008

PREP A 4-year letterman at Mountain Ridge HS in Glendale, AZ...Played WR, K and P...Was a Parade All-American, EA Sports Ist-Team All-American and ranked as the #1 kicker coming out of HS by ESPN.com...Appeared in the Under Armour All-American Game...As a senior, was selected All-Arizona and st-Team All-State...Team captain as a senior and named 5A all-state as a K...Standout in soccer...Named All-Region in soccer in the 3 years that he participated...Selected as 2 nd-Team All-State as a junior and Region Player of the Year.

LOCKE'S NFL TOTALS

YearGP/GS	No	Yds	Gr Avg	Net Avg	Long	IN20	50+	TBs
2013 (Min)16/0	75	3,316	44.2	39.2	65	23	23	3
2014 (Min)16/0	75	3,318	44.2	38.7	62	21	24	6
2015 (Min)16/0	66	2,746	41.6	37.8	61	23	10	5
Playoffs1/0	5	172	34.4	32.4	47	1	0	0
2016 (Min)4/0	23	989	43.0	40.6	62	12	9	2
Totals52/0	244	10,541	43.2	38.7	65	79	66	16
Playoffs1/0	5	172	34.4	32.4	47	1	0	0

SINGLE-GAME CAREER HIGHS

Punts	9	at Baltimore, 12/8/13
Punting Yards	397	at Baltimore, 12/8/13
Punting Average	56.7	at Chicago, 9/15/13
Net Average	50.3	at Miami, 12/21/14
Long Punt	65	at Chicago, 9/15/13
Inside 20-Yd line	5	vs. Green Bay, 9/18/16
50+ Yd Punts	4	at Carolina, 9/25/16
Kickoffs	3	vs. Carolina, 10/13/13



KEVIN McDERMOTT #47

POSITION: LONG SNAPPER **HEIGHT/WEIGHT:** 6-5/240 **DOB:** 1-12-90

HOMETOWN: NASHVILLE, TN

COLLEGE: UCLA
ACQUIRED: FA '15
NFL SEASON: 4
VIKINGS SEASON: 2

2016 GP/GS

Career GP/GS 43/0 (16/0-SF; 7/0-BAL; 20/0-MIN) **Playoffs GP/GS** 4/0 (1/0- MIN, 3/0-SF)

- Handled all snapping duties for the Vikings in his 1st season with the club in 2015.
- Played in all 16 regular season games for the 49ers and 3 playoff games in 2013, advancing to the NFC Championship.
- College teammates with P Jeff Locke at UCLA, was primary long snapper for Locke in 2011 and 2012.

OFF THE FIELD Political science major at UCLA...Has 1 brother, Conor, a standout OT at UCLA...Enjoys fishing and watching movies in free time...Has a white lab named Cash... Was a 3-sport athlete at Ensworth HS, competing in football, basketball and lacrosse...Got married during the 2015 offseason...Met his wife, Lauren, in college.

PRO Helped Vikings win NFC North title for first time since 2009 in his 1st season with Minnesota, taking over snapping duties for the entire regular season and Wild Card Playoff game...joined Vikings on 4/6/15...Was teammates with 2016 Vikings free agent pickup Alex Boone in San Francisco...Played in 23 career games, including 16 as a rookie with the 49ers in 2013...Helped the 49ers advance to the NFC Championship eame in 2013. while appearing in all 3 playoff contests.

2016 Handled all snapping duties at Tennessee (9/11) and helped Blair Walsh connect on an NFL-best 4 FGs in Week 1... Helped punt unit and Jeff Locke tie the team record for punts inside the 20 (5) vs. Green Bay (9/18)...Handled all snapping duties at Carolina (9/25) and vs. NY Giants (10/3).

2015 Took over long snapping duties during training camp and handled job throughout entire regular season and playoff game for the NFC North Champions...Snapped on Blair Walsh's NFL-leading 34 FGs during the season...Delivered snap on a pair of Walsh's game-winning FGs in consecutive games- a 36-yarder at Chicago (11/1) as time expired and a 40-yarder in OT vs. St. Louis (11/8)...Reunited during 2015 with college punter Jeff Locke, who serves as the Vikings holder.

2014 Signed by Baltimore (10/20), after Morgan Cox tore his ACL...Played in 7 games for the Ravens from 10/26 to 12/14.

2013 Appeared in all 16 regular season and 3 playoff games for the 49ers during rookie campaign...Helped San Francisco advance to the NFC Championship Game at Seattle (1/19/14).

COLLEGE Appeared in 28 games as the long snapper in his final 2 seasons at UCLA...Snapped to Vikings P Jeff Locke during the 2011 and 2012 campaigns, was teammates with Locke all 5 years the duo attended UCLA...Saw action in all 14 games in 2012, working as the snapper on all kicks during the season. Received honorable mention Academic All-Pac-12 team for the 2nd-consecutive year, selected to play in the Casino del Sol Collegiate All-Star Game as a senior....Saw action in all 14 games during the 2011 campaign, working as the snapper on all kicks during the season named honorable mention Academic All-Pac-12 team...Served as a reserve long snapper/TE as a redshirt freshman and sophomore after not seeing any game action as a true freshman in 2008.

PREP Played 4 seasons at Ensworth HS in Nashville, TN... Was team captain his senior year and a 3-time team captain for his basketball team...Was the 6th-ranked long snapper in the 2008 class by ProKicker.com...Was named to the TSSAA Basketball All-Region Tournament Team in 2008...Also played lacrosse for 3 seasons.

McDERMOTT'S CAREER GAMES	
Year	
2013 (SF)	16
Playoffs	3
2014 (Bal)	7
2015 (Min)	16
Playoffs	1
2016 (Min)	4
Totals	43
Playoffs	4

VIKINGS CARVE UP OPPONENTS ON THANKSGIVING

For the 4th time in team history the Vikings the team will travel to Detroit for a contest on Thanksgiving Day in 2016. The Vikings are 5-1 overall on games played on the holiday. The Vikings have not been featured on Thanksgiving Day since the 2000 season and have not been to the Motor City for Turkey Day since 1995, the only loss in the holiday series. The Vikings offense ruled the day in the 2000 game pictured at left when Randy Moss, Robert Smith, Cris Carter and Daunte Culpepper all celebrated the win with a drumstick.

VIKINGS THANKSGIVING DAY GAMES

at Detroit, 11/27/69	W, 27-0
at Dallas, 11/26/87	W, 44-38 (OT)
at Detroit, 11/24/87	W, 23-0
at Detroit, 11/23/95	L, 38-44
at Dallas, 11/26/98	W, 46-36
at Dallas, 11/23/00	W, 27-15
at Detroit. 11/24/16	11:30 a.m. CT. CBS





JERICK McKINNON #21

POSITION: RUNNING BACK HEIGHT/WEIGHT: 5-9/205 DOB: 5-3-92 HOMETOWN: MARIETTA, GA COLLEGE: GEORGIA SOUTHERN ACQUIRED: D3b (#96) '14 NFL SEASON: 3 VIKINGS SEASON: 3

2016 GP/GS 4/1 Career GP/GS 31/7 Playoffs GP/GS 1/0

 Started 1st career game vs. Detroit (10/12/14), joining fellow rookie Teddy Bridgewater as the 1st QB/RB rookie starting tandem since 1961 for the Vikings when Fran Tarkenton and Tommy Mason (11/19/61) 1st achieved the feat.

• Notched 1st career 2-TD performance vs. NY Giants (12/27/15), scoring on runs of 7 and 68 yards.

OFF THE FIELD Majored in general studies and is a semester shy of earning his bachelor's degree...Actively involved with the Vikings Community Relations efforts...Took part in February 2016 Vikings Winterfest in Duluth, MN, visiting fans in Northern Minnesota...Led Minnesota Wild fans in the "Let's play hockey" chant on 2/7/15 vs. the Colorado Avalanche at the Xcel Energy Center...Brother, Lester Norwood, was a DB at Florida from 1998-2002...Nicknamed "Jet"...Changed jersey from #31 to #21 during 2016 offseason to honor his mom.

PRO Started 6 of the 11 games he played as rookie...Became the 7th Vikings rookie RB to run for 100+ yards twice in a season...His 135 yards rushing vs. Atlanta (9/28/14) is the 6th most by a Vikings rookie in team history...Started 1st career game vs. Detroit (10/12/14), joining fellow rookie Teddy Bridgewater as the 1st QB/RB rookie starting tandem since 1961 for the Vikings when Fran Tarkenton and Tommy Mason opened the Detroit game on 11/19/61...Selected with the Vikings 2nd pick in the 3rd round of the 2014 Draft, the #96 overall selection... The pick was obtained as part of the Percy Harvin trade to Seattle in 2013.

2016 Tied for the team lead with 2 special teams tackles, caught 1 pass for 3 yards and had 1 carry for 6 yards at Tennessee (9/11)...Carried the ball twice for 2 yards and caught 1 pass for -1 yard vs. Green Bay (9/18)...16 carries for 45 yards at Carolina (9/25) in his first significant playing time of the season on offense after Adrian Peterson was placed in IR...Seasonhigh 85 rushing yards on 18 attempts while scoring his 1st TD of the season vs. NY Giants (10/3)...Also caught 3 passes for 10 yards against the Giants.

2015 Continued role as Vikings change-of-pace RB and is a strong presence in the passing game out of the backfield... Played in all 16 games and saw action in his 1st career playoff game...Had most productive games late in the season with season-high 76 yards receiving vs. Chicago (12/20) and season-high 89 rushing yards vs. NV Giants (12/27)...Ran for career-high 2 TDs vs. NY Giants, scoring on a 7-yard rush and career-long 68-yard run...Scored 1st career TD on a 17-yard pass from Teddy Bridgewater in win over Chicago (12/20) and hauled in a career-long 30-yard pass in the game, ending the day with 4 catches for 76 yards...Averaged 5.2 yards per carry on his 52 rushing attempts for the season...In final 3 regular season games he had 24 offensive touches for 231 yards and 3 TDs, an average of 9.6 yards per touch (14-114-2 rushing, 9-117-1 receiving).

2014 Led team with a 4.8 yards-per-carry average and ranked 2nd on team in rushing yards despite only playing in 11 games with 6 starts...Had promising rookie campaign cut short by back injury, placed on injured reserve on 12/6...Ran for a pair of 100-yard games...Ranked 3rd in the NFC in rushing yards by a rookie and 8th in the NFL with 538...Posted 5th-longest run by a rookie RB in the NFL in 2014, a 55-yard scamper vs.

Atlanta (9/28)...Tied for 7th-most starts by rookie RB in team history...Missed game vs. Carolina (11/30) with back injury and went on injured reserve on 12/6...Played in season opener at St. Louis (9/7) and caught 1st career pass from Matt Cassel, a 1-yarder...Had 1st career game with rushing attempt and reception vs. New England (9/14)...Had most productive day of his career with 135 yards rushing on 18 carries with a long of 55 vs. Atlanta (9/28), posting the 6th-most rushing yards in a game by a Vikings rookie...His 55-yard jaunt is the 4th longest by a Vikings rookie in team history and he became the 1st Vikings rookie to break the 100-vard mark since Adrian Peterson in 2007...Started 1st career game vs. Detroit (10/12) and led team in rushing and receiving, with 40 yards on 11 carries and 42 yards on 6 receptions...Ran for 103 yards on 19 carries against Bills #1-ranked NFL rush defense at Buffalo (10/19), his 2nd game of 100+ yards in 4 weeks.

COLLEGE Dynamic player who lined up at multiple positions during his 47-game collegiate career with 31 starts...Started at QB, WR, RB and CB during his tenure at Georgia Southern... Notched 17 career games with 100+ rushing yards...Ran for 3,899 career yards and 42 rushing TDs...Threw for 12 career TDs and caught 1 TD pass...As a sophomore, had 2 INTs at CB... Led team in rushing as a junior and senior...Named team MVP as a junior and senior...Scored winning TD as a senior as GSU won their 1st game over a BCS team at Florida, rushing for 125 yards on 9 carries against the Gators... As a junior, had 3rd-best single-season rushing mark in school history with 1,817 yards, trailing former Chicago Bear Adrian Peterson's school record by 115 yards...During sonhomore season in 2011, started 7 of the 13 games he played in...Ended 2011 season with 705 all-purpose yards and 9 TDs, catching his lone career TD...Played in 10 games as a true freshman, seeing most action at QB and WR... Selected to play in 2014 Senior Bowl.

PREP Earned All-State honors at QB from Atlanta Journal-Constitution and from Georgia Sportwriters as an athlete after his senior season at Sprayberry High in Marietta, GA...Earned Region VII AAAA Player of the Year...Threw for 1,500 yards and ran for 1,300 as a senior...Standout in track, running 100m, 200m, 4x100 relay and competed in long jump.



Jerick McKinnon and teammates visited fans during the 2016 Vikings Winterfest in Duluth, MN. The event gave the Vikings a chance to see fans in northern Minnesota and celebrate the year-round activities that make living in Minnesota special.

McKINNON'S NFL TOTALS

RUSHING						RECEIVING				
Year GP/GS	No.	Yds.	Avg.	Lg	TD	No.	Yds.	Avg.	Lg	TD
2014 (Min)11/6	113	538	4.8	55	0	27	135	5.0	17	0
2015 (Min)16/0	52	271	5.2	68t	2	21	173	8.2	30	1
Playoffs 1/0	2	7	3.5	6	0	3	22	7.3	9	0
2016 (Min)4/1	37	138	3.7	25	1	6	14	2.3	6	0
Total31/7	202	947	4.7	68t	3	54	322	6.0	30	1
Playoffs 1/0	2	7	3.5	6	0	3	22	7.3	9	0

RUSHING

Avg.

5.2

3.5

-0.5

7.5

TD

0

0

Long

1 0

> 4 0

1

55

Yards

1

7

-1

135

SINGLE-GAME CAREER HIGHS

2014.....Att.

9/14 vs. New England2

9/21........... @ New Orleans.............2

9/2818

Rushing Attempts	19 at Buffalo, 10/19/14
Rushing Yards	135 vs. Atlanta, 9/28/14
Long Rush	68t vs. NY Giants, 12/27/15
Rushing TDs	2 vs. NY Giants, 12/27/15
Receptions	6 vs. Detroit, 10/12/14
Receiving Yards	76 vs. Chicago, 12/20/15
Long Catch	30 vs. Chicago, 12/20/15
Receiving TD	1 vs. Chicago, 12/20/15

McKINNON'S TOUCHDOWNS
GAME PLAY
vs. Chicago, 12/20/1517 pass from T. Bridgewater
vs. NY Giants, 12/27/157t run, 68t run
vs. NY Giants, 10/3/164 run
Total 4 (3 rushing, 1 receiving)

McKINNON'S 100-YARD RUSHING GAMES							
GAME	Att/Yds/TD						
vs. Atlanta, 9/28/14	18/135/0						
@ Buffalo, 10/19/14	19/103/0						

Yards

0

5

9

17

No.

0

2

2

1

RECEIVING

Avg.

0.0

2.5

4.5

17.0

TD

0

0

Long

0

3 0

7 0

17

3/20 V3. Atlanta	133	7.3				17	17.0	- 17	
10/2 @ Green Bay7	24	3.4	10	0	3	22	7.3	8	0
10/12 vs. Detroit*11	40	3.6	9	0	6	42	7.0	13	0
10/19 @ Buffalo*19	103	5.4	29	0	2	-2	-1.0	4	0
10/26 @ Tampa Bay* 16	83	5.2	28	0	1	-1	-1	-1	0
11/2 vs. Washington* 14	54	3.9	15	0	3	14	4.7	15	0
11/16 @ Chicago* 8	38	4.8	23	0	4	20	5.0	14	0
11/23 vs. Green Bay*15	54	3.6	10	0	3	9	3.0	8	0
11/30 vs. Carolina Il	IACTIVE								
12/7vs. NY JetsINJ	URED RES	ERVE							
12/14 @ DetroitIN	URED RES	ERVE							
12/21 @MiamiIN	URED RES	ERVE							
12/28 vs. ChicagoIN	URED RES	ERVE							
Totals GP/GS: 11/6 113	538	4.8	55	0	27	135	5.0	17	0
	F	RUSHING				RI	CEIVING		
2015Att.	Yards	Avg.	Long	TD	No.	Yards	Avg.	Long	TD
9/14 @ San Francisco3	20	6.7	15	0	2	8	4.0	10	0
9/20 Detroit3	6	2.0	3	0	0	0	0.0	0	0
9/276	18	3.0	9	0	0	0	0.0	0	0
10/4 at Denver1	6	6.0	6	0	0	0	0.0	0	0
10/181	2	2.0	2	0	0	0	0.0	0	0
10/25 @ Detroit9	36	4.0	9	0	1	1	1.0	1	0
11/1@ Chicago2	18	9.0	16	0	0	0	0.0	0	0
11/8 St. Louis 0	0	0.0	0	0	2	11	5.5	9	0
11/15 @ Oakland 0	0	0.0	0	0	1	7	7.0	7	0
11/22 Green Bay 0	0	0.0	0	0	2	15	7.5	13	0
11/29 @ Atlanta5	33	6.6	10	0	0	0	0.0	0	0
12/6 Seattle 4	18	4.5	12	0	3	6	2.0	7	0
12/10 @ Arizona 0	0	0.0	0	0	1	8	8.0	8	0
12/207	10	1.4	4	0	4	76	19.0	30	1
12/277	89	12.7	68t	2	2	8	4.0	7	0
1/3/16 @ Green Bay 4	15	3.8	10	0	3	33	11.0	15	0
Totals GP/GS: 16/0 52	271	5.2	68t	2	21	173	8.2	30	1
PLAYOFFS									
1/10/16 Seattle2	7	3.5	6	0	3	22	7.3	9	0

	F	RUSHING			RECEIVING				
2016Att.	Yards	Avg.	Long	TD	No.	Yards	Avg.	Long	TD
9/11 @ Tennessee 1	6	6.0	6	0	1	3	3.0	3	0
9/182	2	1.0	2	0	1	-1	-1.0	-1	0
9/25 @ Carolina16	45	2.8	14	0	1	2	2.0	2	0
10/3 vs. NY Giants*16	85	4.7	25	1	3	10	3.3	6	0
10/9 vs. Houston									
10/23 @ Philadelphia									
10/31@ Chicago									
11/6vs. Detroit									
11/13 @ Washington									
11/20 vs. Arizona									
11/24 @ Detroit									
12/1vs. Dallas									
12/11@ Jacksonville									
12/18 vs. Indianapolis									
12/24 @ Green Bay									
1/1/17 vs. Chicago									
Totals GP/GS: 4/1 37	138	3.7	25	1	6	14	2.3	6	0



DAVID MORGAN #89

POSITION: TIGHT END HEIGHT/WEIGHT: 6-4/265 DOB: 5-19-93 HOMETOWN: MARBLE FALLS, TX COLLEGE: TEXAS-SAN ANTONIO ACQUIRED: D6b (#188) '16 NFL SEASON: R VIKINGS SEASON: R

 2016 GP/GS
 Career GP/GS
 Playoffs GP/GS

 3/0
 3/0
 0/0

- The 1st player ever drafted to the NFL in UTSA history, a football program that began in 2010.
- Garnered 2nd-Team All-America recognition as a senior, becoming the first UTSA Roadrunner to receive the honor.

OFF THE FIELD Earned business management degree and played final season of college ball as a graduate...Enjoys hunting and fishing...Father played football at Shippensburg... Aspires to a career in high school coaching...Is 2nd cousins with former PGA golfer Gil Morgan, a member of 2 Ryder Cup teams...UTSA played its home games at the Alamodome.

PRO The 1st player drafted from Texas-San Antonio in the history of the fledgling football program...Invited to 2016 Scouting Combine and to play in East-West Shrine Game but did not compete in game...Selected with Vikings 2nd choice in the 6th round (#188 overall).

2016 Appeared in his first NFL game at Tennessee (9/11)... Contributed on offense and special teams at Tennessee (9/11), vs Green Bay (9/18) and at Carolina (9/25)...Inactive vs. NY Giants (10/3).

COLLEGE Capped standout career at UTSA with best season as a senior...Hauled in 45 passes for 566 yards and 5 TDs as a senior...Hauled in 45 passes for 566 yards and 5 TDs as a senior...Earned 2nd-Team All-America honors from USA TODAY...Named 2nd-Team All-Conference USA as a senior and honorable mention as a junior...Set then school records with 9 receptions in a game, achieving the feat twice, at Arizona and vs. Louisiana Tech in 2015...Set school record with 2 TD receptions in a game vs. Louisiana Tech in 2015...Had career-high 109 receiving yards against Arizona...Started all 12 games he played in 2015...Opened 6 of the 9 games he played as a junior... Caught his lone TD of the season vs. Arizona and had season-best 5 receptions...Started 2 of the 11 games he played in 2013 after being sidelined for 2012 season by injury...Missed season opener as a sophomore in 2013 due to lingering injury...Caught 7 passes on the season...Redshirted in 2012 with season-

ending injury...Saw action in all 10 games and started 2 as a true freshman...Made 1st career start at Sam Houston State... Hauled in career-long reception with 63-yard catch-and-run in season opener vs. Northeastern State...Scored 1st career TD on 10-yarder at Southern Utah.

PREP Earned 2nd-Team Class 4A All-State honors as a senior at Marble Falls (TX) High...Named 1st-Team All-CenTex and All-District 25-4A as a WR...Reeled in 14 TDs as a senior and 8 as a junior...All-District hoice as a junior...Named Academic All-District 3 times and named Honoable Mention Academic All-State...Played basketball and soccer in high school.

MORGAN'S CAREER GAME-BY-GAME				
2016No	Yards	Avg.	Lg	TD
9/11 @ Tennessee 0	nanus	0.0	L.S	0
9/18 vs. Green Bay 0	n	0.0	n	n
			•	•
9/25 @ Carolina 0	0	0.0	0	0
10/3 vs. NY Giants II	VACTIVE			
10/9 vs. Houston				
10/23 @ Philadelphia				
10/31@ Chicago				
11/6vs. Detroit				
11/13 @ Washington				
11/20 vs. Arizona				
11/24 @ Detroit				
12/1vs. Dallas				
12/11 @ Jacksonville				
12/18 vs. Indianapolis				
12/24 @ Green Bay				
1/1/17 vs. Chicago				
Totals GP/GS: 3/0 0	0	0.0	0	0



CAPTAIN MUNNERLYN #24

POSITION: CORNERBACK HEIGHT/WEIGHT: 5-9/195 DOB: 4-10-88 HOMETOWN: MOBILE. AL COLLEGE: SOUTH CAROLINA ACQUIRED: FA '14 NFL SEASON: 8 VIKINGS SEASON: 3

2016 GP/GS 4/3 Career GP/GS 113/75 (77/50-CAR; 36/24-MIN) Playoffs GP/GS 2/1 (1/0-MIN, 1/1-CAR)

- · Has scored 6 career defensive TDs, 5 on INT returns and 1 FR.
- Holds Carolina Panthers career INT return TD record with 5 and twice tied for single-season record with 2, achieved in both 2012 and 2013.
- Broke open game at Green Bay (1/3/16) with 55-yard fumble recovery TD when Everson Griffen stripped Aaron Rodgers in the game that gave the Vikings the 2015 NFC North title.
- · Has not missed a game in the past 4 seasons.

OFF THE FIELD Active with March of Dimes charities, a cause close to his heart as he was a premature baby himself...Majored in criminal justice at South Carolina...Was college teammates and roommates with former Viking LB Jasper Brinkley...Named after his great grandfather-Captain Moore...Married to Lakisha and has 2 sons, Captain and Champ, and daughter, Eden...Has hosted youth football camps in Mobile each season he's been in the NFL...Owns a trucking company, L4R Trucking...Is in the process of getting his real estate license.

PRO In his 1st season in purple, helped the Vikings defense improve from 31st to 7th in pass yards allowed during the 2014 campaign...Joined Minnesota as a free agent on 3/13/14... Has returned 5 of his 11 career INTs for TDs...2nd in NFL from 2010-14 with 5 INT return TDs...Scored 6th career TD, 1st by FR, in 2015 regular season finale at Green Bay (1/3/16)...Holds Panthers career INT return TD record with 5 and is tied for the club single-season record with 2, a feat he achieved in 2012 and in 2013, the only Panthers player to have multiple INT return TDs in a season twice...Helped Panthers win NFC South title in 2013 and earn #2 seed in NFC playoffs...Originally joined Panthers as a 7th-round (#216) pick in the 2009 NFL Draft.

HONORS Named **2015 Korey Stringer Good Guy Award** winner by media covering the Vikings.

2016 Totaled 2 tackles at Tennessee (9/11)...Started at nickel and had 5 tackles, 1 TFL and 1 PD vs Green Bay (9/18)...Started at nickel at Carolina (9/25), his former team, and had 6 tackles...Started vs. NV Giants (10/3) and totaled 8 tackles.

2015 Settled into nickel back role, playing in all 16 games and playoff game with 5 starts...Had 2 INTs on the season and scored 1st career FR TD on a 55-yarder at Green Bay (1/3/16)... Helped Vikings rank #5 in the NFL in defensive points allowed at 18.9 ppg, a key element in the Vikings winning the NFC North title for the 1st time since 2009 and hosting a Wild Card Playoff game...Started games at Denver (10/4), at Oakland (11/15), vs. Green Bay (11/22), vs. Seattle (12/6) and vs. NY Giants (12/27)... Had season-best 7 tackles at Oakland (11/15) and at Arizona (12/20)...Snared INTs at Atlanta (11/29) and vs. NY Giants (12/27)... Posted 1st sack as a Viking vs. Green Bay (11/22) when he corralled Aaron Rodgers...Forced a fumble vs. Detroit (9/20) and had a FR vs. San Diego (9/27) and at Green Bay (1/3/16).

2014 Matched a career-high 16 starts in his 1st season as a Viking...Began his Viking career against St. Louis (9/7) in the season opener with 5 unassisted tackles in his 1st start as a Viking, helping the team to a 34-6 win...Recorded INTs in back-to-back weeks against Mike Glennon (TB) and Robert Griffin III (Was.) 10/26 and 11/2, respectively...Finished the season tied for 4th on the team with 7 PDs...9th on the team with 69 total tackles...Helped the Vikings defense improve from

31st in passing yards per game in 2013 to 7th during the 2014 campaign...Helped increase the INT total among all Viking DBs from 6 in 2013 to 12 in 2014.

2013 Started all 16 regular season games and NFC Divisional Playoff game vs. San Francisco, his 1st career playoff game... Started all 16 games for 1st time in his career...Scored TDs on both INTs during the season, matching the team record for a single season, a mark he also tied in 2012...Helped Panthers defense rank #3 in the NFL in total defense...Ranked 3rd on team with 86 tackles and led club with 13 passes defensed... Led Panthers with 86 INT return yards...Had career-best 3.5 sacks...Scored TDs on INTs vs. St. Louis (10/20) and vs. NY Jets (12/15)...Scored on INT vs. Rams on 1st play of the game, notching the 2nd-fastest score in Panthers franchise history, a mere:21 seconds into the game...Added a career-high 2.0 sacks along with the INT-return TD vs. NY Jets...Notched career-best 13 tackles at Miami (11/24)...Had 1.5 sacks on Drew Brees vs. New Orleans (12/22)...Forced a fumble on Adrian Peterson at Vikings (10/13).

2012 Started 11 of his 16 games during the season...Tied team record with 2 INT return TDs, taking back both INTs on the season for TDs...Notched 66 tackles for Panthers defense that ranked #10 in the NFL in total defense...Started 11 of the final 12 games of the season...Led team with 14 punt returns... Scored on 33-yard INT return TD vs. Seattle (10/7) and took back a Josh Freeman pass 74 yards for a score vs. Tampa Bay (11/18)...Had season-high 7 tackles vs. Denver (11/11) and at New Orleans (12/30).

2011 Started all 14 games he played...Notched 55 tackles and a pair of sacks, the first 2 sacks of his career...Missed final 2 games of season with hamstring injury, going on injured reserve on 12/23...Posted 1st career sack vs. New Orleans (10/9) when he caught Drew Brees on a blitz...Caught Vikings QB Christian Ponder vs. Minnesota (10/30) and later in the game had a FF and FR on the same play against WR Percy Harvin.

2010 Played in all 16 and started 5 games...Led team with 10 passes defensed and tied for 2nd on club with 3 INTs... Scored 1st INT return TD at Cleveland (11/28), returning a Jake Delhomme pass 30 yards for the score...Notched 1st career INT vs. Cincinnati (9/26) off Bengals QB Carson Palmer...Had 30 punt returns with a 10.9-yard average...Returned a pair of kickoffs during the season...Started 5 of the final 6 games of the season.

2009 Saw action in 15 games and made 4 starts...Averaged 9.0 yards per return on 31 punt returns during the season... Notched 1st career start vs. Buffalo (10/25)...Posted 1st career FR at New England (12/13)...Had a FF on Eli Manning at NY Giants (12/27)...Made NFL debut in season opener vs. Philadelphia (9/13)...Drafted in 7th round (#216) by Carolina.

COLLEGE Started 28 of his 36 career games at South Carolina...Declared for NFL Draft after his junior season...Had career 127 tackles, 5 INTs, 2.0 sacks and 19 PBU...Scored TD on an 81-yard blocked FG return vs. Kentucky as a junior in 2008 and also had 84-yard KOR during game...Named 1st-Team All-SEC in 2007...Started 6 games as a freshman in 2005.

PREP Standout at Murphy HS in Mobile, AL...Earned All-State as a senior and was All-Region 3 times...Helped team to a 10-2 mark as a senior and finished as regional runner-up...Won Class 6A state title in the 100m as a junior in high school.

MUNNERLYN'S NFL TOTALS

		Tackles								Special
YearGP/GS	Solo	Asst.	Total	Sacks	INTs	PBU	TFL	QBH	FF/FR	Teams
2009 (Car)15/4	35	8	43	0.0	0	2			1/1	4
2010 (Car)16/5	41	6	47	0.0	3 (37)	10			1/0	0
2011 (Car)14/14	36	19	55	2.0	0	7			1/1	6
2012 (Car)16/11	51	15	66	0.0	2 (107)	6			0/0	2
2013 (Car)16/16	60	26	86	3.5	2 (86)	13		3	1/1	0
Playoffs1/1	4	0	4	0.0	0	0		0	0/0	0
2014 (Min)16/16	54	15	69	0.0	2 (1)	7	1	0	0/1	1
2015 (Min)16/5	48	8	56	1.0	2 (30)	7	4	3	1/2	0
Playoffs1/0	2	0	2	0.0	0	0	0	0	0/0	0
2016 (Min)4/3	13	8	21	0.0	0	1	1	0	0/0	0
Totals113/75	338	105	443	6.5	11 (261)	53	6	6	5/6	13
Playoffs2/1	6	0	6	0.0	0	0		0	0/0	0

SINGLE-GAME CAREER HIGHS

Tackles	9	3x, last vs. New Orleans, 12/22/13
Solo Tackles	8	at Miami, 11/24/13
Passes Defensed	3	at Seattle, 12/5/10
Forced Fumble	1	4x, last vs. Detroit, 9/20/15
Fumble Recovery	1	8x, last @ Green Bay, 1/3/16
Long Fumble Return	55t	at Green Bay, 1/3/16
Sacks	2.0	vs. NY Jets, 12/15/13
Interception	1	11x, last vs. NY Giants, 12/27/15
Long INT Return	74t	vs. Tampa Bav. 11/18/12

	MUNHERLYN'S SACKS GAME		
	GAME	QB	SACK
	vs. New Orleans, 10/9/11	. Drew Brees	1.0
	vs. Minnesota, 10/30/11	. Christian Ponder	1.0
	vs. NY Jets, 12/15/13	. Geno Smith	2.0
	vs. New Orleans, 12/22/13	. Drew Brees	1.5
	vs. Green Bay, 11/22/15	. Aaron Rodgers	1.0
	Total	-	6.5
	MUNICIPALITY TOUCHDOWNS		
ı	AUDINEDI VALIC TOUCUDOUNIC		

MUNNERLYN'S TOUCHDOWNS GAMEat Cleveland, 11/28/10	PLAY
at Cleveland, 11/28/10	37-yd INT return
vs. Seattle, 12/5/10	33-yd INT return
vs. Tampa Bay, 11/18/12	74-yd INT return
vs. St. Louis. 10/20/13	45-vd INT return
vs. NY Jets, 12/15/13at Green Bay, 1/3/16	41-yd INT return
at Green Bay, 1/3/16	55-yd FR return
Total	

MUNNERLYN'S INTERCEPTIONS	
GAME	.QB INT (YDS)
vs. Cincinnati, 9/26/10	Carson Palmer1 (2)
at Cleveland, 11/28/10	
at Seattle, 12/5/10	
vs. Seattle, 10/7/12	
vs. Tampa Bay, 11/18/12	
vs. St. Louis, 10/20/13	
vs. NY Jets, 12/15/13	
at Tampa Bay, 10/26/14	
vs. Washington, 11/2/14	
at Atlanta, 11/29/15	
vs. NY Giants, 12/27/15	
Total	11 (261)



Captain Munnerlyn, who was born 3 months premature and spent the 1st full year of his life in the hospital, hosted a family impacted by premature birth at the team's facility during the 2016 offseason. Becca Hillstead introduced Munnerlyn to her twin daughters, Olivia and Layla, then 22 months old. At the time of their birth, Layla weighed 2.2 pounds and Olivia weighed just 13 ounces, about the size of a smart phone. Because of his personal experience, Munnerlyn said premature bables have a special place in his heart, which is why he's active with March of Dimes, a leading nonprofit organization for pregnancy and baby health.



TERENCE NEWMAN #23

POSITION: CORNERBACK HEIGHT/WEIGHT: 5-10/197 DOB: 9-4-78 HOMETOWN: SALINA, KS COLLEGE: KANSAS STATE ACQUIRED: FA '15 NFL SEASON: 14 VIKINGS SEASON: 2

2016 GP/GS 4/4 Career GP/GS 193/191 (133/131-DAL;41/41-CIN; 20/20-MIN) **Playoffs GP/GS** 8/7 (5/5-DAL; 2/1-CIN; 1/1-MIN)

- The Vikings most-senior defender, enters his 14th season.
- Played for Mike Zimmer in Dallas from 2003-06 and in Cincinnati from 2012-13 before joining the Vikings in 2015.
- 2-time Pro Bowler ranks 1st among active DBs with 192 games played and 2nd among active NFL players with 41 career INTs.

OFF THE FIELD Active in community service throughout his career in both Dallas and Cincinnati, supporting many causes including Children's Cancer Fund, Leukemia and Lymphoma Society, American Diabetes Association and Salvation Army... Avid golfer...Started "Breakfast Buddies," a program similar to Big Brothers Big Sisters, in his hometown.

HONORS Pro Bowler in 2007 and 2009...Selected All-Rookie in 2003 by Pro Football Weekly...Named NFC Defensive Player of the Week after recording 3 INTs at Washington (12/14/03)... Named NFC Defensive Player of the Week after recording 2 INTs at Oakland (11/15/15).

PRO Has played in 193 games, starting 191...Twice named NFC Defensive Player of the Week in his career, once as a rookie and again in his 13th season...Drafted by Dallas in the 1st round (#5 overall) of the 2003 NFL draft...2-time Pro Bowl honoree (2007, 2009), has 40 career INTs...Has played more games than any other active NFL DB...Played for Vikings Head Coach Mike Zimmer in Dallas from 2003-06 and in Cincinnati from 2012-13...Played for Vikings LBs Coach Adam Zimmer when he was the Assistant DBs coach for the Bengals during the 2013 season...Helped Dallas rank in the top-10 in total defense 5 times in his 9 years as a Cowboy and aided Cincinnati to top-10 rankings 2 out of 3 years... Has been on 8 playoff teams, including 3 division-winning squads (Dallas - 2007, 2009; Minnesota 2015)...Has played in 8 career playoff games, starting 7... Appeared in 133 games with 131 starts recording 33 INTs with the Cowboys from 2003-11...Released by Dallas on 3/14/12 and signed with Cincinnati on 4/13/12...Grabbed 5 INTs and started all 41 games he appeared in with the Bengals over the 2013-14 seasons...Signed with the Vikings on 3/27/15.

2016 Corralled 7 tackles (6 solo) at Tennessee (9/11)...Had 3 tackles and 2 PDs vs. Green Bay (9/18)..Registered his 41st career INT and 5 tackles at Carolina (9/25)...Had 4 tackles (3 solo) vs. NY Giants (10/3).

2015 Snared 3 INTs, his most since 2011 with Dallas...Started every game, including Wild Card Playoff...Opened 15 regular season games at LCB and 1 at S due to injuries in the defensive backfield, his 1st career start at S...Earned NFC Defensive Player of the Week after a 2-INT day in the win at Oakland (11/15), the 2nd time in his caerer winning the award and the 1st since 2003...Grabbed his 40th career INT at Atlanta (11/29)... Helped the Vikines rank #5 in the NFL in defensive points

PICK KINGS

Terence Newman is ranked 2nd among all active NFL players with 41 INTs, 20 of which have come with Mike Zimmer as his defensive coordinator or head coach (12 in DAL, 4 in CIN, 4 in MIN).

allowed at 18.9...Led Vikings with 3 INTs...His 76 tackles are his most since 2010 in Dallas when he posted 81...Had 12 tackles, matching his career high, at Chicago (11/1)...Notched 6th career multi-INT game at Oakland (11/15).

2014 Started all 13 games he appeared in...Led Cincinnati with 14 PDs...Added 71 tackles, 5th on the team...Recorded 1 INT on the season, picking off Josh McCown at Tampa Bay (11/30)... Had season highs in tackles (10) and PDs (3) and recorded his lone special teams tackle of the year vs. Atlanta (9/14)...Did not start and had 3 tackles and 1 PD in the Wild Card playoff loss at Indianapolis (1/4/15).

2013 Played in and started 13 games...Logged 51 tackles and 2 INTs...Ranked 2nd on the team with 14 PDs...Had a seasonhigh 6 tackles, 1 INT and returned a fumble 58 yards for the game winning TD vs. Green Bay (9/22)...Was inactive due to injury for the final 3 regular season games and for the Wild Card loss vs. San Diego.

2012 Started all 15 games he appeared in...Had 75 tackles, 2 INTs and a team-leading 14 PDs...Snared both INTs on the season and tied a career high with 4 PDs against Peyton Manning when hosting the Broncos (11/4)...His 2-INT output marked his 5th career multi-INT game in his career...Started in the Wild Card playoff loss at Houston (1/5/13) tallying 7 tackles and 1 PD.

2011 Missed the 1st 2 games of the season with an injury and started the remaining 14 games...Tied for the team lead with 4 INTs and 10 PDs...Corralled 57 tackles...Intercepted 2 passes vs. Buffalo (11/13), including one returned 43 yards for a TD.

2010 Started all 16 games...Totaled career highs in tackles (81) and INTs (5)...Had 2 INTs at Philadelphia (1/2/11) in the season finale, his 3rd multi-INT game of this career.

2009 Started all 16 games en route to his 2nd Pro Bowl nod... Had 68 tackles, 3 INTs and a career-high 21 PDs helping the Cowboys to an 11-5 record and the NFC East crown...Forced a career-best 3 fumbles...Returned an INT 27 yards for a TD vs. Carolina (9/28)...Started both playoff contests, a Wild Card victory vs. Philadelphia (1/9/10) and a Divisional Round loss at Minnesota (1/17/10).

2008 Appeared and started in 10 games, missing time due to groin and abdominal injuries...Had 39 tackles, 4 INTs and 13 PDs for the NFL's 5th ranked passing defense...Intercepted Eli Manning 2 times vs. the NV Giants (12/14).

2007 Earned 1st Pro Bowl selection helping Dallas secure the NFC East with a 13-3 record...Played in 13 games and started 11...Tallied 52 tackles with 4 INTs...Recorded a career high with 129 INT return yards on the season, including a 70-yard return at Buffalo (10/8) and a 50-yard TD, his 1st career INT TD, vs. NY Jets (11/22)...Had an INT in 3 consecutive games picking off passes vs. Washington (11/18), vs. NY Jets (11/22) and vs. Green Bay (11/29)...Cowboys defense finished 9th in total defense... Started Divisional Round loss vs. NY Giants (11/3/08).

2006 Started all 16 games for the 4th consecutive season... Had 66 tackles and 1 INT...Helped Dallas to a 9-7 record and a Wild Card berth...Had most prolific season as a punt returner averaging 10.1 yards on 20 returns, including a 56-yard TD vs. Detroit (12/31)...Started the Wild Card loss at Seattle (1/6/07) and totaled 6 tackles and 2 PDs in his 2nd playoff appearance.

2005 Started all 16 games...Recorded 70 tackles, 3 INTs, 15 PDs and 1 sack...Returned 10 punts for 55 yards...Recorded 2nd career sack bringing down Donovan McNabb vs. Philadelphia (10/9).

2004 Started all 16 games...Totaled 66 tackles and set a career high with 12 tackles vs. Pittsburgh (10/17)...Led the team with 4 INTs becoming the 1st Cowboy since Everson Walls (1981-82) to lead the team outright in consecutive seasons.

2003 Started all 16 games for the NFL's top-ranked defense, earning All-Rookie honors by *Pro Football Weekly.*..Recorded 80 tackles and 4 INTs helping Dallas rank 1st in pass defense for the 3rd time in team history...Had a career day picking off Tim Hasselbeck 3 times at Washington (12/14) and was named NFC Defensive Player of the Week...Helped Dallas to 10-6 record and a playoff berth...Started 1st playoff game in the Wild Card loss at Carolina (1/3/04).

COLLEGE Played 4 seasons (1999-2002) at Kansas State... Redshirted in 1998...A consensus All-America selection and the 1st Kansas State player to win the Jim Thorpe Award as nation's top DB...Named the Big 12 Defensivie Player of the Year as a senior...Holds career totals of 133 tackles, 10 INTs and 32 PDs...Was teammates with former Vikings LB Ben Leber at Kansas State from 1999-2001...Also participated in track, setting a school record in the 100-meter dash (10.20 seconds) and winning 2 Big 12 100-meter championships.

PREP Helped Central H5 in Salinas, K5 capture the 1996 football State Championship vs. Liberal H5...Lettered twice in football, 3 times in track, 3 times in basketball and once in baseball for the Mustangs...State champion in the 100, 200, 400 and 2nd in the long jump...Was heavily recruited for track, receiving offers from nearly every top program.

NEWMAN'S NFL TOTALS

		Tackles	;							Special
Year GP/GS	Solo	Asst.	Total	Sacks	INTs	PBU	TFL	QBH	FF/FR	Teams
2003 (Dal)16/16	69	11	80	1.0	4	14	2.5	-	0/1	0
Playoffs1/1	5	0	5	0.0	0	0	0.0	-	0/0	0
2004 (Dal)16/16	61	5	66	0.0	4	13	1.0	-	2/0	0
2005 (Dal)16/16	55	15	70	1.0	3	15	1.0	-	1/4	0
2006 (Dal)16/16	54	12	66	0.0	1	12	1.0	-	0/0	1
Playoffs1/1	5	1	6	0.0	0	1	0.0	-	0/0	0
2007 (Dal)13/11	51	11	62	0.0	4	15	0.0	-	1/0	0
Playoffs1/1	0	0	0	0.0	0	0	0.0	-	0/0	0
2008 (Dal)10/10	31	8	39	0.0	4	13	3.0	-	0/1	0
2009 (Dal)16/16	54	14	68	0.0	3	21	2.0	-	3/0	0
Playoffs2/2	8	2	10	0.0	0	1	0.0	-	0/0	0
2010 (Dal)16/16	67	14	81	0.0	5	14	2.0	-	0/1	0
2011 (Dal)14/14	40	17	57	0.0	4	10	1.0	-	0/1	0
2012 (Cin)15/15	49	26	75	0.0	2	14	4.0	-	1/2	2
Playoffs1/1	7	0	7	0.0	0	1	0.0	-	0/0	0
2013 (Cin)13/13	44	7	51	0.0	2	14	4.0	-	0/1	0
PlayoffsInactive										
2014 (Cin)13/13	47	24	71	0.0	1	14	0.0	-	0/0	0
Playoffs1/0	3	0	3	0.0	0	1	0.0	-	0/0	0
2015 (Min)16/16	58	18	76	0.0	3	14	3.0	-	0/0	0
Playoffs1/1	1	0	1	0.0	0	0	0.0	-	0/0	0
2016 (Min)4/4	15	4	19	0.0	1	3	0.0	-	0/0	0
Totals 192/190	695	186	881	2.0	41	186	24.5	-	8/11	3
Playoffs 8/7	29	3	32	0.0	0	4	0.0	-	0/0	0

		PUNT F	RETURN:	5	
Year GP/GS	No.	Yds.	Avg.	Lg	TD
2004 (Dal)16/16	2	13	6.5	7	0
2005 (Dal)16/16	10	55	5.5	26	0
2006 (Dal)16/16	20	202	10.1	56t	1
Playoffs 1/1	1	17	17.0	17	0
2007 (Dal)13/11	4	26	6.5	13	0
2009 (Dal)16/16	2	-11	-5.5	0	0
Total16/16	38	285	7.5	56t	1
Playoffs1/1	1	17	17.0	17	0

SINGLE-GAME CAREER HIGHS

Tackles	12	vs. Pittsburgh, 10/17/04
Solo Tackles	11	vs. Pittsburgh, 10/17/04
Passes Defensed	5	at Oakland, 11/15/15
Forced Fumble	1	8x, last vs. Cleveland, 9/16/12
Fumble Recovery	2	vs. Denver, 11/24/05
Sacks	1.0	vs. Arizona, 10/5/03; vs. Philadelphia, 10/9/05
Interception	3	at Washington, 12/14/03
Long INT Return	70	at Buffalo 10/8/07
Punt Returns	3	4x, last vs. NY Jets, 11/22/07
Punt Return Yards	56	vs. Detroit, 12/31/06
Long Punt Return	56t	vs. Detroit, 12/31/06
Punt Return Avg	13.3	vs. Washington, 9/17/06 (min. 3 returns)
Punt Return TD	1	vs. Detroit. 12/31/06

NEWMAN'S INTERCEPTIONS GAME	
	1 (-18) 2 (4)

GAME QB	INT
vs. Seattle, 11/6/11 Tarvaris Jackson	
vs. Buffalo, 11/13/11 Ryan Fitzpatrick	
vs. Denver, 11/4/12 Peyton Manning	
at Baltimore, 11/10/13 Joe Flacco	1 (9)
vs. Green Bay, 9/22/13 Aaron Rodgers	1 (-1)
at Tampa Bay, 11/30/14 Josh McCown	
at Oakland, 11/15/15 Derek Carr	
at Atlanta, 11/29/15 Matt Ryan	
at Carolina, 9/25/16 Cam Newton	
Total	
	,,
NEWMAN'S SACKS	
GAME QB	SACKS
vs. Arizona, 10/5/03 Jeff Blake	
vs. Philadelphia, 10/9/05 Donovan McNabb	
Total	
NEWMAN'S TOUCHDOWNS	
GAME	PLAY
vs. Detroit, 12/31/0656-yd pi	
vs. NY Jets, 11/22/0750-yd	

vs. Buffalo, 11/13/11.......43-yd INT return



CORDARRELLE PATTERSON #84

vs. Carolina, 9/28/09.....

vs. Green Bay, 9/22/13.....

POSITION: WIDE RECEIVER HEIGHT/WEIGHT: 6-2/220 DOB: 3-17-91 HOMETOWN: ROCK HILL, SC

COLLEGE: TENNESSEE ACQUIRED: D1c (#29) '13 NFL SEASON: 4 VIKINGS SEASON: 4

...... 27-yd INT return

....58-yd fumble return

- Set Vikings record and tied NFL mark with 109-yard KO return on opening kickoff vs. Green Bay (10/27/13), setting mark for longest NFL KO return and tying the longest play in NFL history.
- Tied for Vikings team record with 2 KOR TDs in a season (2013, 2015) and is 1 shy of the Vikings career KOR TD record (5).
- Earned 2013 1st-Team AP All-Pro honors and Pro Bowl berth, only the 3rd Vikings rookie to earn 1st-Team honors from the AP.

OFF THE FIELD Majored in communications at UT and returned to campus in 2014 offseason...Has a daughter, Cienna...Threw out 1st pitch at Twins game vs. Kansas City in April 2014...Active in the local sports scene, regularly attending Wild, Timberwolves and Twins games...Responded to a 1st-grader's request for a visit to a Maple Grove, MN school in May 2014...Shares hometown of Rock Hill, SC, with fellow NFL 1st-rounders Jadeveon Clowney and Stephon Gilmore...Junior college teammate with Vikings DT Toby Johnson at Hutchinson CC where and a fellow Blue Dragon alum with Vikings QB Shaun Hill.

HONORS Named 1st-Team All-Pro by PFWA in 2015...Named 1st-Team All-Pro by Associated Press in 2013...Selected to Pro Bowl in 2013...Voted Vikings Special Teams MVP and Vikings Children's Fund Rookie of the Year by teammates in 2013...NFC Special Teams Player of the Month in September 2013...NFC Special Teams Player of the Week vs. Green Bay (10/27/13)... NFL Offensive Rookie of the Month in December 2013.

PRO Earned 1st-Team All-Pro honors from Associated Press and selected to Pro Bowl in 2013...Only the 3rd Vikings rookie to be 1st-Team AP All-Pro in team history, joining Randy Moss (1998) and Blair Walsh (2012)...Scored 9 TDs, 4th most by a rookie in Vikings history...Scored a TD in each of the final 5

games of rookie season...Scored 3 different ways during his rookie season- rushing, receiving and return- only the 6th player in team history to achieve the feat and the 1st rookie...Scored 1st career TD in his 2nd career game with a 105-vard KO return TD at Chicago (9/15/13)...Scored 2nd career TD with a 109-yard KO return vs. Green Bay (10/27/13), setting Vikings record for longest play in team history, matching team record for most KO return TDs in a season with 2 and tied an NFL record for the longest play in league history...Both kickoff return TDs as a rookie were on the opening kickoff of the game... Set NFL record for most rushing yards in a single game by a WR with 102 at St. Louis (9/7/14)...67-yard rushing TD was a career long and the longest scoring rush by a WR in team history...1st WR in the NFL to have a 35+ yard TD rush in 3 consecutive games (35t at Cin., 12/22/13, 50t vs. Det., 12/29/13, 67t at StL, 9/7/14)...1st WR in NFL history with 50+ yard TD rushes in back-to-back games (50t vs. Det., 12/29/13, 67t at StL, 9/7/14)...Has 4 career rushing TD, which ties Percy Harvin for most rushing TDs in team history by a WR...Acquired with #29 overall pick in 2013 Draft after a trade with New England, giving the Vikings 3 picks in the 1st round for only the 2nd time in franchise history, the last coming in 1967...Was the 3rd WR drafted in 2013...Scored the final 2 TDs in the Metrodome scoring twice in the finale vs. the Lions (12/29/13), a 50-yard rush and an 8-yard reception.

2016 Returned a kick 61 yards to open the 3rd quarter at Tennessee (9/11)...Caught 1 pass for 6 yards, had 1 carry for 8 yards and returned a punt for 9 yards after PR Marcus Sherels handed him the ball on a reverse...Touched the ball in 4 different ways (rush, reception, PR, KR) for the 1st time in NFL career...Returned 2 kicks for 62 yards, inculding a 37-yarder, and had 1 carry for -2 yards vs. Green Bay (9/18)...Started his 1st game of the season at Carolina (9/25)...Had 1 catch for 8 yards and saw his 1st career action as a gunner on the punt unit, recording 1 tackle and downing a punt at the 2-yard line against the Panthers...Caught 5 passes for 38 yards and had 1 rush for 2 yards vs. NY Giants (10/3).

2015 Moved his career KO return TDs total to 4, matching the Vikings club record with 2 on the season...His 2 KOR TDs on the season match his own total from 2013 and Percy Harvin in 2009...Named to PFWA All-Pro team after leading the NFL with a 31.8 KOR avg on the season...Led NFL with 2 KOR TDs... Is 1 career KOR TD shy of Vikings franchise record held by Percy Harvin (5)...His 31.8 KOR avg. was 2nd in team history behind his own 32.4 set in 2013...Has led the NFL in KOR avg. 2 times in his career, the only Vikings player to achieve the feat once...Had KOR TDs of 101t vs. Seattle (12/6) and 93t at Oakland (11/15).

2014 Set NFL record for most rushing yards in a single game by a WR with 102 at St. Louis (9/7)...67-yard rushing TD was a career-long and the longest scoring rush by a WR in team history...Has 4 career rushing TDs, which ties Percy Harvin for most rushing TDs in team history by a WR...Finished the season with 384 receiving yards on 33 receptions and 1 TD (at Buffalo, 10/19)...Season-high 6 receptions and 84 receiving yards at Tampa Bay (10/26)...Rushed 10 times for 117 yards with 1 TD for the season...Finished 6th in the NFL, 2nd in NFC, with a 25.6 kick return average...Long kick return on the season was 51 yards at Detroit (12/14).

2013 Led NFL and set Vikings record with 32.4-yard average on KO returns...Set team record with 1,393 kickoff return yards in a season, a mark held by Buster Rhymes since 1985...Tied longest play in NFL history and set longest KO return with 109-yarder vs. Green Bay (10/27) and took opening kickoff at Chicago (9/15) back 105 yards for a TD in his 2nd career game...Tied Vikings record with 2 KO return TDs in a season...Scored TDs 3 different ways during season- rushing, receiving and returning- only the 6th Viking to do so and the 1st rookie in team history...The 1st NFL player with a 100+ KO return TD, a 75+ receiving TD and

a 50+ rushing TD...Scored 9 TDs on the season, the 4th-most by a rookie in team history...Notched career-high 141 receiving yards, the 2nd-most by a 2013 rookie, and hauled in 79-yard TD from Matt Cassel at Baltimore (12/8), the 3rd-longest reception by a Vikings rookie in team history...Posted longest rushing TD and 2nd-longest rush by a Vikings WR with a 50-yarder vs. Detroit (12/29) in the final game at the Metrodome and caught an 8-yard TD, scoring the final 2 TDs in Dome history...Set an NFL record since the 1970 merger and a Vikings record for most rushing TDs by a WR in a season with 3...Caught 1st career pass from Christian Ponder for 10-yard gain at Detroit (9/8) in season opener.

COLLEGE In his lone season of Division I football, earned All-SEC honors and started all 12 games for Tennessee...Tabbed as 1st-Team All-SEC by *Associated Press* as an All-Purpose Player...Earned 1st-Team All-SEC All-Purpose Player by conference coaches and 2nd-Team Return Specialist by the coaches... Set UT record with 1,858 all-purpose yards, breaking record set by Reggie Cobb in 1987...Became 1st player in NCAA to score a TD 4 different ways in a season since 2008 (receiving, rushing, PR, KOR)...Was rated the #1 JUCO WR recruit coming out of Hutchinson CC and #4 overall JUCO prospect...Earned NJCAA All-America honors both seasons at Hutchinson CC...Ran on Hutch track team...Teammates with current Vikings DT Toby Johnson at Hutchinson CC during 2011 season.

PREP Standout WR at Northwestern High in Rock Hill, SC... Helped lead team to Class 4A Division II state title game as a senior in 2008...Named All-State as a senior...High school teammate with future UT teammate QB Justin Worley... Attended North Carolina Tech Christian Academy in 2010.

PATTERSON'S NFL TOTALS

RECEIVING						RUSHING				
Year GP/GS	No.	Yds.	Avg.	Lg	TD	No.	Yds.	Avg.	Lg	TD
2013 (Min)16/6	45	469	10.4	79t	4	12	158	13.2	50t	3
2014 (Min)16/7	33	384	11.6	28	1	10	117	11.7	67t	1
2015 (Min)16/1	2	10	5.0	9	0	2	15	7.5	9	0
Playoffs 1/0	0	0	0.0	0	0	0	0	0.0	0	0
2016 (Min)4/1	7	52	7.4	21	0	3	8	2.7	8	0
Total52/15	87	915	10.5	79t	5	27	298	11.0	67t	4
Playoffs 1/0	0	0	0.0	0	0	0	0	0.0	0	0

KICKOFF RETURNS

Year	GP/GS	No.	Yds.	Avg.	Lg	TD
2013 (Min)	16/6	43	1,393	32.4	109t	2
2014 (Min)	16/7	34	871	25.6	51	0
2015 (Min)	16/1	32	1,019	31.8	101t	2
Playoffs	1/0	3	65	21.7	34	0
2016 (Min)	3/1	6	192	32.0	61	0
Total	52/15	115	3,475	30.2	109t	4
Playoffs	1/0	3	65	21.7	34	0

SINGLE-GAME CAREER HIGHS

	@ bu
Receptions 8 at Green Bay, 11/24/13	@ Oa
Receiving Yards141 at Baltimore, 12/8/13	vs. S
Long Reception 79t at Baltimore, 12/8/13	Total
Receiving TD1 5x, last at Buffalo, 10/19/14	
Rushing Attempts at Cincinnati, 12/22/13; at St. Louis, 9	7/14
Rushing Yards102 at St. Louis, 9/7/14	
Long Rush 67t at St. Louis, 9/7/14	PATT
Rushing TD1 4x, last at St. Louis, 9/7/14	GAM @ Ba
Kickoff Returns55.x, last vs. Seattle, 12/6/15	C Du
Kickoff Return Yards228 vs. Green Bay, 10/27/13	PATT
Long Kickoff Return 109t vs. Green Bay, 10/27/13	GAM
Kickoff Return Avg 49.7 at Chicago, 9/15/13 (min. 3)	@ St
Special Teams Tackle1 at Carolina, 9/25/16	

PATTERSON'S TOUCHDOWNS	PLAY
GAME @ Chicago, 9/15/13 vs. Green Bay, 10/27/13 vs. Washington, 11/7/13 vs. Chicago, 12/1/13 @ Baltimore, 12/8/13 vs. Philadelphia, 12/15/13 @ Cincinnati, 12/22/13 vs. Detroit, 12/29/13 @ St. Louis, 9/7/14 @ Buffalo, 10/19/14 @ Oakland, 11/15/15 vs. Seattle, 12/6/15 Total 13 (4	

	PATTERSON'S 100-YARD GAMES - RECEIVING	
	GAME	
	PATTERSON'S 100-YARD GAMES - RUSHING GAME	
ı	GAMERush/Yds/TD	
ı	@ St. Louis, 9/7/143/102/1	

	RECEIVING					RUSHING			
2013 No.	Yards	Avg.	Long	TD	Att.	Yards	Avg.	Long	TD
9/8 @ Detroit 1	10	10	10	0	0	0	0	0	0
9/15	14	7	14	0	0	0	0	0	0
9/222	49	24.5	37	0	1	0	0	0	0
9/29 Pittsburgh1	9	9	9	0	0	0	0	0	0
10/132	3	1.5	5	0	0	0	0	0	0
10/21 @ NY Giants3	22	7.3	15	0	1	2	2	2	0
10/27 Green Bay2	26	13	17	0	0	0	0	0	0
11/3 @ Dallas3	13	4.3	5	0	0	0	0	0	0
11/72	22	11	20	1	0	0	0	0	0
11/17 @ Seattle*3	28	9.3	15	0	0	0	0	0	0
11/24 @ Green Bay 8	54	6.8	21	0	0	0	0	0	0
12/1 Chicago*1	4	4	4	0	2	27	13.5	33t	1
12/8 @ Baltimore* 5	141	28.2	79t	1	1	6	6	6	0
12/15 Philadelphia*5	35	7.9	11	1	2	15	7.5	12	0
12/22 @ Cincinnati*3	8	2.7	11	0	3	54	18	35t	1
12/29 Detroit*2	31	15.5	23	1	2	54	27	50t	1
Totals GP/GS: 16/645	469	10.4	79t	4	12	158	13.2	50t	3
	RECEIVING					RUSHING			
2014No.	Yards	Avg.	Long	TD	Att.	Yards	Avg.	Long	TD
9/7 @ St. Louis* 3	26	8.7	13	0	3	102	34	67t	1
9/14 New England* 4	56	14	26	0	0	0	0	0	0
9/21 @ New Orleans 4	61	15.3	28	0	1	-7	-7	-7	0
9/28 Atlanta*2	38	19	22	0	0	0	0	0	0
10/2 @ Green Bay*2	8	4	6	0	0	0	0	0	0
10/12 Detroit*2	15	7.5	9	0	1	2	2	2	0
10/19 @ Buffalo2	9	4.5	5	1	1	3	3	3	0
10/26 @ Tampa Bay*6	86	14.3	28	0	1	10	10	10	0
11/2 Washington*1	9	9	9	0	0	0	0	0	0
11/16 @ Chicago2	24	12	17	0	1	3	3	3	0
11/232	18	9	10	0	0	0	0	0	0
11/30 Carolina 0	0	0	0	0	0	0	0	0	0
12/7 New York Jets 0	0	0	0	0	1	6	6	6	0
12/14 @ Detroit2	16	8	9	0	0	0	0	0	0
12/21 @ Miami	18	18	18	0	1	-2	-2	-2	0
12/28 Chicago 0	0	0	0	0	0	0	0	0	0
Totals GP/GS: 16/7 33	384	11.6	28	1	10	117	11.7	67t	1
	RECEIVING					RUSHING			
2015Att.	Yards	Avg.	Long	TD	No.	Yards	Avg.	Long	TD
9/14 @ San Francisco 1	1	1.0	1	0	0	0	0.0	0	0
9/20 Detroit 0	0	0.0	0	0	0	0	0.0	0	0
9/27 San Diego 0	0	0.0	0	0	1	9	9.0	9	0
10/4 at Denver*1	9	9.0	9	0	0	0	0.0	0	0
10/18 Kansas City 0	0	0.0	0	0	0	0	0.0	0	0
10/25 @ Detroit 0	0	0.0	0	0	0	0	0.0	0	0
11/1 @ Chicago 0	0	0.0	0	0	0	0	0.0	0	0
11/8 St. Louis 0	0	0.0	0	0	0	0	0.0	0	0
11/15 @ Oakland 0	0	0.0	0	0	1	6	6.0	6	0
11/22 Green Bay 0	0	0.0	0	0	0	0	0.0	0	0
11/29 @ Atlanta 0	0	0.0	0	0	0	0	0.0	0	0
12/6 Seattle 0	0	0.0	0	0	0	0	0.0	0	0
12/10 @ Arizona 0	0	0.0	0	0	0	0	0.0	0	0
12/20 Chicago 0	0	0.0	0	0	0	0	0.0	0	0
12/27 NY Giants 0	0	0.0	0	0	0	0	0.0	0	0
1/3/16 @ Green Bay 0	0	0.0	0	0	0	0	0.0	0	0
1/3/16 @ Green Bay 0 Totals GP/GS: 16/1 2 PLAYOFFS	0 10	5.0	9	0	2	15	7.5	9	0

0 0 0 0.0

0 0

	RECE	IVING				ı	RUSHING			
2016At		Yards	Avg.	Long	TD	No.	Yards	Avg.	Long	TD
9/11@ Tennessee	1	6	6.0	6	0	1	8	8.0	8	0
9/18 vs. Green Bay)	0	0.0	0	0	1	-2	-2.0	2	0
9/25@ Carolina*	1	8	8.0	8	0	0	0	0.0	0	0
10/3vs. NY Giants	5	38	7.6	21	0	1	2	2.0	2	0
10/9vs. Houston										
10/23 @ Philadelphia										
10/31 @ Chicago										
11/6vs. Detroit										
11/13 @ Washington										
11/20 vs. Arizona										
11/24 @ Detroit										
12/1vs. Dallas 12/11 @ Jacksonville										
12/18 vs. Indianapolis										
12/24 @ Green Bay										
1/1/17 vs. Chicago										
Totals GP/GS: 4/1		52	7.4	21	0	3	8	2.7	8	0
KICKOFF RETURNS						THE COR				
2013No	Yards	Avg.	Lg	TD		THE CORE				
9/8 @ Detroit 2	54	27.0	30	0		Patterson has			igs record	book
9/15 @ Chicago 3	149	49.7	105t	1		eturn prowess		easons.		
9/22 Cleveland 2	59	29.5	30	0		ER KO RETURN TI				
9/29 Pittsburgh 5	144	28.8	42	0		n				
10/13 Carolina 0	0	0.0	0	0	Cordarrelle Pa	tterson				4
10/21 @ NY Giants1	69	69.0	69	0	11 others tie	ed with				.1
10/27 Green Bay 5	228 105	45.6	109t 45	1 0	VIKINGS SING	LE-SEASON KO RE	TURN TDs			
11/3 @ Dallas 4 11/7 Washington 2	37	26.3 18.5	23	0		E				
11/17 @ Seattle 4	117	29.3	35	0		itterson, 2015 (93 itterson, 2013 (10				
11/24 @ Green Bay 4	126	31.5	57	0		n, 2009 (101t, 8				
12/1 Chicago 0	0	0.0	0	0	LONGEST KO E	RETURNS IN VIKIN	CS HISTORY			
12/8 @ Baltimore 4	111	27.8	42	0		E			YARE	IS
12/15 Philadelphia 0	0	0.0	0	0		tterson, vs. Green				
12/22 @ Cincinnati 4	143	35.8	48	0		i tterson, at Chica g n, at Detroit, 9				
12/29 Detroit	51	17.0	23	0						,.
Totals43	1,393	32.4	109t	2		YS IN NFL HISTOR' E			YARE	ıs
2014No	Yards	Avg.	Lg	TD	Cordarrelle Pa	tterson, Minn vs.	GB, 10/27/13	l	109t K0	R
9/7 @ St. Louis 2	48	24.0	29	0		martie, SD at Mi				
9/14 New England 1	23	23.0	23	0		d at			100) L
9/21 @ New Orleans 4	120	30.0	43	0		ETURN AVERAGE I			A11	-
9/28 Atlanta 2	86	43.0	49	0		ON htterson, 2013				
10/2 @ Green Bay 3	59	19.7	27	0	Cordarrelle Pa	ttesron, 2015			31	.8
10/12 Detroit1	15	15.0	15	0	Aundrae Al	lison, 2007			28	.7
10/19 @ Buffalo 3	40	13.3	24	0		RN AVERAGE IN A				
10/26 @ Tampa Bay 3	79	26.3	31	0		ON				
11/2 Washington 3 11/16 @ Chicago 1	70 21	23.3 21.0	32 21	0		, Baltimore, 19 , LA Rams, 198				
11/23 Green Bay 2	75	37.5	42	0	Cecil Turner	r, Chicago, 1970)		32	7
11/301	28	28.0	28	0	Cordarrelle Pa	tterson, 2013			32	.4
12/7 New York Jets 4	86	21.5	29	0		ETURN AVERAGE I				
12/14 @ Detroit 2	74	37.0	51	0		ON				
12/21 @ Miami 2	47	23.5	29	0		nn				
12/28 Chicago 0	0	0.0	0	0						
Totals34	871	25.6	51	0		ER KO RETURN YA			УГ	IS
					Darrin Nelso	on			3,61	9
					Cordarrelle Pa	tterson			3,44	6
						ER 50+ YARD KO				
						ntterson				
					,vii					

2015 MINNESOTA No	Yards	Avg.	Lg	TD	RUNNING DOWN A DREAM
9/14 @ San Francisco 1	21	21.0	21	0	Cordarrelle Patterson proved he is a threat to score any way
9/20 Detroit 2	62	31.0	33	0	at any time during his first 3 years in the NFL. He set an NFL
9/27 San Diego 2	53	26.5	32	0	record since the 1970 merger with 3 rushing TDs by a WR in
10/4 @ Denver 2	34	17.0	20	0	2013 and has tied the Vikings career record for rushing TDs
10/18 Kansas City 2	51	25.5	33	0	by a WR with 4. In 2014, his opening day 67-yard rushing TD
10/25 @ Detroit 4	107	26.8	30	0	at St. Louis (9/7/14) was the longest by a WR in franchise
11/1 @ Chicago 2	43	21.5	26	0	history. A big-play threat during his opening 3 seasons,
11/8 St. Louis 3	75	25.0	42	0	Patterson has etched his name throughout the Vikings record
11/15 @ Oakland1	93	93.0	93t	1	book and looks to build on his resume in 2016.
11/22 Green Bay 3	103	34.4	52	0	RUSHING TDs IN A SEASON BY WRs SINCE 1970 MERGER
11/29 @ Atlanta 0	0	0.0	0	0	PLAYERTDs
12/6 Seattle 5	198	39.6	101t	1	Cordarrelle Patterson, 20133
12/10 @ Arizona 3	93	31.0	41	0	Jerry Rice, 1994
12/20 Chicago 0	0	0.0	0	0	Percy Harvin, 2011
12/271	16	16.0	16	0	CAREER RUSHING TDs BY VIKINGS WRs
1/3/16 @ Green Bay1	70	70.0	70	0	PLAYERTDs
Totals32	1,019	31.8	101t	2	Cordarrelle Patterson4
PLAYOFFS					Percy Harvin4
1/10/16 Seattle 3	65	21.7	34	0	LONGEST RUSHES BY VIKINGS WRs
					PLAYER, GAMEYDS
2016No	Yards	Avg.	Lg	TD	Cordarrelle Patterson, @ St. Louis, 9/7/14 67t
9/11 @ Tennessee 1	61	61.0	61	0	Bob Grim, at NY Giants , 10/31/7154
9/18 vs. Green Bay 2	62	21.0	37	0	Cordarrelle Patterson, vs. Detroit, 12/29/1350t
9/25 @ Carolina 2	40	20.0	25	0	
10/31	29	29.0	29	0	CAREER RUSHING YARDS BY VIKINGS WRS
10/9 vs. Houston					PLAYER, GAME
10/23 @ Philadelphia					1) Percy Harvin, 2009-12
10/31 @ Chicago					3) Anthony Carter, 1985-93
11/6 vs. Detroit					3) Antilony Carter, 1303-33230
11/13 @ Washington					
11/20 vs. Arizona					
11/24 @ Detroit					
12/1 vs. Dallas					
12/11 @ Jacksonville					
12/18 vs. Indianapolis					
12/24 @ Green Bay					
1/1/17 vs. Chicago					
Totals6	192	32.0	61	0	

U.S. BANK STADIUM SIGNATURE ITEMS

U.S.Bank Stadium will cut an impressive figure against the downtown Minneapolis skyline and serve as the state-of-the-art home of the Minnesota Vikings beginning in summer 2016.

The most unique design feature of U.S. Bank Stadium will have fans thinking they are sitting outdoors, even on a cold Minnesota afternoon. The 248,000-sqaure foot ethylene-tetra-fluoro-ethylene (ETFE) roof provides a compromise of an open-air stadium. The transparent material that makes up 60% of the stadium's roof is designed to let light in but it light and more proported that place. The material is lighter and more economical than glass. The material will allow fans to experience an outdoor view in a climatecontrolled environment.

The design of the roof is built to withstand even the worst winters Minnesota has to offer. The downward slopes that go east and west and north to south allows the stadium's roof to east and west and norm to south allows the stadium's foot to shed snow in a timely fashion. The material combined with the natural heat rise from the inside of the building helps the snow melt and shed off the roof into diverters along the edges of the roof.







ADRIAN PETERSON #28

POSITION: RUNNING BACK HEIGHT/WEIGHT: 6-1/220 DOB: 3-21-85 HOMETOWN: PALESTINE TX COLLEGE: OKLAHOMA ACQUIRED: D1 (#7) '07 NFL SEASON: 10 VIKINGS SEASON: 10

2016 GP/GS 2/2 122/115

Playoffs GP/GS 5/5

- In 2012 became 3rd Vikings player to earn NFL MVP honors, joining Alan Page (1971) and Fran Tarkenton (1975).
- Has led the NFL in rushing 3 times and posted the 2nd-best rushing yardage season in NFL history in 2012 at 2,097 yards.
- Set NFL single-game rushing record with 296 yards vs. San Diego in 2007, the 8th game of his career.

OFF THE FIELD Recently opened O Athletik, a 35,000-squarefoot gym, where he trains in the offseason, in Houston...Has taken mission trips to Africa in recent offseasons, working with Starkey Hearing to provide hearing aids to disadvantaged children and adults, joining other NFL stars on the trips... Addressed crowd following game vs. Detroit (12/29/13) as part of the closing ceremonies at Mall of America Field following the final game at the stadium...Works with youth through his All Day Foundation, with the motto "Giving Back Every Day, All Day"...Has hosted Special Olympics of Minnesota Punt, Pass and Kick events at Winter Park...Comes from an athletic family as mother. Bonita lackson, was a track and field star and father, Nelson Peterson, was a collegiate basketball player at Idaho State...His uncle, Ivory Lee Brown, was an NFL player and suited up for the Vikings in 1993...Majored in sociology...Active yearly around Holiday season through "Shop With A Viking" program...Sponsors an AAU girl's basketball team in Texas-the AD Elite team...Married to wife, Ashley.

HONORS Named 2012 NFL MVP...Selected 2012 NFL Offensive Player of the Year...2008, 2009, 2012, 2015 Associated Press All-Pro 1st Team and 2nd-Team honoree in 2007 and 2013...2008 and 2012 Bert Bell Player of the Year Award winner by Maxwell Club...Named to 50 Greatest Vikings team as part of 50th season celebration in 2010...Named to Vikings All-Mall of America Field Team in 2013 in honoring the final season in the Dome...2008, 2015 FedEx Ground Player of the Year...2007, 2008, 2009, 2012, 2015 Pro Bowl starter, 2010 and 2013 Pro Bowl selection but not a starter...Pro Bowl MVP as a rookie...2007 Associated Press Offensive Rookie of the Year...2007 Diet Pepsi NFL Rookie of the Year...2007, 2008, 2010, 2012 and 2013 Vikings Offensive MVP as voted by teammates...2007 Pro Football Weekly All-Rookie Team...NFL Rookie of the Month in September 2007 and October 2007.... NFC Offensive Player of the Month in November 2015...NFC Offensive Player of the Week at Chicago (10/14/07), vs. San Diego (11/4/07), vs. Green Bay (11/9/08), vs. Detroit (9/26/09), vs. Arizona (10/9/11)...FedEx Ground Player of the Week at Chicago (10/14/07), vs. San Diego (11/4/07), vs. Arizona (10/9/11), vs. Arizona (10/21/12), vs. Pittsburgh (9/29/13), vs. Chicago (12/1/13), at Oakland (11/29/15), at Atlanta (11/29/15).

PRO Bounced back in 2015 from nearly a year hiatus to lead the NFL in rushing for the 3rd time in his career with 1,485 yards on the ground...In 9 NFL seasons, he has posted 7 of the top 10 single-season rushing yardage marks in Vikings history... Moved into 9th in NFL history with 97 career rushing TDs and moved to 16th in NFL history with 11,706 career rushing yards.... Tied NFL record held by O.J. Simpson with 6 career games with 200+ rushing yards...Notched 2nd-best single-season rushing mark in NFL history with 2,097 yards in 2012...Set team record with 10 games of 100+ rushing in 2008 and 2012...Holds Vikings career record with 97 rushing TDs...Posted 10+ rushing Vikings career record with 97 rushing TDs...Posted 10+ rushing

TDs in 8 NFL seasons, joining only LaDainian Tomlinson as the only players who have achieved the feat in NFL history... Holds Vikings career rushing yardage record at 11,675...Ranks 1st in team history for career 100-yard rushing games with 49, passing Robert Smith's 29...Set Vikings record with 18 rushing TDs in 2009 and ranks 2nd in team history for total TDs in a season, trailing Chuck Foreman's 22 in 1975...Holds Vikings record with 20 career runs of 50+ yards...Became the 1st Viking to lead the NFL in rushing in 2008...Tabbed by the Maxwell Club as the Bert Bell Award winner as the Player of the Year in 2008 and 2012...Rewrote the Vikings rookie record book with one of the biggest debut seasons in NFL history en route to the NFL Offensive Rookie of the Year and Diet Pepsi NFL Rookie of the Year awards...Set NFL single-game rushing mark with 296 yards vs. San Diego (11/4/07)...Came to the Vikings as the 10th RB selected by the team in the 1st round...The only Vikings RBs selected as high or higher were Tommy Mason (#1, 1961), Clinton Iones (#2, 1967) and Darrin Nelson (#7, 1982).

2016 Totaled 31 yards on 19 rushing attempts at Tennessee (9/11)...Had 12 carries for 19 yards before leaving with a torn meniscus vs. Green Bay (9/18)...Placed on IR on 9/23.

2015 Led NFL in rushing for the 3rd time in his career, posting 1,485 yards on the ground...Earned consensus 1st-Team All-Pro honors and Pro Bowl berth...Named FedEx Ground Player of the Year...Ran for season-best 203 yards at Oakland (11/15), his 6th career game over the 200-yard plateau, tied with 0,J. Simpson for the most in NFL history...His 1,485 yards is the 3rd-highest mark of his career and the 4th-best single-season mark in Vikings history...Broke the 100-yard mark in 7 games, the 4th-best total in Vikings history...Tied for NFL lead with 11 rushing TDs on the season...Ranked 3rd in NFL in total yards from scrimmage with 1,707 (1,485 rushing, 222 receiving).

2014 Appeared in 1 game during the season due to being placed on the Commissioner's Exempt List along with a suspension...Started at St. Louis (9/7) and rushed for 75 yards on 21 carries and caught 2 passes for 18 yards.

2013 Earned 2nd-Team Associated Press All-Pro honors, his 5th time being 1st or 2nd-team in his 7-year career... Selected to Pro Bowl but did not play due to injury...Ran for 1,000+ yards for 6th time in his 7 seasons...Notched 7th straight season with 10+ rushing TDs...Set career high with 35 carries vs. Chicago (12/1) and season-high 211 yards rushing, his 5th career game with 200+...Surpassed 10,000 career rushing yards vs. Chicago (12/1)...Had 146 yards at Green Bay (11/24) and notched a rushing TD...Rushed for 140 yards at Dallas (11/3)...Ran for 2 TDs vs. Washington (11/7)...Notched a pair of rushing TDs and ran for 140 yards in International Series game vs. Pittsburgh (9/29) in London, scoring on runs of 60 and 7 yards...Ran for 100 yards at Chicago (9/15)...Took the 1st offensive play of the season for the Vikings for a 78-yard TD run at Detroit (9/8), matching Robert Smith's team record for longest opening-day run and setting an NFL record for the longest TD run on a player's first carry in a season since the 1970 merger...Tied career high with 3 TDs in opener at Detroit, scoring 2 rushing TDs and 1 receiving score.

2012 Earned NFL MVP, Offensive Player of the Year and 1st-Team All-Pro honors by Associated Press following offseason knee surgery...Became only the 3rd Vikings player to take home NFL MVP, joining Alan Page in 1971 and Fran Tarkenton

in 1975...Ran for 2,097 yards, the 2nd-best mark in NFL history behind Eric Dickerson's 2,105...Tied his own team record with 10 games of 100+ yards on the season and 2 games of 200+ on the season...Matched NFL record held by Earl Campbell in 1980 with 7 games with 150+ yards...Tied NFL record with 7 runs of 50+ yards on the season, matching Barry Sanders in 1997... Broke Vikings career rushing yardage record in season opener vs. Jacksonville (9/9)...Set NFL record for rushing yards in a month when he amassed 861 yards during December...Posted career-long 82-yard TD run in a pair of games, at Green Bay (12/2) and at St. Louis (12/16).

2011 Ran for 970 yards in 12 games during the season, falling just 66 yards shy of the Vikings career rushing yards record... Broke the Vikings career rushing TDs record vs. Tampa Bay (9/18) with his 53rd career score on a 1-yard run in the 1st quarter...Missed 3 games following ankle injury suffered vs. Oakland (11/20)...Had season cut short by knee injury at Washington (12/24), going on injured reserve before the season finale...Ended season with 12 rushing TDs, giving him 64 for his career...Ranked 3rd in NFL with 12 rushing TDs...Broke the 100-yard mark 3 times during the season, moving his career total to 27...Tied Vikings record and career-best with 3 rushing TDs vs. Arizona (10/9) in the 1st win of the season...Named NFC Offensive Player of the Week and FedEx Ground Player of the Week vs. Arizona...Posted season-best 175 yards on the ground vs. Green Bay (10/23).

2010 Earned 4th trip to Pro Bowl...Rushed for 1,298 yards, the 6th-best total in team history...Tied for Vikings career rushing TDs record with 52, matching total of Chuck Foreman and Bill Brown...Tied for the 5th-best mark in Vikings history with 12 rushing TDs...Notched career-long rush with 80-yard TD burst vs. Detroit (9/26)...Moved into 3rd place in team history for career rushing yards with 5,782...Had 5 games with 100+ yards rushing, giving him 24 games over the 100-yard mark for his career...Notched his 4th career 3-rushing TD game vs. Buffalo (12/5)...Had a streak of 350 offensive touches without a fumble (11/29/09-12/28/10), the 2nd-longest streak in Vikings history.

2009 Earned 1st-Team Associated Press All-Pro and selected to the Pro Bowl...Set Vikings record with 18 rushing TDs and led all NFL non-kickers in scoring...Posted the 4th-highest single-season rushing total in team history...Teamed with Sidney Rice to form the NFC's top rushing-receiving tandem with a combined 2,695 yards (1,383 rushing/1,312 receiving)... Moved into tie for 3rd in team history with 40 career rushing TDs...Moved into 2nd in Vikings history with 19 career 100-yard rushing games...Ranked 2nd in the NFC in rushing yards...Had career-best 43 receptions for 436 yards...Ran for 3 TDs to set a team playoff record and tied a team playoff record with 3 total TDs with his performance at New Orleans (1/24/10) in NFC Championship game...His 122 rushing yards at New Orleans are the 3rd most in a playoff game in Vikings history...Set a Vikings openine-day record with 180 yards rushing at Cleveland (9/13).

2008 Led NFL in rushing and set a then-Vikings single-season record with 1,760 yards, becoming the 1st Vikings RB to lead the League in rushing yards...Recognized by Maxwell Club with the Bert Bell Player of the Year award, 1st-Team Associated Press All-Pro honoree, Pro Bowl starter and voted by teammates as Vikings Offensive MVP...Tied for 2nd in Associated Press voting for Offensive Player of the Year and finished 4th in AP polling for NFL MVP...Set Vikings record with 10 games over the 100-yard mark...Set team record for rushing attempts with 363, breaking the old record held by Chester Taylor in 2006 by 60 carries...Set then-Vikings record for yards rushing per game at 110.0...Ran for 192 yards vs. Green Bay (11/9)...Named the NFC Offensive Player of the Week for his performance vs. Green Bay (11/9) along with FedEx Ground Player of the Week... Earned FedEx Ground Player of the Week honors for games vs. Houston (11/2) and at Arizona (12/14).

2007 Burst onto the NFL scene with a record-breaking rookie season...Earned Offensive Rookie of the Year honors from Associated Press and Diet Pepsi Rookie of the Year...Named a starter in the Pro Bowl and earned MVP of the game...Led the NFC with 1,341 rushing yards, ranked 2nd in the NFL and had the 5th-best single season in Vikings history, 2nd-best at the time...Set an NFL single-game record with 296 rushing yards vs. San Diego (11/4), breaking the old record of 295 by Jamal Lewis...Set the #1 and #2 single-game rushing totals in Vikings history with the 296 vs. San Diego and 224 at Chicago (10/14)...Teamed with Chester Taylor to set a Vikings record for combined rushing yards with 2,185...The Vikings set a team rushing record with 2,634 yards and helped team rank #1 in the NFL in rushing offense...Led the NFL in rushing yards per game with 95.8...Set then-Vikings record with an average of 5.6 yards per carry...Set then-Vikings record with 4 rushes of 50+ yards during the season and tied a Vikings record with 7 plays of 50+ yards (4 runs, 1 reception, 2 kickoff returns).

COLLEGE A 3-time All-Big 12 1st-Team honoree...2004 Heisman Trophy runner-up...2004 AP 1st-Team All-America, the 1st OU true freshman to earn the honor and the 1st true freshman on the team since 1996 (Dre Bly)...Played 31 games over 3 seasons...Set the school record with 1,925 yards as a freshman in 2004, breaking Billy Sims' record of 1,896 in 1978... Broke Ron Dayne's NCAA freshman rushing record...Ranks 3rd in OU history with 4,045 yards and 4th with 41 rushing TDs... The only OU RBs with more career yards are Billy Sims and Joe Washington...Broke the 100-yard mark 22 times in 31 games.

PREP Was the consensus National Player of the Year as a senior at Palestine (TX) High...Broke the 2,000-yard mark as a junior and senior, going for 2,051 as a junior and 2,960 as a senior with 22 TDs as a junior and 32 as a senior...Named to Army All-America Game and given Hall Trophy as Army National Player of the Year...Competed in basketball and track...Finished 2nd in 100m at state meet.



Adrian Peterson bounced back in 2015 from nearly a year hiatus to lead the NFL in rushing for the 3rd time in his career with 1,485 yards on the ground. Peterson capped off his 2015 season by helping lead the Vikings to a NFC North Title with a victory at Lambeau Field in Week 17.

		RUS	HING			RECEIVING				
Year GP/GS	No.	Yds.	Avg.	Lg	TD	No.	Yds.	Avg.	Lg	TD
2007 (Min)14/9	238	1,341	5.6	73t	12	19	268	14.1	60t	1
2008 (Min)16/15	363	1,760	4.8	67t	10	21	125	6.0	16	0
Playoffs 1/1	20	83	4.2	40t	2	0	0	0.0	0	0
2009 (Min)16/15	314	1,383	4.4	64t	18	43	436	10.1	63	0
Playoffs2/2	51	185	3.6	27	3	3	33	11.0	19	0
2010 (Min) 15/15	283	1,298	4.6	80t	12	36	341	9.5	34	1
2011 (Min) 12/12	208	970	4.7	54	12	18	139	7.7	22	1
2012 (Min)16/16	348	2,097	6.0	82t	12	40	217	5.4	20	1
Playoffs 1/1	22	99	4.5	18	0	1	8	8.0	8	0
2013 (Min)14/14	279	1,266	4.5	78t	10	29	171	5.9	22	1
2014 (Min)1/1	21	75	3.6	17	0	2	18	9.0	9	0
2015 (Min)16/16	327	1,485	4.5	80t	11	30	222	7.4	49	0
Playoffs 1/1	23	45	2.0	13	0	2	13	6.5	8	0
2016 (Min)2/2	31	50	1.6	9	0	2	7	3.5	7	0
Total 122/115	2,412	11,725	4.9	82t	97	240	1,944	8.1	63	5
Playoffs 5/5	116	412	3.6	40t	5	6	54	9.0	19	0

VICUOEE	RETURNS
KICKOFF	RETURNS

Year No.	Yds.	Avg.	Lg	TD
2007 (Minn) 16	412	25.8	53	0
2008 (Minn)1	16	16.0	16	0
Playoffs1	20	20.0	20	0
Total 17	428	25.2	53	0
Playoffs 1	20	20.0	20	0

SINGLE-GAME CAREER HIGHS

Rushing Attempts35 vs. Chicago, 12/1/13
Rushing Yards296 vs. San Diego, 11/4/07
Long Rush 82t at GB, 12/2/12; at St.L , 12/16/12
Rushing TDs35x, last vs. Arizona, 10/9/11
Receptions7 at Washington, 10/14/12
Receiving Yards76 at Carolina, 10/30/11
Receiving TD15x, last at Detroit, 9/8/13
Long Reception63 at Carolina, 12/20/09
Kickoff Returns 4 at Chicago, 10/14/07
Kickoff Return Yds 128 at Chicago, 10/14/07
Long Kickoff Return53 at Chicago, 10/14/07

CARRYING THE LOAD

Adrian Peterson's 96.1 yards per game and his yards per carry ranks among all-time leaders with a minimum of 1,000 attempts.

NFL CAREER YARDS PER CARRY (MIN. 1,000 A	TTEMPTS)
PLAYER, ATT/YDS	AVG
Jamaal Charles, 1,320 att/7,220 yds	5.47
Jim Brown, 2,539 att/12,312 yds	5.22
Barry Sanders, 3,062 att/15,269 yds	4.99
Adrian Peterson, 2,412 att/11,725 yds	4.86

BIG-PLAY POTENTIAL

Adrian Peterson has showcased his ability to change games by running the ball, catching passes and fielding returns.

PETERSON'S LONGEST PLAYS (8	r Int'l Series)
OPPONENT	PLAY
@ St. Louis, 12/16/12	82t rush
@ Green Bay, 12/2/12	82t rush
vs. Detroit, 9/26/10	80t rush
@ Oakland, 11/15/15	80t rush
@ Detroit, 9/8/13	78t rush
@ Detroit, 10/25/15	75 rush
@ Seattle, 11/4/12	
at Chicago, 10/14/07	73t rush
vs. NY Giants, 12/28/08	
at Chicago,10/14/07	67t rush
vs. Tampa Bay, 10/25/12	64t rush
at Cleveland, 9/13/09	64t rush
vs. San Diego, 11/4/07	64t rush
at Carolina, 12/20/09	63 reception
vs. Detroit, 11/11/12	61t rush
vs. Atlanta, 9/9/07	60t reception
vs. Pittsburgh, 9/29/13 &	60t rush
vs. Chicago, 11/30/08	
vs. Baltimore, 10/18/09	
vs. Green Bay, 9/30/07	
at Chicago, 10/19/08	
vs. Green Bay, 10/23/11	
at Chicago, 10/14/07	
@ St. Louis, 12/16/12	52 rush
@ Dallas, 11/1/13	
vs. Chicago, 12/9/12	
vs. Green Bay, 9/30/07	51 kickoff return

A.D. FOR THE TD

Adrian Peterson cracked the NFL's top-10 all time in career rushing TDs with 97. He's poised to rush for his 100th career TD in 2016, a feat accomplished by only 8 NFL players.

NFL CAREER RUSHING TDs

Player, Years	TDs
1) Emmitt Smith, 1990-04	164
2) LaDainian Tomlinson, 2001-11	145
3) Marcus Allen, 1982-97	123
4) Walter Payton, 1975-87	110
5) Jim Brown, 1957-65	106
6) John Riggins, 1971-85	104
7t) Shaun Alexander, 2000-08	100
7t) Marshall Faulk, 1994-05	100
9) Barry Sanders, 1989-98	99
10) Adrian Peterson, 2007-present	97
11t) Jerome Bettis, 1993-05	91
11t) Franco Harris, 1972-84	91

RACKING UP THE RECORDS

Adrian Peterson has notched 6 games of 200+ yards, a feat only achieved once by any other Viking.

only demoted once by any other thang.
VIKINGS SINGLE-GAME RUSHING YARDS
PLAYER, GAMEYARDS
Adrian Peterson, vs. San Diego, 11/4/07296
Adrian Peterson, at Chicago, 10/14/07 224
Adrian Peterson, at St. Louis, 12/16/12212
Adrian Peterson, vs. Chicago, 12/1/13 211
Adrian Peterson, at Green Bay, 12/2/12210
Adrian Peterson, at Oakland, 11/15/15203
Chuck Foreman, at Philadelphia, 10/24/76200
Adrian Peterson, vs. Green Bay, 12/30/12199
PETERSON'S RUSHING YARDS/NFL RANK
SEASONYARDS/NFL RANK
2007
2008
2009
2010
2011
20122,097/#1
2012 1 266 /#6

 2013
 1,266/#5

 2015
 1,485/#1

PETERSON'S 100+ RUSHING GAMES (49 Reg	
GAME (+-starts; *-playoffs; &-Int'l Series)	YARDS-ATT-TD
vs. Atlanta, 9/9/07	103-19-0
@ Kansas City, 9/23/07+	102-25-1
vs. Green Bay, 9/30/07	112-12-0
@ Chicago, 10/14/07+	224-20-3
vs. San Diego, 11/4/07+	296-30-3
vs. Detroit, 12/2/07+	116-15-2
@ Green Bay, 9/8/08+	103-19-1
vs. Indianapolis, 9/14/08+	160-29-0
vs. Detroit, 10/12/08+	111-25-0
@ Chicago, 10/19/08+	121-22-2
vs. Houston, 11/2/08+	139-25-1
vs. Green Bay, 11/9/08+	192-30-1
vs. Chicago, 11/30/08+	131-28-1
@ Detroit, 12/7/08+	105-22-0
@ Arizona, 12/14/08+	165-28-0
vs. NY Giants, 12/28/08+	103-21-1
@ Cleveland, 9/13/09+	180-25-3
vs. Baltimore, 10/18/09+	143-22-0
vs. Detroit, 11/15/09+	
@ New Orleans, 1/24/10*+	
vs. Miami, 9/19/10+	28-145-1
vs. Detroit, 9/26/10+	
@ Green Bay, 10/24/10+	28-131-1
vs. Buffalo, 12/5/10+	
@ Philadelphia, 12/28/10+	
vs. Tampa Bay, 9/18/11+	
vs. Arizona, 10/9/11+	
vs. Green Bay, 10/23/11+	
@ Detroit, 9/30/12+	
vs. Arizona, 10/21/12+	
vs. Tampa Bay, 10/25/12+	
@ Seattle, 11/4/12+	
vs. Detroit, 11/11/12+	
@ Chicago, 11/25/12+	
@ Green Bay, 12/2/12+	
vs. Chicago, 12/9/12+	
@ St. Louis, 12/16/12+	
vs. Green Bay, 12/30/12+	
@ Chicago, 9/15/13+	
vs. Pittsburgh, 9/29/13+ &	
@ Dallas, 11/3/13+	
@ Green Bay, 11/24/13+	
vs. Chicago, 12/1/13+	
vs. Detroit, 9/20/15+	
vs. San Diego, 9/27/15+	
@ Chicago, 11/1/15+	
vs. St. Louis, 11/8/15+	
@ Oakland, 11/15/15+	
@ Atlanta, 11/29/15+	
vs. NY Giants, 12/27/15+	22-104-1

PETERSON'S TOUCHDOWNS
Game (*playoffs, &International Series in London) Play
vs. Atlanta, 9/9/0760 pass from T. Jackson
@ Kansas City, 9/23/07
@ Chicago, 10/14/07
vs. San Diego, 11/4/071 run, 64 run, 46 run
vs. Detroit, 12/2/07
vs. Chicago, 12/17/071 run, 8 run
@ Green Bay, 9/8/08 3 run
@ Tennessee, 9/28/0828 run, 3 run
@ Chicago, 10/19/081 run, 54 run
vs. Houston, 11/2/081 run
vs. Green Bay, 11/9/08
@ Jacksonville, 11/23/0816 run vs. Chicago, 11/30/081 run
vs. NY Giants, 12/30/08
vs. Philadelphia, 1/4/09*40 run, 3 run
@ Cleveland, 9/13/091 run, 1 run, 64 run
@ Detroit, 9/20/0927 run
vs. Green Bay, 10/5/091 run
@ St. Louis, 10/11/09 5 run, 7 run
@ Pittsburgh, 10/25/09
@ Green Bay, 11/1/09
vs. Detroit, 11/15/0922 run, 1 run vs. Chicago, 11/29/095 run
vs. Cincinnati, 12/13/091 run, 3 run
@ Carolina, 12/20/094 run
@ Chicago, 12/28/091 run, 1 run
vs. NY Giants, 1/3/101 run
@ New Orleans, 1/24/10*19 run, 1 run, 2 run
vs. Miami, 9/19/101 run
vs. Detroit 9/26/10 6 run, 80 run
vs. Dallas, 10/17/101 run
@ Green Bay, 10/24/101 run @ New England, 10/31/101 run
vs. Arizona, 11/7/1012 pass from B. Favre, 4 run
@ Washington, 11/28/10 5 run
vs. Buffalo, 12/5/102 run, 3 run, 43 run
@ Philadelphia, 12/28/101 run
vs. Tampa Bay, 9/18/111 run, 9 run
vs. Detroit, 9/25/116 run
vs. Arizona, 10/9/114 run, 24 run, 14 run
@ Chicago, 10/16/11
vs. Green Bay, 10/23/111 run @ Carolina, 10/30/1119 pass from C. Ponder, 9 run
@ Green Bay, 11/14/11 3 run
vs. Oakland, 11/20/1112 run
@ Washington, 12/24/111 run
vs. Jacksonville, 9/9/123 run, 2 run
vs. Arizona, 10/21/1213 run
vs. Tampa Bay, 10/25/1264 run
@ Seattle, 11/4/12
vs. Detroit, 11/11/12
@ Green Bay, 12/2/12
@ St. Louis, 12/16/12
vs. Green Bay, 12/30/127 run, 2 pass from Ponder
@ Detroit, 9/8/13 78 run, 4 run, 4 pass from Ponder
vs. Cleveland, 9/22/132 run
vs. Pittsburgh, 9/29/13&60 run, 7 run
vs. Green Bay, 10/27/13 8 run
@ Dallas, 11/3/13
vs. Washington, 11/7/13
@ Green Bay, 11/24/131 run vs. San Diego, 9/27/15
@ Denver, 10/4/15
vs. St. Louis, 11/8/15
@ Oakland, 11/15/1580 run
vs. Green Bay, 11/22/156 run
@ Atlanta, 11/29/151 run, 35 run
@ Arizona, 12/10/15
vs. NY Giants, 12/27/15
@ Green Bay, 1/3/163 run Total107 (102 regular season- 97 rushing, 5 receiving)
Totalining, or (102 regular seasons or rushing, o receiving)

PETEKSUN'S CAREER GAME-BT-GAME (* 5)	arts)	RUSHING					RECE	IVING	
2007Att.	Yards	Avg.	Long	TD	No.	Yards	Avg.	Long	TD
9/9Atlanta19	103	5.4	15	0	1	60	60.0	60t	1
9/16 @ Detroit*20	66	3.3	11	0	4	52	13.0	24	0
9/23@ Kansas City* 25	102	4.1	16	1	3	48	16.0	35	0
9/3012	112	9.3	55	0	1	6	6.0	6	0
10/14 @ Chicago* 20	224	11.2	73t	3	1	9	9.0	9	0
10/21 @ Dallas12	63	5.3	20t	1	1	12	12.0	12	0
10/28 Philadelphia*20	70	3.5	17	0	0	0	0.0	0	0
11/430	296	9.9	64t	3	1	19	19.0	19	0
11/11 @ Green Bay*11	45	4.1	12	0	3	14	4.7	11	0
11/18 Oakland 11/25 @ NY Giants									
12/2Detroit*15	116	7.7	28	2	1	10	10.0	10	0
12/9 @ San Francisco 14	3	0.2	4	0	0	0	0.0	0	0
12/17 Chicago*20	78	3.9	28	2	1	17	17.0	17	0
12/23 Washington*9	27	3.0	18	0	2	21	10.5	14	0
12/30 @ Denver11	36	3.3	8	0	0	0	0.0	0	0
Totals GP/GS: 14/9 238	1,341	5.6	73t	12	19	268	14.1	60t	1
2008Att.	Yards	Avg.	Long	TD	No.	Yards	Avg.	Long	TD
9/8@ Green Bay*19	103	5.4	34	1	1	11	11.0	11	0
9/14 Indianapolis* 23	160	5.5	29	0	4	20	5.0	13	0
9/21 Carolina* 17	77	4.5	14	0	0	0	0.0	0	0
9/28 @ Tennessee*18	80	4.4	28t	2	4	21	5.3	8	0
10/6 @ New Orleans* 21	32	1.5	7	0	1 1	9	9.0	9	0
10/12 Detroit*	111 121	4.4 5.5	13 54t	0	1	-5 9	-5.0 9.0	-5 9	0
11/2 Houston*	139	5.6	40	1	0	0	0.0	0	0
11/9 Green Bay* 30	192	6.4	29t	1	3	33	11.0	16	0
11/16 @ Tampa Bay* 19	85	4.5	22	0	1	3	3.0	3	0
11/23 @ Jacksonville 17	80	4.7	21	1	0	0	0.0	0	0
11/30 Chicago*28	131	4.7	59	1	2	-1	-0.5	1	0
12/7@ Detroit*22	105	4.8	25	0	1	15	15.0	15	0
12/14 @ Arizona* 28	165	5.9	32	0	0	0	0.0	0	0
12/21 Atlanta*22	76	3.5	17	0	2	16	8.0	11	0
12/30NY Giants*12	103	4.9	67t	1	0	0	0.0	0	0
Totals GP/GS: 16/15 363 PLAYOFFS	1,760	4.8	67t	10	21	125	6.0	16	0
1/4/09 Philadelphia20	83	4.2	40t	2	0	0	0.0	0	0
2009Att.	Yards	Avg.	Long	TD	No.	Yards	Avg.	Long	TD
9/13@ Cleveland*25	180	7.2	64t	3	1	18	18.0	18	0
9/20 @ Detroit* 15	92	6.1	27t	1	4	24	6.0	11	0
9/27 San Francisco* 19	85	4.5	35	0	2	14	7.0	9	0
10/525	55	2.2	12	1	1	0	0.0	0	0
10/11 @ St. Louis*	63	4.5	15	2	2	6	3.0	9	0
10/18 Baltimore*	143	6.5	58	0	4	23	5.8	10	0
10/25 @ Pittsburgh 18 11/1 @ Green Bay* 25	69 97	3.8 3.9	19 33	1 1	4 1	60 44	15.0 44.0	29 44	0
11/15 Detroit*18	133	7.4	43	2	2	10	5.0	11	0
11/22 Seattle*24	82	3.4	16	0	4	16	4.0	11	0
11/29 Chicago*25		3.4	15	1	2	18	9.0	14	0
12/6 @ Arizona*13	19	1.5	11	0	6	46	7.7	21	0
12/13 Cincinnati*26	97	3.7	15	2	3	40	13.3	28	0
12/20 @ Carolina* 12		2.9	10	1	3	73	24.3	63	0
12/28@ Chicago*24		3.9	10	2	3	43	14.3	16	0
1/3/10 NY Giants*9		6.0	23	1	1	1	1.0	1	0
Totals GP/GS: 16/15314 PLAYOFFS	1,383	4.4	64t	18	43	436	10.1	63	0
1/17/10 Dallas*26	63	2.4	11	0	1	19	19.0	19	0
1/24/10 @ New Orleans* 25		4.9	27	3	2	14	7.0	11	0
Totals GP/GS: 2/251	185	3.6	27	3	3	33	11.0	19	0

		RUSHING					RECEI	VING	
2010Att.	Yards	Avg.	Long	TD	No.	Yards	Avg.	Long	TD
9/9 @ New Orleans* 19	87	4.6	14	0	3	14	4.7	11	0
9/19 Miami* 28	145	5.2	23	1	5	41	8.2	16	0
9/26 Detroit*	160	7.0	80t	2	5	30	6.0	17	0
10/11 @ NY Jets*	88 73	4.9 3.0	30 15	0 1	1 1	20 -2	20.0 -2.0	20 -2	0
10/1/@ Green Bay*28	/3 131	4.7	17	1	2	-2 41	-2.0 20.5	-2 26	0
10/31 @ New England*25	92	3.7	9	1	5	50	10.0	25	0
11/7 Arizona*	81	5.4	30	1	4	63	15.8	33	1
11/14 @ Chicago* 17	51	3.0	20	0	4	24	6.0	8	0
11/2114	72	5.1	25	0	1	16	16.0	16	0
11/28 @ Washington*6	36	6.0	14	0	1	34	34.0	34	0
12/5Buffalo*16	107	6.7	43t	3	1	1	1.0	1	0
12/13 NY Giants*14	26	1.9	7	0	0	0	0.0	0	0
12/20 Chicago									
12/28 @ Philadelphia* 22	118 31	5.4	27 10	1 0	1 2	11 -2	11.0	11	0
1/2/11@ Detroit*14 TotalsGP/GS: 15/15283	1,298	2.2 4.6	80t	12	36	-2 341	-1.0 9.5	6 34	0 1
Totals 4P/43: 15/15 205	1,230	4.0	801	12	30	341	5.5	34	
2011Att.	Yards	Avg.	Long	TD	No.	Yards	Avg.	Long	TD
9/11 @ San Diego* 16	98	6.1	46	0	2	6	3.0	4	0
9/18 Tampa Bay* 25	120	4.8	19	2	2	21	10.5	10	0
9/25 Detroit*	78	5.0	43	1	4	19	4.8	7	0
10/2 @ Kansas City*23	80	3.5	14	0	1	3	3.0	3	0
10/9 Arizona*	122	4.2	24	3	0	0	0.0	0	0
10/16 @ Chicago*	39 175	3.3 7.3	8 54	1 1	1 1	0 0	0.0 0.0	0 0	0
10/30 @ Carolina*20	83	4.1	15	1	5	76	15.2	22	1
11/14 Green Bay*14	51	3.6	13	1	0	0	0.0	0	0
11/20 Oakland*6	26	4.3	12t	1	0	0	0.0	0	0
11/27 @ Atlanta	INACTIVE								
12/4 Denver	INACTIVE								
12/11@ Detroit	INACTIVE								
12/18 New Orleans*10	60	6.0	39	0	0	0.0	0	0	0
12/24 @ Washington* 12	38	3.2	12	1	2	14	7.0	9	0
1/1/12 Chicago				45	40	420			
Totals GP/GS: 12/12 208	970	4.7	54	12	18	139	7.7	22	1
2012Att.	Yards	Avg.	Long	TD	No.	Yards	Avg.	Long	TD
9/9 Jacksonville* 17	84	4.9	20	2	1	3	3.0	3	0
9/16 @ Indianapolis* 16	60	3.8	6	0	3	20	6.7	20	0
9/23 San Francisco*25	86	3.4	20	0	2	21	10.5	12	0
9/30@ Detroit*21	102	4.9	18	0	4	20	5.0	9	0
10/7 Tennessee*	88 79	5.2 4.6	34 32	0	3 7	15 50	5.0 7.1	10 18	0
10/21 Arizona*	153	6.7	27	1	2	6	3.0	4	0
10/25 Tampa Bay* 14	123	8.2	64t	1	1	4	4.0	4	0
11/4@ Seattle*17	182	10.7	74	2	3	11	3.7	5	0
11/11 Detroit*	171	6.3	61t	1	3	5	1.7	6	0
11/25@ Chicago*18	108	6.0	23	0	6	30	5.0	9	0
12/2@ Green Bay*21	210	10.0	82t	1	1	10	10.0	10	0
12/9Chicago*31	154	5.0	51	2	2	16	8.0	14	0
12/16@ St. Louis*24	212	8.8	82t	1	0	0	0.0	0	0
12/23@ Houston*25	86	3.4	21	0	1	4	4.0	4	0
12/3034	199	5.9 6.0	28 82t	1 12	1 40	2 217	2.0 5.4	2t 20	1
Totals GP/GS: 16/16 348 PLAYOFFS	2,097	0.0	821	12	40	21/	5.4	20	1
1/5/13 @ Green Bay*	99	4.5	18	0	1	8	8.0	8	0
., .,	23		.5	-		Ü	0.0		

		RUSHING					RECEIVING		
2013Att.	Yards	Avg.	Long	TD	No.	Yards	Avg.	Long	TD
9/8 @ Detroit*	93	5.2	78t	2	4	18	4.5	9	1
9/15@ Chicago*26	100	3.8	36	0	1	7	7.0	7	0
9/22Cleveland*25	88	3.5	9	1	6	27	4.5	7	0
9/29 Pittsburgh*	140	6.1	60t	2	0	0	0.0	Ó	0
10/13 Carolina*10	62	6.2	31	0	3	21	7.0	11	0
10/21 @ NY Giants*	28	2.2	8	0	2	28	14.0	22	0
10/27 Green Bay*13	60	4.6	17	1	3	23	7.7	13	0
11/3 @ Dallas* 25	140	5.6	52	1	3	37	12.3	19	0
11/7 Washington*20	75	3.8	18	2	2	2	1.0	5	0
11/17 @ Seattle*	65	3.0	13	0	0	0	0.0	0	0
11/24 @ Green Bay* 32	146	4.6	22	1	1	2	2.0	2	0
12/1 Chicago*	211	6.0	23	0	2	0	0.0	2	0
12/8 @ Baltimore*7	13	1.9	4	0	1	4	4.0	4	0
12/15 Philadelphia		1.5	4	U	'	4	4.0	4	U
12/15 Prinauerpina	45	4.1	11	0	1	2	2.0	2	0
		4.1	11	0	1	2	2.0	2	0
12/29 Detroit		4.5	704	10	20	474			
10tals GP/GS: 14/14 2/9	1,266	4.5	78t	10	29	171	5.9	22	1
2014Att.	Yards	Avg.	Long	TD	No.	Yards	Avg.	Long	TD
9/7 @ St. Louis* 21	75	3.6	17	0	2	18	9.0	9	0
9/14 New England	INACTIVE								
9/21-12/7	EXEMPT/CO	OMMISION	IERS PERM	IISSION	l				
12/14-12/28	SUSPENDE	ס							
Totals GP/GS: 1/121	75	3.6	17	0	2	18	9.0	9	0
		RUSHING					RECEIVING		
2015Att.	Yards	Avg.	Long	TD	No.	Yards	Avg.	Long	TD
9/14 @ San Francisco* 10	31	3.1	9	0	3	21	7.0	17	0
9/20 Detroit*	134	4.6	25	0	2	58	29.0	49	0
9/27 San Diego*20	126	6.3	43t	2	0	0	0.0	0	0
10/4 at Denver* 16	81	5.1	48t	1	4	13	3.3	9	0
10/18 Kansas City*26	60	2.3	23	0	1	-3	-3.0	-3	0
10/25 @ Detroit* 19	98	5.2	75	0	3	12	4.0	11	0
11/1@ Chicago*20	103	5.2	12	0	2	6	3.0	5	0
11/8 St. Louis* 29	125	4.3	15	1	2	18	9.0	9	0
11/15 @ Oakland*26	203	7.8	80t	1	2	13	6.5	16	0
11/22 Green Bay* 13	45	3.5	11	1	2	16	8.0	10	0
11/29 @ Atlanta*29	158	5.4	35t	1	2	29	14.5	18	0
12/6 Seattle* 8	18	2.3	5	0	4	6	1.5	3	0
12/10 @ Arizona*23	69	3.0	21	1	1	17	17.0	17	0
	63	3.5	10	0	0	0	0.0	0	0
12/27 NY Giants* 22	104	4.7	39	1	1	15	15.0	15	0
1/3/16 @ Green Bay*	67	3.5	10	1	1	1	1.0	1	0
Totals GP/GS: 16/16327	1,485	4.5	80t	11	30	222	7.4	49	0
PLAYOFFS	.,	-			30				-
1/10/16 Seattle*23	45	2.0	13	0	2	13	6.5	8	0

	F	RUSHING				RI	CEIVING		
2016Att.	Yards	Avg.	Long	TD	No.	Yards	Avg.	Long	TD
9/11 @ Tennessee* 19	31	1.6	9	0	0	0	0.0	0	0
9/18 vs. Green Bay*12	19	1.6	5	0	2	7	3.5	7	0
9/25@ CarolinaINJ	URED RES	ERVE							
10/3 vs. NY Giants									
10/9 vs. Houston									
10/23 @ Philadelphia									
10/31 @ Chicago									
11/6vs. Detroit									
11/13 @ Washington									
11/20 vs. Arizona									
11/24 @ Detroit									
12/1vs. Dallas									
12/11@ Jacksonville									
12/18 vs. Indianapolis									
12/24 @ Green Bay									
1/1/17 vs. Chicago									
Totals GP/GS: 2/231	50	1.6	9	0	2	7	3.5	7	0

VADDS

PETERSON POWERS ON

Adrian Peterson continues to move up the NFL's all-time rushing yardage list and passing players he admired and watched as a youngster. Peterson currently ranks 16th all-time

NFL ALL-TIME LEADING RUSHERS (*-active in 2016)

DR SEASONS

KD, JEAJONS	IARDJ
1) Emmitt Smith, 1990-2004 (15)	18,355
2) Walter Payton, 1975-87 (13)	16,726
3) Barry Sanders, 1989-98 (10)	15,269
4) Curtis Martin, 1995-2005 (11)	14,101
5) LaDainian Tomlinson, 2001-11 (11)	13,684
6) Jerome Bettis, 1993-2005 (13)	13,662
7) Eric Dickerson, 1983-93 (11)	13,259
8) Tony Dorsett, 1977-88 (12)	12,739
9) Jim Brown, 1957-65 (9)	12,312
10) Frank Gore, 2005-2016* (12)	12,293
11) Marshall Faulk, 1994-2005 (12)	12,279
12) Edgerrin James, 1999-2009 (11)	12,246
13) Marcus Allen, 1982-97 (16)	12,243

20) Corey Dillon, 1997-2006 (10)

PLOWING UP THE RECORD BOOK

Adrian Peterson's 102 career TDs ranks 20th in NFL history and he is closing in on the Vikings franchise TD record of 110 held by Pro Football Hall of Famer Cris Carter.

IFI CADEED TO

NFL CAREER TUS	
Player, Years	TDs (rush/rec/return)
1) Jerry Rice	208 (10/197/1)
2) Emmitt Smith	175 (164/11/0)
3) LaDainian Tomlinson	162 (145/17/0)
4) Randy Moss	157 (0/156/1)
5) Terrell Owens	156 (3/153/0)
6) Marcus Allen	145 (123/21/0)
7) Marshall Faulk	136 (100/36/0)
8) Cris Carter	131 (0/131/0)
9) Marvin Harrison	128 (0/128/0)
10) Jim Brown	126 (106/20/0)
11) Walter Payton	125 (110/15/0)
12) John Riggins	116 (104/12/0)
13) Lenny Moore	113 (63/48/2)
14) Shaun Alexander	112 (100/12/0)
15) Tony Gonzalez	111 (0/111/0)
16) Barry Sanders	109 (99/10/0)
17t) Tim Brown	105 (1/100/4)
17t) Don Hutson	
19) Antonio Gates	104 (0/104/0)
20) Adrian Peterson	102 (97/5/0)



The annual Vikings Children's Fund golf outing at The Meadows at Mystic Lake in June 2016 featured a star-studded lineup. Adrian Peterson was surrounded by fellow Vikings legends (L-R) John Randle, Keith Millard, Scott Studwell, Greg Coleman, Henry Thomas, Doug Sutherland and Chris Doleman.



JABARI PRICE #25

POSITION: CORNERBACK **HEIGHT/WEIGHT:** 5-11/200 **DOB:** 8-31-92

HOMETOWN: POMPANO BEACH, FL

COLLEGE: NORTH CAROLINA ACQUIRED: D7c (#225) '14 NFL SEASON: 3 VIKINGS SEASON: 3

2016 GP/GS

Career GP/GS 14/0 Playoffs GP/GS 0/0

- Did not see game action in 2015, placed on injured reserve on 10/27/15.
- High school teammate with Arizona Cardinals standout Patrick Peterson at Ely High in Pompano Beach, FL.

OFF THE FIELD Took part in "The Walk of Hearts" in June 2016, a 1,000+ mile walk from Pompano Beach, FL to Washington, DC to help end childhood obesity...Majored in exercise and sport science, earning his degree in December 2013...High school teammates with Arizona Cardinals standout Patrick Peterson...Attended same high school as former Golden Gophers and Vikings DB Tyrone Carter.

PRO Placed on Injured Rerserve on 9/3/16 after suffering an injury in the final preseason game vs. Los Angeles (8/28/16)... Placed on Vikings injured reserve on 10/27/15, ending his season...The final pick of the Vikings 2014 Draft class...Was 1 of 3 DBs drafted by the Vikings in 2014 as the club used 7 of its 10 draft picks on the defensive side of the ball...The 1st North Carolina CB drafted since 2004...Selected with 225th overall selection, a pick obtained in trade of draft picks with Carolina.

2016 Placed on Injured Reserve on 9/3/16.

2015 Did not see game action during his 2nd NFL season... Spent opening 2 weeks on suspened list and the next 4 weeks inactive for game day...Suffered injury and went on injured reserve on 10/27, ending his season. **2014** Saw action in 14 games during his rookie season... Played in season opener at St. Louis (9/7) on defense and special teams and had season-high 4 tackles...Notched 2 tackles at New Orleans (9/21)...Had career-best 2 ST stops at Buffalo (10/19)...Had a special teams stop at Detroit (12/14).

COLLEGE Started final 24 games of his career at LCB for the Heels...Named Honorable Mention All-ACC as a senior...Started all 13 games at LCB as a senior...Ranked 4th on team in 2013 with 80 tackles...Notched career-high 10 tackles against Miami as a senior...Started all 11 games at LCB as a junior and ranked 3rd on team with 76 tackles...Had lone career sack and 8 tackles in win over East Carolina as a junior, earning ACC Defensive Back of the Week for the game...Played in all 13 games as a true freshman and started the final 4 games at RCB.

PREP Honored as 2nd-Team All-State Class 5A and earned All-Broward County honors as a senior at Ely High in Pompano Beach...Helped squad advance to the Class 5A regionals where the team nearly upset national #1 team 5t. Thomas Aquinas... Standout at CB and S...Ran track, excelling in 400m and 4x100 relay...Helped team win 4x100 state championship as a senior.

PRICE'S NFL TOTALS

	Tackl	es								Special
YearGP/GS	Solo	Asst.	Total	Sacks	INTs	PBU	TFL	QВН	FF/FR	Teams
2014 (Min)14/0	6	0	6	0.0	0	0	0.0	0	0/0	7
2015 (Min)0/0	INJURED RESERVE									
2016 (Min)0/0	INJURED RESERVE									
Total14/0	6	0	6	0.0	0	0	0.0	0	0/0	7

SINGLE-GAME CAREER HIGHS

Tackles	4	at	St. Louis	, 9/7/14
Solo Tackles	4	at	St. Louis	, 9/7/14
Special Teams Tackles	.2	at	Buffalo,	10/19/14



MyCOLE PRUITT #83

POSITION: TIGHT END HEIGHT/WEIGHT: 6-2/258 DOB: 3-24-92

HOMETOWN: ST. LOUIS, MO

COLLEGE: SOUTHERN ILLINOIS ACQUIRED: D5a (#143) '15 NFL SEASON: 2 VIKINGS SEASON: 2

2016 GP/GS 1/0

Career GP/GS 17/3

1/1

Playoffs GP/GS

· Started 3 times and played in every game during rookie season with Vikings in 2015.

• The 1st player from Southern Illinois the Vikings have drafted in franchise history.

OFF THE FIELD Earned degree in industrial technology in December 2014...Attended same high school, Kirkwood High, as NFL WR Jeremy Maclin...Was a 4-year honor roll student in high school...Shares the same college alma mater as Vikings General Manager Rick Spielman.

PRO Made 3 starts during rookie campaign with Vikings in 2015...The 1st player drafted by the Vikings from Southern Illinois...Highest-drafted SIU player since NY Giants selected Brandon Jacobs in the 4th round of the 2005 Draft...Selected by Vikings with their 1st pick in the 5th round (#143) in 2015.

2016 inactive at Tennessee (9/11), vs. Green Bay (9/18) and at Carolina (9/25)...Saw his 1st action of the season vs. NY Giants (10/3) and caught his 1st pass of the season for 7 yards.

2015 Played in every game, including Wild Card Playoff, as a rookie for Vikings as the club won the NFC North for the 1st time since 2009...Started 1st career game at Oakland (11/15)... Caught 1st career pass at Detroit (10/25), a 13-yarder from Teddy Bridgewater...Had season-high 2 catches in 3 games on the season: at Chicago (11/1), at Oakland (11/15) and at Arizona (12/10)...Notched season-high 36 receiving vards at Arizona (12/10), including a season-long 32-yarder.

COLLEGE Capped record-setting career at SIU as a 2-time consensus 1st-Team All-America choice and 3-time 1st-Team All-MVFC choice...Set SIU record for career receptions (221), single-season record for receptions (81) and ranks 2nd in school history in receiving yards (2,601) and receiving TDs (25)... Caught a pass in 43 of 44 career games...Set Missouri Valley Football Conference record for a TE in catches, receiving yards and TDs...Earned spot as the best TE in MVFC history as part of the 30-year conference anniversary...As a senior, set SIU school record with 81 catches...Earned 1st-Team All-America by Associated Press, AFCA and Walter Camp...Led MVFC with 81 catches and had 13 TDs en route to 2nd-straight 1st-Team All-Conference honors...Named 1st-Team All-America by Associated Press and AFCA as a junior...Missed final 2 games of junior season with broken leg...Started all 11 games as a sophomore in 2012...Named Honorable Mention All-Conference in 2011 and earned spot on MVFC All-Newcomer Team... Redshirted in 2010.

PREP Standout DE and TE at Kirkwood High in St. Louis... Named All-Conference 3 times at DE and as a senior at TE... Helped team advance to state playoffs as a sophomore and junior...Played on basketball and volleyball teams...Helped basketball team to 2008-09 district title.

PRUITT'S NFL TOTALS

	RECEIVING						
Year GP/GS	No.	Yds.	Avg.	Lg	TD		
2015 (Min)16/3	10	89	8.9	32	0		
Playoffs1/1	2	22	11.0	18	0		
2016 (Min)1/0	1	7	7.0	7	0		
Totals17/3	11	96	8.7	32	0		
Playoffs1/1	2	22	11.0	18	0		

SINGLE-CAME CAREER HIGHS

Receptions	2	. 3x, last at Arizona, 12/10/15
Receiving Yards	36	. at Arizona, 12/10/15
Long Reception	32	. at Arizona, 12/10/15
Special Teams Tackle	1	. vs. NY Giants, 12/27/15



nd teammates joined to pack meals for Second Harvest Heartland in a program almed at reducing hunger among senior citizens in the Twin Cities community.

PRUITT'S CAREER GAME BY GAN	1ES							
2015 MINNESOTA No.	Yards	Avg.	Long	TD	2016 MINNESOTA No. Yard	ls Avg.	Long	TD
9/14 @ San Francisco 0	0	0.0	0	0	9/11 @ Tennessee INACTIV	E		
9/20 Detroit 0	0	0.0	0	0	9/18 vs. Green Bay INACTIV	E		
9/27 San Diego 0	0	0.0	0	0	9/25 @ Carolina INACTIV	E		
10/4 at Denver 0	0	0.0	0	0	10/3 vs. NY Giants1	7 7.0	7	0
10/18 Kansas City 0	0	0.0	0	0	10/9 vs. Houston			
10/25 @ Detroit1	13	13.0	13	0	10/23 @ Philadelphia			
11/1 @ Chicago 2	15	7.5	9	0	10/31 @ Chicago			
11/81	6	6.0	6	0	11/6 vs. Detroit			
11/15 @ Oakland* 2	7	3.5	4	0	11/13 @ Washington			
11/22 Green Bay1	8	8.0	8	0	11/20 vs. Arizona			
11/29 @ Atlanta 0	0	0.0	0	0	11/24 @ Detroit			
12/61	4	4.0	4	0	12/1 vs. Dallas			
12/10 @ Arizona 2	36	18.0	32	0	12/11 @ Jacksonville			
12/20 Chicago* 0	0	0.0	0	0	12/18 vs. Indianapolis			
12/27 NY Giants*0	0	0.0	0	0	12/24 @ Green Bay			
1/3/16 @ Green Bay* 0	0	0.0	0	0	1/1/17 vs. Chicago			
Totals GP/GS: 16/310	89	8.9	13	0	Totals GP/GS: 1/01	7 7.0	7	0
PLAYOFFS								
1/10/16Seattle*2	22	11.0	18	0				



XAVIER RHODES #29

POSITION: CORNERBACK HEIGHT/WEIGHT: 6-1/218 DOB: 6-19-90 HOMETOWN: MIAMI, FL COLLEGE: FLORIDA STATE ACQUIRED: D1b (#25) '13 NFL SEASON: 4 VIKINGS SEASON: 4

2016 GP/GS	Career GP/GS	Playoffs GP/GS
2/2	47/40	1/1

- The 4th of 5 DBs in Vikings history to be drafted in the 1st round and the 2nd of 3 CBs drafted in 1st round in team history.
- Set Vikings rookie record with 23 passes defensed in 2013, the 2nd-most passes defensed in a season in team history.

OFF THE FIELD Majored in social science at Florida State and is 16 credits shy of graduating...Joined teammates for the Adoption Family FunFest at Winter Park during 2013 season, supporting families who adopt...Hosts annual holiday shopping sprees for Uoff Masonic Children's Hospital patients to spread some cheer...Would like to run his own business after football...Has a son, Justin.

PRO Finished 4th in the NFL, 2nd in the NFC, with 18 passes defensed in 2014...Led team in PBUs during 2013-14 seasons... Started all 16 games as a 2nd-year player...1st NFL interception at Chicago (11/16/14) off Jay Cutler...Started 6 of the 13 games he played as a rookie, missing the final 3 games with ankle injury...Set Vikings rookie record with 23 passes defensed in 2013...Part of the Vikings 3-member 1st-round draft class in 2013, only the 2nd time in team history the team has had 3 picks in the 1st round, the other coming in 1967...Selected #25 overall in 2013 by the Vikings...Declared for NFL Draft after his junior season at FSU...Was the 4th DB in team history selected in the 1st round and the 2nd CB among the 4, joining 2012 pick Harrison Smith in consecutive seasons at DB in 1st round.

2016 Inactive at Tennessee (9/11) and vs. Green Bay (9/18)... Started at Carolina (9/25) and had 1 PBU in his return from a knee injury...Caught 1st INT of the season and helped limit Odell Beckham Jr. to a career low 23 receiving yards on 3 catches vs. NV Giants (10/3).

2015 Started every game in regular season and Wild Card playoff game for NFC North champions...Snared INT off Aaron Rodgers in end zone of game at Lambeau (1/3/16) in regular season finale that gave Vikings the Division title...Helped Vikings rank #5 in NFL in points allowed per game and rank

#12 in NFL in passing defense...Part of Vikings defensive backfield that featured 4 players who were 1st-round draft picks- Harrison Smith, Tre Waynes, Terneco Newman and Rhodes...Notched season-high 7 tackles at San Francisco (9/14) in season opener and had season-high 3 passes defensed at Arizona (12/10).

2014 Started all 16 games in a breakout season for the 2nd year CB...Worked closely with Head Coach Mike Zimmer and DB coach Jerry Gray...Finished the season with a team-high 18 passes defensed, ranked 4th in the NFL and 2nd in the NFC...A major part in the Vikings pass defense improving to 7th overall in the NFL after being ranked 31st in 2013...Recorded his 1st NFL interception off Jay Cutler at Chicago (11/16)...Tied careerhigh with 4 passes defensed vs. Atlanta (9/28)...Posted 4 games with multiple passes defensed.

2013 Set Vikings rookie record with 23 passes defensed, the 2nd most in team history...Started 6 games and saw action in 3, missing final 3 with ankle injury...Opened game at Green Bay (11/24), ended with season-high 9 tackles and 4 passes defensed...Started consecutive games at Dallas (11/3) and vs. Washington (11/7)...Started NFL debut in season opener at Detroit (9/8) when team opened in nickel defense...Notched season-high 8 tackles, a TFL and PD vs. Green Bay (10/27).

COLLEGE Appeared in 43 games at Florida State, making 38 starts...Was part of teams that went 38-16 during his FSU career...Won the ACC Atlantic Division in 2010 and 2012...Won the ACC Championship in 2012...4-0 in bowl games at FSU with wins at the Gator Bowl, Chick-Fil-A Bowl, Champs Sports Bowl and the BCS Orange Bowl...Earned 1st-Team All-ACC honors following his junior season...ACC Defensive Rookie of the Year in 2010.

PREP Attended Norland High in Miami, playing RB and WR... Led Norland in both rushing and receiving as a senior, earned Miami Herald All-Dade honors as an all-purpose back...Earned All-Dade honors on the defensive side of the ball.

	Tackl	es								Special
YearGP/GS	Solo	Asst.	Total	Sacks	INTs	PBU	TFL	QBH	FF/FR	Teams
2013 (Min)13/6	48	13	61	0.0	0	23	2.0	0	1/0	1
2014 (Min)16/16	43	10	53	0.0	1 (0)	18	3.0	0	0/0	0
2015 (Min)16/16	55	13	68	0.0	1 (0)	13	6.0	0	1/0	0
Playoffs1/1	3	0	3	0.0	0	2	0.0	0	0/0	0
2016 (Min)2/2	2	0	2	0.0	1 (29)	3	0.0	0	0/0	0
Totals 47/40	148	36	184	0.0	3 (29)	57	11.0	0	2/0	1
Playoffs 1/1	3	0	3	0.0	0	2	0.0	0	0/0	0

SINGLE-GAME CAREER HIGHS

Tackles	9 at Green Bay, 11/24/13
Solo Tackles	7 3x, last vs. Chicago, 12/1/13
Interception	1 3x, last vs. NY Giants, 10/3/16
Passes Defensed	4 4x, last vs. Atlanta, 9/28/14
Tackle For Loss	1 4x, last vs. Detroit, 12/14/14
Forced Fumble	1 at Baltimore, 12/8/13
ST Tackle	1 vs. Pittshurgh, 9/29/13

RHODES' INTERCEPTIONS		
GAME	QB	. INTs (Yds)
@ Chicago, 11/16/14	Jay Cutler	1 (0)
@ Green Bay, 1/3/16	Aaron Rodgers	1 (0)
vs. NY Giants, 10/3/16	Eli Manning	1 (29)
Total	-	3 (29)



Xavier Rhodes hosted a Strikes For Kids bowling event in the Twin Cites to raise money to aid education costs for under priveledged college-bound high school seniors. Several Vikings teammates joined in on the cause and for a successful night of fundraising and enjoyment.

U.S. BANK STADIUM SIGNATURE ITEMS

Vikings fans won't have to look far from the field in order to catch instant replays at U.S. Bank Stadium. The stadium boasts two of the best-positioned LED video boards in the NFL. Located in both the east and west end zones, the video boards have been strategically placed as low as possible to eye level to ensure fans can simply shift their eyes from the field to the boards without head movement.

It will be hard for Vikings fans to not notice the video boards as soon as they enter the stadium. The larger of the two boards – manufactured by Daktronics in Redwood Falls, Minn. – measures 120x68, or 8,160 square feet. Placed on the west side of the stadium just beyond the five large pivoting glass doors, the board is 13 times larger than the Metrodome video boards.



NORTH 6 SOUTH METRODOME BOARDS 646 SQ FT NEW STADIUM EAST BOARD 4.400 SQ FT



TRE ROBERSON #36

POSITION: CORNERBACK
HEIGHT/WEIGHT: 6-0/200
DOB: 10-22-92
HOMETOWN: INDIANAPOLIS, IN

COLLEGE: ILLINOIS STATE ACQUIRED: UDFA '16 NFL SEASON: R VIKINGS SEASON: R

- Signed to the Vikings practice squad after being released during final cuts.
- · Making the transition from college QB to CB with the Vikings.

OFF THE FIELD Majored in kinesiology/health and aspires to a career in athletic strength and conditioning....Grandfather, Larry Highbaugh, played DB and ran track at Indiana (1968-71), where he won the Big Ten 100, 220, long jump and sprint relay at the conference meet before going on to briefly play with the Dallas Cowboys before going on to a CFL Hall of Fame career with Edmonton

PRO Signed as an UDFA following the 2016 NFL Draft... Joined the Vikings practice squad after being released during final cuts.

2016 Joined the Vikings practice squad on 9/4 but was released on 9/6...Rejoined the Vikings practice squad on 9/13.

COLLEGE Played final 2 college seasons at Illinois State (FCS) after transferring from Indiana (2011-13)...Helped Illinois State climb to national prominence, guiding team to 2014 FCS National Championship game as a junior in his 1st season on campus, facing NDSU in the title game, throwing for 3 TDs and rushing for another in the 29-27 loss...Named 1st-Team All-Missouri Valley Conference as a senior in 2015, accounting for 29 total TDs (18 passing, 11 rushing)...Started 12 of 13 games at QB as a senior and led the FCS in yards per completion (18.7), finishing season with 2,225 passing yards and 777 rushing yards...Tabbed as MVC Newcomer of the Year in 2014 and earned 1st-Team All-Conference honors...Tallied 3,221 yards on 208-of-359 attempts (57.9%) with 30 TDs and 10 INTs and ran for 1,029 yards with 11 TDs...Had career-high 382 yards passing and 4 TDs in 2nd-round FCS playoff game vs. Northern lowa... Started 4 times at QB for Indiana in 2013 and ranked 2nd in the Big Ten with a 158.9 pass efficiency mark.. Earned Big Ten Player of the Week in 2013 vs. Purdue when he tossed 6 TDs to tie a school record, throwing for 273 yards and rushing for 151 to end day with 424 total yards...Granted medical redshirt in 2012 when he broke his leg in the 2nd game of the season...Became 1st true freshman QB in Hoosiers history to start, opening 5 of the 9 games he played, making 1st career start at lowa and earned Big Ten Freshman of the Week.

PREP Named Indiana's Mr. Football as a senior at Lawrence Central High in Indianapolis and named Class SA All-State while guiding team to 1st SA state title game...All-State choice as a junior and lettered in basketball twice.





EDMOND ROBINSON #51

POSITION: LINEBACKER HEIGHT/WEIGHT: 6-3/245 DOB: 2-23-92

HOMETOWN: WADMALAW ISLAND, S.C. VIKINGS SEASON: 2

COLLEGE: NEWBERRY ACQUIRED: D7b (#232) '15 NFL SEASON: 2

2016 GP/GS2/0

Career GP/GS
11/2

Playoffs GP/GS 1/0

- The 1st player from Division II Newberry drafted since 1974.
- Joined 5 other Vikings rookies in start at Arizona (12/10/15), matching a Vikings franchise record.

OFF THE FIELD Received bachelor's degree in business administration in December 2014...Volunteers at the Emanuel African Methodist Episcopal Church in Charleston...Plays the drums at church...Volunteers with Special Olympics.

PRO Lowest-drafted rookie to start a game for the Vikings in 2015...Joined 5 other rookies starting game at Arizona (12/10/15), to tie team record with 6 rookies opening a game... The 10th of 10 players drafted by the Vikings in 2015...Drafted in the 7th round (#232 overall) of the 2015 NFL Draft...The 1st NCAA Division II player taken in the 2015 NFL Draft...

2016 Inactive at Tennessee (9/11) and vs. Green Bay (9/18)... Active for the first time at Carolina and secured 1 special teams tackle...Played on special teams vs. NY Giants (10/3).

2015 Started 2 games during rookie campaign... Opened games at Arizona (12/10) and vs. Chicago (12/27), filling in for injured Anthony Barr at SLB... Played in final 4 games of regular season, amassing all his defensive snaps on the season in those game... Part of Vikings team-record-tying 6 rookies to start in a game at Arizona (12/10), 4 of those on defense (Clemmings, OT; Diggs, WR: Kendricks, LB; Waynes, CB; Harris, S; Robinson, LB)... Played in 1st career game vs. Kansas City (10/18) and had 2 special teams stops... Had season-high 4 tackles vs. NY Giants (12/27)... Played in 1st career playoff game vs. Seattle (1/10/16).

COLLEGE Newberry's leading tackler during the 2015 season with 68 tackles, 7.5 TFLS, 5 PBUs and 2 FRS during the 2014 campaign... A 1st team all-South Atlantic Conference selection and East-West Shrine Game participant following senior season...Earned 1st team All-SAC honors for 2 consecutive years and was also a Daktronics 1st team all-Super Region 2 honoree as a junior in 2013...Played in a total of 41 games.

PREP Attended St. John's HS in John's Island, SC...A 4-year starter on the varsity basketball team...Named All-Region VI in basketball...Received All-State honors on both the hardwood and the gridinon as a junior and a senior.

ROBINSON'S NFL TOTALS

	Tacki	es								Special
YearGP/GS	Solo	Asst.	Total	Sacks	INTs	PBU	TFL	QВН	FF/FR	Teams
2015 (Min)9/2	5	4	9	0.0	0	1	0.0	0	0/0	8
Playoffs 1/0	0	0	0	0.0	0	0	0.0	0	0/0	0
2016 (Min)2/0	0	0	0	0.0	0	0	0.0	0	0/0	1
Totals11/2	5	4	9	0.0	0	1	0.0	0	0/0	9
Playoffs1/0	0	0	0	0.0	0	0	0.0	0	0/0	0

SINGLE-GAME CAREER HIGHS

ST Tackles2.....2.....vs. Kansas City, 10/18/15; at Oakland, 11/15/15; vs. NY Giants, 12/27/15

THE EVOLVING SYMBOL OF THE NFL

The NFL shield, one of the most recognizable symbols in the sports world, underwent a stylistic upgrade during the 2008 offseason. The new font and design changes pay homage to the history of the League and the logo while turning an eye forward on the future. As the NFL enters its 97th season in 2016 the new shield symbolizes the progress of the league over those decades and the excellence that has laid the foundation for the modern NFL.

Adjustments to the logo include 8 stars representing the 8 Divisions in the NFL and the design of the football reflects the design of the football atop the Vince Lombardi Trophy. The blue color is darker and bolder than past shields and the shape has been refined over past versions.











BRIAN ROBISON #96

POSITION: DEFENSIVE END HEIGHT/WEIGHT: 6-3/259 DOB: 4-27-83 HOMETOWN: SPLENDORA.TX COLLEGE: TEXAS
ACQUIRED: D4 (#102) '07
NFL SEASON: 10
VIKINGS SEASON: 10

2016 GP/GS 4/4 Career GP/GS 146/90 Playoffs GP/GS 5/3

- Works through his Reel 'Em In Foundation, which in 2016 partnered with K9s4Cops, an organization that provides K9s to
- law enforcement and education.

 Goes down in history as the last Viking to sack Brett Favre in game vs. Green Bay (9/30/07).
- Exceptional UT athlete was a full-time starter his final 3 seasons in football and was NCAA runner-up in the shot put.

OFF THE FIELD Majored in liberal arts at Texas...Father played on the Ranger (TX) Junior College team that won a national title...Wife, Jayme Miller, is an accomplished rodeo barrel racer...Couple has a daughter, Madelyn, and son, Parker... Competed in shot put during 2009 offseason, re-kindling his track and field skills as an unattached thrower...Avid fisherman, especially bass, spends his free time prowling the waters in Texas and Minnesota...Has fished in pro-am tournaments throughout 2014 and 2015 offseasons and competes in the Texas Team Trail Bass Championships...Works through his Reel 'Em In Foundation, which in 2016 partnered with K9s4Cops, an oranization that provides K9s to law enforcement and education...2014 Korey Stringer Media Good Guy Award recipient.

HONORS 2014 Korey Stringer Good Guy Award winner...2013
USA Today All-Joe Team...2007 Pro Football Weekly All-Rookie
Team.

PRO Ranks 5th in Vikings history by a DE with 146 career games played and can climb into 3rd in team history by playing majority of games in 2016...Has only missed 2 games entering his 10th NFL season...Set career high for a season with 9.0 sacks in 2013 after posting 2.0 vs. Philadelphia (12/15/13)... Scored 1st career TD on a 61-yard return of a Jay Cutler fumble forced by Jared Allen on a sack at Chicago (9/15/13)...His 8 passes defensed in 2012 are tied for the 2nd-most by a Vikings defensive lineman behind Kevin Williams' 10 in 2004...Posted sacks on back-to-back plays at Dallas (11/3/13) on Tony Romo, marking the 1st time since Kevin Williams vs. San Francisco (9/28/03) had sacks on consecutive plays and 1 play shy of the team record held by Gary Larsen vs. Detroit (10/6/68)... Became only the 7th Vikings DE to appear in 100+ career games during 2013 season...Signed contract extension in-season in 2013...Notched 8.5 sacks in 2012...Had career-best 3.5 sack day vs. Arizona (10/21/12)...Helped Vikings amass 50 sacks in 2011 to tie for the NFL lead...Signed contract extension in 2011 offseason...Was the last Viking to sack Packers QB Brett Favre.

2016 Had 2 tackles, TFL and 1 pass defensed at Tennessee (9/11)...Corraled a momentum changing strip-sack recovered by DT Shamar Stephen in the win vs. Green Bay (9/18)...Totaled 2 tackles, 1TFL, 1.0 sack and 1 FF in Week 2...Registered 3 tackles and 1.0 sack at Carolina, aiding the Vikings defense to 8 total sacks on the day...Started vs. NY Giants (10/3).

2015 Opened every game, including playoffs, for NFC North champions...Completed 5th season as full-time starter at LDE...Notched 4.0 sacks in the final 5 regular season games as the team went on a 3-game win streak to end 11-5 with NFC North title...Sacked both Peyton and Eli Manning during the season...Had 2.0 sacks of Russell Wilson vs. Seattle (12/6)... His 4 passes defensed were his most since 2012 with 8... Played in 5th career playoff game with 3rd start vs. Seattle (1/10/16) in Wild Card game...Notched season-best 6 tackles vs. Detroit (9/20).

2014 Tallied 4.5 sacks, his 6th consecutive season with at least that many sacks...His 4.5 sacks came in a 8-week span... Split a sack of Matthew Stafford vs. Detroit (10/12), brought down Mike Glennon at Tampa Bay (10/26), leveled Robert Griffin III vs. Washington (11/2), chased down Aaron Rodgers vs. Green Bay (11/23) and met Geno Smith in the backfield vs. NY Jets (12/7)...Set a career-high with 45 0B pressures, 2nd on the team...Started all 16 games for the 3rd time in his career.

2013 Started all 16 games for 2nd time in his career...Earned spot on USA Today's All-Joe Team, honoring the unsung players in the NFL...Led team with 40 QB hurries and notched career-high 9.0 sacks, ranking 2nd on team...Notched career-high 14 TFLs...Had sacks in 5 consecutive games from at Seattle (11/17) to vs. Philadelphia (12/15)...Had sacks on consecutive plays at Dallas (11/3), 1 play short of the Vikings team record of 3 straight plays with a sack...Had season-high 2.0 sacks in a pair of games- at Dallas (11/3) and vs. Philadelphia (12/15)... Posted a sack against Packers QB Scott Tolzien at Green Bay (11/24)...Notched 1st sack of season vs. Cleveland (9/22)... Posted the 3rd-longest FR by a Vikings DL at Chicago (9/15) with a 61-yard score, his 1st career TD.

2012 Spent 2nd season as full-time starter at LDE...Started all 15 games he played in regular season and started Wild Card playoff game...Had 8.5 sacks and ranked 2nd on team behind Jared Allen...Posted career-high 8 passes defensed, tied for the 2nd-most in team history by a defensive lineman in a season... Ranked tied for 2nd on team with 3 FFs...Set career-best with 3.5 sacks vs. Arizona (10/21)...Notched 3 passes defensed vs. Tampa Bay (10/25)...Notched career-best 11 tackles vs. Arizona (10/21) and tied career-high with 6 QB hurries during game.

2011 Took over as full-time starter at LDE in 2011, posting then career-best 8.0 sacks, ranking 2nd on team...Helped Vikings tie for NFL lead with 50 sacks as a team, the 3rd-most in Vikings history...Part of defensive line that produced 40.5 of the 50 team sacks...Started opposite Jared Allen as he set the Vikings single-season record with 22.0 sacks and led the NFL...Ranked 2nd on team with 40 QB hurries...Started season fast with 4.5 sacks in opening 5 games.

2010 Helped Vikings defense rank #8 in the NFL, the 3rd straight season with a top-10 ranking in the League...Started a pair of games at LDE in place of Ray Edwards, vs. Buffalo (12/5) and vs. NY Giants (12/13)...Saw action in all 16 games... Notched 1st sack of season when he caught Shaun Hill vs. Detroit (9/26)...Recovered a pair of fumbles vs. Buffalo (12/5)... Replaced Edwards in the 2nd half of game at Washington (11/28) where he notched a sack of Donovan McNabb.

LEGENDARY ENDS

Brian Robison's consistency and durability has moved him into elite company in Vikings history. Entering 2016, he ranks 5th in club history for career games played by a DE with 144 and is poised to move into 3rd if he competes in the majority of the games this season.

VIKINGS CAREER GAMES PLAYED BY DES	
PLAYER	GAMES
Jim Marshall	
Carl Eller	209
Chris Doleman	154
Mark Mullaney	151
Brian Robison	

2009 Tied a then career-best with 4.5 sacks on the season... Posted sacks in 3 of the final 4 regular season games...Played in all 16 games and both playoff contests...Ranked 4th on team with 13 QB hurries...Had 1.5 of the Vikings 8.0 sacks against Green Bay (10/5), which was 1 sack shy of the Vikings team record in a game...Posted 3 tackles at Arizona (12/6).

2008 Saw action in 15 games as Jared Allen's primary backup... Had a team-best 7 OB hurries in the Wild Card Playoffs vs. Philadelphia (1/4/09), also registering 2 solo tackles, and a tackle for a loss...Started Wild Card game in place of injured Ray Edwards, his lone start of the season...Notched his 2nd sack and 1st FF of the year when he knocked the ball free from Kurt Warner at Arizona (12/14).

2007 Earned spot on Pro Football Weekly's All-Rookie Team and started 5 games...Opened the final 4 straight games at RDE and started 1st career game at Detroit (9/16) at LDE... Ranked 3rd in the NFL for sacks among rookies with 4.5...

Had 2.0 sacks in the regular season opener vs. Atlanta (9/9)... Sacked Favre (9/30) on the day he broke NFL TD passes record.

COLLEGE His 6 career blocked kicks set a UT record, and his 4 blocks in 2003 tied a single-season record...2006 NCAA runnerup in shot put as a junior and won Big 12 shot put title in 2005 and 2006...Won Big 12 shot put and discus titles in 2006... Holds the school record in the shot put at 68-4.25 and ranks 3rd in UT history with a discus mark of 195-10...Helped Longhorns win 2005 national championship with Rose Bowl win over USC.

PREP All-State in football and track at Splendora (TX) High... Won Class 3A discus title as a junior and senior and shot title as a senior...Had best throws in all Texas classes as a senior at 215-2 in the discus and 66-2 in the shot...Had #40 jersey retired at Splendora High in 2004.

ROBISON'S NFL TOTALS

	Tackl	es								Special
YearGP/GS	Solo	Asst.	Total	Sacks	INTs	PBU	TFL	QBH	FF/FR	Teams
2007 (Min)16/5	15	10	25	4.5	0	0	6.0	14	1/0	2
2008 (Min)15/0	12	8	20	2.5	0	1	3.0	19	1/0	0
Playoffs1/1	2	0	2	0.0	0	0	1.0	7	0/0	0
2009 (Min)16/0	10	2	12	4.5	0	0	2.0	13	1/0	1
Playoffs2/0	1	0	1	0.0	0	0	0.0	2	0/0	0
2010 (Min)16/2	14	4	18	2.0	0	1	2.0	15	0/2	0
2011 (Min)16/16	33	21	54	8.0	0	1	10.0	40	3/2	0
2012 (Min)15/15	26	26	52	8.5	0	8	8.0	21	3/1	0
Playoffs1/1	0	0	0	0.0	0	0	0.0	0	0/0	0
2013 (Min)16/16	32	11	43	9.0	0	3	14.0	40	0/1	0
2014 (Min)16/16	18	10	28	4.5	0	3	7.0	45	0/0	0
2015 (Min)16/16	24	10	34	5.0	0	4	11.0	36	1/2	0
Playoffs1/1	2	1	3	0.0	0	0	0.0	3	0/0	0
2016 (Min)4/4	4	3	7	2.0	0	1	3.0	3	1/0	0
Totals146/90	188	105	293	50.5	0	22	66.0	246	11/8	3
Playoffs5/3	5	1	6	0.0	0	0	1.0	12	0/0	0

SINGLE-GAME CAREER HIGHS

Tackles......11... vs. Arizona, 10/21/12 Sacks3.5... vs. Arizona, 10/21/12 Forced Fumble......1....10x, last vs. Chicago, 12/10/15 Fumble Recoveries2... vs. Buffalo, 12/5/10 Long Fumble Ret.....61t... at Chicago, 9/15/13 QB Pressures6... 4x, last at Green Bay, 11/24/13 Tackles For Loss3.0... vs. Arizona, 10/21/12 Passes Defensed3... vs. Tampa Bay, 10/25/12

ROBISON'S TOUCHDOWN	
GAME	PLAY
ROBISON'S TOUCHDOWN GAME @ Chicago, 9/15/13 Total	61t Fumble Return
Total	1 (1 FR)

ROBISON'S SACKS	ОВ	SACKS
vs. Atlanta, 9/9/07		
vs. Green Bay, 9/30/07		
@ Dallas, 10/21/07		
vs. Oakland, 11/18/07		
vs. Green Bay, 11/9/08		
vs. Chicago, 11/30/08		
@ Arizona, 12/14/08		
vs. Green Bay, 10/5/09		
vs. Cincinnati, 12/13/09		
@ Chicago, 12/28/09	Jay Cutler	1.0
vs. NY Giants, 1/3/10	Eli Manning	1.0
vs. Detroit, 9/26/10	Shaun Hill	1.0
@ Washington, 11/28/10	Donovan McNabb.	1.0
@ San Diego, 9/11/11	Philip Rivers	0.5
vs. Detroit, 9/25/11	Matthew Stafford	2.0
vs. Arizona, 10/9/11	Kevin Kolb	2.0
vs. Oakland, 11/20/11	Carson Palmer	1.0
@ Detroit, 12/11/11	Matthew Stafford	0.5
@ Washington, 12/24/11	Rex Grossman	1.0
vs. Chicago, 1/1/12		
vs. Tennessee, 10/7/12		
vs. Arizona, 10/21/12		
@ Seattle, 11/4/12		

GAME	QВ	SACKS
vs. Chicago, 12/9/12		
@ St. Louis, 12/16/12	Sam Bradford	1.0
vs. Green Bay, 12/30/12	Aaron Rodgers	1.0
vs. Cleveland, 9/22/13	Brian Hoyer	1.0
@ Dallas, 11/3/13	Tony Romo	2.0
@ Seattle, 11/17/13		
@ Green Bay, 11/24/13	Scott Tolzien	1.0
vs. Chicago, 12/1/13	Josh McCown	1.0
@ Baltimore, 12/8/13	joe Flacco	1.0
vs. Philadelphia, 12/15/13	Nick Foles	2.0
vs. Detroit, 10/12/14	Matthew Stafford	0.5
@ Tampa Bay, 10/26/14	Mike Glennon	1.0
vs. Washington, 11/2/14	Robert Griffin III	1.0
vs. Green Bay, 11/23/14	Aaron Rodgers	1.0
vs. NY Jets, 12/7/14	Geno Smith	1.0
@ Denver, 10/4/15	Peyton Manning	1.0
vs. Seattle, 12/6/15	Russell Wilson	2.0
vs. Chicago, 12/20/15	Jay Cutler	1.0
vs. NY Giants, 12/27/15		
vs Green Bay, 9/18/16		
@ Carolina, 9/26/16		
Total		



KYLE RUDOLPH #82

POSITION: TIGHT FND HEIGHT/WEIGHT: 6-6/265 **DOB:** 11-9-89 HOMETOWN: CINCINNATI. OH COLLEGE: NOTRE DAME ACQUIRED: D2 (#43) '11 NFL SEASON: 6 VIKINGS SEASON: 6

2016 GP/GS 4/4

Career GP/GS 68/60

Playoffs GP/GS 2/2

- · Became 5th Viking to earn Pro Bowl MVP honors and is only the 4th Vikings TE selected to play in the all-star game.
- The 1st TE selected in the 2011 NFL Draft, #43 overall selection, the 2nd-highest drafted TE in Vikings history behind Hal Bedsole (#19) in 1964.
- · Highly-recruited basketball player in high school declined scholarship offers from ACC powers to pursue football.

OFF THE FIELD Married Jordan during 2016 offseason, and the couple had their 1st children, twin girls, born in early October...Working with University of Minnesota Masonic Children's Hospital to develop Kyle Rudolph's End Zone, a play area of children receiving treatment and their families... Majored in management-consulting at Notre Dame and is 2 semesters shy of earning his degree...Member of National Honor Society at Cincinnati's Elder High...Active with the Vikings Fuel Up To Play 60 initiative with the Vikings and Midwest Dairy Association, a program that works with local schools to raise awareness about proper diet and physical fitness...Has worked closely with the Minnesota Muscular Dystrophy Association "Muscle Team."

HONORS Selected for 2012 Pro Bowl...Named 2012 Pro Bowl MVP...Earned All-Rookie honors from Pro Football Weekly and National Football Post.

PRO Selected to 2012 Pro Bowl and named Pro Bowl MVP, an honor only won by 4 other Vikings- Fran Tarkenton, Ahmad Rashad, Randy Moss and Adrian Peterson...Ranks tied for 2nd for most career TDs by a TE (24) in club histoy...Has caught a TD from 4 different Viking starting QBs since 2011 (Christian Ponder, Joe Webb, Matt Cassel and Teddy Bridgewater)...In 2012, scored 9 TDs, the 2nd most in a season by a Vikings TE and tied for the 2nd-most by an NFL TE in 2012... Tied Vikings record for TDs in a game by a TE with 2 vs. San Francisco (9/23/12)...Scored all 3 of his TDs in the final 7 games of his rookie year...Was the 1st TE selected in the 2011 NFL Draft... Selected #43 overall, the 2nd-highest drafted TE in Vikings history behind Hal Bedsole (#19 overall) in 1964.

2016 Caught 4 passes for 65 yards at Tennessee (9/11)...Had 3 receptions for 31 yards and his 1st TD of the season vs. Green Bay (9/18)...Season highs in receptions (7) and yards (70) while catching his 2nd TD of the year at Carolina (9/25)...Registered his 3rd consecutive game with a TD after hauling in 5 passes for 55 yards, including a 7-yard TD.

2015 Played in every game, including Wild Card Playoff, starting every contest...Helped team win NFC North title for 1st time in his career...Earned 2nd career playoff berth...Cleared way for Adrian Peterson to lead the NFL in rushing with 1,485 yards on the ground...Had career-high 495 yards receiving and had 2nd-best totals of his career in receptions (49) and TDs (5)... Set single-game career high with 106 yards receiving vs. Green Bay (11/22), including a career-long 47-yard TD...Caught seasonhigh 7 passes in win at Atlanta (11/29).

2014 Opened the season with a 7-vard TD reception from Matt Cassel in win at St. Louis (9/7)...Hampered by sports hernia and ankle injuries that would hold him out 7 weeks during the season...Had season-high 7 receptions and 69 receiving vards at Detroit (12/14)...2nd TD of the season came vs. Carolina

(11/30) on the opening drive on a 4-yard TD toss from Teddy Bridgewater...Appeared in 9 games, making 8 starts.

2013 Had promising season cut short by injury after 30 catches and 3 TDs in the opening 8 games of the season...Placed on injured reserve on 12/9...Inactive for 5 games after foot injury suffered at Dallas...Caught 31-yard TD at Dallas (11/3), his longest play of the season, and injured foot on play...Hauled in 1st TD of the season on 20-yarder from Ponder at Chicago (9/15)... Started season opener at Detroit (9/8) and caught 2 passes... Hauled in career-best 9 catches for career-best 97 yards and a 23-yard TD vs. Carolina (10/13)...Led team with 4 catches for 51 yards vs. Green Bay (10/27).

2012 Tabbed as Pro Bowl MVP after a 5-reception, 122-yard 1-TD effort in the all-star game...Late addition to Pro Bowl roster for NFC...Had breakout season with 9 TDs, the 2nd-most by a Vikings TE in a season in team history...His 9 TD catches were tied for 2nd-most by a TE in the NFL in 2012...Had career-best 2 TD catches vs. San Francisco (9/23), matching the Vikings single-game best by a TE...Caught a TD pass and 2-point conversion pass at Washington (10/14)...Hauled in 6-yard TD pass with :31 remaining in game at Indianapolis (9/16) to tie game 20-20 after being down 20-6 entering the 4th quarter of game that Colts won on late FG 23-20...Pulled in career-high 7 catches vs. Detroit (11/11) and had a then career-best 67 yards vs. Jacksonville (9/9) in the season opener.

2011 Earned All-Rookie honors from Pro Football Weekly and National Football Post... Assumed larger role in offense as season progressed, catching all 3 of his TDs in the final 7 games of the season...Started 8 games and played in 15...Snared seasonlong 41-yard pass at Kansas City (10/2)...Had season-high 3 catches in 5 games...Scored 1st career TD on 1-yard pass from fellow rookie Christian Ponder vs. Oakland (11/20)...Hauled in TDs vs. Denver (12/4) and at Washington (12/24).

COLLEGE Ended 3-season Notre Dame career ranked among the all-time leading TEs in school history...Set ND record for receiving yards in a game by a TE vs. Michigan in 2010 with 164 vards...Ranks 2nd for receptions in a game by an Irish TE with 8 catches vs. Michigan and at Michigan State in consecutive games in 2010...Hauled in the 2nd-longest pass play in Notre Dame history with a 95-yard TD vs. Michigan in 2010...Was just shy of the school-record 96-yard pass play...Had promising junior season derailed by hamstring injury that ended his season after 6 games..Became the 1st Irish true freshman TE to start a season opener in 2008.

PREP Productive in 2 sports at Cincinnati's Elder High... Selected to play in US Army All-America game...Earned 1st Team All-America honors by USA Today as a senior TE...Named All-State by AP...Named conference basketball player of the year 3 times as a prep...Ended high school career as the 2ndleading scorer in Elder High history and the 2nd player to break the 1.000-point mark.

DUDOL DUIS NEL TOTAL	_					
RUDOLPH'S NFL TOTAL	.5					RUDOLPH'S TOUCHDOWNS
v		RECE				GAMEPLAY
Year GP/GS	No.	Yds.	Avg.	Lg	TD	vs. Oakland, 11/20/11
2011 (Min)15/8	26	249	9.6	41	3	vs. Denver, 12/4/1119 pass from C. Ponder @ Washington, 12/24/1117 pass from J. Webb
2012 (Min)16/16	53	493	9.3	29	9	@ Indianapolis, 9/16/12 6 pass from C. Ponder
Playoffs1/1	3	42	14.0	23	0	vs. San Francisco, 9/23/121 pass, 2 pass from C. Ponder
2013 (Min)8/8	30	313	10.4	31t	3	vs. Tennesssee, 10/7/1215 pass from C. Ponder
2014 (Min)9/8	24	231	9.6	23	2	@ Washington, 10/14/12 1 pass from C. Ponder vs. Detroit, 11/11/12 20 pass from C. Ponder
2015 (Min)16/16	49	495	10.1	47t	5	© Chicago, 11/25/122 pass from C. Ponder
Playoffs1/1	1	24	24.0	24	0	@ Green Bay, 12/2/127 pass from C. Ponder
2016 (Min)4/4	19	221	11.6	21	3	@ Houston, 12/23/123 pass from C. Ponder
Totals68/60	201	2,002	10.0	47t	25	@ Chicago, 9/15/13
Playoffs 2/2	4	66	16.5	24	0	vs. Carolina, 10/13/1323 pass from C. Ponder @ Dallas, 11/3/1331 pass from C. Ponder
SINGLE-GAME CAREER HIGHS						@ St. Louis, 9/7/147 pass from M. Cassel
Receptions		ve Caroli	na 10 /1	1/17		vs. Carolina, 11/30/144 pass from T. Bridgewater
•						vs. Detroit, 9/20/15
Receiving Yards						vs. Kansas City, 10/18/15 4 pass from T. Bridgewater @ Detroit, 10/25/15 1 pass from T. Bridgewater
Long Reception						vs. Green Bay, 11/22/1547 pass from T. Bridgewater
Long TD Reception	47t	vs. Green	Bay, 11/	22/15		vs. NY Giants, 12/27/1528 pass from T. Bridgewater
TD Receptions	2	vs. San F	rancisco	, 9/23/1	2	vs. Green Bay, 9/18/168 pass from S. Bradford
2-Point Conversion	1	at Washi	ngton, 1	0/14/12		at Carolina, 9/25/16 15 pass from S. Bradford vs. NY Giants, 10/3/16 7 pass from S. Bradford
						Total
RUDOLPH'S CAREER GAME-BY	/-GAME (*	starts)				
2011 MINNESOTA	No.	Yards	Avg.	Long	TD	2013MINNESOTANo. Yards Avg. Long TD
9/11 @ San Diego	0	0	0.0	0	0	9/8@ Detroit*2 27 13.5 21 0
9/18 Tampa Bay	1	15	15.0	15	0	9/15@ Chicago*
9/25 Detroit		39	13.0	20	0	9/22 Cleveland*5 28 5.6 9 0
10/2 @ Kansas City	3	44	14.7	41	0	9/29 Pittsburgh* 2 6 3.0 6 0
10/9 Arizona		0	0.0	0	0	10/13Carolina*9 97 10.8 23t 1
10/16 @ Chicago		20	10.0	18	0	10/21 @ NY Giants* 3 27 9.0 21 0
10/23 Green Bay		0	0.0	0	0	10/27 Green Bay*4 51 12.8 17 0
10/30 @ Carolina		15	7.5	13	0	11/3 @ Dallas*
11/14 Green Bay		37	12.3	21	0	11/7 Washington INACTIVE
11/20 Oakland		7	2.3	4	1	11/17 @ Seattle INACTIVE
11/27 @ Atlanta			10.0	10+	1	11/24 @ Green Bay INACTIVE
12/4 Denver		19	19.0	19t 0	1	12/1 Chicago INACTIVE 12/8 @ Baltimore INACTIVE
12/18 New Orleans		0 15	0.0 7.5	8	0	12/15 Waltimore INALTIVE 12/15 PhiladelphiaINJURED RESERVE
12/24 @ Washington .		23	11.5	0 17t	1	12/22 @ CincinnatiINJURED RESERVE
1/1/12 Chicago		15	5.0	9	0	12/29 DetroitINJURED RESERVE
Totals GP/GS: 15/8		249	9.6	41	3	Totals GP/GS: 8/830 313 10.4 31t
2012 MINNESOTA	No.	Yards	Avg.	Long	TD	2014MINNESOTANo. Yards Avg. Long TD
9/9 Jacksonville*	5	67	13.4	29	0	9/7@ St. Louis*
9/16 @ Indianapolis*	3	35	11.7	15	1	9/14 New England* 5 53 10.6 17 0
9/23 San Francisco*.	5	36	7.2	16	2	9/21 @ New Orleans* 3 27 9.0 10 0
9/30 @ Detroit*		8	4.0	7	0	9/28 Atlanta INACTIVE
10/7 Tennessee*	4	23	5.8	15t	1	10/2 @ Green Bay INACTIVE
10/14 @ Washington*	6	56	9.3	18	1	10/12 Detroit INACTIVE
10/21 Arizona*	0	0	0.0	0	0	10/19@ Buffalo INACTIVE
10/25 Tampa Bay*	2	17	8.5	12	0	10/26 @ Tampa Bay INACTIVE
44.14 0.5 111.4				_	_	44 (2) 14 1 1 1 1 1 1 1 1 1

0.0

64 9.1

55 11.0

51 8.5

39 13.0

20 10.0

493 9.3

42 14.0

22 7.3

0.0

0

20t 1

25 1

21 1

0 0

14 0

10 0

27 1

29 9

23 0

11/2 Washington INACTIVE

12/21 @ Miami...... INACTIVE

12/28.... Chicago*...... 0 0 0.0

Totals.. GP/GS: 9/824 231 9.6

0.0

50 16.7

7 3.5

9 4.5

69 9.9

0 0

4t 1

21 0

0 0

23 2

23 0

6 0

11/16..... @ Chicago.......0

11/23 Green Bay* 3

11/30 Carolina* 2

12/14 @Detroit* 7

11/4..... @ Seattle*.....0

11/11 Detroit* 7

11/25 @ Chicago*...... 5

12/2..... @ Green Bay* 6

12/9..... Chicago*......0

12/16 @ St. Louis* 3

12/23.... @ Houston* 3

PLAYOFFS

12/30 ... Green Bay*......2

Totals .. GP/GS: 16/16...... 53

1/5/13 @ Green Bay......3

2015 MINNESOTA No.	Yards	Avg.	Long	TD
9/14 @ San Francisco* 5	53	10.6	19	0
9/20 Detroit* 5	30	6.0	11	1
9/27 San Diego* 2	14	7.0	10	0
10/4 at Denver* 2	7	3.5	6	0
10/18 Kansas City* 2	9	4.5	5	1
10/25 @ Detroit* 2	10	5.0	9	1
11/1 @ Chicago* 2	22	11.0	16	0
11/8 St. Louis* 2	30	15.0	15	0
11/15 @ Oakland*1	7	7.0	7	0
11/22 Green Bay* 6	106	17.7	47t	1
11/29 @ Atlanta*7	53	7.6	13	0
12/6 Seattle* 3	13	4.3	6	0
12/10 @ Arizona* 6	67	11.2	17	0
12/20 Chicago* 2	21	10.5	12	0
12/27 NY Giants* 2	53	26.5	28t	1
1/3/16 @ Green Bay* 0	0	0.0	0	0
Totals GP/GS: 16/16 49	495	10.1	47t	5
PLAYOFFS				
1/10/16 Seattle*1	24	24.0	24	0
2016 MINNESOTA No.	Yards	Avg.	Long	TD
9/11 @ Tennessee* 4	65	16.3	21	0
9/18 vs. Green Bay* 3	31	10.3	19	1
9/25@ Carolina*7	70	10.0	18	1
10/3 vs. NY Giants* 5	55	11.0	16	1
10/9 vs. Houston				
10/23 @ Philadelphia				
10/31 @ Chicago				
11/6 vs. Detroit				
11/13 @ Washington				
11/20 vs. Arizona				
11/24 @ Detroit				

HAWAIIN DELIGHT

Kyle Rudolph joined rare company when he was named the MVP of the 2012 Pro Bowl, a feat achieved for only the 5th time in Vikings history. Rudolph is 1 of 4 Vikings TEs to earn a Pro Bowl berth in Vikings history and earned MVP accolades in the 2012 contest after hauling in 5 catches for 122 yards and a TD from Eli Manning in the 62-35 NFC victory. He gifted the

complimentary car that comes	WILLIMOVE LOTHS TALLIEL.
VIKINGS PRO BOWL TES	SEASON
Joe Senser	
Steve Jordan	
Byron Chamberlain	2001
Kyle Rudolph	2012
VIKINGS PRO BOWL MVPs	
PLAYER	
Fran Tarkenton	
Ahmad Rashad	1978
Randy Moss	
Adrian Peterson	2007

RUDOLPH THE END ZONE REINDEER

Kyle Rudolph has been a scoring threat since entering the NFL in 2011, highlighted by his 9-TD season in 2012. He continues to climb the Vikings record book in 2016.

VIKINGS CAREER TD RECEPTIONS BY TES	
PLAYER	TDs
Steve Jordan	28
Kyle Rudolph	25
Visanthe Shiancoe	
VIKINGS SINGLE-SEASON TD RECEPTIONS BY TE	s
PLAYER, YEAR	TDs
VIKINGS SINGLE-SEASON TD RECEPTIONS BY TE PLAYER, YEAR Visanthe Shiancoe, 2009	TDs
PLAYER, YEAR	TDs 11 9
PLAYER, YEAR Visanthe Shiancoe, 2009	TDs



ANDREW SENDEJO #34

HEIGHT/WEIGHT: 6-1/210 DOB: 9-9-87 HOMETOWN: SAN ANTONIO, TX

POSITION: SAFETY

21 3

221 11.6

COLLEGE: RICE ACQUIRED: FA '11 NFL SEASON: 6 VIKINGS SEASON: 5

2016 GP/GS Career GP/GS Playoffs GP/GS 4/4 67/30 (2/0-DAL; 65/30-MIN) 2/1 (2/1-MIN) • Started career-high 13 games in 2015.

• Had career-best 17 tackles vs. Washington (11/7/13).

· Began pro career with UFL's Sacramento Mountain Lions.

OFF THE FIELD Took part in the Over The Edge challenge to raise funds and awareness for Make-A-Wish® Central and South Texas during the 2016 offseason...Took part in Vikings annual Arctic Blast snowmobile rally during the 2014 offseason...Teammates at Rice with Corey Frazier, son of former Vikings Head Coach Leslie Frazier...Earned sports management degree from Rice...Plays guitar and piano...Has extensive background in martial arts and his father was an instructor.

HONORS Vikings Special Teams Player of the Year in 2014.

PRO Had career-best 17 tackles to lead team in win vs. Washington (11/7/13) on Thursday Night Football...Earned 1st career starts in 2013, starting 10 of the career-high 16 games he played on the season-9 in

place of Harrison Smith and 1 in place of Jamarca Sanford...Played in 13 games and the Wild Card playoff in 2012...Regular contributor on special teams...Led the team in special teams tackles in 2014 with 13...Saw action in 3 games for the Vikings in 2011...Played 2 games as a rookie in 2010 for Dallas...Began pro career with UFL's Sacramento Mountain Lions in 2010 under Dennis Green.

2016 Registered 5 tackles (3 solo) and recovered a fumble he returned 2 yards at Tennessee (9/11)...Tied for team lead with 2 special teams tackles at Tennessee (9/11)...Led the Vikings with 11 tackles and recovered a fumble for the 2nd straight game vs Green Bay (9/18)...Had 6 tackles at Carolina (9/25)...4 tackles vs. NV Giants (10/3).

2015 Ranked 2nd on team with 100 tackles despite missing 3 games on the season...Helped Vikings rank #5 in NFL in offensive points allowed...Notched 1st career sack when he shared one with Linval Joseph vs. St. Louis (11/8) on QB Nick Foles...Started 1st career playoff game in Wild Card vs. Seattle (1/10/16)...Posted season-best 14 tack-

les at Green Bay (1/3/16) in game that sealed NFC North title for the Vikings and wrestled crown away from Packers after 4 year stretch of winning division...Had 10+ tackles in 5 games on season...Scooped up 1st career FR and had 28-yard return vs. Detroit (9/20), gathering a Lance Moore fumble forced by fellow DB Captain Munnerlyn.

2014 Led the team with 13 special teams tackles...Appeared in all 16 games, making 3 starts...Forced his 1st career fumble close to the goal line vs. NV Jets (12/7) that was recovered by Captain Munnerlyn and kept the Jets out of the end zone...Season-high 10 tackles at Detroit (12/14)...Had 3 games with multiple special teams tackles.

2013 Ranked 3rd on team and led Vikings DBs with 104 tackles despite not starting a game until the 4th week of the season and 3rd on team with 13 special teams stops...Led team with 12 tackles at Seattle (11/17)...Had 4 games with 10+ tackles...Snared 1st career INT at Baltimore (12/8)...Started and had career-high 17 tackles vs. Washington (11/7) on Thursday Night...Started on Sunday Night vs. Green Bay (10/27) and had 13 tackles...Started 1st NFL game vs. Pittsburgh (9/29) in International Series game at Londour. Sarated on Monday Night at NY Giants (10/21) in place of injured Smith...Replaced Sanford mid-game following injury vs. Cleveland (9/22).

2012 Ranked 4th on team with 11 special teams tackles...Played in career-best 13 games and played in 1st career playoff game in Wild Card matchup at Green Bay (1/5/13)...Missed a pair of games with ankle injury in Weeks 4-5 but bounced back to play in final 11 regular season games...Had a pair of special teams stops in Wild Card playoff game.

2011 Played in 3 games with the Vikings and was inactive for 2... Played in 1st game for Vikings in his 2nd week with the team at Detroit (12/11)...Saw time in the final 2 games of season at Washington (12/24) and vs. Chicago (1/1/12)...Signed by Vikings on 11/23...Spent preseason with Dallas, released before regular season...Joined NY Jets on 9/4 and was inactive for season opener vs. Dallas (9/11)... Released by Jets and signed to their practice squad on 9/14 before his release on 9/27.

2010 Made NFL debut as a rookie with Dallas...Moved from Dallas practice squad to 53-man roster on 11/29...Played in a pair of games, notching a special teams tackle vs. Washington (12/19)...Played in 1st career game vs. Philadelphia (12/12)...Spent time with Sacramento Mountain Lions of the UPL...Tied for 2nd in UFL in tackles.

COLLEGE Ended collegiate career as an honorable mention All-Conference USA choice as a junior and senior...Left Rice ranked tied for 2nd in career tackles and tied for 7th in career INTs...Promising senior season was cut short by injury, playing in only 7 games...Notched 318 tackles, 9 INTs, 2 sacks and 7 FFs...Started all 12 games as a true freshman en route to Freshman All-America honors.

PREP Standout in football, track and soccer at Smithson Valley High in Spring Branch, TX...Named honorable mention All-State as a junior and senior...Earned county Defensive Player of the Year as a senior.

SENDEIO'S NFL TOTALS

	Tackl	es								Special
YearGP/GS	Solo	Asst.	Total	Sacks	INTs	PBU	TFL	QBH	FF/FR	Teams
2010 (Dal)2/0	0	0	0	0.0	0	0	0	0	0/0	1
2011 (Min)3/0	0	0	0	0.0	0	0	0	0	0/0	3
2012 (Min)13/0	0	0	0	0.0	0	0	0	0	0/0	11
Playoffs1/0	0	0	0	0.0	0	0	0	0	0/0	2
2013 (Min)16/10	67	37	104	0.0	1 (1)	4	4.0	1	0/0	13
2014 (Min)16/3	14	6	20	0.0	0	1	0	1	1/0	13
2015 (Min)13/13	57	43	100	0.5	1 (9)	6	0	1	0/1	2
Playoffs1/1	3	0	3	0.0	0	2	0	0	0/0	0
2016 (Min)4/4	18	8	26	0.0	0	0	0	0	0/2	2
Totals66/29	156	94	250	0.5	2 (10)	11	4.0	3	1/3	45
Playoffs2/1	3	0	3	0.0	0	2	0	0	0/0	2

SINGLE-GAME CAREER HIGHS

rackies	17 vs. vvasnington, 11/7/13
Solo Tackles	16 vs. Washington, 11/7/13
Interception	1 2x, at Baltimore, 12/8/13; vs. NY Giants, 12/27/1
Passes Defensed	3 at Baltimore, 12/8/13
Forced Fumble	1 vs. New York Jets, 12/7/14
Fumble Recovery	12x, vs. Detroit, 9/20/15; at Tennessee, 9/11/16
Tackles for Loss	1 4 times, last vs. Philadelphia, 12/15/13
Special Teams Tackles	3 vs. Chicago, 12/9/12; vs. Green Bay, 10/27/13

- \A/--b:--+-- 11/7/17

SENDEJO'S INTERCEPTION GAME	NS	
GAME	QB	INT
@ Baltimore, 12/8/13	Joe Flacco	1 (1)
vs. NY Giants, 12/27/15 Total	Éli Manning	1 (9)
Total		2 (10)



MARCUS SHERELS #35

POSITION: CORNERBACK
HEIGHT/WEIGHT: 5-10/175
DOB: 9-30-87
HOMETOWN: ROCHESTER, MN

COLLEGE: MINNESOTA ACQUIRED: UDFA '10 NFL SEASON: 6 VIKINGS SEASON: 6

2016 GP/GS 4/0 Career GP/GS 85/7 Playoffs GP/GS 2/0

- · Holds Vikings career record with 4 career punt return TDs.
- Local product attended Rochester John Marshall High and University of Minnesota. His brother, Mike, is LBs coach at the University of Minnesota, and the brothers were teammates with the Golden Gonbers.

OFF THE FIELD Earned bachelor's degree in political science in spring 2010...Aspires to attend law school after his playing career...Older brother, Mike, played LB for the Gophers from 2004-07 and captained the team as a junior and senior. He was invited to Vikings rookie mini camp for a tryout in 2008... Brother, Mike, now serves on Gophers coaching staff, coaching LBs...Earned Academic All-Big Ten as a sophomore.

HONORS Named NFC Special Teams Player of the Week for game at Chicago (11/1/15).

PRO Holds Vikings record with 4 career PR TDs, passing career marks of 2 held by Mewelde Moore and David Palmer...Ranks 2nd in NFL from since 2012 with 1,298 punt return yards and is tied for the most in same span with 4 PR TDs...Started career-high 4 games in 2013...Set Vikings single-season record with a 15.2 PR avg, breaking the previous mark of 13.2 set by David Palmer in 1995...Ranks 2nd in Vikings history with a 10.2 career punt return avg. (147 for 1,506)...Holds team record with 5 career PRs of 50+ and set team mark with 2 PRs of 50+ in a season in 2013...Notched the 3rd-longest PR TD in club history with 86-yarder at NY Giants (10/21)...Set Vikings single game record with 119 punt return yards on Monday Night Football at NY Giants (10/21)...Became the 10th player in Vikings history to return a punt for a TD with a 77-yard return for a score at Detroit (9/30/12), the 7th-longest punt return in team history and the 6th-longest PR TD in team history...Set Vikings preseason record with a 109-yard KOR TD vs. Tennessee in the 2013 preseason finale at MOA Field...Climbed from rookie free agent to seeing game action in 2010 regular season finale at Detroit (1/2/11)...Signed as a rookie free agent on 5/4/10 after performance in Vikings rookie camp where he participated on a twout basis.

2016 Returned 3 punts for 10 yards (3.3 avg) and had 1 special teams tackle at Tennessee (9/11)...Had 3 fair catches vs. Green Bay (9/18)...Returned a punt 54 yards for a score at Carolina (9/25), extending his franchise record for PR TDs to 4 in his career...Recorded his 1st PBU and returned his 1st KO of the season 18 yards vs. the Panthers...Recovered a muffed punt early in the game vs. NY Giants (10/3) to gain momentum... Also added 1 special teams tackle and returned 2 punts for 13 yards against the Giants.

2015 Scored his Vikings-record 3rd career punt return TD, notching a 65-yard TD return at Chicago (11/1), helping break an 8-game losing streak at Soldier Field...Set Vikings record with his 5th career npunt return of 50+ yards...Earned 1st career NPC Special Teams Player of the Week honors for game at Chicago (11/1)...Jumped on a 49ers FG blocked by teammate Andrew Sendejo at San Francisco (9/14) in season opener and returned it 44 yards...Ranked 5th on team with 8 special teams tackles.

2014 Became the franchise leader in career punt return average with a 10.5 (114 for 1,196) average...11.0 punt return average on the season...Tied for 6th in the NFL, 3rd in the NFC, in punt return average...Longest punt return came at Detroit (12/14) with a 35-yard return...Returned 4 kickoffs for 110 yards a 27.5 average and a long return of 46 yards at Green Bay (10/2)...4th on the team with a career-high 11 special teams tackles while adding 1 forced fumble...Appeared in all 16 games.

2013 Set team record with a 15.2 avg on PRs for the season, breaking the previous mark by 2 yards per return (David Palmer, 13.2 in 1995)...Tied Vikings career record with his 2nd career PR

MANY HAPPY RETURNS

PUNT RETURN TDs IN VIKINGS HISTORY Marcus Sherels, at Carolina (9/25/16)	F.44
Marcus Sherels, at Carolina (9/25/16)	
Marcus Sherels, at NY Giants (10/21/13)	86t
Marcus Sherels, at Detroit (9/30/12)	77t
Bernard Berrian, at Arizona (12/14/08)	82t
Mewelde Moore, vs. New England (10/30/06)	71t
Mewelde Moore, at NY Giants (11/13/05)	71t
Nate Burleson, at Indianapolis (11/8/04)	91t
Randy Moss, at Kansas City (12/12/99)	64t
David Palmer, at NY Giants (9/29/96)	69t
David Palmer, at Detroit (11/23/95)	74t
Leo Lewis, vs. Atlanta (11/22/87)	78t
Charlie West, vs. Washington (11/3/68)	98t
Billy Butler, vs. San Francisco (9/29/63)	60t
Hugh McElhenny, at Chicago (12/17/61)	81t

LONGEST PUNT RETURNS IN VIKINGS HISTORY

Nate Burleson, at Indianapolis (11/8/04)	91t
Marcus Sherels, at NY Giants (10/21/13)	86t
Bernard Berrian, at Arizona (12/14/08)	82t
Bob Grim, vs. NY Giants (11/5/67)	81
Hugh McElhenny, at Chicago (12/17/61)	81t
Leo Lewis, vs. Atlanta (11/22/87)	78t
Marcus Sherels, at Detroit (9/30/12)	77t

Charlie West, vs. Washington (11/3/68)98t

ACTIONS SPEAK LOUDER THAN WORDS

Marcus Sherels has made a splash in the Vikings record book for average and TDs in his 5 seasons as the primary punt return man.

VIKINGS SINGLE-SEASON PUNT RETURN AVERAGE

G
.2
.2
.1

VIKINGS CAREER PUNT RETURN AVERAGE

PLAYER, RE15/YU5	AVG
Mewelde Moore (74/768)	10.4
Marcus Sherels (155/1,588)	10.2
David Palmer (162/1,610)	9.9
Billy Butler (55/545)	9.9

CAREER PUNT RETURN TDs IN VIKINGS HISTORY

Marcus Sherels	4
David Palmer	2
Mawalda Moora	2

VIKINGS CAREER PUNT RETURNS OF 50+ YARDS

PLAYER	50+ RETURNS
Marcus Sherels	
David Palmer	4

TD, an 86-yard score at NY Giants (10/21)...Set team record for single-game PR yards with 119 at NY Giants (10/21)...Set Vikings mark with 2 PRs of 50+ yards on season and is tied for club's career record with 4 PRs of 50+ for his career...Snared 1st career INT at Baltimore (12/8)...Had a pair of 8-tackle games during season, at Dallas (11/3) and at Cincinnati (12/22)... Notched 4 tackles at Green Bay (11/24)...Started at RCB for International Series game in London vs. Pittsburgh (9/29)... Stepped in for injured Chris Cook vs. Cleveland (9/22) and tied for team-high with career-best 10 tackles, including 9 solos and led team with 4 passes defensed...Had 2 tackles and a TFL vs. Green Bay (10/27) on Monday Night Football.

2012 Handled all punt return duties and tied for team-high in kickoff returns with 16...Ranked 7th in NFC in PR average at 9.0 yards per...Scored 1st career TD on a 77-yard punt return at Detroit (9/30), helping match a Vikings record with a punt return and KO return in the same game when Percy Harvin also scored on a 105-yard KOR TD...The Vikings set an NFL record by posting their 3rd all-time game with a PR TD and KO return TD in the same game in club history...His 77-yard PR TD was the 1st since 2008 for the Vikings and ranks as the 7th-longest PR in team history...Returned 16 kickoffs during the season, tied with Percy Harvin for the team-lead.

2011 Moved from special teams role to start 3 games as a CB or nickel back as injuries took their toll on the Vikings backfield...

Handled all punt return duties and tied for 2nd on team with 16 kickoff returns...Earned 1st career start vs. Arizona (10/9), the 1st win of the season...Notched the Vikings longest punt return of season with 53-yarder vs. Detroit (9/25) and the 3rd-longest kickoff return with a 78-yarder at Carolina (10/30)...Helped Vikings post a team-record 26.9-yard kickoff return average as a team...Started other 2 games of season vs. New Orleans (12/18) and at Washington (12/24)...Notched 1st career sack against Aaron Rodgers vs. Green Bay (10/23).

2010 Impressed the Vikings coaches enough to earn a spot on the 2010 practice squad...Released on 9/28/10 but was re-signed to the practice squad 10/13/10...Spent a total of 15 weeks on practice squad in 2010...Signed to the Vikings' active roster on 12/31/10 and made his NFL debut in Detroit on 1/2/11...Originally joined Vikings as a rookle free agent.

COLLEGE Worked his way from walk-on to full-time starter as a junior and senior at CB for the Gophers...Excelled on special teams during career as a return man and in coverage...Had a pair of INTs as a junior and senior...Notched an 88-yard fumble return as a senior.

PREP Earned Honorable Mention All-State as a senior RB at Rochester John Marshall...Standout in basketball.

SHERELS' NFL TOTALS

	Tacki	es								Special
YearGP/GS	Solo	Asst.	Total	Sacks	INTs	PBU	TFL	QBH	FF/FR	Teams
2010 (Min)1/0	0	0	0	0.0	0	0	0	0	0/0	0
2011 (Min)16/3	20	4	24	1.0	0	3	0	0	0/0	6
2012 (Min)16/0	2	3	5	0.0	0	2	0	0	0/0	6
Playoffs 1/0	0	0	0	0.0	0	0	0	0	0/0	1
2013 (Min)16/4	39	7	46	0.0	1 (0)	14	2.0	0	1/0	7
2014 (Min)16/0	0	0	0	0.0	0	0	0	0	0/0	11
2015 (Min)16/0	1	0	1	0.0	0	0	0	0	0/0	8
Playoffs 1/0	0	0	0	0.0	0	0	0	0	0/0	0
2016 (Min)4/0	0	0	0	0.0	0	1	0	0	0/0	2
Totals85/7	62	14	76	1.0	1 (0)	20	2.0	0	1/0	40
Playoffs 2/0	0	0	0	0.0	0	0	0	0	0/0	1

Punt Returns							К	ickoff Re	turns	
Year PR	FC	Yds	Avg	Long	TD	KOR	Yds	Avg	Long	TD
2011 (Min)33	20	277	8.4	53	0	16	445	27.8	78	0
2012 (Min)32	27	287	9.0	77t	1	16	422	26.4	41	0
Playoffs3	5	25	8.3	17	0	2	60	30.0	<i>37</i>	0
2013 (Min)22	26	335	15.2	86t	1	0	0	0.0	0	0
2014 (Min)27	26	297	11.0	35	0	4	110	27.5	46	0
2015 (Min)34	15	311	9.1	65t	1	2	33	16.5	21	0
Playoffs2	0	7	3.5	10	0	0	0	0.0	0	0
2016 (Min)7	6	81	11.6	54t	1	1	18	18.0	18	0
Totals155	121	1,588	10.2	86t	4	39	1,028	26.4	78	0
Playoffs 5	5	32	6.4	17	0	2	60	30.0	37	0

SINGLE-GAME CAREER HIGHS Punt Returns

SHERELS' TOUCHDOWNS	PLAY
@ Detroit, 9/30/12	
@ NY Giants, 10/21/13	
@ Chicago, 11/1/15	
@ Carolina, 9/25/16	
Total	
SHERELS' SACK GAMEvs. Green Bay, 10/23/11 Total	Åaron Rodgers1.0
SHERELS' INTERCEPTION	
GAME	QBINT
@ Baltimore, 12/8/13	Joe Flacco 1 (0)
Total	1 (0)



end of his rookie campaign in San Diego.

JEREMIAH SIRLES #78

POSITION: TACKLE
HEIGHT/WEIGHT: 6-6/315
DOB: 8-8-91
HOMETOWN: LAKEWOOD. CO

COLLEGE: NEBRASKA ACQUIRED: T (SD) '15 NFL SEASON: 3 VIKINGS SEASON: 2

2016 GP/GS

Career GP/GS

Playoffs GP/GS 0/0

- 3/0 5/1 (2/1-SD, 3/0-MIN) 0/0

 Went from undrafted rookie free agent in 2014 to starting by
- Played his senior season at Nebraska as a grad student.

OFF THE FIELD Married to Emma during 2016 offseason... Active with charity efforts through Team Jack, Tyson's Treasure Chest and fighting pediatric brain cancer...Earned degree in management in May 2012 from Nebraska and played his senior year as a grad student...Named 2nd-Team Academic All-Big 12 in 2010...Earned 3 spots on Nebraska Scholar-Athlete Honor Roll and 2-time Big 12 Commissioners Honor Roll selection... Named to Nebraska's Brook Berringer Citizenship team in 2012 and 2013...Active in community outreach programs throughout colleciate and pro career.

PRO Acquired by Vikings via trade with San Diego on 9/6/15... Did not play in a game for Vikings in 2015, either inactive on game day or dressed but did not play...Moved from practice squad to 53-man roster in San Diego as a rookie in 2014....Played in 2 games and started 1 late in 2014 season...Signed with San Diego as a rookie free agent on 5/31/14.

2016 Saw 1st action as a Viking at Tennessee (9/11)...Active but did not play vs. Green Bay (9/18)...Played in the absence of injured G Alex Boone at Carolina (9/25)...Played in the absence of injured RT Andre Smith vs. New York Giants (10/3).

2015 Inactive for 14 regular season games and Wild Card playoff matchup...Dressed for the 46-man game day roster but did not play vs. San Diego (9/27) and vs. Kansas City (10/18)... Acquired in trade from San Diego in final roster moves following preseason on 9/6...Went to training camp and through preseason with Chargers.

2014 Played in 2 games and started 1 in his rookie season...

Made 1st career start at Kansas City (12/28) at RC...Filled in for injured Johnnie Troutman at RG in 3rd quarter of game at San Francisco (12/20) in a 38-35 OT win for the Chargers on a Saturday night CBS national game, capping a furious 21-point comeback win, matching a team record for deficit overcome... Moved from practice squad to 53-man roster and was active but did not play for 3 weeks...Spent opening 11 weeks of season on Chargers practice squad...Released at the end of preseason and signed the following day to practice squad...Joined San Diego originally as a rookie free agent on 5/31, going through training camp and preseason.

COLLEGE Started 41 of his 53 career games played...Huskers moved to Big Ten in 2011, his sophomore season...All-Big Ten Honorable Mention as senior and 2nd-Team as a junior... Academic All-Big Ten as a senior...2013 Recipient of Nebraska's Guy Chamberlain Award, honoring the player who contributes to betterment of the University on and off the field...Started opening 8 games of senior year at LT and final 5 at RT...Started every game as a junior for Big Ten's top total offense...Did not start as sophomore after coming off spring shoulder injury... Started every game as redshirt freshman in 2010 at LT for Big 12 North champs...Redshirted in 2009.

PREP Earned All-Colorado honors as a junior and senior at Bear Creek High in the Denver suburb of Lakewood...Competed in basketball and track...Helped lead team to state basketball tournament as a senior.

SIRLES' CAREER GAMES/STARTS Year. CP/GS 2014 (SD) 2/1 2015 (Min) 0/0 Playoffs 0/0 2016 (Min) 3/0 Totals 5/1 Playoffs 0/0

VIKINGS RANK AMONG NFL'S ALL-TIME LEADERS

The Vikings 26 all-time playoff berths and 17 Division titles since the 1970 merger rank among the NFL's all-time leaders with only Pittsburgh and Dallas making more trips to the playoffs than the Vikings and only Pittsburgh, San Francisco and Dallas have more Division titles than the Vikings 17. The Vikings have 397 wins since the 1970 merger, good for 7th in the league in that span and trailing only Dallas (413) and San Francisco (400) in the NFC.

NFL DIVISION TITLES SINCE THE 1970 MERGER	
Pittsburgh	2
San Francisco	
Dallas	1
Minnesota	1
New England	1

NFL PLAYOFF BERTHS SINCE THE 1970 MERGER	
Pittsburgh	28
Dallas	27
Minnesota	26
San Francisco	24



ANDRE SMITH #71

POSITION: TACKLE HEIGHT/WEIGHT: 6-4/325 DOB: 1-25-87 HOMETOWN: BIRMINGHAM, AL COLLEGE: ALABAMA ACQUIRED: FA '16 NFL SEASON: 8 VIKINGS SEASON: 1

2016 GP/GS 4/4 Career GP/GS 86/77 (82/73-CIN, 4/4-MIN) Playoffs GP/GS 5/4-CIN

- Joined Vikings as a free agent on 3/18/15, adding another former 1st-round talent to the Vikings offensive line.
- Spent opening 5 seasons of his NFL career with Bengals while Mike Zimmer was Defensive Coordinator for the club.
- Winner of 2008 Outland Trophy as top lineman in college football during his junior season at Alabama.

OFF THE FIELD Majored in general studies...Brother, Christian, played WR/DB at Hampton University...Enjoys fishing in his free time...A motorsports enthusiast, enjoys NASCAR and NHRA racing...Is the oldest of 4 children in his family... Family has dealt with fighting breast cancer...Active in community causes that benefit children and the homeless...Was with Bengals when the club was featured on HBO's Hard Knocks, a behind-the-scenes look at training camp with an NFL team, during the 2009 and 2013 seasons- both times the club won the AFC North title...Cousin of 2005 Kansas City Chiefs Sthround draft pick Alphonso Hodge, a DB who played collegiately at Ohio University

PRO Joins Vikings in 2016 as free agent with 73 career starts under his belt...Spent opening 7 seasons of NFL career with Cincinnati where he was the #6 overall draft pick in 2009... Teammates in Cincinnati with Vikings CB Terence Newman and LB Emmanuel Lamur...Over the past 5 seasons (2011-15), he has started every game he has played...Part of Bengals AFC North championship teams in 2009, 2013 and 2015...Helped Cincinnati advance to playoffs in 6 of his 7 seasons with the club...Has been part of 10+ win teams 5 times in his 7 seasons... Originally joined Bengals as #6 overall pick in 2009 Draft, the 2nd OT selected in the Draft behind Jason Smith of Baylor going to St. Louis at #2.

2016 Started his 1st game for the Vikings at Tennessee (9/11) and helped keep QB Shaun Hill unscathed, giving up 0 sacks as a team...Started vs. Green Bay (9/18) and at Carolina (9/25)... Started but left the game with an elbow injury vs NY Giants (9/2)...

2015 Started 14 games and the Wild Card Playoff matchup against Pittsburgh...Helped Bengals to 12-4 mark, the best record posted in his 7 seasons in Cincinnati...Missed 2 games at midseason with concussion suffered at Pittsburgh (11/1), inactive for games vs. Cleveland (11/5) and vs. Houston (11/16)... Protected QB Andy Dalton as he posted 106.3 passer rating, was sacked only 20 times in 386 attempts and threw for 25 TDs and 7 INTs...Dalton ranked #2 in the NFL in passer rating behind only Russell Wilson, and his 106.3 was Dalton's career high by 18 points...Bengals running game had 2 RBs with 700+ rushing yards- Jeremy Hill with 794 and Giovanni Bernard with 730, ranking #13 and #18 in the NFL in rushing respectively...Hill tied for the NFL lead with 11 rushing TDs...Helped Dalton throw for career-high 383 yards at Baltimore (9/27)...Team rallied in 4th quarter to score 17 points to erase a 24-7 deficit and racked up 419 total yards vs. Seattle (10/11).

2014 Started all 9 games he played...Battled injuries in preseason and again throughout the year, landing on injured reserve on 11/25...Bengals went 10-5-1 to finish as AFC North runners-up...Helped team rank #3 in NFL in sacks allowed with only 23...Squad did not allow a sack in the opening 3 games of the season...Did not play in preseason as he came back from concussion but did start season opener...Missed games 9 and 10 on the season with ankle injury, returning to play in 11th game of the year where he suffered a triceps injury...Threw

key block on Bernard's 89-yard TD run vs. Carolina (10/12), the 2nd-longest run in team history...Helped Bengals post the #6 rushing offense in the NFL with an average of 134.2 yards per game...Helped Dalton earn Pro Bowl honors.

2013 Started 15 games in regular season and the Wild Card Playoff contest for the AFC North champions...Helped Dalton to his best statistical season of his career en route to setting team records in passing yards (4,293), passing TDs (33) and post 5 games of 300+ passing yards...Helped lead Cincinnati offense to rank #10 in the NFL in total offense with an average of 368.2 yards per game...Protected Dalton as he found WR A.J. Green for 98 receptions and 1,426 yards with 11 receiving TDs to earn Pro Bowl honors for the 3rd straight season...Green posted 6 games with 100+ receiving yards to set a Bengals record... Helped WR Marvin Jones set a Bengals record with 4 receiving TDs in a game vs. NV jets (10/27).

2012 Started all 16 games and Wild Card Playoff...Helped key a rally in the 2nd half of the season that propelled the club to a 10-6 record, bouncing back from a 3-5 start to the season to go 7-1 down the stretch, the only loss a 20-19 nail-biter vs. Dallas (12/9)...The Bengals offense featured Dalton throwing for 3,669 yards and 27 TDs, RB BenJarvus Green-Ellis rushing for 1,094 and Green hauled in 97 passes for 1,350 yards and 11 TDs...Green set a franchise record by scoring at least 1 TD in 9 straight games.

2011 In his 1st season as a full-time starter, opened all 14 games he played in and started in Wild Card Playoff game... Bengals bounced back from a 4-12 outing in 2010 to go 9-7 and earn Wild Card Playoff berth, finishing 3rd in the AFC North...Started games 1-12 and 15-16, missing 2 games with ankle injury...Team ranked #4 in the NFL for fewest sacks allowed with 25...Helped rookie QB Dalton earn Pro Bowl berth and saw the Bengals offense post a 1,000-yard RB (Cedric Benson-1,067) and 1,000-yard WR (Green-1,057)...Dalton threw for 3,398 yards and 20 TDs in his rookie campaign, despite not being able to spend time with the team during the NFL lock-out...Dalton's emergence allowed the Bengals to trade veteran QB Carson Palmer, who had been in a contract holdout...Dalton and Green became the 1st rookie WR/QB duo to each earn Pro Bowl berths in NFL history.

2010 Earned starting spot at RT in his 2nd season but was sidelined with broken bone in foot, going on injured reserve on 11/13...Team struggled to 4-12 record, including a 10-game losing streak...Benson rushed for 1,111 yards and Terrell Owens led team with 983 yards on 72 catches in Palmer's last season as starting OB for the Bengals.


2009 Saw action in final 6 games of season and earned 1 start...Earned 1st NFL start at Minnesota (12/13), opening game at RT...Due to injury and contract impasse, did not play in a game until the 11th game of his rookie season...Made NFL debut vs. Cleveland (11/29)...Bengals went 10-6 and won AFC North, advancing to Wild Card Playoffs...Missed most of preseason during contract negotiation and injured foot on 9/1 in his 1st week of practice with the team...Was on roster exemption for season opener vs. Denver (9/13)...Added to regular roster on 9/14 and was inactive for games 2-10...Played in games 11-16...Helped set Bengals playoff record when Benson ran for 169 yards in Wild Card loss to NY Jets (1/9/10).

COLLEGE Regular starter in his 3 seasons for the Tide... Started 38 career games at LT...Consensus All-America as a junior in 2008 and won the Outland Trophy...Shared the SEC's Jacobs Blocking Trophy as the best offensive lineman in the league in 2008...Named 1st-Team All-SEC as a sophomore and

junior...Became only 7th Alabama true freshman to start his 1st game in the program and the 4th true freshman OL to start, opening all 13 games in his debut season in 2006...Named to Freshman All-America team...Played under Mike Shula as a freshman before Nick Saban took over program in 2007.

PREP Standout at Huffman High in Birmingham...Consensus top-ranked OL in the nation as a senior...Became 1st OL to win Alabama's Mr. Football award...Earned USA Today All-America and was selected to US Army All-America Game...Earned All-State honors as a junior and senior and Class 6A Lineman of the Year in 2005

SMITH'S CAREER GAMES/STARTS	
Year	GP/GS
2009 (Cin)	6/1
Playoffs	1/0
2010 (Cin)	7/4
2011 (Cin)	14/14
Playoffs	1/1
2012 (Cin)	16/16
Playoffs	1/1
2013 (Cin)	16/15
Playoffs	1/1
2014 (Cin)	9/9
Playoffs	IR
2015 (Cin)	14/14
Playoffs	1/1
2016 (Min)	4/4
Totals	
Playoffs	5/4



HARRISON SMITH #22

POSITION: FREE SAFETY
HEIGHT/WEIGHT: 6-2/214

DOB: 2-2-89 HOMETOWN: KNOXVILLE, TN

COLLEGE: NOTRE DAME ACQUIRED: D1b (#29) '12 NFL SEASON: 5 VIKINGS SEASON: 5

2016 GP/GS 4/4 Career GP/GS 57/56 Playoffs GP/GS 2/2

- 2
- · Named to Pro Bowl in 2015 for 1st time in his career.
- Earned All-Rookie honors in 2012 and tied for Vikings rookie record with a pair of INT return TDs on the season.
- Set Vikings record in 2015 with his 4th career INT return TD, returning 4 of his 12 INTs for scores in his 4 NFL seasons.

OFF THE FIELD Graduated with a managent-entrepreneurship degree in 2011 and was enrolled in graduate studies program during his senior season...His aunt, Elaine Hendrix, is an actress and has appeared in such films and shows as Friends, NCIS, and The Parent Trap...Active with hospital visits to the U of M Masonic Children's Hospital and assisted with the Greenway Gridiron Gallop 5k race on Father's Day... Hosts annual Kickin' It With Harrison kickball event at Vikings Winter Park headquarters that welcomes participants from Big Brothers Big Sisters of the Twin Cities, an organization he supports year round.

HONORS Named to Pro Bowl in 2015...Named All-Rookie in 2012 by Pro Football Weekly/PFWA and National Football Post...Voted by teammates as Vikings Children's Fund Rookie of the Year in 2012.

PRO Signed contract extension in 2016 offseason...Garnered 1st career Pro Bowl berth following 2015 season...Set Vikings record by returning his 4th career INT TD vs. NY Giants (12/27/15), breaking old mark of 3 shared by 8 players...Ranks tied for 4th in team history for career sacks by a DB with 6.5... Ranks 6th in Vikings history with 276 career INT return yards... Led the team in tackles and interceptions in 2014...Tied for 3rd in the NFL with 5 INTs and 2nd in INT return yards with 150 in 2014...Only player in the NFL in 2014 with at least 3 sacks and 3 INTs...Career-long INT return at St. Louis (9/7/14) when taking an Austin Davis pass 81 yards for a TD...4 career INT return TDs is Vikings franchise record...His 3 INT returns of 50+ yards is a Vikings record...5 INTs in 2014 is most by a Vikings safety since Darren Sharper snagged 9 in 2005...Earned All-Rookie honors in 2012...Tied Vikings rookie record with 2 INT return TDs on the season and was 1 shy of the team record for a season... Returned 2 of his opening 3 NFL INTs for TDs...Became 1st Vikings rookie safety to start all 16 games in a season...Selected

#29 overall in 2012 by the Vikings...Became just the 3rd Notre Dame player and 3rd DB chosen by the Vikings in the 1st round in team history.

2016 Had 9 tackles (6 solo), 1 TFL and 1 pass defensed at Tennessee (9/11), the 1st game in his home state since high school...Had INT called back after a roughing the passer penalty at Tennessee (9/11)...Tallied 8 tackles vs. Green Bay (9/18)... Had 6 tackles, and the 1st sack of the season at Carolina (9/25), giving him 6.5 for his career, tied for 4th most in Vikings history among DBs with Antoine Winfield...Helped lead a defense that held the No. 1 scoring offense to only 10 points at Carolina (9/25)...Led the Vikings in tackles with 9 vs. NY Giants (10/3).

2015 Named to Pro Bowl for 1st time in his career...Key part of Vikings defense that set the tone for NFC North Champions, ranking #5 in the NFL in scoring defense and jumped to #12 in the NFL in passing defense, #13 in total defense...Set Vikings record with 4th career INT return TD on his 12th career pick... Snared INTs off both Peyton and Eli Manning during the season...Started all 13 regular season games he played and Wild Card Playoff...Missed 3 games with injury...Sacked Matthew Stafford at Detroit (10/25) and shared sack of Aaron Rodgers at Green Bay (1/3/16) with DT Tom Johnson...Notched season-high 11 tackles vs. San Diego (9/27) and had season-high 8 solo stops vs. San Diego (9/27) and at Oakland (11/15).

2014 Led the team with a career-high 5 INTs, that ranked tied for 3rd in the NFL and tied for 2nd in the NFC...His 150 INT return yards was 2nd best in the NFL...Led the team in tackles for the 1st time in his career...Career highs in tackles (120), solo tackles (82), sacks (3.0), TFLs (4.0) and INTs (5)...Was the only player in the NFL to have at least 3 INTs and 3 sacks...His 5 INTs were the most by a Vikings safety since Darren Sharper had 9 in 2005...Played a major role in improving the Vikings pass defense from 31st in 2013 to 7th in 2014...Career-long INT return for a TD Week 1 at St. Louis (9/7) when taking back an Austin Davis pass 81 yards for a TD, 9th longest INT return in team history...He is tied for the franchise record with 3 INTs returned for TD...His 3 INT returns of 50+ yards is a team record...Set a career-high in tackles vs. New England (9/14) with 13...His 2 TFLs vs. Carolina (11/30) was a career-high...3 passes defensed against Drew Brees at New Orleans (9/21) was a career-high... Started all 16 games.

2013 Averaged over 8 tackles per game, notching 66 in 8 games played...Returned to the field for the final 3 games of regular season, coming back vs. Philadelphia (12/15) in upset win over playoff-bound Eagles...Vikings went 2-1 in final 3 games of season...Missed 8 games as he recovered from injury yet finished 5th on team in tackles...Suffered injured toe vs. Carolina (10/13) and was placed on injured reserve for recall... Grabbed 2nd INT in consecutive games vs. Cleveland (9/22)... Snagged 1st INT of season at Chicago (10/15) when he picked off Jay Cutler...Started season opener at Detroit (9/8) and led DBs with 10 tackles...Intercepted multiple passes (2) for the 2nd time in his career, finishing 2nd on the team.

2012 Impact rookie had record-setting debut...Started all 16 games and Wild Card playoff game...Tied Vikings rookie record with 2 INT-return TDs and was 1 shy of overall club record for a season...Ranked tied for 3rd in NFL with pair of INT-return scores and ranked 2nd among NFL rookies...Led all NFL safeties with 2 INTs return TDs...Ranked 2nd on team with 129 tackles and led team with 87 yards on INT returns while matching the team-high with 3 INTs...Set Vikings record with 16 starts by a rookie safety, passing previous high of 14 by Chuck Lamson in 1962...Ranks 3rd in INT return yards by a Vikings rookie...Had 10+ tackles in 5 games on the season and season-high 12 stops

at Green Bay (12/2) and at St. Louis (12/16)...Notched lone sack at Houston (12/23), catching Matt Schaub.

COLLEGE Started in 47 of his 51 collegiate contests...Is the only player in Irish history to register more than 200 tackles (309), 15 TFLs (18.5) and 15 pass breakups (28) in a career...Was the lone captain of the 2011 Fighting Irish, an honor that has only been bestowed on 4 players at Notre Dame in the past 40 years...Split time at Notre Dame at outside linebacker and safety....Made 15 starts at LB before making the full-time switch to safety 6 games into the 2009 season...Started final 38 games... Ranks 2nd in ND history with 28 career pass breakups...Is 9th all-time with 309 career tackles...Had 3 INTs vs. Miami in 2010 Sun Bowl, setting ND single-game record.

PREP Named the Gatorade Player of the Year in Tennessee in 2006...Attended Knoxville Catholic High School...Honored as 2006 American Ceneral Tennessee Mr. Football Back of the Year after rushing for 1,340 yards and 19 TDs...Named 2006 Tennessee Class 3A All-State DB...East Tennessee HS Player of the Year in 2007...Earned Tennessee Class 3A 1st-team All-State honors as a junior...Played basketball.

SMITH'S NFL TOTALS

	Tackl	les								Special
YearGP/GS	Solo	Asst.	Total	Sacks	INTs	PBU	TFL	QВН	FF/FR	Teams
2012 (Min)16/16	79	50	129	1.0	3 (87)	13	2.0	5	1/1	9
Playoffs1/1	7	1	8	0.0	0	0	2.0	0	0/0	0
2013 (Min)8/7	50	16	66	0.0	2 (4)	3	2.0	0	1/1	5
2014 (Min)16/16	82	38	120	3.0	5 (150)	9	4.0	3	1/0	1
2015 (Min)13/13	56	31	87	1.5	2 (35)	2	3.0	6	1/0	0
Playoffs1/1	3	1	4	0.0	0	1	1.0	0	0/0	0
2016 (Min)4/4	23	9	32	1.0	0	1	2.0	1	0/1	0
Totals56/55	290	144	434	6.5	12 (276)	28	13.0	15	4/3	15
Plavoffs2/2	10	2	12	0.0	0	1	3.0	0	0/0	0

SINGLE-GAME CAREER HIGHS

Tackles13	vs. New England, 9/14/14
Solo Tackles10	2x, last vs. Washington, 11/2/14
Interception1	12x, last vs. NY Giants, 12/27/15
Long INT Return81t	:at St. Louis, 9/7/14
INT Return TDs1	4x, last vs. NY Giants, 12/27/15
Sack 1.0	6x, last at Carolina, 9/27/16
Tackles For Loss2.0	vs. Carolina, 11/30/14
QB Hurries4	at Houston, 12/23/12
Passes Defensed3	2x, last at New Orleans, 9/21/14
Forced Fumble1	4x, last vs. Detroit, 9/20/15
Fumble Recovery 1	3x. last at Carolina. 9/27/16



Harrison Smith hosts an annual "Kickin' it with Harrison" kickball game at the team's Winter Park facility for the Twin Cities chapter of the Big Brothers Big Sisters program. The event brings smiles to young people and those a little older who provide mentorship and friendship for their "little" brothers and sisters.

SMITH'S TOUCHDOWNS	
GAME	PLAY
vs. Arizona, 10/21/12	31 INT return
vs. Chicago, 12/9/12	56 INT reutrn
@ St. Louis, 9/7/14	81 INT return
vs. NY Giants, 12/27/15	35 INT return
Total	4 (4 INTs)
SMITH'S INTERCEPTIONS	on
GAME	
vs. Arizona, 10/21/12	
@ Green Bay, 12/2/12	
vs. Chicago, 12/9/12	
@ Chicago, 9/15/13	
vs. Cleveland, 9/22/13	
@ St. Louis, 9/7/14	
vs. Atlanta, 9/28/14	
@ Green Bay, 10/2/14	
@ Chicago, 11/16/14	
@ Miami, 12/21/14	
@ Denver, 10/4/15	
vs. NY Giants, 12/27/15	
Total	12 (2/6)
SMITH'S SACKS	
GAME	OBSACK
@ Houston, 12/23/12	
@ St. Louis. 9/7/14	
vs. Carolina, 11/30/14	
vs. New York Jets, 12/7/14	
@ Detroit, 10/25/15	
@ Green Bay, 1/3/16	
	.Cam Newton1.0

BACKFIELD TO THE FRONT

Harrison Smith was the 3rd DB drafted in the 1st round in Vikings history and is the 2nd-highest drafted safety.

FENSIVE BACKS
YEAR, PICK
1983, #19
a St1994, #18
2012, #29
2013, #25
2015, #11

HARASSIN' SMITH

Safety Harrison Smith set a Vikings record with his 4th career INT return TD, snapping the mark of 3 that was shared by 8 players. Smith's nose for the end zone has made him one of the top big-play defenders in the NFL since he entered the league in 2012. Smith is part of a defensive backfield that features 4 former 1st-round draft picks in 2016, a talented group with experience playing together.

group with experience playing together.	1 ZUIB, a talented	
group with experience playing together.		
VIKINGS CAREER INTERCEPTIONS RETURNED FOR TDs		
PLAYER		
Harrison Smith	4/12	
Darren Sharper	3/18	
Jimmy Hitchcock	3/9	
Dewayne Washington	3/10	
Audray McMilliam	3/19	
Joey Browner	3/37	
Bobby Bryant	3/51	
Ed Sharockman	3/40	
Rip Hawkins	3/12	
VIKINGS SEASON INTERCEPTIONS RETUR	NED EOD TO-	
PLAYER, YEAR		
Jimmy Hitchcock, 1998		
Darren Sharper, 2005		
Carl Lee, 1988		
Dewayne Washington, 1994		
Anthony Parker, 1994	2	
Audray McMillian, 1992		
Harrison Smith, 2012	2	
VIKINGS CAREER INT RETURNS OF 50+ YA		
PLAYER, YEARS	50+ RETURNS	
Harrison Smith, 2012-15		
Charlie West, 1968-73	3 (89, 54, 50)	
VIKINGS CAREER INT RETURN YARDS		
PLAYER	YARDS	
Paul Krause	852	
Ed Sharockman	804	
Bobby Bryant	749	
Joey Browner	465	
Darren Sharper	359	
Harrison Smith	276	
VIKINGS SINGLE-SEASON SACKS BY DEFEI	NSIVE BACKS	
PLAYER, YEAR	SACKS	
Robert Griffith, 1999		
Harrison Smith, 2014		
Brian Williams, 2003		
Joey Browner, 1990		
Tommy Hannon, 1979		
VIKINGS CAREER SACKS BY DEFENSIVE BA	ACKS	
PLAYER		
Joey Browner		
Robert Griffith		
Karl Kassulke		
Antoine Winfield		
Harrison Smith		
Harrison Silitii	0.3	



IOEL STAVE #2

POSITION: QUARTERBACK **HEIGHT/WEIGHT:** 6-5/230

DOB: 5-16-92 Hometown: Greenfield. WI COLLEGE: WISCONSIN ACQUIRED: UDFA '16 NFL SEASON: R VIKINGS SEASON: R

2016 GP/GS

Career GP/GS 0/0 Playoffs GP/GS 0/0

- Joined the Vikings practice squad on 9/4/16 after being released during final cuts
- Finished with a 31-10 record as a starter, making him Wisconsin's all-time winningest QB, and his .756 win percentage ranks No. 3 among UW quarterbacks.

OFF THE FIELD Graduated in December 2015 with a degree in civil engineering...Academic All-Big Ten selection in all 4 years at Wisconsin...Graduated high school with only 1 scholarship offer to Western Michigan and a walk-on invitation to Wisconsin...Joins CB Trae Waynes as the only Wisconsin natives on the Vikings roster.

PRO Signed as an UDFA following the 2016 NFL Draft...Signed to the Vikings practice squad on 9/4/16.

2016 Joined the Vikings practice squad on 9/4/16 after being released during final cuts.

COLLEGE Started 41 games, 3rd most by a QB in school history...First QB in Wisconsin program history to post a 4-0 record against an opponent, doing so against Purdue, Illinois and Minnesota...Went 22-6 (.786) as a starter in Big Ten games, setting school records for wins and winning percentage in conference games...Threw for 7,635 yards and 48 fourthdowns, ranking 2nd in school history in both categories. He also finished career ranked No. 2 in passing attempts (1,031) and completions (613) and No. 4 in completion percentage (59.5%) at UW...Named the 2015 Holiday Bowl Offensive MVP for leading Badgers to 23-21 win over USC on Dec. 30, completing 18 of 27 passes for 217 yards and a touchdown.

PREP Attended Whitnall High School (WI) near Milwaukee, where he threw for 5,094 yards and 41 TDs and had 12 rushing TDs...As a senior, earned 1st-team all-state honors by the WFCA and honorable mention all-state by Associated Press. Was also tabbed as unanimous conference player of the year.

DUNGY, FAVRE ENTER PRO FOOTBALL HALL OF FAME

A pair of 2016 Pro Football Hall of Fame inductees have strong Vikings ties and earn their busts in the hallowed ground of Canton, Ohio on August 6. The following night, the 2016 NFL season will kick off with the Hall of Fame game between the clubs that Dungy and Favre are most recognized with-Indianapolis and Green Bay.

Tony Dungy has a long history with Minnesota, beginning as a QB for the Golden Gophers from 1973-76 and eventually on to serving as Defensive Coordinator for the Vikings from 1992-95. The 1993 Vikings ranked #1 in total defense and the 1994 squad finished #1 in rush defense during Dungy's tenure. Dungy was tabbed by Tampa Bay to take over as head coach in 1996 after he had solidified his reputation as an innovative coach with great leadership skills during his 4 seasons with the Vikings. Dungy would go on to lead the Buccaneers out of decades of futility to make them a contender and later lead Indianapolis to the Super Bowl XLI crown. Dungy inherited a Tampa Bay club that had suffered 10+ losses in 12 of the previous 13 seasons before his arrival in 1996. In his 6 seasons with the Bucs he took the club to the playoffs 4 times. He went on to coach Indianapolis from 2002-08, winning 12+ games in each of his final 6 seasons and became the 1st African-American head coach to win a Super Bowl. His combined regular season and playoff record as a head coach was 148-79.

Brett Favre built his Hall of Fame career with the Vikings fierce Division rival Packers from 1992-2007 but played one of his finest seasons with the Vikings in 2009. The ironman of QBs, Favre played in 299 consecutive games and re-wrote the NFL record book during his career. He was a 3-time NFL MVP (1995, '96, '97), played in a pair of Super Bowls and won the title in Super Bowl XXXI to cap the 1996 campaign. An 11-time Pro Bowler, he played 20 seasons in the NFL with Atlanta, Green Bay, NY Jets and Vikings. Favre had 71,838 yards, 508 TDs, had 62 games over 300 yards and had a 186-112 record as a starter in the regular season. Favre's 107.2 passer rating in 2009 with the Vikings was the highest of his career and he threw his 500th career TD pass with the Vikings in 2010.







SHAMAR STEPHEN #93

POSITION: DEFENSIVE TACKLE **HEIGHT/WEIGHT:** 6-5/310 **DOB:** 2-25-91

HOMETOWN: WESTBURY, N.Y.

COLLEGE: CONNECTICUT ACQUIRED: D7a (#220) '14 NFL SEASON: 3

VIKINGS SEASON: 3

2016 GP/GS	Career GP/GS	Playoffs GP/GS
4/4	25/7	0/0

- Has started a career-high 4 games in 2016.
- Notched 51 tackles, 2nd only to LB Anthony Barr among Vikings rookie defenders in 2014.

OFF THE FIELD Received bachelor's degrees in economics and sociology...Father served in US Air Force...Participates in many Vikings community outreach efforts...Surname pronounced STEF-an.

PRO Saw action in all 16 games and started 3 during rookie season...Drafted in the 7th round (#220 overall) in the 2014 NFL Draft...The 1st player from UConn drafted by the Vikings since RB Vince Clements (1971)...First of 3 Vikings 7th-round selections in 2014...One of the Vikings 7 defensive selections in 2014...

2016 Made his 4th career start at Tennessee Titans (9/11) and had 1 tackle...Started and had 5 tackles and a fumble recovery vs Green Bay (9/18)...Had 5 tackles and a career-high 5 QB hurries on a defense that held the No. 1 scoring offense to only 10 points at Carolina (9/25)...Had 1 tackle vs. NY Giants (10/3).

2015 Saw action in 5 games before being sidelined with toe injury that placed him on injured reserve...Played in each of opening 5 games of the season...Recovered 1st career fumble vs. Detroit (9/20), scooping up a Theo Riddick fumble forced by Harrison Smith...Had season-best 2 tackles vs. San Diego (9/27) in season-high 20 defensive snaps.

2014 Only 1st-round LB Anthony Barr was more productive among Vikings rookie defenders...Played in all 16 games, the only Vikings rookie to do so, and started 3 times...Had a tackle

in every game...Started 2nd career game vs. Carolina (11/30) and notched career-best 10 tackles, with 5 solo stops...Had season-high 4 QB hurries at Miami (12/21)...Played in season opener at 5t. Louis (9/7) and notched 2 tackles....Had 3 tackles and a QB hurry vs. New England (9/14)...Had season-high 4 tackles at New Orleans (9/21)...Matched season-high with 4 tackles vs. Detroit (10/12)...Mad st career start vs. Green Bay (11/23), replacing Shariff Floyd at DT against the Packers, matching his career-best with 4 tackles in the game...Started vs. NY Jets (12/7) and had 4 tackles with a QB hurry...Posted 2 tackles at Detroit (12/14).

COLLEGE Started 30-of-46 games, including the final 22 games...Named Jand-Team All-American Athletic Conference after recording 60 tackles, 3 sacks and 10 TFLs as a senior... Named Team MVP for 2013 season after being named Team Captain heading into the campaign...Participated in the 2014 Senior Bowl...Started final 10 games of 2012 season after missing the first 2 due to an injury...Registered 26 tackles, 4 passes defensed and 2 TFLs as a junior...Earned Honorable Mention Freshman All-American honors as a redshirt freshman in 2010, recording 27 tackles, 4 TFLs and 2.0 sacks...Helped UConn to an 8-5 record and a berth in the Tostitos Fiesta Bowl in 2010... Named Defensive Scout Team Player of the Week during redshirt season in 2009...Faced Teddy Bridgewater 3 times during collegiate career, finishing with a 1-2 record.

PREP Two-sport standout at Long Island Lutheran (Brookville, NY) High School, playing football and basketball...Earned All-American Lutheran Team honors after guiding school to 7-2 record as a senior...Finished final prep year with 57 tackles, 12.0 sacks and 2 blocked kicks...Played one season of basketball with current Detroit Pistons player Tobias Harris.

STEPHEN'S NFL TOTALS

							Special			
YearGP/GS	Solo	Asst.	Total	Sacks	INTs	PBU	TFL	QВН	FF/FR	Teams
2014 (Min)16/3	28	23	51	0.0	0	0	0.0	7	0/0	0
2015 (Min)5/0	1	3	4	0.0	0	0	0.0	0	0/1	0
2016 (Min)4/4	5	7	12	0.0	0	0	0.0	5	0/1	0
Totals 25/7	34	33	67	0.0	n	n	0.0	12	0/2	n

SINGLE-GAME CAREER HIGHS

Tackles	.10 vs. Carolina, 11/30/14
Solo Tackles	5 vs. Carolina, 11/30/14
QB Hurries	5 at Carolina, 9/25/16
Fumble Recovery	1 vs. Detroit, 9/20/15

ADAM THIELEN #19

POSITION: WIDE RECEIVER
HEIGHT/WEIGHT: 6-2/200
DOB: 8-22-90
HOMETOWN: DETROIT LAKES. MN

COLLEGE: MINNESOTA STATE ACQUIRED: UDFA '13 NFL SEASON: 3 VIKINGS SEASON: 3

2016 GP/GS 4/1 Career GP/GS 36/5 Playoffs GP/GS 1/0

- Named the NFC Special Teams Player of the Week for his performance against Carolina (11/30/14).
- 1st NFL TD came by way of a blocked punt returned for a score.
- Played collegiate football at Minnesota State, the annual site of Vikings training camp.

OFF THE FIELD Majored in management and earned bachelor's degree from MSU...Married to college sweetheart Caitlin in May of 2015...Joins Carter Bykowski (Eden Prairie), Isaac Fruechte (Caledonia), C.I. Ham (Duluth), Brian Leonhardt (Spring Lake Park), Marcus Sherels (Rochester) and Terrell Sinkfield (Minnetonka) as Minnesotans on the Vikings roster in 2016...Avid golfer, spent time golfing in Arizona in the offseason...A Detroit Lakes, MN native, was a 4-sport standout athlete in HS for the Lakers (football, basketball, baseball, golf)...Helped his team to a state championship on the golf course...Active in Vikings community relations efforts including work with the Humane Society with his wife, as well as attending the annual Vikings Arctic Blast in Thief River Falls and Winterfest in Duluth...Hosts youth football camps in the Twin Cities and his hometown Detroit Lakes...Opened a gym, ETS Elite Thielen during the 2016 offseason in Lakeville, MN. just south of the Twin Cities.

HONORS 2015 Vikings Special Teams Player of the Year...
NFC Special Teams Player of the Week vs. Carolina (11/30/14).

PRO Played in all 16 games for the Vikings during the 2014 and 2015 campaigns, including starts vs. NY Giants (12/27/2015), vs. Chicago (12/20/2015), at Buffalo (10/19/14) and at New Orleans (9/21/14)...Named Vikings Vikings Special Teams Player of the Year...Earned NFC Special Teams Player of the Week honors after scoring his first NFL TD against the Carolina Panthers (11/30/14), blocking a Brad Nortman punt and returning it 30 yards for a TD...Became the 4th player to block a punt and return it for a TD in Vikings history...Hauled in his 1st receiving TD week 17 against Chicago (12/28/14), a 44-yard pass from Teddy Bridgewater, marking the game's only TD...Continued to develop throughout 2013 season and spent all 16 weeks on Vikings practice squad...Earned invitation to continue with team following 2013 Vikings rookie camp and earned rookie free agent contract...Competed in scouting regional in Chicago and Dallas that led to his invite to the Vikings rookie camp in 2013.

2016 Significant contributor on offense and all phases of special teams...Tied for the team lead with 2 special teams tackles and caught 4 passes for 54 yards at Tennessee (9/11)...Caught 4 passes for 41 yards vs Green Bay (9/18)...Caught 3 passes for 29 yards at Carolina (9/25), including a diving, 1-handed, 19-yard reception in the 4th quarter converting on a key 3rd down... Also had 1 special teams stop against the Panthers...Caught 2 passes for 21 yards, including an 18-yarder vs. NY Giants (10/3).

2015 Took over leadership role on special teams and played in every phase...Honored as Vikings Special Teams Player of the Year...Ranked tied for 2nd in special teams tackles with 10...Notched 1st career rushing attempts, posting best offensive day in regular season finale at Green Bay (1/3/16) when the Vikings clinched NFC North title at Lambeau Field, wrestling the crown away from the Packers after a 4-year run as champs...Ran for 67 yards on 2 carries, with a long of 41 on a fake punt, at Green Bay and added a 16-yard catch, ranking tied for 2nd in Vikings history for rushing yards in a game by a WR

with the effort...Hauled in career-high 6 passes for 70 yards at eventual Super Bowl champions Denver (10/4)...Had season-long 30-yard catch at Detroit (10/25)...Posted 1st career rushing attempt at Oakland (11/15) for a 14-yard gain.

2014 Earned a spot on the 53-man roster to start the 2014 campaign...Made NFL debut at St. Louis (9/7)...A special teams ace, finished tied for 2nd in special teams tackles, totaling 12 on the season...Mamed NFC Special Teams Player of the Week after blocking a punt against Carolina (11/30) and returning it 30 yards to paydirt, at the time was the longest blocked punt returned for a TD in team history, a record that was broken in the same game by DE Everson Griffen...1st NFL reception came at Green Bay (10/2), led the team in receiving that game finishing with 4 receptions for 57 yards...Recorded 1st NFL receiving TD Week 17 vs. the Bears (12/28), a 44-yard strike from QB Teddy Bridgewater, marking the game's only TD.

2013 Earned practice squad position throughout entire season...Saw preseason action with Vikings at WR and on special teams...Was signed on 5/6 to rookie free agent contract following Vikings rookie camp when unsigned rookies are invited to practice with draft choices and rookie free agent signings to showcase their ability...Released on 8/31 and signed on 9/1 to the Vikings practice squad for the remainder of the season.

COLLEGE Started 37 of his 46 career games at Minnesota State...Ended college career ranked #2 in school history in receptions (198), 3rd in receiving yards (2,802), 3rd in receiving TDs (20), 3rd in punt return yards (582) and 3rd in punt returns (57)...Had 74 receptions for 1,176 yards and 8 TDs as a senior...Named 1st-Team All-Northern Sun Conference South Division as a senior and 2nd-Team as a junior...Helped lead the Mavericks to a 13-1 record and a national semi-final berth as a senior...7th MSU Alumni to play in the NFL, joining Bob Bruer (1979-80 with San Francisco; 1980-83 with Minnesota) and Tywan Mitchell (2000-01 with Arizona) as the only 3 former Mavericks to play in a non-lockout NFL regular season.

PREP 4-sport standout at Detroit Lakes High in northern Minnesota, competing in football, basketball, golf and base-ball...Helped team to a 9-1 mark as a senior and named All-State...Member of Lakers state champs golf team...Played basketball for the Lakers and considered playing collegiality.

CAN'T FIGHT THIS THIELEN ANYMORE

Adam Thielen has shown a knack for making big plays in big situations during his Vikings career. He has excelled on special teams, receiving and rushing the ball.

LONGEST RUSHES BY VIKINGS WRs

PLAYER, GAME	YARDS
Cordarrelle Patterson, at St. Louis, 9/7/	14102
Adam Thielen, at Green Bay, 1/3/16	67
Percy Harvin, at Kansas City, 10/2/11	67

LONGEST VIKINGS FAKE PUNTS

PLAYER, GAME	YARD	ě
Andrew Sendejo, at Chicago, 9/7/14	48 rui	n
Bobby Walden, vs. San Francisco, 10/30/66	.45 rui	n
Adam Thiolon, at Croon Ray, 1/3/16	41 m	

LONGEST BLOCKED PUNT RETURN TDs BY VIKINGS

PLAYER, GAME	YARDS
Everson Griffen, vs. Carolina, 11/30/14	43t
Adam Thielen, vs. Carolina, 11/30/14	30t
Nate Allen, vs. NY Giants, 10/17/76	28t

THIELEN'S NFL TOTALS

		RUS	HING				REC	EIVING			
Year GP/GS	No.	Yds.	Avg.	Lg	TD	No.	Yds.	Avg.	Lg	TD	STT
2014 (Min)16/2	0	0	0.0	0	0	8	137	17.1	44t	1	12
2015 (Min)16/2	4	89	22.3	41	0	12	144	12.0	30	0	10
Playoffs 1/0	0	0	0.0	0	0	0	0	0.0	0	0	0
2016 (Min)4/1	0	0	0.0	0	0	13	145	11.2	21	0	3
Total 36/5	4	89	22.3	41	0	33	426	11.8	44t	1	25
Playoffs 1/0	0	0	0.0	0	0	0	0	0.0	0	0	0

TD

0

SINGLE-GAME CAREER HIGHS

Receptions 6 at Denver, 10/4/15
Receiving Yards70 at Denver, 10/4/15
Long Reception44t vs. Chicago, 12/28/14
TD Receptions1 vs. Chicago, 12/28/14
Rushes2 at Green Bay, 1/3/16
Rushing Yards67 at Green Bay, 1/3/16
Long Rush41 at Green Bay, 1/3/16
Special Teams Tackles3 at Chicago, 11/16/14
Blocked Punt Return1 vs. Carolina, 11/30/14
Long Blocked Punt Return30t vs. Carolina, 11/30/14
Kickoff Return 1 2x, last vs. Green Bay, 11/23/14
Long Kickoff Return 21 vs. Green Bay, 11/23/14

			. ,	, ,			
Kickoff Return1	2	x, last	vs. Gre	en B			
Long Kickoff Return 21	V	s. Gree	n Bay,	11/2			
THIELEN'S CAREER GAME-BY-GAME (*-starts) RECEIVING							
2014 MINNESOTA	. No.	Yards	Avg.	Long			
9/7@ St. Louis	.0	0	0	0			
9/14 New England	n	Π	n	Π			

9/14 New England0	0	0	0	0
9/21 @ New Orleans*0	0	0	0	0
9/28Atlanta0	0	0	0	0
10/2@ Green Bay4	57	14.3	17	0
10/12 Detroit0	0	0	0	0
10/19@ Buffalo*0	0	0	0	0
10/26 @ Tampa Bay0	0	0	0	0
11/2 Washington0	0	0	0	0
11/16@ Chicago0	0	0	0	0
11/23 Green Bay0	0	0	0	0
11/30Carolina0	0	0	0	0
12/7 New York Jets0	0	0	0	0
12/14 @ Detroit0	0	0	0	0
12/21 @ Miami1	12	12.0	12	0
12/28Chicago3	68	22.6	44t	1

Totals.. GP/GS: 16/2 8 137 17.1 44t 1

	RECI	EIVINO
2016 MINNESOTA	No.	Yard
9/11 @ Tennessee	4	54
9/18 vs. Green Bay*	.4	41
9/25@ Carolina	.3	29
10/3vs. NY Giants	.2	21

THIELEN'S TOUCHDOWNS

vs. Carolina, 11/30/14 30-yard blocked punt return vs. Chicago, 12/28/14......44-yard catch

GAME

PLAY

TD

0

0

0

0

Avg. Long

13.5 21

10.3 15

9.7 19

10.5 18

10/9 vs. Houston 10/23 .. @ Philadelphia 10/31...@ Chicago..... 11/6 vs. Detroit..... 11/13....@ Washington..... 11/20 ... vs. Arizona 11/24 ... @ Detroit 12/1 vs. Dallas 12/11....@ Jacksonville..... 12/18 ... vs. Indianapolis 12/24...@ Green Bay 1/1/17 .. vs. Chicago

Totals.. GP/GS: 4/113 145 11.2 21 0

		RUSHING							
2015 No.	Yards	Avg.	Long	TD	Att.	Yards	Avg.	Long	TD
9/14 @ San Francisco 0	0	0.0	0	0	0	0	0.0	0	0
9/20 Detroit 0	0	0.0	0	0	0	0	0.0	0	0
9/272	16	8.0	11	0	0	0	0.0	0	0
10/46	70	11.7	18	0	0	0	0.0	0	0
10/18 Kansas City0	0	0.0	0	0	0	0	0.0	0	0
10/25 @ Detroit1	30	30.0	30	0	0	0	0.0	0	0
11/1 @ Chicago 0	0	0.0	0	0	0	0	0.0	0	0
11/8 St. Louis 0	0	0.0	0	0	0	0	0.0	0	0
11/15 @ Oakland 0	0	0.0	0	0	1	14	14.0	14	0
11/22 Green Bay 0	0	0.0	0	0	0	0	0.0	0	0
11/29 @ Atlanta 0	0	0.0	0	0	0	0	0.0	0	0
12/6 Seattle 0	0	0.0	0	0	0	0	0.0	0	0
12/10 @ Arizona 1	7	7.0	7	0	0	0	0.0	0	0
12/20 Chicago* 0	0	0.0	0	0	1	8	8.0	8	0
12/27 NY Giants*1	5	5.0	5	0	0	0	0.0	0	0
1/3/16 @ Green Bay1	16	16.0	16	0	2	67	33.5	41	0
Totals GP/GS: 16/212	144	12.0	30	0	4	89	22.3	41	0
PLAYOFFS									
1/10/16 Seattle 0	0	0.0	0	0	0	0	0.0	0	0



JUSTIN TRATTOU #94

POSITION: DEFENSIVE END HEIGHT/WEIGHT: 6-4/258 DOB: 8-28-88 HOMETOWN: RAMSEY, N.I. COLLEGE: FLORIDA ACQUIRED: FA '13 NFL SEASON: 5 VIKINGS SEASON: 3

2016 GP/GS Career GP/GS Playoffs GP/GS 4/0 25/0 (11/0-NYG, 14/0-MIN) 1/0

• Tied Vikings record for a DL with 2 INTs in a season in 2015.

 Achieved the rare feat of winning a HS national title (2009 USA Today and National Prep Ranking), a collegiate national title and a Super Bowl victory.

OFF THE FIELD Earned degree in sports management at Florida...Twice named to SEC's academic honor roll at UF... Attended Don Bosco Prep with NFL QB Matt Simms, the son of former NY Giants QB Phil Simms...Was teammates with linemate Sharrif Floyd at Florida...A member of the Super Bowl XLVI champion NY Giants with fellow defensive linman, Linval Joseph...Grandfather, Frank Casella, was combat wounded WWII veteran in Europe and went on to drive a cab in NYC for decrades after

PRO Played in 5 games with Vikings in 2015, his most with the club...Tied for 2nd on team with 2 INTs on 2015 season and matched a Vikings record by a defensive lineman with 2 INTs in a season...Spent the opening 13 weeks of the 2014 campaign on the Vikings practice squad before joining the active roster for the final 4 contests...Assisted in 1 tackle against NY Jets (12/7/14)... Recorded 2 QBH on Matthew Stanford and the Lions (12/14/14)...Originally joined Vikings during Week 6 of 2013 as a free agent as Vikings prepared to play Carolina...Played in opening 5 games of 2013 season with Giants...Posted 4 ST tackles and 1 defensive tackle in his 11 games with New York... Spent 2012 on Giants injured reserve...Saw time in 6 games as a rookie free agent with the Super Bowl XLVI-champion Giants... Originally joined Giants as a rookie free agent on 7/28/11.

2016 Appeared in each of the 1st 3 games - at Tennessee (9/11), vs. Green Bay (9/18) and at Carolina (9/25)...Served as the special teams captain against his former team vs. NY Giants (10/3) and had 1 special teams tackle.

2015 Saw action in 5 games, including playing in the final 3 regular season games and the Wild Card Playoff matchup vs. Seattle (1/10/16)...Tied for 2nd on team with 2 INTs, leading all Vikings linemen, snaring picks vs. Detroit (9/20) and vs. Chicago (12/20)...Returned 1st career INT off Matthew Stafford vs. Detroit (9/20) for 11 yards...Took INT off Jay Cutler vs.

Chicago (12/20) back 3 yards...Tied Vikings record for a defensive lineman with 2 INTs in a season.

2014 Spent a majority of the 2014 campaign on the Vikings practice squad before being promoted to the 53-man roster on 12/6 for the final 4 games of the season...Was cut on 8/30 and added to the practice squad on 8/31...Recorded 1 assisted tackle in his season debut vs. NVJ (12/7)...Posted 1 solo tackle and 2 QBH at Detroit (12/14)...Added a special teams tackle at Miami (12/21).

2013 Saw action in 1st game with Vikings vs. Detroit (12/29) in the final game played at Mall of America Field...Saw time in the opening 5 games of the season for NY Giants... Notched 3 special teams stops vs. Denver (9/15)...Waived by Giants on 10/8 and signed by Vikings on 10/9...Inactive for a pair of games with Vikings vs. Carolina (10/13) and at NY Giants (10/21)...Spent 6 weeks on Vikings practice squad, moving to 53-man roster for game at Cincinnati (12/22) where he was inactive...Played in opening 5 games of season with Giants...Went to training camp and competed in preseason with NY Giants.

2012 Placed on injured reserve after suffering ankle injury during preseason...Waived/injured on 8/16 and placed on injured reserve on 8/31.

2011 Saw time in 6 games as a rookie...Inactive for all 4 playoff games as team ran to Super Bowl XLVI title over New England... Played in 1st NFL game in season opener at Washington (9/11) and notched a tackle...Notched special teams stop vs. Washington (12/18).

COLLEGE Started 31 of 52 career games played at UF...Served as a team captain as a senior....Helped Gators to the 2008 BCS National Championship over Oklahoma...Started all 13 games as a senior and ranked 4th on team with 57 tackles and led team with 12.0 tackles for loss...Scored on a 35-yard INT return against South Florida in 2010.

PREP Helped Don Bosco Prep to a 12-0 mark and state title as a senior...Part of team that went to state championship game as a junior...Ranked #4 prospect in New Jersey as a senior... Played in US Army All-America eame.

TRATTOU'S NEL TOTALS

YearGP/GS	Solo	Asst.	Total	Sacks	INTS	PBU	TFL	QBH	FF/FR	511
2011 (NYG)6/0	0	1	1	0.0	0	0	0	0	0/0	1
2012 (NYG)INJ	URED RESI	ERVE								
2013 (NYG)5/0	0	0	0	0.0	0	0	0	0	0/0	3
(Min)1/0	0	0	0	0.0	0	0	0	0	0/0	1
2014 (Min)4/0	1	1	2	0.0	0	0	0	2	0/0	1
2015 (Min)5/0	0	1	1	0.0	2 (14)	2	0	1	0/0	2
Playoffs1/0	0	0	0	0.0	0	0	0	0	0/0	0
2016 (Min)4/0	0	0	0	0.0	0	0	0	1	0/0	1
Totals25/0	1	3	4	0.0	2 (14)	2	0	4	0/0	9
Playoffs1/0	0	0	0	0.0	0	0	0	0	0/0	

SINGLE-GAME CAREER HIGHS

Tackles	1 4x, last vs. Detroit, 9/20/15
Interception	1 2x, last vs. Chicago, 12/20/15
QB Hurries	2 at Detroit, 12/14/14
Special Teams Tackles	3 vs. Denver, 9/15/13

TRATTOU'S INTERCEPTIO	NS	
GAME	QB	INT (Yds)
vs. Detroit, 9/20/15	Matthew Staf	ford1 (11)
vs. Chicago, 12/20/15	Jay Cutler	1 (3)
Total		2 (14)



LAQUON TREADWELL #11

POSITION: WIDE RECEIVER HEIGHT/WEIGHT: 6-2/215 DOB: 6-14-95 HOMETOWN: CRETE, IL

Playoffs GP/GS

0/0

COLLEGE: MISSISSIPPI ACQUIRED: D1 (#23) '16 NFL SEASON: R VIKINGS SEASON: R

2016 GP/GS	Career GP/GS
2/0	2/0

- Holds 12 University of Mississippi records, including single-season receptions (82), single-season receiving yards (1,153), single-season receiving TDs (11) and career catches (202).
- The 1st Ole Miss WR drafted in the 1st round in school history and the 2nd Mississippi player drafted in 1st round by Vikings.
- Led the SEC with 11 receiving TDs and 1,153 yards in 2015.

OFF THE FIELD Hosted his 1st football camp before the 2016 NFL Draft in Oxford, MS, with the proceeds providing scholarships to low-income and underprivileged players...Stayed up until 2 a.m. following his Sugar Bowl victory, his final collegiate game, to sign autographs for every kid and fan at team hotel...Spoke at 3 Chicago-area schools: Crete-Monee, Balmoral Elementary and Cottage Grove Upper Grade Center prior to the NFL Draft to encourage and thank the students...Close with his mother, Tami, who raised him along with 3 brothers and 2 sisters...Has a daughter, Madison, who attended the NFL Draft in his hometown of Chicago and went on stage with him when selected...Enjoys fishing and cooking and would like to start his own business.

PRO Selected with the 23rd pick in the 2016 NFL draft... Declared for the NFL draft as a junior...Was the 2nd of 3 Ole Miss players to be selected in the 1st round of 2016...4th WR chosen in the 1st round of 2016... 1st Mississippi WR drafted in the 1st round in school history...Formed a bond with Vikings 2nd-year WR Stefon Diggs, who offered guidance and support leading up to the NFL Draft.

2016 Was active but did not play at Tennessee (9/11)... Played 2 snaps on offense vs. Green Bay (9/18)...Was inactive at Carolina (9/25)...Appeared in 2 snaps on offense and 3 on special teams vs. NY Giants (10/3).

COLLEGE Appeared in 35 games, making 31 starts during his Mississippi career...Caught at least 2 passes in all 35 games... Had career highs in receptions (82), receiving yards (1,153) and TDs (11) as a junior...Biletnikoff Award finalist for best WR in the nation...All-American honors from multiple national outlets...All-SEC 1st-Team as voted on by the coaches...Midseason Comeback Player of the Year award from ESPN.com...Led SEC with 1,153 receiving yards and 2nd with 82 receptions...6 games with 100+ yards and 6-consecutive games with 1+ TD, both are single-season school records...Caught 5 passes for 80 yards and 1 TD while winning at #2 Alabama (9/19)...Career highs in

receptions (14) and receiving yards (144) at #22 Memphis (10/17) and threw a 68-yard TD pass...Shined in the Sugar Bowl victory over Oklahoma State with 6 catches for 71 yards and a careerhigh 3 TDs...All-SEC 2nd-Team as a sophomore after having his season cut short due to a severe leg/ankle injury...Played in 9 games with 8 starts while totaling 48 receptions, 632 receiving yards and 5 TDs...Appeared in 13 games, making 12 starts at slot receiver as a true freshman...Named SEC Freshman of the Year by league coaches... 1st player in school history to win the award...1st-Team freshman All-American by 3 national outlets...Established freshman records at Ole Miss in receptions (72), receiving yards (608) and TDs (5). The 72 catches were 2nd most in team history at the time

PREP Led Crete-Monee to its 1st-ever Illinois Class 6A state title...All-American selection by numerous national outlets...#1 WR prospect by various recruiting websites...Named Illinois Male Athlete of the Year by the NWI Times along with Chicago Player of the Year...1st-Team All-State as a junior and senior... As a senior, produced 81 catches for 1,424 yards and 16 TDs while rushing for 257 yards and 7 TDs while adding 56 tackles and 6 INTs on defense...Played DE and complied 45 tackles, 10 TFLs and 8.0 sacks as a junior...Recorded 75 catches for 1,391 yards and 18 TDs...Also played basketball at Crete-Monee.

TREADWELL'S CAREER GAME-BY-GAME (*-starts)

The state of the s				
2016 MINNESOTANo.	Yards	Avg.	Long	TD
9/11@ TennesseeDID	NOT P	LAY		
9/18 vs. Green Bay0	0	0.0	0	0
9/25 @ CarolinaINA	CTIVE			
10/3 vs. NY Giants0	0	0.0	0	0
10/9 vs. Houston				
10/23@ Philadelphia				
10/31@ Chicago				
11/6 vs. Detroit				
11/13@ Washington				
11/20 vs. Arizona				
11/24 @ Detroit				
12/1vs. Dallas				
12/11@ Jacksonville				
12/18 vs. Indianapolis				
12/24@ Green Bay				
1/1/17 vs. Chicago				
Totals (GP/GS: 2/0) 0	0	0.0	0	0



BLAIR WALSH #3

POSITION: KICKER **HEIGHT/WEIGHT:** 5-10/170 **DOB:** 1-80-90

HOMETOWN: BOCA RATON, FL

COLLEGE: GEORGIA ACQUIRED: D6 (#175) '12 NFL SEASON: 5 VIKINGS SEASON: 5

 2016 GP/GS
 Career GP/GS
 Playoffs GP/GS

 4/0
 68/0
 2/0

- Had best debut season by a kicker in NFL history, setting League record with 10 FGs of 50+ in a season and 3 of 50+ in a game, matching Vikings record for longest FG with a 56-yarder and setting team record with 53 touchbacks on kickoffs.
- · Led NFL with 34 FGs made in 2015.
- Earned 1st-Team AP All-Pro and Pro Bowl honors as a rookie.
- Has connected on 24 FGs of 50+ yards, the most in Vikings history, setting an NFL record by starting his career 12-of-12 from 50+.

OFF THE FIELD Majored in speech communication...Avid golfer...Sister is currently a golfer at University of Miami... Brother played soccer at Harvard...Started a teen volunteer program with his brother called "Hospice and Home Care"...Enjoys surfing...Joins P Jeff Locke in weekly visits to the Children's Hospital...Was the Vikings hunger relief spokesman in 2013 and joined UnitedHealthcare Volunteers at the annual Food Packing Party at Second Harvest Heartland...Partnered with the Midwest Dairy Council's Fuel Up To Play 60 campaign by helping at the "It Starts with Breakfast" at John Clenn Middle School in Maplewood...Traveled to Sioux Falls, SD during the 2014 and 2015 offseasons to help promote Fuel Up To Play 60.

HONORS 2012 Pro Bowl honoree...Named 2012 1st-Team All-Pro by Associated Press, Pro Football Weekly/PFWA... Named NFC Special Teams Player of the Week vs. Jacksonville (9/9/12), vs. St. Louis (12/16/12), vs. Green Bay (12/30/12) and vs. NY Giants (12/27/15)...NFC Special Teams Player of the Month in December 2012.

PRO Prolific kicker in his opening 4 seasons has made his mark on NFL and team record books...Set NFL single-season record

BLAIR ON A TEAR

Blair Walsh has connected on 5 game-winning kicks in his 4-year Vikings career, 3 of those in OT. Walsh's name is climbing throughout the Vikings record book.

VIVINCE CAREER CAME WINNING FC. IN OT

Rlair Walsh

VIKINGS CAREER GAME WINNING FGS IN UT	
PLAYER	OT WINNERS
Blair Walsh	3
Ryan Longwell	2
Fuad Reveiz	
Benny Ricardo	
•	
VIKINGS FGs IN A SEASON	
PLAYER, SEASON	FGs
Blair Walsh, 2012	35
Gary Anderson, 1998	35
Blair Walsh, 2015	34
Fuad Reveiz, 1994	
VIKINGS CAREER FGs MADE	
PLAYER	FGs
Fred Cox	282
Ryan Longwell	135
Fuad Reveiz	133
Blair Walsh	129
VIKINGS CAREER FG PERCENTAGE	
PLAYER	FG% (FG/FGA)
Ryan Longwell	86.0 (135/157)

with 10 FGs of 50+, breaking old record of 8 in a season held by Jason Hanson (2008) and Morten Andersen (1995)...Tied NFL record with 3 FGs of 50+ in a game at St. Louis (12/16/12)...Tied Vikings career-long with a 56-yd FG at Houston (12/23/12)...Has connected on 24 career 50+ yard FGs, the most in Vikings history, setting an NFL record by starting his career 12-of-12 from 50+...Has 197 career touchbacks, the most in Vikings history... Led NFL in 2015 with 34 FGs made...Set Vikings single-season touchbacks record with 53 as a rookie in 2012, FGs by a rookie with 35, rookie scoring with 141 points, tied FGs in a season with 35 and is 2nd in team history for season scoring with 141 points...Set NFL record for rookie FG percentage at 92.1 (35/38)...Finished season 2nd in NFL history for rookie scoring with 141 points, trailing Kevin Butler's 144 in 1985...Selected in 6th Round (#175 overall) in 2012...The 6th kicker ever drafted by the Vikings and the 1st since 1978...The 3rd kicker selected in the 2012 NFL Draft.

2016 Went 4-for-6 on FGs at Tennessee (9/11), including his 24th career 50+ yard FG...Connected on his lone FG attempt from 46 yards vs Green Bay (9/18)...Was 2-for-2 (28,31) at Carolina (9/25)...Went 1-for-2 on FGs and 3-for-3 on PATs vs. NY Giants (10/3).

2015 Led NFL with 34 FGs made on the season...Notched 135 points, the 3rd-highest point total in Vikings history, trailing Gary Anderson's team-record 165 in 1998 and his own 141 points as a rookie in 2012...Hit 6-of-8 FGs of 50+ yards on the season...
Tied career-high with 5 FGs in a game at Detroit (10/25) and vs. NY Giants (12/27)...Had a pair of games with 2 FGs of 50+ yards, at Detroit (10/25) hitting from 53 and 51 and vs. NY Giants (12/27), making kicks of 52 and 53...Set career-high with 18 points vs. NY Giants (12/27), making 5 FGs and 3 PATs...Made season-long 54 yard FG at Arizona (12/15)...Kicked season-high 5 PATs vs. Chicago (12/20).

2014 Finished 10th in the NFC in scoring with 107 points... Moved into 5th place in team history for points by a kicker with 369, surpassing Rick Danmeier's 364...Made 26-of-35 FG attempts (74.3%)...Booted a season-best 6 touchbacks at New Orleans (9/21) and vs. Atlanta (9/28)...Finished 6th in the NFL in touchback percentage (64.0%), tallying 48 TBs on 75 KOs... Connected on 29-of-29 PATs...Made multiple FGs in 9 games, including a season-high 4 FGs against Atlanta (9/28)...Sent the game to OT against TB in an eventual Vikings win as time expired with a 38-yard FG...Established the team's all-time record for most touchbacks booting his 134th against Carolina (11/30) surpassing Fred Cox's 133...Attempted the longest FG in Vikings history, a 68-yarder to win the game at Detroit (12/14), the kick fell short.

2013 Tied career-best with 7 touchbacks vs. Philadelphia (12/15)...Missed 1 FG from under 50 yards on the season, a 44-yarder at Wembley Stadium vs. Pittsburgh (9/29)...In consecutive games at Green Bay (11/24) and vs. Chicago (12/1), played a key role in a pair of overtime games...Kicked 3rd career game-winner vs. Chicago (12/1), winning the game with a 34-yarder in the 23-20 win after knotting the game at 20-20 with a 30-yard FG with: 20 left in the game...Went season-high 6-of-6 on PATs in 48-30 win over playoff-bound Philadelphia (12/15), setting the franchise record for most offensive points

......84.3 (129/153)

scored in the Metrodome...Hit 4-of-4 FGs, including a 35-yarder in OT to tie game at Green Bay (11/24) that ended in a 26-26 deadlock for the Vikings 1st tie since 1978...Notched season-best 14 points in game at Green Bay (11/24)...Connected on 50th career FG at Seattle (11/17), booting a 45-yarder to reach the milestone...Scored 10 points in Vikings win vs. Washington (11/7) on Thursday Night Football...Missed 1st PAT of career at Dallas (11/3)...Set NFL record with 12th consecutive 50+FG and set Vikings record when he connected on a 54-yarder at Wembley Stadium during International Series game vs. Pittsburgh (9/29)...Tied Vikings record with 11th career 50+FG in season opener at Detroit (9/8) when he connected on a 52-yard FG and notched 5 touchbacks...Had season-high 3-of-3 FG day at Chicago (9/15).

2012 Posted best rookie kicking debut in NFL history and re-wrote Vikings record book...Earned 1st-Team AP All-Pro and Pro Bowl honors...Tabbed as NFC Special Teams Player of the Week 3 times during season...In 1st career game, kicked 55-yard FG to tie opener vs. Jacksonville (9/9) and send game to OT, then kicking game-winner in OT from 38 yards out...Set Vikings and NFL record with 10 FGs of 50+ yards on the season...Set team record with 53 touchbacks on kickoffs...Set club rookie record with 141 points and ranked 2nd in team single-season scoring...Tied Vikings record and led NFL in 2012 with

35 FGs made...Tied team record for longest FG with 56-yarder at Houston (12/23)...Tied for 3rd in Vikings history with 5 FGs made at St. Louis (12/16).

COLLEGE Named to Georgia's Team of the Decade...Set NCAA record with at least 1 FG in 45 games...His 412 points is a Georgia and SEC record and is also ranked 2nd in NCAA history...Holds Georgia record with 184 career PATs...Set school record for consecutive PATS made when he made the opening 119 of his career...Against Coastal Carolina in 2011, made a career-long 56-yard FG...Appeared in the 2011 East-West Shrine Game...Semifinalist for the Lou Groza Award in 2010...Named All-SEC 1st Team by conference's coaches in 2010.

PREP Attended Cardinals Gibbons High School in Boca Raton, FL...USA Today All-USA 1st-Team Offense...Named Class AAA 2007 All-State 2nd-Team offense...Appeared in 2008 U.S. Army All-American Bowl...Made 14-of-20 FGs, including 2 from 59 yards and 30-of-31 PATs as a senior.

WALSH'S NFL TOTALS

SCORING											
Year GP	FG	FGA	Pct	Lg	Blk	XP	XPA	Pct	Blk	Pts	
2012 (Min)16	35	38	92.1	56	0	36	36	100.0	1	141	
Playoffs1	1	1	100.0	33	0	1	1	100.0	0	4	
2013 (Min)16	26	30	86.7	54	0	43	44	97.7	0	121	
2014 (Min)16	26	35	74.3	55	2	29	29	100.0	0	107	
2015 (Min)16	34	39	87.2	54	1	32	36	88.8	0	135	
Playoffs1	3	4	75.0	47	0	0	0	0.0	0	9	
2016 (Min)4	8	11	72.7	50	0	6	8	75.0	0	30	
Totals68	129	153	84.3	56	3	147	154	95.5	1	534	
Playoffs2	4	5	80.0	47	0	1	1	100.0	0	13	
FIELD GOALS											
Year 1-19	Pct	20-29	Pct	30-39	Pct	40-49	Pct	50+	Pct		
2012 (Min)0/0	0.0	10/10	100.0	8/9	88.8	7/9	77.7	10/10	100.0		
Playoffs0/0	0.0	0/0	0.0	1/1	100.0	0/0	0.0	0/0	0.0		
2013 (Min)0/0	0.0	7/7	100.0	12/12	100.0	5/6	83.3	2/5	40.0		
2014 (Min)2/2	100.0	4/5	80.0	8/10	80.0	7/9	77.7	5/9	55.6		

13/15

0/0

3/4

1/1 1.00

44/50

86.6

0.0

75.0

88.0

6/7

2/2

3/4

2/2

28/35

85.7

100.0

75.0

80.0

100.0

6/8

0/0

1/2

0/0

24/34

75 N

0.00

50.0

70.6

0.0

Playoffs......0/0 SINGI F-GAME CARFER HIGHS

2015 (Min)......0/0

2016 (Min)......0/0

Playoffs......0/0

Totals......2/2 100.00

FG Attempts 6.... at Tennessee, 9/11/16

nη

0.0

0.0

0.00

FG Made5..... at St. Louis, 12/16/12; at Detroit, 10/25/15; vs. NY Giants, 12/27/15

9/9 100.0

1/2 50.0

1/1 100.0

1/2 50.0

96.9

31/32

PAT Made 6.... vs. Philadelphia, 12/15/13

Kickoff Touchbacks7..... at Washington, 10/14/12; vs. Philadelphia, 12/15/13

Points18..... at St. Louis, 12/16/12; vs. NY Giants, 12/27/15

LONGEST FGs IN VIKINGS HISTORY	
PLAYER, GAME (*rookie)	FG
Blair Walsh*, at Houston , 12/23/12	56
Paul Edinger, vs. Green Bay, 10/23/05	56
Blair Walsh*, vs. Jacksonville, 9/9/12	55
Blair Walsh*, at Seattle, 11/4/12	55
Blair Walsh, vs. Atlanta, 9/28/14	55
Blair Walsh, at Buffalo, 10/19/14	55
Ryan Longwell, at Chicago, 10/14/07	55

SINGLE-SEASON SCORING IN VIKINGS HISTORY	
PLAYER, SEASON (*rookie)	POINTS
Gary Anderson, 1998	164
Blair Walsh*, 2012	141
Blair Walsh, 2015	135
Ryan Longwell, 2009	132
Fuad Reveiz, 1994	132
Chuck Foreman (RB), 1975	132
Ryan Longwell, 2008	127

VIKINGS ALL-TIME SCORING BY KICKERS				
PLAYERTD	2 PT.	PAT	FG	TOTAL
1. Cox, Fred (1963-77)	_	519	282	1,365
2.Longwell, Ryan (2006-11)	_	228	135	633
3. Reveiz, Fuad (1990-95)	-	199	133	598
4. Anderson, Gary (1998-02)–	-	215	109	542
5. Walsh, Blair (2012-) –	-	147	129	534

SINGLE-GAME SCORING IN VIKINGS HISTORY	
PLAYER, GAME	POINTS
Chuck Foreman, at Buffalo, 12/20/75	24 (4 TD)
Ahmad Rashad, vs. San Francisco, 9/2/79	24 (4 TD)
Rich Karlis, vs. LA Rams, 11/5/89	21 (7 FG)
Randy Moss, at Dallas, 11/26/98	20 (3 TD, 1 conv)
Matt Asiata, vs. Washington, 11/2/14	20 (3 TD, 1 conv)
Gary Anderson, at Baltimore, 12/13/98	20 (6 FG, 2 PAT)
Rich Karlis, vs. Atlanta, 12/10/89	19 (5 FG, 4 PAT)

WALSH'S GAME WINNERS (5)			
DATE	FG	TIME	FINAL
9/9/12vs. Jacksonville	38	11:06 OT	26-23
12/30/12vs. Green Bay	29	0:00	37-34
12/1/13vs. Chicago	34	1:43 OT	23-20
11/1/15@ Chicago	36	0:00	23-20
11/8/15vs. St. Louis	40	9:20 OT	21-18

WALSH'S CAREER GAME-BY-GAME 2012. MINNESOTA. PAT 9/9. Jacksonville. 2-2 9/16. @ Indianapolis. 2-2 9/23. San Francisco. 3-3 9/30. @ Detroit. 2-2 10/7. Tennessee. 3-3 10/14. @ Washington. 0-0 10/21. Arizona. 3-3 10/25. Tampa Bay. 2-2 11/4. @ Seattle. 2-2 11/11. Detroit. 2-2 11/22. @ Creen Bay. 2-2 12/9. Chicago. 1-1 12/2. @ Green Bay. 2-2 12/9. Chicago. 3-3 12/16. @ St. Louis. 3-3 12/13. @ Houston. 2-2 12/30. Green Bay. 4-4 1071ALS. 36-36	FG 4-4 2-2 1-1 2-3 3-3 4-4 0-0 1-1 2-2 4-4 1-2 0-1 0-0 5-5 3-3 3-3 35-38	PTS 14 8 6 8 12 12 3 5 8 14 4 2 3 18 11 13 141	FGs (missed) 20, 42, 55, 38 51, 29 52 49, 27, (46) 42, 36, 26 20, 27, 27, 37 51 36, 55 48, 23, 23, 33 40, (30B) (42) 50, 38, 42, 53, 51 56, 41, 39 54, 37, 29
1/5/13@ Green Bay1-1	1-1	4	33
2013 MINNESOTA PAT 9/8 @ Detroit 3-3 9/15 @ Chicago 3-3 9/22 Cleveland 3-3 9/22 Cleveland 3-3 9/29 Pittsburgh 4-4 10/13 Carolina 1-1 10/27 Green Bay 4-4 11/3 @ Dallas 2-3 11/7 Washington 4-4 11/17 @ Seattle 2-2 11/24 @ Green Bay 2-2 12/4 @ Green Bay 2-2 12/8 @ Baltimore 2-2 12/8 @ Baltimore 2-2 12/15 Philadelphia 6-6 2-722 @ Cincinnat 2-2 12/29 Detroit 2-2 10745 3-44 3	FG 1-1 3-3 2-2 2-3 1-1 0-1 1-1 1-1 2-2 2-2 4-4 3-4 2-2 2-3 0-0 0-0	PTS 6 12 9 10 4 1 7 5 10 8 14 11 8 12 2 2 121	FGs (missed) 52 28, 28, 22 43, 30 54, 37, (44) 22 (54) 36 23 39, 40 32, 45 36, 47, 29, 35 32, 30, (57), 34 39, 40 (55), 21, 38
2014 MINNESOTA	FG 2-2 0-1 3-3 4-5 1-1 1-1 3-3 2-3 0-0 2-3 2-2 1-1 1-3 0-3 2-2 2-2 2-2 2-2 2-2	PTS 10 1 9 15 4 3 10 7 3 7 7 6 2 9 7 107	FGs (missed) 52, 46 (48) 25, 30, 40 18, 33, 41, 55 (48) 26 40 33, 40, 55 38, 46 (56) 26, 50 (38) 39, 51 39 20, (39), (56) (26), (53), (68) 18, 33 37, 44

WALSH'S 50-YARDERS (24)		
DATE	FG	FINAL
9/9/12vs. Jacksonville	55	W 26-23
9/16/12@ Indianapolis	51	L 20-23
9/23/12vs. San Francisco .	52	W 24-13
10/25/12vs. Tampa Bay	51	L 17-36
11/4/12@ Seattle	55	L 20-30
12/16/12@ St. Louis	50, 53, 51	W 36-22
12/23/12@ Houston	56	W 23-6
12/30/12vs. Green Bay	54	W 37-34
9/8/13@ Detroit	52	L 24-34
9/29/13vs. Pittsburgh	54	W 34-27
9/7/14@ St. Louis	52	W 34-6
9/28/14vs. Atlanta	55	W 41-28
10/19/14@ Buffalo	55	L 16-17
11/16/14@ Chicago	50	L 13-21
11/23/14vs. Green Bay	51	L 21-24
10/25/15@ Detroit	53, 51	W 28-19
12/10/15@ Arizona	54	L 20-23
12/20/15vs. Chicago	53	W 38-17
12/27/15vs. NY Giants	52, 53	W 49-17
9/11/16at Tennessee	50	W 25-16

2015 MINNESOTA PAT	FG	PTS	FGs (missed)
9/14 @ San Francisco 0-0	1-2	3	(44), 37
9/20 Detroit2-3	2-2	8	28, 23
9/27 San Diego4-4	1-1	7	24
10/4@ Denver2-2	2-3	8	(38), 38, 33
10/18 Kansas City1-1	3-3	10 16	24, 45, 45
10/25 . @ Detroit 1-2	5-5 3-3	11	37, 53, 51, 35, 22 43, 48, 36
11/1 @ Chicago 2-2 11/8 St. Louis1-1	2-2	7	34. 40
11/15 @ Oakland 3-3	3-5	12	20, 38, (53), (39),
34	2-2	12	20, 30, (33), (33),
11/22 Green Bay 1-2	0-0	1	
11/29 @ Atlanta 2-2	2-3	8	(51), 29, 39
12/6 Seattle1-1	0-0	1	
12/10 @ Arizona 2-2	2-2	8	44, 54
12/20 Chicago 5-5	1-1	8	53
12/27 NY Giants3-4	5-5	18	32, 52, 22, 53, 27
1/3/16 . @ Green Bay 2-2	2-2	8	39, 32
TOTALS33/37 PLAYOFFS	34/39	135	
1/10/16 Seattle 0-0	3-4	9	22, 43, 47, (27)
1/10/16 Seattle 0-0			
2016 MINNESOTA PAT	FG	PTS	FGs (missed)
			FGs (missed) (37), (56), 50,
2016 MINNESOTA PAT 9/11@ Tennessee 1-2	FG 4-6	PTS 13	FGs (missed) (37), (56), 50, 33, 45, 30
2016 MINNESOTA	FG 4-6	PTS 13	FGs (missed) (37), (56), 50, 33, 45, 30 46
2016MINNESOTA	FG 4-6 1-1 2-2	PTS 13 5 6	FGs (missed) (37), (56), 50, 33, 45, 30 46 28, 31
2016MINNESOTAPAT 9/11@ Tennessee1-2 9/18vs. Green Bay2-2 9/25@ Carolina0-1 10/3vs. NY Giants3-3	FG 4-6	PTS 13	FGs (missed) (37), (56), 50, 33, 45, 30 46
2016MINNESOTAPAT 9/11@ Tennessee1-2 9/18vs. Green Bay2-2 9/25@ Carolina0-1 10/3vs. NY Giants3-3 10/9vs. Houston	FG 4-6 1-1 2-2	PTS 13 5 6	FGs (missed) (37), (56), 50, 33, 45, 30 46 28, 31
2016MINNESOTA	FG 4-6 1-1 2-2	PTS 13 5 6	FGs (missed) (37), (56), 50, 33, 45, 30 46 28, 31
2016MINNESOTAPAT 9/11@ Tennessee1-2 9/18vs. Green Bay2-2 9/25@ Carolina0-1 10/3vs. NY Giants3-3 10/9vs. Houston	FG 4-6 1-1 2-2	PTS 13 5 6	FGs (missed) (37), (56), 50, 33, 45, 30 46 28, 31
2016	FG 4-6 1-1 2-2	PTS 13 5 6	FGs (missed) (37), (56), 50, 33, 45, 30 46 28, 31
2016	FG 4-6 1-1 2-2	PTS 13 5 6	FGs (missed) (37), (56), 50, 33, 45, 30 46 28, 31
2016	FG 4-6 1-1 2-2	PTS 13 5 6	FGs (missed) (37), (56), 50, 33, 45, 30 46 28, 31
2016	FG 4-6 1-1 2-2	PTS 13 5 6	FGs (missed) (37), (56), 50, 33, 45, 30 46 28, 31
2016	FG 4-6 1-1 2-2	PTS 13 5 6	FGs (missed) (37), (56), 50, 33, 45, 30 46 28, 31
2016	FG 4-6 1-1 2-2	PTS 13 5 6	FGs (missed) (37), (56), 50, 33, 45, 30 46 28, 31
2016	FG 4-6 1-1 2-2	PTS 13 5 6	FGs (missed) (37), (56), 50, 33, 45, 30 46 28, 31
2016	FG 4-6 1-1 2-2	PTS 13 5 6	FGs (missed) (37), (56), 50, 33, 45, 30 46 28, 31



TRAE WAYNES #26

POSITION: CORNERBACK HEIGHT/WEIGHT: 6-0/190 DOB: 7-25-92 HOMETOWN: KENOSHA, WI COLLEGE: MICHIGAN STATE ACQUIRED: D1 (#11) '15 NFL SEASON: 2 VIKINGS SEASON: 2

2016 GP/GS 4/2 Career GP/GS

Playoffs GP/GS 1/0

- Is the highest-drafted DB in Vikings history and the 5th DB selected in the 1st round
- Has been friends since boyhood with Chargers RB Melvin Gordon, a fellow 1st-round pick in 2015, going 4 choices later at #15 overall. The high school friends met on the field in Week 3 of their rookie campaigns when San Diego visited the Vikings and the duo will face each other again in the opening game at U.S. Bank Stadium on 8/28/16, the first-ever NFL game at the new Vikings home and the 3rd game of the 2016 preseason.

OFF THE FIELD Majored in psychology at Michigan State... Brother, Mason, runs track at Eastern Michigan...Son of Ron and Erin Waynes, who both work as guidance counselors... Both parents were track and field student-athletes at Kansas State University...Celebrated 23rd birthday the day the Vikings reported for 2015 Training Camp in Mankato, MN, as a rookie.

PRO Started 1 of the 15 games he played in as a rookie in 2015 for the NFC North champions...Grabbed 1st career INT in Wild Card Playoff vs. Seattle (1/10/16)...Selected with the 11th pick in the 2015 NFL draft, passing Dewayne Washington (#18 in 1994) as the highest drafted DB in Vikings history...Declared for the NFL draft as a redshirt junior...Joined CB Terence Newman, S Harrison Smith and CB Xavier Rhodes as former 1st-round picks in the Vikings 2015 secondary...Became the 3rd DB selected by Vikings in the 1st round from 2012-15 and 5th overall DB drafted by the team in the 1st round.

2016 Started his 2nd career game at Tennessee (9/11) and led the Vikings with 12 tackles (11 solo)...Added 2 PBUs and 1 TFL at Tennessee (9/11)...Snagged his 1st career regular season INT vs. Green Bay (9/18) to help seal the victory...Also had 5 tackles and 2 PBUs against the Packers in Week 2...Snagged his 2nd INT in as many weeks when he picked off Cam Newton and totaled 6 tackles at Carolina (9/25)...Had 1 PBU vs. NY Giants (10/3).

2015 Saw time in 15 games during rookie campaign and Wild Card Playoff vs. Seattle (1/10/16)...Led Vikings with 14 special teams tackles...Started 1st career game at Arizona (12/10), a game when 6 rookies started the contest, matching a Vikings team record, joining T Clemmings, WR Diggs, LB Robinson, LB Kendricks and S Harris...Started game at Arizona (12/10) at LCB, taking over for regular starter Terence Newman, who moved to S for the game with the Vikings defensive backs decimated by injuries...Snared 1st career INT in Wild Card Playoff vs. Seattle (1/10/16), picking off Russell Wilson...Notched season-high 4 tackles in a pair of games, vs. San Diego (9/27) and at Arizona (12/10)...Posted a pair of passes defensed vs. San Diego (9/27) and at Arizona (12/10)...Had season-best 4 special teams tackles vs. NY Giants (12/27).

COLLEGE Appeared in 36 games at Michigan State, making 27 starts...Was a major part of a stingy Spartan defense that ranked in the top 10 in total defense the past two seasons while

serving as a full-time starter...Recorded a career 101 tackles, 6 INTS-3 each in 2013 and 2014- and 13 pass break ups...Snagged 1st career INTs vs. Minnesota (11/30/13), collecting 2 in the contest...Won the Big Ten Championship in 2013, defeating Ohio State, and went on to beat Stanford in the 2014 Rose Bowl that same season...Helped team win 2015 Cotton Bowl taking down Baylor...Spartans were 4-0 in bowl games during tenure winning the 2012 Outback Bowl, 2012 Buffalo Wild Wings Bowl, 2014 Rose Bowl and 2015 Cotton Bowl...Earned 2nd-Team All-American and 1st-Team All-Big Ten as a junior in 2014...Was a 2014 Thorpe Award finalist...Recipient of the MSU's Tommy Love Award (most improved player) in 2013 and the Jim Adams Award (unsung hero: defense) in 2014...Redshirted his 1st year at Michigan State in 2011.

PREP Attended Mary D. Bradford HS in Kenosha, Wl... Teammates with Chargers RB Melvin Gordon in HS...Excelled in baseball and track in addition to football for the Red Devils...1st-Team All-state and All-Region as a senior by the Wisconsin Football Coaches Association despite missing 3 games due to injury...Earned 1st-Team All-County honors in baseball 2010 as an outfielder, leading his team in home runs (3) and finishing 2nd in batting average (.452, 28-of-62)...Finished 3rd in the 100 (10.7) at the 2011 Division I state track and field championships.



Friends since childhood, Chargers RB Melvin Gordon and Waynes pose for a picture after playing against each other in Week 3 of the 2015 season.

WAYNES' NFL TOTALS

Tackles										
YearGP/GS	Solo	Asst.	Total	Sacks	INTs	PBU	TFL	QВН	FF/FR	Teams
2015 (Min)15/1	14	5	19	0.0	0	5	0	0	0/0	14
Playoffs 1/0	1	0	1	0.0	1 (24)	3	0	0	0/0	2
2016 (Min)4/2	20	3	23	0.0	2 (4)	6	1	0	0/0	0
Totals19/3	34	8	42	0.0	2 (4)	11	1	0	0/0	14
Playoffs1/0	1	0	1	0.0	1 (24)	3	0	0	0/0	2

SINGLE-GAME CAREER HIGHS (* playoffs)

Tackles	.12 at Tennessee, 9/11/16
Solo Tackles	11 at Tennessee, 9/11/16
Passes Defensed	2 4 times, last vs Green Bay, 9/18/16
Interception	1 3 times, last at Carolina, 9/25/16
Special Teams Tackles	4 vs NV Giants 12/27/15

WAYNES' INTERCEPTION (* playoffs) GAMEQBINT (Yds)					
GAME	.QBINT (Yds)				
vs. Seattle, 1/10/16*	.Russell Wilson 1 (24)				
vs. Green Bay, 9/18/16	. Aaron Rodgers1 (4)				
at Carolina, 9/25/16	.Cam Newton1 (0)				
Total	.Cam Newton1 (0)				
Total	2 (28)				



WR Stefon Diggs, QB Sam Bradford and CB Trae Waynes pictured with Michele Tafoya of NBC's Sunday Night Football following the Vikings 17-14 win over the Green Bay Packers in the inaugural game at U.S. Bank Stadium. Diggs set career highs in receptions (9) and receiving yards (182), while Bradford posted a 121.2 passer rating (3rd best of his career) and Waynes secured a game-sealing interception, the first regular season pick of his career.



STEPHEN WEATHERLY #91

POSITION: DEFENSIVE END **HEIGHT/WEIGHT:** 6-5/265 **DOB:** 3-19-94

HOMETOWN: SNELLVILLE, GA

COLLEGE: VANDERBILT ACQUIRED: D7a (#227) '16 NFL SEASON: R VIKINGS SEASON: R

2016 GP/GS

Career GP/GS 0/0 Playoffs GP/GS 0/0

- Only 2nd Vanderbilt player drafted by the Vikings.
- \bullet Middle name, Dian, is a tribute to his grandmother, a Harvard and MIT graduate.

OFF THE FIELD Majored in sociology at Vanderbilt...Active with the One Love Foundation, dedicated to eliminating relationship violence through education and empowerment on college campuses and worked closely with Vanderbilt's Project Safe Center while in school...Traveled through Germany as a teen with the Fulton County Youth Commission...Part of his high school's robotics team...Has a musical side, having learned to play 9 instruments: flute, clarinet, trumpet, trombone, baritone, tuba, tenor sax, steel drums and piano...Aspires to a career in high school coaching following his playing days... Played in 2014 and 2015 at Vanderbilt under former Vikings assistant defensive backs coach Derek Mason, who took over Vandy head coaching job in 2014.

PRO The 2nd Vanderbilt player ever drafted by the Vikings, joining DT James Manley in 1996 (2nd round, #45)...The lone defensive lineman selected by Vikings in 2016...The 3rd of 3 SEC players drafted by the Vikings, joining WR Laquon Treadwell (1st round) and LB Kentrell Brothers (5th round)...Selected with 1st of 2 picks by Vikings in the 7th round (#227 overall)... Signed as an UDFA following the 2016 NFL Draft...Signed to the Vikings practice squad on 9/4/16.

2016 Joined the Vikings practice squad on 9/4/16 after being released during final cuts.

COLLEGE Started 21 of the 36 career games he played at Vanderbilt...Started all 12 games as a junior in 2015 at OLB... Ended collegiate career with streak of 17 straight starts... Notched season-high 8 tackles against Georgia...Vandy capped 2016 season with a 4-8 mark...Had career-best 4.5 sacks and 12.5 tackles for loss in 2014...Started 9 games at OLB as team moved to 3-4 defensive scheme...Started final 5 games of the season...Set school record with 5 tackles for loss vs. Tennessee...Set career-high at Missouri with 2.0 sacks... Notched career-best with 12 tackles vs. Mississippi State... Started 1st career game vs. Temple...Saw action in 12 of possible 13 games as a redshirt freshman in 2013...Helped squad post 9-4 mark and advance to the Compass Bowl where the Commodores topped Houston 41-24...The bowl win was the 1st for Vandy since the 1982 Hall of Fame Bowl...Had 3 tackles and 1.5 sacks in win over rival Tennessee to cap the regular season... Redshirted in 2012

PREP As a senior, attended Shiloh High after spending freshman-junior seasons at North Atlanta...Earned All-Area honors as a senior...Competed in Gwinnett County All-Star Game following senior season.



JARIUS WRIGHT #17

POSITION: WIDE RECEIVER HEIGHT/WEIGHT: 5-10/191 DOB: 11-25-89 HOMETOWN: WARREN, AR COLLEGE: ARKANSAS ACQUIRED: D4a (#118) '12 NFL SEASON: 5 VIKINGS SEASON: 5

2016 GP/GS 1/0 Career GP/GS 56/14 Playoffs GP/GS 2/0

- Had career-bests in starts (7), receptions (42), receiving yards (588), rushing yards (71) and all-purpose yards (659) in 2014.
- Had the 2nd-longest reception of the 2014 NFL season, an 87-yard game-winning TD in OT vs. NY Jets (12/7/14).
- Caught 2 longest passes by a Viking in 2012 as a rookie.

OFF THE FIELD Studied sociology at Arkansas and was named to the Razorbacks Honor Roll in the fall of 2011 based on his performance in the classroom...Sponsors an AAU basketball team in his hometown...Avid outdoorsman, enjoys fishing, hiking and boating...Father is a retired Arkansas state trooper and Army reservist.

PRO Signed contract extension in-season in 2015...Recorded longest game-winning TD in Vikings history against the NY Jets (12/714), an 87-yard TD from Teddy Bridgewater in OT... Started a career-best 7 games during the 2014 campaign...Had 2 longest catches by Vikings during his rookie season in 2012 with 65- and 54-yarders...Helped set Vikings record (since broken) when 5 rookies started game vs. Chicago (12/9/12), Wright joined T Matt Kalli, TE Rhett Ellison, CB Josh Robinson and S Harrison Smith...Selected in 4th round (#134 overall) in 2012... Joined former college and high school teammate Greg Childs in the Vikings 2012 draft class...Was the 1st of 3 Vikings picks in the 4th Round of the 2012 NFL Draft.

2016 Inactive at Tennessee Titans (9/11) and vs. Green Bay (9/18)...Saw his 1st action of the season at Carolina (9/25)... Inactive vs. NY Giants (10/3).

2015 Played in all 16 games and Wild Card Playoff with 3 starts during season...Caught a pass in all but 1 game...Hauled in season-long 52-yarder vs. Kansas City (10/18)...Started games at San Francisco (9/14), vs. Kansas City (10/18) and at Detroit (10/25)...Posted career-long rush vs. Detroit (9/20) with a 29-yarder...Had season-best 5 receptions in Thursday Night game at Arizona (12/10)...Topped 50 yards receiving in a game 4 times on the season...Had 3 catches for 57 yards vs. NY Giants (12/27).

2014 Played in all 16 games, starting 7...Posted a career-best 588 receiving yards and 71 rushing yards, amassing 559 all-purpose yards and 2 receiving TDs...Became the 1st Viking to record multiple 100-yard receiving games in a single season since Percy Harvin in 2012...524 of Wright's 588 yards and both TDs came from Bridgewater...Scored the game-winning TD in OT against NV Jets (12/7), when he took a screen pass from Bridgewater 87 yards to paydirt, giving the Vikings the 30-24 win...Finished with 123 yards and 1 TD against NV Jets (12/7), paired with Charles Johnson's 103 yards and 1 TD, becoming the 1st Vikings WR duo to both amass 100 yards in the same game since Nate Burleson (134) and Randy Moss (102) at Detroit (12/19/04).

2013 Scored career-high 3 TDs in his 2nd season...Hauled in season-best 95 receiving yards vs. Philadelphia (12/15) in upset win over the playoff-bound Eagles...Lone catch at Cincinnati (12/22) was a 36-yard TD from Matt Cassel...Started season finale game vs. Detroit (12/29), the final game at Mall of America Field...Reled in a career-best pair of TD catches at Seattle (11/17), a 38-yarder from Christian Ponder and a 21-yarder from Matt Cassel, also started game in place of injured Greg Jennings...Gaught 28-yard pass vs. Washington (11/7)...Had season-high 3 catches vs. Cleveland (9/22)...Hauled in 21-yard pass at Chicago (9/15), his 1st catch of the season... Saw action in season opener at Detroit (9/8).

2012 Hauled in 2 TDs on the season to lead Vikings rookies... Played in final 7 regular season games and the Wild Card playoff at Green Bay with 1 start in regular season vs. Chicago (12/9)...Reeled in the 2 longest passes on the Vikings season with 65-yarder vs. Green Bay (12/30) and 54-yarder vs. Detroit (11/11)...His 1st NFL reception in his 1st game, a 54-yard strike from Christian Ponder vs. Detroit (11/11)...Had career-high 7 catches in his 2nd career game at Chicago (11/25)...Scored 1st career TD on 3-yarder from Ponder vs. Detroit (11/11)...Hauled in 8-yard score vs. Green Bay (12/30) in season finale.

COLLEGE Appeared in 50 games during his Arkansas career, making 44 starts...Missed only 1 game during his career, in 2011 vs. Troy...Left Arkansas ranked 1st in program history in receptions (168) and receiving yards (2,934)...Ranks 5th all-time in SEC history in receiving yards...His 24 career receiving TDs rank 2nd in school history and tied for 15th in SEC history... Wright had 9 100+ yard games, which is tied for 2nd in program history...Set single-season records for Arkansas in 2011 with 66 receptions, 1,117 yards and 12 TDs despite missing 1 game...SEC Co-Offensive Player of the Week after torching Texas A6M in 2011 with 13 receptions for 281 yards and 2 TDs, the 281 yards was 2nd in SEC history and an Arkansas single-game record.

PREP Named to the 2007 All-State team at Warren High School in Warren, AR and the 2007 All-Arkansas team by the Arkansas Democrat-Gazette...Earned a spot on the AP Super Team...Racked up 58 receptions for 1,350 yards and 15 TDs as a senior...Had 3 returns (1 KR, 2 PR) for TDs during the '07 season...All-State choice during his junior season when he finished with 51 receptions, 1,086 yards and 15 TDs to go with 5 return TDs (3 KR, 2 PR).

IARIUS GOES AGAIN

Jarius Wright has shown the uncanny ability to get get deep in his 4 seasons with the Vikings and has made his mark on the team record book in doing so. Wright has the 3rd-longest TD catch in team history, longest OT game-winner by a Viking and the 2rd-longest in NFL history.

PLAY

LONGEST TO PASSES IN VIKINGS HISTORY

PI AYER

Bernard Berrian from Gus Frerotte, vs. Chicago, 10/30/0899t
Charley Ferguson from Fran Tarkenton, at Chicago, 11/11/62 89t
Jarius Wright from Teddy Bridgewater, vs. NYJets, 12/7/1487t
LONGEST GAME-WINNING PASSES IN VIKINGS HISTORY
PLAYERS, GAME (*-Overtime Game Winner) PLAY
Jarius Wright from Teddy Bridgewater,vs. NYJets, 12/7/14 87t*
Sammy White from Tommy Kramer, vs. San Francisco, 12/4/77 69t
John Gilliam from Fran Tarkenton, at LA Rams, 11/19/72 66t
Cris Carter from Warren Moon, vs. Chicago, 12/1/94 65t*
LONGEST OT GAME-WINNING PASSES IN NFL HISTORY
PLAYERS, GAME PLAY
Mike Quick from Ron Jaworski, Phil. vs. Atl., 11/10/8599t
Jarius Wright from Teddy Bridgewater,vs. NYJets, 12/7/1487t

WRIGHT'S NFL TOTALS

RECEIVING				RUSHING						
Year GP/GS	No.	Yds.	Avg.	Lg	TD	No.	Yds.	Avg.	Lg	TD
2012 (Min)7/1	22	310	14.1	65	2	2	11	5.5	8	0
Playoffs 1/0	2	13	6.5	8	0	0	0	0.0	0	0
2013 (Min)16/3	26	434	16.7	38t	3	0	0	0.0	0	0
2014 (Min)16/7	42	588	14.0	87t	2	5	71	14.2	27	0
2015 (Min)16/3	34	442	13.0	52	0	1	29	29.0	29	0
Playoffs 1/0	1	9	9.0	9	0	0	0	0.0	0	0
2016 (Min)1/0	0	0	0.0	0	0	0	0	0.0	0	0
Total56/14	124	1,774	14.3	87t	7	8	111	13.9	29	0
Playoffs2/0	3	22	7.3	9	0	0	0	0.0	0	0

SINGLE-GAME CAREER HIGHS
Receptions 8 vs. Atlanta, 9/28/14
Receiving Yards 132 vs. Atlanta, 9/28/14
Long Reception 87t vs. New York Jets, 12/7/14
Receiving TD2 at Seattle, 11/7/13
Rushing Attempts1 8x, last vs. Detroit, 9/20/15
Rushing Yards29 vs. Detroit, 9/20/15
Long Rush27 vs. Miami, 12/21/14

WRIGHT'S TOUCHDOWNS (* denotes game-winning touchdown)					
Game	Play				
vs. Detroit, 11/11/12	3 pass from Ponder				
vs. Green Bay, 12/30/12					
@ Seattle, 11/17/1338 pass fror	n Ponder, 21 pass from Cassel				
@ Cincinnati, 12/22/13	36 pass from Cassel				
vs. New York Jets, 12/7/14	87 pass from Bridgewater*				
@ Miami, 12/21/14	8 pass from Bridgewater				
Total	7 (7 receiving)				

WRIGHT'S 100-YARD GAMES	
Game	. Yds/Rec/TD
9/28/14 vs. Atlanta	132/8/0
12/7/14 vs. NY Jets	123/4/1

WRIGHT'S 50+YARD RECEPTIONS	
Game	Play
9/28/14 vs. Atlanta	52 yards
10/18/15 vs. Kansas City	52 yards
11/11/12 vs. Detroit	54 yards
12/30/12 vs. Green Bay	65 yards
12/7/14 vs. NY Jets	87-yard TD
Total	5

WRIGHT'S GAME-BY-GAME (* start)

	R	ECEIVING					RUSHING		
2012 No	Yards	Avg.	Long	TD	Att	Yards	Avg.	Long	TD
11/113	65	21.7	54	1	1	3	3.0	3	0
11/25 @ Chicago7	49	7.0	12	0	0	0	0.0	0	0
12/2 @ Green Bay1	13	13.0	13	0	0	0	0.0	0	0
12/92	29	14.5	16	0	0	0	0.0	0	0
12/16 @ St. Louis 1	11	11.0	11	0	0	0	0.0	0	0
12/23 @ Houston5	53	10.6	21	0	1	8	8.0	8	0
12/30 Green Bay3	90	30.0	65	1	0	0	0.0	0	0
Totals GP/GS: 7/122	310	14.1	65	2	2	11	5.5	8	0
PLAYOFFS									
1/5/13 @ Green Bay2	13	6.5	8	0	0	0	0.0	0	0
2013 No	Yards	Avg.	Long	TD	Att.	Yards	Avg.	Long	TD
9/8 @ Detroit 0	0	0.0	0	0	0	0	0.0	0	0
9/15 @ Chicago*1	21	21.0	21	0	0	0	0.0	0	0
9/223	35	11.7	20	0	0	0	0.0	0	0
9/291	6	6.0	6	0	0	0	0.0	0	0
10/132	10	5.0	8	0	0	0	0.0	0	0
10/21 @ NY Giants1	13	13.0	13	0	0	0	0.0	0	0
10/27 Green Bay 0	0	0.0	0	0	0	0	0.0	0	0
11/3 @ Dallas3	31	10.3	13	0	0	0	0.0	0	0
11/72	34	17.0	28	0	0	0	0.0	0	0
11/17 @ Seattle*3	69	23.0	38t	2	0	0	0.0	0	0
11/24 @ Green Bay 0	0	0.0	0	0	0	0	0.0	0	0
12/13	53	17.7	24	0	0	0	0.0	0	0
12/8 @ Baltimore 0	0	0.0	0	0	0	0	0.0	0	0
12/15 Philadelphia 4	95	23.8	42	0	0	0	0.0	0	0
12/22 @ Cincinnati1	36	36.0	36t	1	0	0	0.0	0	0
12/29 Detroit*2	31	15.5	19	0	0	0	0.0	0	0
Totals GP/GS: 16/3 26	434	16.7	38t	3	0	0	0.0	0	0

2014No	Yards	Avg.	Long	TD	Att.	Yards	Avg.	Long	TD
9/7 @ St. Louis2	25	12.5	15	0	0	0	0.0	0	0
9/141 New England1	12	12.0	12	0	1	-5	-5.0	-5	0
9/21 @ New Orleans* 0	0	0.0	0	0	0	0	0.0	0	0
9/288	132	16.5	52	0	0	0	0.0	0	0
10/2 @ Green Bay3	27	9.0	18	0	0	0	0.0	0	0
10/124	17	4.3	6	0	1	21	21.0	21	0
10/19 @ Buffalo*4	60	15.0	28	0	0	0	0.0	0	0
10/26 @ Tampa Bay 2	13	6.5	17	0	0	0	0.0	0	0
11/2 Washington	29	14.5	21	0	0	0	0.0	0	0
11/16 @ Chicago 0	0	0.0	0	0	0	0	0.0	0	0
11/23 Green Bay	0	0.0	0	0	0	0	0.0	0	0
11/30 Carolina	40	20.0	35	0	1	5	5.0	5	0
12/7 New York Jets4	123	30.8	87t	1	1	23	23.0	23	0
12/14 @ Detroit	49	12.3	16	0	0	0	0.0	0	0
12/21 @ Miami				1	1	27	27.0	0	0
	38	12.7	20						
12/283	23	7.7	11	0	0	0	0.0	0	0
Totals GP/GS: 16/7 42	2 588	14.0	87t	2	5	71	8.0	27	0
2015No.	Yards	Avg.	Long	TD	Att.	Yards	Avg.	Long	TD
9/14 @ San Francisco* 1	27	27.0	27	0	0	0	0.0	0	0
9/20 Detroit1	17	17.0	17	0	1	29	29.0	29	0
9/27 San Diego	28	9.3	17	0	0	0	0.0	0	0
10/4 at Denver 0	0	0.0	0	0	0	0	0.0	0	0
10/18 Kansas City*2	69	34.5	52	0	0	0	0.0	0	0
10/25 @ Detroit*3	31	10.3	16	0	0	0	0.0	0	0
11/1 @ Chicago	8	8.0	8	0	0	0	0.0	0	0
11/81	12	12.0	12	0	0	0	0.0	0	0
11/15 @ Oakland1	2	2.0	2	0	0	0	0.0	0	0
11/22 Green Bay 4	50	12.5	18	0	0	0	0.0	0	0
11/29 @ Atlanta2	13	6.5	8	0	0	0.0	0.0	0	Ü
12/6Seattle2	24	12.0	17	0	0	0	0.0	0	0
12/10 @ Arizona5	51	10.2	22	0	0	0	0.0	0	0
12/20 Chicago*3	32	10.7	15	0	0	0	0.0	0	0
12/27 NY Giants*3	57	19.0	2	0	0	0	0.0	0	0
1/3/16 @ Green Bay	21	10.5	11	0	0	0	0.0	0	0
Totals GP/GS: 16/334	442	13.0	52	0	1	29	29.0	29	0
PLAYOFFS									
1/10/16 Seattle1	9	9.0	9	0	0	0	0.0	0	0
2016No.	Yards	Avg.	Long	TD	Att.	Yards	Avg.	Long	TD
9/11@ Tennessee	INACTIVE								
9/18 vs. Green Bay	INACTIVE								
9/25 @ Carolina 0	0	0.0	0	0	0	0	0.0	0	0
10/3vs. NY Giants	INACTIVE								
10/9 vs. Houston									
10/23 @ Philadelphia									
10/31@ Chicago									
11/6 vs. Detroit									
11/13 @ Washington									
11/20 vs. Arizona									
11/24 @ Detroit									
12/1vs. Dallas									
12/11 @ Jacksonville									
12/18 vs. Indianapolis									
12/24 @ Green Bay									
1/1/17 vs. Chicago									
Totals GP/GS: 1/00	0	0.0	0	0	0	0	0.0	0	0



LAST WEEK'S PLAY-BY-PLAY

National Football League Game Summary

NFL Copyright © 2016 by The National Football League. All rights reserved. This summary and play-by-play is for the express purpose of assisting media in their coverage of the game; any other use of this material is prohibited without the written permission of the National Football League.

Updated: 10/4/2016

Date: Monday, 10/3/2016 New York Giants at Minnesota Vikings Start Time: 7:35 PM CDT

at U.S. Bank Stadium, Minneapolis, MN

Game Day Weather -

Game Weather: Indoors

Played Indoor on Turf: Field Turf

Officials -

Referee: Allen, Brad (122) Umpire: Bryan, Fred (11) Head Linesman: Mello, Jim (48) Line Judge: Symonette, Thomas (100) Side Judge: Meslow, David (118) Field Judge: Hill, Tom (97)

Back Judge: Hochuli, Shawn (83) Replay Official: Lapetina, Jim ()

Lineups

			New York Giants				Minnesota	Vikings		
		Offense		Defense			Offense			Defense
WR	13	O.Beckham	LDE	90 J.Pierre-Paul	TE	85	R.Ellison	LDT	96	B.Robison
LT	74	E.Flowers	LDT	98 D.Harrison	LT	68	T.Clemmings	DT	93	S.Stephen
LG	67	J.Pugh	RDT	95 J.Hankins	LG	76	A.Boone	NT	98	L.Joseph
С	70	W.Richburg	RDE	54 O.Vernon	С	61	J.Berger	RDE	97	E.Griffen
RG	77	J.Jerry	SLB	59 D.Kennard	RG	63	B.Fusco	MLB	54	E.Kendricks
RT	68	B.Hart	WLB	52 J.Casillas	RT	71	A.Smith	СВ	24	C.Munnerlyn
TE	84	L.Donnell	LCB	31 T.Wade	TE	82	K.Rudolph	SLB	55	A.Barr
QB	10	E.Manning	SS	21 L.Collins	WR	14	S.Diggs	LCB	23	T.Newman
WR	87	S.Shepard	FS	33 A.Adams	QB	8	S.Bradford	RCB	29	X.Rhodes
WR	80	V.Cruz	RCB	20 J.Jenkins	TE	48	Z.Line	SS	34	A.Sendejo
RB	26	O.Darkwa	MLB	91 K.Sheppard	RB	21	J.McKinnon	FS	22	H.Smith

Substitutions — Substitutions –

K 3 J.Brown, P 9 B.Wing, WR 15 T.King, WR 17 D.Harris, CB 25 L.Hall, RB 28 P.Perkins, CB 39 M.Hunter, RB 43 B.Rainey, TE 45 W.Tye, LS 51 Z.DeOssie, LB 57 K.Robinson, DE 58 O.Odighizuwa, C 69 B.Jones, DE 72 K.Wynn, DE 78 R.Okwara, WR 82 R.Lewis, TE 89 J.Adams, LB 93 B.Goodson, LB 94 M.Herzlich, DT 96 J.Bromley, DT 97 M.Hughes

K 3 B.Walsh, WR 11 L.Treadwell, WR 12 C.Johnson, P 18 J.Locke, WR 19 A.Thielen, CB 20 M.Alexander, CB 26 T.Waynes, S 27 J.Kearse, CB 35 M.Sherels, S 41 A.Harris, RB 44 M.Asiata, LS 47 K.McDermott, LB 51 E.Robinson, LB 52 C.Greenway, LB 57 A.Cole, LB 59 E.Lamur, G 67 Z.Kerin, T 78 J.Sirles, TE 83 M.Pruitt, WR 84 C.Patterson, DT 92 Tom.Johnson, DE 94 J.Trattou, DE 99 D.Hunter

— Did Not Play — Did Not Play —

QB 12 R.Nassib, CB 41 D.Rodgers-Cromartie, T 65 W.Beatty QB 13 S.Hill

Not Active Not Active

QB 8 J.Johnson, RB 23 R.Jennings, CB 24 E.Apple, S 27 D.Thompson, S 29 N.Berhe, T 73 M.Newhouse, NT 99 R.Thomas

WR 17 J.Wright, RB 33 R.Hillman, LB 40 K.Brothers, C 62 N.Easton, G 64 W.Beavers, DT 73 S.Floyd, TE 89 D.Morgan

_ Field	Goals	(made () & missed).

J.Brown	(40)	B.Walsh			46WL (44)	
		1	2	3	4	ОТ	Total
VISITOR:	New York Giants	0	3	0	7	0	10
HOME:	Minnesota Vikings	7	7	3	7	0	24

Scoring Plays -

Team	Qtr	Time	Play Description (Extra Point) (Drive Info)	Visitor	Home
Vikings	1	6:28	M.Asiata 1 yd. run (B.Walsh kick) (6-41, 2:42)	0	7
Vikings	2	7:59	K.Rudolph 7 yd. pass from S.Bradford (B.Walsh kick) (9-65, 4:56)	0	14
Giants	2	0:02	J.Brown 40 yd. Field Goal (11-44, 2:44)	3	14
Vikings	3	7:39	B.Walsh 44 yd. Field Goal (6-17, 2:16)	3	17
Giants	4	13:38	O.Darkwa 1 yd. run (J.Brown kick) (5-91, 1:47)	10	17
Vikings	4	9:20	J.McKinnon 4 yd. run (B.Walsh kick) (8-76, 4:18)	10	24
Daid Attenda	nca: 66 60	Λ		Tir	no: 2:54

Paid Attendance: 66,690 Time: 2:54

New York Giants vs Minnesota Vikings 10/3/2016 at U.S. Bank Stadium

Final Individual Statistics

	New York Giants							Minnesota Vikings										
RUSHING			ATT	YDS	AVG		LG	TD	RUSH	IING				ATT	YDS	AVG	LG	TD
O.Darkwa			12	48	4.0		17	1	J.McK	innon				18	85	4.7	25	1
B.Rainey			4	22	5.5		9	0	M.Asia	ata				6	6	1.0	4	1
P.Perkins			2	8	4.0		5	0	S.Brad	dford				4	6	1.5	5	0
									Z.Line	!				3	6	2.0	2	0
									C.Patt	erson				1	2	2.0	2	0
									S.Digg	js				1	-1	-1.0	-1	0
Total			18	78	4.3		17	1	Total					33	104	3.2	25	2
PASSING	ATT	СМР	YDS	SK/YD	TD	LG	IN	RT	PASS	ING		ATT	СМР	YDS	SK/YD	TD I	G IN	RT
E.Manning	45	25	261	0/0	0	67	1	63.3	S.Brad	dford		36	26	262	0/0	1	40 0	101.9
Total	45	25	261	0/0	0	67	1	63.3	Total			36	26	262	0/0	1	40 0	101.9
PASS RECEIVING		TAR	REC	YDS	AVG		LG	TD	PASS	RECE	IVING		TAR	REC	YDS	AVG	LG	TD
B.Rainey		9	7	43	6.1		11	0	K.Rud	olph			7	5	55	11.0	16	1
V.Cruz		9	5	50	10.0		14	0	S.Digg	js			7	5	47	9.4	21	0
W.Tye		6	4	43	10.8		18	0	C.Patt	erson			6	5	38	7.6	21	0
S.Shepard		7	4	30	7.5		12	0	J.McK	innon			5	3	10	3.3	6	0
O.Beckham		9	3	23	7.7		10	0	C.Johi	nson			4	2	70	35.0	40	0
P.Perkins		3	2	72	36.0		67	0	A.Thie	elen			3	2	21	10.5	18	0
O.Darkwa		2	0	0	0.0		0	0	M.Asia	ata			2	2	12	6.0	7	0
									M.Pru	itt			1	1	7	7.0	7	0
									R.Ellis	on			1	1	2	2.0	2	0
Total		45	25	261	10.4		67	0	Total				36	26	262	10.1	40	1
INTERCEPTIONS			NO	YDS	AVG		LG	TD	INTE	RCEP1	TIONS			NO	YDS	AVG	LG	TD
									X.Rho	des				1	29	29.0	29	0
Total			0	0	0		0	0	Total					1	29	29.0	29	0
PUNTING	NO	YDS	AVG	NET	ТВ	I	N20	LG	PUNT	ING		NO	YDS	AVG	NET	ТВ	IN20	LG
B.Wing	6	280	46.7	41.2	1		3	53	J.Lock	æ		6	264	44.0	40.7	1	3	53
Total	6	280	46.7	41.2	1		3	53	Total			6	264	44.0	40.7	1	3	53
PUNT RETURNS		NO	YDS	AVG	FC		LG	TD	PUNT	RETU	JRNS		NO	YDS	AVG	FC	LG	TD
D.Harris		1	0	0.0	3		0	0	M.She	rels			2	13	6.5	1	8	0
[DOWNED]		1	0	0.0	0		0	0	[DOW	NED]			2	0	0.0	0	0	0
[TOUCHBACK]		1	0	0.0	0		0	0	[TOU	CHBAC	K]		1	0	0.0	0	0	0
Total		1	0	0.0	3		0	0	Total				2	13	6.5	1	8	0
KICKOFF RETURNS		NO	YDS	AVG	FC		LG	TD	KICK	OFF R	ETURNS		NO	YDS	AVG	FC	LG	TD
D.Harris		3	94	31.3	0		44	0	C.Patt	erson			1	29	29.0	0	29	0
[TOUCHBACK]		2	0	0.0	0		0	0	L.Trea	dwell			1	0	0.0	0	0	0
									[TOU	CHBAC	K]		1	0	0.0	0	0	0
Total		3	94	31.3	0		44	0	Total				2	29	14.5	0	29	0
New York Gi	ants							==:										
FUMBLES					LOS		OW	/N-REC		TD	FORCED	OPP	-REC	YDS	TD	OUT-		
D.Harris				1		1		0		0	0		0	0	0		0	
Total				1		1		0	0	0	0		0	0	0		0	
Minnesota V	ikings			F: 13.4			~ 11	/NI DEC	VDC	TP	FORCER	000	DEC	VDC	TP	O. T	BDC	
FUMBLES					LOS		OW	/N-REC		TD	FORCED	OPP	-REC	YDS	TD	OUT-		
M.Sherels				0		0		0		0	0		1	0	0		0	
Total				0		0		0	0	0	0		1	0	0		0	

New York Giants vs Minnesota Vikings 10/3/2016 at U.S. Bank Stadium

Final Team Statistics

	Visitor Giants	Home Vikings
TOTAL FIRST DOWNS	18	22
By Rushing	6	6
By Passing	9	14
By Penalty	3	2
THIRD DOWN EFFICIENCY	2-12-17%	8-16-50%
FOURTH DOWN EFFICIENCY	0-2-0%	0-0-0%
TOTAL NET YARDS	339	366
Total Offensive Plays (inc. times thrown passing)	63	69
Average gain per offensive play	5.4	5.3
NET YARDS RUSHING	78	104
Total Rushing Plays	18	33
Average gain per rushing play	4.3	3.2
Tackles for a loss-number and yards	1-3	4-4
NET YARDS PASSING	261	262
Times thrown - yards lost attempting to pass	0-0	0-0
Gross yards passing	261	262
PASS ATTEMPTS-COMPLETIONS-HAD INTERCEPTED	45-25-1	36-26-0
Avg gain per pass play (inc.# thrown passing)	5.8	7.3
KICKOFFS Number-In End Zone-Touchbacks	3-2-1	5-5-2
PUNTS Number and Average	6-46.7	6-44.0
Had Blocked	0	0
FGs - PATs Had Blocked	0-0	0-0
Net Punting Average	41.2	40.7
TOTAL RETURN YARDAGE (Not Including Kickoffs)	0	42
No. and Yards Punt Returns	1-0	2-13
No. and Yards Kickoff Returns	3-94	2-29
No. and Yards Interception Returns	0-0	1-29
PENALTIES Number and Yards	8-69	6-37
FUMBLES Number and Lost	1-1	0-0
TOUCHDOWNS	1	3
Rushing	1	2
Passing	0	1
EXTRA POINTS Made-Attempts	1-1	3-3
Kicking Made-Attempts	1-1	3-3
FIELD GOALS Made-Attempts	1-1	1-2
RED ZONE EFFICIENCY	1-2-50%	3-3-100%
GOAL TO GO EFFICIENCY	1-1-100%	2-2-100%
SAFETIES	0	0
FINAL SCORE	10	24
TIME OF POSSESSION	24:28	35:32

New York Giants vs Minnesota Vikings 10/3/2016 at U.S. Bank Stadium

Ball Possession And Drive Chart

New	York	Gia	nts
-----	------	-----	-----

#	Time Recd	Time Lost		How Ball Obtained	Drive Began	# Play	Yds Gain	Yds Pen	Net Yds	1st Down	Last Scrm	How Given Up
1	15:00	10:44	4:16	Kickoff	NYG 40	7	37	-15	22	2	MIN 38	Punt
2	6:28	4:12	2:16	Kickoff	NYG 25	5	22	5	27	2	MIN 48	Punt
3	2:47	0:53		Punt	NYG 20	3	9	-10	-1	0	NYG 19	Punt
4	14:45	12:55		Punt	NYG 13	5	15	0	15	1	NYG 28	Punt
5	7:59	4:58	3:01	Kickoff	NYG 17	5	38	-15	23	1	NYG 40	Punt
6	2:46	0:02	2:44	Punt	NYG 34	11	44	0	44	4	* MIN 22	Field Goal
7	10:59	9:55	1:04	Missed FG	NYG 36	3	3	0	3	0	NYG 39	Interception
8	7:39	6:54		Kickoff	NYG 25	3	7	0	7	0	NYG 32	Punt
9	0:25	13:38		Punt	NYG 9	5	89	2	91	4	* MIN 1	Touchdown
10	9:20	6:11	3:09	Kickoff	NYG 25	9	39	0	39	2	MIN 36	Downs
11	3:28	1:46	1:42	Punt	NYG 9	8	36	0	36	2	NYG 45	Downs

(253) Average NYG 23

Min	nesota	· Vikinas

		-										
#	Time Recd	Time Lost	_	How Ball Obtained	Drive Began	# Play	Yds Gain	Yds Pen	Net Yds	1st Down	Last Scrm	How Given Up
1	10:44	9:10	1:34	Punt	MIN 1	3	7	0	7	0	MIN 8	Punt
2	9:10	6:28	2:42	Muffed Punt	NYG 41	6	33	8	41	4	* NYG 1	Touchdown
3	4:12	2:47	1:25	Punt	MIN 20	4	27	0	27	1	MIN 47	Punt
4	0:53	14:45	1:08	Punt	MIN 33	3	4	0	4	0	MIN 37	Punt
5	12:55	7:59	4:56	Punt	MIN 35	9	75	-10	65	5	* NYG 7	Touchdown
6	4:58	2:46	2:12	Punt	MIN 12	3	8	0	8	0	MIN 20	Punt
7	0:02	0:00	0:02	Kickoff		0	0	0	0	0		End of Half
8	15:00	10:59	4:01	Kickoff	MIN 25	8	47	0	47	2	NYG 28	Missed FG
9	9:55	7:39	2:16	Interception	NYG 43	6	17	0	17	1	NYG 26	Field Goal
10	6:54	0:25	6:29	Punt	MIN 19	11	37	6	43	3	NYG 38	Punt
11	13:38	9:20	4:18	Kickoff	MIN 24	8	76	0	76	4	* NYG 4	Touchdown
12	6:11	3:28	2:43	Downs	MIN 36	6	32	-10	22	1	NYG 42	Punt
13	1:46	0:00	1:46	Downs	NYG 45	4	3	5	8	1	NYG 36	End of Game

(376) Average MIN 31

^{*} inside opponent's 20

Time of	Possession by Quarter	1st	2nd	3rd	4th	ОТ	Total
Visitor	New York Giants	8:26	7:35	2:14	6:13		24:28
Home	Minnesota Vikings	6:34	7:25	12:46	8:47		35:32

Giants: 5 - NYG 26

Vikings: 2 - MIN 24

Kickoff Drive No.-Start Average

New York Giants vs Minnesota Vikings 10/3/2016 at U.S. Bank Stadium

Final Defensive Statistics

New York Giants			Re	egular	Defens	ive Pl	ays					S	Special '	Team	ıs			Misc		
	TKL	AST	СОМВ	SK	/ YDS	TFL	Q	IN	PD	FF	FR	TKL	AST	FF	FR	BL	TKL	AST	FF	FR
L.Collins	9	1	10	0	0	1	0	0	0	0	0	0	0	0	0	0	0	0	0	0
T.Wade	6	0	6	0	0	0	0	0	0	0	0	0	0	0	0	0	0	0	0	0
L.Hall	3	3	6	0	0	0	0	0	0	0	0	1	0	0	0	0	0	0	0	0
J.Casillas	3	3	6	0	0	0	0	0	0	0	0	0	0	0	0	0	0	0	0	0
K.Robinson	3	3	6	0	0	0	0	0	0	0	0	0	0	0	0	0	0	0	0	0
A.Adams	2	4	6	0	0	0	0	0	1	0	0	0	0	0	0	0	0	0	0	0
K.Sheppard	2	3	5	0	0	0	0	0	0	0	0	0	0	0	0	0	0	0	0	0
D.Harrison	3	1	4	0	0	0	0	0	0	0	0	0	0	0	0	0	0	0	0	0
D.Kennard	2	2	4	0	0	1	0	0	0	0	0	0	0	0	0	0	0	0	0	0
O.Vernon	3	0	3	0	0	1	1	0	0	0	0	0	0	0	0	0	0	0	0	0
J.Pierre-Paul	1	2	3	0	0	0	1	0	0	0	0	0	0	0	0	0	0	0	0	0
M.Hunter	2	0	2	0	0	0	0	0	0	0	0	0	0	0	0	0	0	0	0	0
J.Jenkins	2	0	2	0	0	0	0	0	0	0	0	0	0	0	0	0	0	0	0	0
J.Hankins	1	1	2	0	0	0	0	0	0	0	0	0	0	0	0	0	0	0	0	0
J.Bromley	0	1	1	0	0	0	0	0	0	0	0	0	0	0	0	0	0	0	0	0
R.Okwara	0	1	1	0	0	0	0	0	0	0	0	0	0	0	0	0	0	0	0	0
D.Harris	0	0	0	0	0	0	0	0	0	0	0	3	0	0	0	0	0	0	0	0
Z.DeOssie	0	0	0	0	0	0	0	0	0	0	0	1	0	0	0	0	0	0	0	0
W.Richburg	0	0	0	0	0	0	0	0	0	0	0	0	0	0	0	0	1	0	0	0
Total	42	25	67	0	0	3	2	0	1	0	0	5	0	0	0	0	1	0	0	0

TKL = Tackle AST = Assist COMB = Combined QH=QB Hit IN = Interception PD = Pass Defense FF = Forced Fumble FR = Fumble Recovery

Minnesota Vikings			R	egular	Defens	ive P	lays					S	pecial '	Team	IS			Misc		
	TKL	AST	СОМВ	SK	/ YDS	TFL	QH	IN	PD	FF	FR	TKL	AST	FF	FR	BL	TKL	AST	FF	FR
H.Smith	6	3	9	0	0	(0 (0	0	0	0	0	0	0	0	0	0	0	0	0
C.Munnerlyn	7	1	8	0	0	(0 (0	0	0	0	0	0	0	0	0	0	0	0	0
E.Kendricks	6	2	8	0	0	(0 0	0	1	0	0	0	0	0	0	0	0	0	0	0
A.Sendejo	3	1	4	0	0	(0 (0	0	0	0	0	0	0	0	0	0	0	0	0
T.Newman	3	1	4	0	0	(0	0	0	0	0	0	0	0	0	0	0	0	0	0
A.Barr	3	0	3	0	0	(0 0	0	1	0	0	0	0	0	0	0	0	0	0	0
L.Joseph	2	1	3	0	0	() 1	0	0	0	0	0	0	0	0	0	0	0	0	0
Tom.Johnson	2	0	2	0	0	1	l 1	0	0	0	0	0	0	0	0	0	0	0	0	0
X.Rhodes	2	0	2	0	0	(0 0	1	2	0	0	0	0	0	0	0	0	0	0	0
D.Hunter	2	0	2	0	0	(0 0	0	0	0	0	0	0	0	0	0	0	0	0	0
E.Griffen	1	0	1	0	0	(0 (0	0	0	0	0	0	0	0	0	0	0	0	0
S.Stephen	0	1	1	0	0	(0 (0	0	0	0	0	0	0	0	0	0	0	0	0
T.Waynes	0	0	0	0	0	(0 0	0	1	0	0	0	0	0	0	0	0	0	0	0
M.Sherels	0	0	0	0	0	(0 0	0	0	0	0	1	0	0	1	0	0	0	0	0
J.Trattou	0	0	0	0	0	(0 (0	0	0	0	1	0	0	0	0	0	0	0	0
A.Cole	0	0	0	0	0	(0 (0	0	0	0	1	0	0	0	0	0	0	0	0
Total	37	10	47	0	0	1	L 2	1	5	0	0	3	0	0	1	0	0	0	0	0

New York Giants vs Minnesota Vikings 10/3/2016 at U.S. Bank Stadium

First Half Summary

PERIOD SCORES		TIME OF POSSESSION
0 3 = 3	Giants	16:01
7 7 = 14	Vikings	13:59

Giants

Vikings

Team	Qtr	Time	Scoring Plays ————————————————————————————————————	Visitor	Home
Vikings	1	6:28	M.Asiata 1 yd. run (B.Walsh kick) (6-41, 2:42)	0	7
Vikings	2	7:59	K.Rudolph 7 yd. pass from S.Bradford (B.Walsh kick) (9-65, 4:56)	0	14
Giants	2	0:02	J.Brown 40 yd. Field Goal (11-44, 2:44)	3	14

	New York Giants	Minnesota Vikings
TOTAL FIRST DOWNS	10	10
First Downs Rushing-Passing-by Penalty	4 - 4 - 2	4 - 5 - 1
THIRD DOWN EFFICIENCY	1-7-14%	2-6-33%
TOTAL NET YARDS	165	154
Total Offensive Plays	35	28
NET YARDS RUSHING	54	66
NET YARDS PASSING	111	88
Gross Yards Passing	111	88
Times thrown-yards lost attempting to pass	0-0	0-0
Pass Attempts-Completions-Had Intercepted	23 - 13 - 0	15 - 10 - 0
Punts-Number and Average	5 - 46.2	4 - 50.5
Penalties-Number and Yards	6 - 58	4 - 25
Fumbles-Number and Lost	1 - 1	0 - 0
Red Zone Efficiency	0-1-0%	2-2-100%
Average Drive Start	NYG 25	MIN 27

		Mir	nesota	Vikin	gs												
RUSHING			ATT	YDS	AVO	G	LG	TD	RUSHING			ATT	YDS	AVC	3	LG	TD
O.Darkwa			8	40	5.	0	17	0	J.McKinnon			7	56	8.0	0	25	0
P.Perkins			2	8	4.0	0	5	0	M.Asiata			3	4	1.3	3	4	1
B.Rainey			2	6	3.	0	9	0	Z.Line			2	4	2.0	0	2	0
									C.Patterson			1	2	2.0	0	2	0
Total			12	54	4.	5	17	0	Total			13	66	5.	1	25	1
PASSING	ATT	СМР	YDS	SK/YD	TD	LG	IN	RT	PASSING	ATT	СМР	YDS	SK/YD	TD	LG	IN	RT
E.Manning	23	13	111	0/0	0	12	0	69.3	S.Bradford	15	10	88	0/0	1	21	0	104.3
Total	23	13	111	0/0	0	12	0	69.3	Total	15	10	88	0/0	1	21	0	104.3
PASS RECEIVING		TAR	REC	YDS	AVO	G	LG	TD	PASS RECEIVING		TAR	REC	YDS	AVC	3	LG	TD
V.Cruz		6	4	36	9.0	0	10	0	S.Diggs		3	2	23	11.5	5	21	0
S.Shepard		5	3	28	9.	3	12	0	A.Thielen		3	2	21	10.	5	18	0
O.Beckham		4	3	23	7.	7	10	0	K.Rudolph		3	2	12	6.0	0	7	1
B.Rainey		4	2	21	10.	5	11	0	J.McKinnon		2	2	9	4.5	5	6	0
W.Tye		2	1	3	3.0	0	3	0	C.Patterson		1	1	21	21.0	0	21	0
O.Darkwa		2	0	0	0.0	0	0	0	R.Ellison		1	1	2	2.0	0	2	0
									C.Johnson		2	0	0	0.0	0	0	0
Total		23	13	111	8.	5	12	0	Total		15	10	88	8.8	8	21	1

New York Giants			Re	egular	Defens	ive Pl	ays					Spe	ecial Te	ams				Misc		
	TKL	AST	СОМВ	SK	/ YDS	TFL	Q	IN	PD	FF	FR	TKL	AST	FF	FR	BL	TKL	AST	FF	FR
L.Collins	3	1	4	0	0	0	0	0	0	0	0	0	0	0	0	0	0	0	0	0
L.Hall	2	2	4	0	0	0	0	0	0	0	0	0	0	0	0	0	0	0	0	0
D.Kennard	2	1	3	0	0	1	0	0	0	0	0	0	0	0	0	0	0	0	0	0
J.Casillas	1	2	3	0	0	0	0	0	0	0	0	0	0	0	0	0	0	0	0	0
Total	8	6	14	0	0	1	0	0	0	0	0	0	0	0	0	0	0	0	0	0
							_										1			

New York Giants vs Minnesota Vikings 10/3/2016 at U.S. Bank Stadium

First Half Summary

Minnesota Vikings			R	egular	Defens	ive Pla	ays					S	pecial '	Team	ıs			Misc		
	TKL	AST	СОМВ	SK	/ YDS	TFL	QН	IN	PD	FF	FR	TKL	AST	FF	FR	BL	TKL	AST	FF	FR
H.Smith	2	3	5	0	0	0	0	0	0	0	0	0	0	0	0	0	0	0	0	0
C.Munnerlyn	3	1	4	0	0	0	0	0	0	0	0	0	0	0	0	0	0	0	0	0
T.Newman	3	1	4	0	0	0	0	0	0	0	0	0	0	0	0	0	0	0	0	0
E.Kendricks	2	2	4	0	0	0	0	0	0	0	0	0	0	0	0	0	0	0	0	0
Total	10	7	17	0	0	0	0	0	0	0	0	0	0	0	0	0	0	0	0	0

Play By Play First Quarter 10/3/2016

MIN wins the coin toss and elects to defer. NYG elects to Receive, and MIN elects to defend the east goal.

B.Walsh kicks 69 yards from MIN 35 to NYG -4. D.Harris to NYG 40 for 44 yards (M.Sherels).

New York	Cionte of 1	5.00 (1et n	lay fram co	rimmaga i	14.54)
New YORK	CTIMILIS ME 13	SOUL LISE D	iav iroili se	тинияче	14:541

1-1	0-NYG 40	(14:54) (Shotgun) E.Manning pass incomplete short middle to O.Darkwa [L.Joseph].	
2-1	0-NYG 40	(14:50) (Shotgun) E.Manning pass short middle to S.Shepard to MIN 48 for 12 yards (C.Munnerlyn).	P1
1-1	0-MIN 48	(14:22) O.Darkwa up the middle to MIN 47 for 1 yard (H.Smith; L.Joseph).	
2-9	-MIN 47	(13:40) (No Huddle, Shotgun) O.Darkwa right guard to MIN 38 for 9 yards (H.Smith).	R2
1-1	0-MIN 38	(13:03) (No Huddle) S.Shepard right tackle to MIN 40 for -2 yards (T.Newman).	
		PENALTY on NYG-V.Cruz, Illegal Block Above the Waist, 10 yards, enforced at MIN 38 - No Play.	
1-2	0-MIN 48	(12:33) O.Darkwa left guard to MIN 44 for 4 yards (L.Joseph).	
2-1	6-MIN 44	(12:03) (No Huddle, Shotgun) E.Manning pass short left to B.Rainey to MIN 33 for 11 yards (A.Barr).	
3-5	-MIN 33	(11:22) (Shotgun) PENALTY on NYG-E.Flowers, False Start, 5 yards, enforced at MIN 33 - No Play.	
3-1	0-MIN 38	(10:57) (Shotgun) E.Manning pass incomplete deep middle to S.Shepard.	
4-1	0-MIN 38	(10:52) (Punt formation) B.Wing punts 37 yards to MIN 1, Center-Z.DeOssie, downed by NYG-D.Harris.	

Minnesota Vikings at 10:44

1-10-MIN 1	(10:44) Z.Line up the middle to MIN 3 for 2 yards (J.Hankins; J.Casillas).
2-8-MIN 3	(10:09) S.Bradford pass incomplete deep right to C.Johnson.

3-8-MIN 3 (10:04) (Shotgun) S.Bradford pass short left to K.Rudolph to MIN 8 for 5 yards (A.Adams; K.Robinson).

(Kick formation) B.Walsh extra point is GOOD, Center-K.McDermott, Holder-J.Locke.

4-3-MIN 8 (9:20) (Punt formation) J.Locke punts 53 yards to NYG 39, Center-K.McDermott. D.Harris MUFFS catch, RECOVERED by MIN-M.Sherels at NYG 41. M.Sherels to NYG 41 for no gain (D.Harris).

Minnesota Vikings at 9:10

1-10-NYG 41	(9:10) (Shotgun) S.Bradford pass short right to C.Patterson pushed ob at NYG 20 for 21 yards (L.Collins).	P1
<u>1-10-NYG 20</u>	(8:45) (No Huddle, Shotgun) S.Bradford pass short middle to J.McKinnon to NYG 17 for 3 yards (J.Casillas).	
2-7-NYG 17	(8:10) (Shotgun) J.McKinnon up the middle to NYG 15 for 2 yards (K.Robinson; L.Collins). MIN-A.Smith was injured during the play.	
3-5-NYG 15	(7:39) (Shotgun) S.Bradford pass short left to J.McKinnon to NYG 9 for 6 yards (K.Robinson).	P2
<u>1-9-NYG 9</u>	(7:02) (Shotgun) PENALTY on MIN-B.Fusco, False Start, 5 yards, enforced at NYG 9 - No Play.	
1-14-NYG 14	(6:38) (Shotgun) S.Bradford pass incomplete short right to C.Patterson.	
	PENALTY on NYG-J.Jenkins, Defensive Pass Interference, 13 yards, enforced at NYG 14 - No Play.	X3
<u>1-1-NYG 1</u>	(6:34) Z.Kerin reported in as eligible. S.Bradford pass incomplete short left to K.Rudolph.	
2-1-NYG 1	(6:30) M.Asiata left guard for 1 yard, TOUCHDOWN.	R4

NYG 0 MIN 7, $\,6$ plays, 41 yards, 1 penalty, $\,2:42$ drive, $\,8:32$ elapsed

B.Walsh kicks 65 yards from MIN 35 to end zone, Touchback.

New York Giants at 6:28

1-10-NYG 25	(6:28) (Shotgun) O.Darkwa left guard to NYG 25 for no gain (L.Joseph).	
2-10-NYG 25	(5:44) (Shotgun) O.Darkwa right end to NYG 42 for 17 yards (A.Barr).	R3
	PENALTY on MIN-X.Rhodes, Illegal Use of Hands, 5 yards, enforced at NYG 42.	X4
<u>1-10-NYG 47</u>	(5:23) (Shotgun) O.Darkwa left guard to NYG 49 for 2 yards (E.Kendricks).	
2-8-NYG 49	(4:47) (Shotgun) E.Manning pass incomplete short left to O.Darkwa.	
3-8-NYG 49	(4:44) (No Huddle, Shotgun) E.Manning pass short right to W.Tye to MIN 48 for 3 yards (E.Kendricks; C.Munnerlyn).	
	Penalty on NYG-B.Hart, Illegal Use of Hands, declined.	
4-5-MIN 48	(4:18) (Punt formation) B. Wing punts 48 yards to end zone, Center-Z.DeOssie, Touchback.	

Minnesota Vikings at 4:12

viiiiiiesotti viitiii	Amingota Things at 112				
1-10-MIN 20	(4:12) J.McKinnon left end to MIN 45 for 25 yards (L.Hall).				
<u>1-10-MIN 45</u>	(3:42) Z.Line right guard to MIN 47 for 2 yards (D.Harrison).				
2-8-MIN 47	(3:07) S.Bradford pass incomplete deep left to C.Johnson.				
3-8-MIN 47	(3:01) (Shotgun) S.Bradford pass incomplete deep left to A.Thielen.				

(2:56) (Punt formation) J.Locke punts 53 yards to end zone, Center-K.McDermott, Touchback.

R5

New York Giants at 2:47

4-8-MIN 47

1-10-NYG 20	(2:47) P.Perkins left tackle to NYG 23 for 3 yards (E.Kendricks).
-------------	---

2-7-NYG 23 (2:13) P.Perkins left tackle to NYG 27 for 4 yards (C.Greenway).

New York Giants vs Minnesota Vikings at U.S. Bank Stadium

PENALTY on NYG-E.Flowers, Offensive Holding, 10 yards, enforced at NYG 23 - No Play.

2-17-NYG 13 (1:43) (Shotgun) E.Manning pass incomplete short middle to W.Tye.

3-17-NYG 13 (1:38) (Shotgun) E.Manning pass short left to S.Shepard to NYG 19 for 6 yards (E.Griffen).

4-11-NYG 19 (1:02) (Punt formation) B.Wing punts 53 yards to MIN 28, Center-Z.DeOssie. M.Sherels pushed ob at MIN 33 for 5 yards (D.Harris).

Minnesota Vikings at 0:53

1-10-MIN 33 (:53) C.Patterson right end to MIN 35 for 2 yards (D.Kennard, K.Sheppard).

2-8-MIN 35 (:10) S.Bradford pass short right to R.Ellison to MIN 37 for 2 yards (L.Collins).

END OF QUARTER		First Downs				Efficiencies		
	Score	Poss	R	P	X	T	3 Down	4 Down
New York Giants	0	8:26	2	1	1	4	0/3	0/0
Minnesota Vikings	7	6:34	2	2	1	5	1/3	0/0

Second Quarter **Play By Play** 10/3/2016 Minnesota Vikings continued. 3-6-MIN 37 (15:00) (Shotgun) S.Bradford pass incomplete short left to S.Diggs. 4-6-MIN 37 (14:56) (Punt formation) J.Locke punts 50 yards to NYG 13, Center-K.McDermott, downed by MIN-R.Ellison. New York Giants at 14:45 1-10-NYG 13 (14:45) (Shotgun) O.Darkwa up the middle to NYG 18 for 5 yards (H.Smith; A.Sendejo). NYG-L.Donnell was injured during the play. 2-5-NYG 18 (14:21) (Shotgun) E.Manning pass short left to V.Cruz to NYG 26 for 8 yards (T.Newman). P5 1-10-NYG 26 (13:48) (Shotgun) O.Darkwa left guard to NYG 28 for 2 yards (Tom.Johnson). 2-8-NYG 28 (13:17) (Shotgun) E.Manning pass incomplete short middle to B.Rainey. 3-8-NYG 28 (13:14) (No Huddle, Shotgun) E.Manning pass incomplete short right to S.Shepard. (13:10) (Punt formation) B.Wing punts 45 yards to MIN 27, Center-Z.DeOssie. M.Sherels to MIN 35 for 8 yards (Z.DeOssie). 4-8-NYG 28 Minnesota Vikings at 12:55 1-10-MIN 35 (12:55) (Shotgun) S.Bradford pass short left to S.Diggs to MIN 37 for 2 yards (L.Collins). 2-8-MIN 37 (12:27) J.McKinnon left end to MIN 41 for 4 yards (O.Vernon). PENALTY on MIN-A.Boone, Offensive Holding, 10 yards, enforced at MIN 37 - No Play. (12:02) (Shotgun) S.Bradford pass short left to A.Thielen pushed ob at MIN 45 for 18 yards (K.Sheppard; L.Hall). 2-18-MIN 27 P6 1-10-MIN 45 (11:26) J.McKinnon up the middle to NYG 45 for 10 yards (M.Hunter). R7 1-10-NYG 45 (10:51) (Shotgun) J.McKinnon left end to NYG 38 for 7 yards (L.Hall; J.Casillas). **R**8 2-3-NYG 38 (10:14) M.Asiata up the middle to NYG 34 for 4 yards (D.Kennard; K.Sheppard). 1-10-NYG 34 (9:39) (Shotgun) S.Bradford pass deep right to S.Diggs to NYG 13 for 21 yards (L.Hall). NYG-L.Hall was injured during the play. P9 1-10-NYG 13 (9:13) (Shotgun) S.Bradford pass short left to A.Thielen to NYG 10 for 3 yards (T.Wade). 2-7-NYG 10 (8:43) J.McKinnon up the middle to NYG 7 for 3 yards (O.Vernon). 3-4-NYG 7 (8:04) (Shotgun) S.Bradford pass short middle to K.Rudolph for 7 yards, TOUCHDOWN. P10 (Kick formation) B.Walsh extra point is GOOD, Center-K.McDermott, Holder-J.Locke. NYG 0 MIN 14, 9 plays, 65 yards, 4:56 drive, 7:01 elapsed B.Walsh kicks 68 yards from MIN 35 to NYG -3. D.Harris to NYG 17 for 20 yards (J.Trattou). New York Giants at 7:59, (1st play from scrimmage 7:54) 1-10-NYG 17 (7:54) (Shotgun) E.Manning pass short right to O.Beckham to NYG 26 for 9 yards (H.Smith). 2-1-NYG 26 R6 (7:25) (No Huddle) P.Perkins left end to NYG 31 for 5 yards (S.Stephen; E.Kendricks). 1-10-NYG 31 (6:47) (Shotgun) E.Manning pass short left to O.Beckham pushed ob at NYG 35 for 4 yards (X.Rhodes). PENALTY on NYG-O.Beckham, Taunting, 15 yards, enforced at NYG 35. 2-21-NYG 20 (6:22) (Shotgun) E.Manning pass short left to O.Beckham pushed ob at NYG 30 for 10 yards (X.Rhodes). 3-11-NYG 30 (5:56) (Shotgun) E.Manning pass short left to S.Shepard to NYG 40 for 10 yards (A.Sendejo). Timeout #1 by NYG at 05:08. 4-1-NYG 40 (5:08) (Punt formation) B.Wing punts 48 yards to MIN 12, Center-Z.DeOssie, downed by NYG-R.Lewis. Minnesota Vikings at 4:58 1-10-MIN 12 (4:58) (Run formation) J.McKinnon up the middle to MIN 11 for -1 yards (D.Kennard). 2-11-MIN 11 (4:13) J.McKinnon left end to MIN 21 for 10 yards (A.Adams). 3-1-MIN 21 (3:34) M. Asiata right tackle to MIN 20 for -1 yards (O. Vernon). 4-2-MIN 20 (2:53) J.Locke punts 46 yards to NYG 34, Center-K.McDermott, fair catch by D.Harris. New York Giants at 2:46 1-10-NYG 34 (2:46) (Shotgun) E.Manning pass short right to V.Cruz pushed ob at NYG 43 for 9 yards (C.Munnerlyn). 2-1-NYG 43 (2:22) B.Rainey up the middle to MIN 48 for 9 yards (H.Smith; T.Newman). **R**7 Two-Minute Warning 1-10-MIN 48 (2:00) (Shotgun) E.Manning pass short left to V.Cruz to MIN 39 for 9 yards (T.Newman). 2-1-MIN 39 (1:36) (No Huddle, Shotgun) E.Manning pass incomplete short left to B.Rainey. 3-1-MIN 39 (1:33) (Shotgun) B.Rainey up the middle to MIN 42 for -3 yards (Tom.Johnson). 4-4-MIN 42 (:54) (Shotgun) PENALTY on MIN-E.Griffen, Defensive Offside, 5 yards, enforced at MIN 42 - No Play. X8 (:52) (Shotgun) E.Manning pass short middle to B.Rainey to MIN 27 for 10 yards (C.Munnerlyn). **P9** 1-10-MIN 37 1-10-MIN 27 (:32) E.Manning pass incomplete short right to V.Cruz.

(:30) (Shotgun) E.Manning pass incomplete short left to O.Beckham (X.Rhodes).

2-10-MIN 27

New York Giants vs Minnesota Vikings at U.S. Bank Stadium

2-15-MIN 22	(:06) (Field Goal formation) J.Brown 40 yard field goal is GOOD, Center-Z.DeOssie, Holder-B.Wing.	
	Timeout #1 by MIN at 00:06.	
2-10-MIN 17	(:06) (Field Goal formation) PENALTY on NYG-B. Wing, Delay of Game, 5 yards, enforced at MIN 17 - No Play.	
<u>1-10-MIN 17</u>	(:10) E.Manning pass incomplete short right to V.Cruz.	
3-10-MIN 27	(:25) (Shotgun) E.Manning pass short right to V.Cruz to MIN 17 for 10 yards (T.Newman).	P10
	Timeout #2 by NYG at 00:25.	

NYG 3 MIN 14, 11 plays, 44 yards, 1 penalty, 2:44 drive, 14:58 elapsed

J.Brown kicks 35 yards from NYG 35 to MIN 30. L.Treadwell MUFFS catch, and recovers at MIN 32. L.Treadwell to MIN 32 for no gain (D.Harris).

END OF QUARTER		Time	First Downs				Efficiencies		
	Score	Poss	R	P	X	T	3 Down	4 Down	
New York Giants	3	7:35	2	3	1	6	1/4	0/0	
Minnesota Vikings	14	7:25	2	3	0	5	1/3	0/0	

New York Giants vs Minnesota Vikings at U.S. Bank Stadium **Third Quarter Play By Play** 10/3/2016 MIN elects to Receive, and NYG elects to defend the goal. J.Brown kicks 65 yards from NYG 35 to end zone, Touchback. Minnesota Vikings at 15:00 1-10-MIN 25 (15:00) S.Bradford pass deep left to C.Johnson to NYG 45 for 30 yards (T.Wade). P11 (14:25) (Shotgun) S.Diggs left end to NYG 46 for -1 yards (J.Casillas; A.Adams). 1-10-NYG 45 (13:45) S.Bradford pass short right to C.Patterson to NYG 40 for 6 yards (L.Hall; K.Robinson). 2-11-NYG 46 3-5-NYG 40 (13:11) (Shotgun) S.Bradford pass short middle to S.Diggs to NYG 34 for 6 yards (J.Jenkins). P12 1-10-NYG 34 (12:32) (Shotgun) S.Bradford pass short left to M.Asiata to NYG 27 for 7 yards (J.Casillas). 2-3-NYG 27 (11:49) J.McKinnon left guard to NYG 28 for -1 yards (L.Collins). 3-4-NYG 28 (11:08) (Shotgun) S.Bradford pass incomplete short left to J.McKinnon (A.Adams). 4-4-NYG 28 (11:02) B.Walsh 46 yard field goal is No Good, Wide Left, Center-K.McDermott, Holder-J.Locke. New York Giants at 10:59 1-10-NYG 36 (10:59) (Shotgun) E.Manning pass incomplete short right to O.Beckham. 2-10-NYG 36 (10:55) O.Darkwa right tackle to NYG 39 for 3 yards (H.Smith). 3-7-NYG 39 (10:09) (Shotgun) E.Manning pass deep left intended for O.Beckham INTERCEPTED by X.Rhodes at MIN 28. X.Rhodes pushed ob at NYG 43 for 29 yards (W.Richburg). Minnesota Vikings at 9:55 1-10-NYG 43 (9:55) J.McKinnon right end to NYG 40 for 3 yards (D.Harrison; J.Pierre-Paul). 2-7-NYG 40 (9:13) (Shotgun) S.Bradford pass short left to K.Rudolph to NYG 28 for 12 yards (L.Collins). P13 1-10-NYG 28 (8:36) (Shotgun) J.McKinnon left guard to NYG 26 for 2 yards (J.Pierre-Paul). 2-8-NYG 26 (7:52) S.Bradford pass incomplete short right to K.Rudolph. 3-8-NYG 26 (7:49) (Shotgun) S.Bradford pass incomplete short right to C.Patterson. 4-8-NYG 26 (7:43) (Field Goal formation) B.Walsh 44 yard field goal is GOOD, Center-K.McDermott, Holder-J.Locke. NYG 3 MIN 17, 6 plays, 17 yards, 2:16 drive, 7:21 elapsed B.Walsh kicks 65 yards from MIN 35 to end zone, Touchback. New York Giants at 7:39 1-10-NYG 25 (7:39) E.Manning pass short right to W.Tye pushed ob at NYG 32 for 7 yards (E.Kendricks). 2-3-NYG 32 (7:10) (No Huddle, Shotgun) E.Manning pass incomplete short right to V.Cruz (T.Waynes). 3-3-NYG 32 (7:07) E.Manning pass incomplete deep left to O.Beckham. 4-3-NYG 32 (6:59) B.Wing punts 49 yards to MIN 19, Center-Z.DeOssie, fair catch by M.Sherels. Minnesota Vikings at 6:54 1-10-MIN 19 (6:54) J.McKinnon right end to MIN 23 for 4 yards (L.Collins). 2-6-MIN 23 (6:11) J.McKinnon right guard to MIN 23 for no gain (D.Kennard; J.Bromley). 3-6-MIN 23 (5:30) (Shotgun) S.Bradford pass incomplete short left to K.Rudolph. PENALTY on NYG-T. Wade, Defensive Pass Interference, 6 yards, enforced at MIN 23 - No Play. X14 1-10-MIN 29 (5:25) S.Bradford pass short right to M.Pruitt to MIN 36 for 7 yards (D.Harrison). 2-3-MIN 36 (4:47) (Shotgun) M.Asiata up the middle to MIN 36 for no gain (O.Vernon). P15 3-3-MIN 36 (4:05) (Shotgun) S.Bradford pass short left to C.Patterson to MIN 40 for 4 yards (J.Jenkins). (3:23) M.Asiata up the middle to MIN 41 for 1 yard (T.Wade). 1-10-MIN 40 2-9-MIN 41 (2:43) (Shotgun) S.Bradford scrambles right end pushed ob at MIN 46 for 5 yards (K.Robinson). 3-4-MIN 46 (2:07) (Shotgun) S.Bradford pass short right to K.Rudolph to NYG 39 for 15 yards (T.Wade). P16 1-10-NYG 39 (1:27) (Shotgun) S.Bradford pass short right to J.McKinnon to NYG 38 for 1 yard (T.Wade) [J.Pierre-Paul]. 2-9-NYG 38 (:41) S.Bradford pass incomplete short left to J.McKinnon. Timeout #1 by MIN at 00:37.

1-10-NYG 9 (:25) (Shotgun) E.Manning pass deep left to W.Tye to NYG 27 for 18 yards (H.Smith). P11
1-10-NYG 27 (:02) (Shotgun) E.Manning pass short right to S.Shepard to NYG 29 for 2 yards (C.Munnerlyn).

(:37) (Shotgun) S.Bradford pass incomplete short right to S.Diggs.

(:32) J.Locke punts 29 yards to NYG 9, Center-K.McDermott, fair catch by D.Harris.

3-9-NYG 38

4-9-NYG 38

New York Giants at 0:25

New York Giants vs Minnesota Vikings at U.S. Bank Stadium

END OF QUARTER		Time	F	irst D	owns		Efficiencies	
	Score	Poss	R	P	\mathbf{X}	T	3 Down	4 Down
New York Giants	3	2:14	0	1	0	1	0/2	0/0
Minnesota Vikings	17	12:46	0	5	1	6	3/6	0/0

Fourth Quarter Play By Play 10/3/2016 New York Giants continued. 2-8-NYG 29 (15:00) (Shotgun) E.Manning pass short right to P.Perkins to MIN 4 for 67 yards (A.Sendejo). P12 <u>1-4-MIN 4</u> (14:24) (Shotgun) O.Darkwa up the middle to MIN 3 for 1 yard (D.Hunter). 2-3-MIN 3 (13:46) (Shotgun) E.Manning pass incomplete short right to V.Cruz (T.Waynes). X13 PENALTY on MIN-T. Waynes, Defensive Pass Interference, 2 yards, enforced at MIN 3 - No Play. (13:42) O.Darkwa left guard for 1 yard, TOUCHDOWN. <u>1-1-MIN 1</u> R14 (Kick formation) J.Brown extra point is GOOD, Center-Z.DeOssie, Holder-B.Wing. NYG 10 MIN 17, 5 plays, 91 yards, 1 penalty, 1:47 drive, 1:22 elapsed J.Brown kicks 70 yards from NYG 35 to MIN -5. C.Patterson to MIN 24 for 29 yards (L.Hall). Minnesota Vikings at 13:38, (1st play from scrimmage 13:31) 1-10-MIN 24 (13:31) (Shotgun) J.McKinnon right guard to MIN 27 for 3 yards (K.Robinson). 2-7-MIN 27 (12:53) (Shotgun) S.Bradford pass short left to C.Patterson to MIN 30 for 3 yards (L.Hall) [O.Vernon]. 3-4-MIN 30 P17 (12:12) (Shotgun) S.Bradford pass short middle to K.Rudolph to MIN 46 for 16 yards (L.Collins). 1-10-MIN 46 (11:43) (No Huddle, Shotgun) S.Bradford pass short right to C.Patterson to 50 for 4 yards (J.Pierre-Paul; A.Adams). 2-6-50 (11:02) M. Asiata left guard to NYG 49 for 1 yard (J. Hankins). 3-5-NYG 49 (10:20) (Shotgun) S.Bradford pass short left to M.Asiata pushed ob at NYG 44 for 5 yards (J.Casillas). P18 (9:56) S.Bradford pass deep left to C.Johnson to NYG 4 for 40 yards (T.Wade). 1-10-NYG 44 P19 (9:23) J.McKinnon up the middle for 4 yards, TOUCHDOWN. 1-4-NYG 4 R20 (Kick formation) B.Walsh extra point is GOOD, Center-K.McDermott, Holder-J.Locke. NYG 10 MIN 24, 8 plays, 76 yards, 4:18 drive, 5:40 elapsed B. Walsh kicks 70 yards from MIN 35 to NYG -5. D. Harris to NYG 25 for 30 yards (A.Cole). New York Giants at 9:20, (1st play from scrimmage 9:15) 1-10-NYG 25 (9:15) O.Darkwa left end to NYG 28 for 3 yards (D.Hunter). 2-7-NYG 28 (8:43) (No Huddle, Shotgun) E.Manning pass short middle to W.Tye to NYG 43 for 15 yards (C.Munnerlyn). P15 1-10-NYG 43 (8:16) (No Huddle, Shotgun) E.Manning pass incomplete deep right to O.Beckham. (8:14) (No Huddle, Shotgun) B.Rainey left guard to MIN 49 for 8 yards (A.Sendejo). MIN-X.Rhodes was injured during the play. 2-10-NYG 43 3-2-MIN 49 (7:41) (Shotgun) B.Rainey up the middle to MIN 41 for 8 yards (H.Smith). R16 1-10-MIN 41 (7:11) (Shotgun) E.Manning pass incomplete deep right to O.Beckham. 2-10-MIN 41 (7:04) (Shotgun) E.Manning pass incomplete short left to V.Cruz. 3-10-MIN 41 (7:00) (Shotgun) E.Manning pass short left to P.Perkins to MIN 36 for 5 yards (E.Kendricks). 4-5-MIN 36 (6:14) (Shotgun) E.Manning pass incomplete short middle to S.Shepard (A.Barr). Minnesota Vikings at 6:11 1-10-MIN 36 (6:11) J.McKinnon left tackle to MIN 39 for 3 yards (L.Collins). 2-7-MIN 39 (5:29) S.Bradford scrambles right end to MIN 42 for 3 yards (L.Collins). 3-4-MIN 42 (4:43) (Shotgun) S.Bradford pass short left to S.Diggs pushed ob at NYG 48 for 10 yards (M.Hunter). P21 1-10-NYG 48 (4:37) J.McKinnon up the middle to NYG 45 for 3 yards (K.Sheppard). 2-7-NYG 45 (3:57) J.McKinnon left tackle to NYG 43 for 2 yards (A.Adams). PENALTY on MIN-K.Rudolph, Offensive Holding, 10 yards, enforced at NYG 45 - No Play. 2-17-MIN 45 (3:51) (Shotgun) J.McKinnon left tackle to 50 for 5 yards (D.Harrison). Timeout #1 by NYG at 03:44. 3-12-50 (3:44) (Shotgun) S.Bradford pass short right to S.Diggs to NYG 42 for 8 yards (A.Adams; R.Okwara). Timeout #2 by NYG at 03:35. 4-4-NYG 42 (3:35) (Punt formation) J.Locke punts 33 yards to NYG 9, Center-K.McDermott, fair catch by D.Harris. New York Giants at 3:28 1-10-NYG 9 (3:28) (Shotgun) E.Manning pass short right to B.Rainey pushed ob at NYG 18 for 9 yards (A.Barr). 2-1-NYG 18 (3:22) (No Huddle, Shotgun) E.Manning pass short middle to B.Rainey to NYG 24 for 6 yards (E.Kendricks). P17 1-10-NYG 24 (3:05) (No Huddle, Shotgun) E.Manning pass short middle to B.Rainey to NYG 25 for 1 yard (E.Kendricks). 2-9-NYG 25 (2:49) (No Huddle, Shotgun) E.Manning pass short middle to V.Cruz to NYG 39 for 14 yards (H.Smith). P18 1-10-NYG 39 (2:28) (No Huddle, Shotgun) E.Manning pass short left to B.Rainey to NYG 39 for no gain (C.Munnerlyn). 2-10-NYG 39 (2:08) (No Huddle, Shotgun) E.Manning pass short middle to B.Rainey to NYG 45 for 6 yards (C.Munnerlyn).

New York Giants vs Minnesota Vikings at U.S. Bank Stadium

Two-Minute Warning

3-4-NYG 45	(2:00) (Shotgun) E.Manning pass incomplete short left to W.Tye (E.Kendricks) [Tom.Johnson].
3-4-N I U 43	(2.00) (Shotgun) E.Mahining pass incomplete short left to w. 1 ye (E.Kendricks) [10m.Johnson].

4-4-NYG 45 (1:56) (Shotgun) E.Manning pass incomplete short right to P.Perkins.

 $\left(1{:}46\right)$ Z.Line right guard to NYG 40 for 5 yards.

Minnesota Vikings at 1:46

1-10-NYG 45

2-11-NYG 36

	PENALTY on NYG-J.Hankins, Defensive Offside, 5 yards, enforced at NYG 45 - No Play.
1-5-NYG 40	(1:46) J.McKinnon left guard to NYG 37 for 3 yards (K.Sheppard).
	Timeout #3 by NYG at 01:40.
2-2-NYG 37	(1:40) Z.Line up the middle to NYG 35 for 2 yards (A.Adams).
<u>1-10-NYG 35</u>	(:57) (Run formation) S.Bradford kneels to NYG 36 for -1 yards.

END OF QUARTER		Time	F	irst D	owns		Efficiencies		
	Score	Poss	R	P	\mathbf{X}	T	3 Down	4 Down	
New York Giants	10	6:13	2	4	1	7	1/3	0/2	
Minnesota Vikings	24	8:47	2	4	0	6	3/4	0/0	

(:20) (Run formation) S.Bradford kneels to NYG 37 for -1 yards.

R22

Miscellaneous Statistics Report

New York Giants vs Minnesota Vikings 10/3/2016 at U.S. Bank Stadium

Ten Longest Plays for New York Giants

Yards	Qtr	Play Start	Play Description
67	4	2-8-NYG 29	(15:00) (Shotgun) E.Manning pass short right to P.Perkins to MIN 4 for 67 yards (A.Sendejo).
22	1	2-10-NYG 25	(5:44) (Shotgun) O.Darkwa right end to NYG 42 for 17 yards (A.Barr). PENALTY on MIN-X.Rhodes, Illegal Use of Hands, 5 yards, enforced at NYG 42.
18	3	1-10-NYG 9	(:25) (Shotgun) E.Manning pass deep left to W.Tye to NYG 27 for 18 yards (H.Smith).
15	4	2-7-NYG 28	(8:43) (No Huddle, Shotgun) E.Manning pass short middle to W.Tye to NYG 43 for 15 yards (C.Munnerlyn).
14	4	2-9-NYG 25	(2:49) (No Huddle, Shotgun) E.Manning pass short middle to V.Cruz to NYG 39 for 14 yards (H.Smith).
12	1	2-10-NYG 40	(14:50) (Shotgun) E.Manning pass short middle to S.Shepard to MIN 48 for 12 yards (C.Munnerlyn).
11	1	2-16-MIN 44	(12:03) (No Huddle, Shotgun) E.Manning pass short left to B.Rainey to MIN 33 for 11 yards (A.Barr).
10	2	2-21-NYG 20	(6:22) (Shotgun) E.Manning pass short left to O.Beckham pushed ob at NYG 30 for 10 yards (X.Rhodes).
10	2	3-11-NYG 30	(5:56) (Shotgun) E.Manning pass short left to S.Shepard to NYG 40 for 10 yards (A.Sendejo).
10	2	1-10-MIN 37	(:52) (Shotgun) E.Manning pass short middle to B.Rainey to MIN 27 for 10 yards (C.Munnerlyn).

Ten Longest Plays for Minnesota Vikings

Yards	Qtr	Play Start	Play Description
40	4	1-10-NYG 44	(9:56) S.Bradford pass deep left to C.Johnson to NYG 4 for 40 yards (T.Wade).
30	3	1-10-MIN 25	(15:00) S.Bradford pass deep left to C.Johnson to NYG 45 for 30 yards (T.Wade).
25	1	1-10-MIN 20	(4:12) J.McKinnon left end to MIN 45 for 25 yards (L.Hall).
21	1	1-10-NYG 41	(9:10) (Shotgun) S.Bradford pass short right to C.Patterson pushed ob at NYG 20 for 21 yards (L.Collins).
21	2	1-10-NYG 34	(9:39) (Shotgun) S.Bradford pass deep right to S.Diggs to NYG 13 for 21 yards (L.Hall). NYG-L.Hall was injured during the
18	2	2-18-MIN 27	(12:02) (Shotgun) S.Bradford pass short left to A.Thielen pushed ob at MIN 45 for 18 yards (K.Sheppard; L.Hall).
16	4	3-4-MIN 30	(12:12) (Shotgun) S.Bradford pass short middle to K.Rudolph to MIN 46 for 16 yards (L.Collins).
15	3	3-4-MIN 46	(2:07) (Shotgun) S.Bradford pass short right to K.Rudolph to NYG 39 for 15 yards (T.Wade).
12	3	2-7-NYG 40	(9:13) (Shotgun) S.Bradford pass short left to K.Rudolph to NYG 28 for 12 yards (L.Collins).
10	2	1-10-MIN 45	(11:26) J.McKinnon up the middle to NYG 45 for 10 yards (M.Hunter).

Touchdown S	Scoring Information			C	efense	Special	Teams			
VISITOR	New York Giants				1	0		0		
HOME	Minnesota Vikings				3	0		0		
Player Scorir Club Player	ng Information	TD	Rush	Rec KO TD	Punt Int T) Fum	Misc	FG	ΧP	

Club	Player	TD	Rush TD	Rec K	O TD	Punt In	t TD	Fum TD	Misc TD	FG	ХP	2Pt Rush	2Pt Rec	Sfty	Points
NYG	O.Darkwa	0	1	0	0	0	0	0	0	0	0	0	0	0	6
NYG	J.Brown	0	0	0	0	0	0	0	0	1	1	0	0	0	4
MIN	M.Asiata	0	1	0	0	0	0	0	0	0	0	0	0	0	6
MIN	J.McKinnon	0	1	0	0	0	0	0	0	0	0	0	0	0	6
MIN	K.Rudolph	0	0	1	0	0	0	0	0	0	0	0	0	0	6
MIN	B.Walsh	0	0	0	0	0	0	0	0	1	3	0	0	0	6

Possession Detail	First Ha	alf	Second I	Half	Game		
	Visitor	Home	Visitor	Home	Visitor	Home	
Largest Lead	0	14	0	14	0	14	
Drives Leading	0	5	0	6	0	11	
Time of Possession Leading	0:00	9:43	0:00	21:33	0:00	31:16	
Largest Deficit	-14	0	-14	0	-14	0	
Drives Trailing	5	0	5	0	10	0	
Time of Possession Trailing	11:45	0:00	8:27	0:00	20:12	0:00	
Times Score Tied Up		0		0		0	
Lead Changes		1		0		1	

Playtime Percentage

Percent of playtime per player on offense, defense and special teams

Percent of playtime per player on offense, defense and special teams New York Giants Minnesota Vikings											
		Offense	Defense	Special	Teams			Offense	Defense	Special	Teams
E Flowers	Т	66 100%		2	7%	J Berger	С	74 100%		5	19%
B Hart	G	66 100%		2	7%	B Fusco	G	74 100%		5	19%
J Pugh	G	66 100%		2	7%	T Clemmings	Т	74 100%		5	19%
J Jerry	G	66 100%		2	7%	A Boone	G	74 100%			
V Cruz	WR	66 100%				S Bradford	QB	74 100%			
O Beckham	WR	66 100%				K Rudolph	TE	72 97%		5	19%
W Richburg	С	66 100%				S Diggs	WR	69 93%			
E Manning	QB	66 100%				J Sirles	Т	68 92%		5	19%
S Shepard	WR	62 94%				J McKinnon	RB	46 62%			
W Tye	TE	52 79%		2	7%	A Thielen	WR	39 53%		8	30%
B Rainey	RB	28 42%		17	63%	C Patterson	WR	36 49%		5	19%
O Darkwa	RB	23 35%				M Asiata	RB	29 39%		10	37%
P Perkins	RB	15 23%		13	48%	Z Line	FB	24 32%		11	41%
L Donnell	TE	9 14%		2	7%	C Johnson	WR	22 30%		3	11%
J Adams	TE	7 11%		9	33%	R Ellison	TE	16 22%		11	41%
D Harris	WR	1 2%		20	74%	M Pruitt	TE	13 18%		9	33%
T King	WR	1 2%				A Smith	T	6 8%		,	3370
L Collins	SS		74 100%	11	41%	Z Kerin	G	2 3%		5	19%
J Jenkins	СВ		74 100%	9	33%	L Treadwell	WR	2 3%		3	11%
J Pierre-Paul	DE		74 100%	5	19%	A Sendejo	SS	2 370	66 100%	11	41%
T Wade	СВ		72 97%	10	37%	E Kendricks	LB		66 100%	3	11%
O Vernon	DE		70 95%	5	19%	A Barr	LB		66 100%	3	11%
A Adams	SS		65 88%	10	37%	H Smith	FS		66 100%	2	7%
J Casillas	LB		60 81%	9	33%	C Munnerlyn	СВ		64 97%	2	7 70
J Hankins	DT		59 80%	6	22%	T Newman	СВ		56 85%	2	7%
K Robinson	LB		44 59%	14	52%	B Robison	DE		55 83%	2	7%
D Harrison	DT		44 59%	2	7%	E Griffen	DE		54 82%	3	11%
D Kennard	LB		40 54%	16	59%	X Rhodes	CB		45 68%	3	1170
K Sheppard	LB		39 53%	11	41%	T Johnson	DT			1	4%
L Hall	CB		38 51%	3	11%		DE				4%
J Bromley	DT		16 22%	1	4%	D Hunter				1	
R Okwara	DE		11 15%	14	52%	L Joseph	NT NT		38 58%	2	7%
O Odighizuwa	DE		11 15%	6	22%	S Stephen	NT CD		34 52%	8	30%
M Hughes	DT		10 14%	2	7%	T Waynes	CB		31 47%	9	33%
M Hunter	CB		9 12%	7	26%	J Trattou	DE		2 3%	15	56%
M Herzlich	LB		2 3%	27	100%	C Greenway	LB		2 3%	3	11%
K Wynn	DE		2 3%	8	30%	M Sherels	СВ			22	81%
B Goodson	LB			14	52%	A Cole	LB			19	70%
Z DeOssie	LS			8	30%	E Lamur	LB			19	70%
B Wing	Р			8	30%		FS			19	70%
B Jones	С			7	26%	E Robinson	LB -			16	59%
R Lewis	WR			7		J Locke	Р			11	41%
J Brown	K			5	19%	K McDermott	LS			11	41%
						B Walsh	K			10	37%
						M Alexander	СВ			8	30%

J Kearse SS 7 26%