SAN DIEGO CHARGERS (1-2) vs. NEW ORLEANS SAINTS (0-3)

Sunday, Oct. 2, 2016 - 1:25 p.m. PT

Qualcomm Stadium (70,000) - San Diego, California

2016 SCHEDULE & RESULTS

REGULAR SEASON

KLUC	LAN .	,LA.	3014			
Sun.	Sept.	11	at Kansas City	Arrowhead Stadium	L 27-33 (OT)	
Sun.	Sept.	18	JACKSONVILLE	Qualcomm Stadium	W 38-14	
Sun.	Sept.	25	at Indianapolis	Lucas Oil Stadium	L 22-26	
Sun.	Oct.	2	NEW ORLEANS	Qualcomm Stadium	1:25 p.m. FOX	
Sun.	Oct.	9	at Oakland	O.co Coliseum	*1:25 p.m. CBS	
Thur.	Oct.	13	DENVER	Qualcomm Stadium	^5:25 p.m. CBS	
Sun.	Oct.	23	at Atlanta	Georgia Dome	*1:05 p.m. FOX	
Sun.	Oct.	30	at Denver	Sports Authority Field	*1:05 p.m. CBS	
Sun.	Nov.	6	TENNESSEE	Qualcomm Stadium	*1:25 p.m. CBS	
Sun.	Nov.	13	MIAMI	Qualcomm Stadium	*1:05 p.m. CBS	
	BYE					
Sun.	Nov.	27	at Houston	NRG Stadium	*10:00 a.m. CBS	
Sun.	Dec.	4	TAMPA BAY	Qualcomm Stadium	*1:25 p.m. FOX	
Sun.	Dec.	11	at Carolina	Bank of America Stadium	*10:00 a.m. FOX	
Sun.	Dec.	18	OAKLAND	Qualcomm Stadium	*1:25 p.m. CBS	
Sat.	Dec.	24	at Cleveland	FirstEnergy Stadium	10:00 a.m. CBS	
Sun.	Jan.	1	KANSAS CITY	Qualcomm Stadium	*1:25 p.m. CBS	
^Sim	^Simulcast on NFL Network and Twitter					
*Subj	ject to	Flex	ible Scheduling			

TELEVISION AND RADIO COVERAGE

FOX SPORTS (FOX 5 in San Diego) — Chris Myers (play-by-play), Ronde Barber (analyst) and Jennifer Hale (reporter)



Sports USA Radio — (National) — Isaac Lowenkron (play-by-play) and Hank Bauer (analyst)





Spanish Radio — **Pulsar 107.3 FM (San Diego)** — **Jorge Villanueva** (play-by-play) and **Tony Alvarez** (analyst)

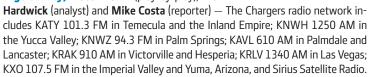


Rock 105.3 FM, XTRA Sports 1360 AM (San Diego) & KLAC 570 AM (Los Angeles & Orange County) — Josh Lewin (play-by-play), Nick

Home games in **BOLD CAPS**







Chargers.com — All Chargers radio broadcasts are streamed live on www.chargers.com. Broadcasts will begin two hours before kickoff and continue for 90 minutes after the game ends.



PRACTICE & MEDIA SCHEDULE

Wed. Sept. 28 Practice 12-1:30 p.m.

Network stations are subject to change.

Conf. Calls: Sean Payton 1:15 p.m. PT & Drew Brees 2:00 p.m. PT

Thurs. Sept. 29 Practice 11:05-12:30 p.m. Fri. Sept. 30 Practice 10:35-11:35 a.m.

The first 30 minutes approx. (stretch and individual) are open to local media. Head Coach **Mike McCoy** is available each day after practice and the locker room is open for 45 minutes. Quarterback **Philip Rivers** and 1-2 key players will be available at the podium on Wednesdays. It will be Rivers' only availability for the week.

FOR IMMEDIATE RELEASE

TUESDAY, SEPTEMBER 27, 2016

The San Diego Chargers will look to even their record to 2-2 and improve to 2-0 at home when they host former Chargers quarterback **Drew Brees** and the New Orleans Saints at Qualcomm Stadium on Sunday, Oct. 2. Kickoff is set for 1:25 p.m.

FOX Sports will televise the game, which will air in San Diego on Fox 5. **Chris Myers** (play-by-play) and former NFL cornerback **Ronde Barber** (analyst) will call the action from the broadcast booth, while **Jennifer Hale** reports from the field.



The Chargers fell to the Indianapolis Colts, 26-22, on a late touchdown last Sunday at Lucas Oil Stadium. New Orleans, meanwhile, comes to San Diego on a short week and looking for their first win of the year after losing to the Atlanta Falcons, 45-32, in a Monday Night game at the Superdome.

BOLTS OF THE 21st CENTURY

Since 2000, the Chargers have the 11th-best record in the NFL during the regular season (132-127) and the 12th-best record in the regular and postseasons combined (136-133). Over the last 15 seasons, the Chargers have won five division titles and been to the playoffs six times since the NFL realigned in 2002.

CHARGERS-SAINTS SERIES AT A GLANCE

Chargers 7, New Orleans 4 (.636)

1973	at San DiegoW	17-14	1997	at New Orleans W	20-6
1977	at New OrleansW	14-0	2000	at San Diego L	27-28
1979	at New OrleansW	35-0	2004	at San DiegoW	43-17
1988	at San Diego L	17-23	2008	at New Orleans*L	32-37
1991	at San DiegoW	24-21	2012	at New Orleans L	24-31
1994	at New OrleansW	36-22	*Game	played at London's Wemb	oley Stadium

Current Streak: Saints won last two

Chargers' record at home vs. the Saints: 3-2 Chargers' record on the road vs. the Saints: 4-1

Chargers record in neutral site games vs. the Saints: 0-1

Longest Chargers winning streak: Three games (1973-79 & 1991-97)

Longest Saints winning streak: Two games (2008-current)

Last time at Qualcomm Stadium: Chargers 43, Saints 17 (11/7/04)

First Meeting: at Chargers 17, Saints 14 (11/18/73)

Mike McCoy vs. New Orleans: 0-0

FAMILIAR FACES

Chargers tackle **Joe Barksdale** played at LSU. Guard **D.J. Fluker** was born in New Orleans. Safety **Dexter McCoil** was born in Metairie, Louisiana. He was a two-time 3A state champion in football at Lutcher (La.) High School.

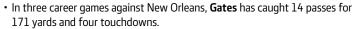
Defensive Coordinator **John Pagano** was a defensive assistant for the Saints from 1996-97. Pagano was also a graduate assistant at Louisiana Tech in 1994. Assistant Defensive Backs Coach **Chris Harris** played collegiately at Louisiana-Monroe. Offensive Line Coach **Jeff Davidson** finished his playing career with the Saints in 1994. Davidson immediately served as a volunteer assistant coach in New Orleans in 1995 and an offensive assistant in 1996. Director of Player Personnel **JoJo Wooden's** older brother, **Terry Wooden**, works as a college scout for the Saints. Senior Executive **Randy Mueller** spent two seasons (2000-01) as the general manager of the Saints. National Scout **Tom McConnaughey** signed with New Orleans as a wide receiver in 1981.

Saints quarterback **Drew Brees** was a second-round pick by the Chargers in 2001. Brees played five seasons in San Diego, 2001-05, leading the Bolts to an AFC West title and a 12-4 record in 2004.

Head Coach Sean Payton coached two stints at San Diego State, 1988-89 as quarterbacks coach and 1992-93 as running backs coach when one of his star pupils was All-America Marshall Faulk. Offensive Coordinator Pete Carmichael spent 2002-05 in San Diego as a quality control assistant and assistant wide receivers coach. Assistant Special Teams Coach Stan Kwan played baseball at San Diego State before serving as an offensive and special teams assistant with the Chargers from 1991-96. Wide Receivers Coach John Morton coached the same position at the University of San Diego in 1995 under former Chargers quarterback Jim Harbaugh. Defensive Assistant Marcus **Ungaro** played football and baseball at Southwestern College in Chula Vista.

PERFORMANCES OF NOTE VS. THE SAINTS

- Playing for St. Louis in 2013, **Kellen Clemens** tied his career high with two touchdown passes against the Saints.
- · Antonio Gates was named the Chargers Alumni Player of the Week in 2004 after catching three touchdown passes during a 43-17 win over the Saints.



- In a 2012 game against the Saints, defensive tackle Corey Liuget had a team-high three passes defensed and his first sack of the season Oct. 7.
- Playing for Atlanta in 2014, **Dwight Lowery** had a sack and forced fumble in a 30-14 win at New Orleans.
- Playing for Jacksonville in 2011, Lowery had a season-high 11 stops, including one for loss, and two passes defensed in a game against the Saints.
- In 2012, Philip Rivers passed for a season-high 354 yards against New Orleans.
- In two career games vs. the Saints, Rivers is 52 of 82 for 692 yards with five touchdowns and just two interceptions for a 100.4 rating.

HEAD COACHES

Mike McCoy is in his fourth season as head coach of the Chargers. He has won 24 games, including playoffs, in his first threeplus seasons with the team. He led the Chargers to the playoffs in his first season in 2013 as the Bolts went 9-7 and won four



straight and five of their last six to close out the regular season, including a thrilling season-ending overtime win against Kansas City that vaulted the Chargers into the postseason. During that stretch, the Chargers defeated Kansas City twice, and Denver and Oakland once each to finish 4-2 in the AFC West. McCoy then led the Chargers to a Wild Card Playoff win in Cincinnati for the franchise's first playoff victory since 2008. McCoy led the Chargers to a similar 9-7 mark in 2014.

Prior to joining the Chargers, McCoy was the offensive coordinator in Denver from 2010-12; the offensive coordinator and quarterbacks coach in 2009; the quarterbacks and passing game coordinator in Carolina from 2007-08; the guarterbacks coach in Carolina from 2002-06; the wide receivers coach in Carolina in 2001, and the offensive assistant and quarterbacks coach in Carolina in 2000.

Sean Payton has been the head coach of the New Orleans Saints since 2006. He has led New Orleans to five playoff appearances, three NFC South titles, two NFC Championship berths and a championship in Super Bowl XLIV title.

Payton earned unanimous NFL Coach of the Year honors in his first season in 2006 and received the same honors from several outlets in 2009. Considered one of the NFL's brightest offensive minds, the Saints have ranked among the league's top 10 offenses each season since his arrival, including finishing first in the NFL in 2014, 2011, 2009,

Payton 2008 and 2006, including an NFL-record 7,474 net yards in 2011.

Prior to becoming the head coach in New Orleans, Payton coached professionally with the Dallas Cowboys (2003-05), New York Giants (1999-2002) and Philadelphia Eagles (1997-98). He also coached collegiately at San Diego State (1988-89, 1992-93), Indiana State (1990-91), Miami (Ohio) (1994-95) and Illinois (1996).

Payton is a native of San Mateo, Calif.

POSTGAME NOTES FROM WEEK 3 AT INDIANAPOLIS

- Casey Hayward notched his third interception in the Chargers' last two games. It's the most by a Chargers defender in a two game stretch since Eric Weddle had three in two games against the New York Jets and Kansas City in 2011. Hayward had two in Week 2 against Jacksonville and one in Indianapolis.
- Melvin Gordon scored his fourth rushing touchdown in the Bolts' first three games. It's the most by a Chargers' back in Weeks 1-3 of the season since LaDainian Tomlinson had six in the first three games of the 2005 season.
- Caraun Reid returned a fumble 61 yards for a touchdown in the second guarter. It's now the eighth-longest fumble return in franchise history.
- The Chargers scored a touchdown on their opening drive of the second half for the second week in a row.

WHAT TO WATCH FOR VS. NEW ORLEANS

- Philip Rivers has not thrown an interception in the Chargers' first three games. It's the first time since Stan Humphries in 1994 that a Chargers quarterback has played the first thee games without an interception. Rivers has already tied Humphries' team mark for pass attempts to open a season without an interception (99). Humphries did it in '94. No quarterback in team history has ever gone the first four games of the season without a pick.
- Travis Benjamin has a catch of at least 43 yards in each of the Chargers' last two games. Should he log another Sunday against New Orleans, he'd become the first Chargers player since **Bobby Duckworth** in 1984 with a catch of 43 yards or longer in three consecutive games.
- Chargers defenders have recorded interceptions in each of the first three games. Jason Verrett had one in the 2016 season opener in Kansas City, Casey Hayward had two in Week 2 against Jacksonville and a third in Week 3 at Indianpolis. Should the Bolts intercept **Drew Brees** on Sunday, it will mark the first time since 2002 that San Diego's defense has collected interceptions in each of its first four games of a season.
- San Diego's defense has held its first three opponents to less than 93 yards rushing. Kansas City had 83 in Week 1, Jacksonville 69 in Week 2 and Indianapolis in Week 3. The Chargers rank sixth in the NFL in rushing defense. If the Bolts hold the Saints to less than 93 yards on the ground it would mark the first time since 2006 that the Bolts held their first four opponents to less than 93 yards on the ground.

LINKS TO FEATURE CLIPS

- Attaochu, Jerry "Jerry Attaochu Working to 'Break the Sickle Cycle" Hayley Elwood, Chargers.com, 8/3/16 (http://www.chargers.com/news/2016/08/03/jerry-attaochu-working-break-sickle-cycle)
- Barksdale, Joe "Joe Barksdale invites fans to jam with him on stage" Hayley Elwood, Chargers.com, 8/6/16 (http://www.chargers.com/news/2016/09/06/joe-barksdale-invites-fans-jam-him-stage)
- Benjamin, Travis "Born from the dirt: Travis Benjamin on growing up in Muck City" – Eric Williams, ESPN.com, 6/1/16 (http://espn.go.com/blog/san-diego-chargers/post/_/id/16365/born-from-the-dirt-travis-benjamin-on-growing-up-in-muck-city)
- Brown, Jatavis "Rookie living dream for brother" Michael Gehlken, San Diego Union-Tribune, 5/13/16 (http://www.sandiegouniontribune.com/news/2016/may/12/chargers-jatavis-brown-dimarques-brother)
- Burwell, Tyreek "As NFL Draft approaches, Chargers' Tyreek Burwell a reminder there are many paths to the League" Ebenezer Samuel, New York Daily News, 4/27/16 (http://www.nydailynews.com/sports/football/nfl-draftnears-chargers-burwell-shows-players-article-1.2615734)
- Emanuel, Kyle "Staying healthy a focus for Chargers edge rusher Kyle Emanuel" Eric Williams, ESPN.com, 2/23/16 (http://espn.go.com/blog/san-diego-chargers/post/_/id/15177/staying-healthy-a-focus-for-chargers-edge-rusher-kyle-emanuel)
- Flowers, Brandon "Brandon Flowers in shape, seizes fresh start" Michael Gehlken, San Diego Union-Tribune, 5/22/16 (http://www.sandiegouniontribune.com/news/2016/may/22/chargers-brandon-flowers-cornerback/)
- Gates, Antonio "Antonio Gates remains a Chargers constant" Jim Alexander, Press-Enterprise, 7/27/16 (http://www.pe.com/articles/qualcomm-809245-diego-antonio.html)
- Gordon, Melvin "In Melvin Gordon, Adrian Peterson has found a challenger and a protégé" – Ben Goessling, ESPN.com, 7/25/16 (http://espn.go.com/ blog/minnesota-vikings/post/_/id/19468/in-melvin-gordon-adrian-petersonhas-found-a-challenger-and-a-protege)
- Hayward, Casey "Chargers' Hayward gets down to business" Jay Paris, The Telegraph, 8/20/16 (http://www.macon.com/sports/nfl/article96910477. html)
- Henry, Hunter "For Henry, ribbing comes with respect" Michael Gehlken, San Diego Union-Tribune, 8/18/16 (http://www.sandiegouniontribune.com/ news/2016/aug/18/tp-for-henry-ribbing-comes-with-respect-rookie/)
- Kaser, Drew "Kaser has made Chargers, but pressure has just begun" Jim Alexander, Press-Enterprise, 8/11/16 (http://www.pe.com/articles/kaser-810359-chargers-san.html)
- Liuget, Corey "Corey Liuget set on sacking heart disease for son" Hayley Elwood, Chargers.com, 9/14/16 (http://www.chargers.com/news/2016/09/14/ corey-liuget-set-sacking-heart-disease-son)
- Liuget, Corey "Corey Liuget earns priceless reward" Kevin Acee, San Diego Union-Tribune, 5/16/16 (https://www.sandiegouniontribune.com/news/2016/may/16/liuget-earns-priceless-reward/)
- Liuget, Corey "After five offseasons of study, San Diego Chargers DE Corey Liuget will earn his sociology degree in May" – Jim Gehman, Player Engagement Insider, 2/22/16 (http://www.nflplayerengagement.com/life/articles/corey-liuget/)
- McCoil, Dexter "Versatile Dexter McCoil fills hybrid safety role for Chargers" Eric Williams, ESPN.com, 5/19/16 (http://espn.go.com/blog/nflnation/post//id/204311/versatile-dexter-mccoil-fills-hybrid-safety-role-for-chargers)
- McCoil, Dexter "Dexter McCoil stands out at offseason program" Ricky Henne, Chargers.com, April 25, 2016 (http://www.chargers.com/news/2016/04/25/dexter-mccoil-stands-out-offseason-program)
- McGrath, Sean "TE Sean McGrath brings rugged, old-school approach to Chargers" – Eric Williams, ESPN.com (http://www.espn.com/blog/san-diegochargers/post/_lid/17359/te-sean-mcgrath-brings-rugged-old-school-approach-to-chargers)

- Perry, Joshua "Why Joshua Perry's brother provides endless inspiration" – Hayley Elwood, Chargers.com, 6/20/16 (http://www.chargers.com/ news/2016/06/20/why-joshua-perrys-younger-brother-provides-endless-inspiration)
- Phillips, Adrian "Chargers Phillips works his way into larger role" Michael Gehlken, San Diego Union-Tribune, 8/8/16 (http://www.sandiegouniontribune.com/news/2016/aug/08/chargers-adrian-phillips-eric-weddle/)
- Philon, Darius "A rare infection changed everything for Bolts' Philon" Michael Gehlken, San Diego Union-Tribune, 8/11/16 (http://www.sandiegouniontribune.com/news/2016/aug/11/tp-a-rare-infection-changed-everything-for-bolts/)
- Rivers, Philip "Rivers aims for more, which may require less" Kevin Acee, San Diego Union-Tribune, 9/10/16 (http://www.sandiegouniontribune. com/sports/chargers/sdut-philip-rivers-aims-for-more-which-nay-requires-2016sep10-story.html)
- Rivers, Philip "Raising Rivers" Ricky Henne, Chargers.com, 9/10/16 (http://www.chargers.com/news/rivers)
- Rivers, Philip "Happy memories, return for Philip Rivers at NC State" Joe Giglio, Raleigh News & Observer, April 8, 2016 (http://www.newsobserver.com/sports/college/acc/nc-state/state-now/article70825417.html)
- Slauson, Matt "Chargers center Slauson finds strength in his stutter" Derek Togerson, nbcsandiego.com, 8/8/16 (http://www.nbcsandiego.com/news/sports/Chargers-Center-Matt-Slauson-Finds-Strength-in-his-Stutter-389517771.html)
- Slauson, Matt "Chargers offensive line all lined up" Michael Gehlken, San Diego Union-Tribune, 5/25/16 (http://www.sandiegouniontribune.com/ news/2016/may/25/tp-chargers-offensive-line-all-lined-up-additio/)
- Verrett, Jason Jason Verrett bringing "Feeva" to the fans" Hayley Elwood, Chargers.com, 9/5/16 (http://www.chargers.com/news/2016/09/05/jason-verrett-bringing-feeva-fans)
- Verrett, Jason "Chargers Jason Verrett energized by Pro Bowl, ready for leadership role" – Eric Williams, ESPN.com, 2/8/16 (http://espn.go.com/blog/san-diego-chargers/post//id/15139/chargers-jason-verrett-energized-by-pro-bowl-appearance-ready-for-leadership-role)
- Wiggins, Kenny "Chargers Wiggins hopes sixth time the charm" Michael Gehlken, San Diego Union-Tribune, 9/3/16 (http://www.sandiegouniontribune.com/sports/chargers/sdut-chargers-kenny-wiggins-nfl-roster-2016sep02-stony.html)
- Wiggins, Kenny "Kenny Wiggins set to unveil Gafton at SMC" Matt Burkholder, GoBulldogs.com, 2/22/16 (http://www.gobulldogs.com/sports/m-baskbl/spec-rel/022216aab.html)
- Williams, Tyrell "What'll Tyrell Williams do for an encore?" Jim Alexander, Press-Enterprise, 8/4/16 (http://www.pe.com/articles/most-809831-williams-spent.html)
- Williams, Tyrell "Emotional Springboard" Michael Gehlken, San Diego Union-Tribune, 6/27/16 (http://www.sandiegouniontribune.com/news/2016/jun/27/tp-emotional-springboard-williams-showing-in/)

THE PHILIP RIVERS FILE

Philip Rivers began the 2016 season ranked second in franchise history and 14th in NFL history with 41,447 career passing yards. **Dan Fouts** (43,040) is the franchise's all-time leader. Here's a look at where Rivers currently stands on the NFL's all-time list.



Rivers

NFL ALL-TIME PASSING YARDS

Peyton Manning	71,940
Brett Favre	71,838
Drew Brees	61,965
Dan Marino	61,361
Tom Brady	58,028
-	
Warren Moon	
Fran Tarkenton	47,003
Vinny Testaverde	46,233
Drew Bledsoe	
Ben Roethlisberger	43,811
Dan Fouts	
	•
	Brett Favre

 Rivers finished the 2015 season with 4,792 passing yards, second-most in the NFL and the second-most in a season in franchise history. Rivers fell just 10 yards shy of matching Dan Fouts' 1981 franchise record of 4,802 yards. Rivers holds eight of the top 10 single-season passing yardage marks in franchise history.

SINGLE-SEASON PASSING YARDS

1.	Dan Fouts, 1981	4,802
2.	Philip Rivers, 2015	4,792
3.	Dan Fouts, 1980	4,715
4.	Philip Rivers, 2010	4,710
5.	Philip Rivers, 2011	4,624
6.	Philip Rivers, 2013	4,478
7.	Philip Rivers, 2014	4,286
8.	Philip Rivers, 2009	4,254
9.	Dan Fouts, 1979	4,082
10.	Philip Rivers, 2008	4,009

• Rivers surpassed 4,500 passing yards for the season for the third time in his career in 2015. They are the most in team history and tied for the fourthmost in NFL history. Meanwhile, Rivers' tally of career 4,000-yard seasons is at seven, a total that ranks fourth in NFL history

MOST NFL 4,500-YARD SEASONS (PASSING)

1.	Drew Brees7
2.	Peyton Manning6
3.	Tom Brady4
4.	Philip Rivers, Matt Ryan, Matthew Stafford 3

MOST NFL 4,000-YARD SEASONS (PASSING)

4.	Philip Rivers	7
3.	Tom Brady	8
2.	Drew Brees	10
1.	Peyton Manning	14

 In reaching 4,792 yards in 2015, Rivers went over 3,000 yards for his 10thconsecutive season. It's the fifth-longest streak in NFL history.

MOST CONSECUTIVE 3,000-YARD SEASONS (PASSING)

5	Philin Rivers (2006-15)	10
4.	Eli Manning (2005-15)	. 11
3.	Drew Brees (2004-15)	. 12
2.	Peyton Manning (1998-10)	. 13
1.	Brett Favre (1992-09)	. 18

• **Rivers** finished the 2015 season with 29 touchdown passes, leaving him one shy of a fifth-career 30-touchdown season. Rivers is tied with **Dan Marino** and **Tony Romo** for the fifth-most 30-touchdown seasons in NFL history (four).

MOST NFL 30-TOUCHDOWN SEASONS (PASSING)

1.	Brett Favre, Peyton Manning	9
2.	Drew Brees	8
3.	Tom Brady	6
4.	Aaron Rodgers	5
5.	Philip Rivers, Dan Marino, Tony Romo	4

• **Rivers'** 29 touchdown passes in 2015 marked his eighth-straight 25-TD season. He became one of only three quarterbacks in NFL history with at least eight-straight 25-touchdown seasons.

MOST CONSECUTIVE 25-TOUCHDOWN SEASONS (PASSING)

3.	Philip Rivers (2008-15)	.8
2.	Drew Brees (2006-15)	10
1.	Peyton Manning (1998-2010)	

Rivers set new franchise marks and led the NFL in both completions (437) and attempts (661) in 2015. His 661 attempts in 2015 were sixth-most for a season in NFL history. Rivers owns six of the 10 highest pass completion and pass attempt seasons in franchise history.

CHARGERS SINGLE-SEASON PASS COMPLETIONS

1.	Philip Rivers, 2015	437
2.	Philip Rivers, 2014	379
3.	Philip Rivers, 2013	378
4.	Philip Rivers, 2011	366
5.	Dan Fouts, 1981	360
6.	Philip Rivers, 2010	357
7.	Dan Fouts, 1980	348
8.	Philip Rivers, 2012	338
9.	Dan Fouts, 1979	332
10.	Drew Brees, 2005	323

CHARGERS SINGLE-SEASON PASS ATTEMPTS

1.	Prillip Rivers, 2015	
2.	Dan Fouts, 1981	609
3.	Dan Fouts, 1980	589
4.	Philip Rivers, 2011	582
5.	Philip Rivers, 2014	570
6.	Philip Rivers, 2013	544
7.	Philip Rivers, 2010	541
8.	Dan Fouts, 1979	530
9.	Philip Rivers, 2012	527
10.	Drew Brees, 2002	526

• **Rivers** also owns the highest career completion total (3,504) in franchise history and the second-highest career attempts total.

CHARGERS CAREER PASS ATTEMPTS

1.	Dan Fouts, 1973-87	5,604
2.	Philip Rivers, 2004-15	5,438

• **Rivers** is the franchise's all-time leader for touchdown passes (286) and he ranks 11th on the NFL's all-time touchdowns list. The 10th spot is held by a former quarterback who spent the last season of his NFL career in San Diego in 1973 – the legendary **Johnny Unitas**.

MOST NFL TOUCHDOWN PASSES (CAREER)

1.	Peyton Manning	539
2.	Brett Favre	508
3.	Drew Brees	436
4.	Tom Brady	428
5.	Dan Marino	420
6.	Fran Tarkenton	342
7.	John Elway	300
8.	Eli Manning	298
9.	Warren Moon	291
10.	Johnny Unitas	290
11.	Philip Rivers	286

• **Rivers** set a franchise record with 34 touchdown passes in 2008. It's no surprise that he owns seven of the top 12 touchdown passing seasons in franchise history.

CHARGERS SINGLE-SEASON TOUCHDOWN PASSES

1.	Philip Rivers, 2008	.34
2.	Dan Fouts, 1981	. 33
3.	Philip Rivers, 2013	.32
4.	Philip Rivers, 2014	.31
5.	Philip Rivers, 2010	.30
	Dan Fouts, 1980	30
7.	Philip Rivers, 2015	.29
8.	Philip Rivers, 2009	.28
9.	Philip Rivers, 2011	.27
	Drew Brees, 2004	27
	Dan Fouts, 1985	27
	John Hadl, 1968	27

• In 2015, **Rivers** tied **Dan Fouts'** (1980) club mark with eight 300-yard passing games. For Rivers, it included a team-record five straight 300-yard games and a team-record 503 yards last October at Green Bay. Rivers currently has 46 career 300-yard games and he needs six more to overtake Fouts for the franchise's all-time lead.

CHARGERS CAREER 300-YARD PASSING GAMES

2.	Philip Rivers	.46
1.	Dan Fouts	51

• Rivers is the Chargers' all-time leader with eight career 400-yard passing games and he's tied for fourth in NFL annals.

NFL CAREER 400-YARD PASSING GAMES

1.	Peyton Manning, Drew Brees14	ł
2.	Dan Marino13	3
4.	Philip Rivers, Ben Roethlisberger	
	Carson Palmer13	3

MORE ON PHILIP RIVERS

- **Rivers** has started a franchise-record 163 consecutive regular-season games. It's the NFL's second-longest active streak behind **Eli Manning's** 186.
- Rivers has 93 regular-season wins, most by a starting QB in franchise history. He's 93-70 (.571) for his career as a starter.
- **Rivers** has posted a passer rating of 120 or higher 40 times during his career. The Chargers are 36-4 (.900) in those games. He has also posted a rating of 130.0 or higher 22 times and the Chargers are 22-0 in those games.
- **Rivers** is 36-25 (.590) as a starter in regular-season AFC West games. In 61 division games, he's completed 1,236 of 1,961 (63.0 pct.) for 14,946 yards with 93 touchdowns and 55 interceptions for a 90.5 passer rating.
- **Rivers** is one of the NFL's top late-season quarterbacks. Since taking over as the Bolts' starting quarterback in 2006, he has guided the Chargers to a record of 35-13 (.729) in regular-season games played in December and January.
- **Rivers** is not only great in December and January, but in the second half of the season overall. Throughout his career, Rivers is 56-32 (.636) as a starter in games played after Nov. 1 and his 94.0 career passer rating in Games 9-16 of the regular season ranks ninth all-time.
- Rivers is a seven-time AFC Offensive Player of the Week. His seven AFC POW awards rank second in team history to LaDainian Tomlinson's 10.
- Rivers is an 11-time FedEx Air NFL Player of the Week during his career.

THE ANTONIO GATES FILE

• Antonio Gates is the Chargers' all-time leader in receptions (850), receiving yards (10,679) and touchdown catches (105). All-time among tight ends, Gates, ranks third in catches and yards, and second in touchdown catches. Gates also ranks seventh all-time among all players in touchdown catches. His 105 touchdown catches since he came into the NFL in 2003 are the most in the NFL over the last 13-plus years (2003-current).



1. 2. 3.	NFL ALL-TIME RECEPTIONS (TIGHT ENDS) Tony Gonzalez 1,325 Jason Witten 1,034 Antonio Gates 850
1	NFL ALL-TIME RECEIVING YARDS (TIGHT ENDS) Tony Gonzalez
2	Jason Witten11.357
3.	Antonio Gates
э.	Alitolio dates10,079
	NEL ALL TIME RECEIVING TOUGHROWNS (TIGHT ENDS)
	NFL ALL-TIME RECEIVING TOUCHDOWNS (TIGHT ENDS)
1.	Tony Gonzalez111
1. 2.	
	Tony Gonzalez111
	Tony Gonzalez111
	Tony Gonzalez
2.	Tony Gonzalez
2.	Tony Gonzalez
1. 2.	Tony Gonzalez
1. 2. 3.	Tony Gonzalez

Philip Rivers and Gates have connected on 78 touchdowns during their careers, most in NFL history for a quarterback-tight end tandem. Gates has actually caught 80 touchdown passes since Rivers became the team's starting quarterback in 2006, but two of the touchdown passes were thrown by LaDainian Tomlinson on halfback-option plays (Nov. 26, 2006 vs. Oakland and Sept. 9, 2007 vs. Chicago).

ALL-TIME TOUCHDOWNS BY QB-TE DUO

1.	Philip Rivers to Antonio Gates	78
2.	Tom Brady to Rob Gronkowski	64
3.	Drew Brees to Jimmy Graham	51

6.

• **Gates** has 21-career multi-touchdown games, most by a tight end in NFL history.

MOST MULTI-TOUCHDOWN GAMES (TIGHT ENDS)

1.	Antonio Gates	21
2.	Tony Gonzalez	18
3.	Rob Gronkowski	14

• Gates caught his first touchdown pass of the season in Week 2 vs. Jacksonville. When he did, he tied Andre Johnson and Anquan Boldin for the longest active season streak with at least one touchdown (14 seasons). It's the second-longest streak among tight ends all time. Tony Gonzalez (17 seasons) holds the all-time record.

NOTEWORTHY PERFORMANCES - OFFENSE & SPECIAL TEAMS

QUARTERBACKS

Philip Rivers – FedEx Air NFL Player of Week after tying career high with four TD passes in 38-14 win over Jackson-ville Sept. 18...completed 12 of 15 with two touchdowns in first half to help Bolts to 21-0 lead...two longest TD passes covered 44 and 45 yards...first game since Sept. 14, 2008 with two TD passes longer than 44 yards...late in game, 10-yard scramble on 3rd-and-5 sustained drive that ended with 45-yard TD pass to Travis Benjamin.

· Kellen Clemens -

RUNNING BACKS

- Melvin Gordon Scored first two NFL touchdowns (one and five yards) in Sept. 11 season opener at Kansas City...became first Chargers running back since Gene Foster (1965) to score two rushing touchdowns in first half on kickoff weekend...first NFL 100-yard rushing game (102 yards) and touchdown in 38-14 win Sept. 18 vs. Jacksonville...scored game's first touchdown (three yards)...helped contribute to score with seven-yard run on 3rd-and-2 and 21-yard run later during drive...one-yard touchdown run for 19-13 lead in third quarter Sept. 25 at Indianapolis
- Kenneth Farrow Logged first NFL carries in 38-14 win over Jacksonville Sept. 18.
- **Dexter McCluster** Chargers debut Sept. 25 at Indianapolis and helped set up third quarter TD for 19-13 lead with six-yard catch to Colts' one on 3rd-and-4 play.
- Derek Watt First NFL start and helped Bolts rush for 150 yards in 38-14 win over Jacksonville Sept. 18.
- Danny Woodhead Four-yard touchdown catch in second quarter for 21-3 lead at Kansas City Sept. 11...Sept. 18 vs. Jacksonville, helped set up first touchdown of game with 23-yard run to Jaguars' three...later left game with knee injury and did not return...placed on "Reserve-Injured" Sept. 19.

WIDE RECEIVERS

- Travis Benjamin First 100-yard game of season (115) and two touch-downs (6 and 45 yards) in 38-14 win over Jacksonville Sept. 18...first gave Chargers 14-0 lead and second 35-0 lead...went over 100 yards on 45-yard scoring catch...43-yard catch in second quarter set up TD that gave Bolts 21-0 lead.
- Dontrelle Inman –
- Tyrell Williams Two long catches on scoring drives Sept. 11 at Kansas City...33-yard catch on 3rd-and-6 during first touchdown drive of game and later 38-yard catch on 3rd-and-2 during second-half field goal drive...44-yard touchdown catch on 3rd-and-12 for 28-0 lead during 38-14 win over Jacksonville Sept. 18...earlier in game, helped Chargers take 14-0 lead by converting 3rd-and-7 with 12-yard catch to Jags' six and late in contest, helped Bolts extend lead to 38-7 with five-yarder on 3rd-and-3 during FG drive...helped set up third quarter touchdown for 19-13 lead Sept. 25 at Indianapolis with 22-yard catch followed later in drive with 19-yarder to Colts' 13 on 3rd-and-2 play...made first NFL start vs. Colts.
- · Griff Whalen –
- **Keenan Allen** Injured right knee late second quarter Sept. 11 vs. Kansas City and did not return...led team with six catches for 63 yards prior to injury...diagnosed with torn ACL and placed on "Reserve-Injured" Sept. 12.

TIGHT ENDS

- **Antonio Gates** Caught 105th career touchdown pass for 21-0 lead in 38-14 win over Jacksonville Sept. 18...inactive (hamstring) Sept. 25 at Indianapolis.
- · Sean McGrath –

- **Hunter Henry** NFL debut and first NFL catch for 20 yards Sept. 11 at Kansas City...first NFL start Sept. 18 vs. Jacksonville.
- · Asante Cleveland —

OFFENSIVE LINE

- **King Dunlap** Starting left tackle helped Chargers rush for 150-plus yards in Weeks 1 (155 at Kansas City) and 2 (150 yards vs. Jacksonville)...marked team's first back-to-back 150-yard games since 2007 and first back-to-back 150-yard games to open season since 2006...inactive (illness) Sept. 25 at Indianapolis.
- Orlando Franklin Starting left guard helped Chargers rush for 150-plus yards in Weeks 1 (155 at Kansas City) and 2 (150 yards vs. Jacksonville)... marked team's first back-to-back 150-yard games since 2007 and first back-to-back 150-yard games to open season since 2006.
- Matt Slauson Starting center helped Chargers rush for 150-plus yards in Weeks 1 (155 at Kansas City) and 2 (150 yards vs. Jacksonville)...marked team's first back-to-back 150-yard games since 2007 and first back-toback 150-yard games to open season since 2006.
- **D.J. Fluker** Starting right guard helped Chargers rush for 150-plus yards in Weeks 1 (155 at Kansas City) and 2 (150 yards vs. Jacksonville)...marked team's first back-to-back 150-yard games since 2007 and first back-to-back 150-yard games to open season since 2006.
- **Joe Barksdale** –Starting right tackle helped Chargers rush for 150-plus yards in Weeks 1 (155 at Kansas City) and 2 (150 yards vs. Jacksonville)... marked team's first back-to-back 150-yard games since 2007 and first back-to-back 150-yard games to open season since 2006.
- · Tyreek Burwell -
- · Kenny Wiggins -
- · Max Tuerk -
- Spencer Pulley NFL debut Sept. 11 at Kansas City...saw offensive line action at both left and right guard.
- Chris Hairston Started at left tackle for King Dunlap Sept. 25 at Indianapolis.

SPECIALISTS

- Josh Lambo All seven kickoffs went for touchbacks Sept. 11 at Kansas City.
- Drew Kaser –
- · Mike Windt -

NOTEWORTHY PERFORMANCES - DEFENSE

DEFENSIVE LINE

- Corey Liuget Paced defensive line with five tackles, including two for loss, and had team-high five pressures Sept. 11 at Kansas City.
- Brandon Mebane Sept. 11 at Kansas City, forced third-quarter punt with 10-yard sack on 3rd-and-4 play....added three pressures and two QB hits vs. Chiefs.
- Darius Philon First NFL start Sept. 18 vs. Jacksonville
- Tenny Palepoi Led defensive line with four pressures Sept. 25 at Indianapolis.
- · Ryan Carrethers -
- Caraun Reid Nine-yard sack on first down helped contribute to second quarter three-and-out Sept. 11 at Kansas City...added three pressures and two QB hits vs. Chiefs...game-tying 61-yard fumble return for touchdown late in second quarter Sept. 25 at Indianapolis...eighth-longest fumble return in franchise history.
- Joey Bosa Did not see action Week 1 while on roster-exempt list...inactive Weeks 2-3.

INSIDE LINEBACKERS

- Manti Te'o Paced team with 14 tackles, including two for loss, Sept. 11 at Kansas City...injured Achilles in first quarter Sept. 25 at Indianapolis and did not return.
- **Denzel Perryman** Second-quarter three-yard sack vs. Andrew Luck on 3rd-and-1 to force field goal try Sept. 25 at Indianapolis...paced squad with 10 tackles vs. Colts.
- Jatavis Brown Took over for injured Te'o Sept. 25 at Indianapolis...late second-quarter 11-yard sack and forced fumble vs. Andrew Luck was recovered by Caraun Reid and returned 61 yards for touchdown to tie game 13-13...was Brown's first NFL sack and forced fumble...later in game added tackle for loss and paced squad with two passes defensed.
- · Nick Dzubnar -
- · Joshua Perry -

OUTSIDE LINEBACKERS

- Melvin Ingram Two sacks in 38-14 win vs. Jacksonville Sept. 18, including sack-fumble that was recovered by Corey Liuget...team-high six pressures Sept. 25 at Indianapolis.
- **Kyle Emanuel** Late second-quarter forced fumble Sept. 25 at Indianapolis after big hit on Frank Gore.
- **Jerry Attaochu** Fourteen-yard sack on 3rd-and-14 capped three-and-out Sept. 11 at Kansas City...also tallied three pressures vs. Chiefs.
- · Tourek Williams –

CORNERBACKS

- Jason Verrett Highlight-reel one-handed interception on pass intended for Jeremy Maclin early in fourth quarter Sept. 11 at Kansas City...was second-consecutive game vs. Chiefs with INT off Alex Smith.
- Brandon Flowers Team Captain Week 1 at Kansas City...paced secondary with eight tackles, including two for loss...left Indianapolis game Sept. 25 with late fourth-quarter concussion.
- Casey Hayward Team-high two passes defensed Sept. 11 at Kansas City...
 two interceptions in 38-14 win over Jacksonville Sept. 18...on first, tipped
 ball in air to self and caught it while laying on ground...Bolts converted that
 pick into touchdown for 14-0 lead...early second quarter interception and
 21-yard return to set up field goal Sept. 25 at Indianapolis.
- Craig Mager –
- · Pierre Desir –

SAFETIES

- Jahleel Addae Injured shoulder late in 38-14 win over Jacksonville Sept. 18...inactive (shoulder) Sept. 25 at Indianapolis.
- · Dwight Lowery -
- Adrian Phillips Pressure and quarterback hit on same play Sept. 25 at Indianapolis when Jatavis Brown sacked Andrew Luck and forced fumble that was returned 61 yards by Caraun Reid for touchdown to tie game, 13-13.
- Darrell Stuckey –
- · Dexter McCoil -

WEEK 1 RECAP — KANSAS CITY 33, CHARGERS 27 (OT)

The Chargers opened their 2016 season in Kansas City's Arrowhead Stadium where they dropped a heartbreaker in overtime, 33-27. The Chiefs overcame a 21-point third-quarter deficit, outscoring the Bolts 30-3 in the final quarter and a half plus overtime.

Kansas City opened the game with a 47-yard field goal before the Chargers scored touchdowns on three straight possessions. **Melvin Gordon** scored the first two touchdowns of his NFL career on runs of one and five yards before **Danny Woodhead** caught a four-yard touchdown pass from **Philip Rivers**. On San Diego's next series, **Keenan Allen** went down with a knee injury. He did not return to the game.

At halftime, the Chargers had outgained the Chiefs 219 to 105, they went six of seven (86%) on third down compared to one of six (17%) for the Chiefs, and the Bolts had 16 first downs to Kansas City's six.

With just over six minutes left in the third quarter, the Chargers extended their lead to 24-3. Kansas City scored a touchdown to climb within 14 (24-10) but the Chargers tacked on another field goal to go back up by 17 (27-10). Two series later, the Chargers missed a 54-yard field goal and it seemed to inject new life into the Chiefs, who went on to score on their next four possessions. **Spencer Ware** tied the game (27-27) on a five-yard touchdown run with 1:03 left in the fourth quarter. The Chargers had the ball last in regulation but they were unable to score and the game went into overtime.

Kansas City won the coin toss and took the football to start the extra period. They drove 10 plays in 70 yards with quarterback **Alex Smith** scoring the game winner on a two-yard run 5:07 into overtime.

Scoring Plays									
HOME:	Kansas City Chiefs	3		0	7	17	6	33	
VISITOR:	San Diego Chargers	7		14	3	3	0	27	

			550gy5		
Team	Qtr	Time	Play Description (Extra Point) (Drive Info)	Visitor	Home
Chiefs	1	11:51	C.Santos 47 yd. Field Goal (7-46, 3:09)	0	3
Chargers	1	8:27	M.Gordon 1 yd. run (J.Lambo kick) (6-75, 3:24)	7	3
Chargers	2	14:06	M.Gordon 6 yd. run (J.Lambo kick) (13-80, 6:51)	14	3
Chargers	2	7:54	D.Woodhead 4 yd. pass from P.Rivers (J.Lambo kick) (6-38, 3:32)	21	3
Chargers	3	6:02	J.Lambo 29 yd. Field Goal (9-34, 4:00)	24	3
Chiefs	3	2:47	T.Hill 9 yd. pass from A.Smith (C.Santos kick) (7-75, 3:15)	24	10
Chargers	4	13:24	J.Lambo 28 yd. Field Goal (9-65, 4:23)	27	10
Chiefs	4	9:18	J.Maclin 19 yd. pass from A.Smith (C.Santos kick) (7-56, 2:02)	27	17
Chiefs	4	3:09	C.Santos 33 yd. Field Goal (12-62, 3:40)	27	20
Chiefs	4	1:03	S.Ware 5 yd. run (C.Santos kick) (4-42, 0:46)	27	27
Chiefs	5	9:53	A.Smith 2 yd. run (10-70, 5:07) (10-70, 5:07)	27	33
Paid Attendance	: 73,23	8		Tir	ne: 3:34
	Chiefs Chargers Chargers Chargers Chargers Chiefs Chiefs Chiefs Chiefs Chiefs Chiefs Chiefs	Chiefs 1 Chargers 1 Chargers 2 Chargers 2 Chargers 3 Chiefs 3 Chargers 4 Chiefs 4 Chiefs 4 Chiefs 4 Chiefs 5	Chiefs 1 11:51 Chargers 1 8:27 Chargers 2 14:06 Chargers 2 7:54 Chargers 3 6:02 Chiefs 3 2:47 Chargers 4 13:24 Chiefs 4 9:18 Chiefs 4 3:09 Chiefs 4 1:03	Team Qtr Time Play Description (Extra Point) (Drive Info) Chiefs 1 11:51 C.Santos 47 yd. Field Goal (7-46, 3:09) Chargers 1 8:27 M.Gordon 1 yd. run (J.Lambo kick) (6-75, 3:24) Chargers 2 14:06 M.Gordon 6 yd. run (J.Lambo kick) (13-80, 6:51) Chargers 2 7:54 D.Woodhead 4 yd. pass from P.Rivers (J.Lambo kick) (6-38, 3:32) Chargers 3 6:02 J.Lambo 29 yd. Field Goal (9-34, 4:00) Chiefs 3 2:47 T.Hill 9 yd. pass from A.Smith (C.Santos kick) (7-75, 3:15) Chargers 4 13:24 J.Lambo 28 yd. Field Goal (9-65, 4:23) Chiefs 4 9:18 J.Maclin 19 yd. pass from A.Smith (C.Santos kick) (7-56, 2:02) Chiefs 4 3:09 C.Santos 33 yd. Field Goal (12-62, 3:40) Chiefs 4 1:03 S.Ware 5 yd. run (C.Santos kick) (4-42, 0:46) Chiefs 5 9:53 A.Smith 2 yd. run (10-70, 5:07) (10-70, 5:07)	Team Qtr Time Play Description (Extra Point) (Drive Info) Visitor Chiefs 1 11:51 C.Santos 47 yd. Field Goal (7-46, 3:09) 0 Chargers 1 8:27 M.Gordon 1 yd. run (J.Lambo kick) (6-75, 3:24) 7 Chargers 2 14:06 M.Gordon 6 yd. run (J.Lambo kick) (13-80, 6:51) 14 Chargers 2 7:54 D.Woodhead 4 yd. pass from P.Rivers (J.Lambo kick) (6-38, 3:32) 21 Chargers 3 6:02 J.Lambo 29 yd. Field Goal (9-34, 4:00) 24 Chiefs 3 2:47 T.Hill 9 yd. pass from A.Smith (C.Santos kick) (7-75, 3:15) 24 Chargers 4 13:24 J.Lambo 28 yd. Field Goal (9-65, 4:23) 27 Chiefs 4 9:18 J.Maclin 19 yd. pass from A.Smith (C.Santos kick) (7-56, 2:02) 27 Chiefs 4 9:18 J.Maclin 19 yd. pass from A.Smith (C.Santos kick) (7-56, 2:02) 27 Chiefs 4 3:09 C.Santos 33 yd. Field Goal (12-62, 3:40) 27 Chiefs 4 1:03 S.Ware 5 yd. run (C.Santos kick) (4-42, 0:46)

San Diego Chargers vs Kansas City Chiefs 9/11/2016 at Arrowhead Stadium

Final Team Statistics

	VISITOR	nome
	Chargers	Chiefs
TOTAL FIRST DOWNS	25	26
By Rushing	10	6
By Passing	12	19
By Penalty	3	1
THIRD DOWN EFFICIENCY	7-15-47%	5-14-36%
FOURTH DOWN EFFICIENCY	0-0-0%	2-2-100%
TOTAL NET YARDS	388	413
Total Offensive Plays (inc. times thrown passing)	69	70
Average gain per offensive play	5.6	5.9
NET YARDS RUSHING	155	83
Total Rushing Plays	32	19
Average gain per rushing play	4.8	4.4
Tackles for a loss-number and yards	1-2	3-10
NET YARDS PASSING	233	330
Times thrown - yards lost attempting to pass	1-10	3-33
Gross yards passing	243	363
PASS ATTEMPTS-COMPLETIONS-HAD INTERCEPTED	36-25-0	48-34-1
Avg gain per pass play (inc.# thrown passing)	6.3	6.5
KICKOFFS Number-In End Zone-Touchbacks	7-7-7	6-5-4
PUNTS Number and Average	5-35.6	5-39.4
Had Blocked	0	0
FGs - PATs Had Blocked	0-0	0-0
Net Punting Average	28.6	33.8
TOTAL RETURN YARDAGE (Not Including Kickoffs)	8	35
No. and Yards Punt Returns	2-8	4-35
No. and Yards Kickoff Returns	2-43	0-0
No. and Yards Interception Returns	1-0	0-0
PENALTIES Number and Yards	5-30	6-46
FUMBLES Number and Lost	0-0	0-0
TOUCHDOWNS	3	4
Rushing	2	2
Passing	1	2
EXTRA POINTS Made-Attempts	3-3	3-3
Kicking Made-Attempts	3-3	3-3
FIELD GOALS Made-Attempts	2-3	2-2
RED ZONE EFFICIENCY	3-5-60%	4-5-80%
GOAL TO GO EFFICIENCY	2-2-100%	2-2-100%
SAFETIES	0	0
FINAL SCORE	27	33
TIME OF POSSESSION	34:01	31:06

San Diego Chargers vs Kansas City Chiefs 9/11/2016 at Arrowhead Stadium

Final Individual Statistics

	San	Diego	Char	gers							Kar	ısas C	ity Cl	hiefs			
RUSHING			ATT	YDS	AVG	LG	TD	RUSH	IING				ATT	YDS	AVG	LG	
D.Woodhead			16	89	5.6	21	0	S.War	e				11	70	6.4	14	
M.Gordon			14	57	4.1	17	2	A.Smi	th				4	15	3.8	7	
P.Rivers			2	9	4.5	10	0	C.Wes	st				3	-1	-0.3	8	
								J.Mac	lin				1	-1	-1.0	-1	
Total			32	155	4.8	21	2	Total					19	83	4.4	14	
PASSING	ATT	СМР	YDS	SK/YD	TD LO	3 IN	RT	PASS	ING		ATT	СМР	YDS	SK/YD	TD I	LG IN	
P.Rivers	36	25	243	1/10	1 3	В О	97.3	A.Smi	th		48	34	363	3/33	2	45 1	9
Total	36	25	243	1/10	1 3	В О	97.3	Total			48	34	363	3/33	2	45 1	•
PASS RECEIVING		TAR	REC	YDS	AVG	LG	TD	PASS	RECE	IVING		TAR	REC	YDS	AVG	LG	
T.Benjamin		8	7	32	4.6	8	0	S.War	е			8	7	129	18.4	45	Τ
K.Allen		7	6	63	10.5	15	0	T.Kelo	e			7	6	74	12.3	20	
D.Woodhead		7	5	31	6.2	12	1	C.Wes	st			6	6	24	4.0	7	
A.Gates		4	3	20	6.7	8	0	J.Mac	lin			7	5	63	12.6	22	
Ty.Williams		5	2	71	35.5	38	0	C.Con	ley			7	4	43	10.8	13	
H.Henry		2	1	20	20.0	20	0	A.Wils	ion			5	3	1	0.3	3	
D.Inman		3	1	6	6.0	6	0	D.Har	ris			3	2	20	10.0	13	
								T.Hill				1	1	9	9.0	9	
								R.Tra	/is			1	0	0	0.0	0	
Total		36	25	243	9.7	38	1	Total				45	34	363	10.7	45	
INTERCEPTIONS			NO	YDS	AVG	LG	TD	INTE	RCEP	TIONS			NO	YDS	AVG	LG	
J.Verrett			1	0	0.0	0	0										
Total			1	0	0.0	0	0	Total					0	0	0	0	
PUNTING	NO	YDS	AVG	NET	TB	IN20	LG	PUNT	ING		NO	YDS	AVG	NET	ТВ	IN20	
D.Kaser	5	178	35.6	28.6	0	0	48	D.Cold	quitt		5	197	39.4	33.8	1	1	
Total	5	178	35.6	28.6	0	0	48	Total			5	197	39.4	33.8	1	1	
PUNT RETURNS		NO	YDS	AVG	FC	LG	TD	PUNT	RETU	JRNS		NO	YDS	AVG	FC	LG	
T.Benjamin		2	8	4.0	0	7	0	T.Hill				3	35	11.7	0	14	
[DOWNED]		2	0	0.0	0	0	0	D.Alex	kander			1	0	0.0	0	0	
[TOUCHBACK]		1	0	0.0	0	0	0	[OUT	OF BO	UNDS]		1	0	0.0	0	0	
Total		2	8	4.0	0	7	0	Total				4	35	8.8	0	14	
KICKOFF RETURNS		NO	YDS	AVG	FC	LG	TD	KICK	OFF R	ETURNS		NO	YDS	AVG	FC	LG	
C.Mager		2	43	21.5	0	23	0	[TOU	CHBAC	K]		7	0	0.0	0	0	
[TOUCHBACK]		4	0	0.0	0	0	0										
Total		2	43	21.5	0	23	0	Total				0	0	0.0	0	0	
San Diego	Chargers	•												_			
Total				FUM 0	LOST	OV	VN-REC	YDS	TD	FORCED	OPF	O-REC	YDS	TD	OUT-	BDS	
				0	0		0	U	0	U		U	0	0		0	
Kansas City FUMBLES	/ Chiefs			FUM	LOST	OV	VN-REC	YDS	TD	FORCED	OPF	-REC	YDS	TD	OUT-	BDS	
Total				0	0		0	0	0	0		0	0	0		0	

WEEK 2 RECAP — CHARGERS 38, JACKSONVILLE 14

The Chargers picked up their first win of the season in dominating fashion, handing the Jacksonville Jaguars a 38-14 defeat at Qualcomm Stadium.

San Diego scored the game's first 35 points en route to the win. Philip Rivers tied his career high with four touchdown passes, two of which went to Travis Benjamin, while Melvin Gordon scored a touchdown as part of his first NFL 100-yard game. The Chargers racked up three takeaways, including two interceptions by Casey Hayward and a sack-fumble by Melvin Ingram.

The Chargers scored touchdowns on three of their first four possessions to take a 21-0 lead at the half. Gordon and Benjamin both scored, as did Antonio Gates, whose two-yard touchdown catch gave the Bolts a 21-0 lead.

Tyrell Williams caught a 44-yard touchdown pass on a 3rd-and-12 play on the Bolts' first possession of the second half and later in the third quarter, Benjamin put the game on ice with a 45-yard scoring catch.

VISITOR:	Jacksonville Jaguars	0	0	0	14	0	14
HOME:	San Diego Chargers	7	14	14	3	0	38

			Scoring Plays —		
Team	Qtr	Time	Play Description (Extra Point) (Drive Info)	Visitor	Home
Chargers	1	10:14	M.Gordon 3 yd. run (J.Lambo kick) (8-75, 4:46)	0	7
Chargers	2	14:54	T.Benjamin 6 yd. pass from P.Rivers (J.Lambo kick) (7-34, 3:34)	0	14
Chargers	2	9:54	A.Gates 2 yd. pass from P.Rivers (J.Lambo kick) (5-56, 2:11)	0	21
Chargers	3	10:54	Ty. Williams 44 yd. pass from P.Rivers (J.Lambo kick) (3-55, 1:33)	0	28
Chargers	3	2:48	T.Benjamin 45 yd. pass from P.Rivers (J.Lambo kick) (7-93, 4:18)	0	35
Jaguars	4	12:54	M.Lewis 4 yd. pass from B.Bortles (J.Myers kick) (12-75, 4:54)	7	35
Chargers	4	7:00	J.Lambo 25 yd. Field Goal (11-36, 5:54)	7	38
Jaguars	4	1:04	C.Grant 15 yd. pass from B.Bortles (J.Myers kick) (9-60, 2:30)	14	38
Paid Attenda	nce: 52,16	55		Tir	me: 3:14

Jacksonville Jaguars vs San Diego Chargers 9/18/2016 at Qualcomm Stadium

Jacksonville Jaguars vs San Diego Chargers 9/18/2016 at Qualcomm Stadium

9/18/2016 at Qualcomm Stadium							_		_											
Final Team Statistics			Final Individual Statistics																	
i iliai Tealii Statistics				Jackso	nvill						D RUSHING			San	Diego					
	Visitor Jaguars	Home Chargers	RUSHING B.Bortles			ATT 3	YDS 34	AVG 11.3	LG 24			SHING				ATT 24	YDS 102	AVG 4.3	LG	TD 1
TOTAL FIRST DOWNS	20	25	T.Yeldon			7	28	4.0	15			Voodhe				3	27	9.0	23	
By Rushing	6	10	D.Robinson			1	7	7.0	7		0 K.F	arrow				4	13	3.3	4	0
, ,	13	10										ivers				1	10	10.0	10	
By Passing	13											lemens enjami				2	-1 -1	-0.5 -1.0	0 -1	
By Penalty	1	5	Total			11	69	6.3	24	ļ	0 To					35	150	4.3	23	
THIRD DOWN EFFICIENCY	2-11-18%	7-13-54%	PASSING	ATT	СМР	YDS	SK/YD	TD I	IG TN	R	т ра	SSING	:	ΔΤΤ	СМР	YDS	SK/YD	TD I	G IN	RT
FOURTH DOWN EFFICIENCY	1-2-50%	0-0-0%	B.Bortles	50	31	329	2/10			77.		ivers	•	24		220	3/13			138.9
TOTAL NET YARDS	388	357						_				lemens	s	1	0	0	0/0		0 0	39.6
Total Offensive Plays (inc. times thrown passing)	63	63	Total	50	31	329	2/10	2	35 2	77.	B To	al		25	17	220	3/13	4 4	15 0	135.0
Average gain per offensive play	6.2	5.7	PASS RECEIVING		TAR	REC	YDS	AVG	LG	т	D PA	SS RE	CEIVING		TAR	REC	YDS	AVG	LG	TD
NET YARDS RUSHING	69	150	T.Yeldon		9	8	10	1.3	8			enjami			6	6	115	19.2	45	2
Total Rushing Plays	11	35	M.Lee		7	5	75	15.0	22			William			6	3	61	20.3	44	1
Average gain per rushing play	6.3	4.3	A.Hurns J.Thomas		10	5	64 71	12.8 17.8	24 24			ordon ates			3	3	18 15	6.0 5.0	11	0
Tackles for a loss-number and yards	1-1	5-9	A.Robinson		5	3	54	18.0	35			nman			3	1	7	7.0	7	0
NET YARDS PASSING	319	207	M.Lewis		3	2	17	8.5	13		1 D.\	Voodhe	ead		1	1	4	4.0	4	0
Times thrown - yards lost attempting to pass	2-10	3-13	C.Grant		1	1	15	15.0	15			arrow			1	0	0	0.0	0	0
Gross yards passing	329	220	A.Benn R.Greene		2	1	9	9.0 7.0	9		0									
PASS ATTEMPTS-COMPLETIONS-HAD INTERCEPTED	50-31-2	25-17-0	D.Robinson		2	1	7	7.0	7		0									
Avg gain per pass play (inc.# thrown passing)	6.1	7.4	Total		49	31	329	10.6	35	,	2 To	al			25	17	220	12.9	45	4
KICKOFFS Number-In End Zone-Touchbacks	3-1-1	7-5-4	INTERCEPTIONS			NO	YDS	AVG	LG	т	D IN	TERCE	PTIONS			NO	YDS	AVG	LG	TD
PUNTS Number and Average	4-44.8	4-43.3									C.F	ayward	d			2	29	14.5	31	0
Had Blocked	0	0	Total			0	0	0	0	1	0 To	al				2	29	14.5	31	0
FGs - PATs Had Blocked	0-0	0-0	PUNTING	NO	YDS	AVG	NET	TB	IN20	L	.G PU	NTING	3	NO	YDS	AVG	NET	TB	IN20	LG
Net Punting Average	39.5	41.0	B.Nortman		179	44.8	39.5	0				aser		4		43.3	41.0	0	2	56
• •	39.5 9		Total	4	179	44.8	39.5	0	2		6 To	al		4	173	43.3	41.0	0	2	56
TOTAL RETURN YARDAGE (Not Including Kickoffs)	-	50	PUNT RETURNS		NO	YDS	AVG	FC	LG	Т	D PU	NT RE	TURNS		NO	YDS	AVG	FC	LG	TD
No. and Yards Punt Returns	2-9	2-21	R.Greene		2	9	4.5	1	8			enjami			2	21	10.5	0	12	0
No. and Yards Kickoff Returns	3-67	0-0	[OUT OF BOUNDS] Total		1 2	0	0.0 4.5	0	0		0 [D0)WNED	0]		2	0 21	0.0 10.5	0	0 12	0
No. and Yards Interception Returns	0-0	2-29				,						-								
PENALTIES Number and Yards	14-93	3-23	KICKOFF RETURNS		NO	YDS	AVG	FC	LG				RETURNS		NO	YDS	AVG	FC	LG	TD
FUMBLES Number and Lost	1-1	1-1	C.Grant [TOUCHBACK]		3	67 0	22.3	0	24			UCHBA	BOUNDS] ACK1		1	0	0.0	0	0	0
TOUCHDOWNS	2	5	Total		3	67	22.3	0			0 Tot				0	0	0.0	0	0	
Rushing	0	1	Jacksonville	lanuars																
Passing	2	4	FUMBLES	Juguuis			FUM	1 LOS	т о	WN-F	REC YE	S TE	D FORCED	OP!	P-REC	YDS	TD	OUT-E	BDS	
EXTRA POINTS Made-Attempts	2-2	5-5	B.Bortles					1	1		0	0	0 ()	0	0	0		0	
Kicking Made-Attempts	2-2	5-5	Y.Ngakoue				(0		0	-	0		0	0	0		0	
FIELD GOALS Made-Attempts	0-1	1-1	J.Cyprien						0		0	-	-	1	1	0	0		0	
RED ZONE EFFICIENCY	2-3-67%	3-5-60%	Total						1		U	U	U		'	U	U		U	
GOAL TO GO EFFICIENCY	1-1-100%	3-5-60%	San Diego C FUMBLES	nargers			FLIN	1 LOS	т 0	WN-F	REC YE	S TE	D FORCED) OPI	P-REC	YDS	TD	OUT-E	BDS	
SAFETIES	0	0	P.Rivers						1		0		0 (0	0	0	JU. 1	0	
FINAL SCORE	14	38	M.Ingram				(0		0		0		0	0	0		0	
TIME OF POSSESSION	25:08	34:52	C.Liuget				(0		0)	1	0	0		0	
TIME OF FUGGEGGIUN	25:08	34:52	Total					1	1		0	0	0	1	1	0	0		0	

WEEK 3 RECAP — INDIANAPOLIS 26, CHARGERS 22

The Chargers lost a heartbreaker in Indianapolis, falling to the Colts 26-22 on a 63-yard touchdown catch-and-run by **T.Y. Hilton** with 1:17 left in the game.

The Chargers faced a hostile crowd on the road for a late-afternoon kickoff at Lucas Oil Stadium and it faced some early adversity, but the Bolts clawed their way back into the game. The Colts led 13-6 heading toward halftime when Jatavis Brown, subbing for an injured Manti Te'o, made a great play with a sack and forced fumble against Andrew Luck, which was recovered by Caraun Reid and returned 61 yards for a score to tie the game at 13-13. It was the eighth longest fumble return in franchise history and it was caused by Brown's first NFL sack and forced fumble.

The Chargers then took their first lead of the game early in the third quarter when **Melvin Gordon** capped a 12-play, 80-yard drive with a one-yard touch-

down run. The Colts' **Antonio Cromartie** blocked the PAT, but the Bolts still led 19-13. Indianapolis answered with a touchdown to go back up 20-19, but the Bolts reclaimed the lead with a 27-yard **Josh Lambo** field goal midway thru the final quarter. After an exchange of punts, the Colts got the ball back down by two (22-20) with 2:29 left in the game. Down to potentially their final play just before the two minute warning, Luck completed an eight-yard pass to Hilton on a 4th-and-7, and two plays later, he and Hilton hooked up again for a 63-yard score that gave the Colts the 26-22 lead.

The Chargers re-took possession with 1:17 to play, but on the third play of their series, **Hunter Henry** was stripped by the Colts' **Clayton Geathers** and the Colts went on to close out the victory.

		Scoring Plays —					
HOME:	Indianapolis Colts	10	3	7	6	0	26
VISITOR:	San Diego Chargers	0	13	6	3	0	22

		Scoring Flays		
Qtr	Time	Play Description (Extra Point) (Drive Info)	Visitor	Home
1	8:53	A.Vinatieri 38 yd. Field Goal (11-58, 6:07)	0	3
1	3:39	F.Gore 6 yd. run (A.Vinatieri kick) (9-85, 3:25)	0	10
2	14:51	J.Lambo 42 yd. Field Goal (10-50, 3:48)	3	10
2	14:04	J.Lambo 34 yd. Field Goal (410, 0:32)	6	10
2	6:25	A.Vinatieri 33 yd. Field Goal (11-60, 7:39)	6	13
2	0:55	C.Reid 61 yd. fumble return (J.Lambo kick)	13	13
3	8:23	M.Gordon 1 yd. run (kick blocked) (12-80, 6:37)	19	13
3	2:39	R.Turbin 1 yd. run (A.Vinatieri kick) (10-75, 5:44)	19	20
4	7:34	J.Lambo 27 yd. Field Goal (9-73, 4:25)	22	20
4	1:17	7 T.Hilton 63 yd. pass from A.Luck (pass failed) (6-83, 1:12)	22	26
endance: 64	1,747		Tir	ne: 3:23
	1 1 2 2 2 2 2 2 3 3 4 4	1 8:53 1 3:39 2 14:51 2 14:04 2 6:25 2 0:55 3 8:23 3 2:39 4 7:34	1 8:53 A.Vinatieri 38 yd. Field Goal (11-58, 6:07) 1 3:39 F.Gore 6 yd. run (A.Vinatieri kick) (9-85, 3:25) 2 14:51 J.Lambo 42 yd. Field Goal (10-50, 3:48) 2 14:04 J.Lambo 34 yd. Field Goal (410, 0:32) 2 6:25 A.Vinatieri 33 yd. Field Goal (11-60, 7:39) 2 0:55 C.Reid 61 yd. fumble return (J.Lambo kick) 3 8:23 M.Gordon 1 yd. run (kick blocked) (12-80, 6:37) 3 2:39 R.Turbin 1 yd. run (A.Vinatieri kick) (10-75, 5:44) 4 7:34 J.Lambo 27 yd. Field Goal (9-73, 4:25) 4 1:17 T.Hilton 63 yd. pass from A.Luck (pass failed) (6-83, 1:12)	Qtr Time Play Description (Extra Point) (Drive Info) Visitor 1 8:53 A.Vinatieri 38 yd. Field Goal (11-58, 6:07) 0 1 3:39 F.Gore 6 yd. run (A.Vinatieri kick) (9-85, 3:25) 0 2 14:51 J.Lambo 42 yd. Field Goal (10-50, 3:48) 3 2 14:04 J.Lambo 34 yd. Field Goal (410, 0:32) 6 2 6:25 A.Vinatieri 33 yd. Field Goal (11-60, 7:39) 6 2 0:55 C.Reid 61 yd. fumble return (J.Lambo kick) 13 3 8:23 M.Gordon 1 yd. run (kick blocked) (12-80, 6:37) 19 3 2:39 R.Turbin 1 yd. run (A.Vinatieri kick) (10-75, 5:44) 19 4 7:34 J.Lambo 27 yd. Field Goal (9-73, 4:25) 22 4 1:17 T.Hilton 63 yd. pass from A.Luck (pass failed) (6-83, 1:12) 22

San Diego Chargers vs Indianapolis Colts 9/25/2016 at Lucas Oil Stadium

Final Team Statistics

	Visitor	Home
	Chargers	Colts
TOTAL FIRST DOWNS	17	24
By Rushing	1	6
By Passing	16	13
By Penalty	0	5
THIRD DOWN EFFICIENCY	4-11-36%	2-9-22%
FOURTH DOWN EFFICIENCY	0-0-0%	1-1-100%
TOTAL NET YARDS	356	410
Total Offensive Plays (inc. times thrown passing)	58	65
Average gain per offensive play	6.1	6.3
NET YARDS RUSHING	37	93
Total Rushing Plays	17	26
Average gain per rushing play	2.2	3.6
Tackles for a loss-number and yards	1-1	2-2
NET YARDS PASSING	319	317
Times thrown - yards lost attempting to pass	2-11	2-14
Gross yards passing	330	331
PASS ATTEMPTS-COMPLETIONS-HAD INTERCEPTED	39-26-0	37-24-1
Avg gain per pass play (inc.# thrown passing)	7.8	8.1
CICKOFFS Number-In End Zone-Touchbacks	6-4-4	6-5-3
PUNTS Number and Average	3-40.3	3-40.3
Had Blocked	0	0
Gs - PATs Had Blocked	0-1	0-0
let Punting Average	40.3	40.3
OTAL RETURN YARDAGE (Not Including Kickoffs)	21	0
No. and Yards Punt Returns	1-0	1-0
No. and Yards Kickoff Returns	3-59	2-33
No. and Yards Interception Returns	1-21	0-0
PENALTIES Number and Yards	10-80	10-66
FUMBLES Number and Lost	4-3	2-1
TOUCHDOWNS	2	3
Rushing	1	2
Passing	0	1
Fumbles	1	0
EXTRA POINTS Made-Attempts	1-2	2-3
Kicking Made-Attempts	1-2	2-2
Passing Made-Attempts	0-0	0-1
TELD GOALS Made-Attempts	3-3	2-2
RED ZONE EFFICIENCY	1-4-25%	2-3-67%
GOAL TO GO EFFICIENCY	1-3-33%	2-2-100%
SAFETIES	0	0
FINAL SCORE	22	26
TIME OF POSSESSION	27:17	32:43

San Diego Chargers vs Indianapolis Colts 9/25/2016 at Lucas Oil Stadium

Final Individual Statistics

26 26 26 TAR 9 5 7 7 4 3 1 1 1 37	16 1 17 YDS 330 330 REC 6 5 4 4 4 3 2 1 1 1 1 1	35 2 37 SK/YD 2/11 2/11 YDS 69 76 82 43 32 9	0 0 11.5 15.2 20.5 10.8 10.7	LG 43 43	7 2 7 IN 0 0 0 LG 22 33 43	1 0 1 PT 92.9 92.9 TD 0 0	RUSHING F.Gore R.Turbin J.Ferguson Total PASSING ALuck Total PASS RECEIVING T.Hillton J.Doyle	ATT 37 37	CMP 24 24 TAR	331 331 REC 8	82 9 2 93 SK/YD 2/14 2/14 YDS	1	LG 19 5 2 19 19 LG IN 63 1 LG LG	91. 91.
26 26 TAR 9 5 7 7 4 3 1	1 17 YDS 330 330 REC 6 5 4 4 3 2 1	2 37 SK/YD 2/11 2/11 YDS 69 76 82 43 32 9	2.0 2.2 TD 0 0 4VG 11.5 15.2 20.5 10.8 10.7	LG 43 43	7 IN 0 0 LG 22 33	0 1 RT 92.9 92.9 TD 0 0	R.Turbin J.Ferguson Total PASSING A.Luck Total PASS RECEIVING T.Hilton	37	24 24 TAR	4 1 26 YDS 331 331 REC	9 2 93 SK/YD 2/14 2/14 YDS	2.3 2.0 3.6 TD 1 1	5 2 19 LG IN 63 1 63 1 LG	91. TI
26 26 TAR 9 5 7 7 4 3 1	17 YDS 330 330 REC 6 5 4 4 4 3 2 1	37 SK/YD 2/11 2/11 YDS 69 76 82 43 32 9	2.2 TD 0 0 11.5 15.2 20.5 10.8 10.7	43 43	7 IN 0 0 0 LG 22 33	1 RT 92.9 92.9 TD 0 0	J.Ferguson Total PASSING A.Luck Total PASS RECEIVING T.Hilton	37	24 24 TAR	1 26 YDS 331 331 REC 8	2 93 SK/YD 2/14 2/14 YDS	2.0 3.6 TD 1 1	2 19 LG IN 63 1 63 1 LG	91 91 11
26 26 TAR 9 5 7 7 4 3 1	330 330 330 REC 6 5 4 4 3 2 1	2/11 2/11 YDS 69 76 82 43 32 9	TD 0 0 11.5 15.2 20.5 10.8 10.7	43 43	0 0 LG 22 33	92.9 92.9 7D 0	PASSING ALLuck Total PASS RECEIVING T.Hilton	37	24 24 TAR	26 YDS 331 331 REC	93 SK/YD 2/14 2/14 YDS	3.6 TD 1 1 1	19 LG IN 63 1 63 1 LG	91 91 91.
26 26 TAR 9 5 7 7 4 3 1	330 330 330 REC 6 5 4 4 3 2 1	2/11 2/11 YDS 69 76 82 43 32 9	TD 0 0 11.5 15.2 20.5 10.8 10.7	43 43	0 0 LG 22 33	92.9 92.9 7D 0	PASSING A.Luck Total PASS RECEIVING T.Hilton	37	24 24 TAR	331 331 REC	2/14 2/14 2/14 YDS	TD 1 1 AVG	LG IN 63 1 63 1 LG	91 91 11
26 26 TAR 9 5 7 7 4 3 1	330 330 REC 6 5 4 4 3 2	2/11 2/11 YDS 69 76 82 43 32 9	0 0 11.5 15.2 20.5 10.8 10.7	43 43	0 0 LG 22 33	92.9 92.9 TD 0 0	A.Luck Total PASS RECEIVING T.Hilton	37	24 24 TAR	331 331 REC 8	2/14 2/14 YDS	1 1 AVG	63 1 63 1 LG	91. 91. TI
26 TAR 9 5 7 7 4 3 1 1	330 REC 6 5 4 4 3 2 1	2/11 YDS 69 76 82 43 32 9	0 11.5 15.2 20.5 10.8 10.7	43	0 LG 22 33	92.9 TD 0 0	Total PASS RECEIVING T.Hilton		24 TAR	331 REC 8	2/14 YDS	1 AVG	63 1 LG	91.: 91.: TE
9 5 7 7 4 3 1 1	6 5 4 4 3 2 1	9 76 82 43 32 9	11.5 15.2 20.5 10.8 10.7	i i	22 33	TD 0 0	PASS RECEIVING T.Hilton	37	TAR	REC 8	YDS	AVG	LG	TE
9 5 7 7 4 3 1	6 5 4 4 3 2	69 76 82 43 32 9	11.5 15.2 20.5 10.8 10.7	i 2	22	0	T.Hilton			8				
5 7 7 4 3 1	5 4 4 3 2	76 82 43 32 9	15.2 20.5 10.8 10.7	2	33	0			11		174	21.8		
7 7 4 3 1	4 4 3 2	82 43 32 9	20.5 10.8 10.7	,			I. Dovle						63	
7 4 3 1	4 3 2 1	43 32 9	10.8		43				6	6	65	10.8	16	- (
4 3 1	3 2 1	32 9	10.7	3		0	D.Allen		5	3	35	11.7	14	- (
3 1 1	2	9			25	0	J.Ferguson		4	3	29	9.7	14	
1	1			,	14	0	P.Dorsett		4	3	27	9.0	18	
1		12	4.5	,	6	0	F.Gore		3	1	1	1.0	1	
	1	13	13.0)	13	0	C.Rogers		2	0	0	0.0	0	
37		6	6.0)	6	0								
	26	330	12.7	,	43	0	Total		35	24	331	13.8	63	
	NO	YDS	AVG	i	LG	TD	INTERCEPTIONS			NO	YDS	AVG	LG	TI
	1	21	21.0)	21	0								
	1	21	21.0)	21	0	Total			0	0	0	0	
YDS	AVG	NET	ТВ	I	N20	LG	PUNTING	NO	YDS	AVG	NET	ТВ	IN20	L
121	40.3	40.3	0)	1	46	P.McAfee	3	121	40.3	40.3	0	3	5
121	40.3	40.3	0)	1	46	Total	3	121	40.3	40.3	0	3	5
NO	YDS	AVG	FC	:	LG	TD	PUNT RETURNS		NO	YDS	AVG	FC	LG	TI
1	0	0.0	0)	0	0	Q.Bray		1	0	0.0	1	0	
1	0	0.0	0)	0	0	R.Turbin		0	0	0.0	1	0	
1	0	0.0	0)	0	0								
1	0	0.0	0)	0	0	Total		1	0	0.0	2	0	
NO	YDS	AVG	FC	:	LG	TD	KICKOFF RETURNS		NO	YDS	AVG	FC	LG	т
2	39	19.5	0)	24	0	Q.Bray		1	18	18.0	0	18	
	20	20.0	0)	20	0	J.Todman		1	15	15.0	0	15	
1	0	0.0	0)	0	0	[TOUCHBACK]		4	0	0.0	0	0	
1	59	19.7	0)	24	0	Total		2	33	16.5	0	18	
	NO 2 1	2 39 1 20 3 0	NO YDS AVG 2 39 19.5 1 20 20.0 3 0 0.0	NO YDS AVG FC 2 39 19.5 C 1 20 20.0 C 3 0 0.0 C	NO YDS AVG FC 2 39 19.5 0 1 20 20.0 0 3 0 0.0 0	NO YDS AVG FC LG 2 39 19.5 0 24 1 20 20.0 0 20 3 0 0.0 0 0	NO YDS AVG FC LG TD 2 39 19.5 0 24 0 1 20 20.0 0 20 0 3 0 0.0 0 0 0	NO YDS AVG FC LG TD KICKOFF RETURNS 2 39 19.5 0 24 0 0.8ray 1 20 20 0 20 0 J.Todman 3 0 0.0 0 0 ITOUCHBACK]	NO VDS AVG FC LG TD KICKOFF RETURNS 2 39 19.5 0 24 0 QBray 1 20 20.0 0 20 0 JTodman 3 0 0 0 0 [UOU-HBACK]	NO VDS AVG FC LG TD KICKOFF RETURNS NO 2 39 19.5 0 24 0 O.Bray 1 1 2.0 20.0 0 20 0 1.Todman 1 3 0 0.0 0 0 0 [TOUCHBACK] 4	NO VDS AVG FC LG TD KICKOFF RETURNS NO VDS 2 39 19.5 0 24 0 0.8ray 1 18 1 2.0 2.00 0 2.0 1.7Todman 1 15 3 0 0.0 0 0 [TOLHBACK] 4 0	NO VDS AVG FC LG TD KICKOFF RETURNS NO VDS AVG 2 39 19.5 0 24 0 QBray 1 18.0 18.0 1 2.0 2.0 0 2.0 1.75dman 1 15 15.0 3 0 0.0 0 0 [TOUCHBACK] 4 0 0.0	NO VDS AVG FC LG TD KICKOFF RETURNS NO VDS AVG FC 2 39 19.5 0 24 0 Q.Bray 1 18 18.0 0 1 22 20.0 0 20 0 J.Todman 1 15 15 0 0 3 0 0.0 0 0 [TOUCHBACK] 4 0 0 0	NO VDS AVG FC LG TD KICKOFF RETURNS NO VDS AVG FC LG 2 39 19.5 0 24 0 QBray 1 18 18.0 0 18 1 2.0 2.00 0 2.0 1.70dman 1 15 15 0

San Diego Chargers										
FUMBLES	FUM	LOST	OWN-REC	YDS	TD	FORCED	OPP-REC	YDS	TD	OUT-BDS
T.Benjamin	2	1	0	0	0	0	0	0	0	0
H.Henry	1	1	0	0	0	0	0	0	0	0
P.Rivers	1	1	0	0	0	0	0	0	0	0
J.Verrett	0	0	1	0	0	0	0	0	0	0
J.Brown	0	0	0	0	0	1	0	0	0	0
K.Emanuel	0	0	0	0	0	1	0	0	0	0
C.Reid	0	0	0	0	0	0	1	61	1	0
Total	4	3	1	0	0	2	1	61	1	0
Indianapolis Colts										
FUMBLES	FUM	LOST	OWN-REC	YDS	TD	FORCED	OPP-REC	YDS	TD	OUT-BDS
A.Luck	1	1	1	0	0	0	0	0	0	0
F.Gore	1	0	0	0	0	0	0	0	0	0
E.Walden	0	0	0	0	0	2	0	0	0	0
C.Geathers	0	0	0	0	0	1	0	0	0	0
M.Adams	0	0	0	0	0	0	1	0	0	0
D.Jackson	0	0	0	0	0	0	1	0	0	0
K.Langford	0	0	0	0	0	0	1	0	0	0
Total	2	1	1	0	0	3	3	0	0	0

2016 ROSTER NOTES

THE TELESCO EFFECT

Since taking over as general manager in 2013, **Tom Telesco** has almost completely turned over the Chargers' roster. Forty-eight of the 54 players on the team's Week 1 roster (the team received a roster exemption for Joey Bosa) joined the Chargers since Telesco took over. Below are a few tidbits on the Bolts' roster.



- Only six players joined the team prior to Telesco's arrival. They include Antonio Gates (2003), Philip Rivers (2004), Darrell Stuckey (2010), Mike Windt (2010), Corey Liuget (2011) and Melvin Ingram (2012). When Telesco took over in 2013, the Chargers' roster was the oldest in the NFL. On the current active roster, 18 of the 53 players (34%) joined the team in 2016, while 34 of the 53 (64%) came onboard over the last two years (2015-16).
- Telesco has led four drafts for the Chargers and in that time the team has selected 25 players. Twenty-one (21) of those 25 players are still with the team.
- Ten of the 21 Telesco draftees were listed as starters on the team's depth chart to open the season. They include guard D.J. Fluker (1st round), inside linebackers Manti Te'o (2) and Denzel Perryman (2), wide receiver Keenan Allen (3), cornerback Jason Verrett (1), running back Melvin Gordon (1), outside linebacker Kyle Emanuel (5), defensive end Darius Philon (6), fullback Derek Watt (6) and punter Drew Kaser (6).
- · Telesco and the team's scouts have also uncovered several gems over the last four years who joined the team as undrafted free agents. The list includes starting safety Jahleel Addae, wide receiver Tyrell Williams and kicker Josh Lambo.

	ı	NFL Ex	perien	ce		How T	hev Ca	me to	the NFL
	Team	Off.	-	Spec.		Team	Off.	Def.	Spec.
Rookies	9	5	3	1	1st Round	7	3	4	0
1st Year	1	0	1	0	2nd Round	10	4	6	0
2nd Year	12	5	6	1	3rd Round	3	2	1	0
3rd Year	8	2	6	0	4th Round	6	2	4	0
4th Year	4	1	3	0	5th Round	4	0	4	0
5th Year	5	3	2	0	6th Round	5	2	2	1
6th Year	3	2	1	0	7th Round	1	1	0	0
7th Year	3	1	1	1	Free Agents	17	10	5	2
8th Year	0	0	0	0	Totals	53	24	26	3
9th Year	4	2	2	0					
10th Year	1	0	1	0					
11th Year	. 1	1	0	0					
12th Year	. 0	0	0	0					
13th Year	1	1	0	0					
14th Year	. 1	1	0	0					
Totals	53	24	26	3					
When the	ey came	to the	Charg	ers					

2003 - 1	2010 — 2
2004 - 1	2011 - 1
2005 — 0	2012 - 1
2006 — 0	2013 - 5
2007 — 0	2014 — 8
2008 — 0	2015 - 16
2009 — 0	2016 - 18

How they came to the Chargers

College Draft (21): Joey Bosa (1), D.J. Fluker (1), Melvin Gordon (1), Melvin Ingram (1), Corey Liuget (1), Jason Verrett (1), Jerry Attaochu (2), Hunter Henry (2), Denzel Perryman (2), Manti Te'o (2), Craig Mager (3), Max Tuerk (3), Joshua Perry (4), Darrell Stuckey (4), Jatavis Brown (5), Ryan Carrethers (5), Kyle Emanuel (5), Drew Kaser (6), Darius Philon (6), Derek Watt (6), Tourek Williams (6)

Unrestricted Free Agents (8): Travis Benjamin (Cleveland), Kellen Clemens (St. Louis), King Dunlap (Philadelphia), Brandon Flowers (Kansas City), Orlando Franklin (Denver), Casey Hayward (Green Bay), Dwight Lowery (Indianapolis), Brandon Mebane (Seattle)

Free Agents (20): Jahleel Addae, Joe Barksdale, Tyreek Burwell, Nick Dzubnar, Kenneth Farrow, Antonio Gates, Chris Hairston, Dontrelle Inman, Josh Lambo, Dexter McCluster, Dexter McCoil, Sean McGrath, Tenny Palepoi, Adrian Phillips, Spencer Pulley, Matt Slauson, Griff Whalen, Kenny Wiggins, Tyrell Williams, Mike Windt

Trades (1): Philip Rivers (New York Giants)

Waivers (3): Asante Cleveland (N.E.), Pierre Desir (Cleveland), Caraun Reid (Detroit) Last Transaction:

TEAM CAPTAINS

On Sept. 5, the Chargers named their team captains for the 2016 season. **Philip Rivers** and **Antonio Gates** were chosen by teammates as offensive



team captains, Brandon Mebane and Manti Te'o were selected as defensive team captains, while Darrell Stuckey was chosen as the team's special teams team captain.

This marks Rivers' 11th straight season as a team captain, while this is Gates' fifth year as a captain and his third straight. Mebane, who joined the Chargers in 2016 as a free agent, was selected as a captain in his first season. Te'o is also a first-time team captain for the Chargers. Stuckey's selection marks his fifth straight season as a team captain.

Each week during the season, Head Coach Mike McCoy selects one additional captain. Here are this season's extra captains.

Week 1 (at Kansas City)	Brandon Flowers
Week 2 (vs. Jacksonville)	. Matt Slauson
Week 3 (at Indianapolis)	Dwight Lowery

NUMBER CHANGES

On Sept. 5, safety Dexter McCoil switched numbers from 38 to 23. Also wide receiver and kick returner Isaiah Burse switched from 9 back to 89. In the team's media guide, Burse is listed as No. 89, however during training camp, he wore No. 9, but he is now back in 89.

On the practice squad, safety **Adrian McDonald** is now wearing 30. He wore 27 during the offseason and training camp.

JERSEYS OF 2016

The Chargers will wear a total of four different jerseys during the 2016 regular season. The Bolts will wear their white jerseys 10 times, their Powder Blue alternate jerseys twice, their Navy Blue jerseys three times and the NFL Color Rush jerseys once. Here's a look at this year's jerseys and which dates the Bolts will wear each one. Home games are in bold.

White Jerseys

Sun.	Sept.	11	at Kansas City
Sun.	Sept.	18	vs. Jacksonville
	(Whit	e H	ot Sunday)
Sun.	Sept.	25	at Indianapolis
Sun.	Oct.	2	vs. New Orleans
Sun.	Oct.	9	at Oakland
Sun.	Oct.	23	at Atlanta
Sun.	Oct.	30	at Denver
Sun.	Nov.	27	at Houston
Sun.	Dec.	11	at Carolina
Sat.	Dec.	24	at Cleveland



Thur. Oct. 13 vs. Denver



Sun. Nov. 6 vs. Tennessee Sun. Dec. 18 vs. Oakland

Navy Blue

Sun. Nov. 13 vs. Miami Sun. Dec. 4 vs. Tampa Bay Sun. Jan. 1 vs. Kansas City

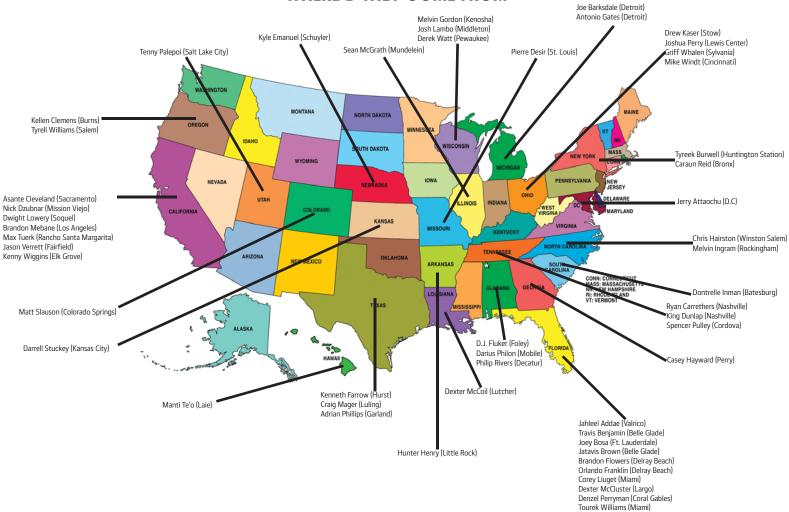








WHERE'D THEY COME FROM





Joe Barksdale (LSU) King Dunlap (Auburn) D.J. Fluker (Alabama) Casey Hayward (Vanderbilt) Hunter Henry (Arkansas) Melvin Ingram (South Carolina) Drew Kaser (Texas A&M) Losh Lambo (Texas A&M) Dexter McCluster (Mississippi) Darius Philon (Arkansas) Spencer Pulley (Vanderbilt)



Jerry Attaochu (Georgia Tech) Travis Benjamin (Miami) Asante Cleveland (Miami) Brandon Flowers (Va. Tech) Orlando Franklin (Miami) Chris Hairston (Clemson) Dontrelle Inman (Virginia) Denzel Perryman (Miami) Philip Rivers (NC State.)



Joey Bosa (Ohio State) Melvin Gordon (Wisconsin) Corey Liuget (Illinois) Joshua Perry (Ohio State) Matt Slauson (Nebraska) Derek Watt (Wisconsin)



Kellen Clemens (Oregon) Brandon Mebane (California) Tenny Palepoi (Utah) Max Tuerk (USC) Griff Whalen (Stanford)



Tyreek Burwell (Cincinnati) Kenneth Farrow (Houston) Dexter McCoil (Tulsa) Mike Windt (Cincinnati)



Adrian Phillips (Texas)
Darrell Stuckey (Kansas)
Jason Verrett (Texas Christian)



Jahleel Addae (Central Michigan) Jatavis Brown (Akron) Antonio Gates (Kent State)



Ryan Carrethers (Arkansas State) Craig Mager (Texas State)



Dwight Lowery (San Jose State) Kenny Wiggins (Fresno State)



Nick Dzubnar (Cal Poly-San Luis Obispo)



Tourek Williams (Florida International)



Sean McGrath (Henderson State, Ark.)





Manti Te'o (Notre Dame)

Caraun Reid (Princeton)



Pierre Desir (Lindenwood, Mo.)



wood, Mo.) Kyle Emanuel (North Dakota St.)

SUPPLEMENTAL BIOS



FRED GRAVES Senior Offensive Assistant 15th NFL Season 4th season with Chargers

Now in his 41st season of coaching, Graves spent his first 39 of his first 40 years coaching wide receivers on the professional and collegiate levels. He returns to the Chargers in 2016 as senior offensive assistant.

A native of Los Angeles, Graves played halfback and split end at the University of Utah before embarking on a coaching career that spanned 26 years on the collegiate level, including 19 seasons at Utah. He played from 1969-71, leading the Utes with 45 catches as a senior and graduating with a degree in business.. His wife, Michele, was an All-America pitcher for the Utes, who won 64 games during a career that included a perfect game against rival BYU and a trip to the College World Series in 1985.

Graves landed his first NFL job with Buffalo in 2001. There, Eric Moulds and Peerless Price both posted 1,000yard seasons and Moulds recorded the first 100-catch season in franchise history. In 2002, Moulds, Price and rookie

Josh Reed combined to catch 231 passes for 3,053 yards and 21 scores. Graves departed Buffalo after the 2003 season and spent a year each in Cleveland and Detroit before taking a year off from coaching in 2006. He returned with Tennessee in 2007 and spent four seasons with the Titans. Carolina (2011-12) was his last stop prior to joining the Chargers. There, Steve Smith caught 152 passes for 2,568 vards and 11 touchdowns in two seasons with Graves and was named to the Pro Bowl in 2011.

Graves and Michele have a daughter, Amber, a son, Marcus, and two grandchildren, Tenille and Isaiah.

Fred Graves' Coaching Experience 1975-76 — Tight Ends & Wide Receivers, NE Missouri St. Univ.

1977-78 — Tight Ends & Wide Receivers, Western Illinois Univ. 1979-81 — Tight Ends & Wide Receivers, New Mexico St. Univ.

1982-89 — Wide Receivers, University of Utah - Running Backs, University of Utah

1991-93 — Wide Receivers, University of Utah - Asst. Head Coach & Wide Receivers, Univ. of Utah

1995-97 — Off. Coord. & Wide Receivers, University of Utah

1998-00 — Asst. Head Coach & Wide Receivers, Univ. of Utah

2001-03 — Wide Receivers, Buffalo Bills - Wide Receivers, Cleveland Browns 2004

2005 - Wide Receivers, Detroit Lions 2007-10 — Wide Receivers, Tennessee Titans

2011-12 — Wide Receivers, Carolina Panthers 2013-15 — Wide Receivers, San Diego Chargers

Senior Offensive Assistant, San Diego Chargers



PIERRE DESIR Cornerback 6-2, 206 Lindenwood, Mo. 3rd NFL Season 1st with Chargers Waivers (Cleveland) — '16 Francis Howell Central HS /

St. Louis. Mo.

TRANSACTION HISTORY: Fourth-round pick (127th overall) by Cleveland, May 10, 2014...signed May 29... waived Sept. 3, 2016...claimed by Chargers, Sept. 4.

2015: Season-high three passes defensed Oct. 4 at San Diego...season-best 12 stops Oct. 18 vs. Denver. 2014: Inactive Weeks 1-11...NFL debut Nov. 30 at Buffalo...first NFL start Dec. 21 at Carolina.

COLLEGE: Recipient of Cliff Harris Award as top small-college defensive player as senior in 2013...tied for 11th in D-II history with 25 career interceptions... set Mid-America Intercollegiate Athletic Association record with 52 passes defensed...three-time Division II All-America and four-time All-MAIAA choice...first player in Lindenwood history to earn All-America accolades...played two seasons at Washburn University in Kansas and two seasons (2012-13) at Lindenwood...as junior, nine picks ranked second in nation among all NCAA levels.

PERSONAL: Born in Port-au-Prince, Haiti...moved to United States at age four...all-state pick at Francis Howell Central High in St. Louis, Mo....set school records in track and lettered in basketball...married, Morgan, and couple has three children, daughters Keeli and Kamryn and son Pierre Alexander.

Regula	r Season								Pass	Fumbles	S	pecial Teams
Year	Team	G-S	TackAsst.	Total	Sacks-Yds.	IntYds.	Long	TD	Def.	ForRec.	TFL	Tackles
2014	Cleveland	5-1	9-0	9	0-0	0-0	0	0	2	0-0	0	0
2015	Cleveland	14-6	29-7	36	0-0	0-0	0	0	5	0-0	0	3
	Totals	19-7	38-7	45	0-0	0-0	0	0	7	0-0	0	3

Regular-Season Single-game Highs Tackles — 12 vs. Denver Oct. 18, 2015



DEXTER McCLUSTER

Running Back 5-8, 170 7th NEL Season 1st with Chargers Free Agent - '16 Largo HS / Largo, Fla.

TRANSACTION HISTORY: Second-round pick by Kansas City (36th overall), April 23, 2010...signed with Chiefs, July 29...contract expired March 11, 2014... signed with Tennessee March 13...released Sept. 2, 2016...signed with Chargers, Sept. 20.

2015: Team and season-high 98 yards rushing on 10 carries, including season-long 44-yard run Sept. 20 at Cleveland...three-yard TD catch on final play of third quarter Oct. 18 vs. Miami...25-yard TD run to tie game 7-7 in first guarter Nov. 15 vs. Carolina...placed on injured-reserve Dec. 16. 2014: Season-long 48-yard punt return to set up field goal Oct. 26 vs. Houston... left Baltimore game early Nov. 9 with injury...six-yard TD catch on 4th-and-goal with 5:43 left in game Nov. 23 at Philadelphia...placed on injured-reserve on Dec. 18. 2013: Pro Bowl punt returner and secondteam Associated Press All-Pro punt returner...led

NFL with 686 punt return yards with two TDs on 58 returns...AFC Special Teams Player of Week after 89-yard punt return TD in 31-7 win over New York Giants Sept. 29...28-yard TD catch in second quarter for 20-7 lead in eventual 23-17 win over Cleveland Oct. 27...AFC Special Teams Player of **Month** for December...set Chiefs record with 177 punt return yards, including 74-yard TD return during 45-10 win over Washington Dec. 8...two-yard TD catch in Dec. 29 season finale at Chargers. 2012: Season-high 82 yards receiving in Sept. 9 opener vs. Atlanta...10-yard TD catch in fourth quarter vs. Oakland Oct. 28. **2011**: In 10-3 win at Chicago Dec. 4, tied season high with 61 rush yards and caught 38-yard "Hail Mary" with no time on clock in second quarter for game's only touchdown...seasonhigh 89 receiving yards and season-long 49-yard catch Dec. 24 vs. Oakland...21-yard TD run in first quarter for Chiefs only points in 7-3 win at Denver Jan. 1. 2010: AFC Special Teams Player of Week and Pepsi NFL Rookie of Week 1 after returning punt 94 yards for touchdown for 21-7 lead in eventual 21-14 win over Chargers Sept. 13...31-yard TD catch for game's first score in 31-10 win over San Francisco Sept. 26...season-best 141 kickoff return yards Oct. 10 at Indianapolis.

COLLEGE: Two-time All-SEC running back and wide receiver...first-team as senior and second-team as junior...third-team All-America and team captain as senior...recipient of 2009 National Running Back Trophy from College Football Performance Awards...MVP of 2009 and 2010 Cotton Bowls...second in school history with 4,089 all-purpose yards... played in 40 career games with 28 starts, finishing career eighth in school history with 130 catches for 1,703 yards and seven TDs...seventh in school history with 1,955 yards and ninth with 15 rushing TDs on 304 carries...1,717 all-purpose yards as senior in 2009, second in school history...played at Mississippi from 2006-09...journalism major.

PERSONAL: Born in Largo, Florida...5A first-team all-state at Largo (Fla.) High...lettered in basketball and track...state qualifier in long jump and high iump...married. Brittany, and has three daughters. DaKavla, Ava and Ariva,

Regular Season		Rushing				Receiving				Punt Return	IS				Kickoff Retur	ns		9	pec. Tms
Year Team	G-S	NoYds.	Avg.	Long	TD	NoYds.	Avg.	Long	TD	NoYds.	Avg.	Long	FC	TD	NoYds.	Avg.	Long	TD	Tackles
2010 Kansas City	11-7	18-71	3.9	20	0	21-209	10.0	31t	1	13-202	15.5	94t	2	1	26-527	20.3	36	0	0
2011 Kansas City	16-4	114-516	4.5	32	1	46-328	7.1	49	1	6-65	10.8	22	3	0	25-557	22.3	35	0	0
2012 Kansas City	16-6	12-70	5.8	19	0	52-452	8.7	31	1	2-6	3.0	6	2	0	0-0	0.0	0	0	0
2013 Kansas City	15-6	8-5	0.6	5	0	53-511	9.6	43	2	58-686	11.8	89t	11	2	1-3	3.0	3	0	0
2014 Tennessee	14-2	40-131	3.3	16	0	26-197	7.6	25	1	22-155	7.0	48	14	0	0-0	0.0	0	0	0
2015 Tennessee	11-2	55-247	4.5	44	1	31-260	8.4	35	1	24-217	9.0	37	15	0	13-285	21.9	32	0	1
Totals	83-27	247-1,040	4.2	44	2	229-1,957	8.5	49	7	125-1,331	10.6	94t	47	3	65-1,372	21.1	36	0	1
Postseason		Rushing				Receiving				Punt Return	ıs				Kickoff Retur	ns		9	pec. Tms
Year Team	G-S	NoYds.	Avg.	Long	TD	NoYds.	Avg.	Long	TD	NoYds.	Avg.	Long	FC	TD	NoYds.	Avg.	Long	TD	Tackles
2010 Kansas City	1-0	2-5	2.5	3	0	4-17	4.3	8	0	0-0	0.0	0	0	0	4-83	20.8	36	0	0
2013 Kansas City	1-0	1-3	3.0	3	0	7-52	7.4	19	0	1-6	6.0	6	0	0	0-0	0.0	0	0	0
Totals	2-0	3-8	2.7	3	0	11-69	6.3	19	0	1-6	6.0	6	0	0	4-83	20.8	36	0	0

Regular-Season Single-game Highs

Rushing Attempts — 12 at Denver Jan. 1, 2012 Rushing Yards — 98 at Cleveland Sept. 20, 2015 Rushing TDs -1 (2x) Last: vs. Carolina Nov. 15, 2015 Rushing Long — 44 at Cleveland Sept. 20, 2015 Rushing Long TD — 25 vs. Carolina Nov. 15, 2015 Receptions —7 (3x) Last: vs. San Diego Nov. 24, 2013 Receiving Yards — 89 vs. Oakland Dec. 24, 2011 Receiving TDs — 1 (7x) Last: vs. Miami Oct. 18, 2015 Receiving Long - 49 vs. Oakland Dec. 24, 2011 Receiving Long TD - 38t at Chicago Dec. 4, 2011 Punt Returns — 7 at Washington Dec. 8, 2013 Punt Return Yards — 177 at Washington Dec. 8, 2013 Punt Return Long - 94t vs. San Diego Sept. 13, 2010 Punt Return TDs - 1 (3x) Last: at Washington Dec. 8, 2013 Kickoff Returns — 6 at Indianapolis Oct. 10, 2010 Kickoff Return Yards - 141 at Indianapolis Oct. 10, 2010 Kickoff Return Long — 36 vs. Oakland Jan. 2, 2011



CARAUN REID

Defensive Tackle 6-2, 300 Princeton 3rd NFL Season 1st with Chargers Waivers (Detroit) — '16 Mt. St. Michael Academy / Bronx. N.Y.

TRANSACTION HISTORY: Fifth-round pick (158th overall) by Detroit, May 10, 2014...signed May 16... waived Sept. 3, 2016...claimed by Chargers, Sept. 4.

touchdown in fourth quarter of Oct. 5 ESPN Monday Night Football game at Seattle...first NFL start Oct. 11 vs. Arizona...sack vs. Teddy Bridgewater and season-high six stops Oct. 25 vs. Minnesota...sacked Green Bay's Aaron Rodgers Nov. 15 at Lambeau Field. 2014: NFL debut Sept. 8 vs. New York Giants.

> **COLLEGE:** Consensus first-team All-America as senior and three-time All-lvy League...co-captain as senior...Ivy League Defensive Player of Week

> 2015: Inactive Weeks 1-2...27-yard fumble return

after 19-0 win over Brown in 2012...finished career with 168 tackles, 20.5 sacks, one forced fumble, 10 passes defensed, one interception and seven blocked kicks...education major.

PERSONAL: Born in Bronx, New York...two-time all-league at Mt. St. Michael Academy in Bronx...twotime team captain and all-city and all-state as senior, as well as recipient of school's Monsignor Matthew Peters Student-Athlete Award.

Regula	r Season							Pass	Fumbles	S	pecial Teams	
Year	Team	G-S	TackAsst.	Total	Sacks-Yds.	IntYds	. Long	TD	Def.	ForRec.	TFL	Tackles
2014	Detroit	12-0	0-2	2	0-0	0-0	0	0	1	0-0	0	0
2015	Detroit	14-12	23-6	29	2-12	0-0	0	0	0	0-1	7	0
	Totals	26-12	23-8	31	2-12	0-0	0	0	1	0-1	7	0

Regular-Season Single-game Highs Tackles — 6 vs. Minnesota Oct. 25, 2012 Sacks — 1 (2 times) Last: Nov. 15 at Green Bay



GRIFF WHALEN

Wide Receiver 5-11, 190 Stanford 5th NFL Season 1st with Chargers Free Agent — '16 Southview HS / Sylvania, Ohio

TRANSACTION HISTORY: Signed with Indianapolis as undrafted free agent, May 4, 2012...waived Sept. 30, 2013...re-signed to Colts' practice squad Oct. 2... signed to Indianapolis' active roster, Oct. 28...waived Nov. 19...re-signed to Colts' practice squad, Nov. 21... re-signed to Colts' active roster, Dec. 14...waived Nov. 22, 2014...re-signed to Colts' practice squad, Nov. 25... re-signed to Colts' active roster, Jan. 15, 2015...waived Jan. 1, 2016...signed with Miami, March 21...released Sept. 4...signed with Chargers, Sept. 19.

2015: First touchdown catch of season (18 yards) Oct. 18 vs. New England...season-high 73 yards, including season-long 38-yard catch in 27-24 win over Denver Nov. 8. 2014: Franchise-record six fair catches on punts Oct. 19 vs. Cincinnati. 2013: NFL debut Sept. 8 vs. Oakland...first NFL catches Sept. 15 vs. Miami with two for 28 yards...17-yard catch on 3rd-and-10 during fourth-guarter game-winning TD drive in 27-24 win at Houston on NBC's Sunday Night Football Nov. 3...first NFL TD catch in first NFL start Dec. 15 vs. Texans...14-yard scoring grab on opening drive of game in 25-3 victory...also had 51-yard punt return to set up field goal for 23-3 lead...was Colts' longest punt return of season... season-high seven catches and 80 yards Dec. 22 at Kansas City...seven-yard TD catch for 27-3 lead in 30-10 win over Jacksonville Dec. 29...first playoff start in Wild Card game Jan. 4 vs. Kansas City...five catches for 67 yards in Divisional Playoff loss at New England. **2012:** Spent season on "Reserve-Injured" with broken foot.

COLLEGE: Finalist for 2011 Burlsworth Trophy, given to top college football player who began career as walk-on...finished career with 1,058 receiving yards and five touchdowns...led team as senior with 749 yards and four TDs...played at Stanford from 2008-11...product design major.

PERSONAL: Born in Sylvania, Ohio...all-state honorable mention as senior at Southview High in Sylvania...second-team all-conference as junior and senior quarterback and first-team All-Toledo Blade as senior defensive back

Regular Season Year Team 2012 Indianapolis	G-S "Ri	Receiving NoYds. eserve-Injure		Long	TD	Punt Returns NoYds. Avg	. Long	FC	TD	Kickoff Returns NoYds. Avg. Lo		Spec. Tms Tackles
2013 Indianapolis	9-3	24-259	10.8	25	2	8-104 13.	51	7	0	1-22 22.0	22 0	2
2014 Indianapolis	10-0	2-23	11.5	18	0	26-187 7.	2 22	17	Ō	15-379 25.3	32 0	1
2015 Indianapolis	14-0	19-205	10.8	38	1	12-85 7.	L 22	18	0	9-244 27.1	50 0	2
Totals	33-3	45-487	10.8	38	3	46-376 8.	2 51	42	0	25-645 25.8	50 0	5
Postseason		Receiving				Punt Returns				Kickoff Returns		
Year Team	G-S	NoYds.	Avg.	Long	TD	NoYds. Avg	. Long	FC	TD	NoYds. Avg. Lo	ng TD	
2013 Indianapolis	2-1	7-93	13.3	22	0	2-6 3.) 9	3	0	1-16 16.0	16 0	

Regular-Season Single-game Highs

Receptions —7 at Kansas City Dec. 22, 2013
Receiving Yards — 80 at Kansas City Dec. 22, 2013
Receiving TDs — 1 (3 times) Last: vs. New England Oct. 18, 2015
Receiving Long — 18t vs. NewEngland Oct. 18, 2015
Punt Returns — 5 (3 times) Last: vs. New Orleans Oct. 25, 2015
Punt Return Yards — 67 vs. Houston Dec. 15, 2013
Punt Return Long — 51 vs. Houston Dec. 15, 2013
Kickoff Returns — 5 at Pittsburgh Oct. 26, 2014
Kickoff Return Yards — 122 at Pittsburgh Oct. 26, 2014
Kickoff Return Long — 50 at Houston Oct. 8, 2015

INSIDE THE NUMBERS

2016 CHARGERS RECORD WHEN:

2016 WEEK-BY-WEEK RANKINGS

At Home: 1-0	Opponent rushes for less than 100 yds: 1-2
On the Road: 0-2	+ Turnover Ratio: 1-1
In September: 1-2	— Turnover Ratio: 0-1
In October: 0-0	= Turnover Ratio: 0-0
In November: 0-0	Chargers pass for 300+ yards: 0-1
In December: 0-0	Chargers pass for less than 300 yards: 1-1
In January: 0-0	Opponents pass for 300+ yards: 1-2
Chargers Score First: 1-0	Opponents pass for less than 300 yards: 0-0
Opponents Score First: 0-2	Chargers score 20 or more points: 1-2
Leading at the Half: 1-1	Chargers score less than 20 points: 0-0
Trailing at the Half: 0-0	Opponents score 20 or more points: 0-2
Tied at the Half: 0-1	Opponents score less than 20 points: 1-0
Leading after 3Q: 1-1	Outdoors: 1-1
Trailing after 3Q: 0-1	Indoors: 0-1
Tied after 3Q: 0-0	Day Games: 1-2
Team Rushes for 100+ yards: 1-1	Night Games: 0-0
Team Rushes for less than 100 yards: 0-1	Natural Grass: 1-1
Opponent Rushes for 100+ yards: 0-0	Artificial Surface: 0-1

After			Offens	e		Defense				
Week	Opponent	Total	Run	Pass	Total	Run	Pass			
09/11	Kansas City	7	3	16	24	10t	25			
09/18	Jacksonville	13	3	25	23t	7	29			
09/25	at Indianapolis	17	12	15	25t	6	30			

2016 TURNOVER RATIO

RANKINGS COMPARISON

			Takeaways		Pts.		Giveaways				
Date	Opponent	Int.	Fum.	Total	From	Int.	Fum.	Total	From	Net	W-L
09/11	at Kansas City	1	0	1	0	0	0	0	0	+1	L
09/18	Jacksonville	2	1	3	7	0	1	1	0	+2	W
09/25	at Indianapolis	1	1	2	10	0	3	3	0	-1	L
	TOTALS	4	2	6	17	0	4	4	0	+2	1-2

	(based on 2016 regular-season statistics)									
Chargers	Saints		Saints	Chargers						
Offense	Defense		Offense	Defense						
17	31	Total Yards/Game	3	25t						
11	31	Total Yards/Play	6	23						
12	32	Rushing Yards/Game	28	6						
14	30	Rushing Yards/Play	10	23						
15	25	Passing Yards/Game	1	30						
8	28	Passing Yards/Play	12	19						
1t	31t	Pct. Had Intercepted	6	10						
18	23	Sacks/Pass Play	6	16						
10t	28t	First Downs/Game	1	25						
10	20	Third-Down Efficiency	21	2						
31t	21t	Fourth-Down Efficiency	8t	26						
27	13	Punt Return Avg.	21t	8						
16	9t	Kickoff Return Avg.	29t	16t						
31	30	Gross Punting Avg.	3	3						
29	26	Net Punting Avg.	5	9						
3	31	Points/Game	9t	19						
14t	18t	Field Goal Pctg.	29	12						

TALE OF THE TAPE

(based on 2016 regular-season statistics)
Chargers OffenseTotal First Downs	Saints Defense
21Rushing	
38Passing	
8Penalty	7
18/393rd Down: Made/Att	
46.2%3rd Down Pct	
0/04th Down: Made/Att	2/3
0.04th Down Pct	66.7%
31:10 Possession Avg	30:39
1101Total Net Yards	1345
367.0Avg. Per Game	448.3
190Total Plays	202
5.8Avg. Per Play	6.7
342Net Yards Rushing	448
114.0Avg. Per Game	149.3
84Total Rushes	89
759Net Yards Passing	897
253.0Avg. Per Game	299.0
6/34Sacked/Yards Lost	4/30
793 Gross Yards	927
100/68Attempts/Completions	
68.0%Completion Pct	
0Had intercepted	
12/39.3Punts/Average	
35.7Net Punting Avg	43.4
18/133Penalties/Yards	21/201
5/4Fumbles/Ball Lost	4/3
10Touchdowns	
4Rushing	6
5Passing	
1Returns	2

	(based on 2016 regular-season statistic	
Saints Offense	Total First Downs	Chargers Defense
	Rushing	
	Passing	
	Penalty	
	3rd Down: Made/Att	
	3rd Down Pct,	
	4th Down: Made/Att	
	4th Down Pct	
	Possession Avg	
	Total Net Yards	
	Avg. Per_Game	
	Total Plays	
	Avg. Per Play	
	Net Yards Rushing	
	Avg. Per Game	
	Total Rushes	
	Net Yards Passing	
	Avg. Per Game	
	Sacked/Yards Lost	
	Gross Yards	
	Attempts/Completions	
	Completion Pct	
1	Had Intercepted	4
	Punts/Average	
	Net Punting Avg	
	Penalties/Yards	
	Fumbles/Ball Lost	
•	Touchdowns	
	Rushing	
	Passing	
U	Returns	0

MEDIA INFORMATION

GETTING TO CHARGERS PARK

CHARGERSMEDIA.COM & CREDENTIAL REQUESTS

From San Diego International Airport: Exit the airport heading east on North Harbor Drive...Turn left onto W. Grape Street...Go under Interstate 5 and make your first left at the signs for I-5 North...Make another left at the stop sign and continue straight onto the onramp for I-5 North...Take I-5 North to Interstate 8 East...Take I-8 East to Interstate 15 North...Exit I-15 North at Aero Drive and turn left at the top of the offramp...After you cross over the freeway, turn right on Murphy Canyon Road and Chargers Park is located at 4020 Murphy Canyon Road...Media should enter through the South Gate and park at the Chargers Media Center.

From Downtown: Take I-5 North to Interstate 8 East...Take I-8 East to Interstate 15 North...Exit I-15 North at Aero Drive and turn left at the top of the offramp...After you cross over the freeway, turn right on Murphy Canyon Road and Chargers Park is located at 4020 Murphy Canyon Road...Media should enter through the South Gate and park at the Chargers Media Center.

From Los Angeles and Orange County: Take Interstate 5 South to Interstate 805 South...Take I-805 South to Highway 52 East...Take Hwy 52 East to Interstate 15 South...Exit I-15 South at Aero Drive and turn right at the top of the offramp...Make your first right onto Murphy Canyon Road and Chargers Park is located at 4020 Murphy Canyon Road...Media should enter through the South Gate and park at the Chargers Media Center.

Area Hotels:

Holiday Inn San Diego-Mission Valley (858) 278-9300 Courtyard by Marriott San Diego (858) 873-0700 Four Points by Sheraton (858) 277-8888 San Diego Marriott Mission Valley (619) 692-3800

MEDIA CENTER AT CHARGERS PARK

The brand new Media Center at Chargers Park is equipped with free wireless internet access. Parking is available outside the media center and there is plenty of workspace within. During the season, most Monday press conferences are held in the Media Center, along with conference calls from the opposing teams.



The San Diego Chargers have a media-only website, www.Chargersmedia.com. The website contains online credential application forms, the latest press releases, injury information, a link to download the team's Media Guide, as well as links to other related websites.

Credential requests must be submitted online from the Sports Director, Sports Editor or Photo Editor. Only media outlets covering ALL pre-season and regular-season games may apply for Season Credentials. Your application does NOT guarantee that you will receive either Season or Game-by-Game Credentials. For most weeks, credential requests are due one week prior to the game. Follow-up inquiries regarding single-game or season credentials may be made to Jennifer Rojas at (858) 874-4662 or via email at rojasj@chargers.nfl.com.

GAMEDAY INFORMATION

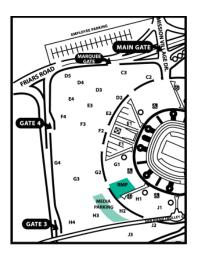
Game-Day Media Parking

Media attending Chargers home games have been assigned reserved areas to park at Qualcomm Stadium. Please refer to the map to your right or on the back of your assigned parking permit. Please remember you must park in your assigned area and display your parking permit at all times. As a reminder, parking is limited and is being provided as a courtesy to working media.

Media Entrance

All credentialed media must enter at Gate H and are subject to a search procedure. Please be prepared to open all cases and bags for inspection by stadium security personnel. All items will be inspected and tagged for security purposes. Please make sure your bags are identifiable and limit carry-in items to only what is necessary. Remove any security tags from prior games.

QUALCOMM STADIUM PARKING MAP



PUBLIC RELATIONS CONTACT INFORMATION

Bill Johnston	Director of Public Relations	Office: (858) 874-4661 / Cell: (619) 846-0106 johnstonb@chargers.nfl.com	1
Scott Yoffe	Assistant Director of Public Relations	Office: (858) 874-4659/ Cell: (619) 723-6850 yoffes@chargers.nfl.com	<u>n</u>
Jennifer Rojas	Corporate Communications Manager	Office: (858) 874-4662/ Cell: (858) 229-1958 <u>rojasj@chargers.nfl.com</u>	<u>n</u>
Jamaal LaFrance	Media Relations Coordinator	Office: (858) 874-4563/ Cell: (858) 353-3556	n

	San Diego Chargers 2016 Numerical Roster – (as of Sept. 27, 2016) REGULAR SEASON									
No.	Name	Pos.	Ht.	Wt.	Age	Birthdate	Exp.	College	How Acq.	GP-GS-DNP-INA ('16)
2	Josh Lambo	K	6-0	215	25	11/19/90	2	Texas A&M	FA-'15	3-0-0-0
8	Drew Kaser	P	6-2	206	23	2/11/93	R	Texas A&M	D6-'16	3-0-0-0
10 12	Kellen Clemens Travis Benjamin	QB WR-KR	6-2 5-10	220 175	33 26	6/6/83 12/29/89	11 5	Oregon Miami	UFA (STL)-'14 UFA (CLE)-'16	1-0-2-0 3-2-0-0
15	Dontrelle Inman	WR	6-3	205	27	1/31/89	3	Virginia	FA-'14	3-3-0-0
16	Tyrell Williams	WR	6-4	205	24	2/12/92	2	Western Oregon	FA-'15	3-1-0-0
17	Philip Rivers	QB	6-5	228	34	12/8/81	13	North Carolina State	T (NYG)-'04	3-3-0-0
20	Dwight Lowery	S	5-11	212	30	1/23/86	9	San Jose State	UFA (IND)-'16	3-3-0-0
22	Jason Verrett	СВ	5-10	188	25	6/18/91	3	Texas Christian	D1-'14	3-3-0-0
23	Dexter McCoil	S	6-4	220	25	9/5/91	1	Tulsa	FA-'15	3-1-0-0
24 25	Brandon Flowers Darrell Stuckey	CB S	5-9 5-11	187 212	30 29	2/18/86 6/16/87	9 7	Virginia Tech Kansas	UFA (KC)-'14 D4-'10	3-3-0-0 3-0-0-0
26	Casey Hayward	CB	5-11	192	2 <i>3</i> 27	9/9/89	5	Vanderbilt	UFA (GB)-'16	3-1-0-0
27	Kenneth Farrow	RB	5-9	219	23	3/7/93	R	Houston	FA-'16	2-0-1-0
28	Melvin Gordon	RB	6-1	215	23	4/13/93	2	Wisconsin	D1-'15	3-2-0-0
29	Craig Mager	СВ	5-11	200	24	6/11/92	2	Texas State	D3-'15	3-0-0-0
31	Adrian Phillips	S	5-11	210	24	3/28/92	2	Texas	FA-'14	1-0-0-2
33	Dexter McCluster	RB	5-8	170	28	8/25/88	7	Mississippi	FA-'16	1-0-0-0
34	Derek Watt	FB S	6-2 5-10	234	23	11/7/92	R	Wisconsin	D6-'16 FA-'13	3-1-0-0
37 40	Jahleel Addae Pierre Desir	CB	5-10 6-2	195 206	26 26	1/24/90 9/8/90	4 3	Central Michigan Lindenwood, Mo.	W (CLE)-'16	2-2-0-1 3-0-0-0
45	Asante Cleveland	TE	6-5	260	24	3/21/92	2	Miami	W (NE)-'15	1-0-0-0
47	Mike Windt	LS	6-1	237	30	5/29/86	7	Cincinnati	FA-'10	3-0-0-0
48	Nick Dzubnar	ILB	6-1	240	25	8/15/91	2	Cal Poly-San Luis Obispo	FA-'15	3-0-0-0
50	Manti Te'o	ILB	6-1	241	25	1/26/91	4	Notre Dame	D2-'13	3-3-0-0
51	Kyle Emanuel	OLB	6-3	250	25	8/16/91	2	North Dakota State	D5-'15	3-3-0-0
52	Denzel Perryman	ILB	5-11	240	23	12/5/92	2	Miami	D2-'15	3-3-0-0
53	Joshua Perry	ILB	6-4	253	22	4/26/94	R	Ohio State	D4-'16	2-0-0-1
54	Melvin Ingram	OLB	6-2	247	27	4/26/89	5	South Carolina	D1-′12	3-3-0-0
57	Jatavis Brown	ILB	5-11	221	22	2/18/94	R	Akron	D5-'16	3-0-0-0
58	Tourek Williams	OLB	6-4	262	25	5/9/91	4	Florida International	D6-'13	3-0-0-0
62 68	Max Tuerk Matt Slauson	C C-G	6-5 6-5	298 315	22 30	1/27/94 2/18/86	R 8	Southern California Nebraska	D3-'16 FA-'16	0-0-0-3 3-3-0-0
72	Joe Barksdale	C-G T	6-5	326	27	1/4/89	6	Louisiana State	FA-'15	3-3-0-0
73	Spencer Pulley	c	6-4	308	23	4/3/93	R	Vanderbilt	FA-'16	3-0-0-0
74	Orlando Franklin	G	6-6	315	28	12/16/87	6	Miami	UFA (DEN)-'15	3-3-0-0
75	Chris Hairston	G-T	6-6	330	27	4/26/89	5	Clemson	FA-'15	3-1-0-0
76	D.J. Fluker	G-T	6-5	339	25	3/13/91	4	Alabama	D1-'13	3-3-0-0
77	King Dunlap	Т	6-9	330	31	9/14/85	9	Auburn	UFA (PHI)-'13	2-2-0-1
78	Tyreek Burwell	Т	6-6	310	24	3/11/92	2	Cincinnati	FA-'15	1-0-0-2
79	Kenny Wiggins	G-T	6-6	314	28	8/8/88	3	Fresno State	FA-'15	1-0-0-2
83	Griff Whalen	WR	5-11	190	26	3/1/90	5	Stanford	FA-'16	1-0-0-0
84 85	Sean McGrath Antonio Gates	TE TE	6-5 6-4	259 255	28 36	12/3/87 6/18/80	2 14	Henderson State, Ark. Kent State	FA-'15 FA-'03	3-1-0-0 2-1-0-1
86	Hunter Henry	TE	6-5	250	21	12/7/94	R	Arkansas	D2-'16	3-2-0-0
90	Ryan Carrethers	NT	6-1	333	25	2/26/91	3	Arkansas State	D5-'14	0-0-0-3
91	Caraun Reid	DT	6-2	298	24	11/23/91	3	Princeton	W (DET)-'16	3-0-0-0
92	Brandon Mebane	NT	6-1	311	31	1/15/85	10	California	UFA (SEA)-'16	3-3-0-0
93	Darius Philon	DE	6-1	300	22	1/22/94	2	Arkansas	D6-'15	3-2-0-0
94	Corey Liuget	DT	6-2	300	26	3/18/90	6	Illinois	D1-'11	3-3-0-0
95	Tenny Palepoi		6-1	298	25	12/19/90	3	Utah	FA-'14	3-0-0-0
97	Jerry Attaochu	OLB	6-3	252	23	1/17/93	3	Georgia Tech	D2-'14	3-0-0-0
99	Joey Bosa	DE	6-5	280	21	7/11/95	R	Ohio State	D1-'16	0-0-0-2
Roser	ve-Physically Unable to Perform									
65	Chris Watt	C-G	6-3	310	26	8/17/90	3	Notre Dame	D3-'14	0-0-0-0
						-, ,				
Reserv	ve-Injured									
11	Stevie Johnson	WR	6-2	207	30	7/22/86	9	Kentucky	FA-'15	0-0-0-0
13	Keenan Allen	WR	6-2	211	24	4/27/92	4	California	D3-'13	1-1-0-0
39	Danny Woodhead	RB	5-8	200	31	1/25/85	9	Chadron State, Neb.	UFA (NE)-'13	2-1-0-0
43	Branden Oliver	RB	5-8	208	25	5/7/91	3	Buffalo	FA-'14	0-0-0-0
44	Tyler Marcordes	OLB	6-3	245	23	10/9/92	R	Georgia Tech	FA-'16	0-0-0-0
59 63	Brock Hekking Donavon Clark	OLB G	6-3 6-4	250 315	24 23	10/6/91 11/12/92	2 R	Nevada Michigan State	FA-'15 D7-'16	0-0-0-0 0-0-0-0
63 70	Tyler Johnstone	T	6-4 6-5	301	23 23	11/12/92 9/29/92	R R	Oregon	FA-'16	0-0-0-0
81	Javontee Herndon	WR-KR	6-0	194	23 24	6/29/92	2	Arkansas	FA-'14	0-0-0-0
87	Jeff Cumberland		6-4	260	29	5/2/87	7	Illinois	FA-'16	0-0-0-0
91	Zamir Carlis	DT	6-4	275	26	3/14/90	R	Stillman College, Ala.	FA-'16	0-0-0-0
91	Carlos Wray	DT	6-1	287	22	10/3/93	R	Duke	FA-'16	0-0-0-0
98	Sean Lissemore	NT	6-3	303	29	9/11/87	7	William & Mary, Va.	T (DAL)-'13	0-0-0-0
	<u>ve-Suspended</u>					- 1-1			\\\\\\\\\\\\\\\\\\\\\\\\\\\\\\\\\\\\\\	
71	Damion Square	DT	6-2	293	27	2/6/89	4	Alabama	W (KC)-'14	0-0-0-0

San Diego Chargers 2016 Alpha Roster – (as of Sept. 27, 2016)

					Diego Ch	argers 2	<u>016 Alpha Roster – (as of Sept.</u>		
No.	Name	Pos.	Ht.	Wt.	Age	Exp.	College	High School	Hometown
37	Addae, Jahleel	S	5-10	195	26	4	Central Michigan	Riverview	Valrico, Fla.
97	Attaochu, Jerry	OLB	6-3	252	23	3	Georgia Tech	Archbishop Carroll	Washington, D.C.
72	Barksdale, Joe	Т	6-5	326	27	6	Louisiana State	Cass Tech	Detroit, Mich.
12	Benjamin, Travis	WR-KR	5-10	175	26	5	Miami	Glades Central	Belle Glade, Fla.
			6-5			R	Ohio State		· · · · · · · · · · · · · · · · · · ·
99	Bosa, Joey	DE		280	21			St. Thomas Aquinas	Ft. Lauderdale, Fla.
57	Brown, Jatavis	ILB	5-11	221	22	R	Akron	Glades Central	Belle Glade, Fla.
78	Burwell, Tyreek	Т	6-6	310	24	2	Cincinnati	Whitman	Huntington Station, N.Y.
90	Carrethers, Ryan	NT	6-1	333	25	3	Arkansas State	Brentwood Academy	Nashville, Tenn.
10	Clemens, Kellen	QB	6-2	220	33	11	Oregon	Burns	Burns, Ore.
45	Cleveland, Asante	TE	6-5	260	24	2	Miami	Christian Brothers	Sacramento, Calif.
40	Desir, Pierre	СВ	6-2	206	26	3	Lindenwood, Mo.	Francis Howell Central	St. Louis, Mo.
	•						•		· · · · · · · · · · · · · · · · · · ·
77	Dunlap, King	T	6-9	330	31	9	Auburn	Brentwood Academy	Nashville, Tenn.
48	Dzubnar, Nick	ILB	6-1	240	25	2	Cal Poly-San Luis Obispo	Mission Viejo	Mission Viejo, Calif.
51	Emanuel, Kyle	OLB	6-3	250	25	2	North Dakota State	Schuyler Central	Schuyler, Neb.
27	Farrow, Kenneth	RB	5-9	219	23	R	Houston	L.D. Bell	Hurst, Tex.
24	Flowers, Brandon	СВ	5-9	187	30	9	Virginia Tech	Atlantic	Delray Beach, Fla.
76	Fluker, D.J.	G-T	6-5	339	25	4	Alabama	Foley	Foley, Ala.
74	Franklin, Orlando	G	6-6	315	28	6	Miami	Atlantic	Delray Beach, Fla.
	·								
85	Gates, Antonio	TE	6-4	255	36	14	Kent State	Central	Detroit, Mich.
28	Gordon, Melvin	RB	6-1	215	23	2	Wisconsin	Bradford	Kenosha, Wis.
75	Hairston, Chris	G-T	6-6	330	27	5	Clemson	Carver	Winston-Salem, N.C.
26	Hayward, Casey	CB	5-11	192	27	5	Vanderbilt	Perry	Perry, Ga.
86	Henry, Hunter	TE	6-5	250	21	R	Arkansas	Pulaski Academy	Little Rock, Ark.
54	Ingram, Melvin	OLB	6-2	247	27	5	South Carolina	Richmond County	Rockingham, N.C.
15	Inman, Dontrelle	WR	6-3	205	27	3	Virginia	•	
	•						•	Batesburg-Leesville	Batesburg, S.C.
8	Kaser, Drew	Р	6-2	206	23	R	Texas A&M	Walsh Jesuit	Stow, Ohio
2	Lambo, Josh	K	6-0	215	25	2	Texas A&M	Middleton	Middleton, Wis.
94	Liuget, Corey	DT	6-2	300	26	6	Illinois	Hialeah	Miami, Fla.
20	Lowery, Dwight	S	5-11	212	30	9	San Jose State	Soquel	Soquel, Calif.
29	Mager, Craig	СВ	5-11	200	24	2	Texas State	Luling	Luling, Tex.
33	McCluster, Dexter	RB	5-8	170	28	7	Mississippi	Largo	Largo, Fla.
23	McCoil, Dexter	S	6-4	220	25	1	Tulsa	Lutcher	Lutcher, La.
	•								
84	McGrath, Sean	TE	6-5	259	28	2	Henderson State, Ark.	Carmel Catholic	Mundelein, III.
92	Mebane, Brandon	NT	6-1	311	31	10	California	Crenshaw	Los Angeles, Calif.
95	Palepoi, Tenny	DT	6-1	298	25	3	Utah	Skyline	Salt Lake City, UT
53	Perry, Joshua	ILB	6-4	253	22	R	Ohio State	Olentangy	Lewis Center, Ohio
52	Perryman, Denzel	ILB	5-11	240	23	2	Miami	Coral Gables	Coral Gables, Fla.
31	Phillips, Adrian	S	5-11	210	24	2	Texas	Garland	Garland, Tex.
93	Philon, Darius	DE	6-1	300	22	2	Arkansas	Vigor	Mobile, Ala.
								=	
73	Pulley, Spencer	C	6-4	308	23	R	Vanderbilt	Evangelical Christian	Cordova, Tenn.
91	Reid, Caraun	DT	6-2	298	24	3	Princeton	Mt. St. Michael	Bronx, N.Y.
17	Rivers, Philip	QB	6-5	228	34	13	North Carolina State	Athens	Decatur, Ala.
68	Slauson, Matt	C-G	6-5	315	30	8	Nebraska	Air Force Prep	Colorado Springs, Colo.
25	Stuckey, Darrell	S	5-11	212	29	7	Kansas	Washington	Kansas City, Kan.
50	Te'o, Manti	ILB	6-1	241	25	4	Notre Dame	Punahou	Laie, Hawaii
62	Tuerk, Max	С	6-5	298	22	R	Southern California	Santa Margarita	Rancho Santa Margarita, Calif.
		СВ	5-10	188	25	3	Texas Christian	Rodriguez	Fairfield, Calif.
22	Verrett, Jason							-	
34	Watt, Derek	FB	6-2	234	23	R	Wisconsin	Pewaukee	Pewaukee, Wis.
83	Whalen, Griff	WR	5-11	190	26	5	Stanford	Southview	Sylvania, Ohio
79	Wiggins, Kenny	G-T	6-6	314	28	3	Fresno State	Elk Grove	Elk Grove, Calif.
58	Williams, Tourek	OLB	6-4	262	25	4	Florida International	Norland	Miami, Fla.
16	Williams, Tyrell	WR	6-4	205	24	2	Western Oregon	Cascade	Salem, Ore.
47	Windt, Mike	LS	6-1	237	30	7	Cincinnati	Elder	Cincinnati, Ohio
٠,			J 1	_3,	50	•			Circumiati, Offic
Dagar	e-Physically Unable to Perfor	m							
		<u>m</u> C-G	6-3	210	26	3	Notro Dama	Glenbard West	Class Elliss III
65	Watt, Chris	C-G	0-3	310	26	3	Notre Dame	Glenbard West	Glen Ellyn, III.
_									
Reserv	<u>re-Injured</u>								
13	Allen, Keenan	WR	6-2	211	24	4	California	Northern Guilford	Greensboro, N.C.
91	Carlis, Zamir	DT	6-4	275	26	R	Stillman College, Ala.	Washington	Tuscaloosa, Ala.
63	Clark, Donavon	G	6-4	315	23	R	Michigan State	Finneytown	Cincinnati, Ohio
87	Cumberland, Jeff	TE	6-4	260	29	7	Illinois	Brookhaven	Columbus, Ohio
59	Hekking, Brock	OLB	6-3	250	24	2	Nevada	Vacaville	Vacaville, Calif.
81	Herndon, Javontee	WR-KR	6-0	194	24	2	Arkansas	The Bolles School	Jacksonville, Fla.
	•								· · · · · · · · · · · · · · · · · · ·
11	Johnson, Stevie	WR	6-2	207	30	9	Kentucky	Rodriguez	Fairfield, Calif.
70	Johnstone, Tyler	Т	6-5	301	23	R	Oregon	Hamilton	Chandler, Ariz.
98	Lissemore, Sean	NT	6-3	303	29	7	William & Mary, Va.	Dumont	Dumont, N.J.
44	Marcordes, Tyler	OLB	6-3	245	23	R	Georgia Tech	Normal Community West	Normal, III
43	Oliver, Branden	RB	5-8	208	25	3	Buffalo	Southridge	Miami, Fla.
39	Woodhead, Danny	RB	5-8	200	31	9	Chadron State, Neb.	North Platte	North Platte, Neb.
91	Wray, Carlos	DT	6-1	287	22	R	Duke	Shelby	Shelby, N.C.
91	viay, carios	וט	0-1	207	~~	11	Danc	Silciby	Sileiby, N.C.
Dagar	io Sucnandad								
	<u>re-Suspended</u>		<i>c</i>	200			Alabarra	V-t	
71	Square, Damion	DT	6-2	293	27	4	Alabama	Yates	Houston, Tex.

San Diego Chargers 2016 Roster by Position – (as of Sept. 27, 2016)

			_	z.ego .			, , , , , , , , , , , , , , , , , , ,		REGULAR SEASON
	erbacks – (2)	Pos.	Ht.	Wt.	Age	Exp.	College	How Acq.	GP-GS-DNP-INA ('15)
10	Kellen Clemens	QB	6-2	220	33	11	Oregon	UFA (STL)-'14	1-0-2-0
_ 17	Philip Rivers	QB	6-5	228	34	13	North Carolina State	T (NYG)-'04	3-3-0-0
	ng Backs & Fullbacks – (4)	DD	г о	210	22	D	Haveton	FA /1C	2010
27	Kenneth Farrow	RB RB	5-9	219	23	R	Houston	FA-'16	2-0-1-0
28 33	Melvin Gordon Dexter McCluster	RB	6-1 5-8	215 170	23 28	2 7	Wisconsin	D1-'15 FA-'16	3-2-0-0 1-0-0-0
33 34	Derek Watt	FB	5-6 6-2	234	23	, R	Mississippi Wisconsin	D6-'16	3-1-0-0
	Receivers – (4)	ГВ	0-2	234	23	N.	WISCOTISHI	D0- 10	3-1-0-0
12	Travis Benjamin	WR-KR	5-10	175	26	5	Miami	UFA (CLE)-'16	3-2-0-0
15	Dontrelle Inman	WR	6-3	205	27	3	Virginia	FA-'14	3-3-0-0
16	Tyrell Williams	WR	6-4	205	24	2	Western Oregon	FA-'15	3-1-0-0
83	Griff Whalen	WR	5-11	190	26	5	Stanford	FA-'16	1-0-0-0
	Ends – (4)					-		==	
45	Asante Cleveland	TE	6-5	260	24	2	Miami	W (NE)-'15	1-0-0-0
84	Sean McGrath	TE	6-5	259	28	2	Henderson State, Ark.	FA-'15	3-1-0-0
85	Antonio Gates	TE	6-4	255	36	14	Kent State	FA-'03	2-1-0-1
86	Hunter Henry	TE	6-5	250	21	R	Arkansas	D2-'16	3-2-0-0
Offen	<u>sive Linemen – (10)</u>								
62	Max Tuerk	С	6-5	298	22	R	Southern California	D3-'16	0-0-0-3
68	Matt Slauson	C-G	6-5	315	30	8	Nebraska	FA-'16	3-3-0-0
72	Joe Barksdale	Т	6-5	326	27	6	Louisiana State	FA-'15	3-3-0-0
73	Spencer Pulley	С	6-4	308	23	R	Vanderbilt	FA-'16	3-0-0-0
74	Orlando Franklin	G	6-6	315	28	6	Miami	UFA (DEN)-'15	3-3-0-0
75	Chris Hairston	G-T	6-6	330	27	5	Clemson	FA-'15	3-1-0-0
76	D.J. Fluker	G-T	6-5	339	25	4	Alabama	D1-'13	3-3-0-0
77	King Dunlap	Ţ	6-9	330	31	9	Auburn	UFA (PHI)-'13	2-2-0-1
78	Tyreek Burwell	T	6-6	310	24	2	Cincinnati	FA-'15	1-0-0-2
79	Kenny Wiggins	G-T	6-6	314	28	3	Fresno State	FA-'15	1-0-0-2
	sive Linemen – (7)	NT	C 1	222	25	2	Aukanasa Ctata	D5-'14	0-0-0-3
90 91	Ryan Carrethers Caraun Reid	NT DT	6-1 6-2	333 298	25 24	3 3	Arkansas State Princeton	W (DET)-'16	3-0-0-0
92	Brandon Mebane	NT	6-2 6-1	311	31	10	California	W (DET)- 16 UFA (SEA)-'16	3-3-0-0
93	Darius Philon	DE	6-1	300	22	2	Arkansas	D6-'15	3-2-0-0
94	Corey Liuget	DT	6-2	300	26	6	Illinois	D1-'11	3-3-0-0
95	Tenny Palepoi	DT	6-1	298	25	3	Utah	FA-'14	3-0-0-0
99	Joey Bosa	DE	6-5	280	21	R	Ohio State	D1-'16	0-0-0-2
	ackers – (9)		0 0				oo otate	21 10	0002
48	Nick Dzubnar	ILB	6-1	240	25	2	Cal Poly-San Luis Obispo	FA-'15	3-0-0-0
50	Manti Te'o	ILB	6-1	241	25	4	Notre Dame	D2-'13	3-3-0-0
51	Kyle Emanuel	OLB	6-3	250	25	2	North Dakota State	D5-'15	3-3-0-0
52	Denzel Perryman	ILB	5-11	240	23	2	Miami	D2'-15	3-3-0-0
53	Joshua Perry	ILB	6-4	253	22	R	Ohio State	D4-'16	2-0-0-1
54	Melvin Ingram	OLB	6-2	247	27	5	South Carolina	D1-'12	3-3-0-0
57	Jatavis Brown	ILB	5-11	221	22	R	Akron	D5-'16	3-0-0-0
58	Tourek Williams	OLB	6-4	262	25	4	Florida International	D6-'13	3-0-0-0
97	Jerry Attaochu	OLB	6-3	252	23	3	Georgia Tech	D2-'14	3-0-0-0
	<u>rbacks – (5)</u>					_			
22	Jason Verrett	CB	5-10	188	25	3	Texas Christian	D1-'14	3-3-0-0
24	Brandon Flowers	CB	5-9	187	30	9	Virginia Tech	UFA (KC)-'14	3-3-0-0
26 29	Casey Hayward	CB CB	5-11 5-11	192 200	27 24	5 2	Vanderbilt Texas State	UFA (GB)-'16 D3-'15	3-1-0-0 3-0-0-0
40	Craig Mager Pierre Desir	CB	6-2	206	26	3	Lindenwood, Mo.	W (CLE)-'16	3-0-0-0
	f = 3	СВ	0-2	200	20	3	Lindenwood, Mo.	W (CLE)- 16	3-0-0-0
20	<u>es – (5)</u> Dwight Lowery	S	5-11	212	30	9	San Jose State	UFA (IND)-'16	3-3-0-0
23	Dexter McCoil	S	6-4	220	25	1	Tulsa	FA-'15	3-1-0-0
25	Darrell Stuckey	S	5-11	212	29	7	Kansas	D4-'10	3-0-0-0
31	Adrian Phillips	S	5-11	210	24	2	Texas	FA-'14	1-0-0-2
37	Jahleel Addae	S	5-10	195	26	4	Central Michigan	FA-'13	2-2-0-1
	alists – (3)	J				•		-	0 1
2	Josh Lambo	K	6-0	215	25	2	Texas A&M	FA-'15	3-0-0-0
8	Drew Kaser	Р	6-2	206	23	R	Texas A&M	D6-'16	3-0-0-0
47	Mike Windt	LS	6-1	237	30	7	Cincinnati	FA-'10	3-0-0-0

	San Diego Chargers 2016 Practice Squad Numerical Roster – (as of Sept. 27, 2016) REGULAR SEASON													
No.	Name	Name Pos. Ht. Wt. Age Birthdate Exp. College H												
7	Dom Williams	WR	6-2	200	23	12/11/92	R	Washington State	FA-'16	0-0-0-0				
30	Adrian McDonald	S	5-9	190	22	3/18/94	R	Houston	FA-'16	0-0-0-0				
42	Trevor Williams	CB	5-11	191	23	9/15/93	R	Penn State	FA-'16	0-0-0-0				
44	Andre Williams	RB	6-0	220	24	8/28/92	3	Boston College	W (NYG)-'16	0-0-0-2				
46	Christopher Landrum	OLB	6-2	245	24	9/14/92	R	Jacksonville State	FA-'16	0-0-0-0				
49	Ben Gardner	OLB	6-4	270	25	4/29/91	2	Stanford	FA-'15	0-0-0-0				
82	Jake McGee	TE	6-6	250	25	9/19/91	R	Florida	FA-'16	0-0-0-0				
88	Austin Traylor	TE	6-3	255	23	9/3/93	R	Wisconsin	FA-'16	0-0-0-0				
89	Isaiah Burse	WR	5-10	187	24	12/8/91	2	Fresno State	FA-'15	1-0-0-1				
96	Kaleb Eulls	DT	6-4	309	25	6/28/91	2	Mississippi State	FA-'16	0-0-0-0				

	San Diego Chargers 2016 Practice Squad Alpha Roster – (as of Sept. 27, 2016)											
No.	Name	Pos.	Ht.	Wt.	Age	Exp.	College	High School	Hometown			
89	Burse, Isaiah	WR	5-10	187	24	2	Fresno State	Modesto Christian	Modesto, Calif.			
96	Eulls, Kaleb	DT	6-4	309	25	2	Mississippi State	Yazoo County	Yazoo County, Miss.			
49	Gardner, Ben	OLB	6-4	270	25	2	Stanford	Homestead	Mequon, Wis.			
46	Landrum, Christopher	OLB	6-2	245	24	R	Jacksonville State	Sweet Water	Sweet Water, Ala.			
30	McDonald, Adrian	S	5-9	190	22	R	Houston	Eisenhower	Lawton, Okla.			
82	McGee, Jake	TE	6-6	250	25	R	Florida	Collegiate School	Richmond, Va.			
88	Traylor, Austin	TE	6-3	255	23	R	Wisconsin	Walnut Ridge	Columbus, Ohio			
44	Williams, Andre	RB	6-0	220	24	3	Boston College	Parkland	Allentown, Pa.			
7	Williams, Dom	WR	6-2	200	23	R	Washington State	Garey	Pomona, Calif.			
42	Williams, Trevor	СВ	5-11	191	23	R	Penn State	Calvert Hall College	Baltimore, Md.			

San Diego Chargers 2016 Coaching Staff

Head Coach	Mike McCoy
Defensive Coordinator	John Pagano
Offensive Coordinator	Ken Whisenhunt
Special Teams Coordinator	Craig Aukerman
Linebackers	Bob Babich
Offensive Line	Jeff Davidson
Assistant Offensive Line	Dave DeGuglielmo
Senior Offensive Assistant	Fred Graves
Assistant Defensive Backs	Chris Harris
Strength and Conditioning	Kent Johnston
Assistant Linebackers	Bobby King
Assistant Strength and Conditioning	Rick Lyle
Tight Ends	John McNulty
Defensive Backs	Ron Milus
Offensive Assistant	Tommy Rees
Quality Control—Offense/Special Assistant to the Hea	nd CoachMark Ridgley
Quality Control—Defense	Chris Shula
Wide Receivers	Nick Sirianni
Defensive Line	Giff Smith
Quarterbacks	Shane Steichen
Assistant Special Teams	Marquice Williams
Running Backs	Ollie Wilson

San Diego Chargers Pronunciation Guide – Active Roster

Jahleel (jah-LEEL) Addae (uh-DIE)

Jerry Attaochu (uh-TAU-choo)

Jatavis (juh-TAY-vis) Brown

Asante (uh-SON-tay) Cleveland

Pierre **Desir** (duh-ZEER)

 $Nick \ \textbf{Dzubnar} \ (duh\text{-}ZOOB\text{-}nar)$

Drew Kaser (KAY-zer)

Corey Liuget (LEE-jit)

Craig Mager (MAY-gur)

Brandon **Mebane** (me-BANE)

Tenny Palepoi (PAL-uh-poy)

Darius **Philon** (PHI-lawn)

Caraun (car-AWN) Reid

Max Tuerk (Turk)

Griff Whalen (WAY-lin)

Tourek (TORE-ick) Williams

Tyrell (TIE-rell) Williams

San Diego Chargers 2016 Depth Chart

(as of September 27, 2016)

OFFENSE

WR	15 DONTRELLE INMAN	16 Tyrell Williams		
LT	77 KING DUNLAP	78 Tyreek Burwell		
LG	74 ORLANDO FRANKLIN	79 Kenny Wiggins		
С	68 MATT SLAUSON	62 Max Tuerk		
RG	76 D.J. FLUKER	73 Spencer Pulley		
RT	72 JOE BARKSDALE	75 Chris Hairston		
TE	85 ANTONIO GATES	84 Sean McGrath	86 Hunter Henry	45 Asante Cleveland
WR	12 TRAVIS BENJAMIN	83 Griff Whalen		
QB	17 PHILIP RIVERS	10 Kellen Clemens		
FB	34 DEREK WATT			
RB	28 MELVIN GORDON	27 Kenneth Farrow	33 Dexter McCluster	

DEFENSE

DE	93	DARIUS PHILON	95	Tenny Palepoi	99	Joey Bosa
NT	92	BRANDON MEBANE	90	Ryan Carrethers		
DT	94	COREY LIUGET	91	Caraun Reid		
OLB	54	MELVIN INGRAM	97	Jerry Attaochu		
ILB	50	MANTI TE'O	<u>57</u>	Jatavis Brown		
ILB	52	DENZEL PERRYMAN	48	Nick Dzubnar	<u>53</u>	Joshua Perry
OLB	51	KYLE EMANUEL	58	Tourek Williams		
LCB	24	BRANDON FLOWERS	26	Casey Hayward	40	Pierre Desir
RCB	22	JASON VERRETT	29	Craig Mager		
SS	37	JAHLEEL ADDAE	31	Adrian Phillips		
FS	20	DWIGHT LOWERY	25	Darrell Stuckey	23	Dexter McCoil

SPECIAL TEAMS

Р	8	DREW KASER
K	2	JOSH LAMBO
Н	8	DREW KASER
LS	47	MIKE WINDT
KR	29	CRAIG MAGER
PR	12	TRAVIS BENJAMII

Rookies underlined

SAN DIEGO CHARGERS 2016 TRANSACTIONS

		SAN DIEGO CHARGERS	<u>S 2016 TRA</u>	<u>INSACTIONS</u>	
1/4	Isaiah Burse (WR)	re-signed		Deandre Reaves (WR-KR)	signed
	Richard Crawford (CB)	re-signed		Larry Scott (CB)	signed
	Ben Gardner (DE)	re-signed		Derek Watt (FB)	signed
	Chuka Ndulue (DT)	re-signed		Matt Weiser (TE)	signed
	Tim Semisch (TE)	re-signed		Dom Williams (WR)	signed
	Brad Sorensen (QB)				signed
1/5	Torrence Allen (WR)	re-signed		Carlos Wrav (DT)	signed
, -	Michael Huey (G)		5/12		waived
1/6	Kasey Redfern (P)		5/13		signed
1/11	Alex Bayer (TE)		3, 13	' '	signed
1/11	Keith Lewis (CB)	•			signed
		· · · · · · · · · · · · · · · · · · ·	E /16		
1/12	Craig Watts (G)		5/16		waived-injured
1/13	Dexter McCoil (ILB)				waived
3/3	Chi Chi Ariguzo (ILB)			, ,	signed
	Donald Brown (RB)				signed
	Donald Butler (ILB)		5/17		placed on "Reserve-Injured"
	Kavell Conner (ILB)	released			claimed off waivers
3/9	Joe Barksdale (T)	contract expired		Bryn Renner (QB)	waived
	Kellen Clemens (QB)	contract expired	5/24	Matt Daniels (S)	placed on "Reserve-Injured"
	Kellen Clemens (QB)	re-signed	5/25	James Ross (ILB)	signed
	Malcom Floyd (WR)	contract expired	6/1	Zeth Ramsay (T)	waived
	Antonio Gates (TE)	contract expired	6/2	Brett Boyko (T)	signed
	Ladarius Green (TE)	contract expired	6/13	Matt Daniels (S)	waived from "Reserve-Injured"
	Chris Hairston (T)		7/7		signed
	David Johnson (TE)	•	, 7/29		signed
	Cordarro Law (OLB)	•	,,=3		released
	Jeff Linkenbach (T)		7/30	, ,	d on "Physically Unable to Perform"
	Ricardo Mathews (DE)	· · · · · · · · · · · · · · · · · · ·	7/30	• • • • • •	signed
		· · · · · · · · · · · · · · · · · · ·	//31		waived-injured
	Joe Mays (ILB)	•		, ,	
	John Phillips (TE)				signed
	Kendall Reyes (DE)	· · · · · · · · · · · · · · · · · · ·	- / -		waived-injured
	Patrick Robinson (CB)	· · · · · · · · · · · · · · · · · · ·	8/1		placed on "Reserve-Injured"
	Brandian Ross (S)				placed on "Reserve-Injured"
	Damion Square (DT)		8/3	Jamaal Jones (WR)	waived-injured
	Cassius Vaughn (CB)			, ,	signed
	J.D. Walton (C)	contract expired	8/4	Jamaal Jones (WR)	placed on "Reserve-Injured"
	Eric Weddle (FS)	contract expired	8/9	Zamir Carlis (DT)	signed
	Kenny Wiggins (G-T)	re-signed		Jamaal Jones (WR)	waived from "Reserve-Injured"
3/10	Dwight Lowery (FS)	signed		Michael McQueen (T)	waived
	Brandon Mebane (NT)	signed		Kasey Redfern (P)	waived
3/11	Travis Benjamin (WR-KR)				signed
3/12	Dontrelle Inman (WR)		8/15	, ,	waived
3/14	Antonio Gates (TE)	=	-,		signed
3/15	Joe Barksdale (T)			` ,	placed on "Reserve-Injured"
0, 10	Casey Hayward (CB)				placed on "Reserve-Injured"
3/16	Damion Square (DT)	•	8/16		signed
3/24	Chris Hairston (T)	_	6/10		signed
-	* *		0/10		claimed from Jacksonville
3/25	Jahleel Addae (SS)	•	8/18		
3/30	Bryn Renner (QB)	9	0/40	• • •	waived-injured
4/5	Jeff Cumberland (TE)	•	8/19		placed on "Reserve-Injured"
4/13	Brad Sorensen (QB)		8/22		placed on "Reserve-Injured"
5/2	Mike Scifres (P)	released			signed
4/28	Joey Bosa (DE)	Drafted 1	8/24	, ,	waived from "Reserve-Injured"
4/29	Hunter Henry (TE)	Drafted 2	8/25		signed
	Max Tuerk (C)	Drafted 3		Tyler Marcordes (OLB)	waived-injured
4/30	Jatavis Brown (OLB)	Drafted 5	8/26	Tyler Marcordes (OLB)	placed on "Reserve-Injured"
	Donavon Clark (G)	Drafted 7	8/29	Torrence Allen (WR)	waived
	Drew Kaser (P)	Drafted 6		Joey Bosa (DE)	signed
	Joshua Perry (ILB)	Drafted 4		Greg Ducre (CB)	waived
	Derek Watt (FB)			• , ,	waived
5/10	Mike Bercovici (QB)			· ·	waived
5, 25	Jatavis Brown (OLB)	•		9 , ,	waived
	Terrell Chestnut (CB)	•			claimed from Atlanta
	• •	•		' '	
	Donavon Clark (G)	9			waived serve-Physically Unable to Perform"
	Kenneth Farrow (RB)	9	0/20		
	Sebastian Johansson (G)	9	8/30		waived-injured
	Tyler Johnstone (T)	9		` '	placed on "Reserve-Injured"
	Drew Kaser (P)			, ,	waived-injured
	Christopher Landrum (OLB)	_		, , ,	waived-injured
	Tyler Marcordes (OLB)	signed			released
	Adrian McDonald (S)	signed		Zach Mettenberger (QB)	waived
	Michael McQueen (T)	signed		Branden Oliver (RB)	placed on "Reserve-Injured"
	Joshua Perry (ILB)	signed		Dreamius Smith (RB)	waived-injured
	Shaq Petteway (OLB)	signed	8/31	Zamir Carlis (DT)	placed on "Reserve-Injured"
	Spencer Pulley (C)		-	• •	placed on "Reserve-Injured"
	/ \-/	2.62			,

	Tyler Johnstone (T)placed on "Reserve-Injured"	
	Dreamius Smith (RB)placed on "Reserve-Injured"	
9/1	Dreamius Smith (RB) waived from "Reserve-Injured"	
9/3	Rasheed Bailey (WR)waived roll Reserve injured	
3/3	Mike Bercovici (QB) waived	
	Brett Boyko (T) waived	
	Richard Crawford (CB) waived	
	Ben Gardner (OLB) waived	
	Gus Johnson (RB) waived	
	Kamal Johnson (DT)waived	
	Marcel Jones (G-T)waived	9/5
	Adrian McDonald (S) waived	3/3
	Chuka Ndulue (DT) waived	9/6
	Shaq Petteway (OLB)waived-injured	5,0
	Deandre Reaves (WR-KR) waived	9/9
	James Ross (ILB) waived	3,3
	Larry Scott (CB)waived	9/12
	Tim Semisch (TE) waived	5, 11
	Damion Squareplaced on "Reserve-Suspended"	9/19
	Chris Swain (FB) waived	3, 13
	Vi Teofilo (G) waived	9/20
	James Vaughters (OLB) waived	3,20
	Matt Weiser (TE) waived	9/22
	Dom Williams (WR) waived	3,
	Trevor Williams (CB) waived	9/24
9/4	Rasheed Bailey (WR)placed on "Reserve-Injured"	5, = .
5, .	Asante Cleveland (TE) waived	9/27
	Pierre Desir (CB)	5, 2,
	Kaleb Eulls (DT)signed to practice squad	
	, , , , , , , , , , , , , , , , , , , ,	

Reserve-Injured"		Ben Gardner (OLB) signed to practice squad
Reserve-Injured"		Christopher Landrum (OLB)waived
Reserve-Injured"		Adrian McDonald (S) signed to practice squad
waived-injured		Shaq Petteway (OLB)placed on "Reserve-Injured"
waived		Caraun Reid (DT)claimed from Detroit
waived		Austin Shepherd (T) signed to practice squad
waived		Andre Williams (RB)claimed from New York Giants
waived		Dom Williams (WR) signed to practice squad
waived		Steve Williams (CB)waived
waived		Trevor Williams (CB) signed to practice squad
waived	9/5	Jonathan Krause (WR) signed to practice squad
waived		Jake McGee (TE) signed to practice squad
waived	9/6	Asante Cleveland (TE) signed to practice squad
waived-injured		Christopher Landrum (OLB) signed to practice squad
waived	9/9	Rasheed Bailey (WR) waived from "Reserve-Injured"
waived		Shaq Petteway (OLB) waived from "Reserve-Injured"
waived	9/12	Keenan Allen (WR)placed on "Reserve-Injured"
waived		Joey Bosa (DE)roster exemption lifted
rve-Suspended"	9/19	Griff Whalen (WR)signed
waived		Danny Woodhead (RB)placed on "Reserve-Injured"
waived	9/20	Isaiah Burse (WR)waived
waived		Dexter McCluster (RB)signed
waived	9/22	Isaiah Burse (WR)re-signed to practice squad
waived		Jonathan Krause (WR)released from practice squad
waived	9/24	Asante Cleveland (TE) signed to active roster
Reserve-Injured"		Andre Williams (RB)waived
waived	9/27	Terrell Chestnut (CB) waived from "Reserve-Injured"
from Cleveland		Andre Williams (RB)re-signed to practice squad

2016 TEAM & INDIVIDUAL STATS

SAN DIEGO CHARGERS / WEEK 3 / THROUGH SUNDAY, SEPTEMBER 25, 2016

WON 1, LOST 2 09/11 L 27-33 OT 09/18 W 38-14 09/25 L 22-26 10/02 10/09 10/13 10/23 10/30 11/06 11/13 11/27 12/04 12/11 12/18 12/24 01/01	at Kansas City Jacksonville at Indianapolis New Orleans at Oakland Denver at Atlanta at Denver Tennessee Miami at Houston Tampa Bay at Carolina Oakland at Cleveland Kansas City S.D.	52,165	* RUSHING Gordon Woodhead Rivers Farrow Benjamin Clemens TEAM OPPONENTS * RECEIVING Benjamin Ty. Williams Gordon Henry Allen Gates Woodhead Inman	No. Yds Avg Long TD 54 194 3.6 21 4 19 116 6.1 23 0 4 21 5.3 10 0 4 13 3.3 4 0 1 -1 -1.0 -1 0 2 -15 0 0 84 342 4.1 23 4 56 245 4.4 24 4 No. Yds Avg Long TD 17 229 13.5 45t 2 11 201 18.3 44t 1 7 61 8.7 25 0 6 96 16.0 33 0 6 63 10.5 15 0 6 35 5.8 8 1 6 35 5.8 12 1 5 45 9.0 14
TOTAL FIRST DOWN	S 67	70	McCluster	2 9 4.5 6 0
Rushing	21	18	McGrath	1 13 13.0 13 0
Passing	38	45	D. Watt	1 6 6.0 6 0
Penalty 3rd Down: Made	8 /Att 18/39	7 9/34	TEAM OPPONENTS	68 793 11.7 45t 5 89 1023 11.5 63t 5
3rd Down Pct.	46.2	26.5	* INTERCEPTIONS	No. Yds Avg Long TD
4th Down: Made	/Att 0/0	4/5	Hayward	3 50 16.7 31 0
4th Down Pct.	0.0	80.0	Verrett	1 0 0.0 0 0
POSSESSION AVG. TOTAL NET YARDS	31:10 1101	28:50 1211	TEAM	4 50 12.5 31 0 0 0 0
Avg. Per Game	367.0	403.7	OPPONENTS * PUNTING	No. Yds Avg Net TB In Lg B
Total Plays	190	198	Kaser	12 472 39.3 35.7 0 3 56 0
Avg. Per Play	5.8	6.1	TEAM	12 472 39.3 35.7 0 3 56 0
NET YARDS RUSHIN		245	OPPONENTS	12 497 41.4 37.3 1 6 56 0
Avg. Per Game Total Rushes	114.0 84	81.7 56	* PUNT RETURNS Benjamin	Ret FC Yds Avg Long TD 5 0 29 5.8 12 0
NET YARDS PASSIN		966	TEAM	5 0 29 5.8 12 0
Avg. Per Game	253.0	322.0	OPPONENTS	7 3 44 6.3 14 0
Sacked/Yards L		7/57	* KICKOFF RETURNS	No. Yds Avg Long TD
Gross Yards Att./Completion	793 ns 100/68	1023 135/89	Mager McCluster	3 63 21.0 23 0 2 39 19.5 24 0
Completion Pct		65.9	TEAM	5 102 20.4 24 0
Had Intercepte		4	OPPONENTS	5 100 20.0 24 0
PUNTS/AVERAGE	12/39.3	12/41.4	* FIELD GOALS	1-19 20-29 30-39 40-49 50+
NET PUNTING AVG.	12/35.7	12/37.3	Lambo	0/ 0 4/ 4 1/ 1 1/ 1 0/1 0/ 0 4/ 4 1/ 1 1/ 1 0/1
PENALTIES/YARDS FUMBLES/BALL LOS	18/133 T 5/4	30/205 3/2	TEAM OPPONENTS	0/ 0 4/ 4 1/ 1 1/ 1 0/1 0/ 0 0/ 0 3/ 3 1/ 1 0/1
TOUCHDOWNS	10	9		N)(25G)(42G,34G,27G)
Rushing	4	4	OPP: (47G,33G)(54N	I)(38G,33G)
Passing	5	5		
Returns * SCORE BY PERIO	1 DS Q1 Q2 Q3	0 Q4 OT PTS		
TEAM	14 41 23	9 0 87		
OPPONENTS	13 3 14	37 6 73		
	D-Ru-Pa-Rt K-PAT	FG S PTS		
	0 0 0 0 9/10 4 4 0 0	6 / 7 0 27 0 24		
	2 0 2 0	0 12		
Gates	1 0 1 0	0 6		
	1 0 0 1	0 6		
-	1 0 1 0 1 0 1 0	0 6 0 6		
TEAM 1		6/7087		
	9 4 5 0 7/7	4/5073		
2-Pt Conv: TM 0-	•			
	Attaochu 1, Brow			
Mebane 1, Perrym FUM/LOST: Benjam	an I, Reid I, IM in 2/1, Rivers 2,			
Henry 1/1	, _, v C_L	- <i>r</i>		
-		_		
* PASSING	Att Cmg	_		int Int% Long Sack/Lost Rating
Rivers Clemens	99 (58 793 68.' 0 0 0.0		0 0.0 45t 6/ 34 109.5 0 0.0 0/ 0 39.6
TEAM		58 793 68.0		0 0.0 45t 6/ 34 108.5
0000000000	125 /	00 1000 65	0 7 50 5 3 7	4 2 0 62+ 17/ 17/ 00 6

" PASSING	ALL	CILIP	ias	CIIID&	YUS/ALL	TΠ	IDe	TIIL	TIIL	Long	Sack/	LOSL	Rating
Rivers	99	68	793	68.7	8.01	5	5.1	0	0.0	45t	6/	34	109.5
Clemens	1	0	0	0.0	0.00	0	0.0	0	0.0		0/	0	39.6
TEAM	100	68	793	68.0	7.93	5	5.0	0	0.0	45t	6/	34	108.5
OPPONENTS	135	89	1023	65.9	7.58	5	3.7	4	3.0	63t	7/	57	88.6

2016 DEFENSIVE STATSProvided by coaching staff

Defensive Line	Т	А	тт	TFL	sk	Yards	PR	QB Hits	INT	FF	FR	PD
Corey Liuget	5	6	11	3			9	2			1	
Brandon Mebane	5	4	9	1	1	10	6	4				
Darius Philon	3	3	6	1			3	2				
Caraun Reid	3	1	4	2	1	9	6	3			1	1
Tenny Palepoi	1	1	2				4	1				
Joey Bosa												
Ryan Carrethers												
Damion Square												
Linebackers	Т	Α	TT	TFL	SK	Yards	PR	QB Hits	INT	FF	FR	PD
Manti Te'o	11	10	21	2								
Denzel Perryman	12	8	20	1	1	3	2	2				1
Jatavis Brown	8	5	13	3	1	11	1	1		1		5
Kyle Emanuel	9	2	11	2			2			1		
Melvin Ingram	6	1	7	2	2	10	10	3		1		1
Nick Dzubnar	2	2	4				1	1				
Jerry Attaochu	1	1	2	1	1	14	5	3				
Tourek Williams	0	1	1				1					1
Joshua Perry												
Secondary	T	Α	TT	TFL	SK	Yards	PR	QB Hits	INT	FF	FR	PD
Brandon Flowers	16	3	19	3								1
Dwight Lowery	13	0	13									1
Jahleel Addae	11	2	13	2								
Casey Hayward	7	3	10	1					3			5
Dexter McCoil	6	2	8									2
Jason Verrett	5	2	7						1			2
Adrian Phillips	3	0	3				1	1				
Craig Mager	2	0	2	1								
Pierre Desir	1	0	1									2
Darrell Stuckey												

2016 SPECIAL TEAMS STATSProvided by play-by-plays

Special Teams	Т	Α	TT	FF	FR	BL
Darrell Stuckey	2	0	2			
Tourek Williams	2	0	2			
Jerry Attaochu	1	1	2			
Jatavis Brown	0	2	2			
Casey Hayward	1	0	1			
Craig Mager	1	0	1			
Joshua Perry	1	0	1			
Denzel Perryman	1	0	1			
Derek Watt	1	0	1			
Jason Verrett	0	0	1		1	

PASSIN	IG:	P.Rivers											
Date	Орр.	Att.	Cmp.	Yds.	Cmp%	Yds/Att.	TD	TD%	INT	INT%	LG	Sack/Lost	Rating
9/11	at Kansas City	36	25	243	69.4	6.75	1	2.8	0	0	38	1-10	97.3
9/18	Jacksonville	24	17	220	70.8	9.17	4	16.7	0	0	45t	3-13	138.9
9/25	at Indianapolis	39	26	330	66.7	8.46	0	0	0	0	43	2-11	92.9
10/2	New Orleans	I											
10/9	at Oakland												
10/13	Denver												
10/23	at Atlanta												
10/30	at Denver												
11/6	Tennessee												
11/13	Miami												
11/27	at Houston												
12/4	Tampa Bay												
12/11	at Carolina												
12/18	Oakland												
12/24	at Cleveland												
1/1	Kansas City												
SEASO	N TOTALS	99	68	793	68.7	8.01	5	5.1	0	0	45t	6-34	109.5
CAREE	R TOTALS	5,438	3,530	42,240	64.9	7.8	286	5.3	135	2.5	81t	332-2,024	95.7

Single-game Highs

Attempts — 65 at Green Bay Oct. 18, 2015

Completions — 43 at Green Bay Oct. 18, 2015

Yards — 503 at Green Bay Oct. 18, 2015

Passing TDs — 4 (8 times) Last: vs. Jax. Sept. 18, 2016

Interceptions — 4 vs. Denver Oct. 15, 2012

Long — 81t vs. Baltimore Sept. 20, 2009

Long Touchdown — 81t vs. Baltimore Sept. 20, 2009

Completion Percentage — .900 vs. Kansas City Nov. 1, 2012

Passer Rating — 151.4, at Denver Oct. 7, 2007

PASSIN	<u>G:</u>	K. Clemen	<u>ns</u>										
Date	Орр.	Att.	Cmp.	Yds.	Cmp%	Yds/Att.	TD	TD%	INT	INT%	LG	Sack/Lost	Rating
9/11	at Kansas City		DNP										
9/18	Jacksonville	1	0	0	0	0	0	0	0	0	0	0	39.6
9/25	at Indianapolis		DNP										
10/2	New Orleans												
10/9	at Oakland												
10/13	Denver												
10/23	at Atlanta												
10/30	at Denver												
11/6	Tennessee												
11/13	Miami												
11/27	at Houston												
12/4	Tampa Bay												
12/11	at Carolina												
12/18	Oakland												
12/24	at Cleveland												
1/1	Kansas City												
SEASO	N TOTALS	1	0	0	0	0	0	0	0	0	0	0	0
CAREE	R TOTALS	630	344	4,017	54.6	6.4	16	2.5	20	3.2	81t	66/401	69.4

Single-game Highs

Attempts — 42 vs. Washington Nov. 4, 2007

Completions — 25 vs. Cincinnati Dec. 18, 2011

Yards — 286 vs. Cleveland Dec. 9, 2007

Passing TDs — 2 (2 times) Last: vs. New Orleans Dec. 15, 2013

Interceptions — 2 (6 times) Last: at Seattle Dec. 29, 2013

Long — 81t at Indianapolis Nov. 10, 2013

 ${\bf Completion\ Percentage --.833\ at\ Minnesota\ Sept.\ 27,\ 2015}$

Passer Rating — 150.0 at Minnesota Sept. 27, 2015

RUSHING	<u> </u>	M. Gordon					D.Woodhe	ad_				Farrow				· <u> </u>
Date	Орр.	No.	Yds.	Avg.	LG	TD	No.	Yds.	Avg.	LG	TD	No.	Yds.	Avg.	LG	TD
9/11	at Kansas City	14	57	4.1	17	2	16	89	5.6	21	0		DNP			
9/18	Jacksonville	24	102	4.3	21	1	3	27	9	23	0	4	13	3.3	4	0
9/25	at Indianapolis	16	35	2.2	7	1		IR				0	0	0	0	0
10/2	New Orleans															
10/9	at Oakland															
10/13	Denver															
10/23	at Atlanta	1														
10/30	at Denver															
11/6	Tennessee	1														
11/13	Miami															
11/27	at Houston	1														
12/4	Tampa Bay															
12/11	at Carolina															
12/18	Oakland															
12/24	at Cleveland															
1/1	Kansas City															
SEASON	TOTALS	54	194	3.6	21	4	19	116	6.1	23	0	4	13	3.3	4	0
CARFER	TOTALS	238	835	3.5	27	4	503	2182	4.3	36t	15	4	13	3.3	4	0

Rush Attempts — 24 vs. Jacksonville Sept. 18, 2016 Rush Yards — 102 vs. Jacksonville Sept. 18, 2016 Rush Long — 27 at Cincinnati Sept. 20, 2015 Rush TDs — 2 at Kansas City Sept. 11, 2016 Rush Long TD — 5t at Kansas City Sept. 11, 2016

Rush Attempts — 16 at Kansas City Sept. 11, 2016 Rush Yards — 93 at Buffalo Dec. 26, 2010 Rush Long — 36t vs. Indianapolis Nov. 21, 2010 Rush TDs — 2 (2 times) Last: vs. Detroit Sept. 13, 2015

Rush Attempts — 4 vs. Jacksonville Sept. 18, 2016 Rush Yards — 13 vs. Jacksonville Sept. 18, 2016 Rush Long — 4 vs. Jacksonville Sept. 18, 2016 Rush TDs —

RUSHING		Rivers					Williams					D. Watt				
Date	Орр.	No.	Yds.	Avg.	LG	TD	No.	Yds.	Avg.	LG	TD	No.	Yds.	Avg.	LG	TD
9/11	at Kansas City	2	9	4.5	10	0		INA				0	0	0	0	0
9/18	Jacksonville	1	10	10	10	0		INA				0	0	0	0	0
9/25	at Indianapolis	1	2	2	2	0		NOR				0	0	0	0	0
10/2	New Orleans															,
10/9	at Oakland															
10/13	Denver															
10/23	at Atlanta															
10/30	at Denver															
11/6	Tennessee															
11/13	Miami															
11/27	at Houston															
12/4	Татра Вау															
12/11	at Carolina			***************************************				***************************************								
12/18	Oakland															
12/24	at Cleveland															
1/1	Kansas City						•					_				
SEASON 1	TOTALS	4	21	5.3	10	0						0	0	0	0	0
CAREER 1		307	561	1.8	18	3	305	978	3.2	50t	8	0	0	0	0	0

Rush Attempts — 11 vs. Seattle Sept. 14, 2014 Rush Yards — 24 vs. Pittsburgh Oct. 8, 2006 Rush Long — 18 vs. Houston Sept. 9, 2013 Rush TDs — 1 (3x) Last at Denver Oct. 9, 2011 Rush Long TD — 5t vs. Miami Sept. 27, 2009

Rush Attempts — 26 at St. Louis Dec. 21, 2014 Rush Yards — 131 at Tennessee Dec. 7, 2014 Rush Long — 50t at Tennessee Dec. 7, 2014 Rush TDs — 1 (8x) Last: vs. Washington Sept. 24, 2015 Rush TDs —

Rush Attempts — Rush Yards — Rush Long —

RUSHING		D. McClus	<u>ster</u>													
Date	Орр.	No.	Yds.	Avg.	LG	TD	No.	Yds.	Avg.	LG	TD	No.	Yds.	Avg.	LG	TD
9/11	at Kansas City		NOR													
9/18	Jacksonville	I	NOR													
9/25	at Indianapolis	0	0	0	0	0										
10/2	New Orleans															
10/9	at Oakland															
10/13	Denver															
10/23	at Atlanta	1														
10/30	at Denver															
11/6	Tennessee	1														
11/13	Miami															
11/27	at Houston															
12/4	Tampa Bay															
12/11	at Carolina															
12/18	Oakland															
12/24	at Cleveland															
1/1	Kansas City						•									
SEASON	TOTALS	0	0	0	0	0										
CAREER	TOTALS	247	1,040	4.2	44	2]				

Rushing Attempts — 12 at Denver Jan. 1, 2012
Rushing Yards — 98 at Cleveland Sept. 20, 2015
Rushing TDs — 1 (2x) Last: vs. Carolina Nov. 15, 2015
Rushing Long — 44 at Cleveland Sept. 20, 2015
Rushing Long TD — 25 vs. Carolina Nov. 15, 2015

RUSHING	i															
Date	Орр.	No.	Yds.	Avg.	LG	TD	No.	Yds.	Avg.	LG	TD	No.	Yds.	Avg.	LG	TD
9/11	at Kansas City											_				
9/18	Jacksonville															
9/25	at Indianapolis															
10/2	New Orleans															
10/9	at Oakland															
10/13	Denver	Ĭ										_				
10/23	at Atlanta															
10/30	at Denver															
11/6	Tennessee															
11/13	Miami															
11/27	at Houston															
12/4	Tampa Bay															
12/11	at Carolina															
12/18	Oakland															
12/24	at Cleveland															
1/1	Kansas City															
SEASON	TOTALS															
CAREER	TOTALS						Ī									

RECEIVI	NG	<u>Allen</u>					<u>Bejnamin</u>					<u>Inman</u>				
Date	Орр.	No.	Yds.	Avg.	LG	TD	No.	Yds.	Avg.	LG	TD	No.	Yds.	Avg.	LG	TD
9/11	at Kansas City	6	63	10.5	15	0	7	32	4.6	8	0	1	6	6	6	0
9/18	Jacksonville]	IR				6	115	19.2	45t	2	1	7	7	7	0
9/25	at Indianapolis		IR				4	82	20.5	43	0	3	32	10.7	14	0
10/2	New Orleans															
10/9	at Oakland															
10/13	Denver															
10/23	at Atlanta															
10/30	at Denver															
11/6	Tennessee															
11/13	Miami															
11/27	at Houston															
12/4	Tampa Bay															
12/11	at Carolina															
12/18	Oakland															
12/24	at Cleveland	1														
1/1	Kansas City						-									
SEASON	TOTALS	6	63	10.5	15	0	17	229	13.5	45t	2	5	45	9	14	0
CAREER	TOTALS	221	2617	11.8	43t	16	126	1,912	15.2	69t	12	52	689	13.3	68	3

Receptions — 15 vs. Detroit Sept. 13, 2015 Receiving Yards — 166 vs. Detroit Sept. 13, 2015 Receiving Long — 43t vs. N.Y. Giants Dec. 8, 2013

Receiving Yards — 117 vs. Denver Oct. 18, 2015 Receiving Long — 69t vs. Washington Dec. 16, 2012

Receptions —9 vs. Denver Oct. 18, 2015

Receptions — 8 at Oakland Dec. 24, 2015 Receiving Yards — 88 vs. Cleveland Oct. 4, 2015 Receiving Long — 68 vs. Cleveland Oct. 4, 2015 Receiving TDs — 2 (4x) Last: at Minnesota Sept. 27, 2015 Receiving TDs — 2 (3x) Last: vs Jacksonville Sept. 18, 2016 Receiving TDs — 1 (3x) Last: at Oakland Dec. 24, 2015

Receiving Long TD — 7t at Oakland Dec. 24, 2015

RECEIVII	NG	Ty. Willian	ns_				Burse					Whalen				
Date	Орр.	No.	Yds.	Avg.	LG	TD	No.	Yds.	Avg.	LG	TD	No.	Yds.	Avg.	LG	TD
9/11	at Kansas City	2	71	35.5	38	0		Inactive					NOR			
9/18	Jacksonville	3	61	20.3	44t	1	0	0	0	0	0		NOR			
9/25	at Indianapolis	6	69	11.5	22	0		PS				0	0	0.0	0	0
10/2	New Orleans															
10/9	at Oakland															
10/13	Denver															
10/23	at Atlanta															
10/30	at Denver															
11/6	Tennessee															
11/13	Miami															
11/27	at Houston															
12/4	Tampa Bay															
12/11	at Carolina															
12/18	Oakland															
12/24	at Cleveland															
1/1	Kansas City											•				
SEASON	TOTALS	11	201	18.3	44t	1	0	0	0	0	0	0	0	0	0	0
CAREER	TOTALS	13	291	22.4	80t	2	0	0	0	0	0	45	487	10.8	38	3

Receptions — 6 at Indianapolis Sept. 25, 2016 Receiving Yards — 90 at Denver Jan. 3, 2016 Receiving Long — 80t at Denver Jan. 3, 2016

Receptions — Receiving Yards — Receiving Long —

Receiving TDs — 1 (2x) Last: vs. Jacksonville Sept. 18, 201 Receiving TDs —

Receptions —7 at Kansas City Dec. 22, 2013 Receiving Yards — 80 at Kansas City Dec. 22, 2013 Receiving TDs — 1 (3x) Last: vs. New England Oct. 18, 201 Receiving Long — 18t vs. NewEngland Oct. 18, 2015

RECEIVING	3	Gates					McGrath					Henry				
Date	Орр.	No.	Yds.	Avg.	LG	TD	No.	Yds.	Avg.	LG	TD	No.	Yds.	Avg.	LG	TD
9/11	at Kansas City	3	20	6.7	8	0	0	0	0	0	0	1	20	20	20	0
9/18	Jacksonville	3	15	5	7	1	0	0	0	0	0	0	0	0	0	0
9/25	at Indianapolis	Ī	INA				1	13	13	13	0	5	76	15.2	33	0
10/2	New Orleans	I														
10/9	at Oakland	Ī														
10/13	Denver	Ī														
10/23	at Atlanta	Ī														
10/30	at Denver															
11/6	Tennessee	Ī														
11/13	Miami	Ī										_				
11/27	at Houston	Ī														
12/4	Tampa Bay															
12/11	at Carolina															
12/18	Oakland															
12/24	at Cleveland	Î														
1/1	Kansas City											•				
SEASON T	OTALS	6	35	5.8	8	1	1	13	13	13	0	6	96	16	33	0
CAREER T	OTALS	850	10,679	12.6	72t	105	27	315	11.7	25	2	6	96	16	33	0

Receptions — 13 vs. Miami Dec. 11, 2005 Receiving Yards — 167 at Cleveland Dec. 6, 2009 Receiving Long — 72t at Cleveland Dec. 19, 2004 Receiving TDs — 3 (3x) Last: vs. Sea. Sept. 14, 2014 Receptions — 5 vs. New York Giants Sept. 29, 2013 $Receiving\ Yards --64\ vs.\ New\ York\ Giants\ Sept.\ 29,\ 2013\ \ Receiving\ Yards --76\ at\ Indianapolis\ Sept.\ 25,\ 2016$ Receiving Long — 25 at Tennessee Oct. 6, 2013 Receiving TDs — 1 (2x) Last: at Oakland Dec. 15, 2013

TD

LG

Receiving Long TD — 6t at Oakland Dec. 15, 2013

Receptions — 5 at Indianapolis Sept. 25, 2016 33 at Indianapolis Sept. 25, 2016 Receiving TDs —

RECEIVI	NG								
Date	Орр.	No.	Yds.	Avg.	LG	TD	No.	Yds.	P
9/11	at Kansas City								
9/18	Jacksonville	1							
9/25	at Indianapolis]							
10/2	New Orleans								
10/9	at Oakland								
10/13	Denver								
10/23	at Atlanta								
10/30	at Denver								
11/6	Tennessee								
11/13	Miami								
11/27	at Houston								
12/4	Tampa Bay								
12/11	at Carolina								
12/18	Oakland								
12/24	at Cleveland								
1/1	Kansas City								
SEASON	I TOTALS								
CAREER	RTOTALS						•		

RECEIVING		Gordon						<u>l</u>	<u>Farrow</u>							
Date	Орр.	No.	Yds.	Avg.	LG	TD	No.	Yds.	Avg.	LG	TD	No.	Yds.	Avg.	LG	TD
9/11	at Kansas City	0	0	0	0	0	5	31	6.2	12	1		DNP			
9/18	Jacksonville	3	18	6	11	0	1	4	4	4	0	0	0	0	0	0
9/25	at Indianapolis	4	43	10.8	25	0		IR				0	0	0	0	0
10/2	New Orleans															
10/9	at Oakland															
10/13	Denver	Ī														
10/23	at Atlanta															
10/30	at Denver															
11/6	Tennessee															
11/13	Miami															
11/27	at Houston															
12/4	Tampa Bay															
12/11	at Carolina															
12/18	Oakland															
12/24	at Cleveland															
1/1	Kansas City											_				
SEASON	TOTALS	7	61	8.7	25	0	6	35	5.8	12	1	0	0	0	0	0
CAREER	TOTALS	40	253	6.3	25	0	267	2,498	9.4	61	17	0	0	0	0	0

Receptions — 7 vs. Pittsburgh Oct. 12, 2015 Receiving Yards — 52 vs. Pittsburgh Oct. 12, 2015 Receiving Long — 25 at Indianapolis Sept. 25, 2016 Receiving TDs — Receiving Long TD —

Receptions — 11 vs. Oakland Oct. 25, 2015 Receiving Yards — 104 vs. NY Jets Dec. 6, 2010 Receiving Long — 61 vs. Cleveland Browns Oct. 4, 2015 Receiving Long — Receiving TDs — 3 vs. Miami Dec. 20, 2015 Receiving Long TD — 26t vs. Dallas Sept. 29, 2013

Receptions — Receiving Yards — Receiving TDs —

RECEIVING		A. Williams	<u>i</u>				Watt					McCluster				
Date	Орр.	No.	Yds.	Avg.	LG	TD	No.	Yds.	Avg.	LG	TD	No.	Yds.	Avg.	LG	TD
9/11	at Kansas City		INA				0	0	0.0	0	0		NOR			
9/18	Jacksonville		INA				0	0	0	0	0		NOR			
9/25	at Indianapolis		NOR				1	6	6	6	0	2	9	4.5	6	0
10/2	New Orleans															
10/9	at Oakland															
10/13	Denver															
10/23	at Atlanta															
10/30	at Denver															
11/6	Tennessee															
11/13	Miami															
11/27	at Houston															
12/4	Tampa Bay															
12/11	at Carolina															
12/18	Oakland															
12/24	at Cleveland															
1/1	Kansas City															
SEASON T	OTALS	0	0	0	0	0	1	6	6	6	0	2	9	4.5	6	0
CAREER T	OTALS	19	137	7.2	24	0	1	6	6.0	6	0	231	1966	8.5	49	7

 $Receptions \, - \, 3 \, (2x) \, Last: \, vs. \, Philadelphia \, Dec. \, 28, \, 2014 \quad Receptions \, - \, 1 \, at \, Indianapolis \, Sept. \, 25, \, 2016$ Receiving Yards — 24 vs. Indianapolis Nov. 3, 2014 Receiving Long — 24 vs. Indianapolis Nov. 3, 2014

Receiving Yards — 6 at Indianapolis Sept. 25, 2016 Receiving Long — 6 at Indianapolis Sept. 25, 2016 Receiving TDs —

Receptions —7 (3x) Last: vs. San Diego Nov. 24, 2013 Receiving Yards — 89 vs. Oakland Dec. 24, 2011 Receiving TDs — 1 (7x) Last: vs. Miami Oct. 18, 2015 Receiving Long — 49 vs. Oakland Dec. 24, 2011 Receiving Long TD — 38t at Chicago Dec. 4, 2011

PUNT R	ETURNS	Benjamin			•	•	•	Mager	•				•
Date	Орр.	No.	Yds.	Avg.	LG	FC	TD	No.	Yds.	Avg.	LG	FC	TD
9/11	at Kansas City	2	8	4	7	0	0	0	0	0.0	0	0	0
9/18	Jacksonville	2	21	10.5	12	0	0	0	0	0	0	0	0
9/25	at Indianapolis	1	0	0	0	0	0	0	0	0	0	0	0
10/2	New Orleans												
10/9	at Oakland												
10/13	Denver												
10/23	at Atlanta												
10/30	at Denver												
11/6	Tennessee												
11/13	Miami												
11/27	at Houston												
12/4	Tampa Bay												
12/11	at Carolina												
12/18	Oakland												
12/24	at Cleveland												
1/1	Kansas City							•					
SEASO	N TOTALS	5	29	5.8	12	0	0	0	0	0	0	0	0
CAREE	R TOTALS	73	886	12.1	93t	26	3	1	2	2.0	2	1	0

Punt Returns — 7 vs. Buffalo Oct. 3, 2013

Punt Return Yards — 179 vs. Buffalo Oct. 3, 2013

Punt Return TDs — 1 (3x) Last: vs. Tennessee Sept. 20, 2015

Punt Return Long — 93t vs. Kansas City Dec. 9, 2012

Punt Returns — 1 at Oakland Dec. 24, 2015
Punt Return Yards — 2 at Oakland Dec. 24, 2015
Punt Return Long — 2 at Oakland Dec. 24, 2015

DUNT D	TUDNE	Ī											
PUNT RETURNS Date Opp.		No.	Yds.	Avg.	LG	FC	TD	No.	Yds.	Avg.	LG	FC	TD
9/11	at Kansas City	110.	145.	Avg.				110.	1 40.	Avg.			
9/18	Jacksonville	Ì											
9/25	at Indianapolis												
10/2	New Orleans	Ì											
10/9	at Oakland	İ											
10/13	Denver	ĺ											
10/23	at Atlanta	Ì											
10/30	at Denver	Ì											
11/6	Tennessee	Î											
11/13	Miami	Î											
11/27	at Houston	Î											
12/4	Tampa Bay	ĺ											
12/11	at Carolina												
12/18	Oakland	ĺ											
12/24	at Cleveland												
1/1	Kansas City												
SEASON	I TOTALS												

CAREER TOTALS

KO RETURNS		Mager					McCluster									
Date	Орр.	No.	Yds.	Avg	LG	TD	No.	Yds.	Avg	LG	TD	No.	Yds.	Avg	LG	TD
9/11	at Kansas City	2	43	21.5	23	0		NOR								
9/18	Jacksonville	0	0	0.0	0	0		NOR								
9/25	at Indianapolis	1	20	20.0	20	0	2	39	19.5	24	0					
10/2	New Orleans															
10/9	at Oakland															
10/13	Denver															
10/23	at Atlanta															
10/30	at Denver															
11/6	Tennessee															
11/13	Miami															
11/27	at Houston															
12/4	Tampa Bay															
12/11	at Carolina															
12/18	Oakland															
12/24	at Cleveland															
1/1	Kansas City															
SEASO	N TOTALS	3	63	21	23	0	2	39	19.5	24	0					
CAREE	R TOTALS	3	63	21	23	0	67	1,411	21.1	36	0					

Kickoff Returns — 2 at Kansas City Sept. 11, 2016 ${\sf Kickoff\,Return\,Long-23\,at\,Kansas\,City\,Sept.\,11,\,2016} \qquad {\sf Kickoff\,Return\,Long-36\,vs.\,Oakland\,Jan.\,2,\,2011}$ Kickoff Return TDs —

Kickoff Returns — 6 at Indianapolis Oct. 10, 2010 ${\sf Kickoff\ Return\ Yards-43\ at\ Kansas\ City\ Sept.\ 11,\ 2016} \qquad {\sf Kickoff\ Return\ Yards-141\ at\ Indianapolis\ Oct.\ 10,\ 2010}$

KO RETU	IRNS															
Date	Opp.	No.	Yds.	Avg	LG	TD	No.	Yds.	Avg	LG	TD	No.	Yds.	Avg	LG	TD
9/11	at Kansas City			-					-							
9/18	Jacksonville															
9/25	at Indianapolis															
10/2	New Orleans															
10/9	at Oakland															
10/13	Denver															
10/23	at Atlanta															
10/30	at Denver															
11/6	Tennessee															
11/13	Miami															
11/27	at Houston															
12/4	Tampa Bay															
12/11	at Carolina															
12/18	Oakland															
12/24	at Cleveland															
1/1	Kansas City															

SEASON TOTALS

CAREER TOTALS

PUNTING		Kaser						
Date	Орр.	No.	Yds.	Avg.	ТВ	In20	LG	Net
9/11	at Kansas City	5	178	35.6	0	0	48	28.6
9/18	Jacksonville	4	173	43.3	0	2	56	41
9/25	at Indianapolis	3	121	40.3	0	1	46	40.3
10/2	New Orleans	I						
10/9	at Oakland	Ĭ						
10/13	Denver	Ī						
10/23	at Atlanta	Ī						
10/30	at Denver	I						
11/6	Tennessee	I						
11/13	Miami	Ĭ						
11/27	at Houston	I						
12/4	Tampa Bay	I						
12/11	at Carolina							
12/18	Oakland							
12/24	at Cleveland							
1/1	Kansas City							
SEASON T	OTALS	12	472	39.3	0	3	56	35.7
CAREER 1	OTALS	12	472	39.3	0	3	56	35.7

Punts — 5 at Kansas City Sept. 11, 2016

Punt Yards — 178 at Kansas City Sept. 11, 2016

Punt Long — 56 vs. Jacksonville Sept. 18, 2016

Punt Average — 43.3 vs. Jacksonville Sept. 18, 2016

Inside 20 — 2 vs. Jacksonville Sept. 18, 2016

KICKING		Lambo					
Date	Орр.	XPM	XPA	FGM	FGA	LG	Points
9/11	at Kansas City	3	3	2.0	3	29	9.0
9/18	Jacksonville	5	5	1.0	1	25	8.0
9/25	at Indianapolis	1	2	3.0	3	42	10.0
10/2	New Orleans						
10/9	at Oakland						
10/13	Denver						
10/23	at Atlanta						
10/30	at Denver						
11/6	Tennessee						
11/13	Miami						
11/27	at Houston						
12/4	Татра Вау						
12/11	at Carolina						
12/18	Oakland						
12/24	at Cleveland						
1/1	Kansas City						

SEASON TOTALS	9	10	6.0	7	42	27.0
CAREER TOTALS	37	42	32.0	39	54	133.0

Points — 12 vs. Cleveland Oct. 4, 2015

Field Goals — 3 (2x) Last: at Indianapolis Sept. 25, 2016

Field Goal Attempts — 3 (6x) Last: at Indianapolis Sept. 25, 2016

Long — 54 vs. Pittsburgh Oct. 12, 2015

 ${\bf Longest\ Attempt-60\ vs.\ Pittsburgh\ Oct.\ 12,\,2015}$

PATs — 5 vs. Jacksonville Sept. 18, 2016

PAT Attempts — 5 vs. Jacksonville Sept. 18, 2016

DEFEN	SIVE LINE	C. Liuget				Mebane				<u>Philon</u>			
Date	Орр.	Tackles	TFLs	Sacks	INTs	Tackles	TFLs	Sacks	INTs	Tackles	TFLs	Sacks	INTs
9/11	at Kansas City	5	2	0	0	4	1	1	0	1	0	0	0
9/18	Jacksonville	3	0	0	0	1	0	0	0	0	0	0	0
9/25	at Indianapolis	3	1	0	0	4	0	0	0	5	1	0	0
10/2	New Orleans												
10/9	at Oakland												
10/13	Denver												
10/23	at Atlanta												
10/30	at Denver												
11/6	Tennessee												
11/13	Miami												
11/27	at Houston												
12/4	Tampa Bay												
12/11	at Carolina												
12/18	Oakland												
12/24	at Cleveland												
1/1	Kansas City												
SEASON	N TOTALS	11	3	0	0	9	1	1	0	6	1	0	0
CAREER	RTOTALS	248	59	21	0	358	49	16.5	0	13	3	0	0

Tackles — 7 (4x) Last: vs. Denver Dec. 14, 2014

Tackles — 7 (2x) Last: vs. New England Oct. 14, 2012 Tackles - 5 at Indianapolis Sept. 25, 2016

Sacks — 2 (2x) Last: at Jacksonville Oct. 20, 2013 Sacks — 2 vs. Green Bay Sept. 24, 2012

DEFEN:	SIVE LINE	R. Carrethe	ers			<u>Palepoi</u>				Reid			
Date	Орр.	Tackles	TFLs	Sacks	INTs	Tackles	TFLs	Sacks	INTs	Tackles	TFLs	Sacks	INTs
9/11	at Kansas City		Inactive			0	0	0	0	1	1	1	0
9/18	Jacksonville		Inactive			1	0	0	0	2	1	0	0
9/25	at Indianapolis		Inactive			1	0	0	0	1	0	0	0
10/2	New Orleans												
0/9	at Oakland												
0/13	Denver												
0/23	at Atlanta												
0/30	at Denver												
1/6	Tennessee												
1/13	Miami												
1/27	at Houston												
2/4	Tampa Bay												
12/11	at Carolina												
2/18	Oakland												
2/24	at Cleveland												
1/1	Kansas City												
SEASON	TOTALS	0	0	0	0	2	0	0	0	4	2	1	0
CAREER	TOTALS	41	1	0	0	20	4	0	0	35	9	3	0

Tackles — 7 at Baltimore Nov. 1, 2015

Tackles — 3 (2x) Last: at Baltimore Nov. 30, 2014

Tackles — 6 vs. Minnesota Oct. 25, 2012 Sacks — 1 (3x) Last: at Kansas City Sept. 11, 2016

DEFEN	SIVE LINE	Bosa				Square	•						
Date	Орр.	Tackles	TFLs	Sacks	INTs	Tackles	TFLs	Sacks	INTs	Tackles	TFLs	Sacks	INTs
9/11	at Kansas City	R	oster-Exem	pt		Res	erve-Suspe	nded					
9/18	Jacksonville		Inactive			Res	erve-Suspe	nded					
9/25	at Indianapolis		Inactive			Res	erve-Suspe	nded					
10/2	New Orleans												
10/9	at Oakland												
10/13	Denver												
10/23	at Atlanta												
10/30	at Denver												
11/6	Tennessee												
11/13	Miami												
11/27	at Houston												
12/4	Tampa Bay												
12/11	at Carolina												,
12/18	Oakland												
12/24	at Cleveland												
1/1	Kansas City					•				•			
SEASON	I TOTALS	0	0	0	0								
CAREER	RTOTALS	0	0	0	0	16	1	0	0				

INSIDE	LINEBACKERS	M. Te'o				D. Perryma	<u>ın</u>			N. Dzubnar			
Date	Орр.	Tackles	TFLs	Sacks	INTs	Tackles	TFLs	Sacks	INTs	Tackles	TFLs	Sacks	INTs
9/11	at Kansas City	14	2	0	0	6	0	0	0	0	0	0	0
9/18	Jacksonville	5	0	0	0	4	0	0	0	0	0	0	0
9/25	at Indianapolis	2	0	0	0	10	1	1	0	4	0	0	0
10/2	New Orleans												
10/9	at Oakland												
10/13	Denver												
10/23	at Atlanta												
10/30	at Denver												
11/6	Tennessee												
11/13	Miami												
11/27	at Houston												
12/4	Tampa Bay												
12/11	at Carolina												
12/18	Oakland												
12/24	at Cleveland												
1/1	Kansas City	-											
SEASON	I TOTALS	21	2	0	0	20	1	1	0	4	0	0	0
CAREER	RTOTALS	289	14	1.5	2	115	10	3	0	6	0	0	0

 ${\sf Tackles-16\ vs.\ Cleveland\ Oct.\ 4,\ 2015}$ Sacks — 1 at San Francisco Dec. 20, 2014

INT Return Long — 11 at Jacksonville Nov. 29, 2015

Tackles — 15 (2x) Last: at Oakland Dec. 24, 2015 Sacks — 1 (3x) Last: at Indianapolis Sept. 25, 2016 INTs — 1 (2x) Last: at Jacksonville Nov. 29, 2015

Tackles — 4 at Indianapolis Sept. 25, 2016

INSIDE	LINEBACKERS	Brown				Perry							
Date	Орр.	Tackles	TFLs	Sacks	INTs	Tackles	TFLs	Sacks	INTs	Tackles	TFLs	Sacks	INTs
9/11	at Kansas City	2	0	0	0	0	0	0	0				
9/18	Jacksonville	6	1	0	0	0	0	0	0				
9/25	at Indianapolis	5	2	1	0		Inactive						
10/2	New Orleans												
10/9	at Oakland												
10/13	Denver												
10/23	at Atlanta												
10/30	at Denver												
11/6	Tennessee												
11/13	Miami												
11/27	at Houston												
12/4	Tampa Bay												
12/11	at Carolina												
12/18	Oakland												
12/24	at Cleveland												
1/1	Kansas City												
SEASO	N TOTALS	13	3	1	0	0	0	0	0				
CAREE	R TOTALS	13	3	1	0	0	0	0	0				

Tackles — 6 vs. Jacksonville Sept. 18, 2016 Sacks — 1 at Indianapolis Sept. 25, 2016

Tackles — Sacks —

OUTSI	DE LINEBACKERS	M. Ingram				K. Emanuel				J. Attaochu			
Date	Орр.	Tackles	TFLs	Sacks	INTs	Tackles	TFLs	Sacks	INTs	Tackles	TFLs	Sacks	INTs
9/11	at Kansas City	2	0	0	0	4	1	0	0	2	1	1	0
9/18	Jacksonville	3	2	2	0	2	1	0	0	0	0	0	0
9/25	at Indianapolis	2	0	0	0	5	0	0	0	0	0	0	0
10/2	New Orleans												
10/9	at Oakland												
10/13	Denver												
10/23	at Atlanta												
10/30	at Denver												
11/6	Tennessee												
11/13	Miami												
11/27	at Houston												
12/4	Tampa Bay												
12/11	at Carolina												
12/18	Oakland												
12/24	at Cleveland												
1/1	Kansas City												
SEASO	N TOTALS	7	2	2	0	11	2	0	0	2	1	1	0
CAREE	R TOTALS	165	35	18.5	0	41	5	1	1	80	19	9	0

Tackles — 10 vs. New England Dec. 7, 2014

Sacks — 2.5 vs. Miami Dec. 20, 2015

Tackles — 5 at Indianapolis Sept. 25, 2016 Sacks — 1 vs. Detroit Sept. 13, 2015 Interceptions — 1 vs. Detroit Sept. 13, 2015 Tackles — 10 vs. Pittsburgh Oct. 12, 2015

Sacks — 2 (2 times) Last: at Green Bay Oct. 18, 2015

OLITSIE	DE LINEBACKERS	T. Williams											
Date	Opp.	Tackles	TFLs	Sacks	INTs	Tackles	TFLs	Sacks	INTs	Tackles	TFLs	Sacks	INTs
9/11	at Kansas City	0	0	0	0								
9/18	Jacksonville	0	0	0	0								
9/25	at Indianapolis	1	0	0	0								
10/2	New Orleans												
10/9	at Oakland												
10/13	Denver												
10/23	at Atlanta												
10/30	at Denver												
11/6	Tennessee												
11/13	Miami												
11/27	at Houston												
12/4	Татра Вау												
12/11	at Carolina												
12/18	Oakland												
12/24	at Cleveland												
1/1	Kansas City												
SEASON	TOTALS	1	0	0	0								
CAREER	TOTALS	25	1	1	0								

Tackles — 4 at Miami Nov. 2, 2014 Sacks — 1 vs. Denver Nov. 10, 2013

CORNE	RBACKS	J. Verrett				B. Flowers				Hayward			
Date	Орр.	Tackles	TFLs	Sacks	INTs	Tackles	TFLs	Sacks	INTs	Tackles	TFLs	Sacks	INTs
9/11	at Kansas City	2	0	0	1	8	2	0	0	4	0	0	0
9/18	Jacksonville	2	0	0	0	7	1	0	0	3	0	0	2
9/25	at Indianapolis	3	0	0	0	4	0	0	0	3	1	0	1
10/2	New Orleans												
10/9	at Oakland												
10/13	Denver												
10/23	at Atlanta												
10/30	at Denver												
11/6	Tennessee												
11/13	Miami												
11/27	at Houston												
12/4	Tampa Bay												
12/11	at Carolina												
12/18	Oakland												
12/24	at Cleveland												
1/1	Kansas City												
SEASON	TOTALS	7	0	0	1	19	3	0	0	10	1	0	3
CAREER	TOTALS	73	2	0	5	527	7	3	20	183	7	0	12

Tackles — 7 (2 times) Last: vs. Kansas City Nov. 22, 2015 Tackles — 10 (2 times) Last: vs. Dallas Sept. 15, 2013 Tackles — 9 vs. Chicago Nov. 4, 2013

INTs — 1 (5x) Last: at Kansas City Sept. 11, 2016 INT Ret Yards - 68t vs. Chicago Nov. 9, 2015

Sacks — 1 (3 times) Last: vs. Oakland Oct. 25, 2015 Interceptions — 2 (2x) Last: vs. Jacksonville Sept. 18, 2016 INTs — 2 (2 times) Last: at Oakland Oct. 23, 2011 INT Ret Long - 68t vs. Chicago Nov. 9, 2015

INT Ret TDs - 1 vs. Chicago Nov. 9, 2015

Interception Return Yards — 82 vs. Chicago Nov. 9, 2014 Interception Return Long — 82t vs. Chicago Nov. 9, 2014

CORNE	RBACKS	C. Mager				<u>Desir</u>							
Date	Орр.	Tackles	TFLs	Sacks	INTs	Tackles	TFLs	Sacks	INTs	Tackles	TFLs	Sacks	INTs
9/11	at Kansas City	0	0	0	0	0	0	0	0				
9/18	Jacksonville	2	1	0	0	1	0	0	0				
9/25	at Indianapolis	0	0	0	0	0	0	0	0				
10/2	New Orleans												
10/9	at Oakland												
10/13	Denver												
10/23	at Atlanta												
10/30	at Denver												
11/6	Tennessee												
11/13	Miami												
11/27	at Houston												
12/4	Tampa Bay												
12/11	at Carolina												
12/18	Oakland												
12/24	at Cleveland												
1/1	Kansas City												
SEASON	TOTALS	2	1	0	0	1	0	0	0				
CAREER	TOTALS	13	1	0	0	46	0	0	0				

Tackles - 5 at Oakland Dec. 24, 2015

Tackles — 12 vs. Denver Oct. 18, 2015

SAFETIES	<u> </u>	J. Addae				Lowery				McCoil			
Date	Орр.	Tackles	TFLs	Sacks	INTs	Tackles	TFLs	Sacks	INTs	Tackles	TFLs	Sacks	INTs
9/11	at Kansas City	7	0	0	0	4	0	0	0	3	0	0	0
9/18	Jacksonville	6	2	0	0	7	0	0	0	2	0	0	0
9/25	at Indianapolis		Inactive			2	0	0	0	3	0	0	0
10/2	New Orleans												
10/9	at Oakland												
10/13	Denver												
10/23	at Atlanta												
10/30	at Denver												
11/6	Tennessee												
11/13	Miami												
11/27	at Houston												
12/4	Tampa Bay												
12/11	at Carolina												
12/18	Oakland												
12/24	at Cleveland												
1/1	Kansas City												
SEASON 1	TOTALS	13	2	0	0	13	0	0	0	8	0	0	0
CAREER 1	OTALS	158	6	3	0	396	11	5	16	8	0	0	0

Tackles — 10 vs. Denver Dec. 14, 2014

Tackles — 13 at Green Bay Dec. 8, 2014

Interceptions — 2 at Tennessee Sept. 27, 2015

Tackles — 3 (2x) Last: at Indianapolis Sept. 25, 2016

Sacks — 1 (3x) Last: at Oakland Dec. 24, 2015

Sacks — 1 (5x) Last: vs. New England Oct. 18, 2015

Sacks —

Interception Return Yards — 95 at Tennessee Sept. 27, 2015

Interception Return Long — 69t at Tennessee Sept. 27, 2015

Interception Return TDs — 1 (3x) Last: at Tennessee Sept. 27, 2015

SAFETI	<u>ES</u>	D. Stuckey				A. Phillips		•					
Date	Орр.	Tackles	TFLs	Sacks	INTs	Tackles	TFLs	Sacks	INTs	Tackles	TFLs	Sacks	INTs
9/11	at Kansas City	0	0	0	0		Inactive						
9/18	Jacksonville	0	0	0	0		Inactive						
9/25	at Indianapolis	0	0	0	0	3	0	0	0				
10/2	New Orleans												
10/9	at Oakland												
10/13	Denver												
10/23	at Atlanta												
10/30	at Denver												
11/6	Tennessee												
11/13	Miami												
11/27	at Houston												
12/4	Tampa Bay												
12/11	at Carolina												
12/18	Oakland												
12/24	at Cleveland								***************************************				
1/1	Kansas City	-											
SEASON	I TOTALS	0	0	0	0	3	0	0	0				
CAREER	TOTALS	22	1	1	0	23	1	0	1				

Tackles — 3 (4x) Last: vs. St. Louis Nov. 23, 2014 Sacks — 1 vs. Pittsburgh Oct. 12, 2015

Tackles — 4 vs. Cleveland Oct. 4, 2015 INTs — 1 at Denver Jan. 3, 2016 INT Ret Yds — 39 at Denver Jan. 3, 2016

INT Ret Lg — 39 at Denver Jan. 3, 2016

2016 Regular Season Offensive Statistics by Game for San Diego Chargers

2010 K	•		
Game	9/11 @ KC	9/18 JAX	9/25 @ IND
Points	27	38	22
1st Qtr	7	7	0
2nd Qtr	14	14	13
3rd Qtr	3	14	6
4th Qtr	3	3	3
Overtime	0	0	0
TDs (Ru-P-Ret)	2-1-0	1-4-0	1-0-1
PATs (M/A)	3-3	5-5	1-2
2PT Convs (M/A)	0-0	0-0	0-0
FGs (M/A)	2-3	1-1	3-3
Safeties	0	0	0
First Downs	25	25	17
Rushing	10	10	1
Passing	12	10	16
Penalty	3	5	0
3rd Down Conv (M/A)	7-15	7-13	4-11
3rd Down Conv Pct	46.67%	53.85%	36.36%
4th Down Conv (M/A)	0-0	0-0	0-0
4th Down Conv Pct	0.00%	0.00%	0.00%
Red Zone Conv (M/A)	3-5	3-5	1-4
Red Zone Conv Pct	60.00%	60.00%	25.00%
Goal to Go Conv (M/A)	2-2	3-5	1-3
Goal to Go Conv Pct	100.00%	60.00%	33.33%
Total Net Yards	388	357	356
Total Off. Plays	69	63	58
Avg. Gain Per Play	5.6	5.7	6.1
Net Yards Rushing	155	150	37
· ·	32	35	17
Total Rushing Plays			
Avg. Gain Per Rush	4.8	4.3 207	2.2 319
Net Yards Passing Times Sacked	233		
Yards Lost on Sacks	1	3	2
	10	13	11
Gross Yards Passing	243	220	330
Pass Attempts	36	25	39
Pass Completions	25	17	26
Completion Pct	69.44%	68.00%	66.67%
Avg. Gain Per Pass	6.3	7.4	7.8
Interceptions	0	0	0
Fumbles / Fum. Lost	0-0	1-1	4-3
Penalties	5	3	10
PenaltyYards	30	23	80
Punts	5	4	3
Gross Punting Average	35.6	43.3	40.3
Touchbacks	0	0	0
Inside20	0	2	1
Punts Blocked	0	0	0
Net Punting Average	28.6	41.0	40.3
Punt Returns	2	2	1
Punt Return Yards	8	21	0
Punt Return Avg.	4.0	10.5	0.0
Fair Catches	0	0	0
Kickoff Returns	2	0	3
Kickoff Return Yards	43	0	59
Kickoff Return Avg.	21.5	0.0	19.7
Time of Possession	34:01	34:52	27:17

2016 Regular Season Defensive Statistics by Game for San Diego Chargers

	•		son be
Game	-	-	9/25 @ IND
Points	33	14	26
1st Qtr	3	0	10
2nd Qtr	0	0	3
3rd Qtr	7	0	7
4th Qtr	17	14	6
Overtime	6	0	0
TDs (Ru-P-Ret)	2-2-0	0-2-0	2-1-0
PATs (M/A)	3-3	2-2	2-2
2PT Convs (M/A)	0-0	0-0	0-1
FGs (M/A)	2-2	0-1	2-2
Safeties	0	0	0
First Downs	26	20	24
Rushing	6	6	6
Passing	19	13	13
Penalty	1	1	5
3rd Down Conv (M/A)	5-14	2-11	2-9
3rd Down Conv Pct	35.71%	18.18%	22.22%
4th Down Conv (M/A)	2-2	1-2	1-1
4th Down Conv Pct	100.00%	50.00%	100.00%
Red Zone Conv (M/A)	4-5	2-3	2-3
Red Zone Conv Pct	80.00%	66.67%	66.67%
Goal to Go Conv (M/A)	2-2	1-1	2-2
Goal to Go Conv Pct	100.00%	100.00%	100.00%
Total Net Yards	413	388	410
Total Off. Plays	70	63	65
Avg. Gain Per Play	5.9	6.2	6.3
Net Yards Rushing	83	69	93
Total Rushing Plays	19	11	26
Avg. Gain Per Rush	4.4	6.3	3.6
Net Yards Passing	330	319	317
Times Sacked	3	2	2
Yards Lost on Sacks	33	10	14
Gross Yards Passing	363	329	331
Pass Attempts	48	50	37
Pass Completions	34	31	24
Completion Pct	70.83%	62.00%	64.86%
Avg. Gain Per Pass	6.5	6.1	8.1
Interceptions	0.5	2	1
Fumbles / Fum. Lost	0-0	1-1	2-1
Penalties	6	14	10
PenaltyYards	46	93	66
,		4	
Punts	5 39.4	44.8	3 40.3
Gross Punting Average Touchbacks	39.4		
	_	0	0
Inside20	1	2	3
Punts Blocked	0	0	0
Net Punting Average	33.8	39.5	40.3
Punt Returns	4	2	1
Punt Return Yards	35	9	0
Punt Return Avg.	8.8	4.5	0.0
Fair Catches	0	1	2
Kickoff Returns	0	3	2
Kickoff Return Yards	0	67	33
Kickoff Return Avg.	0.0	22.3	16.5
Time of Possession	31:06	25:08	32:43

2016 OFFENSIVE DRIVE CHARTS

Week 1 - Sunday, Sept. 11, 2016 at Kansas City Drive Time Time Drive Yds Yds Net 1st Time How # Last How <u>Plays</u> # Received Poss Obtained Start Gained Penalty Yards Scrimmage Given Up Lost **Downs** 8:27 3:24 Kickoff SD 25 5 * KC 1 1 11:51 6 69 6 75 Touchdown 5:57 14:06 6:51 Punt SD 20 О * KC 6 Touchdown 11:26 7:54 3:32 Punt KC 38 33 38 3 KC 4 Touchdown 4 3:39 0:58 2:41 Punt SD 6 8 38 o 38 2 SD 44 Punt 5 0:08 0:00 0:08 Punt SD 22 1 -1 O -1 O SD 22 End of Half 15:00 12:23 2:37 Kickoff SD 27 4 30 -5 25 1 KC 48 Punt 6 Field Goal 10:02 6:02 О 8 2:47 13:24 4:23 Kickoff SD 25 9 60 5 65 3 * KC 10 Field Goal 9 12:53 11:20 1:33 Interception KC 44 4 8 O 8 O KC 36 Missed FG 10 9:18 6:49 2:29 Kickoff SD 17 4 27 o 27 1 SD 44 Punt 3 SD 25 1:49 1:20 Kickoff SD 25 О o О o 11 3:09 Punt 1:03 0:00 1:03 Kickoff SD 25 10 О SD 35 Punt 12 10 Week 2 - Sunday, Sept. 18, 2016 vs. Jacksonville Drive Time Time Time How Drive # Yds Yds Net 1st Last How <u>Plays</u> Poss Obtained **Penalty** # Received Start Gained Yards **Downs** Scrimmage Given Up Lost 15:00 10:14 4:46 Kickoff SD 25 75 * JAX 3 Touchdown 2 8:04 5:04 3:00 Punt SD 33 5 13 o 13 SD 46 3 3:28 14:54 3:34 Interception JAX 34 7 34 O 34 3 * JAX 6 Touchdown 4 12:05 9:54 2:11 Missed FG SD 44 5 54 2 56 3 * JAX 2 Touchdown 5 8:49 5:13 3:36 Fumble **JAX 18** 6 16 -4 12 2 * JAX 5 Fumble 6 2:46 0:51 1:55 Interception SD 31 3 -2 o -2 o SD 29 Punt 7 3 2 12:27 10:54 1:33 Punt SD 45 42 13 55 JAX 44 Touchdown 8 9:39 7:52 1:47 Punt SD 19 4 14 o 14 SD 33 Punt 9 7:06 2:48 4:18 Punt SD 7 7 73 20 93 4 JAX 45 Touchdown 5 Field Goal 10 12:54 7:00 5:54 Kickoff JAX 43 11 31 36 4 * JAX 7 O 11 4:48 3:34 1:14 Downs SD 17 3 8 -5 3 SD 20 Punt JAX 43 O JAX 44 End of Game 12 1:04 0:00 1:04 Kickoff 2 -1 O -1 Week 3 - Sunday, Sept. 25, 2016 at Indianapolis Time Drive Yds Drive Time Time How # Yds Net 1st Last How # Received Poss Obtained Start Plays Gained Penalty Yards **Downs** Scrimmage Given Up Lost 7:04 SD 24 5 o 5 О SD 29 1 8:53 1:49 Kickoff 3 Punt 2 3:39 14:51 3:48 Kickoff SD 25 10 50 o 50 3 **IND 25** Field Goal 14:36 14:04 0:32 Interception IND 6 -10 -10 О * IND 16 Field Goal 3 4 O 9 * IND 17 4 6:25 1:50 4:35 Kickoff SD 19 58 O 58 3 Fumble 5 15:00 8:23 6:37 Kickoff SD 20 12 80 o 80 6 * IND 1 Touchdown 2:39 1:07 Kickoff SD 25 0 SD 29 6 1:32 3 4 4 0 Punt 11:59 7:34 4:25 Punt SD 18 9 88 -15 73 3 * IND 9 Field Goal 8 6:38 2:29 4:09 Punt SD 18 8 29 O 29 2 SD 47 Punt 9 1:17 1:02 0:15 Kickoff SD 25 2 22 -5 17 О SD 24 Fumble 10 0:00 0:00 0:00 Punt SD 18 1 20 o 20 О SD 18 Fumble

2016 OFFENSIVE DRIVE CHARTS

Week 1 - Sunday, Sept. 11, 2016 at Kansas City Drive Time Drive Yds Yds Net 1st Time Time How # Last How <u>Plays</u> # Received Poss Obtained Start Gained Penalty Yards Scrimmage Given Up Lost **Downs** 11:51 3:09 Kickoff KC 25 SD 29 Field Goal 15:00 46 8:27 2:30 Kickoff KC 25 30 2 SD 45 25 KC 25 3 KC 7 3 2:40 Kickoff -13 -5 -18 О 14:06 11:26 Punt KC 44 Punt 5 0:58 0:08 0:50 Punt KC 25 5 28 O 28 1 SD 47 Punt 6 12:23 10:02 KC 11 3 О О 6:02 2:47 3:15 Kickoff KC 25 7 75 o 75 3 * SD 9 Touchdown 13:24 KC 25 2 12 О Interception 9 11:20 9:18 2:02 Missed FG KC 44 56 О 56 4 SD 19 SD 15 Touchdown 10 6:49 3:09 3:40 Punt KC 23 12 62 О 62 3 Field Goal * SD 5 Touchdown 11 1:03 0:46 Punt 37 5 42 * SD 2 12 15:00 9:53 5:07 Kickoff KC 30 10 70 О 70 5 Touchdown Week 2 - Sunday, Sept. 18, 2016 vs. Jacksonville Drive Time Time Time How Drive # Yds Yds Net 1st Last How # Received Lost Poss Obtained Start Plays Gained Penalty Yards **Downs** Scrimmage Given Up JAX 19 5 8:04 2:10 Kickoff 3 10 -5 O JAX 24 10:14 Punt 5:04 3:28 1:36 Punt JAX 14 3 О 6 О JAX 20 Interception 3 14:54 12:05 2:49 Kickoff IAX 25 6 39 0 39 2 SD 36 Missed FG 9:54 8:49 1:05 Kickoff JAX 25 3 3 -10 -7 O JAX 22 Fumble 5:13 2:46 JAX 6 SD 39 5 2:27 Fumble 5 41 14 55 Interception 3 5 О 2 6 0:00 0:51 Punt 8 XAL 44 SD 44 End of Half 7 15:00 12:27 2:33 Kickoff JAX 24 3 11 -10 1 O JAX 25 Punt 8 10:54 9:39 1:15 Kickoff JAX 25 4 17 -5 12 **JAX 37** Punt 7:06 0:46 Punt JAX 28 О 24 SD 48 Punt 10 2:48 12:54 4:54 Kickoff JAX 25 12 75 О 75 5 * SD 4 Touchdown * SD 17 11 7:00 4:48 2:12 Kickoff JAX 25 58 О 58 2 Downs 2:30 Punt JAX 40 SD 15 Touchdown 12 3:34 1:04 60 O 60 4 Week 3 - Sunday, Sept. 25, 2016 at Indianapolis Drive Time Time Time How Drive Net 1st How # Yds Yds Last Received Lost Poss Obtained Start Plays Gained Penalty Yards Downs Scrimmage Given Up 15:00 8:53 6:07 Kickoff **IND 22** 53 5 58 3 SD 20 Field Goal 2 3:39 IND 15 9 20 85 5 Touchdown 3:25 Punt 65 * SD 6 14:51 IND 29 o IND 29 3 14:36 0:15 Kickoff 1 O O 0 Interception IND 25 6:25 7:39 Kickoff 11 O SD 15 Field Goal 4 14:04 60 60 4 5 1:50 0:55 0:55 Fumble **IND 38** 4 28 -5 23 2 SD 28 Fumble 6 0:55 0:00 0:55 Kickoff **IND 25** 2 0 O O O **IND 24** End of Half 7 8:23 2:39 5:44 Kickoff **IND 25** 10 75 O 75 5 * SD 1 Touchdown 1:32 11:59 4:33 Punt IND 32 6 30 -25 5 2 IND 37 7:34 6:38 0:56 Kickoff IND 25 4 12 -5 1 IND 32 Punt 2:29 IND 17 o 2 IND 37 10 1:17 1:12 Punt 83 Touchdown 6 83

3

4

-5

-1

11

1:02

0:00

1:02 Fumble

SD 44

О

SD 45

Punt

2016 PARTICIPATION CHART

Depois	Month	Sep.	Sep.	Sept.	Oct.	Oct.	Oct.	Oct.	Oct.	Nov.	Nov.	Nov.	Dec.	Dec.	Dec.	Dec.	Jan.				
Section	Day Location	11 at	18	25 at	2	9	13	23 at	30 at	6 vs	13	27 at	4 vs	11 at	18	24 at	l vs	Career	Consec	Injury	2016
K Altender We																					
Attoom																					
Balley																					
Seminary 100																					
Section Sect																					
Brown sub su																					
Barwell 10																					
Carles	Burse			ps															0-0		1-0
Carrebriet 10																					
Chestroid Pir																					
Chemes																					
Cimberland Dis Dis																					
Cambelled																					
Dumbur																					
Dathmate Mark Mar																					
Emanume Qu.B. Qu																					
Furth																					
Flower Clot																	4-0			0-0	
Fluke																					
Franklin Lis																					
Cates TE sb line 192-177 0-0 1 2-1 2-2 2-3 2-2 Condon 3-2 0 3-2 0 3-2 1 3-2 0 3-2 0 3-2 1 3-2 0 3-2 0 3-2 1 3-2 0 3-3 0 3-3 0 3-3 0 3-3 0 3-3 0 3-3 0 0 3-3 0 0 3-3 0 0 0 0 3-3 0 0 0 0 3-3 0 0 0 0 3-3 0 0 0 0 3-3 0 0 0 3-3 0 0 0 0 3-3 0																					
Gordon sub RR S1-1 0 3-1 0 3-1 Hayward CR S2-1 0 3-1 NA 3-2 0 3-2 0 3-2 0 3-2 0 3-2 0 3-2 0 3-2 0 3-2 0 3-2 0 3-2 0 3-2 0 3-2 0 3-2 0 3-2 0 3-2 0 3-2 0 3-2 0 3-2 0 3-3 1-1																					
Hairston Sub Sub LT Sub Sub LT Sub S																					
Hayward CB sub s																					
Henry Sub TE TE			sub																		
Hemford Ir	-																				
Impara OLB O	-																				
S.Johnstone ir ir ir ir ir ir ir i																					
Dehtsorie Fir																					
Sabe Sub Su																					
Lambon sub sub sub col 0.0 3.0 0.0 3.0 0.0 3.0 3.0 3.0 1.0 1.0 3.0																					
Landrum																					
Lispert																					
Description FS																					
Mager Sub S	Liuget	DT	DT	DT														77-75	3-3	0	3-3
Marcordes ir ir ir on ono sub 33 0.00 McClosil sub SSS 31 3-1 0 3-1 McConlad ps ps <th< td=""><td>-</td><td></td><td></td><td></td><td></td><td></td><td></td><td></td><td></td><td></td><td></td><td></td><td></td><td></td><td></td><td></td><td></td><td></td><td></td><td></td><td></td></th<>	-																				
McCoilser nor not n																					
McCoald McGe ps ps ps ps ps ps ps ps ps ps ps ps																					
McGrath Sub Sub TE 12-10 3-1																					
McGatch sub sub TE 21-10 3-1 0 3-1 McDane NT																					
Diver ir ir ir ir Palepoi sub sub sub sub 19-0 30 0-0 Perry sub sub ina 12-0 0-0 0 2-0 Perryman ILB ILB ILB ILB ILB ILB 0-0 0-0 1-0 A. Phillips ina ina sub sub sub 0-0 0-0 1-0 A. Phillips ina ina sub sub sub 0-0 0-0 1-0 A. Phillips ina ina sub sub sub sub 0-0 0-0 3-0 0 3-0																					
Palepoi																					
Perry Sub Sub III IIII IIIII IIII IIII IIII IIII IIII IIII IIII IIII III																					
Petryman																					
A. Phillips	Perryman	ILB																17-12	10-10		3-3
Phillon sub DE DE DE DE DE DE Pulley sub sub<																					
Pulley sub	•																				
Rivers QB QB QB QB QB She Shepherd ps ps nor Ps ps nor Ps ps nor Ps ps nor Ps Ps ps ps nor Ps Ps Ps Ps Ps Ps Ps P																					
Shepherd ps ps nor Slauson C C C C C Square res-sus re																					
Slauson C C C C C Square res-sus res-s																					
Stuckey sub																					
Te'o ILB ID 0 3-3 Traylor nor nor no 0-0 0-0 0-0 0-0 Tuerk ina ina ina ina 0-0 0-0 0-0 Verrett CB C																					
Traylor nor nor ps Tuerk ina ina ina Verrett CB CB CB C. Watt res-pup res-pup res-pup 17-8 0-0 2 D. Watt sub FB sub Whalen nor nor sub Wiggins ina ina sub Williams ps ps ps To. Williams ps ps ps Tr. Williams ps ps ps Tr. Williams ps ps ps Ty. Williams sub sub WR Woodhead RB sub ir. 93-14 0-0 1-0	-																				
Tuerk ina																					
C. Watt res-pup res-pup res-pup 17-8 0-0 2 0-0 D. Watt sub FB sub 3-1 3-0 0 3-1 Whalen nor sub 34-3 1-0 0 1-0 Wiggins ina ina sub 17-8 1-0 0 1-0 A. Williams ina nor 32-7 0 0 0-0 D. Williams ps ps ps ps 0 0 0-0 To. Williams ps ps ps ps ps 0 0-0 0 0-0 0 0-0 0 0-0 0 0-0 0 0 0-0 0																					
D. Watt sub FB sub Whalen nor nor sub Wiggins ina ina sub A. Williams ina ina nor D. Williams ps ps ps To. Williams sub sub Tr. Williams ps ps ps ps ps ps ps Ty. Williams sub sub WR Windt sub sub sub Woodhead RB sub ir																					
Whalen nor nor sub Wiggins ina ina sub A. Williams ina ina nor D. Williams ps ps ps To. Williams sub sub sub Tr. Williams ps ps ps Tr. Williams ps ps ps Ty. Williams sub sub WR Windt sub sub sub Woodhead RB sub ir																					
A. Williams ina ina ina ina ina nor D. Williams ps ps ps ps ps To. Williams sub	Whalen																	34-3	1-0	0	1-0
D. Williams ps																					
To. Williams sub sub <t< td=""><td></td><td></td><td></td><td></td><td></td><td></td><td></td><td></td><td></td><td></td><td></td><td></td><td></td><td></td><td></td><td></td><td></td><td></td><td></td><td></td><td></td></t<>																					
Tr. Williams ps																					
Windt sub sub </td <td>Tr. Williams</td> <td>ps</td> <td>ps</td> <td>ps</td> <td></td> <td>0-0</td> <td>0-0</td> <td>0</td> <td>0-0</td>	Tr. Williams	ps	ps	ps														0-0	0-0	0	0-0
Woodhead RB sub ir 93-14 0-0 1 2-1																					

201	6	STA	PTII	JG	III	JFL	IPS
201	v	VI/		1		160	, F V

			20	16 STARI	ING	LINEUPS	5				
OFFENSE	WR	LT	LG	C	RG	RT	TE	WR	WR	QB	RB
Sept. 11 at Kansas City	Allen	Dunlap	Franklin	Slauson	Fluker	Barksdale	Gates	Benjamin	Inman	Rivers	Woodhead
Sept. 18 JACKSONVILLE	Inman	Dunlap	Franklin	Slauson	Fluker	Barksdale	Henry	Benjamin	Watt*	Rivers	Gordon
Sept. 25 at Indianapolis	Inman	Hairston	Franklin	Slauson	Fluker	Barksdale	Henry	Ty. Williams	McGrath^	Rivers	Gordon
Oct. 2 NEW ORLEANS											
Oct. 9 at Oakland											
Oct. 13 DENVER											
Oct. 23 at Atlanta											
Oct. 30 at Denver											
Nov. 6 TENNESSEE											
Nov. 13 MIAMI											
Nov. 27 at Houston											
Dec. 4 TAMPA BAY											
Dec. 11 at Carolina											
Dec. 18 OAKLAND											
Dec. 24 at Cleveland											
Jan. 1 KANSAS CITY											
* Denotes FB											
^ Denotes TE											
DESTALCE				0.15			0.5		6 D		
DEFENSE	DE	NT	DT	OLB	ILB	ILB	OLB	CB	CB	SS	FS
Sept. 11 at Kansas City	Hayward*	Mebane	Liuget	Ingram	Te'o	Perryman	Emanuel	Flowers	Verrett	Addae	Lowery
Sept. 18 JACKSONVILLE	Philon	Mebane	Liuget	Ingram	Te'o	Perryman	Emanuel	Flowers	Verrett	Addae	Lowery
Sept. 25 at Indianapolis	Philon	Mebane	Liuget	Ingram	Te'o	Perryman	Emanuel	Flowers	Verrett	McCoil	Lowery
Oct. 2 NEW ORLEANS											
Oct. 9 at Oakland											

Oct. 13 DENVER

Oct. 23 at Atlanta

Oct. 30 at Denver

Nov. 6 TENNESSEE

Nov. 13 MIAMI

Nov. 27 at Houston

Dec. 4 TAMPA BAY

Dec. 11 at Carolina

Dec. 18 OAKLAND

Dec. 24 at Cleveland

Jan. 1 KANSAS CITY

^{*} Denotes CB

INDIVIDUAL RECORDS

		INDIVIDUAL RECORDS	
	POINTS	TWO-POINT CONVERSIONS	Most, Game
Most, Car		Most, Career	LaDainian Tomlinson vs. Oakl. Dec. 28, 2003
1,076	John Carney, 1990-00	Ronnie Harmon, 1990-95	LaDainian Tomlinson vs. Denver Dec. 1, 2002
918	LaDainian Tomlinson, 2001-09	2 Ladarius Green, 2012-15	217 LaDainian Tomlinson vs. N.E. Sept. 29, 2002
889	Nate Kaeding, 2004-12	Legedu Naanee, 2007-10	Gary Anderson vs. Kansas City, Dec. 18, 1988
Most, Sea		Dave Kocourek, 1960-65	Longest Run
186	LaDainian Tomlinson, 2006	1 (17x) Last: Curtis Brinkley, 2011	87t Paul Lowe at Dallas Sept. 10, 1961
146 144	Nate Kaeding, 2009	Most, Season 3 Ronnie Harmon, 1994	86t Keith Lincoln at Oakland, Sept. 30, 1962
	Nick Novak, 2013 Ison, Rookie	3 Ronnie Harmon, 1994 2 Ladarius Green, 2015	85t L. Tomlinson vs. Kansas City Dec. 17, 2006
114	Nate Kaeding, 2004	1 (21x) Last: Mike Tolbert, 2010	RUSHING TOUCHDOWNS
106	Josh Lambo, 2015	Most, Game	Most Seasons Leading League
100	Dennis Partee, 1968	2 Ladarius Green vs. Oakland Oct. 25, 2015	3 LaDainian Tomlinson, 2004, 2006, 2007
94	Herb Travenio, 1965	1 (24x) Last: Curtis Brinkley at K.C. Oct. 31, 2011	Most, Career
Most, Gar		_	138 LaDainian Tomlinson, 2001-09
30	Kellen Winslow at Oakland Nov. 22, 1981	FIELD GOALS	43 Chuck Muncie, 1980-84
24	(9x) Last: D. Woodhead vs. Miami Dec. 20, 2015	Most, Career	38 Paul Lowe, 1960-67
19	Greg Davis at Oakland Oct. 5, 1997	261 John Carney, 1990-00	Most, Season
		180 Nate Kaeding, 2004-12	28 LaDainian Tomlinson, 2006
	TOUCHDOWNS	146 Rolf Benirschke, 1977-86	19 Chuck Muncie, 1981
	sons Leading League	Most, Season	18 LaDainian Tomlinson, 2005
3	Lance Alworth, 1964, 1965, 1966	34 Nick Novak, 2013	Most, Game
1	LaDainian Tomlinson, 2006	John Carney, 1994	4 LaDainian Tomlinson vs. Oak., Oct. 14, 2007
Most, Car		32 Nate Kaeding, 2009	L. Tomlinson at Cincinnati, Nov. 12, 2006
153	LaDainian Tomlinson, 2001-09	31 John Carney, 1993, 1999	L. Tomlinson at San Francisco, Oct. 15, 2006
105 83	Antonio Gates, 2003-16 Lance Alworth, 1962-70	Most, Game 6 (3x) Last: Greq Davis at Oakland Oct. 5, 1997	Chuck Muncie vs. Denver, Nov. 29, 1981 Clarence Williams vs. Buffalo, Sept. 16, 1979
Most, Sea	•	6 (3x) Last: Greg Davis at Oakland Oct. 5, 1997 5 (11x) Last: Nate Kaeding at Oak. Sept. 10, 2012	3 (21x), Last: R. Mathews at Den. Jan. 2, 2011
31	LaDainian Tomlinson. 2006	4 (30x) Last: Nate Raeding at Oak. Sept. 10, 2012	2 (111x), Last: M. Gordon at K.C. Sept. 11, 2016
20	LaDainian Tominson, 2005	Most, Game, No Misses	Z (111x), Last. W. Goldon at K.C. Sept. 11, 2010
19	Chuck Muncie, 1981	6 (3x) Last: Greg Davis at Oakland Oct. 5, 1997	RUSHING AVERAGE
Most, Gar		5 (10x) Last: Nate Kaeding at Oak. Sept. 10, 2012	Highest, Career (minimum 500 att.)
5	Kellen Winslow at Oakland Nov. 22, 1981	4 (21x) Last: Nick Novak vs. Jax Sept. 28, 2014	4.90 Paul Lowe, 1960-68
4	(9x) Last: D. Woodhead vs. Miami Dec. 20, 2015		4.71 Keith Lincoln, 1961-66, 68
3	(39x) Last: A. Gates vs. Sea. Sept. 14, 2014	.870 Nate Kaeding, 2004-12 (180 of 207)	4.43 Dick Post, 1967-70
Most Con	secutive Games	.863 Nick Novak, 2011-14 (101 of 117)	Highest, Season (minimum 100 att.)
18	LaDainian Tomlinson, 2004-05	.816 John Carney, 1990-00 (261 of 320)	6.45 Keith Lincoln, 1963
10	LaDainian Tomlinson, 2006	Highest Percentage, Season (min. 14 att.)	6.29 Paul Lowe, 1960
9	Antonio Gates, 2009-10	.919 Nick Novak, 2013 (34 of 37)	5.71 Paul Lowe, 1963
	Natrone Means, 1993-94	.914 Nate Kaeding, 2009 (32 of 35)	Highest, Game (minimum 10 att.)
	Lance Alworth, 1963	.905 John Carney, 1990 (19 of 21)	14.7 Michael Turner at Denver Oct. 7, 2007
	DOUBLE A FEED TOUGUE ON THE	Most Consecutive	13.8 Keith Lincoln at Oakland Sept. 30, 1962
Mark Car	POINTS AFTER TOUCHDOWN	32 Nick Novak, 2013-14	12.7 Keith Lincoln at Kansas City Oct. 20, 1963
Most, Car 349	Nate Kaeding, 2004-12	29 John Carney, 1992-9322 Nate Kaeding, 2009-10	RUSHING ATTEMPTS
328	Rolf Benirschke, 1977-86	22 Nate Kaeding, 2009-10 Most Attempts, Career	Most Seasons Leading League
293	John Carney, 1990-00	320 John Carney, 1990-00	1 Paul Lowe, 1965
Most, Sea		208 Rolf Benirschke, 1977-86	Most, Career
58	Nate Kaeding, 2006	207 Nate Kaeding, 2004-12	2,880 LaDainian Tomlinson, 2001-09
55	Rolf Benirschke, 1981	Most Attempts, Season	1,031 Marion Butts, 1989-93
54	Nate Kaeding, 2004	40 John Carney, 1993	1,015 Paul Lowe, 1960-68
Most, Gar	ne	38 John Carney, 1994	Most, Season
7	(6x) Last: Nate Kaeding vs. Den. Dec. 28, 2008	37 Nick Novak, 2013	372 LaDainian Tomlinson, 2002
6	(27x) Last: N. Kaeding at Tenn. Dec. 25, 2009	Most Attempts, Game	348 LaDainian Tomlinson, 2006
5	(51x) Last: J. Lambo vs. Jax. Sept. 10, 2016	7 Dick Van Raaphorst at N.Y. Jets Oct. 8, 1966	Natrone Means, 1994
Most Con		6 (6x) Last: Steve Christie vs. Den. Dec. 1, 2002	Most, Game
250	Nate Kaeding, 2004-09	5 (24x) Last: Nate Kaeding at Oak. Sept. 10, 2012	39 LaDainian Tomlinson at Oakland Oct. 20, 2002
128	Nick Novak, 2011-14	Longest	Marion Butts at Kansas City Dec. 17, 1989
87	Rolf Benirschke, 1983-86	Nate Kaeding at Tampa Bay Dec. 21, 2008	37 (3x) Last: L. Tomlinson at Oak. Nov. 21, 2004
	empts, Career	55 Nate Kaeding vs. Kansas City Nov. 29, 2009	36 L. Tomlinson vs. Washington, Sept. 9, 2001
352	Rolf Benirschke, 1977-86	54 (5x) Last: Josh Lambo vs. Pitt. Oct. 12, 2015	Gary Brown at Oakland, Oct. 5, 1997
351 298	Nate Kaeding, 2004-12	RUSHING YARDS	PASS ATTEMPTS
	John Carney, 1990-00 empts, Season	Most Seasons Leading League	Most Seasons Leading League
61	Rolf Benirschke, 1981	2 LaDainian Tomlinson, 2006, 2007	1 Philip Rivers, 2015
58	Nate Kaeding, 2006	1 Dick Post, 1968	Most, Career
55	Nate Kaeding, 2004	Paul Lowe, 1965	5,604 Dan Fouts, 1973-87
,,,	Bob Thomas, 1985	Most, Career	5,438 Philip Rivers, 2004-16
Most Atte	empts, Game	12,490 LaDainian Tomlinson, 2001-09	3,640 John Hadl, 1962-72
8	Rolf Benirschke at Oakland Nov. 22, 1981	4,972 Paul Lowe, 1960-68	Most, Season
7	(6x) Last: N. Kaeding vs. Den. Dec. 28, 2008	4,297 Marion Butts, 1989-93	661 Philip Rivers, 2015
6	(36x) Last: N. Kaeding at Tenn. Dec. 25, 2009	Most, Season	609 Dan Fouts, 1981
		1,815 LaDainian Tomlinson, 2006	589 Dan Fouts, 1980
		1,683 LaDainian Tomlinson, 2002	
		1,645 LaDainian Tomlinson, 2003	

Most, Ga		Most Consecutive Games, 300 Yards or More	Highest, Season (minimum 300 att.)
65	Philip Rivers at Green Bay Oct. 18, 2015	5 Philip Rivers, 2015	105.5 Philip Rivers, 2013, 2008
58	Philip Rivers vs. Oakland Oct. 25, 2015	4 Dan Fouts, 1980-81, 1979	104.8 Drew Brees, 2004
	Mark Herrmann at Kansas City Dec. 22, 1985	3 Philip Rivers, 2010-11	104.4 Philip Rivers, 2009
56	Dan Fouts vs. Miami Nov. 18 1984 (OT)	Dan Fouts, 1985, 1980	Highest, Game (minimum 20 att.)
		John Hadl, 1967	157.1 Dan Fouts at Cleveland Sept. 7, 1981
	PASS COMPLETIONS	Most Games 400 Yards or More, Career	153.1 Drew Brees vs. Oakland Oct. 31, 2004
	sons Leading League	8 Philip Rivers, 2004-15	150.5 Philip Rivers vs. San Francisco Dec. 16, 2010
1	Philip Rivers, 2015	6 Dan Fouts, 1973-87	
Most, Ca		1 Jim Harbaugh, 1999-00	RECEIVING YARDS
3,530	Philip Rivers, 2004-16	Longest Completion	Most Seasons Leading League
3,297	Dan Fouts, 1973-1987	99t Stan Humphries at Seattle Sept. 18, 1994	3 Lance Alworth, 1965, 1966, 1969
1,824	John Hadl, 1962-1972	91t Jack Kemp at Denver Nov. 12, 1961	Most, Career
Most, Se		88t Ed Luther vs. Chicago Dec. 3, 1984	10,679 Antonio Gates, 2003-16
437	Philip Rivers, 2015		9,584 Lance Alworth, 1962-70
379	Philip Rivers, 2014	TOUCHDOWN PASSES	9,203 Charlie Joiner, 1976-86
378	Philip Rivers, 2013	Most Seasons Leading League	Most, Season
Most, Ga		2 John Hadl, 1968, 1971	1,602 Lance Alworth, 1965
43	Philip Rivers at Green Bay Oct. 18, 2015	Dan Fouts, 1981, 1982	1,383 Lance Alworth, 1966
38	Philip Rivers vs. Oakland Oct. 25, 2015	1 Philip Rivers, 2008 (tied with Drew Brees)	1,340 John Jefferson, 1980
37	Mark Herrmann at Kansas City Dec. 22, 1985	Most, Career	Most, Game
	Dan Fouts vs. Miami Nov. 18, 1984 (OT)	286 Philip Rivers, 2004-16	260 Wes Chandler vs. Cincinnati Dec. 20, 1982
Most Co		254 Dan Fouts, 1973-87	Wes Chandler vs. Seattle Sept. 15, 1985
22	Philip Rivers vs. Detroit Sept. 13, 2015 and at	201 John Hadl, 1962-72	232 Lance Alworth at Kansas City Oct. 20, 1963
	Cincinnati Sept. 20, 2015	Most, Season	Average per Catch, Career (minimum 250 rec.)
16	Philip Rivers vs. Indianapolis Oct. 14, 2013	34 Philip Rivers, 2008	19.4 Lance Alworth, 1962-70
	and at Jacksonville Oct. 20, 2013	33 Dan Fouts, 1981	18.6 Gary Garrison, 1966-76
15	Philip Rivers at Green Bay Sept. 23, 2007	32 Philip Rivers, 2013	17.5 Vincent Jackson, 2005-11
	Dan Fouts at Cleveland Sept. 7, 1981	Most, Game	Average per Catch, Season (minimum 35 rec.)
		6 Dan Fouts at Oakland Nov. 22, 1981	23.2 Lance Alworth, 1965
	COMPLETION PERCENTAGE	5 (4x), Last: Drew Brees vs. Oak. Oct. 31, 2004	22.9 Gary Garrison, 1970
Most Sea	sons Leading League	4 (27x), Last: Philip Rivers vs. Jax. Sept. 18, 2016	21.2 Gary Garrison, 1968, 1971
1	Philip Rivers, 2013	Most Consecutive Games	Longest Reception
Highest,	Career (minimum 500 att.)	28 Philip Rivers, 2012-14	99t Tony Martin at Seattle Sept. 18, 1994
.649	Philip Rivers, 2004-16	23 Philip Rivers, 2009-10	91t Keith Lincoln at Denver Nov. 12, 1961
.622	Drew Brees, 2001-05	20 Dan Fouts, 1979-80	88t Bobby Duckworth at Chicago Dec. 3, 1984
.588	Dan Fouts, 1973-87		
Highest.	Season (minimum 140 att.)	INTERCEPTIONS THROWN	RECEPTIONS
.695	Philip Rivers, 2013	Most Seasons Leading League	Most Seasons Leading League
-	Philip Rivers, 2013 Philip Rivers, 2014	Most Seasons Leading League 1 John Hadl, 1968	Most Seasons Leading League 3 Lance Alworth, 1966, 1968, 1969
.695			
.695 .665 .661	Philip Rivers, 2014	1 John Hadl, 1968	3 Lance Alworth, 1966, 1968, 1969
.695 .665 .661	Philip Rivers, 2014 Philip Rivers, 2015	1 John Hadl, 1968 Most, Career	3 Lance Alworth, 1966, 1968, 19692 Kellen Winslow, 1980, 1981
.695 .665 .661 Highest,	Philip Rivers, 2014 Philip Rivers, 2015 Game (minimum 20 att.)	1 John Hadl, 1968 Most, Career 242 Dan Fouts, 1973-87	3 Lance Alworth, 1966, 1968, 1969 2 Kellen Winslow, 1980, 1981 Most, Caree r
.695 .665 .661 Highest, .900	Philip Rivers, 2014 Philip Rivers, 2015 Game (minimum 20 att.) Philip Rivers vs. K.C. Nov. 1, 2012 (18 of 20)	1 John Hadl, 1968 Most, Career 242 Dan Fouts, 1973-87 211 John Hadl, 1962-72	3 Lance Alworth, 1966, 1968, 1969 2 Kellen Winslow, 1980, 1981 Most, Career 850 Antonio Gates, 2003-16
.695 .665 .661 Highest, .900	Philip Rivers, 2014 Philip Rivers, 2015 Game (minimum 20 att.) Philip Rivers vs. K.C. Nov. 1, 2012 (18 of 20) Drew Brees vs. Oak. Oct. 31, 2004 (22 of 25)	1 John Hadl, 1968 Most, Career 242 Dan Fouts, 1973-87 211 John Hadl, 1962-72 135 Philip Rivers, 2004-16 Most, Season	3 Lance Alworth, 1966, 1968, 1969 2 Kellen Winslow, 1980, 1981 Most, Career 850 Antonio Gates, 2003-16 586 Charlie Joiner, 1976-86
.695 .665 .661 Highest, .900	Philip Rivers, 2014 Philip Rivers, 2015 Game (minimum 20 att.) Philip Rivers vs. K.C. Nov. 1, 2012 (18 of 20) Drew Brees vs. Oak. Oct. 31, 2004 (22 of 25)	1 John Hadl, 1968 Most, Career 242 Dan Fouts, 1973-87 211 John Hadl, 1962-72 135 Philip Rivers, 2004-16 Most, Season	3 Lance Alworth, 1966, 1968, 1969 2 Kellen Winslow, 1980, 1981 Most, Career 850 Antonio Gates, 2003-16 586 Charlie Joiner, 1976-86 541 Kellen Winslow, 1979-87
.695 .665 .661 Highest, .900 .880 .864	Philip Rivers, 2014 Philip Rivers, 2015 Game (minimum 20 att.) Philip Rivers vs. K.C. Nov. 1, 2012 (18 of 20) Drew Brees vs. Oak. Oct. 31, 2004 (22 of 25) Drew Brees vs. N.Y.G. Sept. 25, 2005 (19 of 22)	1 John Hadl, 1968 Most, Career 242 Dan Fouts, 1973-87 211 John Hadl, 1962-72 135 Philip Rivers, 2004-16 Most, Season 32 John Hadl, 1968	3 Lance Alworth, 1966, 1968, 1969 2 Kellen Winslow, 1980, 1981 Most, Career 850 Antonio Gates, 2003-16 586 Charlie Joiner, 1976-86 541 Kellen Winslow, 1979-87 Most, Season
.695 .665 .661 Highest, .900 .880 .864	Philip Rivers, 2014 Philip Rivers, 2015 Game (minimum 20 att.) Philip Rivers vs. K.C. Nov. 1, 2012 (18 of 20) Drew Brees vs. Oak. Oct. 31, 2004 (22 of 25) Drew Brees vs. N.Y.G. Sept. 25, 2005 (19 of 22) PASSING YARDS	1 John Hadl, 1968 Most, Career 242 Dan Fouts, 1973-87 211 John Hadl, 1962-72 135 Philip Rivers, 2004-16 Most, Season 32 John Hadl, 1968 26 John Hadl, 1972	3 Lance Alworth, 1966, 1968, 1969 2 Kellen Winslow, 1980, 1981 Most, Career 850 Antonio Gates, 2003-16 586 Charlie Joiner, 1976-86 541 Kellen Winslow, 1979-87 Most, Season 100 LaDainian Tomlinson, 2003
.695 .665 .661 Highest, .900 .880 .864	Philip Rivers, 2014 Philip Rivers, 2015 Game (minimum 20 att.) Philip Rivers vs. K.C. Nov. 1, 2012 (18 of 20) Drew Brees vs. Oak. Oct. 31, 2004 (22 of 25) Drew Brees vs. N.Y.G. Sept. 25, 2005 (19 of 22) PASSING YARDS sons Leading League	1 John Hadl, 1968 Most, Career 242 Dan Fouts, 1973-87 211 John Hadl, 1962-72 135 Philip Rivers, 2004-16 Most, Season 32 John Hadl, 1968 26 John Hadl, 1972 25 John Hadl, 1971	3 Lance Alworth, 1966, 1968, 1969 2 Kellen Winslow, 1980, 1981 Most, Career 850 Antonio Gates, 2003-16 586 Charlie Joiner, 1976-86 541 Kellen Winslow, 1979-87 Most, Season 100 LaDainian Tomlinson, 2003 90 Tony Martin, 1995
.695 .665 .661 Highest, .900 .880 .864	Philip Rivers, 2014 Philip Rivers, 2015 Game (minimum 20 att.) Philip Rivers vs. K.C. Nov. 1, 2012 (18 of 20) Drew Brees vs. Oak. Oct. 31, 2004 (22 of 25) Drew Brees vs. N.Y.G. Sept. 25, 2005 (19 of 22) PASSING YARDS sons Leading League Dan Fouts, 1979, 1980, 1981, 1982	1 John Hadl, 1968 Most, Career 242 Dan Fouts, 1973-87 211 John Hadl, 1962-72 135 Philip Rivers, 2004-16 Most, Season 32 John Hadl, 1968 26 John Hadl, 1972 25 John Hadl, 1971 Jack Kemp, 1960	3 Lance Alworth, 1966, 1968, 1969 2 Kellen Winslow, 1980, 1981 Most, Career 850 Antonio Gates, 2003-16 586 Charlie Joiner, 1976-86 541 Kellen Winslow, 1979-87 Most, Season 100 LaDainian Tomlinson, 2003 90 Tony Martin, 1995 89 Antonio Gates, 2005
.695 .665 .661 Highest, .900 .880 .864 Most Sea	Philip Rivers, 2014 Philip Rivers, 2015 Game (minimum 20 att.) Philip Rivers vs. K.C. Nov. 1, 2012 (18 of 20) Drew Brees vs. Oak. Oct. 31, 2004 (22 of 25) Drew Brees vs. N.Y.G. Sept. 25, 2005 (19 of 22) PASSING YARDS sons Leading League Dan Fouts, 1979, 1980, 1981, 1982 John Hadl, 1965, 1968, 1971 Philip Rivers, 2010	1 John Hadl, 1968 Most, Career 242 Dan Fouts, 1973-87 211 John Hadl, 1962-72 135 Philip Rivers, 2004-16 Most, Season 32 John Hadl, 1968 26 John Hadl, 1972 25 John Hadl, 1971 Jack Kemp, 1960 Most, Game	3 Lance Alworth, 1966, 1968, 1969 2 Kellen Winslow, 1980, 1981 Most, Career 850 Antonio Gates, 2003-16 586 Charlie Joiner, 1976-86 541 Kellen Winslow, 1979-87 Most, Season 100 LaDainian Tomlinson, 2003 90 Tony Martin, 1995 89 Antonio Gates, 2005 Kellen Winslow, 1980
.695 .665 .661 Highest, .900 .880 .864 Most Sea 4 3	Philip Rivers, 2014 Philip Rivers, 2015 Game (minimum 20 att.) Philip Rivers vs. K.C. Nov. 1, 2012 (18 of 20) Drew Brees vs. Oak. Oct. 31, 2004 (22 of 25) Drew Brees vs. N.Y.G. Sept. 25, 2005 (19 of 22) PASSING YARDS sons Leading League Dan Fouts, 1979, 1980, 1981, 1982 John Hadl, 1965, 1968, 1971 Philip Rivers, 2010	1 John Hadl, 1968 Most, Career 242 Dan Fouts, 1973-87 211 John Hadl, 1962-72 135 Philip Rivers, 2004-16 Most, Season 32 John Hadl, 1968 26 John Hadl, 1972 25 John Hadl, 1971 Jack Kemp, 1960 Most, Game 6 Ed Luther vs. Washington Oct. 31, 1983	3 Lance Alworth, 1966, 1968, 1969 2 Kellen Winslow, 1980, 1981 Most, Career 850 Antonio Gates, 2003-16 586 Charlie Joiner, 1976-86 541 Kellen Winslow, 1979-87 Most, Season 100 LaDainian Tomlinson, 2003 90 Tony Martin, 1995 89 Antonio Gates, 2005 Kellen Winslow, 1980 Most, Game
.695 .665 .661 Highest, .900 .880 .864 Most Sea 4 3 1 Most, Ca	Philip Rivers, 2014 Philip Rivers, 2015 Game (minimum 20 att.) Philip Rivers vs. K.C. Nov. 1, 2012 (18 of 20) Drew Brees vs. Oak. Oct. 31, 2004 (22 of 25) Drew Brees vs. N.Y.G. Sept. 25, 2005 (19 of 22) PASSING YARDS sons Leading League Dan Fouts, 1979, 1980, 1981, 1982 John Hadl, 1965, 1968, 1971 Philip Rivers, 2010 reer	1 John Hadl, 1968 Most, Career 242 Dan Fouts, 1973-87 211 John Hadl, 1962-72 135 Philip Rivers, 2004-16 Most, Season 32 John Hadl, 1968 26 John Hadl, 1972 25 John Hadl, 1971 Jack Kemp, 1960 Most, Game 6 Ed Luther vs. Washington Oct. 31, 1983 John Hadl vs. Kansas City Dec. 8, 1968	3 Lance Alworth, 1966, 1968, 1969 2 Kellen Winslow, 1980, 1981 Most, Career 850 Antonio Gates, 2003-16 586 Charlie Joiner, 1976-86 541 Kellen Winslow, 1979-87 Most, Season 100 LaDainian Tomlinson, 2003 90 Tony Martin, 1995 89 Antonio Gates, 2005 Kellen Winslow, 1980 Most, Game 15 Keenan Allen vs. Detroit Sept. 13, 2015 Kellen Winslow at Green Bay Oct. 7, 1984 14 Keenan Allen at Green Bay Oct. 18, 2015
.695 .665 .661 Highest, .900 .880 .864 Most Sea 4 3 1 Most, Ca 43,040	Philip Rivers, 2014 Philip Rivers, 2015 Game (minimum 20 att.) Philip Rivers vs. K.C. Nov. 1, 2012 (18 of 20) Drew Brees vs. Oak. Oct. 31, 2004 (22 of 25) Drew Brees vs. N.Y.G. Sept. 25, 2005 (19 of 22) PASSING YARDS sons Leading League Dan Fouts, 1979, 1980, 1981, 1982 John Hadl, 1965, 1968, 1971 Philip Rivers, 2010 reer Dan Fouts, 1973-87	1 John Hadl, 1968 Most, Career 242 Dan Fouts, 1973-87 211 John Hadl, 1962-72 135 Philip Rivers, 2004-16 Most, Season 32 John Hadl, 1968 26 John Hadl, 1972 25 John Hadl, 1971 Jack Kemp, 1960 Most, Game 6 Ed Luther vs. Washington Oct. 31, 1983 John Hadl vs. Kansas City Dec. 8, 1968 5 (9x), Last: C. Whelihan at Sea. Dec. 13, 1998	3 Lance Alworth, 1966, 1968, 1969 2 Kellen Winslow, 1980, 1981 Most, Career 850 Antonio Gates, 2003-16 586 Charlie Joiner, 1976-86 541 Kellen Winslow, 1979-87 Most, Season 100 LaDainian Tomlinson, 2003 90 Tony Martin, 1995 89 Antonio Gates, 2005 Kellen Winslow, 1980 Most, Game 15 Keenan Allen vs. Detroit Sept. 13, 2015 Kellen Winslow at Green Bay Oct. 7, 1984
.695 .665 .661 Highest, .900 .880 .864 Most Sea 4 3 1 Most, Ca 43,040 42,240	Philip Rivers, 2014 Philip Rivers, 2015 Game (minimum 20 att.) Philip Rivers vs. K.C. Nov. 1, 2012 (18 of 20) Drew Brees vs. Oak. Oct. 31, 2004 (22 of 25) Drew Brees vs. N.Y.G. Sept. 25, 2005 (19 of 22) PASSING YARDS sons Leading League Dan Fouts, 1979, 1980, 1981, 1982 John Hadl, 1965, 1968, 1971 Philip Rivers, 2010 reer Dan Fouts, 1973-87 Philip Rivers, 2004-16 John Hadl, 1962-72	1 John Hadl, 1968 Most, Career 242 Dan Fouts, 1973-87 211 John Hadl, 1962-72 135 Philip Rivers, 2004-16 Most, Season 32 John Hadl, 1968 26 John Hadl, 1972 25 John Hadl, 1971 Jack Kemp, 1960 Most, Game 6 Ed Luther vs. Washington Oct. 31, 1983 John Hadl vs. Kansas City Dec. 8, 1968 5 (9x), Last: C. Whelihan at Sea. Dec. 13, 1998 4 (31x), Last: Philip Rivers vs. Den. Oct. 15, 2012	3 Lance Alworth, 1966, 1968, 1969 2 Kellen Winslow, 1980, 1981 Most, Career 850 Antonio Gates, 2003-16 586 Charlie Joiner, 1976-86 541 Kellen Winslow, 1979-87 Most, Season 100 LaDainian Tomlinson, 2003 90 Tony Martin, 1995 89 Antonio Gates, 2005 Kellen Winslow, 1980 Most, Game 15 Keenan Allen vs. Detroit Sept. 13, 2015 Kellen Winslow at Green Bay Oct. 7, 1984 14 Keenan Allen at Green Bay Oct. 18, 2015
.695 .665 .661 Highest, .900 .880 .864 Most Sea 4 3 1 Most, Ca 43,040 42,240 26,938 Most, Se	Philip Rivers, 2014 Philip Rivers, 2015 Game (minimum 20 att.) Philip Rivers vs. K.C. Nov. 1, 2012 (18 of 20) Drew Brees vs. Oak. Oct. 31, 2004 (22 of 25) Drew Brees vs. N.Y.G. Sept. 25, 2005 (19 of 22) PASSING YARDS sons Leading League Dan Fouts, 1979, 1980, 1981, 1982 John Hadl, 1965, 1968, 1971 Philip Rivers, 2010 reer Dan Fouts, 1973-87 Philip Rivers, 2004-16 John Hadl, 1962-72	1 John Hadl, 1968 Most, Career 242 Dan Fouts, 1973-87 211 John Hadl, 1962-72 135 Philip Rivers, 2004-16 Most, Season 32 John Hadl, 1968 26 John Hadl, 1972 25 John Hadl, 1971 Jack Kemp, 1960 Most, Game 6 Ed Luther vs. Washington Oct. 31, 1983 John Hadl vs. Kansas City Dec. 8, 1968 5 (9x), Last: C. Whelihan at Sea. Dec. 13, 1998 4 (31x), Last: Philip Rivers vs. Den. Oct. 15, 2012 Fewest, Season (minimum 150 att.)	3 Lance Alworth, 1966, 1968, 1969 2 Kellen Winslow, 1980, 1981 Most, Career 850 Antonio Gates, 2003-16 586 Charlie Joiner, 1976-86 541 Kellen Winslow, 1979-87 Most, Season 100 LaDainian Tomlinson, 2003 90 Tony Martin, 1995 89 Antonio Gates, 2005 Kellen Winslow, 1980 Most, Game 15 Keenan Allen vs. Detroit Sept. 13, 2015 Kellen Winslow at Green Bay Oct. 7, 1984 14 Keenan Allen at Green Bay Oct. 18, 2015 David Boston at Jacksonville Oct. 5, 2003
.695 .665 .661 Highest, .900 .880 .864 Most Sea 4 3 1 Most, Ca 43,040 42,240 26,938 Most, Se 4,802	Philip Rivers, 2014 Philip Rivers, 2015 Game (minimum 20 att.) Philip Rivers vs. K.C. Nov. 1, 2012 (18 of 20) Drew Brees vs. Oak. Oct. 31, 2004 (22 of 25) Drew Brees vs. N.Y.G. Sept. 25, 2005 (19 of 22) PASSING YARDS sons Leading League Dan Fouts, 1979, 1980, 1981, 1982 John Hadl, 1965, 1968, 1971 Philip Rivers, 2010 reer Dan Fouts, 1973-87 Philip Rivers, 2004-16 John Hadl, 1962-72 ason Dan Fouts, 1981	1 John Hadl, 1968 Most, Career 242 Dan Fouts, 1973-87 211 John Hadl, 1962-72 135 Philip Rivers, 2004-16 Most, Season 32 John Hadl, 1968 26 John Hadl, 1972 25 John Hadl, 1971 Jack Kemp, 1960 Most, Game 6 Ed Luther vs. Washington Oct. 31, 1983 John Hadl vs. Kansas City Dec. 8, 1968 5 (9x), Last: C. Whelihan at Sea. Dec. 13, 1998 4 (31x), Last: Philip Rivers vs. Den. Oct. 15, 2012 Fewest, Season (minimum 150 att.) 3 Ed Luther, 1984 (151 att.) 4 Doug Flutie, 2003 (167 att.)	3 Lance Alworth, 1966, 1968, 1969 2 Kellen Winslow, 1980, 1981 Most, Career 850 Antonio Gates, 2003-16 586 Charlie Joiner, 1976-86 541 Kellen Winslow, 1979-87 Most, Season 100 LaDainian Tomlinson, 2003 90 Tony Martin, 1995 89 Antonio Gates, 2005 Kellen Winslow, 1980 Most, Game 15 Keenan Allen vs. Detroit Sept. 13, 2015 Kellen Winslow at Green Bay Oct. 7, 1984 14 Keenan Allen at Green Bay Oct. 18, 2015 David Boston at Jacksonville Oct. 5, 2003 Kellen Winslow vs. Kansas City Dec. 11, 1983
.695 .665 .661 Highest, .900 .880 .864 Most Sea 4 3 1 Most, Ca 43,040 42,240 26,938 Most, Se 4,802 4,792	Philip Rivers, 2014 Philip Rivers, 2015 Game (minimum 20 att.) Philip Rivers vs. K.C. Nov. 1, 2012 (18 of 20) Drew Brees vs. Oak. Oct. 31, 2004 (22 of 25) Drew Brees vs. N.Y.G. Sept. 25, 2005 (19 of 22) PASSING YARDS sons Leading League Dan Fouts, 1979, 1980, 1981, 1982 John Hadl, 1965, 1968, 1971 Philip Rivers, 2010 reer Dan Fouts, 1973-87 Philip Rivers, 2004-16 John Hadl, 1962-72 ason Dan Fouts, 1981 Philip Rivers, 2015	1 John Hadl, 1968 Most, Career 242 Dan Fouts, 1973-87 211 John Hadl, 1962-72 135 Philip Rivers, 2004-16 Most, Season 32 John Hadl, 1968 26 John Hadl, 1972 25 John Hadl, 1971 Jack Kemp, 1960 Most, Game 6 Ed Luther vs. Washington Oct. 31, 1983 John Hadl vs. Kansas City Dec. 8, 1968 5 (9x), Last: C. Whelihan at Sea. Dec. 13, 1998 4 (31x), Last: Philip Rivers vs. Den. Oct. 15, 2012 Fewest, Season (minimum 150 att.) 3 Ed Luther, 1984 (151 att.) 4 Doug Flutie, 2003 (167 att.) John Friesz, 1993 (238 att.)	3 Lance Alworth, 1966, 1968, 1969 2 Kellen Winslow, 1980, 1981 Most, Career 850 Antonio Gates, 2003-16 586 Charlie Joiner, 1976-86 541 Kellen Winslow, 1979-87 Most, Season 100 LaDainian Tomlinson, 2003 90 Tony Martin, 1995 89 Antonio Gates, 2005 Kellen Winslow, 1980 Most, Game 15 Keenan Allen vs. Detroit Sept. 13, 2015 Kellen Winslow at Green Bay Oct. 7, 1984 14 Keenan Allen at Green Bay Oct. 18, 2015 David Boston at Jacksonville Oct. 5, 2003 Kellen Winslow vs. Kansas City Dec. 11, 1983 13 (6x), Last: A. Gates vs. Miami Dec. 11, 2005 Most Consecutive Games With a Catch
.695 .665 .661 Highest, .900 .880 .864 Most Sea 4 3 1 Most, Ca 43,040 42,240 26,938 Most, Se 4,802 4,792 4,715	Philip Rivers, 2014 Philip Rivers, 2015 Game (minimum 20 att.) Philip Rivers vs. K.C. Nov. 1, 2012 (18 of 20) Drew Brees vs. Oak. Oct. 31, 2004 (22 of 25) Drew Brees vs. N.Y.G. Sept. 25, 2005 (19 of 22) PASSING YARDS sons Leading League Dan Fouts, 1979, 1980, 1981, 1982 John Hadl, 1965, 1968, 1971 Philip Rivers, 2010 reer Dan Fouts, 1973-87 Philip Rivers, 2004-16 John Hadl, 1962-72 ason Dan Fouts, 1981 Philip Rivers, 2015 Dan Fouts, 1980	1 John Hadl, 1968 Most, Career 242 Dan Fouts, 1973-87 211 John Hadl, 1962-72 135 Philip Rivers, 2004-16 Most, Season 32 John Hadl, 1968 26 John Hadl, 1972 25 John Hadl, 1971 Jack Kemp, 1960 Most, Game 6 Ed Luther vs. Washington Oct. 31, 1983 John Hadl vs. Kansas City Dec. 8, 1968 5 (9x), Last: C. Whelihan at Sea. Dec. 13, 1998 4 (31x), Last: Philip Rivers vs. Den. Oct. 15, 2012 Fewest, Season (minimum 150 att.) 3 Ed Luther, 1984 (151 att.) 4 Doug Flutie, 2003 (167 att.) John Friesz, 1993 (238 att.) 6 Stan Humphries, 1997 (225 att.)	3 Lance Alworth, 1966, 1968, 1969 2 Kellen Winslow, 1980, 1981 Most, Career 850 Antonio Gates, 2003-16 586 Charlie Joiner, 1976-86 541 Kellen Winslow, 1979-87 Most, Season 100 LaDainian Tomlinson, 2003 90 Tony Martin, 1995 89 Antonio Gates, 2005 Kellen Winslow, 1980 Most, Game 15 Keenan Allen vs. Detroit Sept. 13, 2015 Kellen Winslow at Green Bay Oct. 7, 1984 14 Keenan Allen at Green Bay Oct. 18, 2015 David Boston at Jacksonville Oct. 5, 2003 Kellen Winslow vs. Kansas City Dec. 11, 1983 13 (6x), Last: A. Gates vs. Miami Dec. 11, 2005 Most Consecutive Games With a Catch 96 Lance Alworth, 1962-69
.695 .665 .661 Highest, .900 .880 .864 Most Sea 4 3 1 Most, Ca 43,040 42,240 26,938 Most, Se 4,802 4,792	Philip Rivers, 2014 Philip Rivers, 2015 Game (minimum 20 att.) Philip Rivers vs. K.C. Nov. 1, 2012 (18 of 20) Drew Brees vs. Oak. Oct. 31, 2004 (22 of 25) Drew Brees vs. N.Y.G. Sept. 25, 2005 (19 of 22) PASSING YARDS sons Leading League Dan Fouts, 1979, 1980, 1981, 1982 John Hadl, 1965, 1968, 1971 Philip Rivers, 2010 reer Dan Fouts, 1973-87 Philip Rivers, 2004-16 John Hadl, 1962-72 ason Dan Fouts, 1981 Philip Rivers, 2015 Dan Fouts, 1980	1 John Hadl, 1968 Most, Career 242 Dan Fouts, 1973-87 211 John Hadl, 1962-72 135 Philip Rivers, 2004-16 Most, Season 32 John Hadl, 1968 26 John Hadl, 1972 25 John Hadl, 1971 Jack Kemp, 1960 Most, Game 6 Ed Luther vs. Washington Oct. 31, 1983 John Hadl vs. Kansas City Dec. 8, 1968 5 (9x), Last: C. Whelihan at Sea. Dec. 13, 1998 4 (31x), Last: Philip Rivers vs. Den. Oct. 15, 2012 Fewest, Season (minimum 150 att.) 3 Ed Luther, 1984 (151 att.) 4 Doug Flutie, 2003 (167 att.) John Friesz, 1993 (238 att.)	3 Lance Alworth, 1966, 1968, 1969 2 Kellen Winslow, 1980, 1981 Most, Career 850 Antonio Gates, 2003-16 586 Charlie Joiner, 1976-86 541 Kellen Winslow, 1979-87 Most, Season 100 LaDainian Tomlinson, 2003 90 Tony Martin, 1995 89 Antonio Gates, 2005 Kellen Winslow, 1980 Most, Game 15 Keenan Allen vs. Detroit Sept. 13, 2015 Kellen Winslow at Green Bay Oct. 7, 1984 14 Keenan Allen at Green Bay Oct. 18, 2015 David Boston at Jacksonville Oct. 5, 2003 Kellen Winslow vs. Kansas City Dec. 11, 1983 13 (6x), Last: A. Gates vs. Miami Dec. 11, 2005 Most Consecutive Games With a Catch 96 Lance Alworth, 1962-69
.695 .665 .661 Highest, .900 .880 .864 Most Sea 4 3 1 Most, Ca 43,040 42,240 26,938 Most, Se 4,802 4,792 4,715 Most, Ga 503	Philip Rivers, 2014 Philip Rivers, 2015 Game (minimum 20 att.) Philip Rivers vs. K.C. Nov. 1, 2012 (18 of 20) Drew Brees vs. Oak. Oct. 31, 2004 (22 of 25) Drew Brees vs. N.Y.G. Sept. 25, 2005 (19 of 22) PASSING YARDS sons Leading League Dan Fouts, 1979, 1980, 1981, 1982 John Hadl, 1965, 1968, 1971 Philip Rivers, 2010 reer Dan Fouts, 1973-87 Philip Rivers, 2004-16 John Hadl, 1962-72 ason Dan Fouts, 1981 Philip Rivers, 2015 Dan Fouts, 1980 me Philip Rivers at Green Bay Oct. 18, 2015	John Hadl, 1968 Most, Career 242 Dan Fouts, 1973-87 211 John Hadl, 1962-72 135 Philip Rivers, 2004-16 Most, Season 32 John Hadl, 1968 26 John Hadl, 1971 25 John Hadl, 1971 3ack Kemp, 1960 Most, Game 6 Ed Luther vs. Washington Oct. 31, 1983 John Hadl vs. Kansas City Dec. 8, 1968 5 (9x), Last: C. Whelihan at Sea. Dec. 13, 1998 4 (31x), Last: Philip Rivers vs. Den. Oct. 15, 2012 Fewest, Season (minimum 150 att.) 4 Doug Flutie, 2003 (167 att.) John Friesz, 1993 (238 att.) Stan Humphries, 1997 (225 att.) Most Consecutive Attempts, None Intercepted 194 Drew Brees, Oct. 17-Dec. 5, 2004	3 Lance Alworth, 1966, 1968, 1969 2 Kellen Winslow, 1980, 1981 Most, Career 850 Antonio Gates, 2003-16 586 Charlie Joiner, 1976-86 541 Kellen Winslow, 1979-87 Most, Season 100 LaDainian Tomlinson, 2003 90 Tony Martin, 1995 89 Antonio Gates, 2005 Kellen Winslow, 1980 Most, Game 15 Keenan Allen vs. Detroit Sept. 13, 2015 Kellen Winslow at Green Bay Oct. 7, 1984 14 Keenan Allen at Green Bay Oct. 18, 2015 David Boston at Jacksonville Oct. 5, 2003 Kellen Winslow vs. Kansas City Dec. 11, 1983 13 (6x), Last: A. Gates vs. Miami Dec. 11, 2005 Most Consecutive Games With a Catch 96 Lance Alworth, 1962-69 78 Charlie Joiner, 1978-84
.695 .665 .661 Highest, .900 .880 .864 Most Sea 4 3 1 Most, Ca 43,040 42,240 26,938 Most, Se 4,802 4,792 4,715 Most, Ga	Philip Rivers, 2014 Philip Rivers, 2015 Game (minimum 20 att.) Philip Rivers vs. K.C. Nov. 1, 2012 (18 of 20) Drew Brees vs. Oak. Oct. 31, 2004 (22 of 25) Drew Brees vs. N.Y.G. Sept. 25, 2005 (19 of 22) PASSING YARDS sons Leading League Dan Fouts, 1979, 1980, 1981, 1982 John Hadl, 1965, 1968, 1971 Philip Rivers, 2010 reer Dan Fouts, 1973-87 Philip Rivers, 2004-16 John Hadl, 1962-72 ason Dan Fouts, 1981 Philip Rivers, 2015 Dan Fouts, 1980 me	John Hadl, 1968 Most, Career 242 Dan Fouts, 1973-87 211 John Hadl, 1962-72 135 Philip Rivers, 2004-16 Most, Season 32 John Hadl, 1968 26 John Hadl, 1972 25 John Hadl, 1971 Jack Kemp, 1960 Most, Game 6 Ed Luther vs. Washington Oct. 31, 1983 John Hadl vs. Kansas City Dec. 8, 1968 5 (9x), Last: C. Whelihan at Sea. Dec. 13, 1998 4 (31x), Last: Philip Rivers vs. Den. Oct. 15, 2012 Fewest, Season (minimum 150 att.) 3 Ed Luther, 1984 (151 att.) 4 Doug Flutie, 2003 (167 att.) John Friesz, 1993 (238 att.) Stan Humphries, 1997 (225 att.) Most Consecutive Attempts, None Intercepted	3 Lance Alworth, 1966, 1968, 1969 2 Kellen Winslow, 1980, 1981 Most, Career 850 Antonio Gates, 2003-16 586 Charlie Joiner, 1976-86 541 Kellen Winslow, 1979-87 Most, Season 100 LaDainian Tomlinson, 2003 90 Tony Martin, 1995 89 Antonio Gates, 2005 Kellen Winslow, 1980 Most, Game 15 Keenan Allen vs. Detroit Sept. 13, 2015 Kellen Winslow at Green Bay Oct. 7, 1984 14 Keenan Allen at Green Bay Oct. 18, 2015 David Boston at Jacksonville Oct. 5, 2003 Kellen Winslow vs. Kansas City Dec. 11, 1983 13 (6x), Last: A. Gates vs. Miami Dec. 11, 2005 Most Consecutive Games With a Catch 96 Lance Alworth, 1962-69 78 Charlie Joiner, 1978-84
.695 .665 .661 Highest, .900 .880 .864 Most Sea 4 3 1 Most, Ca 43,040 42,240 26,938 Most, Se 4,802 4,792 4,715 Most, Ga 503 455	Philip Rivers, 2014 Philip Rivers, 2015 Game (minimum 20 att.) Philip Rivers vs. K.C. Nov. 1, 2012 (18 of 20) Drew Brees vs. Oak. Oct. 31, 2004 (22 of 25) Drew Brees vs. N.Y.G. Sept. 25, 2005 (19 of 22) PASSING YARDS sons Leading League Dan Fouts, 1979, 1980, 1981, 1982 John Hadl, 1965, 1968, 1971 Philip Rivers, 2010 reer Dan Fouts, 1973-87 Philip Rivers, 2004-16 John Hadl, 1962-72 ason Dan Fouts, 1981 Philip Rivers, 2015 Dan Fouts, 1980 me Philip Rivers at Green Bay Oct. 18, 2015 Philip Rivers at Seattle Sept. 26, 2010 Dan Fouts at San Francisco Dec. 11, 1982	John Hadl, 1968 Most, Career 242 Dan Fouts, 1973-87 211 John Hadl, 1962-72 135 Philip Rivers, 2004-16 Most, Season 32 John Hadl, 1968 26 John Hadl, 1971 Jack Kemp, 1960 Most, Game 6 Ed Luther vs. Washington Oct. 31, 1983 John Hadl vs. Kansas City Dec. 8, 1968 5 (9x), Last: C. Whelihan at Sea. Dec. 13, 1998 4 (31x), Last: Philip Rivers vs. Den. Oct. 15, 2012 Fewest, Season (minimum 150 att.) 4 Doug Flutie, 2003 (167 att.) John Friesz, 1993 (238 att.) 6 6 Stan Humphries, 1997 (225 att.) Most Consecutive Attempts, None Intercepted 194 Drew Brees, Oct. 17-Dec. 5, 2004 170 Philip Rivers, Nov. 27-Dec. 24 168 Dan Fouts, Sept. 27-Oct. 25, 1981	3 Lance Alworth, 1966, 1968, 1969 2 Kellen Winslow, 1980, 1981 Most, Career 850 Antonio Gates, 2003-16 586 Charlie Joiner, 1976-86 541 Kellen Winslow, 1979-87 Most, Season 100 LaDainian Tomlinson, 2003 90 Tony Martin, 1995 89 Antonio Gates, 2005 Kellen Winslow, 1980 Most, Game 15 Keenan Allen vs. Detroit Sept. 13, 2015 Kellen Winslow at Green Bay Oct. 7, 1984 14 Keenan Allen at Green Bay Oct. 18, 2015 David Boston at Jacksonville Oct. 5, 2003 Kellen Winslow vs. Kansas City Dec. 11, 1983 13 (6x), Last: A. Gates vs. Miami Dec. 11, 2005 Most Consecutive Games With a Catch 96 Lance Alworth, 1962-69 78 Charlie Joiner, 1978-84 73 Kellen Winslow, 1979-85
.695 .665 .661 Highest, .900 .880 .864 Most Sea 4 3 1 Most, Ca 43,040 42,240 26,938 Most, Se 4,802 4,715 Most, Ga 503 455 444	Philip Rivers, 2014 Philip Rivers, 2015 Game (minimum 20 att.) Philip Rivers vs. K.C. Nov. 1, 2012 (18 of 20) Drew Brees vs. Oak. Oct. 31, 2004 (22 of 25) Drew Brees vs. N.Y.G. Sept. 25, 2005 (19 of 22) PASSING YARDS sons Leading League Dan Fouts, 1979, 1980, 1981, 1982 John Hadl, 1965, 1968, 1971 Philip Rivers, 2010 reer Dan Fouts, 1973-87 Philip Rivers, 2004-16 John Hadl, 1962-72 ason Dan Fouts, 1981 Philip Rivers, 2015 Dan Fouts, 1980 me Philip Rivers at Green Bay Oct. 18, 2015 Philip Rivers at Seattle Sept. 26, 2010 Dan Fouts at San Francisco Dec. 11, 1982 Dan Fouts vs. New York Giants Oct. 19, 1980	1 John Hadl, 1968 Most, Career 242 Dan Fouts, 1973-87 211 John Hadl, 1962-72 135 Philip Rivers, 2004-16 Most, Season 32 John Hadl, 1968 26 John Hadl, 1972 25 John Hadl, 1971 Jack Kemp, 1960 Most, Game 6 Ed Luther vs. Washington Oct. 31, 1983 John Hadl vs. Kansas City Dec. 8, 1968 5 (9x), Last: C. Whelihan at Sea. Dec. 13, 1998 4 (31x), Last: Philip Rivers vs. Den. Oct. 15, 2012 Fewest, Season (minimum 150 att.) 3 Ed Luther, 1984 (151 att.) 4 Doug Flutie, 2003 (167 att.) John Friesz, 1993 (238 att.) 6 Stan Humphries, 1997 (225 att.) Most Consecutive Attempts, None Intercepted 194 Drew Brees, Oct. 17-Dec. 5, 2004 170 Philip Rivers, Nov. 27-Dec. 24 168 Dan Fouts, Sept. 27-Oct. 25, 1981 Lowest Percentage, Season (minimum 150 att.)	3 Lance Alworth, 1966, 1968, 1969 2 Kellen Winslow, 1980, 1981 Most, Career 850 Antonio Gates, 2003-16 586 Charlie Joiner, 1976-86 541 Kellen Winslow, 1979-87 Most, Season 100 LaDainian Tomlinson, 2003 90 Tony Martin, 1995 89 Antonio Gates, 2005 Kellen Winslow, 1980 Most, Game 15 Keenan Allen vs. Detroit Sept. 13, 2015 Kellen Winslow at Green Bay Oct. 7, 1984 14 Keenan Allen at Green Bay Oct. 18, 2015 David Boston at Jacksonville Oct. 5, 2003 Kellen Winslow vs. Kansas City Dec. 11, 1983 13 (6x), Last: A. Gates vs. Miami Dec. 11, 2005 Most Consecutive Games With a Catch 96 Lance Alworth, 1962-69 78 Charlie Joiner, 1978-84 73 Kellen Winslow, 1979-85 RECEIVING TOUCHDOWNS Most Seasons Leading League
.695 .665 .661 Highest, .900 .880 .864 Most Sea 4 3 1 Most, Ca 43,040 42,240 26,938 Most, Se 4,802 4,715 Most, Ga 503 455 444	Philip Rivers, 2014 Philip Rivers, 2015 Game (minimum 20 att.) Philip Rivers vs. K.C. Nov. 1, 2012 (18 of 20) Drew Brees vs. Oak. Oct. 31, 2004 (22 of 25) Drew Brees vs. N.Y.G. Sept. 25, 2005 (19 of 22) PASSING YARDS sons Leading League Dan Fouts, 1979, 1980, 1981, 1982 John Hadl, 1965, 1968, 1971 Philip Rivers, 2010 reer Dan Fouts, 1973-87 Philip Rivers, 2004-16 John Hadl, 1962-72 ason Dan Fouts, 1981 Philip Rivers, 2015 Dan Fouts, 1980 me Philip Rivers at Green Bay Oct. 18, 2015 Philip Rivers at Seattle Sept. 26, 2010 Dan Fouts vs. New York Giants Oct. 19, 1980 nes 300 Yards or More, Career	John Hadl, 1968 Most, Career 242 Dan Fouts, 1973-87 211 John Hadl, 1962-72 135 Philip Rivers, 2004-16 Most, Season 32 John Hadl, 1968 26 John Hadl, 1971 Jack Kemp, 1960 Most, Game 6 Ed Luther vs. Washington Oct. 31, 1983 John Hadl vs. Kansas City Dec. 8, 1968 5 (9x), Last: C. Whelihan at Sea. Dec. 13, 1998 4 (31x), Last: Philip Rivers vs. Den. Oct. 15, 2012 Fewest, Season (minimum 150 att.) 3 Ed Luther, 1984 (151 att.) 4 Doug Flutie, 2003 (167 att.) John Friesz, 1993 (238 att.) 6 Stan Humphries, 1997 (225 att.) Most Consecutive Attempts, None Intercepted 194 Drew Brees, Oct. 17-Dec. 5, 2004 170 Philip Rivers, Nov. 27-Dec. 24 168 Dan Fouts, Sept. 27-Oct. 25, 1981 Lowest Percentage, Season (minimum 150 att.) .017 John Friesz, 1993	3 Lance Alworth, 1966, 1968, 1969 2 Kellen Winslow, 1980, 1981 Most, Career 850 Antonio Gates, 2003-16 586 Charlie Joiner, 1976-86 541 Kellen Winslow, 1979-87 Most, Season 100 LaDainian Tomlinson, 2003 90 Tony Martin, 1995 89 Antonio Gates, 2005 Kellen Winslow, 1980 Most, Game 15 Keenan Allen vs. Detroit Sept. 13, 2015 Kellen Winslow at Green Bay Oct. 7, 1984 14 Keenan Allen at Green Bay Oct. 18, 2015 David Boston at Jacksonville Oct. 5, 2003 Kellen Winslow vs. Kansas City Dec. 11, 1983 13 (6x), Last: A. Gates vs. Miami Dec. 11, 2005 Most Consecutive Games With a Catch 96 Lance Alworth, 1962-69 78 Charlie Joiner, 1978-84 73 Kellen Winslow, 1979-85 RECEIVING TOUCHDOWNS Most Seasons Leading League 3 Lance Alworth, 1964, 1965, 1966
.695 .665 .661 Highest, .900 .880 .864 Most Sea 4 3 1 Most, Ca 43,040 42,240 26,938 Most, Se 4,802 4,715 Most, Ga 503 455 444 Most Gal	Philip Rivers, 2014 Philip Rivers, 2015 Game (minimum 20 att.) Philip Rivers vs. K.C. Nov. 1, 2012 (18 of 20) Drew Brees vs. Oak. Oct. 31, 2004 (22 of 25) Drew Brees vs. N.Y.G. Sept. 25, 2005 (19 of 22) PASSING YARDS sons Leading League Dan Fouts, 1979, 1980, 1981, 1982 John Hadl, 1965, 1968, 1971 Philip Rivers, 2010 reer Dan Fouts, 1973-87 Philip Rivers, 2004-16 John Hadl, 1962-72 ason Dan Fouts, 1981 Philip Rivers, 2015 Dan Fouts, 1980 me Philip Rivers at Green Bay Oct. 18, 2015 Philip Rivers at Seattle Sept. 26, 2010 Dan Fouts at San Francisco Dec. 11, 1982 Dan Fouts vs. New York Giants Oct. 19, 1980 mes 300 Yards or More, Career Dan Fouts, 1973-87	John Hadl, 1968 Most, Career 242 Dan Fouts, 1973-87 211 John Hadl, 1962-72 135 Philip Rivers, 2004-16 Most, Season 32 John Hadl, 1968 26 John Hadl, 1971 Jack Kemp, 1960 Most, Game 6 Ed Luther vs. Washington Oct. 31, 1983 John Hadl vs. Kansas City Dec. 8, 1968 5 (9x), Last: C. Whelihan at Sea. Dec. 13, 1998 4 (31x), Last: Philip Rivers vs. Den. Oct. 15, 2012 Fewest, Season (minimum 150 att.) 3 Ed Luther, 1984 (151 att.) 4 Doug Flutie, 2003 (167 att.) John Friesz, 1993 (238 att.) Most Consecutive Attempts, None Intercepted 194 Drew Brees, Oct. 17-Dec. 5, 2004 170 Philip Rivers, Nov. 27-Dec. 24 168 Dan Fouts, Sept. 27-Oct. 25, 1981 Lowest Percentage, Season (minimum 150 att.) .017 John Friesz, 1993 .018 Drew Brees, 2004	3 Lance Alworth, 1966, 1968, 1969 2 Kellen Winslow, 1980, 1981 Most, Career 850 Antonio Gates, 2003-16 586 Charlie Joiner, 1976-86 541 Kellen Winslow, 1979-87 Most, Season 100 LaDainian Tomlinson, 2003 90 Tony Martin, 1995 89 Antonio Gates, 2005 Kellen Winslow, 1980 Most, Game 15 Keenan Allen vs. Detroit Sept. 13, 2015 Kellen Winslow at Green Bay Oct. 7, 1984 14 Keenan Allen at Green Bay Oct. 18, 2015 David Boston at Jacksonville Oct. 5, 2003 Kellen Winslow vs. Kansas City Dec. 11, 1983 13 (6x), Last: A. Gates vs. Miami Dec. 11, 2005 Most Consecutive Games With a Catch 96 Lance Alworth, 1962-69 78 Charlie Joiner, 1978-84 73 Kellen Winslow, 1979-85 RECEIVING TOUCHDOWNS Most Seasons Leading League 3 Lance Alworth, 1964, 1965, 1966 Most, Career
.695 .665 .661 Highest, .900 .880 .864 Most Sea 4 3 1 Most, Ca 43,040 42,240 26,938 Most, Se 4,802 4,715 Most, Ga 503 455 444 Most Gal	Philip Rivers, 2014 Philip Rivers, 2015 Game (minimum 20 att.) Philip Rivers vs. K.C. Nov. 1, 2012 (18 of 20) Drew Brees vs. Oak. Oct. 31, 2004 (22 of 25) Drew Brees vs. N.Y.G. Sept. 25, 2005 (19 of 22) PASSING YARDS sons Leading League Dan Fouts, 1979, 1980, 1981, 1982 John Hadl, 1965, 1968, 1971 Philip Rivers, 2010 reer Dan Fouts, 1973-87 Philip Rivers, 2004-16 John Hadl, 1962-72 ason Dan Fouts, 1981 Philip Rivers, 2015 Dan Fouts, 1980 me Philip Rivers at Green Bay Oct. 18, 2015 Philip Rivers at Seattle Sept. 26, 2010 Dan Fouts at San Francisco Dec. 11, 1982 Dan Fouts vs. New York Giants Oct. 19, 1980 mes 300 Yards or More, Career Dan Fouts, 1973-87 Philip Rivers, 2004-15	John Hadl, 1968 Most, Career 242 Dan Fouts, 1973-87 211 John Hadl, 1962-72 135 Philip Rivers, 2004-16 Most, Season 32 John Hadl, 1968 26 John Hadl, 1971 Jack Kemp, 1960 Most, Game 6 Ed Luther vs. Washington Oct. 31, 1983 John Hadl vs. Kansas City Dec. 8, 1968 5 (9x), Last: C. Whelihan at Sea. Dec. 13, 1998 4 (31x), Last: Philip Rivers vs. Den. Oct. 15, 2012 Fewest, Season (minimum 150 att.) 3 Ed Luther, 1984 (151 att.) 4 Doug Flutie, 2003 (167 att.) John Friesz, 1993 (238 att.) 6 Stan Humphries, 1997 (225 att.) Most Consecutive Attempts, None Intercepted 194 Drew Brees, Oct. 17-Dec. 5, 2004 170 Philip Rivers, Nov. 27-Dec. 24 168 Dan Fouts, Sept. 27-Oct. 25, 1981 Lowest Percentage, Season (minimum 150 att.) .017 John Friesz, 1993	3 Lance Alworth, 1966, 1968, 1969 2 Kellen Winslow, 1980, 1981 Most, Career 850 Antonio Gates, 2003-16 586 Charlie Joiner, 1976-86 541 Kellen Winslow, 1979-87 Most, Season 100 LaDainian Tomlinson, 2003 90 Tony Martin, 1995 89 Antonio Gates, 2005 Kellen Winslow, 1980 Most, Game 15 Keenan Allen vs. Detroit Sept. 13, 2015 Kellen Winslow at Green Bay Oct. 7, 1984 14 Keenan Allen at Green Bay Oct. 18, 2015 David Boston at Jacksonville Oct. 5, 2003 Kellen Winslow vs. Kansas City Dec. 11, 1983 13 (6x), Last: A. Gates vs. Miami Dec. 11, 2005 Most Consecutive Games With a Catch 96 Lance Alworth, 1962-69 78 Charlie Joiner, 1978-84 73 Kellen Winslow, 1979-85 RECEIVING TOUCHDOWNS Most Seasons Leading League 3 Lance Alworth, 1964, 1965, 1966 Most, Career 105 Antonio Gates, 2003-16
.695 .665 .661 Highest, .900 .880 .864 Most Sea 4 3 1 Most, Ca 43,040 42,240 26,938 Most, Se 4,802 4,792 4,715 Most, Ga 503 455 444 Most Gal	Philip Rivers, 2014 Philip Rivers, 2015 Game (minimum 20 att.) Philip Rivers vs. K.C. Nov. 1, 2012 (18 of 20) Drew Brees vs. Oak. Oct. 31, 2004 (22 of 25) Drew Brees vs. N.Y.G. Sept. 25, 2005 (19 of 22) PASSING YARDS sons Leading League Dan Fouts, 1979, 1980, 1981, 1982 John Hadl, 1965, 1968, 1971 Philip Rivers, 2010 reer Dan Fouts, 1973-87 Philip Rivers, 2004-16 John Hadl, 1962-72 ason Dan Fouts, 1981 Philip Rivers, 2015 Dan Fouts, 1980 me Philip Rivers at Green Bay Oct. 18, 2015 Philip Rivers at Seattle Sept. 26, 2010 Dan Fouts at San Francisco Dec. 11, 1982 Dan Fouts vs. New York Giants Oct. 19, 1980 mes 300 Yards or More, Career Dan Fouts, 1973-87 Philip Rivers, 2004-15 John Hadl, 1962-72	John Hadl, 1968 Most, Career 242 Dan Fouts, 1973-87 211 John Hadl, 1962-72 135 Philip Rivers, 2004-16 Most, Season 32 John Hadl, 1968 26 John Hadl, 1971 Jack Kemp, 1960 Most, Game 6 Ed Luther vs. Washington Oct. 31, 1983 John Hadl vs. Kansas City Dec. 8, 1968 5 (9x), Last: C. Whelihan at Sea. Dec. 13, 1998 4 (31x), Last: Philip Rivers vs. Den. Oct. 15, 2012 Fewest, Season (minimum 150 att.) 3 Ed Luther, 1984 (151 att.) 4 Doug Flutie, 2003 (167 att.) John Friesz, 1993 (238 att.) Most Consecutive Attempts, None Intercepted 194 Drew Brees, Oct. 17-Dec. 5, 2004 170 Philip Rivers, Nov. 27-Dec. 24 168 Dan Fouts, Sept. 27-Oct. 25, 1981 Lowest Percentage, Season (minimum 150 att.) .017 John Friesz, 1993 .018 Drew Brees, 2004 .019 Phillip Rivers, 2009	3 Lance Alworth, 1966, 1968, 1969 2 Kellen Winslow, 1980, 1981 Most, Career 850 Antonio Gates, 2003-16 586 Charlie Joiner, 1976-86 541 Kellen Winslow, 1979-87 Most, Season 100 LaDainian Tomlinson, 2003 90 Tony Martin, 1995 89 Antonio Gates, 2005 Kellen Winslow, 1980 Most, Game 15 Keenan Allen vs. Detroit Sept. 13, 2015 Kellen Winslow at Green Bay Oct. 7, 1984 14 Keenan Allen at Green Bay Oct. 18, 2015 David Boston at Jacksonville Oct. 5, 2003 Kellen Winslow vs. Kansas City Dec. 11, 1983 13 (6x), Last: A. Gates vs. Miami Dec. 11, 2005 Most Consecutive Games With a Catch 96 Lance Alworth, 1962-69 78 Charlie Joiner, 1978-84 73 Kellen Winslow, 1979-85 RECEIVING TOUCHDOWNS Most Seasons Leading League 3 Lance Alworth, 1964, 1965, 1966 Most, Career 105 Antonio Gates, 2003-16 81 Lance Alworth, 1962-70
.695 .665 .661 Highest, .900 .880 .864 Most Sea 4 3 1 Most, Ca 43,040 42,240 26,938 Most, Se 4,802 4,792 4,715 Most, Ga 503 455 444 Most Gal	Philip Rivers, 2014 Philip Rivers, 2015 Game (minimum 20 att.) Philip Rivers vs. K.C. Nov. 1, 2012 (18 of 20) Drew Brees vs. Oak. Oct. 31, 2004 (22 of 25) Drew Brees vs. N.Y.G. Sept. 25, 2005 (19 of 22) PASSING YARDS sons Leading League Dan Fouts, 1979, 1980, 1981, 1982 John Hadl, 1965, 1968, 1971 Philip Rivers, 2010 reer Dan Fouts, 1973-87 Philip Rivers, 2004-16 John Hadl, 1962-72 ason Dan Fouts, 1981 Philip Rivers, 2015 Dan Fouts, 1980 me Philip Rivers at Green Bay Oct. 18, 2015 Philip Rivers at Seattle Sept. 26, 2010 Dan Fouts at San Francisco Dec. 11, 1982 Dan Fouts vs. New York Giants Oct. 19, 1980 nes 300 Yards or More, Career Dan Fouts, 1973-87 Philip Rivers, 2004-15 John Hadl, 1962-72 nes 300 Yards or More, Season	Most, Career 242 Dan Fouts, 1973-87 211 John Hadl, 1962-72 135 Philip Rivers, 2004-16 Most, Season 32 John Hadl, 1968 26 John Hadl, 1971 Jack Kemp, 1960 Most, Game 6 Ed Luther vs. Washington Oct. 31, 1983 John Hadl vs. Kansas City Dec. 8, 1968 5 (9x), Last: C. Whelihan at Sea. Dec. 13, 1998 4 (31x), Last: Philip Rivers vs. Den. Oct. 15, 2012 Fewest, Season (minimum 150 att.) 3 Ed Luther, 1984 (151 att.) 4 Doug Flutie, 2003 (167 att.) John Friesz, 1993 (238 att.) 6 5 Stan Humphries, 1997 (225 att.) Most Consecutive Attempts, None Intercepted 194 Drew Brees, Oct. 17-Dec. 5, 2004 170 Philip Rivers, Nov. 27-Dec. 24 168 Dan Fouts, Sept. 27-Oct. 25, 1981 Lowest Percentage, Season (minimum 150 att.) .017 John Friesz, 1993 .018 Drew Brees, 2004 .019 Phili	3 Lance Alworth, 1966, 1968, 1969 2 Kellen Winslow, 1980, 1981 Most, Career 850 Antonio Gates, 2003-16 586 Charlie Joiner, 1976-86 541 Kellen Winslow, 1979-87 Most, Season 100 LaDainian Tomlinson, 2003 90 Tony Martin, 1995 89 Antonio Gates, 2005 Kellen Winslow, 1980 Most, Game 15 Keenan Allen vs. Detroit Sept. 13, 2015 Kellen Winslow at Green Bay Oct. 7, 1984 14 Keenan Allen at Green Bay Oct. 18, 2015 David Boston at Jacksonville Oct. 5, 2003 Kellen Winslow vs. Kansas City Dec. 11, 1983 13 (6x), Last: A. Gates vs. Miami Dec. 11, 2005 Most Consecutive Games With a Catch 96 Lance Alworth, 1962-69 78 Charlie Joiner, 1978-84 73 Kellen Winslow, 1979-85 RECEIVING TOUCHDOWNS Most Seasons Leading League 3 Lance Alworth, 1964, 1965, 1966 Most, Career 105 Antonio Gates, 2003-16 81 Lance Alworth, 1962-70 58 Gary Garrison, 1966-76
.695 .665 .661 Highest, .900 .880 .864 Most Sea 4 3 1 Most, Ca 43,040 42,240 26,938 Most, Se 4,802 4,792 4,715 Most, Ga 503 455 444 Most Gal 6 16 Most Gal	Philip Rivers, 2014 Philip Rivers, 2015 Game (minimum 20 att.) Philip Rivers vs. K.C. Nov. 1, 2012 (18 of 20) Drew Brees vs. Oak. Oct. 31, 2004 (22 of 25) Drew Brees vs. N.Y.G. Sept. 25, 2005 (19 of 22) PASSING YARDS sons Leading League Dan Fouts, 1979, 1980, 1981, 1982 John Hadl, 1965, 1968, 1971 Philip Rivers, 2010 reer Dan Fouts, 1973-87 Philip Rivers, 2004-16 John Hadl, 1962-72 ason Dan Fouts, 1981 Philip Rivers, 2015 Dan Fouts, 1980 me Philip Rivers at Green Bay Oct. 18, 2015 Philip Rivers at Seattle Sept. 26, 2010 Dan Fouts at San Francisco Dec. 11, 1982 Dan Fouts vs. New York Giants Oct. 19, 1980 nes 300 Yards or More, Career Dan Fouts, 1973-87 Philip Rivers, 2004-15 John Hadl, 1962-72 nes 300 Yards or More, Season Philip Rivers, 2015	Most, Career	3 Lance Alworth, 1966, 1968, 1969 2 Kellen Winslow, 1980, 1981 Most, Career 850 Antonio Gates, 2003-16 586 Charlie Joiner, 1976-86 541 Kellen Winslow, 1979-87 Most, Season 100 LaDainian Tomlinson, 2003 90 Tony Martin, 1995 89 Antonio Gates, 2005 Kellen Winslow, 1980 Most, Game 15 Keenan Allen vs. Detroit Sept. 13, 2015 Kellen Winslow at Green Bay Oct. 7, 1984 14 Keenan Allen at Green Bay Oct. 18, 2015 David Boston at Jacksonville Oct. 5, 2003 Kellen Winslow vs. Kansas City Dec. 11, 1983 13 (6x), Last: A. Gates vs. Miami Dec. 11, 2005 Most Consecutive Games With a Catch 96 Lance Alworth, 1962-69 78 Charlie Joiner, 1978-84 73 Kellen Winslow, 1979-85 RECEIVING TOUCHDOWNS Most Seasons Leading League 3 Lance Alworth, 1964, 1965, 1966 Most, Career 105 Antonio Gates, 2003-16 81 Lance Alworth, 1962-70 58 Gary Garrison, 1966-76 Most, Season
.695 .665 .661 Highest, .900 .880 .864 Most Sea 4 3 1 Most, Ca 43,040 42,240 26,938 Most, Se 4,802 4,715 Most, Ga 503 455 444 Most Gal 6 Most Gal 8	Philip Rivers, 2014 Philip Rivers, 2015 Game (minimum 20 att.) Philip Rivers vs. K.C. Nov. 1, 2012 (18 of 20) Drew Brees vs. Oak. Oct. 31, 2004 (22 of 25) Drew Brees vs. N.Y.G. Sept. 25, 2005 (19 of 22) PASSING YARDS sons Leading League Dan Fouts, 1979, 1980, 1981, 1982 John Hadl, 1965, 1968, 1971 Philip Rivers, 2010 reer Dan Fouts, 1973-87 Philip Rivers, 2004-16 John Hadl, 1962-72 ason Dan Fouts, 1981 Philip Rivers, 2015 Dan Fouts, 1980 me Philip Rivers at Green Bay Oct. 18, 2015 Philip Rivers at Seattle Sept. 26, 2010 Dan Fouts at San Francisco Dec. 11, 1982 Dan Fouts, 1973-87 Philip Rivers at Green Bay Oct. 19, 1980 mes 300 Yards or More, Career Dan Fouts, 1973-87 Philip Rivers, 2004-15 John Hadl, 1962-72 mes 300 Yards or More, Season Philip Rivers, 2015 Dan Fouts, 1980	Most, Career 242 Dan Fouts, 1973-87 211 John Hadl, 1962-72 135 Philip Rivers, 2004-16 Most, Season 32 John Hadl, 1968 26 John Hadl, 1971 Jack Kemp, 1960 Most, Game 6 Ed Luther vs. Washington Oct. 31, 1983 John Hadl vs. Kansas City Dec. 8, 1968 5 (9x), Last: C. Whelihan at Sea. Dec. 13, 1998 4 (31x), Last: Philip Rivers vs. Den. Oct. 15, 2012 Fewest, Season (minimum 150 att.) 3 Ed Luther, 1984 (151 att.) 4 Doug Flutie, 2003 (167 att.) John Friesz, 1993 (238 att.) 6 6 Stan Humphries, 1997 (225 att.) Most Consecutive Attempts, None Intercepted 194 Drew Brees, Oct. 17-Dec. 5, 2004 170 Philip Rivers, Nov. 27-Dec. 24 168 Dan Fouts, Sept. 27-Oct. 25, 1981 Lowest Percentage, Season (minimum 150 att.) .017 John Friesz, 1993 .018 Drew Brees, 2004 .019 Phili	3 Lance Alworth, 1966, 1968, 1969 2 Kellen Winslow, 1980, 1981 Most, Career 850 Antonio Gates, 2003-16 586 Charlie Joiner, 1976-86 541 Kellen Winslow, 1979-87 Most, Season 100 LaDainian Tomlinson, 2003 90 Tony Martin, 1995 89 Antonio Gates, 2005 Kellen Winslow, 1980 Most, Game 15 Keenan Allen vs. Detroit Sept. 13, 2015 Kellen Winslow at Green Bay Oct. 7, 1984 14 Keenan Allen at Green Bay Oct. 18, 2015 David Boston at Jacksonville Oct. 5, 2003 Kellen Winslow vs. Kansas City Dec. 11, 1983 13 (6x), Last: A. Gates vs. Miami Dec. 11, 2005 Most Consecutive Games With a Catch 96 Lance Alworth, 1962-69 78 Charlie Joiner, 1978-84 73 Kellen Winslow, 1979-85 RECEIVING TOUCHDOWNS Most Seasons Leading League 3 Lance Alworth, 1964, 1965, 1966 Most, Career 105 Antonio Gates, 2003-16 81 Lance Alworth, 1962-70 58 Gary Garrison, 1966-76 Most, Season 14 Tony Martin, 1996
.695 .665 .661 Highest, .900 .880 .864 Most Sea 4 3 1 Most, Ca 43,040 42,240 26,938 Most, Se 4,802 4,792 4,715 Most, Ga 503 455 444 Most Gal 6 16 Most Gal	Philip Rivers, 2014 Philip Rivers, 2015 Game (minimum 20 att.) Philip Rivers vs. K.C. Nov. 1, 2012 (18 of 20) Drew Brees vs. Oak. Oct. 31, 2004 (22 of 25) Drew Brees vs. N.Y.G. Sept. 25, 2005 (19 of 22) PASSING YARDS sons Leading League Dan Fouts, 1979, 1980, 1981, 1982 John Hadl, 1965, 1968, 1971 Philip Rivers, 2010 reer Dan Fouts, 1973-87 Philip Rivers, 2004-16 John Hadl, 1962-72 ason Dan Fouts, 1981 Philip Rivers, 2015 Dan Fouts, 1980 me Philip Rivers at Green Bay Oct. 18, 2015 Philip Rivers at Seattle Sept. 26, 2010 Dan Fouts at San Francisco Dec. 11, 1982 Dan Fouts, 1973-87 Philip Rivers at Green Bay Oct. 19, 1980 mes 300 Yards or More, Career Dan Fouts, 1973-87 Philip Rivers, 2004-15 John Hadl, 1962-72 mes 300 Yards or More, Season Philip Rivers, 2015 Dan Fouts, 1980 Dan Fouts, 1980 Dan Fouts, 1981, 1985	Most, Career	3 Lance Alworth, 1966, 1968, 1969 2 Kellen Winslow, 1980, 1981 Most, Career 850 Antonio Gates, 2003-16 586 Charlie Joiner, 1976-86 541 Kellen Winslow, 1979-87 Most, Season 100 LaDainian Tomlinson, 2003 90 Tony Martin, 1995 89 Antonio Gates, 2005 Kellen Winslow, 1980 Most, Game 15 Keenan Allen vs. Detroit Sept. 13, 2015 Kellen Winslow at Green Bay Oct. 7, 1984 14 Keenan Allen at Green Bay Oct. 18, 2015 David Boston at Jacksonville Oct. 5, 2003 Kellen Winslow vs. Kansas City Dec. 11, 1983 13 (6x), Last: A. Gates vs. Miami Dec. 11, 2005 Most Consecutive Games With a Catch 96 Lance Alworth, 1962-69 78 Charlie Joiner, 1978-84 73 Kellen Winslow, 1979-85 RECEIVING TOUCHDOWNS Most Seasons Leading League 3 Lance Alworth, 1964, 1965, 1966 Most, Career 105 Antonio Gates, 2003-16 81 Lance Alworth, 1962-70 58 Gary Garrison, 1966-76 Most, Season 14 Tony Martin, 1996 Lance Alworth, 1996
.695 .665 .661 Highest, .900 .880 .864 Most Sea 4 3 1 Most, Ca 43,040 42,240 26,938 Most, Se 4,802 4,715 Most, Ga 503 455 444 Most Gal 6 16 Most Gal	Philip Rivers, 2014 Philip Rivers, 2015 Game (minimum 20 att.) Philip Rivers vs. K.C. Nov. 1, 2012 (18 of 20) Drew Brees vs. Oak. Oct. 31, 2004 (22 of 25) Drew Brees vs. N.Y.G. Sept. 25, 2005 (19 of 22) PASSING YARDS sons Leading League Dan Fouts, 1979, 1980, 1981, 1982 John Hadl, 1965, 1968, 1971 Philip Rivers, 2010 reer Dan Fouts, 1973-87 Philip Rivers, 2004-16 John Hadl, 1962-72 ason Dan Fouts, 1981 Philip Rivers, 2015 Dan Fouts, 1980 me Philip Rivers at Green Bay Oct. 18, 2015 Philip Rivers at Seattle Sept. 26, 2010 Dan Fouts at San Francisco Dec. 11, 1982 Dan Fouts vs. New York Giants Oct. 19, 1980 mes 300 Yards or More, Career Dan Fouts, 1973-87 Philip Rivers, 2004-15 John Hadl, 1962-72 mes 300 Yards or More, Season Philip Rivers, 2015 Dan Fouts, 1980 Dan Fouts, 1980 Dan Fouts, 1981, 1985 Philip Rivers, 2012, 2011, 2010	Most, Career 242 Dan Fouts, 1973-87 211 John Hadl, 1962-72 135 Philip Rivers, 2004-16 Most, Season 32 John Hadl, 1968 26 John Hadl, 1972 25 John Hadl, 1971 Jack Kemp, 1960 Most, Game 6 Ed Luther vs. Washington Oct. 31, 1983 John Hadl vs. Kansas City Dec. 8, 1968 5 (9x), Last: C. Whelihan at Sea. Dec. 13, 1998 4 (31x), Last: Philip Rivers vs. Den. Oct. 15, 2012 Fewest, Season (minimum 150 att.) 3 Ed Luther, 1984 (151 att.) 4 Doug Flutie, 2003 (167 att.) John Friesz, 1993 (238 att.) 6 Stan Humphries, 1997 (225 att.) Most Consecutive Attempts, None Intercepted 194 Drew Brees, Oct. 17-Dec. 5, 2004 170 Philip Rivers, Nov. 27-Dec. 24 168 Dan Fouts, Sept. 27-Oct. 25, 1981 Lowest Percentage, Season (minimum 150 att.) .017 John Friesz, 1993 .018 Drew Brees, 2004 .019 Philip Rivers, 2009 PASSER RATING Most Seasons Leading League 1 Philip Rivers, 2008 Highest, Career (minimum 500 att.) 95.7 Philip Rivers, 2004-16	3 Lance Alworth, 1966, 1968, 1969 2 Kellen Winslow, 1980, 1981 Most, Career 850 Antonio Gates, 2003-16 586 Charlie Joiner, 1976-86 541 Kellen Winslow, 1979-87 Most, Season 100 LaDainian Tomlinson, 2003 90 Tony Martin, 1995 89 Antonio Gates, 2005 Kellen Winslow, 1980 Most, Game 15 Keenan Allen vs. Detroit Sept. 13, 2015 Kellen Winslow at Green Bay Oct. 7, 1984 14 Keenan Allen at Green Bay Oct. 18, 2015 David Boston at Jacksonville Oct. 5, 2003 Kellen Winslow vs. Kansas City Dec. 11, 1983 13 (6x), Last: A. Gates vs. Miami Dec. 11, 2005 Most Consecutive Games With a Catch 96 Lance Alworth, 1962-69 78 Charlie Joiner, 1978-84 73 Kellen Winslow, 1979-85 RECEIVING TOUCHDOWNS Most Seasons Leading League 3 Lance Alworth, 1964, 1965, 1966 Most, Career 105 Antonio Gates, 2003-16 81 Lance Alworth, 1962-70 58 Gary Garrison, 1966-76 Most, Season 14 Tony Martin, 1996 Lance Alworth, 1965 13 (5x), Last: Antonio Gates, 2004
.695 .665 .661 Highest, .900 .880 .864 Most Sea 4 3 1 Most, Ca 43,040 42,240 26,938 Most, Se 4,802 4,715 Most, Ga 503 455 444 Most Gal 6 16 Most Gal	Philip Rivers, 2014 Philip Rivers, 2015 Game (minimum 20 att.) Philip Rivers vs. K.C. Nov. 1, 2012 (18 of 20) Drew Brees vs. Oak. Oct. 31, 2004 (22 of 25) Drew Brees vs. N.Y.G. Sept. 25, 2005 (19 of 22) PASSING YARDS sons Leading League Dan Fouts, 1979, 1980, 1981, 1982 John Hadl, 1965, 1968, 1971 Philip Rivers, 2010 reer Dan Fouts, 1973-87 Philip Rivers, 2004-16 John Hadl, 1962-72 ason Dan Fouts, 1981 Philip Rivers, 2015 Dan Fouts, 1980 me Philip Rivers at Green Bay Oct. 18, 2015 Philip Rivers at Seattle Sept. 26, 2010 Dan Fouts at San Francisco Dec. 11, 1982 Dan Fouts, 1973-87 Philip Rivers at Green Bay Oct. 19, 1980 mes 300 Yards or More, Career Dan Fouts, 1973-87 Philip Rivers, 2004-15 John Hadl, 1962-72 mes 300 Yards or More, Season Philip Rivers, 2015 Dan Fouts, 1980 Dan Fouts, 1980 Dan Fouts, 1981, 1985	Most, Career	3 Lance Alworth, 1966, 1968, 1969 2 Kellen Winslow, 1980, 1981 Most, Career 850 Antonio Gates, 2003-16 586 Charlie Joiner, 1976-86 541 Kellen Winslow, 1979-87 Most, Season 100 LaDainian Tomlinson, 2003 90 Tony Martin, 1995 89 Antonio Gates, 2005 Kellen Winslow, 1980 Most, Game 15 Keenan Allen vs. Detroit Sept. 13, 2015 Kellen Winslow at Green Bay Oct. 7, 1984 14 Keenan Allen at Green Bay Oct. 18, 2015 David Boston at Jacksonville Oct. 5, 2003 Kellen Winslow vs. Kansas City Dec. 11, 1983 13 (6x), Last: A. Gates vs. Miami Dec. 11, 2005 Most Consecutive Games With a Catch 96 Lance Alworth, 1962-69 78 Charlie Joiner, 1978-84 73 Kellen Winslow, 1979-85 RECEIVING TOUCHDOWNS Most Seasons Leading League 3 Lance Alworth, 1964, 1965, 1966 Most, Career 105 Antonio Gates, 2003-16 81 Lance Alworth, 1962-70 58 Gary Garrison, 1966-76 Most, Season 14 Tony Martin, 1996 Lance Alworth, 1996

Most, Game SACKS Most, Season 5 K. Winslow at Oakland Nov. 22, 1981 Most Seasons Leading League Darrien Gordon 1996 537 Lance Alworth at Denver Dec. 1, 1968 1 Shawne Merriman, 2006 489 Eric Metcalf, 1997 (14x) Last: D. Woodhead vs. Mia. Dec. 20, 2015 Most, Career 475 Darrien Gordon, 1994 Leslie O'Neal, 1986-95 Most Consecutive Games 105 5 Most, Game Antonio Gates, 2009-10 Shaun Phillips, 2004-12 Eric Metcalf at Cincinnati Nov. 2, 1997 9 695 168 Lance Alworth, 1963 67.0 Gary Johnson, 1975-84 136 Mike Fuller at Buffalo Nov. 21, 1976 John Jefferson, 1980 Andre Coleman at Phil. Sept. 17, 1995 6 Most, Season 133 Lance Alworth, 1964, 1967 Gary Johnson, 1980 17.5 Longest Return 95t Lance Alworth, 1965-66 17.0 S Merriman 2006 L. Duncan vs. New York Jets, Nov. 24, 1968 Leslie O'Neal, 1992 Darrien Gordon at L.A. Raiders. Sept. 25, 1994 **INTERCEPTIONS BY** Steve DeLong, 1969 88t A. Coleman at Philadelphia, Sept. 17, 1995 Fred Dean, 1978 Most Seasons Leading League 15.5 Mike Fuller at New Orleans, Oct. 9, 1977 1 Antonio Cromartie, 2007 Most, Game (since 1982) Leslie O'Neal vs. Dallas Nov. 16, 1986 Most, Career 5 PUNT RETURN AVERAGE Gill Byrd, 1983-92 (5x) Last: A. Barnes vs. Balt. Dec. 18, 2011 Most Seasons Leading League 42 29 Dick Harris, 1960-65 35 (3x) Last: Kendall Reyes at N.Y.J. Dec. 23, 2012 2 Leslie "Speedy" Duncan, 1965, 1966 Highest, Career (minimum 50 ret.) 26 Rodney Harrison, 1994-02 Most, Season **PUNTS** Darrien Gordon, 1993-96 13.7 Leslie "Speedy" Duncan, 1964-70 Antonio Cromartie, 2007 Most, Career 12.0 10 9 Charlie McNeil, 1961 771 Darren Bennett, 1995-03 113 Mike Fuller, 1975-80 8 (4x) Last: Ryan McNeil, 2001 756 Mike Scifres. 2003-15 Highest, Season (minimum 20 ret.) 519 Dennis Partee, 1968-75 Leslie "Speedy" Duncan, 1965 Most, Game 15.5 Most, Season A. Cromartie vs. Indianapolis Nov. 11, 2007 14.9 Darrien Gordon, 1996 3 Dwayne Harper vs. Oakland Nov. 27, 1995 95 Darren Bennett, 1998 132 (4x), Last: Darrien Gordon, 1994 Pete Shaw at Cincinnati Nov. 2, 1980 97 Darren Bennett, 2000 Clarence Duren at Miami Oct. 30. 1977 89 Darren Bennett, 1997, 1999 **PUNT RETURN TOUCHDOWNS** Chris Fletcher at Denver Nov. 30, 1975 Most, Career Most, Game Joe Beauchamp vs. Denver Sept. 24, 1972 11 (5x), Last: D. Bennett at Oak. Oct. 11, 1998 Leslie "Speedy" Duncan, 1964-70 4 Leslie Duncan at Oakland Sept. 25, 1966 10 (9x) Last: M. Scifres at Seattle Dec. 24, 2006 3 Eric Metcalf, 1997 Bud Whitehead at Buffalo Oct. 10, 1965 (12x), Last: M. Scifres vs. Oak. Nov. 16, 2014 Darrien Gordon, 1993-96 7 Dick Harris at Buffalo Nov. 17, 1963 (4x) Last: Darren Sproles, 2005-10 Charlie McNeil vs. Houston Sept. 24, 1961 **PUNT YARDS** Most. Season C. McNeil vs. New York Titans Dec. 18, 1960 Most, Career Eric Metcalf, 1997 3 Mike Scifres. 2003-15 (3x) Last: Darrien Gordon, 1994 (82x) Last: C. Hayward vs. Jax. Sept. 18, 2016 34.152 7 (913x) Last: C. Hayward at Ind. Sept. 25, 2016 33,776 Darren Bennett, 1995-03 1 (15x) Last: Micheal Spurlock, 2012 **Most Consecutive Games** 21,417 Dennis Partee, 1968-75 Most, Game Most, Season Eric Metcalf at Cincinnati, Nov. 2, 1997 Charlie McNeil, 1961 5 2 (4x) Last: Greg Jackson, 1998 4,248 Darren Bennett, 2000 1 (22x) Last: M. Spurlock at N.Y.J. Dec. 23, 2012 (18x) Last: Stephen Cooper, 2008 3 4,174 Darren Bennett, 1998 3.972 Darren Bennett, 1997 **PUNT RETURNS** INTERCEPTION RETURN YARDS Most, Game Most Seasons Leading League Darren Bennett at Oakland Oct. 11, 1998 1 Leslie Duncan, 1965 Most Seasons Leading League 522 1 Charlie McNeil, 1961 493 Mike Scifres at Denver Nov. 18, 2012 Most, Career Most, Career 492 Dennis Partee at Kansas City Nov. 10, 1974 212 Mike Fuller, 1975-80 Gill Byrd, 1983-92 546 **Longest Punt** 138 Leslie "Speedy" Duncan, 1964-70 502 Charlie McNeil. 1960-64 82 Paul Maguire vs. Dallas Nov. 19. 1961 124 Lionel James. 1984-88 477 Kenny Graham, 1964-69 73 Dennis Partee at Denver Oct. 17, 1971 Most, Season Most. Season 72 Mike Scifres at Buffalo, Sept. 21, 2014 Mike Fuller, 1979 46 349 Charlie McNeil, 1961 45 Eric Metcalf, 1997 **PUNTING AVERAGE** 39 Mike Fuller, 1978 224 Stanley Richard, 1994 Vencie Glenn, 1987 Highest, Career (minimum 100 att.) Most. Game 166 Mike Scifres, 2003-15 (4x) Last: Leon Johnson at Det. Dec. 7, 2003 Most, Game 45.2 8 177 Charlie McNeil vs. Houston, Sept. 24, 1961 43.8 Darren Bennett, 1995-03 7 (4x) Last: Mike Fuller at Hou. Dec. 17, 1978 106 Woodrow Lowe vs. Pittsburgh, Nov. 18, 1979 42.9 Ralf Mojsiejenko, 1985-88 6 (9x) Last: J. Herndon vs. Miami Dec. 20, 2015 103 Vencie Glenn vs. Denver, Nov. 29, 1987 Highest, Season (minimum 50 att.) Most Fair Catches, Season Longest Return 483 Mike Scifres, 2012 Kenny Graham, 1969 74 103t Vencie Glenn vs. Denver, Nov. 29, 1987 46.7 Mike Scifres, 2010 19 Chris Penn, 1999 102t Donald Frank at L.A. Raiders, Oct. 31, 1993 46.2 Darren Bennett, 2000 Darrien Gordon, 1994 100t Leslie Duncan vs. Kansas City, Oct. 15, 1967 Highest, Game (minimum 4 att.) 18 Kitrick Taylor, 1991 Mike Scifres at St. Louis Oct. 17, 2010 59.5 Most Fair Catches, Game INTERCEPTION RETURN TOUCHDOWNS Darren Bennett at Pittsburgh Oct. 1, 1995 6 Phil McConkey at Kansas City Dec. 17, 1989 Mike Scifres vs. Kansas City Oct. 19, 2014 5 Jeff Graham at Oakland Sept. 3, 2000 Most, Career 57.0 5 Kenny Graham, 1964-69 Darren Bennett at Kansas City Sept. 17, 2000 Kenny Graham vs. Cincinnati Oct. 4, 1969 Dick Harris, 1960-65 567 Darren Bennett at Denver Oct. 6, 1996 (10x), Last: J. Jones vs. Pit. Oct. 12, 2015 Woodrow Lowe, 1976-86 Eric Weddle, 2007-15 **PUNT RETURN YARDS** KICKOFF RETURN YARDS 3 Joe Beauchamp, 1966-75 Most Seasons Leading League Most. Career Most, Season Leslie "Speedy" Duncan, 1965 6,469 Darren Sproles, 2005-10 1 3 Dick Harris, 1961 Most, Career 3,997 Ronney Jenkins, 2000-02 (9x) Last: Demorrio Williams, 2012 Mike Fuller, 1975-80 7 2 388 3,914 Andre Coleman, 1994-96 1 (68x) Last: Jason Verrett, 2015 1,651 Leslie "Speedy" Duncan, 1964-70 Most, Season Most, Game 1.407 Darrien Gordon, 1983-96 1,541 Ronney Jenkins, 2001 Ronney Jenkins, 2000 (89x) Last: J. Verrett vs. Chicago. Nov. 9, 2015 1.531 1

1,528

Darren Sproles, 2005

Most, Game

Ronney Jenkins, at Oakland Nov. 18, 2001 Ronney Jenkins vs. N.O. Sept. 10, 2000

215 Richard Goodman at Oakland Jan. 1, 2012

Longest Return

105t Richard Goodman at Oakland Jan. 1, 2012 103t Darren Sproles at Denver Sept. 14, 2008 Keith Lincoln vs. N.Y. Titans Sept. 16, 1962 99t Micheal Spurlock vs. Oakland Dec. 30, 2012

KICKOFF RETURN AVERAGE

Highest, Career (minimum 75 ret.)

25.3 Leslie "Speedy" Duncan, 1964-70

25.1 Darren Sproles, 2005-10

24.2 Ronney Jenkins, 2000-02

Highest, Season (minimum 10 ret.)

29.7 Antonio Cromartie, 2006

28.4 Keith Lincoln, 196228.0 Leslie "Speedy" Duncan, 1969

KICKOFF RETURN TOUCHDOWNS

Most, Career

4 Andre Coleman, 1994-96

3 Ronney Jenkins, 2000-02

2 Darren Sproles, 2005-08 Anthony Miller, 1988-93

Most, Season

2 (3x) Last: Ronney Jenkins, 2001

1 (13x) Last: Micheal Spurlock, 2012

Most, Game

1 (19x) Last: M. Spurlock vs. Oak. Dec. 30, 2012

KICKOFF RETURNS

Most, Career

258 Darren Sproles, 2005-10

166 Andre Coleman, 1994-96

Ronney Jenkins, 2000-02

Most, Season

67 Ronney Jenkins, 2000

63 Darren Sproles, 2005

62 Andre Coleman, 1995

Most, Game

8 (5x) Last: D. Sproles at N.O. (at London) Oct. 26, 2008

7 (13x) Last: D. Sproles vs. Denver Oct. 19, 2009

(36x) Last: R. Goodman at Oakland Jan. 1, 2012

COMBINED KICKOFF AND PUNT RETURN YARDS

Most, Career

7,404 Darren Sproles, 2005-10

5,037 Leslie "Speedy" Duncan, 1964-70

4,240 Andre Coleman, 1994-96

Most, Season

1,737 Andre Coleman, 1995

1,636 Darren Sproles, 2005

1,625 Darren Sproles, 2008

COMBINED KICKOFF AND PUNT RETURNS

Most, Career

372 Darren Sproles, 2005-10

289 Mike Fuller, 1975-80

272 Leslie "Speedy" Duncan, 1964-70

Most, Season

90 Andre Coleman, 1995

81 Darren Sproles, 2005

80 Darren Sproles, 2009

SERVICE

Most Seasons, Active Player

17 David Binn, 1994-10

15 Dan Fouts, 1973-87

Russ Washington, 1968-82

Doug Wilkerson, 1971-84

14 Antonio Gates, 2003-16 Don Macek, 1976-89

Most Games

256 David Binn, 1994-10
 200 Junior Seau, 1990-02

 Russ Washington, 1968-82

 195 Mike Scifres, 2003-15

 Doug Wilkerson, 1971-84

Most Consecutive Games

179 David Binn, 1994-10

178 Russ Washington, 1968-80

174 Mike Scifres, 2003-14

Most Consecutive Starts

163 Philip Rivers, 2006-16

148 Russ Washington, 1970-80

140 Walt Sweeney, 1964-73

TEAM RECORDS

	TEAM RECORDS	
† indicates 9-game strike season	Most, Quarter	Most Attempts, Season
GAMES WON	at Kansas City Nov. 15, 1964 (second quarter)	43 2001
Most, Season	vs. N.Y. Titans Nov. 5, 1961 (third quarter)	40 1993
14 2006	vs. Houston Sept, 24, 1961 (second quarter)	38 1994
13 2009	Most, Quarter, Both Teams	Most Attempts, Game
12 1961, 1979, 2004	38 at Denver Sept. 14, 2008 (2Q)	7 at N.Y. Jets Oct. 8, 1966 6 (6x) Last: vs. Denver Dec. 1, 2002
Fewest, Season 1 2000	at Kansas City Oct. 19, 1986 (2Q) at Denver Oct. 6, 1963 (2Q)	6 (6x) Last: vs. Denver Dec. 1, 2002 5 (25x) Last: at Oakland Sept. 10, 2012
1 2000 2 1973, 1975	at Berver Oct. 6, 1363 (2Q)	Most, Game, Both Teams
4 1962, 1972, 1986, 1991, 1997, 2003, 2015	Fewest, Season	9 vs. Kansas City Sept. 29, 1996
Most Consecutive	188 1973	8 at Indianapolis Nov. 3, 1996
15 Nov. 27, 1960–Dec. 3, 1961	189 1975	vs. New England Nov. 9, 1975
11 Oct. 25, 2009–Jan. 3, 2010	212 1974	7 (14x) Last: at Baltimore Nov. 1, 2015
Oct. 29, 2006-Sept. 9, 2007	Fewest, Game	Most Attempts, Game, Both Teams
8 (4x) Last: Oct. 24–Dec. 19, 2004	0 (28x) Last: at Miami Nov. 2, 2014	10 (4x) Last: vs. Seattle Dec. 12, 1999
Most Consecutive at Home	Most Consecutive Games Not Shutout	9 (3x) Last: vs. Denver Dec. 1, 2002
10 Nov. 5, 1978–Nov. 25, 1979	240 Nov. 7, 1999–Nov. 2, 2014 121 Sept. 7, 1962–Nov. 2, 1969	8 (21x) Last: vs. Denver Dec. 14, 2014 Fewest Made, Season
9 Sept. 17, 2006–Sept. 9, 2007	121 Sept. 7, 1962–Nov. 2, 1969	6 1974
Nov. 27, 1960–Dec. 9, 1961 8 Oct. 4, 1992–Sept. 19, 1993	TOUCHDOWNS	10 1976
Most Consecutive on Road	Most, Season	12 1964, 1970, 1973, 1975
11 Oct. 2, 1960–Nov. 12, 1961	61 1981	Fewest Attempts, Season
6 Oct. 25, 2009–Dec. 25, 2009	60 1985	16 1974
Nov. 4, 1979-Sept. 28, 1980	59 2006	19 1970
5 Jan. 2, 1994–Oct. 16, 1994	Most, Game	20 1962, 1976, 1988, 2003
Most Consecutive at Start of Season	8 vs. Pittsburgh Dec. 8, 1985	
11 1961	at Oakland Nov. 22, 1981	FIRST DOWNS
6 1994	7 (8x) Last: vs. Denver Dec. 28, 2008	Most, Season
4 1966, 1980, 2002	6 (34x) Last: at Tennessee Dec. 25, 2009 Fewest, Season	380 1985 379 1981
GAMES LOST	22 1973, 1975	374 1984
Most, Season	23 1998	Most, Game
15 2000	25 1977, 1999	35 at Kansas City Oct. 19, 1986
12 1975, 1986, 1991, 1997, 2003, 2015		34 vs. Miami Nov. 18, 1984 (OT)
11 1973, 1998, 2001	POINTS AFTER TOUCHDOWN	vs. Cincinnati Dec. 20, 1982
Fewest, Season	Most, Season	33 at Philadelphia Sept. 15, 2013
2 1961, 1965, 2006	58 2006	vs. Oakland Oct. 31, 2004
3 2009, 1963, 1982†	55 1981	Most, Game, Both Teams
4 1960, 1979, 2004	54 2004	62 vs. Seattle Sept. 15, 1985
Most Consecutive	Most, Game 7 (7x) Last: vs. Denver Dec. 28, 2008	58 vs. Seattle Dec. 29, 2002 (OT) at Cincinnati Sept. 22, 1985
11 Sept. 3, 2000–Nov. 19, 2000 Sept. 21, 1975–Nov. 30, 1975	6 (27x) Last: at Tennessee Dec. 25, 2009	vs. Miami Nov. 18, 1984 (OT)
9 Dec. 8, 2002–Oct. 5, 2003	5 (50x) Last: vs. Jacksonville Sept. 18, 2016	57 at New England, Sept. 18, 2011
Nov. 4, 2001–Dec. 30, 2001	Fewest, Season	at San Francisco Dec. 11, 1982
8 (4x) Last: Nov. 2, 1997–Dec. 21, 1997	19 1973, 1998	Fewest, Season
Most Consecutive at Home	20 1975	198 1973, 1975
6 Sept. 21, 1975–Nov. 16, 1975	21 1977	208 1961
Nov. 25, 1973–Oct. 27, 1974		217 1962
5 (5x) Last: Oct. 12, 2015–Dec. 6, 2015	TWO-POINT CONVERSIONS	Fewest, Game
4 (3x) Last: Dec. 8, 2002-Sept. 21, 2003	Most, Season	3 at Denver Nov. 30, 1975
Most Consecutive on Road	3 1994 2 1962, 1963, 1968, 1998, 2003, 2008, 2010, 2015	5 at Denver Nov. 16, 2003 vs. Oakland Oct. 5, 1970
11 Oct. 6, 1985–Oct. 26, 1986 8 (3x) Last: Sept. 3, 2000–Dec. 17, 2000	1 1961, 1964, 1995, 1999, 2002, 2006, 2011	6 vs. Pittsburgh Dec. 24, 2000
7 Nov. 10, 2002–Oct. 5, 2003	Most, Game – (since 1994)	at Seattle Nov. 22, 1987
Sept. 20, 1998–Dec. 27, 1998	2 vs. Oakland Oct. 25, 2015	Most by Rushing, Season
Most Consecutive on Road Without Victory (Ties incl.)	1 (15x) Last: at Kansas City Oct. 31, 2011	137 2006
14 Nov. 22, 1970–Nov. 19, 1972	Most Attempts, Season	131 2004
	7 1994	127 1965, 1981
POINTS	5 2008	Most by Rushing, Game
Most, Season	4 1995, 1998, 2000	19 vs. Oakland Nov. 27, 1960
492 2006	Most Attempts, Game – (since 1994)	18 vs. Houston Oct. 3, 1965
478 1981 467 1985	3 at Denver, Sept. 4, 1994 2 (4x) Last: vs. Oakland Oct. 25, 2015	17 (3x) Last: vs. Denver, Dec. 28, 2008 Fewest by Rushing, Game
Most, Game	1 (32x) Last: at Cincinnati Sept. 20, 2015	0 vs. Oakland Dec. 5, 2010
58 vs. Denver, Dec. 22, 1963	1 (32x) Last. at Circinnati Sept. 20, 2013	at Oakland Nov. 14, 1999
55 at Oakland, Nov. 22, 1981	FIELD GOALS	1 (17x) Last: at Indianapolis Sept. 25, 2016
vs. Denver, Oct. 20, 1968	Most, Season	2 (48x) Last: at Kansas City Dec. 13, 2015
54 vs. Pittsburgh, Dec. 8, 1985	34 1994, 2013	Most by Passing, Season
Most Game, Both Teams	32 2009	259 1985
98 vs. Pittsburgh, Dec. 8, 1985	31 1993, 1999	244 1980
93 vs. N.Y. Titans, Dec. 18, 1960	Most, Game	240 1984
90 at Cincinnati, Nov. 12, 2006	6 (3x) Last: at Oakland Oct. 5, 1997	Most by Passing, Game
Most, Half	5 (11x) Last: at Oakland Sept. 10, 2012	27 vs. Seattle Sept. 15, 1985
42 Nov. 12, 2006 at Cincinnati (second half)	4 (30x) Last: vs. Jacksonville Sept. 28, 2014	26 at Green Bay Oct. 18, 2015 23 vs. Cincinnati Dec. 20, 1982
41 Nov. 5, 1961 vs. N.Y. Titans (second half) 35 (3x) Last: Oct. 28, 2007 vs. Houston (first half)		vs. N.Y. Giants Oct. 19, 1980
13/1 Last. Oct. 20, 2007 VS. Muustun (iiist iidii)		vs. rv. i. didnits oct. 15, 1500

Fewest by Passing, Season	Fewest Yards, Game	Most Touchdowns, Season
89 1975	2 vs. Boston Dec. 17, 1961	37 1985
93 1973	3 vs. Dallas Texans Nov. 19, 1961	34 1981, 2008
110 1961	11 vs. Buffalo Nov. 20, 1960	32 2013
Fewest by Passing, Game	Most Touchdowns, Season	Fewest Touchdowns, Season
0 at Kansas City Sept. 20, 1998	32 2006	7 1975
1 at Denver Nov. 30, 1975 (OT)	26 1981	9 1973
2 (3x) Last: at Denver Nov. 16, 2003	25 1979	11 1977, 1988, 1998
Most by Penalty, Season	Fewest Touchdowns, Season	Most Touchdowns, Game
39 2013	4 2012, 2015	7 at Oakland Nov. 22, 1981
37 2004, 2014	5 1997	5 (9x) Last: vs. Oakland Oct. 31, 2004
35 2015	6 2014	4 (28x) Last: vs. Jacksonville Sept. 18, 2016
Most by Penalty, Game	Most Touchdowns, Game	Most Had Intercepted, Season
7 vs. Baltimore Nov. 15, 1998	5 (4x) Last: vs. Denver Dec. 28, 2008	34 1962, 1998
vs. Denver Nov. 30, 1997	4 (22x) Last: at Tennessee Dec. 25, 2009	33 1968, 1983, 1986
6 (5x) Last: at Baltimore Nov. 30, 2014	3 (46x) Last: vs. Baltimore Dec. 18, 2011	30 1964, 1973, 1978, 1985, 2000
5 (18x) Last: vs. Jacksonville Sept. 18, 2016		Most Had Intercepted, Game
Fewest by Penalty, Season	RUSHING AVERAGE	7 at Seattle Dec. 13, 1998
11 1975	Highest, Season	vs. Kansas City Dec. 8, 1968
12 1964	5.6 1963	6 (6x) Last: vs. Green Bay Oct. 24, 1999
13 1968	5.1 2003	5 (14x) Last: at Denver Dec. 27, 1987
	4.9 2006	Fewest Had Intercepted, Season
NET YARDS GAINED	Highest, Game	8 2004
Most, Season	8.52 vs. N.Y. Jets Dec. 24, 1967	9 2006
6,744 1981	8.44 vs. Denver Dec. 22, 1963	10 2009
6,535 1985	8.26 vs. Cleveland Nov. 5, 2006	10 2009
6,410 1980	0.20 V3. Cicveland 140V. 3, 2000	SACKED ATTEMPTING TO PASS
Most, Game	PASSING	Most Times, Season
661 vs. Cincinnati Dec. 20. 1982	Most Attempts, Season	57 1970
593 vs. L.A. Raiders Nov. 10, 1985	667 2015	53 2000
581 vs. Denver Oct. 20, 1968	662 1984	51 1997
Most, Game, Both Teams	635 1983	Fewest Times, Season
1,102 vs. Cincinnati Dec. 20, 1982	Most Attempts, Game	11 1967
1,057 vs. Denver Oct. 20, 1968	65 at Green Bay Oct. 18, 2015	12 1982†
1,050 at Philadelphia Sept. 15, 2013	at Kansas City Oct. 19, 1986	18 1968
Fewest, Season	58 vs. Oakland Oct. 25, 2015	Most Times Sacked Opponent, Season
3,411 1975	at Kansas City Dec. 22, 1985	62 1986
3,622 1973	56 vs. Miami Nov. 18, 1984, (OT)	61 2006
3,953 1970	Fewest Attempts, Season	60 1980
Fewest, Game	337 1975	Most Times Sacked Opponent, Game
70 at Denver Nov. 2, 1969	338 1982†	11 at New York Jets Dec. 23, 2012
93 vs. Oakland Oct. 5, 1975	349 1974	vs. Dallas Nov. 16, 1986
96 at Denver Nov. 16, 2003	Fewest Attempts, Game	10 vs. Green Bay Sept. 24, 1978
Most Total Offensive Plays, Season	6 at Cleveland Dec. 19, 2004	9 (4x) Last: vs. Arizona Oct. 3, 2010
1,154 1984	10 vs. Kansas City Dec. 18, 1988	DINITE.
1,135 1980	11 (2x) Last: vs. Houston Oct. 28, 2007	PUNTS
1,129 1981	Most Completions, Season	Most, Season
Fewest Total Offensive Plays, Season	442 2015	95 1998
617 1982†	401 1984	92 2000
753 1963	386 1985	90 1997
759 1964	Most Completions, Game	Most, Game
	43 at Green Bay Oct. 18, 2015	11 (5x) Last: at Oakland Oct. 11, 1998
RUSHING	38 vs. Oakland Oct. 25, 2015	10 (10x) Last: at Denver Nov. 18, 2012
Most Attempts, Season	37 (3x) Last: at Kansas City Oct. 19, 1986	9 (11x) Last: vs. Oakland Nov. 16, 2014
590 1978	Fewest Completions, Game	Fewest, Season
525 2004	1 at Kansas City Sept. 20, 1998	23 1982†
522 2006	3 vs. Oakland Oct. 5, 1975	45 1972
Most Attempts, Game	4 at Cleveland Dec. 19, 2004	47 2011
58 vs. Oakland, Nov. 20, 1977	vs. Kansas City Nov. 2, 1986	Fewest, Game
53 (4x) Last: vs. Detroit Dec. 16, 2007	Most Net Yards Gained, Season	0 (5x) Last: at Oakland Jan. 1, 2012
51 at Kansas City Sept. 12, 1983	4,870 1985	1 (33x) Last: at Baltimore Nov. 30, 2014
Fewest Attempts, Season	4,739 1981	2 (75x) Last: vs. Detroit Sept. 13, 2015
267 1982†	4,661 1983	Fewest, Game, Both Teams
351 2000	Most Net Yards Gained, Game	1 (2x) Last: at Oakland Jan. 1, 2012
361 1966	494 vs. Seattle Sept. 15, 1985	2 (6x) Last: at Baltimore Nov. 30, 2014
Most Yards, Season	488 at Green Bay Oct. 18, 2015	3 (15x) Last: vs. Kansas City Nov. 1, 2012
2,578 2006	486 vs. Cincinnati Dec. 20, 1982	
2,257 1990	Fewest Net Yards Gained, Season	
2,248 1991	1,610 1975	
Most Yards, Game	1,808 1973	
289 vs. Denver Dec. 28, 2008	2,244 1977	
287 vs. N.Y. Jets Oct. 13, 1963	Fewest Net Yards Gained, Game	
274 vs. Detroit Dec. 16, 2007	–22 vs. Oakland Oct. 5, 1975	
•	–19 at Kansas City Sept. 20, 1998	
	7 at Washington Sept. 16, 1973	
	- · · ·	

	PUNT YARDS		PUNT RETURN TOUCHDOWNS	Most Yard	ds, Season
Most, Se	ason	Most, Se	ason	1,229	1998
4,248	2000	3	1997	1,101	1997
4,174	1998	2	1965, 1973, 1990, 1994	1,039	1988
3,972	1997	1	(13x) Last: 2012	Most Yard	
Most, Ga		Most, Ga		148	vs. N.Y. Jets Oct. 13, 1963
522	at Oakland Oct. 11, 1998	2	at Cincinnati Nov. 2, 1997	146	vs. Baltimore Nov. 15, 1998
493	at Denver Nov. 18, 2012	1	(22x) Last: at New York Jets Dec. 23, 2012		at Kansas City Nov. 16, 1997
492	at Kansas City Nov. 10, 1974		VIGUATE DETUDING	138	at Seattle Nov. 16, 1981
Fewest, S			KICKOFF RETURNS		ELIMADI EC
868	1982†	Most, Se		Mark Car	FUMBLES
1,813 2,234	1972 2011	84 83	2003 2000	Most, Sea	1985
	Average, Season	75	1997	44 42	1983
47.5	2011	Most, Ga		40	1972, 1973, 1980
46.6	2012	9	(7x) Last: vs. New York Jets Nov. 3, 2002	Most, Gai	
46.2	2000	8	(15x) Last: at N.O. (at London) Oct. 26, 2008	9	vs. Green Bay Sept. 24, 1978
	verage, Season	7	(51x) Last: at Seattle Sept. 26, 2010	7	vs. Cincinnati Sept. 30, 1973
36.3	1978		me, Both Teams	6	(5x) Last: vs. Pittsburgh Dec. 13, 1987
36.5	1979	17	vs. Pittsburgh Dec. 8, 1985		Opponent, Game
36.8	1975	16	vs. New York Titans Dec. 18, 1960	9	at Kansas City Nov. 15, 1964
		15	(3x) Last: at New York Giants Oct. 2, 1983	7	(3x) Last: vs. Washington Sept. 9, 2001
	PUNT RETURNS			6	(6x) Last: vs. Arizona Dec. 9, 1995
Most, Se	ason		KICKOFF RETURN YARDS	Most, Gai	me, Both Teams
57	1978	Most, Se		11	(3x) Last: vs. Kansas City Oct. 13, 1985
52	1979	1,804	2003	10	(5x) Last: vs. Seattle Nov. 25, 1990
49	2003	1,792	2000	9	(7x) Last: vs. Washington Sept. 9, 2001
Most, Ga		1,716	2001	Fewest, S	eason
8	(4x) Last: at Detroit Dec. 7, 2003	Most, Ga		13	1993
7	(7x) Last: at Houston Dec. 7, 1978	269	at Oakland Nov. 18, 2001	14	2009, 2013
_ 6	(13x) Last: vs. Miami Dec. 20, 2015	242	vs. Atlanta Oct. 21, 1973	16	1963, 2002, 2014
Fewest, S		232	vs. Kansas City Dec. 13, 1964	Most Los	
12	1982†	Fewest, S		22	1980, 1981, 1983
20	2015	577	2014	21	1973, 1978
21	1966	583	2015	20	1972, 1987, 2000
	r Catches, Season	642	1961	Most Los	
32 26	1969 2015	26.0	Average, Season 2001	6 4	vs. Green Bay Sept. 24, 1978 (10x) Last: at Baltimore Dec. 10, 2000
25	1991, 1999	25.6	2011	3	(40x) Last: at Indianapolis Sept. 25, 2016
	r Catches, Game	25.5	2007		n Recovered, Season
6	at Kansas City Dec. 17, 1989		verage, Season	25	1985
O	vs. Chicago Dec. 4, 1978	16.5	1961	21	1979
5	at Oakland Sept. 3, 2000	17.5	1986	20	1972, 1973, 1975, 1983
_	vs. Cincinnati Oct. 4, 1969	18.0	1992		n Recovered, Game
4	(9x) Last: vs. Pittsburgh Oct. 12, 2015			5	(5x) Last: vs. Oakland Dec. 26, 1999
Fewest F	air Catches, Season		KICKOFF RETURN TOUCHDOWNS	4	(7x) Last: vs. Seattle Sept. 14, 2014
0	1960, 1961, 1962, 1963, 1964, 1965, 1975	Most, Se	ason	3	(42x) Last: at Denver Jan. 3, 2016
1	1976	2	1988, 1994, 1995, 2001	Fewest O	wn Recovered, Season
3	1977	1	1962, 1985, 1989, 1991, 1997, 2000, 2004,	4	1963, 2013
			2007, 2008, 2011, 2012	7	1989, 2009
	PUNT RETURN YARDS	Most, Ga		8	1965, 1967, 1968, 1993, 2002, 2003
Most, Se		1	(19x) Last: vs. Oakland Dec. 30, 2012		onents Recovered, Season
590	1978			22	1986
559	1996		PENALTIES	18	1973, 1979, 1980, 1981, 2007
542	1998		sons Leading League	17	1960, 1961, 1963, 1983, 1984
Most, Ga		3	1962, 1964, 1965		pponents Recovered, Season
168 151	at Cincinnati Nov. 2, 1997	Most, Se		4	2011 1963
139	vs. Kansas City Sept. 20, 1965 vs. New York Titans Nov. 5, 1961	137 129	1998 1997	5 6	1969, 2000, 2013
Fewest, S		128	1981	O	1909, 2000, 2013
84	2015	Most, Ga			POINTS ALLOWED
138	1982†	19	at Kansas City Nov. 16, 1997	Most, Sea	
166	2013	16	vs. Baltimore Nov. 15, 1998	462	1983
	Average, Season	15	at Indianapolis Nov. 3, 1997	441	2003
15.5	1961	Fewest, S		440	2000
14.7	1996	63	1969	Most, Gai	
13.4	1965	64	1982†	57	at St. Louis Oct. 1, 2000
Lowest A	verage, Season	68	1966	52	at Pittsburgh Nov. 25, 1984
4.2	2015	Fewest, C	iame	51	at Oakland Oct. 29, 1967
5.6	1970	0	(5x) Last: at Denver Oct. 9, 2011	Most, Qu	
5.8	1971	1	(27x) Last: at Tampa Bay Nov. 11, 2012	31	at Oakland Dec. 8, 1963 (4Q)
		2	(38x) Last: vs. Washington Jan. 3, 2010	30	at St. Louis Nov. 20, 1983 (2Q)
				28	(5x) Last: at Minnesota Nov. 28, 1999 (2Q)

Fewest, S			NET YARDS ALLOWED		ttempts, Season
205	1977	Most, Sea		330	1977
219	1961	6,265	1985	341	1973
221	1982†	6,136	1981	342	1982†
Fewest, G		6,034	2002		ttempts, Game
0	(17x) Last: vs. New York Jets Oct. 5, 2014	Most, Ga		7	at Detroit Nov. 6, 1977
3	(16x) Last: at Denver Nov. 22, 2009	614	at St. Louis Oct. 1, 2000	12	(2x) Last: at Denver Dec. 10, 1972
6	(18x) Last: vs. Oakland Nov. 16, 2014	591	vs. Seattle Dec. 29, 2002	13	(4x) Last: at Cincinnati Oct. 4, 1987
	FIRST DOMING ALL OWED	553	at Oakland Sept. 22, 1996		npletions, Season
	FIRST DOWNS ALLOWED	Fewest, S		411	2008
Most, Sea		3,253	1982†	375	2002
365	1981	3,268	1965	372	2004
364	1985	3,652	1977		npletions, Game
347	1983	Fewest, G		40	vs. Cincinnati Dec. 20, 1982
Most, Ga		58	at Oakland (at San. Fran.) Oct. 22, 1961	39	vs. Tennessee Oct. 3, 2004
34 33	(3x) Last: at Denver Sept. 14, 2008	67 99	vs. Kansas City Dec. 12, 2010	37	Kansas City Oct. 9, 1994
33 32	vs. Cincinnati Nov. 23, 2003	99	vs. Indianapolis Nov. 1, 1992		ompletions, Season 1966
Fewest, S	at Pittsburgh Oct. 4, 2009		RUSHING ALLOWED	170 172	1977
190	1965	Most Att		172	1977
196	1982†	606	empts, Season 1975		ompletions, Game
224	1962	559	1973	3	at Tampa Bay Sept. 19, 1976
Fewest, G		552	1983	5 5	(5x) Last: at Cincinnati Oct. 4, 1987
5	vs. Kansas City Dec. 12, 2010		empts, Game	6	(6x) Last: vs. Oakland Dec. 28, 2003
J	at Tampa Bay Sept. 19, 1976	61	at Chicago Oct. 25, 1981 (OT)		t Yards, Season
6	at Tallipa Bay Sept. 19, 1976 at Oakland Oct. 11, 1998	60	at Chicago Oct. 25, 1981 (OT) at Denver Nov. 30, 1975	4,311	1981
0	at Oakland Oct. 11, 1996 at Oakland (at San Fran.) Oct. 22, 1961	59	at Oakland Sept. 18, 1977	4,311	2002
7	(5x) Last: vs. Houston Sept. 15, 2002		ttempts, Season	4,293	1985
	Rushing, Season	230	1982†		t Yards, Game
154	1975	306	1965	453	at St. Louis Nov. 10, 2002
143	1971	355	2004	451	at St. Louis Nov. 10, 2002 at St. Louis Oct. 1, 2000
137	1983		ttempts, Game	443	at Denver Nov. 19, 2000
	Rushing, Game	9	vs. Detroit Dec. 16, 2007		et Yards, Season
19	(3x), Last: at Seattle Nov. 22, 1987	,	vs. Miami Sept. 7, 1986	1,725	1977
17	vs. Houston Sept. 23, 1962	10	(2x) Last: vs. Tennessee Sept. 16, 2012	2,155	1966
16	vs. New England Oct. 16, 1977	11	(5x) Last: vs. Jacksonville Sept. 18, 2016	2,174	1965
10	vs. Kansas City Dec. 18, 1966		ds, Season	,	et Yards, Game
Fewest hy	y Rushing, Season	2,442	1975	-13	at Cincinnati Oct. 4, 1987
54	1965	2,403	1966	-4	at Tampa Bay Sept. 19, 1976
65	1982	2,296	1971	0	vs. Oakland Dec. 28, 2003
71	1969	Most Yar		· ·	vs. Cincinnati Dec. 6, 1970
	y Rushing, Game	378	at Minnesota Nov. 4, 2007	Most Tou	ichdowns, Season
0	(5x) Last: at Indianapolis Nov. 28, 2010	355	at San Francisco Dec. 20, 2014	36	2003
1	(21x) Last: at Denver Dec. 12, 2013	328	at Denver Nov. 30, 1975	33	2000
2	(42x) Last: vs. Cleveland Oct. 4, 2015		ards, Season	31	1997
	Passing, Season	961	1982†	Most Tou	ichdowns, Game
218	1985	1,094	1965	5	(7x) Last: at Denver Nov. 19, 2000
216	1981	1,140	1998	4	(29x) Last: at Oakland Oct. 12, 2014
213	2008	Fewest Ya	ards, Game	3	(104x) Last: vs. Oakland Oct. 25, 2015
Most by F	Passing, Game	2	at Oakland (at San. Fran.) Oct. 22, 1961	Fewest To	ouchdowns, Season
24	at Denver Nov. 19, 2000	11	at Carolina Dec. 17, 2000	10	1982†
23	at New England Sept. 18, 2011	13	at Oakland Oct. 5, 1997	11	1979
22	(4x) Last: vs. Philadelphia Nov. 15, 2009	Most Tou	chdowns, Season	13	1966, 1970, 1974
Fewest by	y Passing, Season	26	1983		
105	1977	25	1971, 1981, 1985		INTERCEPTIONS BY
114	1971	23	1973, 1984	Most, Se	ason
116	1965	Fewest To	ouchdowns, Season	49	1961 (NFL Record)
Fewest by	y Passing, Game	7	1961, 1965	31	1969
1	(3x) Last: vs. Oakland Dec. 28, 2003	8	1999, 2011	30	1964, 2007
2	(6x) Last: at Cleveland Dec. 19, 2004	10	(12x) Last: 2012	Most, Ga	me
3	(12x) Last: vs. Minnesota, Sept. 11, 2011	Most Tou	chdowns Allowed, Game	6	(6x) Last: vs. Indianapolis Nov. 11, 2007
-	Penalty, Season	5	vs. Atlanta Oct. 21, 1973	5	(8x) Last: vs. Detroit Dec. 16, 2007
41	2000, 2004, 2014		at Houston Sept. 18, 1960	4	(30x) Last: at Indianapolis Nov. 28, 2010
35	1981, 1997, 1998	4	(11x) Last: at Washington Nov. 3, 2013		me, Both Teams
30	1996, 2002, 2012	3	(45x) Last: vs. Kansas City Nov. 22, 2015	10	at Seattle Dec. 13, 1998
-	Penalty, Game			9	at Denver Sept. 21, 1980
7	vs. Cleveland, Nov. 5, 2006		PASSING ALLOWED		at Oakland Nov. 1, 1964
6	(8x) Last: at N.O. (at London) Oct. 26, 2008		empts, Season	_ 8	(11x) Last: vs. Indianapolis Nov. 11, 2007
5	(19x) Last: at Indianapolis Sept. 25, 2016	636	1996	Fewest, S	
_	y Penalty, Season	607	2002, 2004	7	2014
12	1982†	605	2008	9	1970
13	1969, 1992		empts, Game	10	2005
14	1976	61	vs. St. Louis Sept. 20, 1987		
		58 57	(2x) Last: vs. Tennessee Oct. 3, 2004		
		5/	(2x) Last: at Oakland Sept. 22, 1996		

Most Yards Returned, Season

929 1961 (NFL Record)

562 1979

499 1984

Most Yards Returned, Game

194 vs. Houston Sept. 24, 1961
174 vs. Denver Oct. 29, 1961
171 vs. Pittsburgh Nov. 18, 1979

Fewest Yards Returned, Season

65 2014 90 1970 123 1999

Most Touchdowns by Returns, Season

9 1961 (NFL Record)

5 2012 4 1984, 2000

Most Touchdowns by Returns, Game

2 at Indianapolis Nov. 28, 2010 vs. Denver Oct. 29, 1961

1 (85x) Last: vs. Chicago Nov. 9, 2015

Most Consecutive Games

46 1960-63 (NFL Record)

PUNT RETURNS

Most by Opponents, Season

56 198851 1996, 200049 1998

Fewest by Opponents, Season

7 1982† 16 1968 17 1960, 1972

Most Yards by Opponents, Season

722 2000 612 1996 601 1976

Most Yards by Opponent, Game

160 at Kansas City, Sept. 13, 2010
150 at Denver Dec. 27, 1987
142 at Oakland Oct. 29, 1967

KICKOFF RETURNS

Most by Opponent, Season

90 2006 88 1981 87 2009

Fewest by Opponent, Season

32 2015 35 1973 39 1974

Most by Opponent, Game

10 (4x) Last: vs. Detroit Dec. 16, 2007
 9 (7x) Last: at Indianapolis Nov. 28, 2010
 8 (25x) Last: at Kansas City Nov. 24, 2013

THE LAST TIME

100 Yards Rushing

Chargers – Melvin Gordon 102 yards vs. Jacksonville Sept. 18, 2016 (24 att.)
Opponent – Ronnie Hillman 117 yards at Denver Jan. 3, 2016 (15 att.)

200 Yards Rushing

Chargers — LaDainian Tomlinson 243 yards vs. Oakland Dec. 28, 2003 (31 att.)

Opponent — Adrian Peterson 296 yards (at Minnesota) Nov. 4, 2007 (30 att.)

3 Touchdowns Rushing

Chargers — Ryan Mathews (3) at Denver Jan. 2, 2011 Opponent — Darrel Young (at Washington) Nov. 3, 2013

100 Yards Receiving

Chargers — Travis Benjamin 115 yards vs. Jacksonville Sept. 18, 2016 (6 rec.)

Opponent - T.Y. Hilton (at Indianapolis) Sept. 25, 2016 (8 rec.)

200 Yards Receiving

Chargers — Malcom Floyd 213 yards at Oakland Oct. 10, 2010 (8 rec.)
Opponent — Chad Johnson 260 yards (at Cincinnati) Nov. 12, 2006 (11 rec.)

3 Touchdowns Receiving

Chargers — Danny Woodhead vs. Miami Dec. 20, 2015 Opponent — Emanuel Sanders (at Denver) Oct. 23, 2014

4 Total Touchdowns

Chargers – Danny Woodhead vs. Miami Dec. 20, 2015 (1 rush., 3 rec.)
Opponent – Harvey Williams (Oakland) Nov. 16, 1997 (2 rush., 2 rec.)

300 Yards Passing

Chargers – Philip Rivers 330 yards at Indianapolis Sept. 25, 2016 Opponent – Andrew Luck 331 yards (at Indianapolis) Sept. 25, 2016

400 Yards Passing

Chargers — Philip Rivers 503 yards at Green Bay Oct. 18, 2015
Opponent — Michael Vick 428 yards (at Philadelphia) Sept. 15, 2013

3 Touchdown Passes

Chargers — Philip Rivers (4) vs. Jacksonville Sept. 18, 2016 Opponent — David Carr (3) (Oakland) Oct. 25, 2015

5 Touchdown Passes

Chargers — Drew Brees (5) vs. Oakland Oct. 31, 2004 Opponent — Gus Frerotte (5) (at Denver) Nov. 19, 2000

Punt Return for Touchdown

Chargers – Micheal Spurlock 63 yards at New York Jets Dec. 23, 2012 Opponent – Dexter McCluster 94 yards at Kansas City Sept. 13, 2010

Kickoff Return for Touchdown

Chargers – Micheal Spurlock 99 yards vs. Oakland Dec. 30, 2012 Opponent – Percy Harvin 103 yards (vs. Minnesota) Sept. 11, 2011 **Fumble Returned for Touchdown**

Chargers — Caraun Reid 61 yards at Indianapolis Sept. 25, 2016 (A. Luck fumble)
Opponent — C.Woodson 25 yards (at Oak.) Oct. 6, 2013 (D. Woodhead fumble)

Intercepted Pass Returned for Touchdown

Chargers – Jason Verrett 68 yards vs. Chicago Nov. 9, 2015 (Jay Cutler passer)
Opponent – Danny Trevathan 25 yards (Denver) Dec. 6, 2015 (P. Rivers passer)

Field Goal Returned for Touchdown

Chargers – Antonio Cromartie, 109 yards at Minnesota, Nov. 4, 2007 Opponent – Matt Ware, 65 yards, at Philadelphia, Oct. 23, 2005

3 Interceptions or More

Chargers – A. Cromartie (3) vs. Ind. Nov. 11, 2007 (Peyton Manning passer)
Opponent – Kwamie Lassiter (4) (at Ari.), Dec. 27, 1998 (Craig Whelihan passer)

Shutout

Chargers — at San Diego 31, New York Jets 0, Oct. 5, 2014 Opponent — at Miami 37, San Diego 0, Nov. 2, 2014

40 Points

Chargers — at San Diego 41, Kansas City 38, Nov. 24, 2013 Opponent — Green Bay 45, at San Diego 38, Nov. 6, 2011

50 Points

Chargers — at San Diego 52, Denver 21, Dec. 28, 2008 Opponent — at St. Louis 57, San Diego 31, Oct. 1, 2000

Safety

Chargers – Penalty on E.J. Manuel in end zone (at Buf.) Sept. 21, 2014
Opponent – Rivers sacked in end zone by Denico Autry (at Oakland) Dec. 24, 2015

500 Yards Total Net Offense

Chargers — 548 at Green Bay Oct. 18, 2015 Opponent — 503 at Denver Jan. 3, 2016

PAT Blocked

Chargers — John Parrella vs. Kansas City, Nov. 4, 2001 Opponent — Antonio Cromartie (at Indianapolis), Sept. 25, 2016

Field Goal Blocked

Chargers — Darrell Stuckey vs. St. Louis Nov. 23, 2014 Opponent — Derek Wolfe vs. Denver, Dec. 14, 2014

Punt Blocked By

Chargers – Jerry Attaochu at Arizona, Sept. 8, 2014 (Drew Butler punter)
Opponent – Hayes Pullard III (at Jacksonville), Nov. 29, 2015 (Mike Scifres punter)

CAREER TOP TEN

	RUSHING YARDS			PASS ATTEMPTS			QUARTERBACK SACKS	
1.	LaDainian Tomlinson, 2001-09	12,490	1.	Dan Fouts, 1973-87	5,604	1.	Leslie O'Neal, 1986, 1988-95	105.5
2.	Paul Lowe, 1960-68		2.	Philip Rivers, 2004-16	5,438	2.	Shaun Phillips, 2004-12	69.5
3.	Marion Butts, 1989-93		3.	John Hadl, 1962-72		3.	Gary Johnson, 1975-84	
4.	Ryan Mathews, 2010-14		4.	Stan Humphries, 1992-97		4.	Lee Williams, 1984-90	
5.	Natrone Means, 1993-95, 98-99		5.	Drew Brees, 2001-05		5.	Fred Dean, 1975-81	
6.	Chuck Muncie, 1980-84		' 6.	Jack Kemp, 1960-62		6.	Junior Seau, 1990-02	
7.	Don Woods, 1974-80	,	7.	John Friesz, 1990-93		7.	Raylee Johnson, 1993-03	
8.	Keith Lincoln, 1961-66, 68		8.	Doug Flutie, 2001-04		8.	Shawne Merriman, 2005-09	
						0.		
9.	Dick Post, 1967-70		9.	Jim Harbaugh, 1999-00		10	Leroy Jones, 1976-83	
10.	Gary Anderson, 1985-88	2,250	10.	Billy Joe Tolliver, 1989-90	595	10.	Louie Kelcher, 1975-83	39.0
	RUSHING TOUCHDOWNS			PASS COMPLETIONS			INTERCEPTIONS	
1	LaDainian Tomlinson, 2001-09	120	1	Philip Rivers, 2004-16	2 520	1		4.7
1.			1.			1.	Gill Byrd, 1983-92	
2.	Chuck Muncie, 1980-84		2.	Dan Fouts, 1973-87		2.	Dick Harris, 1960-65	
3.	Paul Lowe, 1960-68		3.	John Hadl, 1962-72		3.	Rodney Harrison, 1994-02	
4.	Natrone Means, 1993-95, 98-99		4.	Stan Humphries, 1992-97		4.	Kenny Graham, 1964-69	
5.	Marion Butts, 1989-93		5.	Drew Brees, 2001-05	1,125	5.	Mike Williams, 1975-82	24
6.	Ryan Mathews, 2010-14	23	6.	Doug Flutie, 2001-04	408	6.	Joe Beauchamp, 1966-75	23
7.	Mike Tolbert, 2008-11		7.	John Friesz, 1990-93		7.	Quentin Jammer, 2002-12	21
8.	Tim Spencer, 1985-90		8.	Jack Kemp, 1960-62			Woodrowe Lowe, 1976-86	
9.	Hank Bauer, 1977-82		9.	Jim Harbaugh. 1999-00			Bob Howard, 1967-74	
٥.	Rod Bernstine, 1987-92		10.	Billy Joe Tolliver, 1989-90			Leslie "Speedy" Duncan, 1964-69	
			10.	Diny Jue Tomver, 1909-90	دند		Leane Speedy Duncan, 1304-03	∠⊥
	Dick Post, 1967-70			DACCEC INTERCEPTED			INTERCEPTION RETURN VARIES	
	Clarence Williams, 1977-81	1/	_	PASSES INTERCEPTED	2.2	_	INTERCEPTION RETURN YARDS	
			1.	Dan Fouts, 1973-87		1.	Gill Byrd, 1983-92	
	RUSHING ATTEMPTS		2.	John Hadl, 1962-72	211	2.	Charlie McNeil, 1960-64	502
1.	LaDainian Tomlinson, 2001-09	2,880	3.	Philip Rivers, 2004-16	135	3.	Kenny Graham, 1964-69	477
2.	Marion Butts, 1989-93	1,031	4.	Stan Humphries, 1992-97	73	4.	Joe Beauchamp, 1966-75	433
3.	Paul Lowe, 1960-68		5.	Drew Brees, 2001-05	53	5.	Dick Harris, 1960-65	
4.	Natrone Means, 1993-95, 98-99		6.	Jack Kemp, 1960-62		6.	Rodney Harrison, 1994-02	
5.	Ryan Mathews, 2010-14		7.	Ryan Leaf, 1998-00		7.	Woodrowe Lowe, 1976-86	
6.	Chuck Muncie, 1980-84		8.	Tobin Rote, 1963-64		8.	Darren Carrington, 1991-94	
7.	Don Woods, 1974-80		9.	Craig Whelihan, 1995-98		9.	Leslie Duncan, 1964-69	
8.	Keith Lincoln, 1961-66, 68		10.	Jim Harbaugh, 1999-00		10.	Glen Edwards, 1978-81	309
9.	Mike Garrett, 1970-73			Billy Joe Tolliver, 1989-90	24			
10.	Dick Post, 1967-70	568					INTERCEPTION RETURN TOUCHDOWN	
				RECEIVING YARDS		1.	Kenny Graham, 1964-69	5
	TOTAL YARDS FROM SCRIMMA	GE	1.	Antonio Gates, 2003-16	10,679		Dick Harris, 1960-65	5
1.	LaDainian Tomlinson, 2001-09	16.445	2.	Lance Alworth, 1962-70		3.	Woodrowe Lowe, 1976-86	
2.	Antonio Gates, 2003-16		3.	Charlie Joiner, 1976-86		4.	Eric Weddle, 2007-13	
3.	Lance Alworth, 1962-70		4.	Gary Garrison, 1966-76			Joe Beauchamp, 1966-75	
4.	Charlie Joiner, 1976-86	,	5.	Kellen Winslow, 1979-87		6.	Shaun Phillips, 2004-12	
				•		0.	Demorrio Williams, 2012	
5.	Gary Garrison, 1966-76		6.	Wes Chandler, 1981-87				
6.	Kellen Winslow, 1979-87		7.	Anthony Miller, 1988-93			Antonio Cromartie, 2006-09	
7.	Wes Chandler, 1981-87		8.	Malcom Floyd, 2004-15			Clinton Hart, 2004-09	
8.	Paul Lowe, 1960-68		9.	Vincent Jackson, 2005-11			Donnie Edwards, 2002-06	2
9.	Anthony Miller, 1988-93	5,660	10.	Tony Martin, 1994-97	4,184		(9) others with 2 each	2
10.	Ronnie Harmon, 1990-95	5,567						
				RECEIVING TOUCHDOWNS			TOUCHDOWNS SCORED	
	PASSING YARDS		1.	Antonio Gates, 2003-16	105	1.	LaDainian Tomlinson, 2001-09	153
1.	Dan Fouts, 1973-87	43.040	2.	Lance Alworth, 1962-70	81	2.	Antonio Gates, 2003-16	105
2.	Philip Rivers, 2004-16		3.	Gary Garrison, 1966-76		3.	Lance Alworth, 1962-70	
3.	John Hadl, 1962-72		4.	Charlie Joiner, 1976-86		4.	Gary Garrison, 1966-76	
4.	Stan Humphries, 1992-97		5.	Kellen Winslow, 1979-87		5.	Charlie Joiner, 1976-86	
				Wes Chandler, 1981-87		6.	Paul Lowe, 1960-68	
5.	Drew Brees, 2001-05		6.					
6.	Jack Kemp, 1960-62		7.	Vincent Jackson, 2005-11		7.	Kellen Winslow, 1979-87	
7.	Doug Flutie, 2001-04			Anthony Miller, 1988-93			Chuck Muncie, 1980-84	
8.	John Friesz, 1990-93		9.	John Jefferson, 1978-80		9.	Wes Chandler, 1981-87	
9.	Jim Harbaugh, 1999-00	,	10.	Malcom Floyd, 2004-15	34	10.	Anthony Miller, 1988-93	40
10.	Billy Joe Tolliver, 1989-90	3,671						
				RECEPTIONS			POINTS SCORED	
	TOUCHDOWN PASSES		1.	Antonio Gates, 2003-16	850	1.	John Carney, 1990-00	1,076
1.	Philip Rivers, 2004-16	286	2.	Charlie Joiner, 1976-86		2.	LaDainian Tomlinson, 2001-09	
2.	Dan Fouts, 1973-87		3.	Kellen Winslow, 1979-87		3.	Nate Kaeding, 2004-12	
3.	John Hadl, 1962-72		4.	LaDainian Tomlinson, 2001-09		4.	Rolf Benirschke, 1977-86	
4.	Stan Humphries, 1992-97		5.	Lance Alworth, 1962-70		5.	Antonio Gates, 2003-16	
5.	Drew Brees, 2001-05		5. 6.	Gary Garrison, 1966-76		6.	Lance Alworth, 1962-70	
	Jack Kemp, 1960-62	3/	7.	Ronnie Harmon, 1990-95		7. 8.	Nick Novak, 2011-14	
6.	• •	20			2 11	×		
7.	Tobin Rote, 1963-64		8.	Anthony Miller, 1988-93			Dennis Partee, 1968-75	
7. 8.	Tobin Rote, 1963-64 Doug Flutie, 2001-04	25	9.	Wes Chandler, 1981-87	373	9.	Gary Garrison, 1966-76	348
7. 8. 9.	Tobin Rote, 1963-64 Doug Flutie, 2001-04 Billy Joe Tolliver, 1989-90	25 21			373			348
7. 8.	Tobin Rote, 1963-64 Doug Flutie, 2001-04	25 21	9.	Wes Chandler, 1981-87	373	9.	Gary Garrison, 1966-76	348

	FIELD GOALS			PUNT RETURN TOUCHDOWNS	
1.	John Carney, 1990-00	261	1.	Leslie "Speedy" Duncan, 1964-70	4
2.	Nate Kaeding, 2004-12		2.	Eric Metcalf, 1997	
3.	Rolf Benirschke, 1977-86			Darrien Gordon, 1993-94, 96	
			1.		
4.	Nick Novak, 2011-14		4.	Darren Sproles, 2005-10	
5.	Dennis Partee, 1968-75			Lionel James, 1984-88	
6.	George Blair, 1961-64	50		Mike Fuller, 1975-80	2
7.	Steve Christie, 2001-03	42		Ron Smith, 1973	2
8.	Josh Lambo, 2015-16	32	8.	Micheal Spurlock, 2012	1
٥.	Ray Wersching, 1973-76		0.	Tim Dwight, 2001-04	
10					
10.	Dick Van Raaphorst, 1966-67	31		Andre Coleman, 1994-96	1
				(3) others with 1 each	
	FIELD GOAL ATTEMPTS				
1.	John Carney, 1990-00	320		PUNT RETURNS	
2.	Rolf Benirschke, 1977-86		1.	Mike Fuller, 1975-80	212
			2.		
3.	Nate Kaeding, 2004-12			Leslie "Speedy" Duncan, 1964-70	138
4.	Dennis Partee, 1968-75		3.	Lionel James, 1984-88	
5.	Nick Novak, 2011-14	117	4.	Darren Sproles, 2005-10	114
6.	George Blair, 1961-64	80	5.	Eric Parker, 2002-06	105
7.	Ray Wersching, 1973-76		6.	Darrien Gordon, 1993-94, 96	
8.	Dick Van Raaphorst, 1966-67		7.	James Brooks, 1981-83	
9.	Steve Christie, 2001-03		8.	Tim Dwight, 2001-04	
10.	Josh Lambo, 2015-16	39	9.	Eric Metcalf, 1997	45
			10.	Nate Lewis, 1990-93	34
	KICKOFF RETURN YARDS			Kitrick Taylor, 1990-91	
1	Darren Sproles, 2005-10	6 / 60		Marian raylor, 1990 91	5-7
1.					
2.	Ronney Jenkins, 2000-02			MOST SEASONS	
3.	Andre Coleman, 1994-96	3,914	1.	David Binn, 1994-10	17
4.	Leslie "Speedy" Duncan, 1964-70	3.386	2.	Dan Fouts, 1973-87	15
5.	James Brooks, 1981-83			Russ Washington, 1968-82	
	Kenny Bynum, 1997-00		1.	Antonio Gates, 2003-16	
6.			4.		
7.	Lionel James, 1984-88			Doug Wilkerson, 1971-84	
8.	Nate Lewis, 1990-93			Don Macek, 1976-89	14
9.	Artie Owens, 1976-79	1,998	7.	Philip Rivers, 2004-16	13
10.	Tim Dwight, 2001-04			Mike Scifres, 2003-15	
10.	1111 DWIGHT, 2001 01	1,070		Junior Seau, 1990-02	12
	WEWEN DETUNNED TO USUN DOWNER		10		
	KICKOFF RETURN TOUCHDOWNS		10.	Jamal Williams, 1998-09	12
1.	Andre Coleman, 1994-96	4			
2.	Ronney Jenkins, 2000-02	3		MOST GAMES PLAYED	
3.	Darren Sproles, 2005-10	2	1.	David Binn, 1994-10	256
	Anthony Miller, 1988-93		2.	Junior Seau, 1990-02	
_			۷.		
5.	Micheal Spurlock, 2012	<u>1</u>		Russ Washington, 1968-82	
	Tim Dwight, 2001-04		4.	Mike Scifres, 2003-15	
	Richard Goodman, 2010-11	1		Doug Wilkerson, 1971-84	195
	Rodney Harrison, 1994-02	1	6.	Antonio Gates, 2003-16	192
	Nate Lewis, 1990-93		7.	Dan Fouts, 1973-87	181
	Jamie Holland, 1987-89		8.	Ouentin Jammer. 2002-12	
	•				
	Gary Anderson, 1985-88		9.	Philip Rivers, 2004-16	
	Keith Lincoln, 1960-66	1		Charlie Joiner, 1976-86	
				Woodrow Lowe, 1976-86	164
	KICKOFF RETURNS				
1.	Darren Sproles, 2005-10	258			
2.	Andre Coleman, 1994-96				
3.	Ronney Jenkins, 2000-02				
4.	Leslie "Speedy" Duncan, 1964-70				
5.	Kenny Bynum, 1997-00	107			
6.	James Brooks, 1981-83	105			
7.	Lionel James, 1984-88				
8.	Nate Lewis, 1990-93				
9.	Artie Owens, 1976-79				
10.	Tim Dwight, 2001-04	80			
	PUNT RETURN YARDS				
1.		7 200			
	Mike Fuller, 1975-80				
2.	Leslie "Speedy" Duncan, 1964-70				
3.	Darrien Gordon, 1993-94, 96	1,407			
4.	Lionel James, 1984-88	1,193			
5.	Darren Sproles, 2005-10				
6.	Eric Parker, 2002-06				
7.	James Brooks, 1981-83				
8.	Tim Dwight, 2001-04				
9.	Eric Metcalf, 1997	489			
10.	Latario Rachal, 1998				
-	,	•			

SINGLE-SEASON TOP TEN

	RUSHING YARDS			PASS ATTEMPTS			QUARTERBACK SACKS (since 1982	
1.	LaDainian Tomlinson, 2006	1,815	1.	Philip Rivers, 2015		1.	Shawne Merriman, 2006	17
2.	LaDainian Tomlinson, 2002	1,683	2.	Dan Fouts, 1981	609		Leslie O'Neal, 1992	17
3.	LaDainian Tomlinson, 2003	1,645	3.	Dan Fouts, 1980	589	3.	Lee Williams, 1986	1!
4.	LaDainian Tomlinson, 2007	1,474	4.	Philip Rivers, 2011	582	4.	Lee Williams, 1989	14
5.	LaDainian Tomlinson, 2005		5.	Philip Rivers, 2014		5.	Leslie O'Neal, 1990	
6.	Natrone Means, 1994		6.	Philip Rivers, 2013		6.	Marcellus Wiley, 2001	1
7.	LaDainian Tomlinson, 2004		7.	Philip Rivers, 2010	5/1	7.	Shawne Merriman, 2007	
						7.		
8.	Ryan Mathews, 2013		8.	Dan Fouts, 1979			Leslie O'Neal, 1995	
9.	LaDainian Tomlinson, 2001		9.	Philip Rivers, 2012			Leslie O'Neal, 1994	
10.	Marion Butts, 1990	1,225	10.	Drew Brees, 2002	526		Leslie O'Neal, 1989	12.
							Leslie O'Neal, 1986	12.!
	RUSHING TOUCHDOWNS			PASS COMPLETIONS				
1.	LaDainian Tomlinson, 2006	28	1.	Philip Rivers, 2015	437		INTERCEPTIONS	
2.	Chuck Muncie, 1981	19	2.	Philip Rivers, 2014		1.	Antonio Cromartie, 2007	10
3.	LaDainian Tomlinson, 2005		3.	Philip Rivers, 2013		2.	Charlie McNeil, 1961	
4.	LaDainian Tomlinson, 2004		4.	Philip Rivers, 2011	366	3.	Ryan McNeil, 2001	
5.	LaDainian Tominison, 2007		5.	Dan Fouts, 1981	360	J.	Dick Harris, 1963	
6.	LaDainian Tomlinson, 2002		6.	Philip Rivers, 2010			Claude Gibson, 1962	
7.	LaDainian Tomlinson, 2003		7.	Dan Fouts, 1980			Bob Zeman, 1961	
8.	LaDainian Tomlinson, 2009	12	8.	Philip Rivers, 2012		7.	Darren Carrington, 1993	
	Natrone Means, 1994	12	9.	Dan Fouts, 1979	332		Eric Weddle, 2011	
	Chuck Muncie, 1983	12	10.	Drew Brees, 2005	323		Gill Byrd, 1990	
	Clarence Williams, 1979			,			Gill Byrd, 1989	
	ciarcine trimanis, 1373 illininininini			PASSES INTERCEPTED			(7) others with 7 each	
	RUSHING ATTEMPTS		1.	John Hadl, 1968	ככ		(7) Others with 7 each	
		272						
1.	LaDainian Tomlinson, 2002		2.	John Hadl, 1972		_	INTERCEPTION RETURN YARDS	
2.	LaDainian Tomlinson, 2006		3.	John Hadl, 1971		1.	Charlie McNeil, 1961	
3.	Natrone Means, 1994	343		Jack Kemp, 1960	25	2.	Stanley Richard, 1994	
4.	LaDainian Tomlinson, 2005	339	5.	Dan Fouts, 1980	24	3.	Vencie Glenn, 1987	160
	LaDainian Tomlinson, 2004	339		Dan Fouts, 1979	24	4.	Gill Byrd, 1984	15
	LaDainian Tomlinson, 2001			John Hadl, 1962		5.	Jeff Dale, 1986	15
7.	LaDainian Tomlinson, 2007		8.	Dan Fouts, 1986		6.	Darren Carrington, 1992	
8.	LaDainian Tomlinson, 2007		0.	John Hadl, 1967		7.	Bob Laraba, 1961	15
							N/	10.
9.	Earnest Jackson, 1984			Jack Kemp, 1961	22	8.	Woodrow Lowe, 1979	
10.	LaDainian Tomlinson, 2008	292				9.	Antonio Cromartie, 2007	14
				RECEIVING YARDS		10.	Dick Harris, 1961	140
	TOTAL YARDS FROM SCRIMMAGE		1.	Lance Alworth, 1965	1,602			
1.	LaDainian Tomlinson, 2003	2,370	2.	Lance Alworth, 1966	1,383		NTERCEPTION RETURN TOUCHDOV	VNS
2.	LaDainian Tomlinson, 2006	2.323	3.	John Jefferson, 1980	1.340	1.	Dick Harris, 1961	
3.	LaDainian Tomlinson, 2002		4.	Lance Alworth, 1968		2.	Demorrio Williams, 2012	
4.	LaDainian Tomlinson, 2007		5.	Kellen Winslow, 1980			Clinton Hart, 2005	
5.	LaDainian Tomlinson, 2007		5. 6.	Anthony Miller, 1989			Stanley Richard, 1994	
6.	LaDainian Tomlinson, 2004		7.	Lance Alworth, 1964			Gill Byrd, 1984	
7.	LaDainian Tomlinson, 2001	,	8.	Tony Martin, 1995			Woodrow Lowe, 1979	
8.	Lance Alworth, 1965		9.	Lance Alworth, 1963			Kenny Graham, 1969	
9.	Natrone Means, 1994	1,585	10.	Wes Chandler, 1985	1,199		Joe Beauchamp, 1968	
10.	Ryan Mathews, 2011	1,546					Bob Laraba, 1961	
				RECEIVING TOUCHDOWNS			Charlie McNeil, 1961	
	PASSING YARDS		1.	Tony Martin, 1996	14		,	
1.	Dan Fouts, 1981	4 802		Lance Alworth, 1965			TOUCHDOWNS SCORED	
	•	•	2	Antonio Gates, 2004		1	LaDainian Tomlinson, 2006	2.
2.	Philip Rivers, 2015		3.			1.		
3.	Dan Fouts, 1980			John Jefferson, 1980		2.	LaDainian Tomlinson, 2005	ZI
4.	Philip Rivers, 2010			John Jefferson, 1978		3.	Chuck Muncie, 1981	19
5.	Philip Rivers, 2011	4,624		Lance Alworth, 1966		4.	LaDainian Tomlinson, 2007	
6.	Philip Rivers, 2013	4,478		Lance Alworth, 1964	13		LaDainian Tomlinson, 2004	18
7.	Philip Rivers, 2014	4,286	8.	Antonio Gates, 2014	12	6.	LaDainian Tomlinson, 2003	1
8.	Philip Rivers, 2009			Gary Garrison, 1970		7.	LaDainian Tomlinson, 2002	1
9.	Dan Fouts, 1979		10.	Lance Alworth, 1963			Lance Alworth, 1964	11
10.	Philip Rivers, 2008		10.	Lance Alworth, 1909	11	9.	Tony Martin, 1996	1.
10.	1 milp Mvers, 2000			DECERTIONS		٥.	Lance Almorth 1005	
	TOUGUE		-	RECEPTIONS	3.00		Lance Alworth, 1965	14
	TOUCHDOWN PASSES		1.	LaDainian Tomlinson, 2003				
1.	Philip Rivers, 2008		2.	Tony Martin, 1995			POINTS SCORED	
2.	Dan Fouts, 1981		3.	Antonio Gates, 2005		1.	LaDainian Tomlinson, 2006	
3.	Philip Rivers, 2013	32		Kellen Winslow, 1980	89	2.	Nate Kaeding, 2009	
4.	Philip Rivers, 2014		5.	Kellen Winslow, 1983		3.	Nick Novak, 2013	
5.	Philip Rivers, 2010			Kellen Winslow, 1981		4.	Nate Kaeding, 2006	130
٥.	Dan Fouts, 1980		7.	Lionel James, 1985		5.	John Carney, 1994	
7								
7.	Philip Rivers, 2015		8.	Tony Martin, 1996		6.	Nate Kaeding, 2008	12
8.	Philip Rivers, 2009		9.	Anthony Miller, 1993		7.	John Carney, 1993	
9.	Philip Rivers, 2011		10.	John Jefferson, 1980	82	8.	Nick Novak, 2011	
	Drew Brees, 2004	27				9.	LaDainian Tomlinson, 2005	
	Dan Fouts, 1985	27				10.	Nate Kaeding, 2007	
	John Hadl, 1968	27					John Carney, 1996	

_	FIELD GOALS		_	PUNT RETURN YARDS	
1.	Nick Novak, 2013		1.	Darrien Gordon, 1996	
_	John Carney, 1994		2.	Eric Metcalf, 1997	
3.	Nate Kaeding, 2009		3.	Darrien Gordon, 1994	
4.	John Carney, 1999		4.	Leslie "Speedy" Duncan, 1965	
	John Carney, 1993		5.	Mike Fuller, 1979	
6.	John Carney, 1996		6.	Mike Fuller, 1978	
7.	Nick Novak, 2011			Mike Fuller, 1976	
	Nate Kaeding, 2008		8.	Leslie "Speedy" Duncan, 1967	
9.	Josh Lambo, 2015		9.	Mike Fuller, 1975	
	Nate Kaeding, 2006		10.	Lionel James, 1987	400
	John Carney, 1998	26			
	John Carney, 1992	26		PUNT RETURN TOUCHDOWNS	
			1.	Eric Metcalf, 1997	3
	FIELD GOAL ATTEMPTS		2.	Darrien Gordon, 1994	2
1.	John Carney, 1993	40		Ron Smith, 1973	2
2.	John Carney, 1994	38		Leslie "Speedy" Duncan, 1965	2
3.	Nick Novak, 2013		5.	Micheal Spurlock, 2012	
4.	John Carney, 1999			Darren Sproles, 2007, 2009	
	John Carney, 1996			Tim Dwight, 2001	
	Rolf Benirschke, 1980			Darrien Gordon, 1996	
7.	Nate Kaeding, 2009			Andre Coleman, 1995	
8.	Nick Novak, 2011			(10) others with 1 each	
9.	Josh Lambo, 2015			(10) Others with 1 each	
9.				DUNT DETUDNE	
	Nate Kaeding, 2008		,	PUNT RETURNS Mike Fuller, 1979	,,
	Wade Richey, 2001		1.		
	John Carney, 1992		2.	Eric Metcalf, 1997	
	Dennis Partee, 1968	32	3.	Mike Fuller, 1978	
			4.	Eric Parker, 2006	
	KICKOFF RETURN YARDS		5.	Darrien Gordon, 1996	
1.	Ronney Jenkins, 2001	1,541		Darrien Gordon, 1994	
2.	Ronney Jenkins, 2000	1,531		Mike Fuller, 1975	
3.	Darren Sproles, 2005	1,528		Leslie "Speedy" Duncan, 1967	
4.	Andre Coleman, 1995	1,411	9.	Mike Fuller, 1976	33
5.	Darren Sproles, 2008	1,376	10.	Latario Rachal, 1998	32
6.	Darren Sproles, 2009	1,300		Lionel James, 1987	32
7.	Andre Coleman, 1994				
8.	Darren Sproles, 2010				
9.	Tim Dwight, 2004				
10.	Andre Coleman, 1996				
	,	,			
	KICKOFF RETURN TOUCHDOWN	IS			
1.	Ronney Jenkins, 2001				
	Andre Coleman, 1995				
	Andre Coleman, 1994				
4	Micheal Spurlock, 2012				
١.	Richard Goodman, 2011				
	Darren Sproles, 2007, 2008				
	Tim Dwight, 2004				
	Ronney Jenkins, 2000				
	Rodney Harrison, 1997				
	Nate Lewis, 1991	1			
	(6) others with 1 each				
	KICKOFF RETURNS				
1		C7			
1.	Ronney Jenkins, 2000				
2.	Darren Sproles, 2005				
3.	Andre Coleman, 1995				
4.	Ronney Jenkins, 2001				
5.	Andre Coleman, 1996				
6.	Darren Sproles, 2009				
7.	Darren Sproles, 2008				
8.	Darren Sproles, 2010				
9.	Tim Dwight, 2004				
	Leon Johnson, 2003	50			

			(Cŀ	IARGERS 10 LONGEST
		RUNS FROM SCRIMMAGE			PUNT RETURNS
87t	_	Paul Lowe at Dallas Sept. 10, 1961	95t	_	Leslie Duncan vs. N.Y. Jets Nov. 24, 1968
86t	_	Keith Lincoln at Oakland Sept. 30, 1962	90t	_	Darrien Gordon at L.A. Raiders Sept. 25, 1994
85t	_	LaDainian Tomlinson vs. K.C. Dec. 17, 2006	88t	_	
83t	_	Michael Turner at Indianapolis Dec. 18, 2005			Mike Fuller at New Orleans Oct. 9, 1977
80t	_	Brad Hubbert vs. N.Y. Jets Dec. 24, 1967	85t	_	Eric Metcalf at Cincinnati Nov. 2, 1997
76	-	LaDainian Tomlinson vs. Den. Dec. 1, 2002	84t	_	Tim Dwight vs. Washington Sept. 9, 2001
76t	_	Keith Lincoln at Kansas City Oct. 20, 1963	0.7+		Ron Smith vs. New Orleans Nov. 18, 1973
74t	_	Michael Turner at Denver Oct. 7, 2007	83t	_	Eric Metcalf vs. Denver Nov. 30, 1997
73t	_	LaDainian Tomlinson vs. Minn. Nov. 9, 2003 Chuck Muncie at Seattle, Nov. 16, 1981	82t 81t	_	Paul Lowe at Boston Oct. 7, 1961 Darrien Gordon vs. K.C. Sept. 29, 1996
73	-	Michael Turner vs. Tenn., Sept. 17, 2006	OIL		Lionel James vs. St. Louis, Sept. 20, 1987 Leslie Duncan vs. Buffalo, Sept. 4, 1966
		PASS COMPLETIONS			, , ,
99t	-	Humphries to Martin at Sea. Sept. 18, 1994	06.		FUMBLE RETURNS
91t	-	Kemp to Lincoln at Denver Nov. 12, 1961	86t	_	Eric Weddle vs. Atlanta Nov. 30, 2008
88t	_	Luther to Duckworth vs. Chi. Dec. 3, 1984	82t	_	Donnie Edwards at St. Louis Nov. 10, 2002
85t	_	Hadl to Alworth at Boston Oct. 17, 1965 Rote to Alworth at Denver Oct. 6, 1963	81t 79t	_	Vencie Glenn vs. N.Y. Giants Oct. 22, 1989 Marlon McCree vs. St. Louis Oct. 29, 2006
84t		Hadl to Garrison at N.Y. Jets Oct. 5, 1968	79t 78t	_	Paul Bradford at San. Fran. Nov. 23, 1997
83t	_	Leaf to Graham at Denver Nov. 19, 2000	75t	_	Keith Browner (25 yds.) lateral to Sam Seale
82t	_	Rote to Alworth vs. N.Y. Jets Dec. 6, 1964	750		(50 yds.) at L.A. Rams Nov. 20, 1988
81t	_	Rivers to Sproles vs. Balt. Sept. 20, 2009	61t	_	Caraun Reid at Indianapolis Sept. 25, 2016
011		Fouts to Joiner vs. Houston Oct. 17, 1976	58t	_	· · · · · · · · · · · · · · · · · · ·
		,	53t	_	
		FIELD GOALS	53	_	Henry Rolling at. L.A. Raiders Oct. 6, 1991
57	_	Nate Kaeding at Tampa Bay Dec. 21, 2008			
55	_	N. Kaeding vs. Kansas City Nov. 29, 2009			BLOCKED PUNT RETURNS
54	_	Josh Lambo vs. Pittsburgh Oct. 12, 2015	35t	_	Bob Zeman at Boston Oct. 7, 1961
		Nate Kaeding at Baltimore Oct. 1, 2006	21t	_	
		John Carney at Kansas City Sept. 17, 2000	19	_	Pete Lazetich vs. Denver Sept. 24, 1972
		John Carney vs. Buffalo Sept. 6, 1998	5	_	, , , , , , , , , , , , , , , , , , , ,
53		John Carney vs. Seattle Nov. 10, 1991 Nick Novak vs. Denver Nov. 27, 2011	4 3	_	Wayne Davis at Denver Nov. 17, 1985 Steve Heiden at Carolina Dec. 17, 2000
23	_	Nate Kaeding at Atlanta Oct. 17, 2004	os Os	_	
		Steve Christie at Buffalo Dec. 15, 2002	0s 0t	_	Jacob Hester at Kansas City Oct. 25, 2009
		John Carney vs. Seattle Sept. 1, 1996	Οt		Darryll Lewis vs. Indianapolis Sept. 26, 1999
		John Carney at N.Y. Jets Nov. 24, 1991	0	_	Corey Lynch at Oakland Sept. 10, 2012
		(2) others with 53-yard field goals each			, -,··-··,
					BLOCKED FIELD GOAL RETURNS
		PUNTS	72t	_	Leslie Duncan vs. Denver Nov. 23, 1967
82	_	Paul Maguire vs. Dallas Nov. 19, 1961	35	_	
73	_	Dennis Partee at Denver Oct. 17, 1971	28	_	
72	_	Mike Scifres at Buffalo Sept. 21, 2014	27	_	Kenny Graham at Kansas City Nov. 15, 1964
71	_	Mike Scifres vs. Oakland Nov. 10, 2011	25	_	Jeff Staggs vs. Houston, Oct. 25, 1970
		Mike Scifres at Baltimore Oct. 1, 2006 Mike Scifres vs. Oakland Dec. 4, 2005			MISSED FIELD GOAL RETURNS
		Maury Buford at Denver Sept. 12, 1982	109t	_	Antonio Cromartie at Minnesota, Nov. 4, 2007
		John Hadl at Denver Nov. 8, 1964	1031	_	(NFL Record)
70	_	Mike Scifres vs. Baltimore Nov. 25, 2007			(III E Necord)
68	_	Mike Scifres at Minnesota Sept. 27, 2015			
		INTERCEPTION RETURNS			
103t		Vencie Glenn vs. Denver Nov. 29, 1987			
102t		Donald Frank at L.A. Raiders Oct. 31, 1993			
100t		Leslie Duncan vs. Kansas City Oct. 15, 1967			
99t	_	Shaun Gayle at N.Y. Giants Dec. 23, 1995			
		Stanley Richard at Denver Sept. 4, 1994 Gill Byrd at Kansas City Oct. 4, 1984			
83t		Willie Clark at Oakland Sept. 22, 1996			
80t		Quentin Jammer vs. Denver Oct. 15, 2012			
001		Coy Bacon at Denver Nov. 11, 1973			
77t	_	Woodrow Lowe vs. Pittsburgh Nov. 18, 1979			
		-			
_		KICKOFF RETURNS			
105t		Richard Goodman at Oakland Jan. 1, 2012			
103t	-	Darren Sproles at Denver Sept. 14, 2008			
00+		Keith Lincoln vs. N.Y. Titans Sept. 16, 1962 Micheal Spurlock vs. Oakland Dec. 30, 2012			
99t 98t	_	Andre Coleman vs. San Francisco Jan. 29, 1995			
JUL	_	Gary Anderson at Denver, Nov. 17, 1985			
95t	_	Nate Lewis vs. New Orleans, Nov. 17, 1991			
94t	_	Jamie Holland vs. Kansas City Dec. 18, 1988			
93t	_	Ronney Jenkins at Oakland Nov. 18, 2001			

93t

Ronney Jenkins at Oakland Nov. 18, 2001 R. Jenkins vs. New Orleans Sept. 10, 2000 Anthony Miller at L.A. Rams, Nov. 20, 1988

OPPONENT 10 LONGEST

				OP	PONENT TO LONGEST
90t 89t 81 77 74t 71t 69t 68 66t 65t		RUNS FROM SCRIMMAGE Colin Kaepernick (at San Francisco) Dec. 20, 2014 Kenny King (at Oakland) Oct. 12, 1980 Billy Sims (Detroit) Sept. 30, 1984 Napoleon Kaufman (at Oak.) Sept. 22, 1996 Jack Spikes (at Dallas Texans) Sept. 10, 1961 Corey Dillon (at Cincinnati) Nov. 2, 1997 Herman Heard (at K.C.) Oct. 14, 1984 Henry Bell (at Denver) Oct. 16, 1960 Zack Crockett (Indianapolis) Dec. 31, 1995 James Starks (at Green Bay) Oct. 18, 2015	37t 29t 16 15 14 9 5t 2t 0s		BLOCKED PUNT RETURNS Frank Warren (New Orleans) Nov. 17, 1991 Adam Hayward (at Tampa Bay) Nov. 11, 2012 Randy McClanahan (at Oakland) Sept. 18, 1977 Walt Landers (Green Bay) Sept. 24, 1978 Glen Cadrez (Kansas City) Oct. 13, 2002 Tyrone Braxton (Denver) Oct. 2, 1988 Hiram Eugene (at Oakland) Oct. 10, 2010 Jerry Robinson (L.A. Raiders) Nov. 20, 1986 Nick Schommer (Tennessee) Oct. 31, 2010 Rock Cartwright (at Oakland) Oct. 10, 2010
99t 98t 96t 93t 90t 89t 87t	- - - - -	PASS COMPLETIONS Green to Boerigter (at K.C.) Dec. 22, 2002 Lee to Dewveall (at Houston) Nov. 25, 1962 Montana to Rice (San Fran.) Nov. 27, 1988 Morton to Watson (at Denver) Sept. 27, 1981 DeBerg to Birden (at K.C.) Nov. 18. 1990 Davidson to Dorsey (Oakland) Dec. 2, 1962 O'Donnell to Stone (at Pit.) Sept. 1, 1991 Namath to Maynard (N.Y. Jets) Nov. 24, 1968 Tripacko to Frazier (at Denver) Nov. 12, 1961 Campbell to Kelly (Washington) Jan. 3, 2010 (4) other completions of 84t yards	66 65t 60 54t 42t 28 17		BLOCKED FIELD GOAL RETURNS Tommy Casanova (at Cincinnati) Sept. 22, 1974 Matt Ware (at Philadelphia) Oct. 23, 2005 Louis Wright (at Denver) Nov. 17, 1985 Doug Evans (at Carolina) Dec. 17, 2000 Ray McElroy (Indianapolis) Oct. 26, 1997 John Barmlett (Denver) Nov. 27, 1966 Charlie West (Minnesota) Dec. 5, 1971 Mike Statton (Buffalo) Oct. 1, 1967 Fletcher Smith (Kansas City) Oct. 15, 1967 FIELD GOALS Dan Miller (Baltimore Colts) Dec. 26, 1982
102t 99t 96t 91t 90t 87t 83t		INTERCEPTION RETURNS Louis Breeden (Cincinnati) Nov. 8, 1981 Janoris Jenkins (St. Louis) Nov. 23, 2014 Kevin Ross (Kansas City) Sept. 6, 1992 Ray Griffin (at Cincinnati) Nov. 11, 1979 Chad Greenway (at Minnesota) Sept. 27, 2015 Fred Williamson (at Oakland) Sept. 30, 1962 Leroy Butler (at Green Bay) Sept. 15, 1996 Deion Sanders (San Fran.) Dec. 11, 1994 Mark McMillian (Kansas City) Dec. 14, 1997 Leonard Johnson (at Tampa Bay) Nov. 11, 2012	58 55 54	_	Jan Miller (Baltimore Colts) Dec. 26, 1982 Jason Elam (Denver) Nov. 7, 1999 Gary Anderson (at Pittsburgh) Nov. 25, 1984 Neil Rackers (at Cincinnati) Sept. 8, 2002 Jason Elam (Denver) (3x) Last: Dec. 1, 2002 Rian Lindell (Seattle) Dec. 30, 2001 Sebastian Janikowski (Oakland) Oct. 29, 2000 Kevin Butler (Chicago) Nov. 14, 1993 John Kasay (at Seattle) Nov. 10, 1991 Norm Johnson (at Seattle) Oct. 6, 1986 Raul Allegre at (Indianapolis) Nov. 4, 1984
68 65t 64t 63t 63 62 59t 55t 54t 52		FUMBLE RETURNS A.J. Duhe (Miami) Oct. 15, 1978 Tony Carter (Denver) Oct. 15, 2012 Tyvon Branch (at Oakland) Oct. 10, 2010 Joey Browner (at Minnesota) Sept. 2, 1984 Rob Ninkovich (New England) Oct. 24, 2010 Carlton Gray (at Seattle) Oct. 27, 1996 George Atkinson (at Oakland) Nov. 25, 1973 Robert Lyles (at Houston) Dec. 6, 1987 Mike Montgomery (Dallas) Nov. 5, 1972 Ray Abruzzese (New York Jets) Dec. 4, 1965	81 79 77 75 74 73 72		Dustin Colquitt (at Kansas City) Dec. 2, 2007 Drew Butler (at Pittsburgh) Dec. 9, 2012 Greg Montgomery (Houston) Sept. 19, 1993 Kevin Huber (Cincinnati) Dec. 1, 2013 Bob Grupp (at Kansas City) Nov. 4, 1979 Shane Lechler (Oakland) Sept. 28, 2003 Ryan Plackemeier (at Seattle) Dec. 24, 2006 Chris Gardocki (Indianapolis) Oct. 26, 1997 Bob Scarpitto (at Denver) Oct. 22, 1967 Jerrel Wilson (Kansas City) Sept. 29, 1963
104t 103t 101t 99t 98t 97t		KICKOFF RETURNS Ira Mathews (at Oakland) Oct. 25, 1979 Percy Harvin (vs. Minnesota) Sept. 11, 2011 Leon Washington (at Seattle) Sept. 26, 2010 Brian Mitchell (at Washington) Dec. 6, 1998 Leon Washington (at Seattle) Sept. 26, 2010 Byron Hanspard (Atlanta) Dec. 7, 1997 Will Blackwell (Pittsburgh) Dec. 24, 2000 Cassius Vaughn (at Denver) Jan. 2, 2011 Tim Brown at (L.A. Raiders) Sept. 4, 1988 Dante Hall (at Kansas City) Nov. 28, 2004			
94t 92t 86t 82t 82 81 80t 79t 78		PUNT RETURNS Dexter McCluster (at K.C.) Sept. 13, 2010 Rick Upchurch (at Denver) Oct. 3, 1976 Tamarick Vanover (at K.C.) Oct. 9, 1995 George Atkinson (at Oakland) Oct. 13, 1968 Ray Buchanan (at Indianapolis) Nov. 3, 1996 Dennis Northcutt (Cleveland) Nov. 5, 2006 Phillip Buchanon (Oakland) Dec. 28, 2003 Lemar Parrish (Cincinnati) Dec. 6, 1970 Roger Bird (at Oakland) Oct.29, 1967 Rick Upchurch (at Denver) Sept. 17, 1978			

OPPONENT TOP PERFORMANCES

		•	<i>-</i>		LINI TOT TERTORIMANOL	.0	
		TEAM RUSHING YARDS (250+)		IN	DIVIDUAL RUSHING ATTEMPTS (35+)		INDIVIDUAL PASSING YARDS (400+)
378	_	at Minnesota Nov. 4, 2007	36	_	Walter Payton (at Chicago) Oct. 25, 1981	462	 Gus Frerotte (at Denver) Nov. 19, 2000
355	_	at San Francisco Dec. 20, 2014	35	_	Eric Dickerson (at Indianapolis) Nov. 8, 1987	457	 Neil Lomax (St. Louis) Sept. 20, 1987
			22		ETIC DICKETSOTT (at ITICIariapolis) Nov. 6, 1967		
328	_	at Denver Nov. 28, 1975				453	 Marc Bulger (at St. Louis) Nov. 10, 2002
294	_	Kansas City Dec. 18, 1966		T	EAM PASSING YARDS-GROSS (400+)	450	Donovan McNabb (Phi.) Nov. 15, 2009
277	_	at Seattle Nov. 22, 1987	465	_	at St. Louis Oct. 1, 2000	449	 Matt Hasselbeck (Seattle) Dec. 29, 2002
		Houston Sept. 23, 1962	462	_	at Denver Nov. 19, 2000	444	 Tommy Kramer (Minnesota) Oct. 11, 1981
275	_	Cleveland Sept. 29, 1985	457	_	St. Louis Sept. 20, 1987	440	 Carson Palmer (at Cincinnati) Nov. 12, 2006
273	_	at Detroit Oct. 22, 1978	453	_	at St. Louis Nov. 10, 2002	428	 Michael Vick (at Philadelphia) Sept. 15, 2013
266	_	at Houston Sept. 18, 1960	450	_	vs. Philadelphia Nov. 15, 2009	424	 Jeff Hostetler (at L.A. Raiders) Oct. 31, 1993
262	_	Kansas City Oct. 27, 1974	449	_	Seattle Dec. 29, 2002	423	 Tom Brady (at New England) Sept. 18, 2011
256	_	New England Oct. 16, 1977	444	_	Minnesota Oct. 11, 1981	417	 Carson Palmer (at Oakland) Jan. 1, 2012
255	_	at Pittsburgh Oct. 31, 1976	440	_	at Cincinnati Nov. 12, 2006	416	 Ken Anderson (Cincinnati) Dec. 20, 1982
251	_	Oakland Dec. 5, 2010	428	_	at Philadelphia Sept. 15, 2013	411	 Bill Kenney (Kansas City) Dec. 11, 1983
231		New York Jets Sept. 4, 1983	424	_	at Los Angeles Raiders Oct. 31, 1993	404	 Peyton Manning (Indianapolis) Sept. 26, 1999
					-		
		at Houston Sept. 28, 1975	423	_	at New England Sept. 18, 2011	402	 Peyton Manning (at Ind.) Jan. 13, 2008
			417	_	at Oakland Jan. 1, 2012		
		TEAM RUSHING ATTEMPTS (50+)	416	_	Cincinnati Dec. 20, 1982		INDIVIDUAL PASSING ATTEMPTS (50+)
61	_	at Chicago Oct. 25, 1981	411	_	Kansas City Dec. 11, 1983	61	Neil Lomax (St. Louis) Sept. 20, 1987
60	_	at Denver Nov. 30, 1975	404	_	Indianapolis Sept. 26, 1999	58	 Billy Volek (Tennessee) Oct. 3, 2004
59	_	at Oakland Sept. 18, 1977	402	_	at Indianapolis Jan. 13, 2008		Gus Frerotte (at Denver) Nov. 19, 2000
						F 7	
56	_	at Seattle Sept. 18, 1983	400	_	at Oakland Sept. 22, 1996	57	Brian Sipe (at Cleveland) Sept. 7, 1981
		at Houston Sept. 28, 1975				56	 Peyton Manning (Indianapolis) Nov. 11, 2007
55	_	at Denver Oct. 17, 1971			TEAM PASS COMPLETIONS (35+)		Ken Anderson (Cincinnati) Dec. 20, 1982
54	_	at Seattle Nov. 22, 1987	40	_	Cincinnati Dec. 20, 1982	55	Donovan McNabb (Phi.) Nov. 15, 2009
53	_	Kansas City Nov. 12, 1978	39	_	Tennessee Oct. 3, 2004		Joe Montana (Kansas City) Oct. 9, 1994
52	_	Oakland Dec. 5, 2010	37	_	Kansas City Oct. 9, 1994		George Blanda (Houston) Nov. 13, 1960
32						г.	
		at Pittsburgh Oct. 31, 1976	36	_	at Denver Sept. 14, 2008	54	Donovan McNabb (at Phi.), Oct. 23, 2005
51	_	Denver Nov. 27, 2011			Tampa Bay Dec. 12, 2004		Byron Leftwich (Jacksonville), Oct. 10, 2004
		New York Jets Sept. 4, 1983			Jacksonville Oct. 10, 2004		Tom Brady (at New England), Oct. 14, 2001
		New England Oct. 16, 1977			Seattle Dec. 29, 2002		Peyton Manning (Ind.) Sept. 26, 1999
		Oakland Oct. 5, 1975			at St. Louis Nov. 10, 2002		Neil O'Donnell (at Pittsburgh) Jan. 15, 1995
		Guillaria Get. 3, 1373			New England Sept. 29, 2002	53	Trent Green (Kansas City) Jan. 2, 2005
		TOTAL NET VARRE (FOO.)				22	
		TOTAL NET YARDS (500+)			at Denver Nov. 19, 2000		Matt Hasselbeck (Seattle) Dec. 29, 2002
614	_	at St. Louis Oct. 1, 2000 (163 R & 451 P)			at Denver Sept. 4, 1994		Tom Brady (New England) Sept. 29, 2002
591	_	Seattle Dec. 29, 2002 (163 R & 428 P)	35	_	Philadelphia Nov. 15, 2009	51	 Andy Dalton (at Cincinnati) Jan. 5, 2014
553	_	at Oakland Sept. 22, 1996 (182 R & 371 P)			at Philadelphia Oct. 23, 2005		Joe Flacco (Baltimore) Nov. 25, 2012
545	_	Cincinnati Nov. 12, 2006 (128 R & 417 P)			at Oakland Oct. 20, 2002		Scott Brunner (at N.Y. Giants) Oct. 2, 1983
537	_	Kansas City Dec. 11. 1983 (131 R & 406 P)			at Januaria Jen 20, 2002		Joe Namath (New York Jets) Sept. 28, 1969
					TEAM PASSING ATTEMPTS (50+)	50	
536	_	at Denver Nov. 19, 2000 (93 R & 443 P)				50	Blake Bortles (Jacksonville) Sept. 18, 2016
528	_	at Minnesota Nov. 4, 2007 (378 R & 150 P)	61	_	St. Louis Sept. 20, 1987		Jay Cutler (at Denver) Sept. 14, 2008
526	_	Minnesota Oct. 11, 1981 (93 R & 444 P)	58	_	Tennessee Oct. 3, 2004		Brian Griese (Tampa Bay) Dec. 12, 2004
524	_	at St. Louis Nov. 10, 2002 (71 R & 453 P)			at Denver Nov. 19, 2000		John Elway (at Denver) Nov. 17, 1985
522	_	Denver Nov. 29, 1987 (175 R & 347 P)	57	_	at Oakland Sept. 22, 1996		-
520	_	at Oakland Jan. 1, 2012 (103 R & 417 P)			at Cleveland Sept. 7, 1981		NDIVIDUAL RECEIVING YARDS (170 YARDS+)
			E 6		• •		
512	_	at Seattle Oct. 6, 1986 (218 R & 294 P)	56	_	Philadelphia Nov. 15, 2009	309	- Stephone Paige (at Kansas City) Dec. 22, 1985
511	_	at Philadelphia Sept. 15, 2013 (89 R & 422 P)			Indianapolis Nov. 11, 2007	260	 Chad Johnson (at Cincinnati) Nov. 12, 2006
510	_	N.Y. Titans Nov. 24, 1968 (142 R & 368 P)			Cincinnati Dec. 20, 1982	214	 Charley Hennigan (at Houston) Dec. 3, 1961
506	_	at Kansas City Oct. 14, 1984 (146 R & 360 P)	55	_	Kansas City Oct. 9, 1994	197	 Carlos Carson (Kansas City) Oct. 25, 1987
505	_	at Denver Sept. 7, 1962 (121 R & 384 P)			Houston Sept. 24, 1961	196	 Marvin Harrison (Indianapolis) Sept. 26, 1999
504	_	at New England Sept. 18, 2011 (94 R & 410 P)			Houston Nov. 13, 1960	193	 DeSean Jackson (at Philadelphia) Sept. 15, 2013
503	_	at Denver Jan. 3, 2016 (210 R & 293 P)	54	_	at Philadelphia Oct. 23, 2005		Larry Brunson (at Kansas City) Nov. 10, 1974
500	_	at Washington Nov. 3, 2013 (209 R & 291 P)	J-T		•	107	
200	_	מנ אימטווווקנטוו ואטע. א, בטבא (בטא ת מ באבר)			Jacksonville Oct. 10, 2004	187	
		upungua pugungan sa ta sa A			at New England Oct. 14, 2001	178	- Eddie Brown (Cincinnati) Sept. 16, 1990
	ll.	NDIVIDUAL RUSHING YARDS (145+)			Indianapolis Sept. 26, 1999		Steve Watson (at Denver) Sept. 27, 1981
296	_	Adrian Peterson (at Minnesota) Nov. 4, 2007			at Kansas City Nov. 24, 1996	176	 Brian Brennan (at Cleveland) Dec. 21, 1986
183	_	Hoyle Granger (Houston) Dec. 4, 1966			Kansas City Sept. 29, 1996	174	 T.Y. Hilton (at Indianapolis) Sept. 25, 2016
181	_	Priest Holmes (Kansas City) Nov. 4, 2001			at Pittsburgh Jan. 15, 1995		Art Monk (Washington) Sept. 21, 1986
178	_	Terrell Davis (Denver) Nov. 30, 1997	53		Kansas City Jan. 2, 2005	173	 Derrick Alexander (Kansas City) Nov. 22, 1998
			رر	_		1/3	
176	-	Terrell Davis (at Denver) Nov. 19, 1995			Seattle Dec. 29, 2002	177	Todd Christensen (L.A. Raiders) Nov. 20, 1986
169	_	Eric Dickerson (Indianapolis) Oct. 23, 1988	_		New England Sept. 29, 2002	172	Pierre Garcon (at Washington) Nov. 3, 2013
		Curt Warner (Seattle) Sept. 15, 1985	51	_	at Cincinnati Jan. 5, 2014	171	 Terrell Owens (San Francisco) Nov. 17, 2002
165	_	Rashard Mendenhall (at Pit.) Oct. 4, 2009			Baltimore Nov. 25, 2012		Jerry Rice (San Francisco) Nov. 27, 1988
162	_	Priest Holmes (Kansas City) Nov. 30, 2003			at New York Giants Oct. 2, 1983		Lionel Taylor (Denver) Dec. 10, 1960
161	_	Mike Garrett (Kansas City) Dec. 18, 1966			New York Jets Sept. 28, 1969	170	Eric Moulds (at Buffalo) Oct. 15, 2000 (OT)
		Clinton Portis (Denver) Dec. 1, 2002	EO		· · · · · · · · · · · · · · · · · · ·	1/0	2.1.c Modias (at Barraio) Oct. 13, 2000 (OT)
159	-		50	_	Jacksonville Sept. 18, 2016		
158	_	Frank Gore (at San Francisco) Dec. 20, 2014			at Denver Sept. 14, 2008		
157	_	Michael Bush (Oakland) Nov. 10, 2011			Tampa Bay Dec. 12, 2004		
151	_	Colin Kaepernick (at San Francisco) Dec. 20, 2014			at Buffalo Oct. 15, 2000 (OT)		
146	_	Willie Parker (at Pittsburgh) Jan. 11, 2009			at Denver Nov. 17, 1985		
		Woody Green (Kansas City) Oct. 27, 1974			at Denver Sept. 7, 1962		
		July Green manual city, Oct. 21, 1314			at 2011(c) 30pt. 7, 1302		

INDIVIDUAL TOUCHDOWNS-TOTAL (4+)

Harvey Williams (Oakland) Nov. 16, 1997 Daryl Turner (Seattle) Sept. 22, 1985 Marcus Allen (at L.A. Raiders) Sept. 24, 1984 Frank Jackson (Kansas City) Dec. 13, 1964

INDIVIDUAL RUSHING TOUCHDOWNS (3+)

3

5

3

Darrel Young (at Washington) Nov. 3, 2013 Adrian Peterson (at Minnesota) Nov. 4, 2007 Tatum Bell (Denver) Dec. 31, 2005 Bam Morris (Kansas City) Nov. 22, 1998 Gaston Green (at Denver) Sept. 22, 1991 Marcus Allen (at L.A. Raiders) Oct. 28, 1985 Marcus Allen (at L.A. Raiders) Sept. 24, 1984 Booker Russell (at Oakland) Oct. 25, 1979 Chuck Foreman (at Minnesota) Nov. 23, 1975 Charlie Evans (at N.Y. Giants) Nov. 7, 1971 George Blanda (at Houston) Sept. 18, 1960

INDIVIDUAL TOUCHDOWN PASSES (4+)

- 6 Steve Young (San Francisco) Jan. 29, 1995
 - Gus Frerotte (at Denver) Nov. 19, 2000 Elvis Grbac (at Kansas City) Sept. 17, 2000 Dave Kreig (Seattle) Sept 15, 1985 Marc Wilson (L.A. Raiders) Oct. 12, 1984
 - Derek Carr (at Oakland) Oct. 12, 2014 Peyton Manning (Denver) Nov. 10, 2013 Drew Brees (at New Orleans) Oct. 7, 2012 Aaron Rodgers (Green Bay) Nov. 6, 2011 Carson Palmer (at Cincinnati) Dec. 26, 2010 Jay Cutler (at Denver) Sept. 14, 2008 Brett Favre (Green Bay) Dec. 14, 2003 Jon Kitna (Cincinnati) Nov. 23, 2003 Daunte Culpepper (Minnesota) Nov. 9, 2003 Marc Bulger (at St. Louis) Nov. 10, 2002 Rich Gannon (at Oakland) Nov. 18, 2001 Kurt Warner (at St. Louis) Oct. 1, 2000 Jeff George (at Minnesota) Nov. 28, 1999 Rich Gannon (at Oakland) Nov. 14, 1999 John Elway (Denver) Nov. 29, 1998 John Elway (at Denver) Dec. 21, 1997 Drew Bledsoe (at New England) Aug. 31, 1997 34 Drew Bledsoe (New England) Dec. 1, 1996 John Elway (at Denver) Oct. 6, 1996 Dave Kreig (Seattle) Dec. 14, 1986 Mark Malone (at Pittsburgh) Nov. 24, 1984 Bill Kenney (Kansas City) Dec. 11, 1983 Tommy Kramer (Minnesota) Oct. 11, 1981 Craig Morton (at Denver) Sept. 27, 1981 Jim Zorn (at Seattle) Nov. 27, 1977 Joe Namath (New York Jets) Dec. 24, 1967 Daryle Lamonica (Oakland) Dec. 3, 1967 Len Dawson (Kansas City) Dec. 13, 1964 George Blanda (at Houston) Dec. 3, 1961

INDIVIDUAL TOUCHDOWN RECEPTIONS (3+)

- Jerry Rice (San Francisco) Jan. 29, 1995 Darryl Turner (Seattle) Sept. 22, 1985 Frank Jackson (Kansas City) Dec. 13, 1964
 - Emanuel Sanders (at Denver) Oct. 23, 2014 Demaryius Thomas (Denver) Nov. 10, 2013 Margues Colston (at New Orleans) Oct. 7, 2012 40:20 — Plaxico Burress (at New York Jets) Oct. 23, 2011 Chad Johnson (Cincinnati) Nov. 23, 2003 Shannon Sharpe (Denver) Nov. 16, 2003 Isaac Bruce (at St. Louis) Nov. 10, 2002 Jerry Rice (at Oakland) Nov. 18, 2001 Sylvester Morris (at K.C.) Sept. 17, 2000 Shannon Sharpe (at Denver) Oct. 6, 1996 John Stallworth (at Pit.) Nov. 24, 1984 Steve Largent (Seattle) Oct. 29, 1984 Todd Christensen (L.A. Raiders) Dec. 1, 1983 Gene Washington (at S.F.) Sept. 17, 1972 Don Maynard (N.Y. Jets) Dec. 24, 1967 Art Powell (at L.A. Raiders) Dec. 8, 1963 Charley Hennigan (at Houston) Dec. 3, 1961

TEAM SACKS (7+)

- 10 at Los Angeles Rams Oct. 4, 1970 Green Bay Sept. 24, 1978
 - at Washington Sept. 16, 1973 Kansas City Dec. 8, 1968
 - at Kansas City Dec. 28, 2014 at St. Louis Oct. 17, 2010 Kansas City Dec. 14, 1997 Carolina Sept. 14, 1997 at L.A. Raiders Oct. 18, 1987 at Oakland Raiders Oct. 12, 1980 Buffalo Nov. 20, 1960

INDIVIDUAL SACKS (4+)

4.5 Hugh Douglas (Philadelphia) Oct. 18, 1998 Justin Houston (at Kansas City) Dec. 28, 2014 Kamerion Wimbley (Oakland) Nov. 10, 2011 Derrick Thomas (at K.C.) Nov. 8. 1992 Al Baker (at Detroit) Oct. 22, 1978 Wilbur Young (Kansas City) Oct. 19, 1975 Ron Carpenter (Cincinnati) Sept. 30, 1973 Lionel Aldrige (Green Bay) Oct. 12, 1970

INDIVIDUAL INTERCEPTIONS (3+)

- Kwamie Lassiter (at Arizona) Dec. 27, 1998 Joe Lavender (at Washington) Dec. 7, 1980 Vernon Perry (Houston) Dec. 29, 1979 Willie Buchanon (Green Bay) Sept. 24, 1978 Bobby Ply (at Dallas) Dec. 16, 1962
 - Darryl Williams (at Seattle) Sept. 21, 1997 Lloyd Burruss (at Kansas City) Oct. 19, 1986 Kenny Easley (Seattle) Oct. 29, 1984 Marc Murphy (Washington) Oct. 31, 1983 Steve Foley (at Denver) Sept. 27, 1981 Joe Lavender (at Washington) Dec. 7, 1980 David Grayson (Oakland) Oct. 26, 1969 David Grayson (at Oakland), Oct. 29, 1967 Ron Hall (Boston) Sept. 20, 1964 Carl Charon (at Buffalo) Oct. 13, 1962

TOTAL FIRST DOWNS (30+)

at Denver Sept. 14, 2008 Seattle Dec. 29, 2002 at Denver Nov. 19, 2000 at Seattle Nov. 22, 1987 Cincinnati Nov. 23, 2003 at Pittsburgh Oct. 4, 2009 at Cincinnati Sept. 22, 1985 Denver Nov. 29, 1987

33

32

31

at Indianapolis Dec. 26, 2004 at New England Oct. 14, 2001 at Denver Sept. 4, 1994 Seattle Sept. 15, 1985

TIME OF POSSESSION (40:00)

- 48:50 at Chicago Oct. 25, 1981 (OT) 44:11 at Denver Nov. 16, 2003
- 41:52 at Dallas Oct. 26, 1980
- 41:48 L.A. Raiders Nov. 21, 1993 41:35 at Seattle Nov. 22, 1987
- 41:19 Denver Nov. 29, 1987
- at Pittsburgh Oct. 4, 2009 40:03 at Washington Nov. 3, 2013
- 40:02 Kansas City Nov. 12, 1978 (OT)