DENVER BRONCOS

2016 WEEKLY PRESS RELEASE

Patrick Smyth, *Vice President of Public Relations* • patrick.smyth@broncos.nfl.net Erich Schubert, *Senior Manager of Media Relations* • erich.schubert@broncos.nfl.net Seth Medvin, *Media Relations Coordinator* • seth.medvin@broncos.nfl.net



3 World Championships • 8 Super Bowls • 10 AFC Title Games • 15 AFC West Titles • 22 Playoff Berths • 28 Winning Seasons









Denver Broncos (3-0) at Tampa Bay Buccaneers (1-2)

Sunday, Oct. 2, 2016 • 4:05 p.m. EDT Raymond James Stadium (65,618) • Tampa, Fla.

BROADCAST INFORMATION

TELEVISION: CBS (KCNC-TV)

Spero Dedes (play-by-play) Solomon Wilcots (color analyst)

NATIONAL RADIO: WestwoodOne

John Sadak (play-by-play) Jason Taylor (color analyst)

ENGLISH RADIO: KOA (850 AM/94.1 FM)

KUA (850 AM/94.1 FN The Fox (103.5 FM) Dave Logan (play-by-play) Ed McCaffrey (color analyst) Andy Lindahl (sideline)

SPANISH RADIO: KNRV (1150 AM)

Javier Olivas (play-by-play) Carlos Valdez (color analyst)

BRONCOS 2016 SCHEDULE

PR	PRESEASON							
Wk	. Day	Date	Opponent	Site	Result	Rec.		
1	Thu.	Aug. 11	at Chicago	Soldier Field	W, 22-0	1-0		
2	Sat.	Aug. 20	SAN FRANCISCO	Sports Authority Field at Mile High	L, 31-24	1-1		
3	Sat.	Aug. 27	LOS ANGELES	Sports Authority Field at Mile High	W, 17-9	2-1		
4	Thu.	Sept. 1	at Arizona	University of Phoenix Stadium	L, 38-17	2-2		
RE	GULAR	SEASON						
Wk	. Day	Date	Opponent	Site	Time/Result	TV/Rec.		
1	Thu.	Sept. 8	CAROLINA	Sports Authority Field at Mile High	W, 21-20	1-0		
2	Sun.	Sept. 18	INDIANAPOLIS	Sports Authority Field at Mile High	W, 34-20	2-0		
3	Sun.	Sept. 25	at Cincinnati	Paul Brown Stadium	W, 29-17	3-0		
4	Sun.	Oct. 2	at Tampa Bay	Raymond James Stadium	4:05 p.m. EDT	CBS		
5	Sun.	Oct. 9	ATLANTA	Sports Authority Field at Mile High	2:05 p.m. MDT	FOX*		
6	Thu.	Oct. 13	at San Diego	Qualcomm Stadium	5:25 p.m. PDT C	BS/NFLN#		
7	Mon	Oct. 24	HOUSTON	Sports Authority Field at Mile High	6:30 p.m. MDT	ESPN		
8	Sun.	Oct. 30	SAN DIEGO	Sports Authority Field at Mile High	2:05 p.m. MDT	CBS*		
9	Sun.	Nov. 6	at Oakland	Oakland-Alameda County Coliseum	5:30 p.m. PST	NBC*		
10	Sun.	Nov. 13	at New Orleans	Mercedes-Benz Superdome	12 p.m. CST	CBS*		
11	BYE							
12	Sun.	Nov. 27	KANSAS CITY	Sports Authority Field at Mile High	2:25 p.m. MST	CBS*		
13	Sun.	Dec. 4	at Jacksonville	EverBank Field	1 p.m. EST	CBS*		
14	Sun.	Dec. 11	at Tennessee	Nissan Stadium	12 p.m. CST	CBS*		
15	Sun.	Dec. 18	NEW ENGLAND	Sports Authority Field at Mile High	2:25 p.m. MST	CBS*		
16	Sun.	Dec. 25	at Kansas City	Arrowhead Stadium	7:30 p.m. CST	NBC*		
17	Sun.	Jan. 1	OAKLAND	Sports Authority Field at Mile High	2:25 p.m. MST	CBS*		
*	All Sun	day games	from Weeks 5-17	are eligible to be moved to a d	ifferent time as p	art of the		
NFL	's flex	scheduling	format. # - Game	will also be streamed live on	Twitter.			

DENVER BRONCOS QUICK HITS

The Broncos are 3-0 for the second consecutive year and the 14th time in franchise history. *See Page 5*

Denver has won eight consecutive games (incl. playoffs) dating to last season to represent the longest current winning streak in the NFL. *See Page 5*

The Broncos have won an NFL-best 25 consecutive games when winning the turnover battle. See Page 5

Inducted in 2015 as the 28th member of the team's Ring of Fame, Owner **Pat Bowlen** has guided Denver to the best win percentage (.616) in the NFL and the third-best win percentage in American pro sports during his tenure (1984-pres.). *See Page 6*

Since Executive Vice President of Football Operations/GM **John Elway** was hired in 2011, the Broncos rank second in the league in total wins (67) and are tied for the most playoff berths (5), division titles (5), Super Bowl appearances (2) and World Championships (1) during that span. **See Page 9**

During **Elway's** five seasons as an executive, he has signed or extended the contracts of 14 players who have combined for 24 Pro Bowl selections with the Broncos. *See Page 9*

Head Coach **Gary Kubiak** has led Denver to win streaks of three or more games with three different quarterbacks in the last two seasons, joining Mike Ditka and John Robinson (both from 1985-86) as the last three head coaches to accomplish that feat. *See Page 11*

Broncos **QB Trevor Siemian** last week became the first player in NFL history with 300 passing yards, four passing touchdowns and zero interceptions in his first career road start. *See Page 13*

Siemian, who has led game-winning drives in the fourth quarter in two of his three starts this season, leads the NFL with a 146.9 passer rating in the final quarter—41.1 points higher than the NFL's next-highest rated passer. *See Page 13*

Broncos **WR Demaryius Thomas** and **WR Emmanuel Sanders** have each topped 100 receiving yards in the same game six times since 2014 to lead all NFL receiving duos during that span. *See Page 14*

Denver **OLB Von Miller**, who ranks fifth in franchise history with 65 career sacks, is one of just two Broncos to post at least five sacks in each of his first six NFL seasons. *See Page 16*

Broncos **OLB Shane Ray** totaled a career-high three sacks in Denver's Week 3 win against Cincinnati to become the third-youngest player in team history with a three-sack game and the first NFL player since John Henderson (Jac., 2002) to post a three-sack game in his first career start. *See Page 17*

2016 AFC WEST STANDINGS

Team Denver	•••	L O									Streak Won 3
Kansas City	2	1	0	69	49	2-0	0-1	2-1	0-0	1-0	Won 1
Oakland	2	1	0	80	79	0-1	2-0	1-0	1-1	0-0	Won 1
San Diego	1	2	0	87	73	1-0	0-2	1-2	0-0	0-1	Lost 1





2016 TEAM / INDIVIDUAL COMPARISONS

BRONCOS/BUCCANEERS 2016 TEAM COMPARISON

-
BRONCOS BUCCANEERS
Record 3-0 1-2
Turnover Margin (NFL Rank) 0 (T-14th)6 (T-30th
OFFENSE
Net Yards Per Game (NFL Rank) 354.0 (T-21st)383.0 (9th
Yards Per Play (NFL Rank) 5.8 (9th) 5.3 (24th
Points Per Game (NFL Rank) 28.0 (4th) 23.3 (16th
Possession Average
Net Rushing Yards Per Game 111.3 (14th) 86.0 (T-23rd
Net Passing Yards Per Game 242.7 (20th) 297.0 (25th
Had Intercepted/Yards
Sacks Allowed/Yards
Fumbles/Lost
Third Down Pct. (NFL Rank) 48.5% (5th) 42.1% (14th
Red Zone TD Pct. (NFL Rank) 44.4% (T-25th)66.7% (T-7th
Giveaways5
DEFENSE
Net Yards Per Game (NFL Rank) 306.0 (7th) 370.0 (19th
Yards Per Play (NFL Rank) 4.6 (4th) 5.9 (22nd
Points Per Game (NFL Rank) 19.0 (T-8th) 33.7 (32nd
Net Rushing Yards Per Game 127.7 (27th) 98.0 (T-14th
Net Passing Yards Per Game 178.3 (4th) 272.0 (20th
Intercepted By/Yards
Sacks For/Yards
Opponent Fumbles/Lost
Third Down Pct. (NFL Rank) 48.8% (30th)37.5% (T-11th
Red Zone TD Pct. (NFL Rank) 66.7% (T-24th)54.6% (T-15th
Takeaways
SPECIAL TEAMS
Punts-Average Yards (Gross)
Punts-Average Yards (Net)
Punt Returns-Average Per
Punt Returns-Average Per Allowed 4.0 8.5
Kickoff Returns-Average Per 27.7 15.4
Kickoff Returns-Average Per Allowed 19.2 26.8
Field Goals Made/Attempted 5/6 1/3
PENALTIES PENALTIES
Penalties Against/Yards 17/117 20/16
Opposite Against Various 10/17/

BRONCOS/BUCCANEERS 2016 INDIVIDUAL COMPARISON					
BRONCOS	BUCCANEERS				
PASSING Y	'ARDS				
Siemian	Winston				
RUSHING Y	/ARDS				
C. Anderson203					
Booker62					
Siemian	Rodgers				
RECEIVING	YARDS				
Thomas					
Sanders	Humphries 201				
Green74	Sims105				
POINTS SO	ORED				
McManus22	Evans18				
C. Anderson 18	Brate				
Sanders	Sims12				
<u>Intercep</u>	TIONS				
Harris Jr1	Alexander1				
Talib					
Parks1					
SACK	S				
Miller5.0	Five players 1.0				
Ray 3.0					
Ware 2.0					
DEFENCINE TACKLES (D	DECC DOV TOTAL C)				
DEFENSIVE TACKLES (P Marshall19	•				
Davis					
Ward	David				
Stewart	Hargreaves12				
Miller12	McDonald11				
KICKOFF RETURNS (AVG.)					
Latimer 3 (27.7)	Shorts 1 (19.0)				
, ,	Humphries 1 (12.0)				
PUNT RETURNS (AVG.)					
Norwood 5 (12.6)	Humphries 7 (9.9)				
FIELD GOALS					
McManus 5/6 (.833)	Aguayo1/3 (.333)				
	3				
PUNTS (GROSS/NET AVG.)					
Dixon 10 (46.8/41.3)	Anger 15 (48.0/43.9)				

Opponent Penalties Against/Yards..... 25/248...... 18/173



BRONCOS-BUCCANEERS SERIES BREAKDOWN / ALL-TIME RESULTS / CONNECTIONS

BRONCOS/BUCCANEERS SERIES BREAKDOWN (REGULAR SEASON)

Series Meetings: Broncos Record:

Broncos Record: 6-2-0 (Home: 4-1 / Away: 2-1) **First Game:** at Den. 48, T.B. 13 (11/7/76) **Last Game:** at Den. 31, T.B. 23 (12/2/12)

Current Streak: Won 3

Longest Den. Win Streak: 8 (10/16/83 - 11/1/98)
Longest T.B. Win Streak: 2, 2x, last (11/9/75 - 9/12/76)
Last Den. Home Win: at Den. 31, T.B. 23 (12/2/12)
T.B. 17, at Den. 10 (12/26/93)
Last Den. Road Win: Den. 16, at T.B. 13 (10/3/04)
Last Den. Road Loss: at T.B. 13, Den. 10 (9/26/99)

Den. Shutouts: None **T.B. Shutouts:** None

 Most Den. Points:
 48 (11/7/76): at Den. 48, T.B. 13

 Most T.B. Points:
 23 (2x, las 12/2/12): at Den. 31, T.B. 23

Total Den. Points: 182
Total T.B. Points: 122
Average Den. Points: 22.8
Average T.B. Points: 15.3

Largest Den. Win: 35 (11/7/76): at Den. 48, T.B. 13
Largest T.B. Win: 7 (12/26/96): T.B. 17, at Den. 10
Most Pts., Both Teams: 61 (11/7/76): at Den. 48, T.B. 13
Fewest Pts., Both Teams: 23 (9/26/99): at T.B. 13, Den. 10

BRONCOS/BUCCANEERS ALL-TIME RESULTS

Season (Date)	W/L	Result	Site
1976 (11/7)	W	@Denver 48, Tampa Bay 13	Mile High Stadium
1981 (11/15)	W	Denver 24, @Tampa Bay 7	Tampa Stadium
1993 (12/26)	L	Tampa Bay 17, @Denver 10	Mile High Stadium
1996 (9/15)	W	@Denver 27, Tampa Bay 23	Mile High Stadium
1999 (9/26)	L	@Tampa Bay 13, Denver 10	Raymond James Stadium
2004 (10/3)	W	Denver 16, @Tampa Bay 13	Raymond James Stadium
2008 (10/5)	W	@Denver 16, Tampa Bay 13	Sports Authority Field at Mile High
2012 (12/2)	W	@Denver 31, Tampa Bay 23	Sports Authority Field at Mile High

BRONCOS/BUCCANEERS CONNECTIONS

CROSSING PATHS (COLLEGE)

Denver CB Chris Harris Jr. and Buccaneers S Bradley McDougald were Kansas teammates during the 2009 season... RB C.J. Anderson and Buccaneers P Bryan Anger were Cal teammates for the 2011 season... Broncos DE Jared Crick was Nebraska teammates with Tampa Bay LB Lavonte David during the 2010 season and played five games together during their senior season (2011)... Denver OLB Von Miller was at Texas A&M with Buccaneers Head Strength and Conditioning Coach Dave Kennedy (2008-10)... Broncos WR Bennie Fowler played three season (2010-12) at Michigan State with Tampa Bay DE William Gholston... Denver G Max Garcia was Florida teammates with Buccaneers CB Vernon Hargreaves for two seasons (2013-14)... Denver CB Lorenzo Doss was Tulane teammates with Buccaneers QB Ryan Griffin for one season (2012)... Broncos QB Austin Davis was Southern Miss teammates with Tampa Bay **T Demar Dotson**, who played in seven games during his senior year (2008) after spending the 2006-08 seasons playing basketball... Broncos C James Ferentz redshirted at Iowa during Tampa Bay TE Brandon Myers' senior campaign (2008)... Broncos Offensive Line Coach James Cregg worked

with Tampa Bay **TE Luke Stocker** at Tennessee during the 2009 season... Denver **Defensive Backs Coach Joe Woods** was a Graduate Assistant for Eastern Michigan in 1993 while Buccaneers **Offensive Coordinator Todd Monken** served as the Offensive Coordinator and Quarterbacks coach.

CROSSING PATHS (PRO)

Broncos T Russell Okung was Seattle teammates with Tampa Bay DE Clinton McDonald for three seasons (2011-13)... Broncos S Darian Stewart was Baltimore teammates with Tampa Bay LB Daryl Smith for the 2014 season... Broncos OLB Dekoda Watson played in ten games at Jacksonville with Tampa Bay P Bryan Anger during the 2014 season... Broncos Special Teams Coordinator Joe DeCamillis coached Tampa Bay S Chris Conte at Chicago for two seasons (2013-14)... DeCamillis (2009-10), Broncos Linebackers Coach Reggie Herring (2008-10) and Defensive Coordinator Wade Phillips (2008-10) coached with Tampa Bay Defensive Backs Coach Brett Maxie at Dallas... DeCamillis, Herring and Phillips coached Buccaneers Assistant Special Teams Coach Carlos Polk as a player at Dallas during the 2008 season... Denver Quarterbacks/ Passing Game Coordinator Greg Knapp coached Buccaneers TE Brandon Mvers during the 2012 season as the Offensive Coordinator at Oakland... Broncos Defensive Backs Coach Joe Woods coached Tampa Bay CB Josh Robinson for two seasons (2012-13)... DeCamillis (2007-08), along with Broncos Strength and Conditioning Coaches Luke Richesson (2007). Mike Eubanks (2009-11) and Anthony Lomando (2009-11) were on the same Jacksonville staff with Tampa Bay Head Coach Dirk Koetter (2007-11), Special Teams Coordinator Nate Kaczor (2008-11), Defensive Coordinator Mike Smith (2007) and Assistant Defensive Line Coach Paul Spicer (20011)... Herring and Tampa Bay Secondary Coach Jon Hoke were members of the 2002 Texans staff.

FORMER BUCCANEERS ON THE BRONCOS

Broncos **CB Aqib Talib** was selected as the 20th overall pick in the 2008 NFL Draft by Tampa Bay, where he spent four seasons (2008-11)... Broncos **ILB Dekoda Watson** was drafted in the seventh round in the 2010 NFL Draft by Tampa Bay and played there during the 2010-13 seasons... Denver **Defensive Line Coach Bill Kollar** served as the a Defensive and Special Teams Assistant during the 1984 season for the Buccaneers... Broncos **Defensive Backs Coach Joe Woods** held the same title at Tampa Bay during the 2004-05 seasons.

FORMER BRONCOS ON THE BUCCANEERS

Tampa Bay **DE Robert Ayers** was selected 18th overall in the 2009 NFL Draft by the Broncos and played five seasons (2009-13).

HOMETOWN CONNECTIONS

Broncos **RB Davontae Booker** (Grant Union High School) and Tampa Bay **LB Devante Bond** (Foothill High School) played within the Twin Rivers Unified School District district in Sacramento, Calif... Buccaneers **WR Vincent Jackson** holds five receiving records at the University of Northern Colorado (2003-04) and hails from Colorado Springs... Tampa Bay **Tight Ends Coach Jon Embree** spent 17 years (1983-86, 1991, 1993-02) at the University of Colorado as a player and as a coach, including two seasons (2011-12) as the Buffaloes' head coach... **Embree** spent one season (1992) coaching at Douglas County High School in Castle Rock, Colo... Tampa Bay **Offensive Quality Control Coach Ben Steele** played at Fort Lewis College in Durango, Colo. (1997-98) and at Mesa State in Grand Junction, Colo. (1999-00)... **Steele** worked two years with the University of Colorado as an operations and recruiting assistant (2009) and graduate assistant (2010), as well as spending a year at Mesa State as an offensive assistant coach (2008).



WHAT TO WATCH FOR / NFL WEEK 4 SCHEDULE / NFL STANDINGS

WHAT TO WATCH FOR vs. BUCCANEERS

TEAM (3-0 start; .616 win pct. under Pat Bowlen)

- * Needs a win against Tampa Bay to start the season 4-0 for the second consecutive year and the eighth time in team history.
- * Needs a win against the Buccaneers to pass the Los Angeles Lakers (.616 win pct.) for the second-highest win percentage among American pro sports franchises during the Pat Bowlen era (1984-pres.).

RB C.J. ANDERSON (1,810 career rushing yards)

* - Needs 36 rushing yards against the Bucs to pass Ronnie Hillman (1,845) into 13th place on the team's all-time rushing list.

QB TREVOR SIEMIAN (3-0 to start career)

* - Needs a win against Tampa Bay to become the first quarterback drafted by the team to win his four starts with the team.

WR DEMARYIUS THOMAS (6,859 career rec. yards; 33 career 100-yard rec. games)

- * Needs 14 receiving yards against Tampa Bay to pass Lionel Taylor (6,872) into third place on the team's all-time receiving yards list.
- * Needs 100 receiving yards against the Buccaneers to tie Calvin Johnson (34) for the most 100-yard receiving games in the NFL since 2011.

NFL SCHEDULE - REGULAR SEASON WEEK 4

Thursday, Sept. 29

Sunday, Oct. 2

Indianapolis at Jacksonville	9:30a (EST)
Tennessee at Texans	12:00p (CST)
Detroit at Chicago	12:00p (CST)
Cleveland at Washington	1:00p (EST)
Seattle at N.Y. Jets	1:00p (EST)
Buffalo at New England	1:00p (EST)
Carolina at Atlanta	1:00p (EST)
Oakland at Baltimore	1:00p (EST)
Denver at Tampa Bay	4:05p (EST)
Los Angeles at Arizona	4:25p (PST)
New Orleans at San Diego	4:25p (PST)
Dallas at San Francisco	4:25p (PST)
Kansas City at Pittsburgh	8:30p (EST)

Monday, Oct. 3

20	16	NFL	SIAI	NDING	1 5

				20101	NLL	OIA	טווועוו	ıo			
AFC Ea	st										
Team	W	L	Т	Pct	PF	PA	Home	Road	Div	AFC	NFC
N.E.	3	0	0	1.000	81	45	2-0	1-0	1-0	2-0	1-(
NYJ	1	2	0	.333	62	78	0-1	1-1	1-0	1-2	0-0
Mia.	1	2	0	.333	64	67	1-0	0-2	0-1	1-1	0-
Buff.	1	2	0	.333	71	68	1-1	0-1	0-1	0-1	1-(
AFC No	rth										
Team	W	L	Т	Pct	PF	PA	Home	Road	Div	AFC	NFO
Bal.	3	0	0	1.000	57	44	1-0	2-0	1-0	3-0	0-0
Pit.	2	1	0	.667	65	66	1-0	1-1	1-0	1-0	1-
Cin.	1	2	0	.333	56	75	0-1	1-1	0-1	1-2	0-0
Cle.	0	3	0	.000	54	84	0-1	0-2	0-1	0-2	0-
AFC So	uth										
Team	W	L	Т	Pct	PF	PA	Home	Road	Div	AFC	NFO
Hou.	2	1	0	.667	42	53	2-0	0-1	0-0	1-1	1-(
Ten.	1	2	0	.333	42	57	0-2	1-0	0-0	0-1	1-1
Ind.	1	2	0	.333	81	95	1-1	0-1	0-0	1-1	0-
Jac.	0	3	0	.000	54	84	0-2	0-1	0-0	0-2	0-
AFC W	est										
Team	W	L	Т	Pct	PF	PA	Home	Road	Div	AFC	NF
Den.	3	0	0	1.000	84	57	2-0	1-0	0-0	2-0	1-0
K.C.	2	1	0	.667	69	49	2-0	0-1	1-0	2-1	0-0
Oak.	2	1	0	.667	80	79	0-1	2-0	0-0	1-0	1-1
S.D.	1	2	0	.333	87	73	1-0	0-2	0-1	1-2	0-0
NFC Ea	st										
Team	W	L	Т	Pct	PF	PA	Home	Road	Div	NFC	AF
Phi.	3	0	0	1.000	92	27	2-0	1-0	0-0	1-0	2-(
NYG	2	1	0	.667	63	61	1-1	1-0	1-1	2-1	0-0
Dal.	2	1	0	.667	77	60	1-1	1-0	1-1	2-1	0-0
Was.	1	2	0	.333	68	92	0-2	1-0	1-1	1-1	0-
NFC No	orth										
Team	W	L	Т	Pct	PF	PA	Home	Road	Div	NFC	AF(
Min.	3	0	0	1.000	64	40	1-0	2-0	1-0	2-0	1-(
G.B.	2	1	0	.667	75	67	1-0	1-1	1-1	1-1	1-(
Det.	1	2	0	.333	81	85	0-1	1-1	0-1	0-1	1-1
Chi.	0	3	0	.000	45	83	0-1	0-2	0-0	0-2	0-
NFC Sc	outh										
Team	W	L	Т	Pct	PF	PA	Home	Road	Div	NFC	AF(
Atl.	2	1	0	.667	104	91	0-1	2-0	1-1	1-1	1-(
T.B.	1	2	0	.333	70	101	0-1	1-1	1-0		0-0
Car.	1	2	0	.333	76	70	1-1	0-1	0-0	1-1	0-
N.O.	0	3	0	.000	79	96	0-2	0-1	0-1	0-2	0-
NFC W		-	-		-	-					-
Team	W	L	Т	Pct	PF	PA	Home	Road	Div	NFC	AFO
L.A.	2	1	0	.667	46	63	1-0		1-1		
Sea.	2	1	0	.667	52	37	2-0	0-1	1-1		
C E	-	0	٥	222	72	02	10	0.0	4 4	10	0 (

S.F.

Ari.

.333

.333

73 83

79

63

0-1

0-2 1-1 1-2 0-0

0-0 1-0

1-0

1-1



TEAM NOTES

BRONCOS PERFECT THROUGH THREE GAMES

The Broncos are 3-0 for the second consecutive year and the 14th time in franchise history.

BRONCOS SEASONS STARTING 3-0 OR BETTER

<u>Year</u>	Started	Finished	<u>Postseason</u>
1970	3-0	5-8-1	N/A
1977	3-0	12-2	Super Bowl (2-1)
1986	6-0	11-5	Super Bowl (2-1)
1989	3-0	11-5	Super Bowl (2-1)
1996	3-0	13-3	Playoffs (0-1)
1997	6-0	12-4	S.B. Champion (4-0)
1998	13-0	14-2	S.B. Champion (3-0)
2002	3-0	9-7	N/A
2003	4-0	10-6	Playoffs (0-1)
2008	3-0	8-8	N/A
2009	6-0	8-8	N/A
2013	6-0	13-3	Super Bowl (2-1)
2015	7-0	12-4	S.B. Champion (3-0)
2016	3-0	TBD	TBD

UNDEFEATED TEAMS, NFL, 2016

Team	Division	Record	Score Dif.	This Week
Denver	AFC West	3-0	+27 (84-57)	at T.B.
New England	AFC East	3-0	+36 (81-45)	vs. Buf.
Baltimore	AFC North	3-0	+13 (57-44)	vs. Oak.
Philadelphia	NFC East	3-0	+65 (92-27)	Bye
Minnesota	NFC North	3-0	+24 (64-40)	vs. NYG

BRONCOS RIDING 8-GAME WIN STREAK

The Broncos have won eight consecutive games (incl. playoffs) dating to last season to represent the longest current winning streak in the NFL.

LONGEST ACTIVE NFL WIN STREAKS (incl. postseason)

Team	No.
1. Denver	8
2. Philadelphia	4
3. Baltimore	3
Minnesota	3
New England	3

BRONCOS OWN 25-GAME WIN STREAK WHEN WINNING TURNOVER BATTLE

Denver has won an NFL-best 25 consecutive games when winning the turnover battle.

MOST CONSECUTIVE WINS WHEN WINNING TURNOVER BATTLE (active streaks)

<u>Team</u>	Consecutive Wins
1. Denver	25
2. N.Y. Jets	19
3. New England	15
4. Houston	11
5. Kansas City	8
Pittshurah	8

BRONCOS LOOKING FOR ANOTHER SUPER SEASON

The Denver Broncos played in their eighth Super Bowl in franchise history when they beat the Carolina Panthers 24-10 on Feb. 7 at Levi's Stadium.

Denver's eight Super Bowl appearances are tied for the most in NFL history.

MOST SUPER BOWL APPEARANCES, NFL HISTORY

	Team	No.
1.	Denver	8
	Dallas	8
	New England	8
	Pittsburgh	8
5.	San Francisco	6

DENVER BRONCOS SUPER BOWL SEASONS

Season	Coach	Opponent	Result
1977	Red Miller	Dallas	L, 27-10
1986	Dan Reeves	N.Y. Giants	L, 39-20
1987	Dan Reeves	Washington	L, 42-10
1989	Dan Reeves	San Francisco	L, 55-10
1997	Mike Shanahan	Green Bay	W, 31-24
1998	Mike Shanahan	Atlanta	W, 34-19
2013	John Fox	Seattle	L, 43-8
2015	Gary Kubiak	Carolina	W, 24-10

AFC WEST CHAMPIONS

The Broncos in 2015 clinched their 15th all-time AFC West Division title.

Denver has now won five straight division titles to tie Oakland (1972-76) for the most consecutive AFC West crowns in history and tie for the fifth most consecutive division titles in NFL history.

MOST AFC WEST DIVISION TITLES

	Team	No.
1.	. Denver	15
2.	. Oakland	12
3.	. San Diego	10
4.	. Kansas City	6
5.	. Seattle	2

DENVER BRONCOS' AFC WEST TITLE SEASONS

Year	W	L	T	Coach	Postseason (Rec.)
1977	12	2	0	Red Miller	Super Bowl (2-1)
1978	10	6	0	Red Miller	Playoffs (0-1)
1984	13	3	0	Dan Reeves	Playoffs (0-1)
1986	11	5	0	Dan Reeves	Super Bowl (2-1)
1987	10	4	1	Dan Reeves	Super Bowl (2-1)
1989	11	5	0	Dan Reeves	Super Bowl (2-1)
1991	12	4	0	Dan Reeves	AFC Champ. (1-1)
1996	13	3	0	Mike Shanahan	Playoffs (0-1)
1998	14	2	0	Mike Shanahan	S.B. Champs (3-0)
2005	13	3	0	Mike Shanahan	AFC Champ. (1-1)
2011	8	8	0	John Fox	Playoffs (1-1)
2012	13	3	0	John Fox	Playoffs (0-1)
2013	13	3	0	John Fox	Super Bowl (2-1)
2014	12	4	0	John Fox	Playoffs (0-1)
2015	12	4	0	Gary Kubiak	S.B. Champs (3-0)

MOST CONSECUTIVE AFC WEST TITLES

Team	No.	Years
1. Denver	5	2011-15
Oakland	5	1972-76
San Diego	4	2006-09
4. Oakland	3	2000-02
San Diego	3	1979-81
San Diego	3	1963-65



TEAM NOTES / OWNER PAT BOWLEN

AFC WEST CHAMPIONS, cont.

MOST CONSECUTIVE DIVISION TITLES, NFL HISTORY No. Division **Years** Team 1. New England AFC East 2009-15 7 NFC West 1973-79 L.A. Rams Pittsburgh AFC Central 1974-79 6 NFC Central 1973-78 6 Minnesota Denver **AFC West** 2011-15 5* Indianapolis 5 AFC South 2003-07 New England AFC East 2003-07 5 5 5 Dallas NFC East 1992-96 NFC West 1986-90 San Francisco 5 NFC Central 1984-88 Chicago 1972-76 Oakland AFC West *active streak

BRONCOS DOMINANT IN RECENT DIVISIONAL PLAY

During the last five seasons, the Broncos have compiled a 25-6 (.806) overall record in divisional play to represent the highest win percentage against their own division in the NFL during that span.

BEST RECORDS AGAINST DIVISIONAL OPPONENTS, NFL, 2011-PRES. (Reg. Season + Postseason)

Team	W	L	Ť	Pct.
1. Denver	25	6	0	.806
New England	24	7	0	.774
3. Green Bay	23	8	1	.734
4. Indianapolis	22	8	0	.733
Baltimore	20	11	0	.645

DENVER'S DIVISIONAL ROAD WIN STREAK

The Broncos have won 15 consecutive divisional road games—spanning five seasons (2011-pres.)—to represent the longest streak in NFL history.

MOST CONSECUTIVE DIVISIONAL ROAD WINS, NFL HISTORY

	Team	No.	Years	Head Coach(es)
1.	Denver	15	2011-pres.	John Fox/Gary Kubiak
2.	San Francisco	12	1987-90	Bill Walsh/George Seifert
3.	Carolina	10	2004-07	John Fox
	Chicago	10	1983-86	Mike Ditka
	Cleveland	10	1964-66	Blanton Collier
	Cleveland	10	1950-52	Paul Brown

PAT BOWLEN A RING OF FAMER

Broncos Owner Pat Bowlen was officially enshrined as the 28th member of the Ring of Fame in 2015.

Mr. Bowlen's indelible contributions to the Broncos, the community and the NFL have established him as one of the greatest contributors in professional football history.

PAT BOWLEN'S ALL-TIME RANKINGS AMONG PRO FOOTBALL PRIMARY OWNERS/CHAIRPERSONS

	,	=	
Category	No.	All-Time Rk.	Since '84
Regular-Season Wins	316	8th	1st
Overall Wins	337	6th	1st
Winning Seasons	20	T-7th	1st
Playoff Appearances	18	T-2nd	1st
Playoff Wins	21	T-3rd	2nd
Conference Championship Berths	9	T-4th	2nd
Super Bowl Appearances	7	T-1st	T-1st
Super Bowl Wins	3	T-4th	T-3rd

BRONCOS A WINNER UNDER BOWLEN

During Owner Pat Bowlen's tenure (1984-pres.), the Broncos have posted the best regular-season win percentage (.616) in the NFL and the third-best win percentage by any team in American professional sports.

FIGURES THROUGH SEPT. 26. 2016

TOP WIN PERCENTAGES BY PROFESSIONAL SPORTS TEAMS (SINCE 1984)

3
3
ô
5
3

TEAMS WITH TOP WIN PERCENTAGE IN EACH OF THE BIG FOUR PROFESSIONAL SPORTS LEAGUES (SINCE 1984)

Team	League	W	L	T	Pct.
San Antonio Spurs	NBA	1,631	945	-	.633
Denver Broncos	NFL	316	197	1	.616
Detroit Red Wings	NHL	1,314	813	203	.571
New York Yankees	MLB	2,960	2,307	-	.562

PAT BOWLEN HAS SEVEN SUPER BOWL APPEARANCES

Broncos Owner Pat Bowlen is tied for first among pro football owners with seven Super Bowl appearances.

Mr. Bowlen's teams have won three Super Bowls to tie for the fourth most under a single owner in pro football history.

MOST SUPER BOWL APPEARANCES BY A TEAM OWNER, PROFESSIONAL FOOTBALL HISTORY

	Owner	Team	No.
1.	Pat Bowlen	Denver	7
	Robert Kraft	New England	7
3.	Edward DeBartolo Jr.	San Francisco	5
	Clint Murchison Jr.	Dallas	5
	Joe Robbie	Miami	5

MOST SUPER BOWL WINS BY A TEAM OWNER, PROFESSIONAL FOOTBALL HISTORY

	Owner	Team	No.
1.	Edward DeBartolo Jr.	San Francisco	5
2.	Robert Kraft	New England	4
	Art Rooney	Pittsburgh	4
4.	Pat Bowlen	Denver	3
	Al Davis	Oakland	3
	Jerry Jones	Dallas	3
	Jack Kent Cooke	Washington	3

PAT BOWLEN'S 18 PLAYOFF APPEARANCES TIE FOR SECOND MOST AMONG PRO FOOTBALL OWNERS

The Broncos have made 18 of their 22 playoff appearances during Owner Pat Bowlen's 33-year tenure (1984-pres.).

Only the late Bud Adams, in his 54 years with the Oilers/Titans franchise, has experienced more playoff appearances (21) among professional football owners.

MOST PLAYOFF APPEARANCES BY AN OWNER

Owner	Years	No.
1. Bud Adams, Hou./Ten.	1960-2013 (54)	21
2. Pat Bowlen, Den.	1984-pres. (33)	18
Art Modell, Cle./Bal.	1961-2003 (43)	18
4. Ralph Wilson, Buf.	1960-2013 (54)	17
Al Davis, Oak.	1972-2011 (40)	17
Clint Murchison Jr., Dal.	1960-83 (24)	17



OWNER PAT BOWLEN

PAT BOWLEN IN 33rd YEAR WITH BRONCOS

Denver Broncos Owner Pat Bowlen, who is in his 33rd year with the franchise in 2016, has received significant consideration for enshrinement into the Pro Football Hall of Fame in the contributor category.

Mr. Bowlen's outstanding contributions to the Broncos, the community and the NFL have established him as one of the greatest and most influential contributors in professional football history.

TEAM SUCCESS

Former NFL Commissioner Paul Tagliabue (2/2/16): "Pat might have been the only owner who had a major role in every one of those four areas (when NFL was transformed in the late 80s and early 90s: television revenue, labor peace, stadium construction & international growth). I worked with over 100 owners. I would put Pat in the top five."

Dallas Cowhoys Owner Jerry Jones (8/3/14): "Pat once told me: 'My full-time job is for this franchise at the league level.' No one in ownership spent more time on league matters than Pat Bowlen... When you talk about the league and you talk about contribution during these critical years and how we have evolved from where we were in television and how we were in stadium, what we were in all of it, Pat Bowlen spent that kind of time. I do distinguish an owner that did change the course. Pat changed the course."

Former NBC Sports Chairman Dick Ebersol (2/3/16): "They should drive (Pat) immediately to the Hall of Fame. It was on his watch that the economic indicator of the NFL, which has always been positive, went into super orbit."

ESPN's John Clayton (8/3/14): "I think it's inevitable (Pat) gets in (to the Pro Football Hall of Fame). He's what you want for an owner. He has his priorities taken care of. He's always made his franchise the best possible. He never scrimped on money. He never scrimped on resources. He always created a classy organization. So he's a winner on that front. His involvement in league issues is another big factor."

TEAM SUCCESS

- * Pat Bowlen is the first owner in professional football history to achieve 300 overall wins in his first 30 years.
- * In Pat Bowlen's 33 years as owner of the Broncos, the team has more Super Bowl appearances (7) than losing seasons (5), including three World Championships.
- * No team in NFL history has appeared in more Super Bowls (7) under a single owner than the Broncos have under Pat Bowlen. He is one of only seven owners in NFL history to preside over a team that has three or more Super Bowl wins.
- * The Broncos' 20 winning seasons and 18 playoff berths since 1984 are the most under a single owner in the NFL during that span. The Broncos have an NFL-low five losing seasons under Mr. Bowlen (never in consecutive years).
- * During Pat Bowlen's ownership, the Broncos have the most regular-season wins (316) in the NFL as well as the highest overall winning percentage (.614, 337-212-1), which ranks third in all of professional sports (trailing only the NBA's San Antonio Spurs and Los Angeles Lakers).
- * Pat Bowlen has helped Denver become the only NFL franchise to win at least 90 games in each of the last three decades (the Broncos are well on pace to win 90 games in the 2010s, needing only to finish out the decade with a 28-36 or better record to achieve that mark).
- * Under Pat Bowlen, the Broncos were the only AFC team to appear in three Super Bowls in the 1980s. They were also the only team from the conference to win a Super Bowl in the 1990s, capturing back-to-back World Championships in 1997-98 while setting an NFL record for most overall wins (33-6, .846) in a two-year period.

PAT BOWLEN OWNERSHIP PROFILE, cont.

NFL IMPACT

- * Mr. Bowlen served on nine National Football League committees during his ownership of the Broncos:
 - NFL Management Council Executive Committee (co-chair)
 - NFL Broadcasting Committee (chairman)
 - NFL Compensation Committee
 - NFL Network Committee
 - Pro Football Hall of Fame Committee
 - NFL Business Ventures Committee
 - **NFL Finance Committee**
 - Los Angeles Working Group Committee
 - NFL Workplace Diversity Committee
- * In his role as Chair of the NFL Broadcast Committee, Mr. Bowlen led the negotiations of the NFL's \$18 billion TV contract in 1998, the most lucrative single-sport contract in history.
- * In 1993, Mr. Bowlen gave an ultimatum to the networks that procured a bidding war, bringing FOX (NFC) and NBC (AFC) on as league broadcast partners and nearly doubling the television revenue from those streams.

Dallas Cowboys Owner Jerry Jones (2/3/16): "It was a watershed day. It changed NFL history and the game's relationship with TV."

- * Mr. Bowlen also was a key influencer in the 2006 launch of NBC's Sunday Night Football, which has become the most-watched TV program in the country.
- Former NBC Sports Chairman Dick Ebersol (9/7/14): "As chairman of the TV committee, Pat Bowlen had more to do with how we watch football in America right now than anybody else in the league. He was the single major force in getting Sunday Night Football. It never would have happened without him."
- * In 1993, Mr. Bowlen fought to establish the introduction of the "franchise tag" in the Collective Bargaining Agreement, helping teams secure the rights to their key players.
- Former NFL Commissioner Paul Tagliabue (1/28/14): "The franchise player tag, it was Pat who said, 'Call it the Elway Rule, call it whatever you want, but we're not letting our best player go out on the market.' It doesn't make sense from the fans' standpoint. That's what builds fan bases is continuity with the great players. That's what we as the league called the franchise tag in the beginning, the Elway Rule."
- * In his position as co-chair of the NFL Management Council Executive Committee, Mr. Bowlen played a key role in the six-year extension of the Collective Bargaining Agreement in 2006 and again was part of the new CBA discussions for the 10-year extension in 2011 that ensured labor peace for the next decade.
- Former NFL Commissioner Paul Tagliabue (1/28/14): "When we had tough issues, I'd tell (players union boss) Gene Upshaw, 'Go talk to Pat Bowlen.' And he'd say, 'Why Bowlen?' And I'd say: 'Because he's realistic. If he says it, you can take it to the bank that it's something we as a league are willing to stand by."
- * Mr. Bowlen played an important role in the formation of NFL Network in 2003 and worked to increase its distribution among cable providers and its overall growth.



OWNER PAT BOWLEN

PAT BOWLEN OWNERSHIP PROFILE, cont.

INTERNATIONAL GROWTH

* - The Broncos have played eight international games in six different countries under Mr. Bowlen's ownership (7 American Bowl, 1 regular season in London), marking the third-most such games in league history.

Former Broncos GM John Beake (8/3/14): "I remember when they first started the American Bowl, Pat would raise his hand. We went to (seven). He loved that. He loved taking the team over and expanding the game globally."

STADIUM EXPANSION / FAN EXPERIENCE

- * Pat Bowlen opened Sports Authority Field at Mile High in 2001, beginning a three-year period in which eight new stadiums opened around the NFL.
- * With a continued emphasis of improving the fan experience, he commissioned \$30 million worth of upgrades to Sports Authority Field at Mile High during the 2013 offseason that included increasing the size of the scoreboard by three times and improving the audio/visual elements, connectivity, suites and concourses.

FRANCHISE STABILITY / POPULARITY

* - During Mr. Bowlen's 33 years of ownership, the Broncos have sold out every regular-season and postseason contest (NFL-high 277 sellouts) as part of the club's 46-year, 381-game sellout streak that is the longest in NFL history in one city.

Patriots Chairman and CEO Robert Kraft (7/23/14): "Over the 30 years he's built an environment up there that I think everyone in the NFL would like to copy."

- * Mr. Bowlen's 33 years of ownership are the 13th-most in pro football history among single owners. He is the second-longest tenured owner in the NFL at this time.
- * Pat Bowlen helped put the Rocky Mountain Region on the professional sports map with the sustained success of the Broncos. In addition to the team's local popularity, a 2014 Harris Poll identified the Broncos as "America's Team."

PAT BOWLEN REACHES 300 WINS

Broncos Owner Pat Bowlen earned his 300th win in Week 10 against San Diego in 2013 to become the first owner in professional football history to reach 300 wins in 30 years.

Mr. Bowlen also was the second-fastest owner to 300 wins in terms of games.

FEWEST YEARS TO REACH 300 OVERALL WINS BY AN OWNER, PROFESSIONAL FOOTBALL HISTORY

<u>Owner</u>	<u>Years</u>
1. Pat Bowlen, Den.	30
2. Al Davis, Oak.	31
3. Lamar Hunt, K.C.	38
4. Art Modell, Cle./Bal.	39
5. Ralph Wilson, Buf.	40

BOWLEN ERA MARKED BY ACHIEVEMENT

Introduced as the majority owner of the Denver Broncos on March 23, 1984, Pat Bowlen has positioned the Broncos among the league's top franchises during the last three decades.

REGULAR-SEASON WINS, NFL, 1984-PRES.

Team	No.
1. Denver	316
2. New England	311
3. San Francisco	309
4. Pittsburgh	303
5. Green Bay	295

OVERALL WINS, NFL, 1984-PRES.

	Team	No.
1.	New England	339
2.	Denver	337
3.	San Francisco	333
4.	Pittsburgh	323
5.	Green Bay	314

DIVISION TITLES, NFL, 1984-PRES.

	Team	No.
1.	New England	16
2.	Denver	13
	Pittsburgh	13
	San Francisco	13
5.	Green Bay	11
	Indianapolis	11

SEASONS WITH A .500 OR BETTER RECORD, NFL, 1984-PRES.

	Team	No.
1.	Denver	27
2.	New England	25
	Green Bay	25
4.	Pittsburgh	24
5.	Miami	23

CONFERENCE CHAMP. GAMES, NFL, 1984-PRES.

Team	No.
1. New England	12
2. San Francisco	11
3. Denver	9
Pittsburgh	9

SUPER BOWL APPEARANCES, NFL, 1984-PRES.

Team	No.
1. Denver	7
New England	7
3. N.Y. Giants	5
San Francisco	5
5. Buffalo	4
Pittsburgh	4

SUPER BOWL WINS, NFL, 1984-PRES.

Team	No.
1. San Francisco	4
New England	4
3. Denver	3
Dallas	3
N.Y. Giants	3



JOHN ELWAY / GARY KUBIAK

ELWAY HAS BRONCOS BACK TO WINNING WAYS

Since John Elway was hired in 2011 (and coming off a 4-12 record in 2010), the Broncos have posted the second-most regular-season wins (59) in the NFL.

MOST REGULAR-SEASON WINS, NFL, 2011-PRES.

	Team	W	L	T	Playoff App.
1.	New England	64	19	0	5
2.	Denver	61	22	0	5
3.	Green Bay	58	24	1	5
4.	Seattle	55	28	0	4
5.	Cincinnati	53	29	1	5

MOST OVERALL WINS, NFL, 2011-PRES.

	Team	W	<u> L </u>	<u> </u>	S.B. App.
1.	New England	72	23	0	2
2.	Denver	67	26	0	2
3.	Seattle	62	31	0	2
4.	Green Bay	61	29	1	0
5.	San Francisco	55	35	1	1

BRONCOS NFL RANKS UNDER JOHN ELWAY (2011-PRES.)

Statistic	No.	Rk.
Reg. Season Wins	61	2nd
Playoff Wins	6	T-3rd
Overall Wins	67	2nd
Playoff Berths	5	T-1st
Division Titles	5	T-1st
Super Bowl Appearances	2	T-1st
Super Bowl Wins	1	T-1st

ELWAY HAS AN EYE FOR TALENT

During John Elway's five seasons as an executive, he has signed or extended the contracts of 14 players who have combined for 24 Pro Bowl selections with the Broncos.

Elway is the only NFL general manager during the last five years to acquire future Pro Bowl players through the draft, street free agency, unrestricted free agency and college free agency.

BRONCOS TO MAKE THE PRO BOWL AFTER BEING ACQUIRED OR HAVING CONTRACT EXTENDED BY JOHN ELWAY

Year	Player	Pro Bowls
2011	CB Champ Bailey (extension)	2
	CB Chris Harris Jr. (CFA)	2
	LB Von Miller (Draft)	4
	RB Willis McGahee (FA)	1
	TE Julius Thomas (Draft)	2
2012	QB Peyton Manning (FA)	3
	K Matt Prater (extension)	1
2013	RB C.J. Anderson (CFA)	1
	T Ryan Clady (extension)	1
	G Louis Vasquez (UFA)	1
2014	WR Emmanuel Sanders (UFA)	1
	CB Aqib Talib (UFA)	2
	S T.J. Ward (UFA)	1
	OLB DeMarcus Ware (FA)	2

KUBIAK LEADS DENVER TO SUPER BOWL TITLE IN FIRST SEASON

With Denver's win against Carolina in Super Bowl 50, Gary Kubiak became just the fourth individual in NFL history to win a World Championship in his first year as head coach of a team.

Kubiak, who became the first individual to appear in a Super Bowl as a head coach for the same team he played in a Super Bowl for, has participated in seven Super Bowls as a player, assistant coach, coordinator or head coach.

HEAD COACHES TO WIN THE SUPER BOWL IN THEIR FIRST YEAR WITH A TEAM

Year	Coach	Team	Opp. (Result)
1970	Don McCaffrey	Baltimore	vs. Dal. (W, 16-13)
1989	George Seifert	San Francisco	vs. Den. (W, 55-10)
2002	Jon Gruden	Tampa Bay	vs. Oak. (W, 48-21)
2015	Gary Kubiak	Denver	vs. Car. (W, 24-10)

GARY KUBIAK'S SUPER BOWL APPEARANCES (wins in BOLD)

SB	Team	Position
XXI	Denver	Player
XXII	Denver	Player
XXIV	Denver	Player
XXIX	San Francisco	Quarterbacks
XXXII	Denver	Offensive Coord./QBs
XXXIII	Denver	Offensive Coord./QBs
50	Denver	Head Coach

KUBIAK AMONG MOST SUCCESSFUL FIRST-YEAR COACHES

Gary Kubiak led the Broncos to 12 wins and the AFC's No. 1 seed in his initial season as head coach of the Broncos.

His 12 wins tied Red Miller (1977) for the most by a Broncos first-year head coach. Additionally, Kubiak is just the ninth NFL head coach to lead his team to a conference No. 1 seed in his first year with the club.

MOST WINS BY A BRONCOS FIRST-YEAR HEAD COACH

Head Coach	Year	No.
1. Gary Kubiak	2015	12
Red Miller	1977	12
Dan Reeves	1981	10
4. Wade Phillips	1993	9
5. John Fox	2011	8
Josh McDaniels	2009	8
Mike Shanahan	1995	8

HEAD COACHES TO EARN CONFERENCE NO. 1 SEED IN FIRST YEAR WITH A TEAM

Head Coach	Team	Year
Red Miller	Denver	1977
Ray Malavasi	L.A. Rams	1978
George Seifert	San Francisco	1989
Bill Cowher	Pittsburgh	1992
Steve Mariucci	San Francisco	1997
Bill Callahan	Oakland	2002
Wade Phillips	Dallas	2007
Jim Caldwell	Indianapolis	2009
Gary Kubiak	Denver	2015

HEAD COACH GARY KUBIAK

KUBIAK KNOWS HOW TO WIN

Gary Kubiak, who was hired as the 15th head coach in Denver Broncos history on Jan. 19, is a 23-year NFL coaching veteran and a four-time Super Bowl champion.

In his 32 years in the NFL, including his nine years as a player, Kubiak has been a part of the second-most total wins among active NFL head coaches.

ACTIVE NFL HEAD COACHES WHO HAVE BEEN A PART OF THE MOST NFL TOTAL WINS (REG. SEASON + POSTSEASON)

	Coach	Player	Assistant	Head Coach	<u>Total</u>
1.	Bill Belichick	0	195	249	444
2.	Gary Kubiak	81	151	81	313
3.	Jeff Fisher	23	92	176	291
4.	Ron Rivera	94	139	51	284
5.	Andy Reid	0	84	174	258

KUBIAK'S YEAR-BY-YEAR COACHING BREAKDOWN

Year	Position	Team/School	Rec.	Postseason
1992	Running Backs	Texas A&M University	12-0	Cotton Bowl (0-1)
1993	Running Backs	Texas A&M University	10-1	Cotton Bowl (0-1)
1994	Quarterbacks	San Francisco 49ers	13-3	World Champions (3-0)
1995	O.C./QBs	Denver Broncos	8-8	
1996	O.C./QBs	Denver Broncos	13-3	Playoffs (0-1)
1997	O.C./QBs	Denver Broncos	12-4	World Champions (4-0)
1998	O.C./QBs	Denver Broncos	14-2	World Champions (3-0)
1999	O.C./QBs	Denver Broncos	6-10	
2000	O.C./QBs	Denver Broncos	11-5	Playoffs (0-1)
2001	O.C./QBs	Denver Broncos	8-8	
2002	O.C./QBs	Denver Broncos	9-7	
2003	O.C.	Denver Broncos	10-6	Playoffs (0-1)
2004	O.C.	Denver Broncos	10-6	Playoffs (0-1)
2005	O.C.	Denver Broncos	13-3	Playoffs (1-1)
2006	Head Coach	Houston Texans	6-10	
2007	Head Coach	Houston Texans	8-8	
2008	Head Coach	Houston Texans	8-8	
2009	Head Coach	Houston Texans	9-7	
2010	Head Coach	Houston Texans	6-10	
2011	Head Coach	Houston Texans	10-6	Playoffs (1-1)
2012	Head Coach	Houston Texans	12-4	Playoffs (1-1)
2013	Head Coach	Houston Texans	2-11	
2014	O.C.	Baltimore Ravens	10-6	Playoffs (1-1)
2015	Head Coach	Denver Broncos	12-4	World Champions (3-0)
2016	Head Coach	Denver Broncos	3-0	. , ,

BREAKDOWN OF GARY KUBIAK'S RECORD COACHING FOOTBALL

Category	W	L	T	Pct.
Regular season record as an NFL head coach	76	68	0	.528
Postseason record as an NFL head coach	5	2		.714
Overall record as an NFL head coach	81	70	0	.536
Regular season record as an NFL assistant coach	137	71	0	.659
Postseason record as an NFL assistant coach	14	8		.636
Overall record as an NFL assistant coach	151	79	0	.657
Overall record as an NFL coach	232	149	0	.609
Regular season record as a collegiate assistant coad		1	0	.957
Postseason record as a collegiate assistant coach	1	2		.000
Overall record as a collegiate assistant coach	22	3	0	.880
Overall record coaching football	254	152	0	.626

BRONCOS COACHING RECORDS

Below is a look at the overall records (regular season and playoffs) for all of Denver's head coaches in the club's 57-year history.

BRONCOS ALL-TIME HEAD COACHES' OVERALL RECORDS

Head Coach	Years	W	L	T	Pct.
Frank Filchock	1960-61	7	20	1	.268
Jack Faulkner	1962-64	9	22	1	.297
Mac Speedie*	1964-66	6	19	1	.250
Ray Malavasi*	1966	4	8	0	.333
Lou Saban	1967-71	20	42	3	.331
Jerry Smith*	1971	2	3	0	.400
John Ralston	1972-76	34	33	3	.507
Red Miller	1977-80	42	25	0	.627
Dan Reeves	1981-92	117	79	1	.596
Wade Phillips	1993-94	16	17	0	.485
Mike Shanahan	1995-2008	146	91	0	.616
Josh McDaniels	2009-10	11	17	0	.393
Eric Studesville*	2010	1	3	0	.250
John Fox	2011-14	49	22	0	.690
Gary Kubiak	2015-pres.	18	4	0	.818
*Interim Head Coach					

PRO BOWL PLAYERS COACHED BY KUBIAK

Broncos Head Coach Gary Kubiak has coached 34 players who have earned a total of 61 Pro Bowl selections at 12 different positions during his coaching career.

PRO BOWL PLAYERS COACHED BY KUBIAK AS A POSITION COACH, COORDINATOR OR HEAD COACH

Player	Position	Pro Bowls	Year(s)
Duane Brown	T	2	2012-13
Dwayne Carswell	TE	1	2001
Brian Cushing	LB	1	2010
Owen Daniels	TE	2	2009, '12
Terrell Davis	RB	3	1996-98
John Elway	QB	3	1996-98
Justin Forsett	RB	1	2014
Arian Foster	RB	3	2010-12
Brian Greise	QB	1	2000
Chris Harris Jr.	CB	1	2015
Andre Johnson	WR	6	2007, '09-13
Tony Jones	T	1	1998
Johnathan Joseph	CB	1	2012
Vonta Leach	FB	1	2011
Jerome Mathis	WR	1	2006
Ed McCaffrey	WR	1	1998
Anthony Miller	WR	1	1995
Von Miller	OLB	1	2015
Chris Myers	С	1	2012
Tom Nalen	С	5	1997-2000, '03
Clinton Portis	RB	1	2003
DeMeco Ryans	LB	2	2008, '10
Matt Schaub	QB	2	2010, '12
Mark Schlereth	G	1	1998
Shannon Sharpe	TE	4	1995-98
Rod Smith	WR	3	2000-01, '05
Wade Smith	G	1	2012
Aqib Talib	СВ	1	2015
Steve Young	QB	1	1994
DeMarcus Ware	OLB	1	2015
J.J. Watt	DE	2	2012-13
Mario Williams	DE	2	2009-10
Marshal Yanda	G	1	2014
Gary Zimmerman	T	2	1995-96
Totals	34 plrs./12 pos.	61	



GARY KUBIAK / ASSISTANT COACHES / OFFENSIVE NOTES

KUBIAK GETS IT DONE WITH DIFFERENT QBs

Broncos Head Coach Gary Kubiak has led Denver to win streaks of three or more games with three different quarterbacks in the last two seasons, joining Mike Ditka and John Robinson (both from 1985-86) as the last three head coaches to accomplish that feat.

MOST RECENT NFL TEAMS TO FEATURE THREE QUARTERBACKS WITH THREE-GAME WIN STREAKS IN A TWO-YEAR SPAN

Team	Years	Head Coach	Quarterback	Streak
L.A. Rams	1985-86	John Robinson	Dieter Brock	7
			Jim Everett	3
			Steve Bartkowski	3
Chicago	1985-86	Mike Ditka	Jim McMahon	17
			Steve Fuller	4
			Mike Tomczak	7
Denver	2015-16	Gary Kubiak	Peyton Manning	7
			Brock Osweiler	3
			Trevor Siemian	3

2016 BRONCOS ASSISTANT COACHING STAFF

(S) - Sideline; (B) Coaching Booth OFFENSE

Rick Dennison (B)	Offensive Coordinator
Clancy Barone (S)	Offensive Line
James Cregg (B)	Assistant Offensive Line
Greg Knapp (S)	Quarterbacks/Passing Game/Coord.
Klint Kubiak (B)	Offensive Assistant/Quarterbacks
Marc Lubick (B)	Assistant Wide Receivers
Brian Pariani (S)	Tight Ends
Eric Studesville (S)	Running Backs
Tyke Tolbert (S)	Wide Receivers

DEFENSE

Wade Phillips (S) Defensive Coordinat	UI
Chris Beake (B) Defensive Assistant/Defensive Lii	ne
Samson Brown (B) Assistant Defensive Back	KS
Reggie Herring (S) Linebacke	rs
Bill Kollar (S) Defensive Lii	ne
Fred Pagac (B)Outside Linebacke	rs
Joe Woods (S)Defensive Back	KS

SPECIAL TEAMS

Joe DeCamillis (S)......Special Teams Coordinator
Tony Coaxum (B).....Assistant Special Teams

STRENGTH AND CONDITIONING

Luke Richesson (S)	Stren	gth and	l Conditioning	
Mike Eubanks (S)	Assistant Stren	gth and	I Conditioning	
Anthony Lomando (S)	Assistant Stren	gth and	I Conditioning	
Dennis Love (S)	Assistant Stren	oth and	I Conditioning	

BRONCOS BOAST EXPERIENCED COORDINATORS

Broncos Offensive Coordinator Rick Dennison (13 yrs.), Defensive Coordinator Wade Phillips (25 yrs.) and Special Teams Coordinator Joe DeCamillis (24 yrs.) represented the most experienced trio of coordinators in the league with 62 combined years of coordinator experience.

TEAMS WITH MOST EXPERIENCED COORDINATOR GROUP, NFL, 2016 (Totals include 2016 season)

Team	Coordinator	Exp.
1. Denver	Rick Dennison (OC)*	13
	Wade Phillips (DC)	25
	Joe DeCamillis (STC)	24
	Total	62
Tennessee	Terry Robiskiw (OC)	7
	Dick LeBeau (DC)**	29
	Bobby April (STC)	25
	Total	61
Oakland	Bill Musgrave (OC)***	9
	Ken Norton Jr. (DC)	2
	Brad Seely (STC)	28
	Total	39
4. Atlanta	Kyle Shanahan (OC)	9
	Richard Smith (DC)	6
	Keith Armstrong (STC)	20
	Total	35
Baltimore	Marc Trestman (OC)	10
	Dean Pees (DC)	9
	Jerry Rosburg (STC)	16
	Total	35
*Coopt four	accone ac anacial taama acc	rdinator

^{*}Spent four seasons as special teams coordinator

DENNISON'S YEAR-BY-YEAR COORDINATOR TOTALS

Rick Dennison's units have averaged a No. 12 total ranking during his eight seasons as an NFL offensive coordinator.

RICK DENNISON'S YEARLY OFFENSIVE TOTALS/RANKINGS AS OFFENSIVE COORDINATOR

Year	Team	Pass Off.	Rush Off.	Total Off.	Scoring Off.
2006	Denver	174.9 (25)	134.5 (8)	309.4 (21)	19.9 (17)
2007	Denver	224.0 (13)	122.3 (9)	346.3 (11)	20.0 (21)
2008	Denver	279.4 (3)	116.4 (12)	395.8 (2)	23.1 (16)
2010	Houston	259.0 (4)	127.6 (7)	400.8 (3)	24.4 (9)
2011	Houston	219.1 (18)	153.9 (2)	384.0 (13)	23.9 (10)
2012	Houston	239.4 (11)	132.7 (8)	385.6 (7)	26.0 (8)
2013	Houston	238.3 (15)	108.9 (20)	370.4 (11)	17.3 (31)
2015	Denver	248.1 (14)	107.4 (17)	355.5 (15)	22.2 (19)
2016	2016 Denver 242.7 (20)		111.3 (14)	354.0 (21)	28.0 (4)
	Averages	236.1 (14)	123.9 (11)	366.9 (12)	22.8 (15)

^{**}Spent three seasons as special teams coordinator

^{***}Was offensive coordinator for final 10 games in 1998



OFFENSIVE NOTES

DENNISON HAS STRONG BRONCOS ROOTS

Rick Dennison is in his 28th overall year with the Broncos and his fifth as the club's offensive coordinator (2006-08, '15-pres.).

A linebacker for the Broncos for nine seasons (1982-90). Dennison has also worked for the club as an offensive assistant (1995-96), special teams coach (1997-2000) and offensive line coach (2001-05, '09).

Dennison's 16 years of service on the Broncos' coaching staff are the third most in franchise history. His 25 total years with Denver represents the most in team history for a player/coach.

		ACHING EXPERIENCE WITH	
_	Coach	Position	Year(s)
1.	Mike Shanahan	Wide Receivers	1984 (1)
		Offensive Coord.	1985-87 (3)
		Quarterbacks	1989-90 (2)
		Offensive Coord.	1991 (1)
		Head Coach	1995-2008 (14)
		Total	21
2.	Joe Collier	Defensive Backfield	1969-71 (3)
		Defensive Coord.	1972-81 (10)
		Asst. Head Coach/Defens	e 1982-88 (7)
		Total	20
3.	Stan Jones	Defensive Line 1967	-71, '76-88 (18)
		Total	18
4.	Rick Dennison	Offensive Assistant	1995-96 (2)
		Special Teams	1997-2000 (4)
		Offensive Line	2001-05 (5)
		Offensive Coord.	2006 (1)
		Offensive Coord./Off. Line	` '
		Offensive Line	2009 (1)
		Offensive Coord.	2015 (1)
		Total	`16
5.	Bobby Turner	Running Backs	1995-2009 (15)
	-	Total	`15

MOST YEARS OF EXPERIENCE WITH THE BRONCOS AS A COACH/PLAYER

Name	Player	Coach	<u>Total</u>
1. Rick Dennison	9	16	25
2. Barney Chavous	13	11	24
3. Gary Kubiak	9	12	21
Mike Shanahan	0	21	21
5. Joe Collier	0	20	20

BRONCOS GOING WITH SIEMIAN

The Broncos are just the fourth Super Bowl champion to open the following season with a different quarterback.

DEFENDING SUPER BOWL CHAMPIONS TO START A DIFFERENT QUARTERBACK IN WEEK 1 THE FOLLOWING SEASON

<u>Team</u>	SB	Quarterback	Next Yr.	<u>Quarterback</u>
Dallas	VI	Roger Staubach	1972	Craig Morton
Denver	XXXIII	John Elway	1999	Brian Griese
Baltimore	XXXV	Trent Dilfer	2001	Elvis Grbac
Denver	50	Peyton Manning	2016	Trevor Siemian

SIEMIAN 3-0 AS A STARTER

Trevor Siemian has earned wins in each of his three starts this season to become the seventh quarterback to win his first three starts with the Broncos.

Siemian joins Craig Penrose (1976, '78) and Brock Osweiler (2015) as the only players to begin their NFL careers with three consecutive wins as a member of the Broncos.

MOST CONSECUTIVE WINS BY A QUARTERBACK TO START HIS BRONCOS CAREER

Player	Year(s)	No.
1. Kyle Orton	2009	6
Craig Morton	1977	6
3. Jake Plummer	2003	4
Bubby Brister	1998	4
5. Trevor Siemian	2016	3*
Craig Penrose	1976, '78	3*
Brock Osweiler	2015	3*
*5 / (

*Denotes first NFL starts

SIEMIAN WINS STARTING DEBUT

Broncos quarterback Trevor Siemian made his first career start in Week 1, becoming the 45th player in franchise history to start a game at guarterback.

Selected by the Broncos in the seventh round (250th overall) of the 2015 NFL Draft, Siemian is the 15th quarterback to start a game for Denver after being drafted by the club. Of those 15 players, he is only the sixth to earn a win in his first NFL start.

QUARTERBACKS DRAFTED BY DENVER TO START FOR THE TEAM

Player	Year Drafted	Rd. (Ovr.)	GS w/Denver
Mickey Slaughter	1963	7 (N/A)	19
Scotty Glacken	1966	7 (N/A)	1
Marlin Briscoe	1968	14 (357)	5
Chuck Pastrana	1969	11 (270)	3
John Hufnagel	1973	14 (348)	1
Craig Penrose	1976	4 (107)	4
Mark Herrmann	1981	4 (98)	1
Gary Kubiak	1983	8 (197)	5
Tommy Maddox	1992	1 (25)	4
Brian Griese	1998	3 (91)	51
Jarious Jackson	2000	7 (214)	1
Jay Cutler	2006	1 (11)	37
Tim Tebow	2010	1 (25)	14
Brock Osweiler	2012	2 (57)	7
Trevor Siemian	2015	7 (250)	3

QUARTERBACKS DRAFTED BY DENVER TO WIN THEIR STARTING DEBUT

<u>Player</u>	Date	Res./Opp.	Att.	Cmp.	Yds.	TD	INT	Rtg.
Mickey Slaughter	9/29/1963	W, 14-10 vs. Bos.	18	7	109	0	2	20.1
Marlin Briscoe	10/6/1968	W, 10-7 vs. Cin.	11	4	37	0	0	46.4
Craig Penrose	12/5/1976	W, 17-16 vs. K.C.	27	11	176	2	2	57.0
Gary Kubiak	11/20/1983	3 W, 38-27 vs. Sea.	18	10	165	1	1	81.9
Brock Osweiler	11/22/2015	W, 17-15 at Chi.	27	20	250	2	0	127.1
Trevor Siemian	9/8/2016	W. 21-20 vs. Car.	26	18	178	- 1	2	69.1



OFFENSIVE NOTES

SIEMIAN IMPRESSIVE IN FIRST ROAD START

Broncos quarterback Trevor Siemian completed 23-of-35 passes (65.7%) for 312 yards with four touchdowns (132.1 rtg.) against Cincinnati in Week 3 to become the first player in NFL history with 300 passing yards, four passing touchdowns and zero interceptions in his first career road start.

His performance marked just the third time any Broncos quarterback has reached those totals in a road game. The two previous occurrences were by Peyton Manning during his 2013 MVP season.

BRONCOS TO THROW FOR 300 YARDS AND THREE TOUCHDOWNS WITHOUT AN INTERCEPTION IN A ROAD GAME

<u>Player</u>	Opp. (Date)	Att.	Cmp.	Pct.	Yds.	TD	INT	Rtg.
Peyton Manning	at S.D. (11/10/13)	36	25	69.4	330	4	0	135.2
Peyton Manning	at Hou. (12/22/13)	51	32	62.7	400	4	0	113.2
Trevor Siemian	at Cin. (9/25/16)	35	23	65.7	312	4	0	132.1

SIEMIAN AT HIS BEST WHEN IT COUNTS

Trevor Siemian, who has led game-winning drives in the fourth quarter in two of his three starts this season, leads the NFL with a 146.9 passer rating in the final quarter—41.1 points higher than the NFL's next-highest rated passer.

HIGHEST FOURTH-QUARTER PASSER RATING, NFL, 2016

Player	Att.	Cmp.	Pct.	Yds.	TD	INT	Rtg.
1. Trevor Siemian, Den.	20	14	70.0	225	3	0	146.9
2. Andrew Luck, Ind.	48	31	64.6	355	4	1	105.8
3. Matthew Stafford, Det.	32	22	68.8	283	2	1	104.0
5. Matt Ryan, Atl.	24	15	62.5	195	1	0	101.9
3. Marcus Mariota, Ten.	38	25	65.8	269	3	1	101.8

THOMAS IN ELITE COMPANY

Broncos wide receiver Demaryius Thomas posted 105 receptions for 1,304 yards in 2015 to join Marvin Harrison (1999-2002) and Torry Holt (2002-05) as the only players in league history with four consecutive seasons totaling at least 90 catches and 1,300 receiving yards.

MOST CONSECUTIVE SEASONS WITH 90 RECEPTIONS AND 1.300 RECEIVING YARDS. NFL HISTORY

Player		No.	<u>Years</u>
1. Demaryius Th	omas, Den.	4	2012-15
Torry Holt, Stl		4	2002-05
Marvin Harriso	on, Ind.	4	1999-2002

THOMAS WORKS HIS WAY UP TEAM RECORD BOOKS

Broncos wide receiver Demaryius Thomas owns two of the Top 5 single-season reception totals in team history and three of the Top 5 single-season receiving yardage totals in franchise annals.

MOST RECEPTIONS, SINGLE SEASON, BRONCOS HISTORY

Player	Year	Rec.
1. Rod Smith	2000	113
2. Demaryius Thomas	2014	111
3. Demaryius Thomas	2015	105
4. Brandon Marshall	2008	104
5. Brandon Marshall	2007	102

MOST RECEIVING YARDS, SINGLE SEASON, BRONCOS HISTORY

Player	Year	Yds.
1. Demaryius Thomas	2014	1,619
2. Rod Smith	2000	1,602
3. Brandon Lloyd	2010	1,448
4. Demaryius Thomas	2012	1,434
5. Demaryius Thomas	2013	1,430

THOMAS TOP FIVE IN BRONCOS CAREER RECEIVING

Broncos wide receiver Demaryius Thomas currently ranks fourth in Broncos history in receptions (471) and receiving yards (6,859) as well as third in receiving touchdowns (48).

MOST CAREER RECEPTIONS, BRONCOS HISTORY

Player Player	Rec.
1. Rod Smith	849
2. Shannon Sharpe	675
3. Lionel Taylor	543
4. Demaryius Thomas	471
5. Ed McCaffrey	462

MOST CAREER RECEIVING YARDS, BRONCOS HISTORY

	Player	Yds.
1	. Rod Smith	11,389
2	. Shannon Sharpe	8,439
3	. Lionel Taylor	6,872
4	. Demaryius Thomas	6,859
5	. Ed McCaffrey	6,200

MOST CAREER RECEIVING TOUCHDOWNS, BRONCOS HISTORY

Player Player	TD
1. Rod Smith	68
2. Shannon Sharpe	55
3. Demaryius Thomas	48
4. Ed McCaffrey	46
5. Haven Moses	44
Lionel Taylor	44

THOMAS IS DENVER'S ALL-TIME LEADING POSTSEASON RECEIVER

Broncos wide receiver Demaryius Thomas owns the most receptions (53) and receiving touchdowns (6) in Broncos postseason history while ranking second in team playoff annals with 759 receiving yards.

MOST CAREER RECEPTIONS, BRONCOS POSTSEASON HISTORY

Rec.
53
49
47
40
36

MOST CAREER RECEIVING YARDS, BRONCOS POSTSEASON HISTORY

Player	Yds.
1. Rod Smith	860
2. Demaryius Thomas	759
3. Vance Johnson	715
4. Shannon Sharpe	505
5. Ed McCaffrey	490

MOST CAREER RECEIVING TOUCHDOWNS, BRONCOS POSTSEASON HISTORY

	Player	TD
1.	Demaryius Thomas	6
	Rod Smith	6
3.	Vance Johnson	4
4.	Fight players	2

OFFENSIVE NOTES

THOMAS' 1,000-YARD SEASONS

Broncos wide receiver Demaryius Thomas has topped 1,000 receiving yards in each of the last four seasons, joining Ring of Famer Rod Smith as the only players in franchise history to accomplish that feat.

MOST CONSECUTIVE SEASONS WITH 1,000 RECEIVING YARDS, BRONCOS HISTORY

211011000 111010111		
Player	No.	Years
1. Rod Smith	6	1997-2002
2. Demaryius Thomas	4*	2012-15
3. Brandon Marshall	3	2007-09
Ed McCaffrey	3	1998-2000
*active	streak	

THOMAS' 100-YARD GAMES

Broncos wide receiver Demaryius Thomas has produced 33 career 100-yard receiving games (including playoffs) to represent the most in Broncos history and represent the second most in the NFL since 2011 when he recorded his first 100-yard output.

MOST 100-YARD RECEIVING GAMES, BRONCOS HISTORY (incl. playoffs)

Player	No.
1. Demaryius Thomas	33
2. Rod Smith	31
3. Lionel Taylor	24
4. Ed McCaffrey	18
Shannon Sharpe	18

MOST 100-YARD RECEIVING GAMES, NFL, 2011-PRES. (incl. playoffs)

	Player	No.
1.	Calvin Johnson, Det.	34
2.	Demaryius Thomas, Den.	33
3.	Brandon Marshall, Mia./Chi./NYJ	31
4.	Julio Jones, Atl.	30
5.	Antonio Brown, Pit.	29

THOMAS/SANDERS A DANGEROUS TANDEM

Broncos wide receivers Demaryius Thomas (105-1,304) and Emmanuel Sanders (76-1,135) posted the fourth-most combined receptions (181) and receiving yards (2,440) among receiving duos in the NFL in 2015.

MOST COMBINED RECEPTIONS BY AN OFFENSIVE TANDEM, NFL, 2015

	Team	Tandem	Rec.
1.	Atlanta	J. Jones (136) / D. Freeman (73)	209
2.	Pittsburgh	A. Brown (136) / H. Miller (60)	196
3.	N.Y. Jets	B. Marshall (109) / E. Decker (80)	189
4.	Denver	D. Thomas (105) / E. Sanders (76)	181
	Detroit	G. Tate (90) / C. Johnson (88)	178

MOST COMBINED RECEIVING YARDS BY AN OFFENSIVE TANDEM, NFL, 2015

	Team	Tandem	<u>Rec. Yds.</u>
1.	Pittsburgh	A. Brown (1,834) / M. Bryant (765)	2,599
2.	N.Y. Jets	B. Marshall (1,502) / E. Decker (1,027)	2,529
3.	Atlanta	J. Jones (1,871) / J. Tamme (657)	2,528
4.	Denver	D. Thomas (1,305) / E. Sanders (1,135	5) 2,440
5.	Jacksonville	A. Robinson (1,400) / A. Hurns (1,031)	2,431

THOMAS/SANDERS A DYNAMIC DUO

Wide receivers Demaryius Thomas and Emmanuel Sanders have each topped 100 receiving yards in the same game six times since 2014 to lead all NFL receiving duos during that span.

MOST GAMES WITH A RECEIVING DUO EACH TOTALING 100 YARDS, NFL, SINCE 2014

	Players	Team	No.
1.	D. Thomas / E. Sanders	Denver	6
2.	A. Brown / M. Bryant	Pittsburgh	3
	R. Cobb / J. Nelson	Green Bay	3

GAMES WITH EMMANUEL SANDERS & DEMARYIUS THOMAS EACH RECORDING 100 RECEIVING YARDS

Opp. (Date)	Thomas	<u>Sanders</u>
vs. Arizona (10/5/14)	226	101
vs. San Diego (10/23/14)	105	120
at New England (11/2/14)	127	151
at St. Louis (11/16/14)	103	102
at Cleveland (10/18/15)	111	109
at Cincinnati (9/25/16)	100	117

SANDERS A BIG-PLAY THREAT

Broncos wide receiver Emmanuel Sanders is tied for the fifth-most receptions covering 25 or more yards since he joined the Broncos in 2014.

MOST 25+YARD RECEPTIONS. NFL. 2014-PRES.

Player	No.
1. Antonio Brown, Pit.	34
T.Y. Hilton, Ind.	34
Julio Jones, Atl.	30
4. DeSean Jackson, Phi./Was.	28
5. Emmanuel Sanders, Den.	27
Odell Beckham Jr., NYG	27

ANDERSON RIPPING OFF LARGE CHUNKS

Through two weeks, Broncos running back C.J. Anderson is tied for second in the NFL with eight rushes covering 10 or more yards.

MOST 10+YARD RUSHES, NFL, 2016

Player	No.
1. Spencer Ware, K.C.	9
2. C.J. Anderson, Den.	8
LeGarrette Blount, N.E.	8
Matt Forte, NYJ	8
Christine Michael, Sea.	8
Devonta Freeman, Atl.	8

ANDERSON COMES UP BIG vs. PANTHERS

Broncos running back C.J. Anderson totaled 139 yards from scrimmage (92 rushing, 47 receiving) and two touchdowns (1 rushing, 1 receiving) in Denver's Week 1 win against the Carolina Panthers.

He became just the fifth Broncos player (sixth occurrence) in the last 25 years to record a rushing touchdown and a receiving touchdown in the same quarter.

BRONCOS TO RECORD A RUSHING AND RECEIVING TOUCHDOWN IN THE SAME QUARTER. SINCE 1992

Player	Opp. (Date)	Qtr.
Terrell Davis	vs. Was. (9/17/95)	2nd
Terrell Davis	at N.E. (11/17/96)	1st
Clinton Portis	vs. K.C. (12/15/02)	3rd
Quentin Griffin	vs. K.C. (9/12/04)	2nd
Reuben Droughns	at Ten. (12/25/04)	1st
C.J. Anderson	vs. Car. (9/8/16)	4th

DEFENSIVE NOTES

BRONCOS LEAD NFL IN DEFENSIVE TDs SINCE '15

The Broncos have totaled eight total defensive touchdowns (5 INT ret.; 3 FUM ret.) since the start of the 2015 season (incl. playoffs) to tie for the most in the NFL during that span.

Included in that total is two defensive touchdowns in Denver's Week 2 win against Indianapolis that represented the 10th time in team history the Broncos posted multiple defensive touchdowns.

MOST DEFENSIVE TOUCHDOWNS, NFL, 2015-pres. (incl. playoffs)

Team	INT-TD	FUM-TD	<u>Total</u>
1. Denver	5	3	8
Kansas City	5	3	8
3. Arizona	5	2	7
Carolina	6	1	7
5. Indianapolis	4	1	5
Minnesota .	3	2	5
Buffalo	2	3	5

BRONCOS GAMES WITH MULTIPLE DEFENSIVE TOUCHDOWNS Onn (Date) Scoring Play

Opp. (Date)	Scoring Play
vs. Oak. (10/5/62)	John McGeever (48 INT Ret)
	Goose Gonsoulin (64 INT Ret)
vs. NYT (11/22/62)	Bud McFadin (69 FUM Ret)
	Jim McMillin (59 INT Ret)
at K.C. (11/1/64)	Ed Cooke (46 FUM Ret)
	Tom Janik (22 INT Ret)
vs. T.B. (11/7/76)	Randy Poltl (26 FUM Ret)*
	John Rowser (32 INT Ret)
	Randy Gradishar (31 INT Ret)
vs. NYJ (11/5/78)	Bill Thompson (4 FUM Ret)
	Tom Jackson (28 INT Ret)
at Det. (10/7/84)	Rulon Jones (5 FUM Ret)
	Ken Woodard (27 INT Ret)
vs. G.B. (10/15/84)	Louis Wright (27 FUM Ret)
	Steve Foley (22 FUM Ret)
vs. K.C. (9/10/89)	Tyrone Braxton (34 INT Ret)
	Randy Robbins (18 INT Ret)
at S.D. (10/15/12)	Tony Carter (65 FUM Ret)
	Chris Harris Jr. (46 INT Ret)
vs. Ind. (9/18/16)	Aqib Talib (46 INT Ret)
	Shane Ray (15 FUM Ret)

*Lateral from Bob Swenson

BRONCOS FINISH 2015 SEASON NO. 1 IN DEFENSE

The Broncos led the NFL in total defense (283.1 ypg) for the first time in team history in 2015. It also marked the first time Wade Phillips' unit finished first in yards allowed during his 24 years as a defensive coordinator.

Denver also ranked at or near the top in nearly every other significant defensive category in 2015, narrowly missing out of becoming just the third team since the 1970 merger to rank first in total defense, pass defense and run defense.

DENVER'S 2015 DEFENSIVE STATISTICAL RANKINGS

Statistic	No.	Rk.
Total Defense	283.1	1st
Pass Defense	199.6	1st
Rush Defense	83.6	3rd
Scoring Defense	18.5	4th
Sacks	52	1st
Interceptions	14	T-13th
Interception Return Yards	231	2nd
Defensive Forced Fumbles	19	T-4th
Defensive Fumble Recoveries	10	T-8th
Defensive Touchdowns	5	T-3rd

DEFENSE TURNS IN HISTORIC 2015 POSTSEASON

Denver's defense recorded 14 sacks and six forced fumbles in the 2015 postseason while limiting the league's No. 1, No. 3 and No. 4 scoring offenses to nearly half (50.7%) of their average regular-season point totals.

DENVER'S POINTS ALLOWED IN THE POSTSEASON

Opp. (Date)	15 Avg. (Rk)	vs. Den.
vs. Pittsburgh (1/17)	26.4 (4)	16
vs. New England (1/24)	29.1 (3)	18
vs. Carolina (2/7)	31.3 (1)	10
Averages	2 8.9	14.7

PHILLIPS' YEAR-BY-YEAR COORDINATOR TOTALS

Wade Phillips owns 24 years of experience as an NFL defensive coordinator with seven different teams.

In 2015, Phillips was honored as the Co-Assistant Coach of the Year by the Pro Football Writers of America. The first Broncos assistant to receive the honor, Phillips also received assistant coach of the year recognition in 2011 as Houston's defensive coordinator.

He joins Dom Capers (Pit., 1994; Jac., 1999) and Dick LeBeau (Pit., 2004, '08) as the only two-time winners of the award which was initiated by the PFWA in 1993.

WADE PHILLIPS' YEARLY DEFENSIVE TOTALS/RANKINGS AS DEFENSIVE COORDINATOR

Year	Team	Pass Def.	Rush Def.	Total Def.	Scoring Def.
1981	N.O.	208.6 (20)	119.8 (11)	328.3 (11)	23.6 (24)
1982	N.O.	181.4 (8)	108.2 (10)	289.7 (5)	17.8 (8)
1983	N.O.	168.2 (1)	125.0 (11)	293.2 (2)	21.1 (12)
1984	N.O.	153.3 (1)	153.8 (26)	307.1 (4)	22.6 (19)
1985	N.O.	228.3 (23)	135.1 (19)	363.4 (24)	25.1 (22)
1986	Phi.	202.2 (14)	124.3 (19)	326.5 (17)	19.5 (12)
1987	Phi.	240.4 (28)	109.5 (9)	349.9 (23)	25.3 (25)
1988	Phi.	259.2 (28)	103.3 (6)	362.4 (27)	19.9 (14)
1989	Denver	176.7 (3)	98.8 (6)	275.4 (3)	14.1 (1)
1990	Denver	211.4 (21)	122.7 (17)	334.1 (20)	23.4 (23)
1991	Denver	172.2 (3)	112.1 (19)	284.3 (5)	14.7 (3)
1992	Denver	195.0 (18)	122.7 (23)	317.7 (22)	20.6 (19)
1995	Buffalo	218.9 (16)	101.6 (11)	320.5 (13)	20.9 (12)
1996	Buffalo	191.8 (8)	104.3 (14)	296.1 (9)	16.6 (6)
1997	Buffalo	191.3 (12)	112.0 (15)	303.3 (9)	22.9 (23)
2002	Atlanta	205.4 (16)	127.9 (23)	333.4 (19)	19.6 (8)
2003	Atlanta	237.5 (32)	144.3 (29)	381.8 (32)	26.4 (30)
2004	S.D.	253.3 (31)	81.7 (3)	335.0 (18)	19.6 (11)
2005	S.D.	224.9 (28)	84.3 (1)	309.3 (13)	19.5 (13)
2006	S.D.	200.8 (13)	100.8 (7)	301.6 (10)	18.9 (7)
2011	Houston	189.7 (3)	96.0 (4)	285.7 (2)	17.4 (4)
2012	Houston	225.8 (16)	97.5 (7)	323.3 (7)	20.7 (9)
2013	Houston	195.2 (3)	122.4 (23)	317.6 (7)	26.8 (24)
2015	Denver	199.6 (1)	83.6 (3)	283.1 (1)	18.5 (4)
2016	Denver	178.3 (4)	127.7 (27)	306.0 (7)	19.0 (8)
	Averages	204.4 (14)	112.8 (14)	317.1 (12)	20.6 (14)



DEFENSIVE NOTES

MILLER NAMED SUPER BOWL 50 MVP

Broncos outside linebacker Von Miller recorded six tackles (5 solo), 2.5 sacks (27 yds.), one pass defensed and two forced fumbles in Denver's 24-10 win against Carolina in Super Bowl 50 to earn Game MVP honors.

Miller became just the 10th defensive player to win Super Bowl MVP honors.

DEFENSIVE PLAYERS TO BE NAMED SUPER BOWL MVP

Season	S.B.	Player	Pos.
1970	V	Chuck Howley, Dal.	Linebacker
1972	VII	Jake Scott, Mia.	Safety
1977	XII	Harvey Martin, Dal.	Defensive End
		Randy White, Da.	Defensive Tackle
1985	XX	Richard Dent, Chi.	Defensive End
1995	XXX	Larry Brown, Dal.	Cornerback
2000	XXXV	Ray Lewis, Bal.	Linebacker
2002	XXXVII	Dexter Jackson, T.B.	Safety
2013	XLVIII	Malcolm Smith, Sea.	Linebacker
2015	50	Von Miller, Den.	Linebacker

MILLER SETS BRONCOS PLAYOFF SACK RECORD

Von Miller recorded 2.5 sacks each in Denver's AFC Championship Game against New England and Super Bowl 50 against Carolina to set a franchise single-game playoff record.

Miller's five total sacks tie for the fourth most in the NFL in a single postseason since sacks became an official statistic beginning in 1982.

MOST SACKS, SINGLE GAME, BRONCOS POSTSEASON HISTORY

or onone, emale anime, brieflood recreations morest		
Player	Opponent (Date)	No.
Von Miller	vs. Carolina (2/7/16)	2.5
Von Miller	vs. New England (1/24/16)	2.5
Shaun Phillips	vs. San Diego (1/12/14)	2.0
Robert Ayers	vs. Pittsburgh (1/8/12)	2.0
Neil Smith	at Kansas City (1/4/98)	2.0
Alfred Williams	at Kansas City (1/4/98)	2.0
Simon Fletcher	at L.A. Raiders (1/9/94)	2.0
Simon Fletcher	vs. Cleveland (1/14/90)	2.0
Rulon Jones	vs. New England (1/4/87)	2.0
Lyle Alzado	vs. Dallas (1/15/78)	2.0
Rubin Carter	vs. Dallas (1/15/78)	2.0
	Von Miller Von Miller Shaun Phillips Robert Ayers Neil Smith Alfred Williams Simon Fletcher Simon Fletcher Rulon Jones Lyle Alzado	PlayerOpponent (Date)Von Millervs. Carolina (2/7/16)Von Millervs. New England (1/24/16)Shaun Phillipsvs. San Diego (1/12/14)Robert Ayersvs. Pittsburgh (1/8/12)Neil Smithat Kansas City (1/4/98)Alfred Williamsat Kansas City (1/4/98)Simon Fletcherat L.A. Raiders (1/9/94)Simon Fletchervs. Cleveland (1/14/90)Rulon Jonesvs. New England (1/4/87)Lyle Alzadovs. Dallas (1/15/78)

MOST SACKS IN A SINGLE POSTSEASON, NFL, SINCE 1982

Player	Season	GP	Sk.
1. LaMarr Woodley, Pit.	2008	3	6.0
Michael McCrary, Bal.	2000	4	6.0
Richard Dent, Chi.	1985	3	6.0
4. Von Miller, Den.	2015	3	5.0
Terrell Suggs, Bal.	2010	2	5.0
Willie McGinest, N.E.	2003	3	5.0
Tony Tolbert, Dal.	1995	3	5.0

MILLER A FOUR-TIME PRO BOWLER

Broncos outside linebacker Von Miller was selected to his fourth career Pro Bowl in 2015 to join Hall of Fame running back Floyd Little and Ring of Fame safety Steve Atwater as the only players to make four Pro Bowls in their first five seasons with Denver.

MOST PRO BOWLS IN FIRST FIVE SEASONS WITH BRONCOS

	Player	Pos. N	0.
1.	Von Miller	OLB	4
	Steve Atwater	S	4
	Floyd Little	RB .	4*
4.	Ryan Clady	T	3
	Terrell Davis	RB	3
	Riley Odoms	TE	3
	*Total include	s AFL All-Star selections	

MILLER THIRD-FASTEST TO 70 SACKS

Broncos outside linebacker Von Miller (70 total sacks in first 81 games) tied for the third-fastest player in NFL history to compile 70 quarterback takedowns.

FASTEST PLAYERS TO REACH 70 CAREER SACKS, NFL HISTORY (incl. postseason)

	Player	GP
1.	Reggie White	57
2.	J.J. Watt	76
3.	Von Miller	81
	Richard Dent	81

MILLER JOINS ELITE BRONCOS SACK GROUP

Broncos outside linebacker Von Miller is one of just two players in franchise history (Elvis Dumervil, 2006-11) to post at least five sacks in each of his first six NFL seasons.

Miller currently ranks fifth on the franchise's all-time sack list with 65 career quarterback takedowns.

BRONCOS WITH FIVE SACKS IN EACH OF THEIR FIRST SIX NFL SEASONS

<u>Player</u>	Years	Sacks
Elvis Dumervil	2006-11*	63.5
Von Miller	2011-16	65.0

*spent 2010 season on injured reserve

MOST CAREER SACKS, BRONCOS HISTORY

	Player	Years	No.
1.	Simon Fletcher	1985-95	97.5
2.	Karl Mecklenburg	1983-94	79.0
3.	Barney Chavous	1973-85	75.0
4.	Rulon Jones	1980-88	73.5
5.	Von Miller	2011-pres.	65.0
6.	Lyle Alzado	1971-78	64.5
7.	Trevor Pryce	1997-2005	64.0
8.	Elvis Dumervil	2006-12	63.5
9.	Paul Smith	1968-78	55.5
10.	Tom Jackson	1973-86	44.0

*Note: Broncos sack totals before 1982 derived from play-by-play analysis

MILLER'S 10-SACK SEASONS

Broncos outside linebacker Von Miller is one of three players in franchise history with at least four 10-sack seasons.

MOST SEASONS WITH 10+ SACKS, BRONCOS HISTORY

Player	No.	Years
1. Simon Fletcher	5	1989-93
2. Von Miller	4	2011-12, '14-15
Paul Smith	4	1970-73
4. Elvis Dumervil	3	2007, '09, '12
Rulon Jones	3	1980, '84-85
Rich Jackson	3	1968-70

MILLER AMONG BEST FORCING FUMBLES SINCE '11

Von Miller ranks fourth in the NFL with 17 forced fumbles since he entered the league in 2011.

MOST FORCED FUMBLES, NFL, 2011-PRES.

	Player	No.
1.	Charles Tillman, Chi./Car.	19
2.	Ryan Kerrigan, Was.	18
	Robert Quinn, Stl.	18
4.	Von Miller, Den.	17
5	Cliff Avril Det /Sea	16



DEFENSIVE NOTES

MILLER/WARE A DANGEROUS DUO

Broncos outside linebackers Von Miller and DeMarcus Ware each rank in the Top 6 in NFL history (since 1982) in sacks per game among players who have appeared in 50 or more contests.

MOST SACKS PER GAME, NFL HISTORY (Since 1982 / min. 50 GP)

Player	GP	Sk	Sk/G
1. J.J. Watt*	83	76.0	0.92
2. Von Miller*	75	65.0	0.87
3. Reggie White	232	198.0	0.85
4. Mark Gastineau	89	74.0	0.83
Aldon Smith*	59	47.5	0.81
6. DeMarcus Ware*	170	136.5	0.80
*ac	tive player		

WARE A NINE-TIME PRO BOWL SELECTION

Broncos outside linebacker DeMarcus Ware was named to his ninth Pro Bowl in 2015 to represent the most selections by an active NFL defensive player.

MOST PRO BOWL SELECTIONS AMONG ACTIVE NFL DEFENSIVE PLAYERS

	Player	Pos.	<u>No.</u>
1.	DeMarcus Ware	OLB/DE	9
2.	Julius Peppers	OLB/DE	8
3.	Dwight Freeney	OLB/DE	7
	Darrelle Revis	CB	7

WARE AMONG NFL'S TOP PASS RUSHERS

Broncos outside linebacker DeMarcus Ware owns 136.5 career sacks rank 10th in NFL history and second among active players.

MOST SACKS IN NFL HISTORY (Since 1982)

	Player	No.
1.	Bruce Smith	200.0
2.	Reggie White	198.0
3.	Kevin Greene	160.0
4.	Chris Doleman	150.5
5.	Michael Strahan	141.5
6.	Jason Taylor	139.5
7.	Richard Dent	137.5
	John Randle	137.5
	Julius Peppers*	137.5
10.	DeMarcus Ware*	136.5
	*active player	

WOLFE ON A TEAR OVER LAST 13 GAMES

Broncos defensive end Derek Wolfe has accounted for at least a half sack in 10 of his last 13 games, including the postseason.

DEREK WOLFE'S SACK TOTALS IN LAST 13 GAMES

Opp. (Date)	Sacks
at Chi. (11/22/15)	1.0
vs. N.E. (11/29/15)	1.0
at S.D. (12/6/15)	-
vs. Oak. (12/13/15)	1.0
at Pit. (12/20/15)	0.5
vs. Cin. (12/28/15)	1.0
vs. S.D. (1/3/16)	1.0
vs. Pit. (1/17/16)	1.0
vs. N.E. (1/24/16)	1.0
vs. Car. (2/7/16)	0.5
vs. Car. (9/8/16)	-
vs. Ind. (9/18/16)	1.5
at Cin. (9/25/16)	-
Total	9.5

RAY POSTS THREE SACKS IN FIRST CAREER START

Broncos outside linebacker Shane Ray totaled a career-high three sacks in Denver's Week 3 win against Cincinnati to become the third-youngest player in team history with a three-sack game.

Ray also became the first NFL player since John Henderson (Jac., 2002) to post a three-sack game in his first career start.

YOUNGEST PLAYERS IN BRONCOS HISTORY WITH THREE A THREE-SACK GAME (Since 1982)

	*******	LE / TITLLE O/ TOT G/ III	_ (011100	, 1002)
	Player	Opp. (Date)	Sk	Age (YrsDays)
1.	Reggie Hayward	vs. Sea. (12/9/01)	3.0	22-270
2.	Elvis Dumervil	at Cle. (10/22/06)	3.0	22-276
3.	Shane Ray	at Cin. (9/25/16)	3.0	23-130
4.	Von Miller	at Cin. (11/4/12)	3.0	23-223
5.	Von Miller	vs. S.D. (11/18/12)	3.0	23-237

MARSHALL RACKS UP THE TACKLES

Broncos inside linebacker Brandon Marshall ranks fifth in the NFL with 178 solo tackles since he became a starter for Denver at the beginning of the 2014 season.

MOST SOLO DEFENSIVE TACKLES, NFL, 2014-PRES. (Press Box Totals)

	Player	No.
1.	Lavonte David, T.B.	199
2.	Luke Kuechly, Car.	198
3.	Reshad Jones, Mia.	195
4.	Telvin Smith, Jac.	186
5.	Brandon Marshall, Den.	178

WARD A FORCE IN THE BACKFIELD

Broncos safety T.J. Ward ranks fourth among NFL defensive backs with 19 tackles for a loss since 2013—a total that includes 5.5 quarterback sacks and 13.5 run stuffs.

MOST TACKLES FOR A LOSS BY A DEFENSIVE BACK, NFL, 2013-PRES.

21
21
20
19
17

HARRIS JR.: UNDRAFTED TO PRO BOWLER

Signed by the Broncos as a college free agent in 2011, cornerback Chris Harris Jr. is one of just five undrafted cornerbacks in pro football history to make multiple Pro Bowls with his original team.

UNDRAFTED CBs TO MAKE MULTIPLE PRO BOWLS WITH THEIR ORIGINAL TEAM

Player	Team	Pro Bowls w/original team
Cornell Green	Dallas	5 (1967-69, '71'72)*
Emmitt Thomas	Kansas City	5 (1968, '71-72, '74-75)*
Robert James	Buffalo	3 (1972-74)
Everson Walls	Dallas	4 (1981-83, '85)
Chris Harris Jr.	Denver	2 (2014-15)

^{*}Totals include AFL All-Star selections



DEFENSIVE / SPECIAL TEAMS NOTES

TALIB A PRO BOWLER IN EACH OF LAST THREE YEARS

Denver's Aqib Talib is one of four NFL cornerbacks to make the Pro Bowl in each of the last three seasons.

He was selected to his first career Pro Bowl with New England in 2013 before making back-to-back Pro Bowls during his first two seasons (2014-2015) with Denver.

MOST PRO BOWL SELECTIONS BY AN NFL CORNERBACK SINCE 2013

	Player	No.
1.	Aqib Talib, N.E./Den.	3
	Patrick Peterson, Ari.	3
	Darrelle Revis, N.E./NYJ	3
	Richard Sherman, Sea.	3

TALIB HAS A KNACK FOR THE BALL

Aqib Talib, who was selected to his third consecutive Pro Bowl in 2015, has posted the most interceptions (31) by a cornerback in the league since he entered the NFL in 2008.

MOST INTERCEPTIONS BY A CORNERBACK, NFL, 2008-PRES.

	Player	GP	No.
1.	Aqib Talib	110	31
2.	Asante Samuel	82	29
3.	Tramon Williams	129	28
4.	Brent Grimes	107	26
	Richard Sherman	82	26

TALIB FINDS THE END ZONE

Broncos cornerback Aqib Talib's nine interceptions returned for a touchdown are tied for the fourth most in NFL history.

His five interceptions returned for touchdowns since he joined the Broncos in 2014 are the most in team annals.

MOST INTERCEPTIONS FOR TOUCHDOWNS, NFL HISTORY

	Player	No.
1.	Rod Woodson	12
2.	Darren Sharper	11
	Charles Woodson	11
4.	Aqib Talib	9
	Deion Sanders	9
	Ken Houston	9
	Aeneas Williams	9

MOST INTERCEPTIONS FOR TOUCHDOWNS, BRONCOS HISTORY

	ito, bitoitoo
Player	No.
Aqib Talib	5
Tyrone Braxton	4
Mike Harden	4
Chris Harris Jr.	3
Champ Bailey	3
Tom Jackson	3
Randy Gradishar	3
Billy Thompson	3
Nemiah Wilson	3
	Aqib Talib Tyrone Braxton Mike Harden Chris Harris Jr. Champ Bailey Tom Jackson Randy Gradishar Billy Thompson

McManus Perfect in 2015 Postseason

Broncos kicker Brandon McManus made all 10 field goals he attempted in Denver's three playoff games to represent the second-most field goals by a player in a single postseason.

MOST FIELD GOALS MADE IN A SINGLE POSTSEASON, NFL HISTORY

	Player	Season	FGM	FGA
1.	Adam Vinatieri, Ind.	2006	14	15
2.	Brandon McManus, Den.	2015	10	10
3.	David Akers, Phi.	2008	9	10
	John Kasay, Car.	2003	9	11
	Steve Christie, Buf.	1992	9	10
	Chuck Nelson, Min.	1987	9	9

McManus Connects on 30 FGs in 2015

Broncos kicker Brandon McManus connected on 30-of-35 (85.7%) field goals in 2015 to tie for the third-most field goals made in a single season in franchise history.

MOST FIELD GOALS MADE, SINGLE SEASON, BRONCOS HISTORY

Player	Year	No.
Jason Elam	2001	31
Jason Elam	1995	31
Brandon McManus	2015	30
Matt Prater	2009	30
Jason Elam	1994	30
	Jason Elam Jason Elam Brandon McManus Matt Prater	Jason Elam 2001 Jason Elam 1995 Brandon McManus 2015 Matt Prater 2009

McManus shows leg strength

Broncos kicker Brandon McManus connected on all four of his field goal attempts (57, 56, 43, 33) against Baltimore in Week 1 of the 2015 season with his 57-yarder tying for the fifth-longest field goal in Broncos history and his 56-yarder tying for the seventh-longest.

McManus joined St. Louis kicker Greg Zuerlein (vs. Sea., 9/30/12) as the only players in NFL history to convert two field goals of 56 yards or longer in the same game.

McManus made six field goals of 50 yards or longer on the season (including playoffs), tying for the most in a single season in Broncos history.

LONGEST FIELD GOALS, BRONCOS HISTORY

	Player	Opp. (Date)	<u>Length</u>
1.	Matt Prater	vs. Tennessee (12/8/13)	64
2.	Jason Elam	vs. Jacksonville (10/25/98)	63
3.	Matt Prater	vs. Chicago (12/11/12)	59
	Matt Prater	vs. N.Y. Jets (10/17/10)	59
5.	Brandon McManus	vs. Baltimore (9/13/15)	57
	Fred Steinfort	vs. Washington (10/13/80)	57
7.	Brandon McManus	vs. Baltimore (9/13/15)	56
	Matt Prater	at Kansas City (9/28/08)	56
	Jason Elam	at Houston (11/26/95)	56

MOST 50+YARD FIELD GOALS, SINGLE SEASON, BRONCOS HISTORY (Including Playoffs)

	Player	Year	No.
1.	Brandon McManus	2015	6
	Matt Prater	2013	6
3.	Fred Steinfort	1980	5
	Jason Elam	1995	5
	Matt Prater	2008	5

SPECIAL TEAMS / MISCELLANEOUS NOTES

ROOKIE PUNTER DIXON GETS THE NOD

Riley Dixon, who was selected by the Broncos in the seventh round (228th overall) of the 2016 NFL Draft from Syracuse University, is just the second punter to play for Denver after being drafted by the club.

PUNTERS DRAFTED BY THE BRONCOS (statistics with Denver only) Player Year (Rd.) GP No. Avg. LG In20 Wilbur Summers 1976 (15) Larry Swider 1977 (7) Luke Prestridge 67 1979 (7) 73 377 41.8 80 34.7 1996 (7) Brian Gragert Nick Harris 2001 (4) **Riley Dixon** 2016 (7) 10 46.9 41.3 54 1

NORWOOD RECORDS LONGEST PUNT RETURN IN SUPER BOWL HISTORY

Broncos wide receiver Jordan Norwood's 61-yard punt return in Super Bowl 50 against Carolina represented the longest such play in Super Bowl history.

LONGEST PUNT RETURNS, SUPER BOWL HISTORY

	Player	Opp. (Date)	<u>Length</u>
1.	Jordan Norwood, Den.	vs. Car. (2/7/16)	61
2.	John Taylor, S.F.	vs. Cin. (1/22/89)	45
3.	Steve Breaston, Ari.	vs. Pit. (2/1/09)	34
	Darrell Green, Was.	vs. LAA (1/22/84)	34
	Desmond Howard, G.B.	vs. N.E. (1/26/97)	34
	Jermaine Lewis, Bal.	vs. NYG (1/28/01)	34

DECADES OF SUCCESS

The Broncos are in their sixth decade of professional football, looking to build off a body of work that ranks as the most consistent in the NFL in terms of winning over the last three decades.

Denver is one of just four teams to record three 90+ win decades since 1960 and the only organization to do so in each of the last three decades.

Below is a look at the Broncos' record by the decade. In its 50-plus seasons of football, Denver has posted the sixth-most regular-season wins (459 / 459-386-10) in the NFL and advanced to the postseason 20 times.

BRONCOS REGULAR-SEASON RECORD BY DECADE

Decade	W	L	T	Pct.	Playoff Berths	Win Rk.
1960s	39	97	4	.287	0	22nd
1970s	75	64	5	.539	3	8th
1980s	93	58	1	.615	5	4th
1990s	94	66	0	.588	5	7th
2000s	93	67	0	.581	4	6th
2010s	65	34	0	.657	5	3rd
TOTALS	459	386	10	.543	22	5th

MOST DECADES WITH 90+ REGULAR SEASON WINS, SINCE 1960

Team	90+ Win Decades	Decades (Win Total)
1. Denver	3	1980s (93), 1990s (94), 2000s (93)
Green Bay	, 3	1960s (96), 1990s (93), 2000s (95)
Miami	3	1970s (104), 1980s (94), 1990s (95)
Pittsburah	າ 3	1970s (99), 1990s (93), 2000s (103)

HOME, SWEET HOME

The Broncos own the NFL's best home record since 1975 in the regular season and postseason with a 254-92 (.734) mark.

TOP HOME RECORDS, NFL, 1975-PRES.

	Team	Regular Season	Postseason	Total	Pct.
1.	Denver	237-87-0 (.731)	17-5 (.773)	254-92-0	.734
2.	Pittsburgh	229-91-1 (.715)	18-8 (.692)	247-99-1	.713
3.	Baltimore	110-50-1 (.686)	3-2 (.600)	113-52-1	.684
4.	New England	217-106-0 (.672)	18-4 (.818)	235-110-0	.681
5.	Minnesota	213-109-1 (.661)	8-6 (.571)	221-115-1	.657

BRONCOS SUCCESSFUL IN OVERTIME

The Denver Broncos own the most overtime wins in professional football history (28) with their .617 win percentage (28-17-2) ranking second all-time since the system was instituted in 1974.

Denver's three overtime wins in 2015 tied for the most in team history.

MOST OVERTIME WINS, REGULAR SEASON, NFL HISTORY

Team	W	L	T	Pct.
1. Denver	28	17	2	.617
Washington	25	15	1	.622
Arizona	24	16	2	.595
4. Minnesota	23	18	3	.557
Chicago	23	21	0	.523

OVERTIME WINS IN A SINGLE SEASON, BRONCOS HISTORY

	Year	No.
1.	2015	3
	2011	3
3.	2007	2
	1999	2
	1985	2
	1978	2

HOME SELLOUT STREAK

The Broncos have sold out every home game since the beginning of the 1970 season with the exception of two replacement games played during the 1987 strike (both games were sold out before the strike).

Denver has thus sold out 359 consecutive regular-season games, which marks the longest home sellout streak in the NFL. With postseason games factored in, the total reaches 381.

LONGEST HOME SELLOUT STREAKS, REGULAR SEASON, NFL HISTORY

Team	Games	Year Started
1. Denver	359	1970
Pittsburgh	342	1972
3. N.Y. Giants	322	1974
4. Green Bay	318	1960



MISCELLANEOUS NOTES

BRONCOS OWN NFL'S LONGEST SCORING STREAK

The Broncos' 376-game scoring streak is the longest active streak in the league. The streak, which began on *Monday Night Football* with a 16-13 overtime loss at Seattle on Nov. 30, 1992, is the second-longest such streak in NFL history.

In the impressive run, the Broncos have scored on their first possession 146 times. Denver has scored in the first quarter 242 times during the streak and has had it extended by halftime 348 times.

Denver has had to wait until the fourth quarter to extend the streak just six times.

LONGEST SCORING STREAKS, NFL HISTORY (Regular Season only)

Team	Games	Years
 San Francisco 	420	1977-2004
2. Denver	376*	1992-Pres.
Indianapolis	356*	1993-Pres.
4. Cleveland	274	1950-71
Minnesota	260	1991-2007
*Active Streaks		

BREAKDOWN OF THE BRONCOS' 375-GAME SCORING STREAK SCORED ON/IN:

		OUGITEE	011/111			
Year	Games	1st Pos.	10	2Q	3Q	<u>4Q</u>
1992	5	0	3	0	2	0
1993	16	7	8	6	1	1
1994	16	3	7	9	0	0
1995	16	7	10	5	1	0
1996	16	9	15	1	0	0
1997	16	5	12	4	0	0
1998	16	9	15	1	0	0
1999	16	8*	11	2	3	0
2000	16	8	11	2 5 7	0	0
2001	16	4	9		0	0
2002	16	7	11	5	0	0
2003	16	8	12	3	1	0
2004	16	6	11	5	0	0
2005	16	7	10	6	0	0
2006	16	2	6	9	1	0
2007	16	6	10	4	1	1
2008	16	7	12	3	0	1
2009	16	3	8	6	2	0
2010	16	4	7	7	2	0
2011	16	6	6	1	1	2
2012	16	6	10	5	1	0
2013	16	10	13	3	0	0
2014	16	8	14	2	0	0
2015	16	6	9	6	0	1
2016	3	0	2	1	0	0
TOTALS	376	146	242	106	16	6
* Include	ac ana nunt	roturn				

^{* -} Includes one punt return

BRONCOS ALL-TIME YEAR-BY-YEAR RECORDS				
YEAR	PRESEASON	REG. SEASON 4-9-1	PLAYOFFS	
1960 .			0-0	
1961 .	1-4	3-11	0-0	
		7-7		
1963 .		2-11-1	0-0	
1964.	2-3	2-11-1	0-0	
1965 .	1-4	4-10	0-0	
1966 .		4-10	0-0	
		3-11		
		5-9		
1970 .			0-0	
		5-9		
1974 .	4-2		0-0	
1975		6-8	0-0	
1976		9-5	0-0	
1978 .		10-6	0-1	
1979 .		10-6	0-1	
1980 .		8-8	0-0	
1981 .		10-6	0-0	
1982 .	4-0	2-7	0-0	
1983 .	3-1	2-7 9-7 13-3	0-1	
1984 .		13-3	0-1	
1985 .			0-0	
1986 .			. 2-1 (S.B. loss)	
1987 .	3-2	10-4-1	. 2-1 (S.B. loss)	
1988 .			0-0	
1989 .			. 2-1 (S.B. 10SS)	
		5-11		
1992 .	1 -4	9-7	0-0	
		7-9		
		8-8		
		13-3		
1007	3-2		1-0 (S B win)	
1008	3-1	14-2	3-0 (S.B. win)	
		6-10		
		11-5		
		8-8		
		9-7	0-0	
		10-6		
		10-6		
		13-3		
		9-7		
2007	2-2	7-9	0-0	
		8-8		
		8-8		
		4-12		
		8-8		
		13-3		
2013 .	2-2	13-3	. 2-1 (S.B. loss)	
2014 .	3-1	12-4	0-1	
2015 .		12-4	3-0 (S.B. win)	
2016.	2-2		0-Ó	
TOTAL	137-120 (.533)	459-385-10 (.543)	23-19 (.548)	
L	. ,	. ,	. ,	

THE LAST TIME IT HAPPENED

(REFLECTS THE LAST TIME EACH INDIVIDUAL STATISTIC OCCURRED IN THE REGULAR SEASON AND PLAYOFFS) - 2016 PERFORMANCES BOLDED: SUPER BOWL PERFORMANCES IN ITALICS

100 YARDS RUSHING:

Broncos: Ronnie Hillman, 15-117, 1 TD, vs. San Diego, 1/3/16 Playoffs: Terrell Davis, 25-102, vs. Atlanta, 1/31/99 Jamaal Charles, 21-125, 1 TD, at Kansas City, 9/17/15 Opponents: Ray Rice, 30-131, 1 TD, vs. Baltimore, 1/12/13 Playoffs:

200 YARDS RUSHING:

Knowshon Moreno, 37-224, 1 TD, at New England, 11/24/13 Broncos:

Playoffs: Has never happened

Jamaal Charles, 25-259, 2 TD, vs. Kansas City, 1/3/10 Opponents: Playoffs: Tim Smith, 23-204, 2TD, vs. Washington, 1/31/88

TWO 100-YARD RUSHERS:

Willis McGahee (163) and Tim Tebow (118), at Oakland, 11/6/11 Broncos: Playoffs: Terrell Davis (184) and Derek Loville (103), vs. Jacksonville, 12/27/97 Opponents: Curt Warner (126) and John L. Williams (109), at Seattle, 12/11/88 Playoffs:

100-YARD RUSHER AND 100-YARD RECEIVER:

Ronnie Hillman (117) and Demaryius Thomas (117), vs. San Diego, 1/3/16 Broncos

Playoffs: Terrell Davis (102) and Rod Smith (152), vs. Atlanta, 1/31/99 Opponents: Tre Mason (113) and Kenny Britt (128), at St. Louis, 11/16/14

Playoffs: Tim Smith (204) and Ricky Sanders (193), vs. Washington, 1/31/88

100-YARD RUSHER AND TWO 100-YARD RECEIVERS:

Ronnie Hillman (111), Demaryius Thomas (111) and Emmanuel Sanders (109), at Cleveland, 10/18/15 Broncos:

Playoffs: Has never happened

Ryan Grant (104), Greg Jennings (141) and James Jones (107) vs. Green Bay, 10/29/07 - OT Opponents:

Playoffs: Has never happened

100-YARD RUSHER, 300-YARD PASSER, 100-YARD RECEIVER:

C.J. Anderson (101), Peyton Manning (340), Demaryius Thomas (168), vs. Green Bay, 11/1/15 Broncos: Playoffs: Terrell Davis (102), John Elway (336), Rod Smith (152), vs. Atlanta, 1/31/99 R. Grant (104 rush), B. Favre (331 pass), G. Jennings (141 rec.), J. Jones (107 rec.) vs. G.B., 10/29/07 - OT Opponents: Tim Smith (204), Doug Williams (340), Ricky Sanders (193), vs. Washington, 1/31/88 Playoffs:

100-YARD RUSHER, 300-YARD PASSER AND TWO 100-YARD RECEIVERS:

M. Ball (117), P. Manning (403), E. Decker (174) and D. Thomas (106), at Kansas City, 12/1/13 Broncos:

Playoffs:

R. Grant (104 rush), B. Favre (331 pass), G. Jennings (141 rec.), J. Jones (107 rec.), vs. Green Bay, 10/29/07 - OT Opponents:

Playoffs: Has never happened

100-YARD RUSHER AND 300-YARD PASSER:

C.J. Anderson (101) and Peyton Manning (340), vs. Green Bay, 11/1/15 Broncos: Plavoffs: Terrell Davis (102) and John Elway (336), vs. Atlanta, 1/31/99 Opponents: Ryan Mathews (120) and Philip Rivers (313), vs. San Diego, 1/2/11 Plavoffs: Ray Rice (131) and Joe Flacco (331), vs. Baltimore, 1/12/13

100-YARD RECEIVER AND 300-YARD PASSER:

Emmanuel Sanders (117), Demaryius Thomas (100) and Trevor Siemian (312), at Cincinnati, 9/25/16 Broncos: Demaryius Thomas (134) and Peyton Manning (400), vs. New England, 1/19/14 Playoffs: Antonio Brown (189) and Ben Roethlisberger (380), at Pittsburgh, 12/20/15 Opponents: Rob Gronkowski (144) and Tom Brady (310), vs. New England, 1/24/16 Playoffs:

TWO 100-YARD RECEIVERS AND 300-YARD PASSER:

Emmanuel Sanders (117), Demaryius Thomas (100) and Trevor Siemian (312), at Cincinnati, 9/25/16 Broncos:

Playoffs: Has never happened

Jerome Simpson (136), A.J. Green (124) and Andy Dalton (332), vs. Cincinnati, 9/18/11 Opponents: Playoffs: Reggie Wayne (221), Dallas Clark (112) and Peyton Manning (458), at Indianapolis, 1/9/05

THREE 100-YARD RECEIVERS AND 300-YARD PASSER:

Has never happened Broncos: Playoffs: Has never happened

Terrance Williams (151), Dez Bryant (141), Jason Witten (121) and Tony Romo (506), at Dallas, 10/6/13 Opponents:

Playoffs: Has never happened

TWO RUSHING TOUCHDOWNS:

C.J. Anderson, 15-113, 2 TD, vs. New England, 11/29/15 Mike Anderson, 19-69, 2 TD, vs. New England, 1/14/06 Jeremy Hill, 17-97, 2 TD, at Cincinnati, 9/25/16 Broncos: Playoffs: Opponents: Jamal Lewis, 30-110, 2 TD, at Baltimore, 12/31/00 Playoffs:

THREE RUSHING TOUCHDOWNS:

C.J. Anderson, 13-87, 3 TD, vs. Oakland, 12/28/14 Broncos: Terrell Davis, 30-157, 3 TD, vs. Green Bay, 1/25/98 Playoffs: Ryan Matthews, 26-120, 3 TD, vs. San Diego, 1/2/11 Opponents: Napoleon McCallum, 13-81, 3 TD, at L.A. Raiders, 1/9/94 Plavoffs:

FOUR RUSHING TOUCHDOWNS:

Broncos: Clinton Portis, 22-218, 5 TD, vs. Kansas City, 12/7/03

Playoffs: Has never happened Curt Warner, 23-126, 4 TD, at Seattle, 12/11/88 Opponents:

Playoffs: Has never happened

FIVE RUSHING TOUCHDOWNS:

Clinton Portis, 22-218, 5 TD, vs. Kansas City, 12/7/03 Broncos:

Playoffs: Has never happened Opponents: Has never happened Plavoffs: Has never happened

300 YARDS PASSING:

Trevor Siemian, 23-35, 312 yds., 4 TD, 0 INT, at Cincinnati, 9/25/16 Broncos: Tim Tebow, 10-21, 316 yds., 2 TD, 0 INT, vs. Pittsburgh, 1/8/12 Ben Roethlisberger, 40-55, 380 yds., 3 TD, 2 INT, at Pittsburgh, 12/20/15 Playoffs: Opponents: Playoffs: Tom Brady, 27-56, 310 yds., 1 TD, 2 INT, vs. New England, 1/24/16

400 YARDS PASSING:

Peyton Manning, 34-57, 438 yds., 2 TD, 2 INT, at New England, 11/2/14 Broncos: Playoffs: Peyton Manning, 32-43, 400 yds., 2 TD, 0 INT, vs. New England, 1/19/14 Tony Romo, 25-36, 506 yds., 5 TD, 1 INT, at Dallas, 10/6/13 Opponents: Plavoffs: Peyton Manning, 27-33, 458 yds., 4 TD, 1 INT, at Indianapolis, 1/9/05

THREE TOUCHDOWN PASSES:

Trevor Siemian, 23-35, 312 yds., 4 TD, 0 INT, at Cincinnati, 9/25/16 Broncos: Playoffs: Peyton Manning, 28-43, 290 yds., 3 TD, 2 INT, vs. Baltimore, 1/12/13 Ben Roethlisberger, 40-55, 380 yds., 3 TD, 2 INT, at Pittsburgh, 12/20/15 Opponents: Playoffs: Joe Flacco, 18-34, 331 yds., 3 TD, 0 INT, vs. Baltimore, 1/12/13

FOUR TOUCHDOWN PASSES:

Trevor Siemian, 23-35, 312 yds., 4 TD, 0 INT, at Cincinnati, 9/25/16 Broncos: Playoffs: Has never happened Tom Brady, 33-53, 333 yds., 4 TD, 1 INT, at New England, 11/2/14 Tom Brady, 26-34, 363 yds., 6 TD, 1 INT, at New England, 1/14/12 Opponents: Playoffs:

FIVE TOUCHDOWN PASSES:

Peyton Manning, 31-44, 340 yds., 5 TD, 2 INT, at Oakland, 11/9/14 Broncos:

Playoffs: Has never happened

Tony Romo, 25-36, 506 yds., 5 TD, 1 INT, at Dallas, 10/6/13 Opponents: Tom Brady, 26-34, 363 yds., 6 TD, 1 INT, at New England, 1/14/12 Playoffs:

SIX OR MORE TOUCHDOWN PASSES:

Peyton Manning, 27-42, 462 yds., 7 TD, 0 INT, vs. Baltimore, 9/5/13 Broncos: Playoffs: Opponents: Len Dawson, 23-38, 435 yds., 6 TD, 0 INT, at Kansas City, 11/1/64

Playoffs: Tom Brady, 26-34, 363 yds., 6 TD, 1 INT, at New England, 1/14/12

100 YARDS RECEIVING:

Broncos: Emmanuel Sanders, 9-117, 2 TD and Demaryius Thomas, 6-100, 1 TD, at Cincinnati, 9/25/16

Playoffs: Demaryius Thomas, 13-118, 1 TD, vs. Seattle, 2/2/14 Opponents: Antonio Brown, 16-189, 2 TD, at Pittsburgh, 12/20/15 Rob Gronkowski, 8-144, 1 TD, vs. New England, 1/24/16 Plavoffs:

200 YARDS RECEIVING:

Demaryius Thomas, 8-226, 2 TD, vs. Arizona, 10/5/14 Demaryius Thomas, 4-204, 1 TD, vs. Pittsburgh, 1/8/12 Broncos: Playoffs: Opponents: Torrance Small, 6-200, 2 TD, vs. New Orleans, 12/24/94 Playoffs: Reggie Wayne, 10-221, 2 TD, at Indianapolis, 1/9/05

TWO 100-YARD RECEIVERS:

Emmanuel Sanders (117) and Demaryius Thomas (100), at Cincinnati, 9/25/16 Broncos:

Playoffs: Has never happened

Opponents: Terrance Williams (151), Dez Bryant (141) and Jason Witten (121), at Dallas, 10/6/13 . Plavoffs

Reggie Wayne (221) and Dallas Clark (112), at Indianapolis, 1/9/05

TWO RECEIVING TOUCHDOWNS:

Emmanuel Sanders, 9-117, 2 TD, at Cincinnati, 9/25/16 Broncos: Playoffs: Owen Daniels, 2-33, 2 TD, vs. New England, 1/24/16 Opponents: Antonio Brown, 16-189, 2 TD, at Pittsburgh, 12/20/15 Playoffs: Keenan Allen, 6-142, 2 TD, vs. San Diego, 1/12/14

THREE RECEIVING TOUCHDOWNS:

Broncos: Playoffs: Demaryius Thomas, 10-87, 3 TD, vs. Miami, 11/23/14

Has never happened

Dallas Clark, 5-43, 3 TD, at Indianapolis, 12/13/09 Opponents: Rob Gronkowski, 10-145, 3 TD, at New England, 1/14/12 Playoffs:

FOUR RECEIVING TOUCHDOWNS:

Eric Decker, 8-174, 4 TD, at Kansas City, 12/1/13 Broncos:

Playoffs: Has never happened

Opponents: Lance Alworth, 9-171, 4 TD, vs. San Diego, 12/1/68 Plavoffs: Has never happened

TWO INTERCEPTIONS:

Broncos: Rahim Moore, 2, vs. Indianapolis, 9/7/14 Playoffs: Darrien Gordon, 2, vs. Atlanta, 1/31/99 Karlos Dansby, 2, at Cleveland, 10/18/15 Opponents: David Macklin, 2, at Indianapolis, 1/4/04 Playoffs:

THE LAST TIME IT HAPPENED

THREE INTERCEPTIONS:

Deltha O'Neal, 4, vs. Kansas City, 10/7/01 Broncos:

Plavoffs: Has never happened

Mark Kelso, 3, at Buffalo, 12/12/92 Opponents:

Playoffs: Has never happened

FOUR INTERCEPTIONS:

Deltha O'Neal, 4, vs. Kansas City, 10/7/01 Broncos:

Playoffs: Has never happened Opponents: Has never happened Playoffs: Has never happened

TWO SACKS:

Shane Ray, 3, at Cincinnati, 9/25/16 Broncos: Playoffs: Von Miller, 2.5, vs. Carolina, 2/7/16 Carlos Dunlap, 3, vs. Cincinnati, 12/28/15 Opponents: Playoffs: Kony Ealy, 3, vs. Carolina, 2/7/16

THREE SACKS:

Broncos: Shane Ray, 3, at Cincinnati, 9/25/16

Playoffs: Has never happened

Carlos Dunlap, 3, vs. Cincinnati, 12/28/15 Opponents: Playoffs: Kony Ealy, 3, vs. Carolina, 2/7/16

FOUR SACKS:

Elvis Dumervil, 4, vs. Cleveland, 9/20/09 Broncos:

Playoffs: Has never happened

Khalil Mack, 5, vs. Oakland, 12/13/15 Opponents:

Playoffs: Has never happened

TWO OPPONENT FUMBLE RECOVERIES:

Elvis Dumervil, 2, vs. Minnesota, 12/30/07 - OT Broncos:

Playoffs: Has never happened

Opponents: Glenn Dorsey, 2, at Kansas City, 12/6/09 Randy Hughes, 2, vs. Dallas, 1/15/78 Playoffs:

SHUTOUT ON ROAD:

by Broncos: Denver 12, at Cleveland 0, 9/27/92

Playoffs: Has never happened

by Opponents: at L.A. Raiders 24, Denver 0, 11/22/92

Playoffs: Has never happened

SHUTOUT AT HOME:

by Broncos: at Denver 27, N.Y. Jets 0, 11/20/05

Playoffs: Has never happened by Opponents: Has never happened Playoffs: Has never happened

OVERTIME WIN AWAY FROM DENVER:

Denver 26, at Cleveland 23, 10/18/15 Denver 23, at Cleveland 20, 1/11/87 Broncos: Plavoffs: at Seattle 26, Denver 20, 9/21/14

Opponents: Playoffs: Has never happened

Denver 17, at Green Bay 17, 9/20/87

OVERTIME WIN IN DENVER:

Broncos: at Denver 20, Cincinnati 17, 12/28/15 at Denver 29, Pittsburgh 23, 1/8/12 Playoffs: Green Bay 19, at Denver 13, 10/29/07 Opponents: Baltimore 38, at Denver 25, 1/12/13 Playoffs: TIE: at Denver 35, Pittsburgh 35, 9/22/74

40 POINTS:

at Denver 47, Oakland 14, 12/28/14 Broncos: Playoffs: at Denver 42, Jacksonville 17, 12/27/97 Opponents: at New England 43. Denver 21, 11/2/14 Playoffs: vs. Seattle 43, Denver 8, 2/2/14

50 POINTS:

at Denver 51, Tennessee 28, 12/8/13 Broncos:

Has never happened Playoffs:

Oakland 59, at Denver 14, 10/24/10 Opponents: San Francisco 55, Denver 10, 1/28/90 Playoffs:

TWO-POINT CONVERSION:

Broncos: Trevor Siemian pass to Demaryius Thomas, vs. Indianapolis, 9/18/16

Playoffs: Peyton Manning pass to Bennie Fowler, vs. Carolina, 2/7/16

Opponents: Lamar Miller run, vs. Miami, 11/23/14

Has never happened Playoffs:

THREE FIELD GOALS:

Brandon McManus, 4, vs. Indianapolis, 9/18/16 Playoffs: Brandon McManus, 3, vs. Carolina, 2/7/16 Opponents: Cairo Santos, 5, vs. Kansas City, 11/15/15 Chris Boswell, 3, vs. Pittsburgh, 1/17/16 Playoffs:

FOUR FIELD GOALS:

Brandon McManus, 4, vs. Indianapolis, 9/18/16 Broncos: Brandon McManus, 5, vs. Pittsburgh, 1/17/16 Cairo Santos, 5, vs. Kansas City, 11/15/15 Playoffs: Opponents:

Playoffs: Has never happened

FIVE FIELD GOALS:

Broncos: Connor Barth, 5, at San Diego, 12/14/14 Playoffs: Brandon McManus, 5, vs. Pittsburgh, 1/17/16 Cairo Santos, 5, vs. Kansas City, 11/15/15 Opponents:

. Playoffs: Has never happened

SIX FIELD GOALS:

Broncos: Has never happened Playoffs Has never happened

Jeff Wilkins, 6, at St. Louis, 9/10/06 Opponents:

Playoffs: Has never happened

PUNT RETURN FOR A TOUCHDOWN:

Broncos: Omar Bolden, 83 yds., at Indianapolis, 11/8/15 Playoffs: Trindon Holliday, 90 yds., vs. Baltimore, 1/12/13 Julian Edelman, 84 yds., at New England, 11/2/14 Opponents:

Playoffs: Has never happened

KICKOFF RETURN FOR A TOUCHDOWN:

Trindon Holliday, 105 yds., vs. Philadelphia, 9/29/13 Trindon Holliday, 104 yds., vs. Baltimore, 1/12/13 Knile Davis, 108 yds., at Kansas City, 12/1/13 Percy Harvin, 87 yds., vs. Seattle, 2/2/14 Broncos: Plavoffs: Opponents: Playoffs:

INTERCEPTION RETURN FOR A TOUCHDOWN:

Aqib Talib, 46 yds., vs. Indianapolis, 9/18/16 Broncos:

Playoffs: Has never happened

Karlos Dansby, 35 yds., at Cleveland, 10/18/15 Opponents: Playoffs: Malcolm Smith, 69 yds., vs. Seattle, 2/2/14

FUMBLE RETURN FOR A TOUCHDOWN:

Broncos: Shane Ray, 15 yds., vs. Indianapolis, 9/18/16

Playoffs: Malik Jackson, recovered in end zone, vs. Carolina, 2/7/16

Keith McGill, 18 yds., vs. Oakland, 12/28/14 Opponents:

Plavoffs: Has never happened

MISSED FIELD GOAL RETURN FOR A TOUCHDOWN:

Has never happened Broncos: Playoffs: Has never happened

Opponents: Chris McAlister, 107 yds., at Baltimore, 9/30/02

Playoffs: Has never happened

BLOCKED PUNT:

Steven Johnson, vs. Philadelphia, 9/29/13 Broncos:

Playoffs: Has never happened

Jamize Olawale, at Oakland, 12/29/13 Opponents: Playoffs: Blake Spence, vs. N.Y. Jets. 1/17/99

BLOCKED PUNT RETURN FOR A TOUCHDOWN:

Broncos: Steven Johnson, vs. Philadelphia, 9/29/13

Playoffs: Has never happened

Opponents: Alex Bannister, 9 yds., at Seattle, 10/14/01 Playoffs: Travis Davis, 29 yds., vs. Jacksonville, 12/27/97

BLOCKED FIELD GOAL:

Sylvester Williams, at Oakland, 10/11/15 Broncos:

Has never happened Playoffs

Julius Peppers, vs. Chicago, 12/11/11 Opponents:

Playoffs: Has never happened

BLOCKED FIELD GOAL RETURN FOR A TOUCHDOWN:

Louis Wright, 60 yds., vs. San Diego, 11/17/85 Broncos: Has never happened Playoffs:

Cornelius Bennett, 80 yds., at Buffalo, 9/30/90 Opponents:

Playoffs: Has never happened

MISSED POINT-AFTER-TOUCHDOWN ATTEMPT:

Broncos: Brandon McManus (Blocked by Margus Hunt), vs. Indianapolis, 9/18/16

Jason Elam (Blocked by Clyde Simmons), vs. Jacksonville, 1/4/97 Matt Prater (Blocked by Aqib Talib), at Detroit, 9/27/15 Playoffs:

Opponents:

Stephen Gostkowski (kick failed, wide right), vs. New England, 1/24/16 Playoffs:

SAFETY:

Broncos: Richard Rodgers tackled in the end zone by Malik Jackson, vs. Green Bay, 11/1/15 Tony Eason sacked in the end zone by Rulon Jones, vs. New England, 1/4/87 Playoffs: Max Garcia tackled in the end zone by Benson Mayowa, vs. Oakland, 12/13/15 Opponents:

Playoffs: K. Moreno tackled in the end zone by C. Avril, vs. Seattle, 2/2/14

2016 BRONCOS REGULAR SEASON SITUATIONAL RECORDS

SITUATION Reco	ord
when leading after 1st quarter	0-0
wins:	
losses: when leading after 2nd quarter	2-N
wins: vs. Ind. (9/18), at Cin. (9/25)	
losses: when leading after 3rd quarter	2-0
wins: vs. Ind. (9/18), at Cin. (9/25)	2 0
losses: when trailing after 1st quarter	ე_∩
wines: vs. Car. (9/8), at Cin. (9/25)	2-0
losses: when trailing after 2nd quarter	4.0
wines: vs. Car. (9/8)	1-0
losses:	4.0
when trailing after 3rd quarter	1-0
losses:	
when Denver scores first	0-0
losses:	
when opponent scores first	3-0
losses:	
when tied at the half	0-0
losses:	
when Denver rushes for 100 yards	2-0
wins: vs. Car. (9/8), vs. Ind. (9/18) Insses:	
when opponent rushes for 100 yards	2-0
wins: vs. Car. (9/8), at Cin. (9/25) losses:	
when winning turnover margin	2-0
wins: vs. lnd. (9/18), at Cin. (9/25) losses:	
when losing turnover margin	1-0
wins: vs. Car. (9/8) losses:	
when Denver passes for 300 yards	1-0
wins: at Cin. (9/25) losses:	
when opponent passes for 300 yards	0-0
wins: losses:	
	0-0
wins:	
losses: when playing outdoors	3-0
wins: vs. Car. (9/8), vs. Ind. (9/18), at Cin. (9/25)	
losses: when playing on an artificial surface	1-0
wins: , at Cin. (9/25)	
losses: when playing on natural grass	2-0
wines: vs. Car. (9/8), vs. Ind. (9/18)	2-0
losses: when winning the coin toss	∩ _∩
wins:	0-0
losses: when losing the coin toss	2 በ
winer losing the com loss	J-U
losses:	2 n
when scoring 20 or more points	J-U
losses:	0.0
when yielding 20 or more points	Z-U
losses:	
in overtime games	U-U
losses.	

2016 REGULAR SEASON BRONCOS INDIVIDUAL SINGLE-GAME HIGHS

YARDS RUSHING...... 92, C.J. Anderson, vs. Car. (9/8/16)

2016 REGULAR SEASON OPPONENTS INDIVIDUAL SINGLE-GAME HIGHS

YARDS RUSHING	97. Jeremy Hill. at Cin. (9/25/16)
RUSHING ATTEMPTS	
RUSHING TOUCHDOWNS	
YARDS PASSING	
PASS ATTEMPTS	
	21, two times (last Andy Dalton, at Cin., 9/25/16)
	1, two times (last Andrew Luck, vs. Ind., 9/18/16)
PASSES HAD INTERCEPTED	
RECEPTIONS	8, A.J. Green, at Cin. (9/25/16)
RECEIVING YARDS	91, Kelvin Benjamin, vs. Car. (9/8/16)
RECEIVING TOUCHDOWNS	
TOTAL YARDS FROM SCRIMMAGE	
ALL-PURPOSE YARDS	91, Kelvin Benjamin, vs. Car. (9/8/16)
	2, two times (last Adam Vinatieri, vs. Ind., 9/18/16)
TACKLES	
	1, three times (last Darius Butler, vs. Ind., 9/18/16)
	1, five times (last Carlos Dunlap and Will Clarke, at Cin., 9/25/16)
LONGEST RUN FROM SCRIMMAGE	
LONGEST PASS COMPLETION	
LONGEST PASS RECEPTION	· · · · · · · · · · · · · · · · · · ·
LONGEST INTERCEPTION RETURN	
LONGEST PUNT RETURN	,
LONGEST KICKOFF RETURN	- ,
LONGEST PUNT	,
LONGEST FIELD GOAL	52, Adam Vinatieri, vs. Ind. (9/18/16)

2016 REGULAR SEASON BRONCOS TEAM SINGLE-GAME HIGHS AND LOWS

BRONCOS	HIGHS	LOWS
TOTAL FIRST DOWNS	24, vs. Ind. (9/18/16)	21, two times (last at Cin., 9/25/16)
	400, vs. Ind. (9/18/16)	
TOTAL OFFENSIVE PLAYS	65, vs. Ind. (9/18/16)	57, vs. Car. (9/8/16)
NET YARDS RUSHING	148, vs. Car. (9/8/16)	52, at Cin. (9/25/16)
RUSHING ATTEMPTS	31, vs. Ind. (9/18/16)	23, at Cin. (9/25/16)
NET YARDS PASSING	303, at Cin. (9/25/16)	159, vs. Car. (9/8/16)
PASS ATTEMPTS	35, at Cin. (9/25/16)	26, vs. Car. (9/8/16)
	23, at Cin. (9/25/16)	
PASSES HAD INTERCEPTED	2, vs. Car. (9/8/16)	0, at Cin. (9/25/16)
TIMES SACKED	2, two times (last at Cin., 9/25/16)	1, vs. Ind. (9/18/16)
PUNTS	5, at Cin. (9/25/16)	2, vs. Ind. (9/18/16)
GROSS PUNTING AVERAGE	49.0, vs. Ind. (9/18/16)	46.2, at Cin. (9/25/16)
	41.4, at Cin. (9/25/16)	
	2, two times (last vs. Ind., 9/18/16)	
PUNT RETURN YARDS	26, two times (last vs. Ind., 9/18/16)	11, at Cin. (9/25/16)
	3, at Cin. (9/25/16)	
KICKOFF RETURN YARDS	83, at Cin. (9/25/16)	0, two times (last vs. Ind., 9/18/16)
	1, three times (last at Cin., 9/25/16)	
	46, vs. Ind. (9/18/16)	
	8, vs. Ind. (9/18/16)	
	54, vs. Ind. (9/18/16)	
	1, two times (last at Cin., 9/25/16)	
	1, two times (last at Cin., 9/25/16)	
	5, vs. Ind. (9/18/16)	
	1, two times (last at Cin., 9/25/16)	
	1, two times (last at Cin., 9/25/16)	
HIME OF PUSSESSION	30:41, vs. Ind. (9/18/16)	27:41, vs. Uar. (9/8/16)

2016 REGULAR SEASON OPPONENTS TEAM SINGLE-GAME HIGHS AND LOWS

<u>OPPONENTS</u>	HIGHS	LOWS
TOTAL FIRST DOWNS	21, vs. Car. (9/8/16)	. 19, vs. Ind. (9/18/16)
TOTAL NET YARDS	333, vs. Car. (9/8/16)	. 253, vs. Ind. (9/18/16)
TOTAL OFFENSIVE PLAYS	68, vs. Car. (9/8/16)	. 64, at Cin. (9/25/16)
	157, vs. Car. (9/8/16)	
RUSHING ATTEMPTS	32, vs. Car. (9/8/16)	. 21, vs. Ind. (9/18/16)
	189, at Cin. (9/25/16)	
	40, vs. Ind. (9/18/16)	
	21, two times (last at Cin., 9/25/16)	
PASSES HAD INTERCEPTED	, three times (last at Cin., 9/25/16)	
TIMES SACKED	5, vs. Ind. (9/18/16)	. 3, vs. Car. (9/8/16)
PUNTS	5, at Cin. (9/25/16)	. 4, two times (last vs. Ind., 9/18/16)
GROSS PUNTING AVERAGE	63.0, vs. Car. (9/8/16)	. 46.2, at Cin. (9/25/16)
	46.5, vs. Car. (9/8/16)	
	2, two times (last at Cin., 9/25/16)	
	12, vs. Car. (9/8/16)	
	2, two times (last at Cin., 9/25/16)	
	47, vs. Ind. (9/18/16)	
INTERCEPTION RETURNS	2, vs. Car. (9/8/18)	. 0, at Cin. (9/25/16)
INTERCEPTION RETURN YARDS	19, vs. Ind. (9/18/16)	. 0, at Cin. (9/25/16)
PENALTIES	9, at Cin. (9/25/16)	. 8, two times (last vs. Ind., 9/18/16)
	94, vs. Ind. (9/18/16)	
	1, two times (last at Cin., 9/25/16)	
	1, two times (last at Cin., 9/25/16)	
	2, two times (last at Cin., 9/25/16)	
	1, two times (last at Cin., 9/25/16)	
	1, two times (last at Cin., 9/25/16)	
TIME OF PUSSESSION	32:19, vs. Car. (9/8/16)	. 29:19, vs. Ind. (9/18/16)

BRONCOS BIG GAMES VS. TAMPA BAY

BRONCOS ALL-TIME 100-YARD RUSHING GAMES (2 / 2 reg., 0 post) — vs. TAMPA BAY

PLAYER	PERFORMANCE	GAME
Otis Armstrong	18-116, 0 TD	
· ·	•	Sep. 15, 1996, vs. Tampa Bay

BRONCOS ALL-TIME 100-YARD RECEIVING GAMES (0 / 0 reg., 0 post) — vs. TAMPA BAY

BRONCOS ALL-TIME 300-YARD PASSING GAMES (0 / 0 reg., 0 post) — vs. TAMPA BAY

BRONCOS PLAYER CAREER STATS VS. TAMPA BAY

			DEFEN	SIVE	END JA	ARED (CRICK	<u> </u>	s. T <u>A</u>	MPA B	AY _					
	G/S	W-L	UT		Α	TT		S-Yd	s.	I-Yds.	P	D	FF	FR	9	SpTK
9/27/15 vs. T.B.*	1/1	W	1		0	1		0-0		0-0	0		0	0		0
REG. SEASON TOTALS * - w/Houston	1/1	1-0	1		0	1		0-0		0-0	0		0	0		0
			QUART	ERBA	CK AU	STIN [DAVIS	— v	s. TA	AMPA B	AY					
	PASS	SING											RUSHIN	VG		
	G/S	W/L	Att.	Cmp.	Pct.	Yds.	TD	INT	LG	S-Yds.	. Rtg.	Att.	. Yds.	Avg.	LG	TD
9/14/14 at T.B.*	1/1	W	29	22	75.9	235	0	0	27	2-15	99.1		0	0.0	0	0
REG. SEASON TOTALS	1/1	0-1	29	22	75.9	235	0	0	27	2-15	99.1	1	0	0.0	0	0
* -w/St. Louis																
			TIGH	IT END) VIRG	IL GR	EEN –	– vs.	TAM	PA BAY	7					
				RECEIV	ING								RUSHIN	G		
	G/S	W/L	Rec	. Yo	ls.	Avg.	LG	TE			Att.	Yds.	Avg.	. L	.G	TD
12/2/12 vs. T.B.	1/0	W	0	0		0	0	(0	0	0.0	_	_	0
REG. SEASON TOTALS	1/0	1-0	0	0		0	0	()		0	0	0.0	_	_	0
		CC	DRNER	BACK	CHRIS	HAR	RIS JE	₹. —	vs.	TAMPA	BAY					
	G/S	W-L	UT		Α	TT		S-Yd	s.	I-Yds.	P	D	FF	FR		SpTK
12/2/12 vs. T.B.	1/1	W	5		1	6		0-0		0-0	0		0	0		0
REG. SEASON TOTALS	1/1	1-0	5		1	6		0-0		0-0	0		0	0		0
			S	AFETY	SHILO)H KEC) — 1	vs. TA	AMP#	A BAY						
	G/S	W-L	UT		Α	TT		S-Yd	s.	I-Yds.	Р	D	FF	FR		SpTK
11/13/11 at T.B.*	1/0	W	0		0	0		0-0		0-0	0		0	0		0
REG. SEASON TOTALS	1/0	1-0	0		0	0		0-0		0-0	0		0	0		0
* - w/Houston																
		00	TSIDE	LINEE	ACKE	R VON	MILL	.ER —	- vs.	TAMPA	BAY					
	G/S	W-L	UT		Α	TT		S-Yd	s.	I-Yds.	P	D	FF	FR		SpTK
12/2/12 vs. T.B.	1/1	W	6		1	5		1-7		1-26	1		1	0		0
REG. SEASON TOTALS	1/1	1-0	3		2	5		1-7		1-26	1		1	0		0
			TIGH	T END	JOHN	PHILI	LIPS -	– vs.	TAN	IPA BAY	Y					
				RECEIV	ING								RUSHIN	G		
	G/S	W/L	Rec	. Yo	ls.	Avg.	LG	TE)		Att.	Yds.	Avg.	. L	G	TD
9/3/09 at T.B.*	1/0	W	0	0		0	0	()		0	0	0.0	_	_	0
9/3/09 at T.B.*	1/0	W	0	0		0	0	(-		0	0	0.0	-	_	0
9/3/09 vs. T.B.*	1/0	W	0	0		0	0	(-		0	0	0.0	-	_	0
REG. SEASON TOTALS * - w/Dallas	3/0	1-0	0	0		0	0	()		0	0	0.0	-	_	0

BRONCOS PLAYER CAREER STATS VS. TAMPA BAY

			SAFET	Y DARIA	N STEWA	RT — vs. T	AMPA BAY	1			
	G/S	W-L	UT	Α	TT	S-Yds.	I-Yds.	PD	FF	FR	SpTK
12/23/12 at T.B.*	1/0	W	0	0	0	0-0	0-0	0	0	0	1
12/22/13 vs. T.B.*	1/0	W	1	0	1	0-0	0-0	0	0	0	0
10/12/14 at T.B.^	1/1	W	3	0	3	0-0	0-0	0	0	0	0
REG. SEASON TOTALS	-	3-0	4	0	4	0-0	0-0	0	0	0	1
* - w/St. Louis, ^ w/Bal	timore										
			CORN	ERBACK	AQIB TAI	_IB — vs. T <i>i</i>					
	G/S	W-L	UT	Α	TT	S-Yds.	I-Yds.	PD	FF	FR	SpTK
9/22/13 vs. T.B.*	1/1	W	2	1	3	0-0	1-0	1	0	0	0
REG. SEASON TOTALS * - w/New England	1/1	1-0	2	1	3	0-0	1-0	1	0	0	0
		WID	E RECEI	VER DEN	IARYIUS	THOMAS —	vs. TAMF	PA BAY			
			RE	CEIVING					RUSH	ING	
	G/S	W/L	Rec.	Yds.	Avg.	LG TD		Att. Yo	ls. Av	•	G TD
12/2/12 vs. T.B.	1/1	W	8	99	12.4	28 2		0 0	0.0		- 0
REG. SEASON TOTALS	1/1	1-0	8	99	12.4	28 2		0 0	0.0	0 –	<u> </u>
			SA	FETY T.J	. WARD	— vs. TAMI	PA BAY				
	G/S	W-L	UT	Α	TT	S-Yds.	I-Yds.	PD	FF	FR	SpTK
9/12/10 at T.B.*	1/1	L	7	3	10	0-0	0-0	0	0	0	1
REG. SEASON TOTALS	1/1	0-1	7	3	10	0-0	0-0	0	0	0	1
* - w/Cleveland											
		OUTS	DE LINE	BACKER	DEMAR	CUS WARE -					
	G/S	W-L	UT	Α	TT	S-Yds.	I-Yds.	PD	FF	FR	SpTK
11/23/06 vs. T.B.*	1/1	W	2	1	3	0-0	0-0	0	0	0	0
10/26/08 vs. T.B.*	1/1	W	4	1	5	0-0	0-0	1	0	0	0
9/13/09 at T.B.*	1/1	W	4	0	4	0-0	0-0	2	0	0	0
12/17/11 at T.B.*	1/1	W	3	0	3	1-6	0-0	0	0	0	0
9/23/12 vs. T.B.*	1/1	W	2	3	5	2-19	0-0	0	2	0	0
REG. SEASON TOTALS * - w/Dallas	5/5	5-0	15	5	20	3-25	0-0	3	2	0	0
		DE	FENSIV	E LINEM	AN BILLY	' WINN — v	s. TAMPA	BAY			
	G/S	W-L	UT	Α	TT	S-Yds.	I-Yds.	PD	FF	FR	SpTK
11/2/14 vs. T.B.*	1/1	W	0	0	0	0-0	0-0	0	0	0	0
11/29/15 vs. T.B. [^]	1/1	W	0	0	0	0-0	0-0	0	0	0	0
REG. SEASON TOTALS		2-0	0	0	0	0-0	0-0	0	0	0	0
* - w/Cleveland, ^ w/In	ıdianap										
			EFENSI	VE END	DEREK W	OLFE — vs.	TAMPA B	BAY			
	G/S	W-L	UT	Α	TT	S-Yds.	I-Yds.	PD	FF	FR	SpTK
12/2/12 vs. T.B.	1/1	W	2	1	3	0-0	0-0	0	0	0	0
REG. SEASON TOTALS	1/1	1-0	2	1	3	0-0	0-0	0	0	0	0

2016 DENVER BRONCOS NUMERICAL ROSTER

Updated: Sept. 27, 2016									2016	PAR	ICIPA	ΓΙΟΝ
No. Name	Pos.	Ht.	Wt.	Age	Exp.	College	Hometown	How Acq.	GP	GS	DNP	INA
4 Austin Davis	QB	6-2	221	27	5	Southern Mississippi	Meridian, Miss.	FA-'16	0	0	0	3
8 Brandon McManus	K	6-3	201	25	3	Temple	Lansdale, Pa.	T-'14	3	0	0	0
9 Riley Dixon	Р	6-4	221	23	R	Syracuse	Blossvale, N.Y.	D7-'16	3	0	0	0
10 Emmanuel Sanders	WR	5-11	180	29	7	Southern Methodist	Bellville, Texas	UFA-'14	3	3	0	0
11 Jordan Norwood	WR	5-11	180	29	7	Penn State	State College, Pa.	FA-'14	3	2	0	0
12 Paxton Lynch	QB	6-7	244	22	R	Memphis	San Antonio	D1-'16	0	0	3	0
13 Trevor Siemian	QB	6-3	220	24	2	Northwestern	Windermere, Fla.	D7a-'15	3	3 1	0	0
14 Cody Latimer 16 Bennie Fowler	WR WR	6-2 6-1	215 212	23 25	2	Indiana Michigan State	Dayton, Ohio Bloomfield, Mich.	D2-'14 CFA-'14	1	0	0	2
21 Agib Talib	CB	6-1	205	30	9	Kansas	Richardson, Texas	UFA-'14	3	3	0	0
22 C.J. Anderson	RB	5-8	224	25	4	California	Vallejo, Calif.	CFA-'13	3	3	0	0
23 Devontae Booker	RB	5-11	219	24	R	Utah	Sacramento, Calif.	D4-'16	3	0	0	0
25 Chris Harris Jr.	СВ	5-10	199	27	5	Kansas	Bixby, Okla.	CFA-'11	3	3	0	0
26 Darian Stewart	S	5-11	214	28	7	South Carolina	Huntsville, Ala.	UFA-'15	3	3	0	0
29 Bradley Roby	СВ	5-11	194	24	3	Ohio State	Suwanee, Ga.	D1-'14	3	0	0	0
31 Justin Simmons	S	6-2	202	22	R	Boston College	Manassas, Va.	D3-'16	2	0	0	1
32 Andy Janovich	FB	6-1	238	23	R	Nebraska	Gretna, Neb.	D6a-'16	3	1	0	0
33 Shiloh Keo	S	5-11	205	28	5	Idaho	Everett, Wash.	FA-'15	1	0	0	0
34 Will Parks	S	6-1	194	22	R	Arizona	Philadelphia	D6b-'16	3	0	0	0
35 Kapri Bibbs	RB	5-11	203	23	2	Colorado State	Plainfield, III.	CFA-'14	3	0	0	0
36 Kayvon Webster	CB	5-11	198	25	4	South Florida	Opa-locka, Fla.	D3-'13	3	0	0	0
37 Lorenzo Doss	СВ	5-11	187	22	2	Tulane	New Orleans	D5-'15	0	0	0	3
42 Casey Kreiter	LS	6-1	250	26	1	Iowa	DeWitt, Iowa	FA-'16	3	0	0	0
43 T.J. Ward	S	5-10	200	29	7	Oregon	Concord, Calif.	UFA-'14	3	3	0	0
48 Shaquil Barrett 50 Zaire Anderson	OLB	6-2	250	23	3	Colorado State	Baltimore, Md.	CFA-'14 CFA-'15	3	0	0	0
50 Zaire Anderson 51 Todd Davis	ILB ILB	5-11 6-1	220 230	24 24	1	Nebraska	Philadelphia	W-'14	3	0	0	0
52 Corey Nelson	ILB	6-1	226	24	3	Sacramento State Oklahoma	Lancaster, Calif. Dallas	vv- 14 D7-'14	3	0	0	0
53 James Ferentz	C	6-2	285	27	2	lowa	Iowa City, Iowa	W-'15	1	0	2	0
54 Brandon Marshall	ILB	6-1	250	27	5	Nevada	Las Vegas	FA-'13	3	3	0	0
56 Shane Ray	OLB	6-3	245	23	2	Missouri	Shawnee Mission, Kan.	D1-'15	3	1	0	0
57 Dekoda Watson	OLB	6-2	240	28	7	Florida State	Aiken, S.C.	UFA-'16	3	0	0	0
58 Von Miller	OLB	6-3	250	27	6	Texas A&M	DeSoto, Texas	D1-'11	3	3	0	0
60 Connor McGovern	G	6-4	306	23	R	Missouri	Fargo, N.D.	D5-'16	0	0	0	3
61 Matt Paradis	С	6-3	300	26	2	Boise State	Council, Idaho	D6-'14	3	3	0	0
71 Donald Stephenson	Т	6-6	312	28	5	Oklahoma	Kansas City, Mo.	UFA-'16	2	2	0	1
73 Russell Okung	Т	6-5	310	27	7	Oklahoma State	Richmond, Texas	UFA-'16	3	3	0	0
74 Ty Sambrailo	OL	6-5	315	24	2	Colorado State	Watsonville, Calif.	D2-'15	1	1	0	2
76 Max Garcia	G	6-4	309	24	2	Florida	Norcross, Ga.	D4-'15	3	3	0	0
77 Darrion Weems	OL	6-5	310	28	4	Oregon	Winnetka, Calif.	FA-'16	3	0	0	0
79 Michael Schofield	OL	6-6	301	25	3	Michigan	Orland Park, III.	D3-'14	3	3	0	0
82 Jeff Heuerman	TE	6-5	255	23	2	Ohio State	Naples, Fla.	D3-'15	1	0	0	2
85 Virgil Green	TE TE	6-5 6-5	255 251	28 29	6 8	Nevada	Tulare, Calif.	D7a-'11 FA-'16	2	1	0	1
86 John Phillips 87 Jordan Taylor	WR	6-5	210	29	1	Virginia Rice	Hot Springs, Va. Denison, Texas	CFA-'15	3	0	0	0
88 Demaryius Thomas	WR	6-3	229	28	7	Georgia Tech	Montrose, Ga.	D1a-'10	3	3	0	0
92 Sylvester Williams	NT	6-2	313	27	4	North Carolina	Jefferson City, Mo.	D1-'13	3	3	0	0
93 Jared Crick	DE	6-4	285	27	5	Nebraska	Cozad, Neb.	UFA-'16	3	3	0	0
94 DeMarcus Ware	OLB	6-4	258	34	12	Troy	Auburn, Ala.	UFA-'14	2	2	0	1
95 Derek Wolfe	DE	6-5	285	26	5	Cincinnati	Lisbon, Ohio	D2a-'12	3	3	0	0
97 Billy Winn	DE	6-4	300	27	5	Boise State	Las Vegas	FA-'16	3	0	0	0
98 Darius Kilgo	NT	6-3	319	24	2	Maryland	Charlotte, N.C.	D6-'15	3	0	0	0
99 Adam Gotsis	DE	6-4	287	24	R	Georgia Tech	Melbourne, Australia	D2-'16	3	0	0	0
INJURED RESERVE												
67 Sam Brenner	C/G	6-2	310	26	4	Utah	Oceanside, Calif.	W-'15	0	0	0	0
96 Vance Walker	DE	6-2	305	29	8	Georgia Tech	Fort Mill, S.C.	FA-'15	0	0	0	0
PRACTICE SQUAD												
17 Mose Frazier	WR	5-11	190	23	R	Memphis	Memphis, Tenn.	CFA-'16	0	0	0	0
19 Kalif Raymond	WR	5-9	160	22	R	College of the Holy Cross	Lawrencville, Ga.	CFA-'16	0	0	0	0
39 Taurean Nixon	CB	5-10	187	25	2	Tulane Duke	Baton Rouge, La.	D7b-'15	0	0	0	0
40 Juwan Thompson 45 Reshard Cliett	RB LB	5-11 6-2	225 222	24 24	3 1	South Florida	Fairburn, Ga. Thomasville, Ga.	CFA-'14 FA-'16	0	0	0	0
55 Dillon Day	C	6-4	299	24	1	Mississippi State	West Monroe, La.	CFA-'15	0	0	0	0
59 Vontarrius Dora	OLB	6-4	256	24	R	Louisiana Tech	West Point, Miss.	CFA-15 CFA-'16	0	0	0	0
64 Justin Murray	T	6-5	304	23	R	Cincinnati	Cincinnati, Ohio	CFA-'16	0	0	0	0
84 Henry Krieger-Coble	TE	6-4	248	24	R	lowa	Mount Pleasant, Iowa	CFA-'16	0	0	0	0
90 Kyle Peko	NT	6-1	305	23	R	Oregon State	La Habra, Calif.	CFA-'16	0	0	0	2
,		-		-		COACHING STAFF	-,	-				

COACHING STAFF

Gary Kubiak - Head Coach; Rick Dennison - Offensive Coordinator; Wade Phillips - Defensive Coordinator; Joe DeCamillis - Special Teams Coordinator; Clancy Barone - Offensive Line; Chris Beake - Defensive Assistant/Defensive Line; Samson Brown - Assistant Secondary; Tony Coaxum - Assistant Special Teams; James Cregg - Assistant Offensive Line; Mike Eubanks - Assistant Strength and Conditioning; Reggie Herring - Linebackers; Greg Knapp - Quarterbacks/Passing Game Coordinator; Bill Kollar - Defensive Line; Klint Kubiak - Offensive Assistant/QBs; Anthony Lomando - Assistant Strength & Conditioning; Dennis Love - Assistant Strength & Conditioning; Marc Lubick - Assistant Wide Receivers; Fred Pagac - Outside Linebackers; Brian Pariani - Tight Ends; Luke Richesson - Strength & Conditioning; Eric Studesville - Running Backs; Tyke Tolbert - Wide Receivers; Joe Woods - Defensive Backs

2016 DENVER BRONCOS ALPHABETICAL ROSTER

Updated: Sept. 27, 2016									2016	PAR	TICIPAT	ION
No. Name	Pos.	Ht.	Wt.	Age	Exp.	College	Hometown	How Acq.	GP	GS	DNP	INA
22 Anderson, C.J.	RB	5-8	224	25	4	California	Vallejo, Calif.	CFA-'13	3	3	0	0
50 Anderson, Zaire	ILB	5-11	220	24	1	Nebraska	Philadelphia	CFA-'15	3	0	0	0
48 Barrett, Shaquil	OLB	6-2	250	23	3	Colorado State	Baltimore, Md.	CFA-'14	3	0	0	0
35 Bibbs, Kapri	RB	5-11	203	23	2	Colorado State	Plainfield, III.	CFA-'14	3	0	0	0
23 Booker, Devontae	RB	5-11	219	24	R	Utah	Sacramento, Calif.	D4-'16	3	0	0	0
93 Crick, Jared	DE	6-4	285	27	5	Nebraska	Cozad, Neb.	UFA-'16	3	3	0	0
4 Davis, Austin	QB	6-2	221	27	5	Southern Mississippi	Meridian, Miss.	FA-'16	0	0	0	3
51 Davis, Todd	ILB	6-1	230	24	3	Sacramento State	Lancaster, Calif.	W-'14	3	3	0	0
9 Dixon, Riley	P	6-4	221	23	R	Syracuse	Blossvale, N.Y.	D7-'16	3	0	0	0
37 Doss, Lorenzo 53 Ferentz, James	CB C	5-11 6-2	187 285	22 27	2	Tulane Iowa	New Orleans Iowa City, Iowa	D5-'15	0	0	0 2	3
16 Fowler, Bennie	WR	6-1	212	25	2	Michigan State	Bloomfield, Mich.	W-'15 CFA-'14	1	0	0	2
76 Garcia, Max	G	6-4	309	24	2	Florida	Norcross, Ga.	D4-'15	3	3	0	0
99 Gotsis, Adam	DE	6-4	287	24	R	Georgia Tech	Melbourne, Australia	D2-'16	3	0	0	0
85 Green, Virgil	TE	6-5	255	28	6	Nevada	Tulare, Calif.	D7a-'11	2	1	0	1
25 Harris Jr., Chris	СВ	5-10	199	27	5	Kansas	Bixby, Okla.	CFA-'11	3	3	0	0
82 Heuerman, Jeff	TE	6-5	255	23	2	Ohio State	Naples, Fla.	D3-'15	1	0	0	2
32 Janovich, Andy	FB	6-1	238	23	R	Nebraska	Gretna, Neb.	D6a-'16	3	1	0	0
33 Keo, Shiloh	S	5-11	205	28	5	Idaho	Everett, Washi.	FA-'15	1	0	0	0
98 Kilgo, Darius	NT	6-3	319	24	2	Maryland	Charlotte, N.C.	D6-'15	3	0	0	0
42 Kreiter, Casey	LS	6-1	250	26	1	lowa	DeWitt, Iowa	FA-'16	3	0	0	0
14 Latimer, Cody	WR	6-2	215	23	3	Indiana	Dayton, Ohio	D2-'14	3	1	0	0
12 Lynch, Paxton	QB	6-7	244	22	R	Memphis	San Antonio	D1-'16	0	0	3	0
54 Marshall, Brandon	ILB	6-1	250	27	5	Nevada	Las Vegas	FA-'13	3	3	0	0
60 McGovern, Connor	G	6-4	306	23	R	Missouri	Fargo, N.D.	D5-'16	0	0	0	3
8 McManus, Brandon	K	6-3	201	25	3	Temple	Lansdale, Pa.	T-'14	3	0	0	0
58 Miller, Von	OLB	6-3	250	27	6	Texas A&M	DeSoto, Texas	D1-'11	3	3	0	0
52 Nelson, Corey	ILB	6-1	226	24	3	Oklahoma	Dallas	D7-'14	3	0	0	0
11 Norwood, Jordan	WR	5-11	180	29	7	Penn State	State College, Pa.	FA-'14	3	2	0	0
73 Okung, Russell	Т	6-5	310	27	7	Oklahoma State	Richmond, Texas	UFA-'16	3	3	0	0
61 Paradis, Matt	С	6-3	300	26	2	Boise State	Council, Idaho	D6-'14	3	3	0	0
34 Parks, Will	S	6-1	194	22	R	Arizona	Philadelphia	D6b-'16	3	0	0	0
86 Phillips, John	TE	6-5	251	29	8	Virginia	Hot Springs, Va.	FA-'16	3	1	0	0
56 Ray, Shane	OLB	6-3	245	23	2	Missouri	Shawnee Mission, Kan.	D1-'15	3	1	0	0
29 Roby, Bradley	CB	5-11	194	24	3	Ohio State	Suwanee, Ga.	D1-'14	3	0	0	0
74 Sambrailo, Ty	OL	6-5	315	24	2	Colorado State	Watsonville, Calif.	D2-'15	1	1	0	2
10 Sanders, Emmanuel	WR	5-11	180	29	7	Southern Methodist	Bellville, Texas	UFA-'14	3	3	0	0
79 Schofield, Michael	OL	6-6	301	25	3	Michigan	Orland Park, III.	D3-'14	3	3	0	0
13 Siemian, Trevor	QB	6-3	220	24	2	Northwestern	Windermere, Fla.	D7a-'15	3	3	0	0
31 Simmons, Justin	S	6-2	202	22	R	Boston College	Manassas, Va.	D3-'16	2	0	0	1
71 Stephenson, Donald	T	6-6	312	28	5	Oklahoma	Kansas City, Mo.	UFA-'16	2	2	0	1
26 Stewart, Darian	S	5-11	214	28	7	South Carolina	Huntsville, Ala.	UFA-'15	3	3	0	0
21 Talib, Aqib	CB	6-1	205	30	9	Kansas	Richardson, Texas	UFA-'14	3	3	0	0
87 Taylor, Jordan	WR	6-5	210	24	1	Rice	Sherman, Texas	CFA-'15	3	0	0	0
88 Thomas, Demaryius	WR	6-3	229	28	7	Georgia Tech	Montrose, Ga.	D1a-'10	3	3	0	0
43 Ward, T.J. 94 Ware, DeMarcus	S	5-10	200	29	7	Oregon	Concord, Calif.	UFA-'14	3	3 2	0	0
•	OLB	6-4 6-2	258 240	34 28	12 7	Troy	Auburn, Ala.	UFA-'14	2	0	0	1
57 Watson, Dekoda 36 Webster, Kayvon	OLB CB	5-11	198	25	4	Florida State South Florida	Aiken, S.C. Opa-locka, Fla.	UFA-'16 D3-'13	3	0	0	0
77 Weems, Darrion	OL	6-5	310	28	4	Oregon	Winnetka, Calif.	FA-'16	3	0	0	0
92 Williams, Sylvester	NT	6-2	313	27	4	North Carolina	Jefferson City, Mo.	D1-'13	3	3	0	0
97 Winn, Billy	DE	6-4	300	27	5	Boise State	Las Vegas	FA-'16	3	0	0	0
95 Wolfe, Derek	DE	6-5	285	26	5	Cincinnati	Lisbon, Ohio	D2a-'12	3	3	0	0
INJURED RESERVE	-	0.5	200		3	Ciricimida	Lisbori, Gillo	520 12	3	9		Ū
67 Brenner, Sam	C/G	6-2	310	26	4	Utah	Oceanside, Calif.	W-'15	0	0	0	0
96 Walker, Vance	DE	6-2	305	29	8	Georgia Tech	Fort Mill, S.C.	FA-'15	0	0	0	0
PRACTICE SQUAD									-	-		-
45 Cliett, Reshard	LB	6-2	222	24	1	South Florida	Thomasville, Ga.	FA-'16	0	0	0	0
55 Day, Dillon	С	6-4	299	24	1	Mississippi State	West Monroe, La.	CFA-'15	0	0	0	0
59 Dora, Vontarrius	OLB	6-4	256	24	R	Louisiana Tech	West Point, Miss.	CFA-'16	0	0	0	0
17 Frazier, Mose	WR	5-11	190	23	R	Memphis	Memphis, Tenn.	CFA-'16	0	0	0	0
84 Krieger-Coble, Henry	TE	6-4	248	24	R	lowa	Mount Pleasant, Iowa	CFA-'16	0	0	0	0
64 Murray, Justin	Т	6-5	304	23	R	Cincinnati	Cincinnati, Ohio	CFA-'16	0	0	0	0
39 Nixon, Taurean	СВ	5-10	187	25	2	Tulane	Baton Rouge, La.	D7b-'15	0	0	0	0
90 Peko, Kyle	NT	6-1	305	23	R	Oregon State	La Habra, Calif.	CFA-'16	0	0	0	2
19 Raymond, Kalif	WR	5-9	160	22	R	College of the Holy Cross	Lawrencville, Ga.	CFA-'16	0	0	0	0
40 Thompson, Juwan	RB	5-11	225	24	3	Duke	Fairburn, Ga.	CFA-'14	0	0	0	0
						COACHING STAFF						

COACHING STAFF

Gary Kubiak - Head Coach; Rick Dennison - Offensive Coordinator; Wade Phillips - Defensive Coordinator; Joe DeCamillis - Special Teams Coordinator; Clancy Barone - Offensive Line; Chris Beake - Defensive Assistant/Defensive Line; Samson Brown - Assistant Secondary; Tony Coaxum - Assistant Special Teams; James Cregg - Assistant Offensive Line; Mike Eubanks - Assistant Strength and Conditioning; Reggie Herring - Linebackers; Greg Knapp - Quarterbacks/Passing Game Coordinator; Bill Kollar - Defensive Line; Klint Kubiak - Offensive Assistant/QBs; Anthony Lomando - Assistant Strength & Conditioning; Dennis Love - Assistant Strength & Conditioning; Marc Lubick - Assistant Wide Receivers; Fred Pagac - Outside Linebackers; Brian Pariani - Tight Ends; Luke Richesson - Strength & Conditioning; Eric Studesville - Running Backs; Tyke Tolbert - Wide Receivers; Joe Woods - Defensive Backs

2016 DENVER BRONCOS POSITION-BY-POSITION ROSTER

Updated: Sept. 27, 2016

OFFENSE							DEFENSE						
QUARTERBACKS (3)							DEFENSIVE LINE (6)						
No. Name	Pos.	Ht.	Wt.	Age	Exp.	College	No. Name	Pos.	Ht.	Wt.	Age	Exp.	College
4 Davis, Austin	QB	6-2	221	27	5	Southern Mississippi	93 Crick, Jared	DE	6-4	285	27	5	Nebraska
12 Lynch, Paxton	QB	6-7	245	22	R	Memphis	99 Gotsis, Adam	DE	6-5	282	24	R	Georgia Tech
13 Siemian, Trevor	QB	6-3	220	24	2	Northwestern	98 Kilgo, Darius	NT	6-3	319	24	2	Maryland
							92 Williams, Sylvester	NT	6-2	313	27	4	North Carolina
RUNNING BACKS (4)							97 Winn, Billy	DE	6-4	300	27	5	Boise State
No. Name	Pos.	Ht.	Wt.	Age	Exp.	College	95 Wolfe, Derek	DE	6-5	285	26	5	Cincinnati
22 Anderson, C.J.	RB	5-8	224	25	4	California							
35 Bibbs, Kapri	RB	5-11	203	23	2	Colorado State	LINEBACKERS (9)						
23 Booker, Devontae	RB	5-11	212	24	R	Utah	No. Name	Pos.	Ht.	Wt.	Age	Exp.	College
32 Janovich, Andy	FB	6-1	225	23	R	Nebraska	50 Anderson, Zaire	ILB	5-11	220	24	1	Nebraska
							48 Barrett, Shaquil	OLB	6-2	250	23	3	Colorado State
WIDE RECEIVERS (6)							51 Davis, Todd	ILB	6-1	230	24	3	Sacramento State
No. Name	Pos.	Ht.	Wt.	Age	Ехр.	College	54 Marshall, Brandon	ILB	6-1	250	27	5	Nevada
16 Fowler, Bennie	WR	6-1	212	25	2	Michigan State	58 Miller, Von	OLB	6-4	250	27	6	Texas A&M
14 Latimer, Cody	WR	6-2	215	23	3	Indiana	52 Nelson, Corey	ILB	6-5	226	24	3	Oklahoma
11 Norwood, Jordan	WR	5-11	180	29	7	Penn State	56 Ray, Shane	OLB	6-3	245	23	2	Missouri
10 Sanders, Emmanuel	WR	5-11	180	29	7	Southern Methodist	94 Ware, DeMarcus	OLB	6-4	258	34	12	Troy
87 Taylor, Jordan	WR	6-5	210	24	1	Rice	57 Watson, Dekoda	OLB	6-2	240	28	7	Florida State
88 Thomas, Demaryius	WR	6-3	229	28	7	Georgia Tech							
							DEFENSIVE BACKS (10)						
TIGHT ENDS (3)							No. Name	Pos.	Ht.	Wt.	Age	Exp.	College
No. Name	Pos.	Ht.	Wt.	Age	Ехр.	College	37 Doss, Lorenzo	СВ	5-11	187	22	2	Tulane
85 Green, Virgil	TE	6-5	255	28	6	Nevada	25 Harris Jr., Chris	СВ	5-10	199	27	5	Kansas
82 Heuerman, Jeff	TE	6-5	255	23	2	Ohio State	33 Keo, Shiloh	S	5-11	205	28	5	Idaho
86 Phillips, John	TE	6-5	251	29	8	Virginia	34 Parks, Will	S	6-1	194	22	R	Arizona
							29 Roby, Bradley	СВ	5-11	194	24	3	Ohio State
OFFENSIVE LINEMEN (9)							31 Simmons, Justin	S	6-3	187	22	R	Boston College
No. Name	Pos.	Ht.	Wt.	Age	Ехр.	College	26 Stewart, Darian	S	5-11	214	28	7	South Carolina
53 Ferentz, James	С	6-2	285	27	2	lowa	21 Talib, Aqib	СВ	6-1	205	30	9	Kansas
76 Garcia, Max	G	6-4	309	23	2	Florida	43 Ward, T.J.	S	5-10	200	29	7	Oregon
60 McGovern, Connor	G	6-4	306	23	R	Missouri	36 Webster, Kayvon	СВ	5-11	198	25	4	South Florida
73 Okung, Russell	Т	6-5	310	27	7	Oklahoma State	, ,						
61 Paradis, Matt	С	6-3	300	26	2	Boise State	SPECIALISTS (3)						
74 Sambrailo, Ty	OL	6-5	315	24	2	Colorado State	No. Name	Pos.	Ht.	Wt.	Age	Exp.	College
79 Schofield, Michael	OL	6-6	301	25	3	Michigan	9 Dixon, Riley	P	6-5	207	23	R	Syracuse
71 Stephenson, Donald	T	6-6	312	28	5	Oklahoma	42 Kreiter, Casey	LS	6-1	250	26	1	lowa
			-	-	-		//	-	-		-		

POSITION-BY-POSITION BREAKDOWN

Position	No.	Position	No.
Quarterbacks	3	Defensive Linemen	6
Running Backs	4	Defensive Ends	4
Wide Receivers	6	Nose Tackles	2
Tight Ends/Fullbacks	4	Linebackers	9
Offensive Linemen	10	Inside Linebackers	4
Centers	3	Outside Linebackers	5
Guards	2	Defensive Backs	10
Tackles	2	Cornerbacks	5

2016 DENVER BRONCOS DEPTH CHART

Updated: Sept. 27, 2016

0				N	C	
v	г	г	ᆫ	IV	3	_

WR	88 Demaryius Thomas	16 Bennie Fowler	87 Jordan Taylor
LT	73 Russell Okung	74 Ty Sambrailo	
LG	76 Max Garcia	60 Connor McGovern	
С	61 Matt Paradis	53 James Ferentz	
RG	79 Michael Schofield	77 Darrion Weems	
RT	71 Donald Stephenson	74 Ty Sambrailo	
TE	85 Virgil Green	82 Jeff Heuerman	86 John Phillips
WR	10 Emmanuel Sanders	14 Cody Latimer	11 Jordan Norwood
RB	22 C.J. Anderson	23 Devontae Booker	35 Kapri Bibbs
QB	13 Trevor Siemian	12 Paxton Lynch	4 Austin Davis
FB	32 Andy Janovich		

DEFENSE

22121102				
DE	95 Derek Wolfe	97 Billy Winn		
NT	92 Sylvester Williams	98 Darius Kilgo		
DE	93 Jared Crick	99 Adam Gotsis		
SLB	58 Von Miller	48 Shaquil Barrett	57 Dekoda Watson	
WLB	94 DeMarcus Ware	56 Shane Ray		
ILB	54 Brandon Marshall	52 Corey Nelson		
ILB	51 Todd Davis	50 Zaire Anderson		
LCB	21 Aqib Talib	36 Kayvon Webster		
RCB	25 Chris Harris Jr.	29 Bradley Roby	37 Lorenzo Doss	
SS	43 T.J. Ward	34 Will Parks	33 Shiloh Keo	
FS	26 Darian Stewart	31 Justin Simmons		

SPECIAL TEAMS

PK	8	Brandon McManus		
КО	8	Brandon McManus		
Р	<u>9</u>	Riley Dixon		
Н	<u>9</u>	Riley Dixon		
LS	42	Casey Kreiter		
KR	14	Cody Latimer	11	Jordan Norwood
PR	11	Jordan Norwood	10	Emmanuel Sanders

Rookies Underlined

PRONUNCIATION GUIDE

Zaire Anderson (zye-AIR)	Matt Paradis (PARE-uh-diss)
Kapri Bibbs (kuh-PREE)	Ty Sambrailo (sam-BRYE-lo)
James Ferentz (FAIR-ins)	Michael Schofield (SKO-field)
Jeff Heuerman (higherman)	Trevor Siemian (sim-EE-in)
Shiloh Keo (SHY-lo KAY-oh)	Aqib Talib (UH-keeb TUH-leeb)
Russell Okung (oh-KOONG)	Demaryius Thomas (duh-MARE-ee-us)

2016 DENVER BRONCOS ROSTER BY EXPERIENCE

Updated: Sept. 27, 2016 No. Name	Pos.	Ht.	Wt.	Age	Ехр	. College	Hometown	How Acq.
94 DeMarcus Ware	OLB	6-4	258	34	12	12 (1) Troy	Auburn, Ala.	UFA-'14
						9 (1)		
21 Aqib Talib	СВ	6-1	205	30	9	Kansas 8 (1)	Richardson, Texas	UFA-'14
86 John Phillips	TE	6-5	251	29	8	Virginia 7 (7)	Hot Springs, Va.	FA-'16
10 Emmanuel Sanders	WR	5-11	180	29	7	Southern Methodist	Bellville, Texas	UFA-'14
11 Jordan Norwood	WR	5-11	180	29	7	Penn State	State College, Pa.	FA-'14
26 Darian Stewart	S	5-11	214	28	7	South Carolina	Huntsville, Ala.	UFA-'15
43 T.J. Ward	S	5-10	200	29	7	Oregon	Concord, Calif.	UFA-'14
57 Dekoda Watson	OLB	6-2	240	28	7	Florida State	Aiken, S.C.	UFA-'16
73 Russell Okung	Т	6-5	310	27	7	Oklahoma State	Richmond, Texas	UFA-'16
88 Demaryius Thomas	WR	6-3	229	28	7	Georgia Tech 6 (2)	Montrose, Ga.	D1a-'10
58 Von Miller	OLB	6-3	250	27	6	Texas A&M	DeSoto, Texas	D1-'11
85 Virgil Green	TE	6-5	255	28	6	Nevada 5 (8)	Tulare, Calif.	D7a-'11
4 Austin Davis	QB	6-2	221	27	5	Southern Mississippi	Meridian, Miss.	FA-'16
25 Chris Harris Jr.	СВ	5-10	199	27	5	Kansas	Bixby, Okla.	CFA-'11
33 Shiloh Keo	S	5-11	205	28	5	Idaho	Everett, Wash.	FA-'15
54 Brandon Marshall	ILB	6-1	250	27	5	Nevada	Las Vegas	FA-'13
71 Donald Stephenson	Т	6-6	312	28	5	Oklahoma	Kansas City, Mo.	UFA-'16
93 Jared Crick	DE	6-4	285	27	5	Nebraska	Cozad, Neb.	UFA-'16
95 Derek Wolfe	DE	6-5	285	26	5	Cincinnati	Lisbon, Ohio	D2a-'12
97 Billy Winn	DE	6-4	300	27	5	Boise State	Las Vegas	FA-'16
•						4 (4)	-	
22 C.J. Anderson	RB	5-8	224	25	4	California	Vallejo, Calif.	CFA-'13
36 Kayvon Webster	СВ	5-11	198	25	4	South Florida	Opa-locka, Fla.	D3-'13
77 Darrion Weems	Т	6-5	310	28	4	Oregon	Winnetka, Calif.	FA-'16
92 Sylvester Williams	NT	6-2	313	27	4	North Carolina 3 (7)	Jefferson City, Mo.	D1-'13
8 Brandon McManus	K	6-3	201	25	3	Temple	Lansdale, Pa.	FA-'14
14 Cody Latimer	WR	6-2	215	23	3	Indiana	Dayton, Ohio	D2-'14
29 Bradley Roby	СВ	5-11	194	24	3	Ohio State	Suwanee, Ga.	D1-'14
48 Shaquil Barrett	OLB	6-2	250	23	3	Colorado State	Baltimore, Md.	CFA-'14
51 Todd Davis	ILB	6-1	230	24	3	Sacramento State	Lancaster, Calif.	W-'14
52 Corey Nelson	ILB	6-1	226	24	3	Oklahoma	Dallas	D7-'14
79 Michael Schofield	OL	6-6	301	25	3	Michigan 2 (11)	Orland Park, Ill.	D3-'14
13 Trevor Siemian	QB	6-3	220	24	2	Northwestern	Windermere, Fla.	D7a-'15
16 Bennie Fowler	WR	6-1	212	25	2	Michigan State	Bloomfield, Mich.	CFA-'14
35 Kapri Bibbs	RB	5-11	203	23	2	Colorado State	Plainfield, III.	CFA-'14
37 Lorenzo Doss	СВ	5-11	187	22	2	Tulane	New Orleans	D5-'15
53 James Ferentz	С	6-2	285	27	2	lowa	Iowa City, Iowa	W-'15
56 Shane Ray	OLB	6-3	245	23	2	Missouri	Shawnee Mission, Kan.	D1-'15
61 Matt Paradis	С	6-3	300	26	2	Boise State	Council, Idaho	D6-'14
76 Max Garcia	G	6-4	309	24	2	Florida	Norcross, Ga.	D4-'15
74 Ty Sambrailo	OL	6-5	315	24	2	Colorado State	Watsonville, Calif.	D2-'15
82 Jeff Heuerman	TE	6-5	255	23	2	Ohio State	Naples, Fla.	D3-'15
98 Darius Kilgo	NT	6-3	319	24	2	Maryland 1 (3)	Charlotte, N.C.	D6-'15
42 Casey Kreiter	LS	6-1	250	26	1	Iowa	DeWitt, Iowa	FA-'16
50 Zaire Anderson	ILB	5-11	220	24	1	Nebraska	Philadelphia	CFA-'15
87 Jordan Taylor	WR	6-5	210	24	1	Rice	Sherman, Texas	CFA-'15
						R (8)		
9 Riley Dixon	Р	6-4	22	23	R	Syracuse	Blossvale, N.Y.	D7-'16
12 Paxton Lynch	QB	6-7	244	22	R	Memphis	San Antonio	D1-'16
23 Devontae Booker	RB	5-11	219	24	R	Utah	Sacramento, Calif.	D4-'16
31 Justin Simmons	S	6-2	202	22	R	Boston College	Manassas, Va.	D3-'16
32 Andy Janovich	FB	6-1	238	23	R	Nebraska	Gretna, Neb.	D6a-'16
34 Will Parks	S	6-1	194	22	R	Arizona	Philadelphia	D6b-'16
60 Connor McGovern	G	6-4	306	23	R	Missouri	Fargo, N.D.	D5-'16
99 Adam Gotsis	DE Bisk Donni	6-4	287	24	R	Georgia Tech	Melbourne, Australia	D2-'16
							Coordinator; Joe DeCamillis - own - Assistant Secondary; T	

Gary Kubiak - Head Coach; Rick Dennison - Offensive Coordinator; Wade Phillips - Defensive Coordinator; Joe DeCamillis - Special Teams Coordinator; Clancy Barone - Offensive Line; Chris Beake - Defensive Assistant; Samson Brown - Assistant Secondary; Tony Coaxum - Assistant Special Teams; James Cregg - Assistant Offensive Line; Mike Eubanks - Assistant Strength; Reggie Herring - Linebackers; Greg Knapp - Quarterbacks/Passing Game Coordinator; Bill Kollar - Defensive Line; Klint Kubiak - Offensive Assistant/QBs; Anthony Lomando - Assistant Strength & Conditioning; Dennis Love - Assistant Strength & Conditioning; Marc Lubick - Assistant Wide Receivers; Fred Pagac - Outside Linebackers; Brian Pariani - Tight Ends; Luke Richesson - Strength & Conditioning; Eric Studesville - Running Backs; Tyke Tolbert - Wide Receivers; Joe Woods - Defensive Backs

HOW THE 2016 BRONCOS WERE BUILT

J	pda	ted:	: Sept.	27.	2016
---	-----	------	---------	-----	------

YEAR	DRAFT/CFA	FREE AGENT	TRADE/WAIVERS
2010	WR Demaryius Thomas (Rd. 1a)		
2011	TE Virgil Green (Rd. 7a)		
	CB Chris Harris Jr. (CFA)		
	OLB Von Miller (Rd. 1)		
2012	DE Derek Wolfe (Rd. 2a)	ILB Brandon Marshall	
2013	RB C.J. Anderson (CFA)		
	CB Kayvon Webster (Rd. 3)		
	NT Sylvester Williams (Rd. 1)		
2014	OLB Shaquil Barrett (CFA)	WR Jordan Norwood	LB Todd Davis (W-N.O.)
	RB Kapri Bibbs (CFA)	WR Emmanuel Sanders (UFA-Pit.)	K Brandon McManus (T-NYG)
	WR Bennie Fowler (CFA)	CB Aqib Talib (UFA-N.E.)	
	WR Cody Latimer (Rd. 2)	S T.J. Ward (UFA-Cle.)	
	ILB Corey Nelson (Rd. 7)	OLB DeMarcus Ware	
	C Matt Paradis (Rd. 6)		
	CB Bradley Roby (Rd. 1)		
	OL Michael Schofield (Rd. 3)		
2015	ILB Zaire Anderson (CFA)	S Darian Stewart (UFA-Bal.)	Sam Brenner (W-Mia.)
	CB Lorenzo Doss (Rd. 5)	DE Vance Walker	James Ferentz (W-Hou.)
	G/C Max Garcia (Rd. 4)	S Shiloh Keo	
	TE Jeff Heuerman (Rd. 3)		
	NT Darius Kilgo (Rd. 6)		
	OLB Shane Ray (Rd. 1)		
	OL Ty Sambrailo (Rd. 2)		
	QB Trevor Siemian (Rd. 7a)		
	WR Jordan Taylor (CFA)		
2016	RB Devonte Booker (Rd. 4)	DE Jared Crick (UFA- Hou.)	
	P Riley Dixon (Rd. 7)	QB Austin Davis	
	DE Adam Gotsis (Rd. 2)	LS Casey Kreiter	
	FB Andy Janovich (Rd. 6a)	T Russell Okung (UFA- Sea.)	
	QB Paxton Lynch (Rd. 1)	TE John Phillips	
	G Connor McGovern (Rd. 5)	T Donald Stephenson (UFA- K.C.)	
	S Will Parks (Rd. 6b)	LB Dekoda Watson (UFA- N.E.)	
	S Justin Simmons (Rd. 3)	T Darion Weems	
		DE Billy Winn	

Italics denote players not on team's active roster

DENVER BRONCOS 2015-16 TRANSACTIONS — by date/by player (Updated Sept. 27, 2016)

DV DATE	İ		Signed C Dillon Doy to practice aggred		Cigned T Kula Daharta to futura contract
BY DATE 8/2/15	Signed T Charles Sweeton		Signed C Dillon Day to practice squad Signed DE Chuka Ndulue to practice squad		Signed T Kyle Roberts to future contract Signed WR Jordan Taylor to future contract
8/3/15	•		• • •		•
0/3/13	Signed WR Corbin Louks		Signed OLB Danny Mason to practice squad		Signed DE George Uko to future contract
0/4/45	Waived/Injured T Connor Rains		Signed CB Taurean Nixon to practice squad	0/00/40	Waived WR Jace Davis
8/4/15	Placed T Connor Rains on injured reserve	0/7/45	Signed WR Jordan Taylor to practice squad	2/22/16	Signed TE Richard Gordon
8/6/15	Signed Sione Fua	9/7/15	Signed RB Kapri Bibbs to practice squad	0.10.14.0	Signed NT Phil Taylor
	Waived P Karl Schmitz		Signed TE Arthur Lynch to practice squad	3/8/16	Released TE Owen Daniels
	Waived T Connor Rains from injured reserve		Signed T Kyle Roberts to practice squad		Released SNP Aaron Brewer
8/10/15	Claimed T Matt Hall off waivers (Ind.)		Signed DE George Uko to practice squad		Released G Louis Vasquez
	Waived WR David Porter	9/15/15	Waived CB Curtis Marsh	3/9/16	Signed T Donald Stephenson
8/13/15	Waived T Matt Hall	9/22/15	Waived DE Chuka Ndulue	3/11/16	Acquired QB Mark Sanchez via trade (New York
8/14/15	Claimed P Spencer Lanning off waivers (T.B.)	9/23/15	Signed DE Deandre Coleman to practice squad		Jets)
8/20/15	Claimed TE Jake Murphy off waivers (Cin.)	9/29/15	Waived OLB Danny Mason	3/17/16	Signed T Russell Okung
	Placed NT Marvin Austin Jr. on injured reserve		Signed T Antonio Johnson to practice squad	4/6/16	Signed DE Jared Crick
8/20/15	Claimed TE Jake Murphy off waivers (Cin.)	10/1/15	Waived S Josh Bush	4/7/16	Signed LS Casey Kreiter
8/26/15	Signed G Evan Mathis		Signed T Tyler Polumbus	4/10/16	Traded T Ryan Clady to NYJ for 2016 draft
	Released K Connor Barth	10/10/15	Released TE/FB James Casey		choice
8/26/15	Signed TE Dan Light	10/14/15	Signed TE Richard Gordon	4/13/16	Waived DE George Uko
	Waived WR Solomon Patton		Waived TE Mitchell Henry	4/14/16	Waived TE Nick Kasa
8/31/15	Traded T Chris Clark to Houston for 2016 draft	10/17/15	Signed RB Kapri Bibbs to active roster	4/18/16	Signed S Brandian Ross
	choice		Released TE Richard Gordon	4/25/16	Signed TE Garrett Graham
	Placed TE Jeff Heuerman on injured reserve	10/19/15	Signed TE Richard Gordon	5/2/16	Waived P Will Johnson
	Released ILB Reggie Walker		Released RB Kapri Bibbs		Waived S Ryan Murphy
	Waived CB Tevrin Brandon	10/21/15	Signed RB Kapri Bibbs to practice squad	5/4/16	Released TE Richard Gordon
	Waived G Andre Davis	10/27/15	Released Marvin Austin Jr. from injured reserve	5/6/16	Signed WR Bralon Addison (CFA)
	Waived TE/FB Joe Don Duncan	11/2/15	Acquired TE Vernon Davis via trade from S.F.		Signed OLB Vontarrius Dora (CFA)
	Waived QB Zac Dysert	11/3/15	Placed T Ty Sambrailo on injured reserve		Signed WR Mose Frazier (CFA)
	Waived P Spencer Lanning		Signed S Ryan Murphy to practice squad		Signed S Antonio Glover (CFA)
	Waived S Ross Madison		Waived DE Deandre Coleman		Signed T Lars Hanson (CFA)
	Waived TE Jake Murphy	11/10/15	Designated CB Aqib Talib as reserved/suspended		Signed NT Calvin Heurtelou (CFA)
	Waived RB Jeremy Stewart	11/18/15	Released G Shelley Smith		Signed DE Shaneil Jenkins (CFA)
	Waived OLB Chase Vaughn		Claimed G/C Sam Brenner off waivers (Mia.)		Signed ILB Kyle Kragen (CFA)
9/1/15	Waived TE Dan Light	11/25/15	Signed QB Christian Ponder		Signed TE Henry Krieger-Coble (CFA)
	Waived OLB Danny Mason		Placed DE Kenny Anunike on injured reserve		Signed NT David Moala (CFA)
	Waived WR Nathan Palmer	12/1/15	Signed S Josh Bush		Signed T Justin Murray (CFA)
9/5/15	Designated S T.J. Ward as reserved/suspended		Released TE Richard Gordon		Signed WR Durron Neal (CFA)
	Designated DE Derek Wolfe as		Released TE Aaron Lynch		Signed G Aaron Neary (CFA)
	reserved/suspended	12/2/15	Signed TE Dan Light to practice squad		Signed OLB Dwayne Norman (CFA)
	Released CB Tony Carter	12/8/15	Signed T Cameron Jefferson to practice squad		Signed TE Anthony Norris (CFA)
	Released NT Sione Fua		Released QB Christian Ponder		Signed NT Kyle Peko (CFA)
	Waived ILB Zaire Anderson		Waived T Antonio Johnson		Signed WR Kalif Raymond (CFA)
	Waived ILB Lamin Barrow	12/9/15	Signed S Shiloh Keo		Signed ILB Frank Shannon (CFA)
	Waived RB Kapri Bibbs	12/22/15	Signed S Shaun Prater		Signed OLB Sadat Sulleyman (CFA)
	Waived WR Isaiah Burse		Placed S David Burton Jr. on injured reserve		Signed LS Nathan Theus (CFA)
	Waived C Dillon Day	12/29/15	Released S Shaun Prater		Signed CB John Tidwell (CFA)
	Waived S Josh Furman		Signed G Robert Myers Jr.		Signed OLB Eddie Yarbrough (CFA)
	Waived G Ben Garland	1/4/16	Signed WR Jace Davis to future contract	5/10/16	Waived TE Anthony Norris
	Waived TE Marcel Jensen		Signed RB Cyrus Gray to future contract	5/11/16	Signed P Riley Dixon (draft choice)
	Waived ILB Steven Johnson		Signed DB B.J. Lowery to future contract	5/12/16	Signed FB Andy Janovich (draft choice)
	Waived TE Domingue Jones		Signed WR DeVier Posey to future contract	-, -, -,	Signed S Will Parks (draft choice)
	Waived WR Corbin Louks	1/12/16	Signed TE Manasseh Garner to future contract	5/13/16	Signed S Justin Simmons (draft choice)
	Waived DE Chuka Ndulue	.,, . +	Signed P Will Johnson to future contract	2, 12, 12	Signed RB Devontae Booker (draft choice)
	Waived CB Taurean Nixon		Signed T Darrion Weems to future contract	5/16/16	Signed LB Dekoda Watson
	Waived OLB Gerald Rivers	1/19/16	Placed S Omar Bolden on injured reserve	2, 10, 10	Signed G Connor McGovern (draft choice)
	Waived T Kyle Roberts	.,, 10	Signed CB Taurean Nixon to active roster	5/25/16	Signed DE Adam Gotsis (draft choice)
	Waived T Charles Sweeton	1/25/16	Waived TE Dan Light	6/11/16	Signed QB Paxton Lynch (draft choice)
	Waived WR Jordan Taylor	./ = 0/ 10	Signed TE Nick Kasa to practice squad	7/26/16	Signed LB Darnell Sankey
	Waived DE Josh Watson	2/10/16	Signed ILB Zaire Anderson to future contract	1,20,10	Waived LS Nathan Theus
9/6/15	Claimed C James Ferentz off waivers (Hou.)	L/ 10/ 10	Signed RB Kapri Bibbs to future contract	7/27/16	Signed WR Marlon Brown
3/0/10	Claimed C James Fereniz on waivers (nou.) Claimed TE Mitchell Henry off waivers (G.B.)		Signed C Dillon Day to future contract	1/21/10	Waived RB Cyrus Gray
	Waived RB Montee Ball		Signed T Cameron Jefferson to future contract	7/28/16	Signed TE John Phillips
	Waived C Gino Gradkowski		Signed TE Nick Kasa to future contract	1/20/10	Waived TE Manasseh Garner
			*		VVAIVOU IL IVIAIIASSEII UAIIIEI
	Signed ILB Zaire Anderson to practice squad		Signed S Ryan Murphy to future contract		

7/31/16	Signed DE Billy Winn	9/13/16 Signed LB Reshard Cliett to practice squad	BROWN, Marion — WR
7701710	Placed NT Phil Taylor on IR	Waived ILB Kyle Kragen	7/27/16 Signed
8/2/16	Signed DE Lars Koht	Waived TE Garrett Graham from injured reserve	8/4/16 Waived
0,2,.0	Waived DE Shaneil Jenkins	9/17/16 Released S Shiloh Keo from Reserve/Suspended	BRUTON JR., David — S
8/4/16	Signed OL Sam Carlson	9/20/16 Waived NT Kyle Peko	12/22/15 Placed on injured reserve
G/ 1/ 1 G	Waived WR Marlon Brown	9/21/16 Signed S Shiloh Keo	BURSE, Isaiah — WR
8/5/16	Signed OL Mathu Gibson	9/22/16 Signed NT Kyle Peko to practice squad	12/6/14 Waived
	Waived/Injured G Sam Brenner	Waived S Ryan Murphy	12/8/14 Signed to practice squad
8/6/16	Placed G Sam Brenner on injured reserve		1/12/15 Signed to future contract
8/8/16	Signed S Ryan Murphy	BY PLAYER	9/5/15 Waived
	Waived DE Kenny Anunike	ADDISON, Braion — WR	BUSH, Josh — S
8/19/16	Signed TE Manasseh Garner	5/6/16 Signed	11/18/14 Signed to practice squad
	Placed DE Vance Walker on injured reserve	8/30/16 Waived	12/17/14 Signed to active roster
8/22/16	Signed DL Henry Melton	ANDERSON, Zaire — ILB	10/1/15 Waived
	Waived OL Sam Carlson	5/5/15 Signed	12/1/15 Signed
8/29/16	Released S Brandian Ross	9/5/15 Waived	CARLSON, Sam — OL
	Waived TE Manasseh Garner	9/6/15 Signed to practice squad	8/4/16 Signed
	Waived G Mathu Gibson	2/10/15 Signed to future contract	8/22/16 Waived
	Waived S Antonio Glover	ANUNIKE, Kenny — DE	CARTER, Tony — CB
	Waived DE Calvin Heurtelou	8/30/14 Placed on injured reserve	9/5/15 Released
	Waived T Cameron Jefferson	11/25/15 Placed on injured reserve	CASEY, James — TE/FB
	Waived NT David Moala	8/8/16 Waived	4/13/15 Signed
	Waived WR Durron Neal	AUSTIN, Marvin — NT	10/10/15 Released
	Waived WR DeVier Posey	8/30/14 Placed on injured reserve	CLADY, Ryan — T
	Waived ILB Darnell Sankey	10/27/15 Released from injured reserve	5/29/15 Placed on injured reserve
	Waived ILB Frank Shannon	BALL, Montee — RB	4/10/16 Traded to N.Y. Jets
8/30/16	Placed TE Garrett Graham on injured reserve	12/13/14 Placed on injured reserve	CLARK, Chris — T
	Released P Britton Colquitt	9/6/15 Waived	8/31/15 Traded to Houston
	Waived WR Bralon Addison	BARRETT, Shaquil — OLB	CLIETT, Reshard — LB
	Waived T Kyle Roberts	8/30/14 Waived	9/13/16 Signed to practice squad
9/3/16	Signed QB Austin Davis	9/1/14 Signed to practice squad	COLEMAN, Deandre — DE
	Designated S Shiloh Keo as reserved/suspended	10/15/14 Signed to active roster	9/23/15 Signed to practice squad
	Released DL Henry Melton	10/20/14 Waived	11/3/15 Waived
	Released RB Ronnie Hillman	10/22/14 Signed to practice squad	COLQUITT, Britton — P
	Released QB Mark Sanchez	1/10/15 Signed to active roster	8/30/16 Released
	Waived C Dillon Day	BARROW, Lamin — ILB	CRICK, Jared — DE
	Waived OLB Vontarrius Dora	9/5/15 Waived	4/6/16 Signed
	Waived WR Mose Frazier	BARTH, Connor — K	DANIELS, Owen — TE
	Waived T Lars Hanson	11/25/14 Signed	3/11/15 Signed
	Waived DE Lars Koht	8/26/15 Released	3/8/16 Released
	Waived OLB Kyle Kragen	BIBBS, Kapri — RB	DAVIS, Andre — G
	Waived TE Henry Krieger-Coble	8/30/14 Waived	5/12/15 Signed
	Waived CB B.J. Lowery	9/1/14 Signed to practice squad	8/31/15 Waived
	Waived S Ryan Murphy	10/20/14 Signed active roster	DAVIS, Austin — QB
	Waived T Justin Murray	11/22/14 Waived	9/3/16 Signed
	Waived G Robert Myers Jr.	11/26/14 Signed to practice squad	DAVIS, Jace — WR
	Waived G Aaron Neary	1/12/15 Signed to future contract	1/4/16 Signed to future contract
	Waived CB Taurean Nixon	9/5/15 Waived	2/10/16 Waived
	Waived ILB Dwayne Norman	9/7/15 Signed to practice squad	DAVIS, Vernon — TE
	Waived WR Kalif Raymond	10/17/15 Signed to active roster	11/2/15 Acquired via trade from S.F.
	Waived OLB Sadat Sulleyman	10/19/15 Waived	DAY, Dillon — C
	Waived RB Juwan Johmpson	10/21/15 Signed to practice squad	5/5/15 Signed
	Waived CB John Tidwell	2/10/16 Signed to future contract	9/5/15 Waived
	Waived OLB Eddie Yarbrough	BOLDEN, Omar — S	9/6/15 Signed to practice squad
9/4/16	Signed C Dillon Day to practice squad	1/19/16 Placed on injured reserve	2/10/15 Signed to future contract
	Signed OLB Vontarrius Dora to practice squad	BOOKER, Devontae — RB	9/3/16 Waived
	Signed WR Mose Frazier to practice squad	5/13/16 Signed (draft choice)	9/4/16 Signed to practice squad
	Signed TE Henry Krieger-Coble to practice squad	BRANDON, Tevrin — CB	DIXON, Riley — P
	Signed S Ryan Murphy to practice squad	1/21/15 Signed to future contract (CFA)	5/11/16 Signed (draft choice)
	Signed T Justin Murray to practice squad	8/31/15 Waived	DORA, Vontarrius — OLB
	Signed CB Taurean Nixon to practice squad	BRENNER, Sam — G/C	5/6/16 Signed
0/0/40	Signed RB Juwan Thompson to practice squad	11/18/15 Claimed off waivers (Mia.)	9/3/16 Waived
9/6/16	Signed ILB Kyle Kragen to practice squad	8/5/16 Waived/Injured	9/4/16 Signed to practice squad
9/7/16	Signed WR Kalif Raymond to practice squad	8/6/16 Placed on injured reserve	DOSS, Lorenzo — CB
		BREWER, Aaron — SNP 3/8/16 Released	5/14/15 Signed (draft choice)
		3/8/16 Released	I

B.1110.011	D TE/FD		0.1.1. NT		
DUNCAN, Joe		HEURTELOU,		LYNCH, Arthur	
3/10/15 8/31/15	Signed (CFA) Waived	5/6/16 8/29/16	Signed Waived	9/7/14 12/1/15	Signed to practice squad Released
DYSERT, Zac -		HILLMAN, Ro		LYNCH, Paxto	
8/30/14	Waived	8/3/16	Released	6/11/16	
9/1/14	Signed to practice squad	JANOVICH, A		MADISON, Ro	,
1/21/15	Signed to future contract	-	Signed (draft choice)	1/14/15	Signed to future contract
8/31/15	Waived	JEFFERSON, (8/31/15	Waived
FERENTZ, Jam		12/8/15	Signed to practice squad	MARSH, Curtis	
9/6/15	Claimed off waivers (Hou.)	2/10/16	Signed to future contract	-	Signed to future contract
FRAZIER, Mos		8/29/16	Waived	9/15/15	Waived
5/6/16	Signed	JENKINS, Sha	neil — DE	MASON, Dann	y — LB
9/3/16	Waived	5/6/16	Signed	1/5/15	Signed to a future contract
9/4/16	Signed to practice squad	8/2/16	Waived	9/1/15	Waived
FUA, Sione —	NT	JENSEN, Marc	cel — TE	9/6/15	Signed to practice squad
8/30/14	Released	5/12/15	Claimed off waivers (Jac.)	9/29/15	Waived
8/6/15	Signed	9/5/15	Waived	MATHIS, Evan	— G
9/5/15	Released	JOHNSON, An	tonio — T	8/26/15	Signed
FURMAN, Josh	ı — \$	9/29/15	Signed to practice squad	McMANUS, Br	randon — K
5/15/15	Signed (draft choice)	12/8/15	Waived	8/26/14	Acquired via trade from N.Y. Giants
9/5/15	Waived	JOHNSON, W		11/25/14	
GARLAND, Ber		1/12/16	Signed to future contract	12/4/14	Signed to practice squad
9/5/15	Waived	5/2/16	Waived	12/6/14	Signed to active roster
		JONES, Domi	•	MELTON, Hen	•
GARNER, Man		9/9/14	Signed to practice squad	8/22/16	Signed
1/12/16	Signed to future contract	12/16/14		9/3/16	Released
7/28/16	Waived	12/18/14	•	MOALA, David	
8/19/16	Signed	9/5/15	Waived	5/6/16 8/29/16	Signed
GIBSON, Math 8/5/16	Signed	KASA, Nick — 1/25/16	Signed to practice squad	MURPHY, Jak	Waived
8/29/16	Waived	2/10/16	Signed to future contract	8/20/15	Claimed off waivers (Cin.)
GLOVER, Anto		4/14/16	Waived	8/31/15	Waived
5/6/16	Signed	KEO, Shiloh -		MURPHY, Rya	
8/29/16	Waived	12/9/15	Signed	11/3/15	Signed to practice squad
GORDON, Rich		9/3/15	Designated reserve/suspended	2/10/16	Signed to future contract
10/14/15		9/17/16	Released from reserve/suspended	5/2/16	Waived
10/17/15		9/21/16	Signed	8/8/16	Signed
10/19/15	Signed	KOHT, Lars —	•	9/3/16	Waived
12/1/15	Released	8/2/16	Signed	9/4/16	Signed to practice squad
2/22/16	Signed	9/3/16	Waived	9/22/16	Waived
5/4/16	Signed	0/0/10			
	Released	KRAGEN, Kyle	e — ILB	MURRAY, Jus	
GOTSIS, Adam	Released		e — ILB Signed	MURRAY, Jus 5/6/16	
GOTSIS, Adam 5/25/16	Released	KRAGEN, Kyle			tin — T
	Released — DE Signed (draft choice)	KRAGEN, Kyle 5/6/16	Signed	5/6/16	tin — T Signed
5/25/16	Released — DE Signed (draft choice)	KRAGEN, Kyle 5/6/16 9/3/16	Signed Waived	5/6/16 9/3/16	tin — T Signed Waived Signed to practice squad
5/25/16 Gradkowski	Released — DE Signed (draft choice) Gino — C/G	KRAGEN, Kyle 5/6/16 9/3/16 9/5/16 9/13/16	Signed Waived Signed to practice squad	5/6/16 9/3/16 9/4/16	tin — T Signed Waived Signed to practice squad obert — G
5/25/16 Gradkowski 4/2/15	Released — DE Signed (draft choice) Gino — C/G Acquired via trade (Baltimore) Waived	KRAGEN, Kyle 5/6/16 9/3/16 9/5/16 9/13/16	Signed Waived Signed to practice squad Waived	5/6/16 9/3/16 9/4/16 MYERS Jr. , Re	tin — T Signed Waived Signed to practice squad obert — G
5/25/16 GRADKOWSKI, 4/2/15 9/6/15 GRAHAM, Gard 4/25/16	Released — DE Signed (draft choice) Gino — C/G Acquired via trade (Baltimore) Waived	KRAGEN, KYIE 5/6/16 9/3/16 9/5/16 9/13/16 KREIGER-COB 5/6/16 9/4/16	Signed Waived Signed to practice squad Waived ILE, Henry — TE Signed Signed to practice squad	5/6/16 9/3/16 9/4/16 MYERS Jr., Ro 12/30/15 9/3/16 NDULUE, Chul	tin — T Signed Waived Signed to practice squad obert — G Signed Waived
5/25/16 GRADKOWSKI 4/2/15 9/6/15 GRAHAM, Gart 4/25/16 8/30/16	Released — DE Signed (draft choice) , Gino — C/G Acquired via trade (Baltimore) Waived rett — TE Signed Placed on injured reserve	KRAGEN, KYIE 5/6/16 9/3/16 9/5/16 9/13/16 KREIGER-COB 5/6/16 9/4/16 KREITER, Cas	Signed Waived Signed to practice squad Waived ULE, Henry — TE Signed Signed to practice squad ey — SNP	5/6/16 9/3/16 9/4/16 MYERS Jr., Ro 12/30/15 9/3/16 NDULUE, Chul 5/5/15	tin — T Signed Waived Signed to practice squad obert — G Signed Waived ka — NT Signed
5/25/16 GRADKOWSKI 4/2/15 9/6/15 GRAHAM, Gari 4/25/16 8/30/16 9/14/16	Released — DE Signed (draft choice) , Gino — C/G Acquired via trade (Baltimore) Waived rett — TE Signed Placed on injured reserve Waived	KRAGEN, KYIE 5/6/16 9/3/16 9/5/16 9/13/16 KREIGER-COB 5/6/16 9/4/16 KREITER, Cas 4/7/16	Signed Waived Signed to practice squad Waived ILE, Henry — TE Signed Signed to practice squad ey — SNP Signed	5/6/16 9/3/16 9/4/16 MYERS Jr., Ro 12/30/15 9/3/16 NDULUE, Chul 5/5/15 9/5/15	tin — T Signed Waived Signed to practice squad obbert — G Signed Waived ka — NT Signed Waived
5/25/16 GRADKOWSKI 4/2/15 9/6/15 GRAHAM, Gari 4/25/16 8/30/16 9/14/16 GRAY, Cyrus —	Released — DE Signed (draft choice) , Gino — C/G Acquired via trade (Baltimore) Waived rett — TE Signed Placed on injured reserve Waived — RB	KRAGEN, KYIE 5/6/16 9/3/16 9/5/16 9/13/16 KREIGER-COB 5/6/16 9/4/16 KREITER, Cas 4/7/16 LANNING, Spi	Signed Waived Signed to practice squad Waived ILE, Henry — TE Signed Signed to practice squad ey — SNP Signed encer — P	5/6/16 9/3/16 9/4/16 MYERS Jr., Ro 12/30/15 9/3/16 NDULUE, Chul 5/5/15 9/5/15	tin — T Signed Waived Signed to practice squad obbert — G Signed Waived ka — NT Signed Waived Signed to practice squad
5/25/16 GRADKOWSKI 4/2/15 9/6/15 GRAHAM, Gari 4/25/16 8/30/16 9/14/16 GRAY, Cyrus — 1/4/16	Released — DE Signed (draft choice) , Gino — C/G Acquired via trade (Baltimore) Waived rett — TE Signed Placed on injured reserve Waived — RB Signed to future contract	KRAGEN, KYIE 5/6/16 9/3/16 9/5/16 9/13/16 KREIGER-COB 5/6/16 9/4/16 KREITER, Cas 4/7/16 LANNING, Spt 8/14/15	Signed Waived Signed to practice squad Waived ILE, Henry — TE Signed Signed to practice squad ey — SNP Signed encer — P Claimed off waivers (T.B.)	5/6/16 9/3/16 9/4/16 MYERS Jr., Ro 12/30/15 9/3/16 NDULUE, Chul 5/5/15 9/5/15 9/6/15	tin — T Signed Waived Signed to practice squad obbert — G Signed Waived ka — NT Signed Waived Signed to practice squad Waived
5/25/16 GRADKOWSKI 4/2/15 9/6/15 GRAHAM, Garr 4/25/16 8/30/16 9/14/16 GRAY, Cyrus — 1/4/16 7/27/16	Released — DE Signed (draft choice) , Gino — C/G Acquired via trade (Baltimore) Waived rett — TE Signed Placed on injured reserve Waived — RB Signed to future contract Waived	KRAGEN, Kyle 5/6/16 9/3/16 9/5/16 9/13/16 KREIGER-COB 5/6/16 9/4/16 KREITER, Cas 4/7/16 LANNING, Spi 8/14/15 8/31/15	Signed Waived Signed to practice squad Waived ILE, Henry — TE Signed Signed to practice squad ey — SNP Signed encer — P Claimed off waivers (T.B.) Waived	5/6/16 9/3/16 9/4/16 MYERS Jr., Ro 12/30/15 9/3/16 NDULUE, Chul 5/5/15 9/5/15 9/6/15 9/22/15 NEAL, Durron	tin — T Signed Waived Signed to practice squad obert — G Signed Waived ka — NT Signed Waived Signed to practice squad Waived Signed to practice squad Waived — WR
5/25/16 GRADKOWSKI 4/2/15 9/6/15 GRAHAM, Gart 4/25/16 8/30/16 9/14/16 GRAY, Cyrus – 1/4/16 7/27/16 HALL, Matt —	Released — DE Signed (draft choice) , Gino — C/G Acquired via trade (Baltimore) Waived rett — TE Signed Placed on injured reserve Waived — RB Signed to future contract Waived OT	KRAGEN, Kyle 5/6/16 9/3/16 9/5/16 9/13/16 KREIGER-COB 5/6/16 9/4/16 KREITER, Cas 4/7/16 LANNING, Spi 8/14/15 8/31/15 LIGHT, Dan —	Signed Waived Signed to practice squad Waived SILE, Henry — TE Signed Signed to practice squad ey — SNP Signed encer — P Claimed off waivers (T.B.) Waived - TE	5/6/16 9/3/16 9/4/16 MYERS Jr., Ro 12/30/15 9/3/16 NDULUE, Chul 5/5/15 9/5/15 9/6/15 9/22/15 NEAL, Durron 5/6/16	tin — T Signed Waived Signed to practice squad obert — G Signed Waived ka — NT Signed Waived Signed to practice squad Waived Signed to practice squad Waived — WR Signed
5/25/16 GRADKOWSKI 4/2/15 9/6/15 GRAHAM, Gart 4/25/16 8/30/16 9/14/16 GRAY, Cyrus – 1/4/16 7/27/16 HALL, Matt — 8/10/15	Released — DE Signed (draft choice) , Gino — C/G Acquired via trade (Baltimore) Waived rett — TE Signed Placed on injured reserve Waived — RB Signed to future contract Waived OT Claimed off waivers (Ind.)	KRAGEN, Kyle 5/6/16 9/3/16 9/5/16 9/13/16 KREIGER-COB 5/6/16 9/4/16 KREITER, Cas 4/7/16 LANNING, Spi 8/14/15 8/31/15 LIGHT, Dan — 8/28/15	Signed Waived Signed to practice squad Waived SILE, Henry — TE Signed Signed to practice squad ey — SNP Signed encer — P Claimed off waivers (T.B.) Waived - TE Signed	5/6/16 9/3/16 9/4/16 MYERS Jr., Ro 12/30/15 9/3/16 NDULUE, Chul 5/5/15 9/5/15 9/6/15 9/22/15 NEAL, Durron 5/6/16 8/29/16	tin — T Signed Waived Signed to practice squad obert — G Signed Waived ka — NT Signed Waived Signed to practice squad Waived Signed to practice squad Waived — WR Signed Waived
5/25/16 GRADKOWSKI 4/2/15 9/6/15 GRAHAM, Gart 4/25/16 8/30/16 9/14/16 GRAY, Cyrus – 1/4/16 7/27/16 HALL, Matt — 8/10/15 8/13/15	Released — DE Signed (draft choice) , Gino — C/G Acquired via trade (Baltimore) Waived rett — TE Signed Placed on injured reserve Waived — RB Signed to future contract Waived OT Claimed off waivers (Ind.) Waived	5/6/16 9/3/16 9/5/16 9/13/16 KREIGER-COB 5/6/16 9/4/16 KREITER, Cas 4/7/16 LANNING, Spu 8/14/15 8/31/15 LIGHT, Dan — 8/28/15 9/1/15	Signed Waived Signed to practice squad Waived SILE, Henry — TE Signed Signed to practice squad ey — SNP Signed encer — P Claimed off waivers (T.B.) Waived - TE Signed Waived	5/6/16 9/3/16 9/4/16 MYERS Jr., Ro 12/30/15 9/3/16 NDULUE, Chul 5/5/15 9/5/15 9/6/15 9/22/15 NEAL, Durron 5/6/16 8/29/16 NEARY, Aaron	tin — T Signed Waived Signed to practice squad obert — G Signed Waived ka — NT Signed Waived Signed to practice squad Waived Signed to practice squad Waived — WR Signed Waived Unived Waived Signed Signed Waived
5/25/16 GRADKOWSKI 4/2/15 9/6/15 GRAHAM, Gart 4/25/16 8/30/16 9/14/16 GRAY, Cyrus – 1/4/16 7/27/16 HALL, Matt — 8/10/15 8/13/15 HANSON, Lars	Released — DE Signed (draft choice) , Gino — C/G Acquired via trade (Baltimore) Waived rett — TE Signed Placed on injured reserve Waived — RB Signed to future contract Waived OT Claimed off waivers (Ind.) Waived — T	5/6/16 9/3/16 9/5/16 9/13/16 KREIGER-COB 5/6/16 9/4/16 KREITER, Cas 4/7/16 LANNING, Spu 8/14/15 8/31/15 LIGHT, Dan — 8/28/15 9/1/15 12/2/15	Signed Waived Signed to practice squad Waived SILE, Henry — TE Signed Signed to practice squad ey — SNP Signed encer — P Claimed off waivers (T.B.) Waived - TE Signed Waived Signed to practice squad	5/6/16 9/3/16 9/4/16 MYERS Jr., Ro 12/30/15 9/3/16 NDULUE, Chul 5/5/15 9/5/15 9/6/15 9/22/15 NEAL, Durron 5/6/16 8/29/16 NEARY, Aaron 5/6/16	tin — T Signed Waived Signed to practice squad obert — G Signed Waived ka — NT Signed Waived Signed to practice squad Waived Signed to practice squad Waived — WR Signed Waived — UR Signed Signed Signed Signed Signed
5/25/16 GRADKOWSKI 4/2/15 9/6/15 GRAHAM, Gart 4/25/16 8/30/16 9/14/16 GRAY, Cyrus – 1/4/16 7/27/16 HALL, Matt — 8/10/15 8/13/15 HANSON, Lars 5/6/16	Released — DE Signed (draft choice) , Gino — C/G Acquired via trade (Baltimore) Waived rett — TE Signed Placed on injured reserve Waived — RB Signed to future contract Waived OT Claimed off waivers (Ind.) Waived — T Signed	5/6/16 9/3/16 9/5/16 9/13/16 KREIGER-COB 5/6/16 9/4/16 KREITER, Cas 4/7/16 LANNING, Sp 8/14/15 8/31/15 LIGHT, Dan — 8/28/15 9/1/15 12/2/15 1/25/16	Signed Waived Signed to practice squad Waived BLE, Henry — TE Signed Signed to practice squad ey — SNP Signed encer — P Claimed off waivers (T.B.) Waived - TE Signed Waived Signed to practice squad Waived	5/6/16 9/3/16 9/4/16 MYERS Jr., Ro 12/30/15 9/3/16 NDULUE, Chul 5/5/15 9/5/15 9/6/15 9/22/15 NEAL, Durron 5/6/16 8/29/16 NEARY, Aaron 5/6/16	tin — T Signed Waived Signed to practice squad obert — G Signed Waived ka — NT Signed Waived Signed to practice squad Waived Signed to practice squad Waived — WR Signed Waived I — G Signed Waived Vaived Vaived
5/25/16 GRADKOWSKI 4/2/15 9/6/15 GRAHAM, Gari 4/25/16 8/30/16 9/14/16 GRAY, Cyrus - 1/4/16 7/27/16 HALL, Matt — 8/10/15 8/13/15 HANSON, Lars 5/6/16 9/3/16	Released — DE Signed (draft choice) , Gino — C/G Acquired via trade (Baltimore) Waived rett — TE Signed Placed on injured reserve Waived — RB Signed to future contract Waived OT Claimed off waivers (Ind.) Waived — T Signed Waived	5/6/16 9/3/16 9/5/16 9/13/16 KREIGER-COB 5/6/16 9/4/16 KREITER, Cas 4/7/16 LANNING, Spi 8/14/15 8/31/15 LIGHT, Dan — 8/28/15 9/11/15 12/2/15 1/25/16 LOUKS, Corbi	Signed Waived Signed to practice squad Waived Signed to practice squad site, Henry — TE Signed Signed to practice squad ey — SNP Signed encer — P Claimed off waivers (T.B.) WaivedTE Signed Waived Signed to practice squad Waived n — WR	5/6/16 9/3/16 9/4/16 MYERS Jr., Ri 12/30/15 9/3/16 NDULUE, Chul 5/5/15 9/5/15 9/6/15 9/22/15 NEAL, Durron 5/6/16 8/29/16 NEARY, Aaron 5/6/16 9/3/16	tin — T Signed Waived Signed to practice squad obert — G Signed Waived ka — NT Signed Waived Signed to practice squad Waived Signed to practice squad Waived — WR Signed Waived — UR Signed Waived — Signed Waived — G Signed Waived — G Signed Waived — G Signed Waived — MR Signed Maived — G Signed Waived — G Signed Waived — CB
5/25/16 GRADKOWSKI 4/2/15 9/6/15 GRAHAM, Gari 4/25/16 8/30/16 9/14/16 GRAY, Cyrus - 1/4/16 7/27/16 HALL, Matt - 8/10/15 8/13/15 HANSON, Lars 5/6/16 9/3/16 HENRY, Mitchel	Released — DE Signed (draft choice) , Gino — C/G Acquired via trade (Baltimore) Waived rett — TE Signed Placed on injured reserve Waived — RB Signed to future contract Waived OT Claimed off waivers (Ind.) Waived — T Signed Waived Waived — T Signed	5/6/16 9/3/16 9/5/16 9/13/16 KREIGER-COB 5/6/16 9/4/16 KREITER, Cas 4/7/16 LANNING, Spi 8/14/15 8/28/15 9/11/15 12/2/15 1/25/16 LOUKS, Corbi 8/3/15	Signed Waived Signed to practice squad Waived Signed to practice squad Signed Signed signed to practice squad ey — SNP Signed encer — P Claimed off waivers (T.B.) WaivedTE Signed Waived Signed to practice squad Waived n — WR Signed	5/6/16 9/3/16 9/4/16 MYERS Jr., Re 12/30/15 9/3/16 NDULUE, Chull 5/5/15 9/5/15 9/6/15 9/22/15 NEAL, Durron 5/6/16 8/29/16 NEARY, Aaron 5/6/16 9/3/16 NIXON, Taures	tin — T Signed Waived Signed to practice squad obert — G Signed Waived ka — NT Signed Waived Signed to practice squad Waived Signed to practice squad Waived — WR Signed Waived i — G Signed Waived an — CB Signed (draft choice)
5/25/16 GRADKOWSKI 4/2/15 9/6/15 GRAHAM, Gari 4/25/16 8/30/16 9/14/16 GRAY, Cyrus - 1/4/16 7/27/16 HALL, Matt - 8/10/15 8/13/15 HANSON, Lars 5/6/16 9/3/16 HENRY, Mitche 9/6/15	Released — DE Signed (draft choice) , Gino — C/G Acquired via trade (Baltimore) Waived rett — TE Signed Placed on injured reserve Waived — RB Signed to future contract Waived OT Claimed off waivers (Ind.) Waived — T Signed Waived ell — TE Claimed off waivers (G.B.)	5/6/16 9/3/16 9/5/16 9/13/16 KREIGER-COB 5/6/16 9/4/16 KREITER, Cas 4/7/16 LANNING, Spi 8/14/15 8/31/15 LIGHT, Dan — 8/28/15 9/1/15 12/2/15 1/25/16 LOUKS, Corbi 8/3/15 9/5/15	Signed Waived Signed to practice squad Waived Value, Henry — TE Signed Signed to practice squad ey — SNP Signed encer — P Claimed off waivers (T.B.) Waived - TE Signed Waived Signed to practice squad Waived n — WR Signed Waived	5/6/16 9/3/16 9/4/16 MYERS Jr., Ro 12/30/15 9/3/16 NDULUE, Chull 5/5/15 9/5/15 9/6/15 9/22/15 NEAL, Durron 5/6/16 8/29/16 NEARY, Aaron 5/6/16 9/3/16 NIXON, Taures 5/15/15	tin — T Signed Waived Signed to practice squad obert — G Signed Waived ka — NT Signed Waived Signed to practice squad Waived — WR Signed Waived — WR Signed Waived — CG Signed Waived — G Signed Waived an — CB Signed (draft choice) Signed to practice squad
5/25/16 GRADKOWSKI 4/2/15 9/6/15 GRAHAM, Gari 4/25/16 8/30/16 9/14/16 GRAY, Cyrus - 1/4/16 7/27/16 HALL, Matt — 8/10/15 8/13/15 HANSON, Lars 5/6/16 9/3/16 HENRY, Mitchey 9/6/15 10/14/15	Released — DE Signed (draft choice) , Gino — C/G Acquired via trade (Baltimore) Waived rett — TE Signed Placed on injured reserve Waived — RB Signed to future contract Waived OT Claimed off waivers (Ind.) Waived — T Signed Waived BII — TE Claimed off waivers (G.B.) Waived	5/6/16 9/3/16 9/5/16 9/13/16 KREIGER-COB 5/6/16 9/4/16 KREITER, Cas 4/7/16 LANNING, Spu 8/14/15 8/31/15 LIGHT, Dan — 8/28/15 9/1/15 1/25/16 LOUKS, Corbi 8/3/15 9/5/15 LOWERY, B.J	Signed Waived Signed to practice squad Waived Value, Henry — TE Signed Signed to practice squad ey — SNP Signed encer — P Claimed off waivers (T.B.) Waived - TE Signed Waived Signed to practice squad Waived n — WR Signed Waived . — DB	5/6/16 9/3/16 9/4/16 MYERS Jr., Re 12/30/15 9/3/16 NDULUE, Chull 5/5/15 9/5/15 9/6/15 9/22/15 NEAL, Durron 5/6/16 8/29/16 NEARY, Aaron 5/6/16 9/3/16 NIXON, Taures 5/15/15 9/6/15 1/19/16	tin — T Signed Waived Signed to practice squad obert — G Signed Waived ka — NT Signed Waived Signed to practice squad Waived — WR Signed Waived — C Signed Waived — G Signed Waived an — CB Signed (draft choice) Signed to practice squad
5/25/16 GRADKOWSKI 4/2/15 9/6/15 GRAHAM, Gari 4/25/16 8/30/16 9/14/16 GRAY, Cyrus - 1/4/16 7/27/16 HALL, Matt — 8/10/15 8/13/15 HANSON, Lars 5/6/16 9/3/16 HENRY, Mitchu 9/6/15 10/14/15 HEUERMAN, J	Released — DE Signed (draft choice) , Gino — C/G Acquired via trade (Baltimore) Waived rett — TE Signed Placed on injured reserve Waived — RB Signed to future contract Waived OT Claimed off waivers (Ind.) Waived — T Signed Waived ell — TE Claimed off waivers (G.B.) Waived eff — TE	5/6/16 9/3/16 9/5/16 9/5/16 9/13/16 KREIGER-COB 5/6/16 9/4/16 KREITER, Cas 4/7/16 LANNING, Spu 8/14/15 8/31/15 LIGHT, Dan — 8/28/15 9/1/15 1/25/16 LOUKS, Corbi 8/3/15 9/5/15 LOWERY, B.J 1/4/16	Signed Waived Signed to practice squad Waived ILE, Henry — TE Signed Signed to practice squad ey — SNP Signed encer — P Claimed off waivers (T.B.) Waived - TE Signed Waived Signed to practice squad Waived n — WR Signed Waived . — DB Signed to future contract	5/6/16 9/3/16 9/4/16 MYERS Jr., Re 12/30/15 9/3/16 NDULUE, Chull 5/5/15 9/5/15 9/6/15 9/22/15 NEAL, Durron 5/6/16 8/29/16 NEARY, Aaron 5/6/16 9/3/16 NIXON, Taures 5/15/15 9/6/15 1/19/16	tin — T Signed Waived Signed to practice squad obert — G Signed Waived ka — NT Signed Waived Signed to practice squad Waived — WR Signed Waived — CG Signed Waived — G Signed Waived — G Signed Signed Waived — CB Signed Signed (draft choice) Signed to practice squad Signed to active roster Waived
5/25/16 GRADKOWSKI 4/2/15 9/6/15 GRAHAM, Gari 4/25/16 8/30/16 9/14/16 GRAY, Cyrus - 1/4/16 7/27/16 HALL, Matt — 8/10/15 8/13/15 HANSON, Lars 5/6/16 9/3/16 HENRY, Mitchey 9/6/15 10/14/15	Released — DE Signed (draft choice) , Gino — C/G Acquired via trade (Baltimore) Waived rett — TE Signed Placed on injured reserve Waived — RB Signed to future contract Waived OT Claimed off waivers (Ind.) Waived — T Signed Waived BII — TE Claimed off waivers (G.B.) Waived	5/6/16 9/3/16 9/5/16 9/13/16 KREIGER-COB 5/6/16 9/4/16 KREITER, Cas 4/7/16 LANNING, Spu 8/14/15 8/31/15 LIGHT, Dan — 8/28/15 9/1/15 1/25/16 LOUKS, Corbi 8/3/15 9/5/15 LOWERY, B.J	Signed Waived Signed to practice squad Waived Value, Henry — TE Signed Signed to practice squad ey — SNP Signed encer — P Claimed off waivers (T.B.) Waived - TE Signed Waived Signed to practice squad Waived n — WR Signed Waived . — DB	5/6/16 9/3/16 9/4/16 MYERS Jr., Re 12/30/15 9/3/16 NDULUE, Chull 5/5/15 9/5/15 9/6/15 9/22/15 NEAL, Durron 5/6/16 8/29/16 NEARY, Aaron 5/6/16 9/3/16 NIXON, Taures 5/15/15 9/6/15 1/19/16	tin — T Signed Waived Signed to practice squad obert — G Signed Waived ka — NT Signed Waived Signed to practice squad Waived — WR Signed Waived — C Signed Waived — G Signed Waived an — CB Signed (draft choice) Signed to practice squad

NORMAN, Dwayne - OLB SAMBRAILO, Ty - T 5/15/15 Signed (draft choice) 5/6/16 Signed 9/3/16 Waived 11/3/15 Placed on injured reserve NORRIS, Anthony — TE SANCHEZ, Mark - QB 5/6/16 Signed 3/11/16 Acquired via trade from NYJ 9/3/16 5/10/16 Waived Released OKUNG, Russell - T SANKEY, Darnell - LB 3/17/16 Signed 7/26/16 Signed PALMER, Nathan - WR 8/29/16 Waived 8/30/14 Waived SCHMITZ, Karl - P 9/1/14 Signed to practice squad 3/12/15 Signed 9/3/14 Signed to active roster 8/6/15 Waived 9/9/14 SHANNON, Frank - ILB Waived 9/11/14 Signed to practice squad 5/6/16 Signed 1/12/15 Signed to future contract 8/29/16 Waived 9/1/15 Waived SMITH, Shelley - G PARKS, WIII - S 3/14/15 Signed 5/12/16 Signed (draft choice) 11/18/15 Released PATTON, Solomon - WR SIEMIAN, Trevor - QB 5/12/15 Claimed off waivers (T.B.) 5/15/15 Signed (draft choice) SMMONS, Justin - S 8/28/15 Waived PEKO, Kyle — NT 5/13/16 Signed (draft choice) STEPHENSON, Donald — T 5/6/16 Signed 9/20/16 Waived 3/9/16 Sianed STEWART, Darian - S 9/22/16 Signed to practice squad PHILLIPS, John — TE 3/18/15 Signed 7/28/16 Signed STEWART, Jeremy - RB POLUMBUS, Tyler — T 10/8/14 Signed to practice squad 10/1/15 Signed 11/22/14 Signed to active roster PONDER, Christian — QB 8/31/15 Waived 11/25/15 Signed SULLEYMAN, Sadat - OLB 12/8/15 Released 5/6/16 Signed PORTER, David - WR 9/3/16 Waived SWEETON, Charles - T 5/12/15 Signed 8/10/15 Waived 8/2/15 Signed POSEY, DeVier - WR 9/5/15 Waived 1/4/16 Signed to future contract TALIB, Aqib — CB 8/29/16 Waived 11/10/15 Designated reserved/suspended PRATER, Shaun - S TAYLOR, Jordan - WR 12/22/15 Signed 5/5/15 Signed 9/5/15 12/29/15 Released RAINS, Connor - T 9/6/15 Signed to practice squad 5/5/15 2/10/16 Signed to future contract Signed 8/3/15 TAYLOR, Phil — NT Waived/injured 8/4/15 2/22/16 Placed on injured reserve Signed 8/6/15 Waived from injured/reserve 7/31/16 Placed on injured reserve RAYMOND, Kalif - WR THEUS, Nathan - LS 5/6/16 Signed 5/6/16 Signed 9/3/16 Waived 7/26/16 Waived 9/6/16 Signed to practice squad THOMSPON, Juwan - RB RIVERS, Gerald - OLB 9/3/16 Waived 10/15/14 Signed to practice squad 9/4/16 Signed to practice squad 12/4/14 Released 12/10/14 Signed to practice squad 5/6/16 Signed 1/12/15 Signed to future contract 9/3/16 Waived 9/5/15 Waived UKO, George - DE ROBERTS, Kyle - T 9/7/14 Signed to practice squad 2/10/15 Signed to future contract 5/5/15 Signed 9/5/15 Waived 4/13/16 Waived 9/7/15 Signed to practice squad VASQUEZ. LOUIS - G 2/10/16 Signed to future contract 3/8/16 Released 8/30/16 Waived VAUGHN, Chase - OLB ROSS, Brandian - S 8/25/14 Waived/injured 4/18/16 Signed 9/29/14 Waived from injured reserve 8/29/16 Released 12/29/14 Signed to future contract 8/31/15 Waived

9/5/15 Designated reserved/suspended WALKER, Reggie - ILB 3/27/15 Signed 8/31/15 Released WALKER, Vance — DE 8/19/16 Placed on injured reserve WATSON, Dekoda - LB 5/16/16 Signed WATSON, Josh — DE 5/5/15 Signed 9/5/15 Waived WEEMS. Darion — T 1/12/16 Signed to future contract WINN, Billy - DE 7/31/16 Signed WOLFE, Derek — DE 9/5/15 Designated reserved/suspended YARBROUGH, Eddie - OLB 5/6/16 Signed Waived 9/3/16

WARD, T.J. - S



C.J. ANDERSON

RUNNING BACK

5-8 • 224 • 4th Yr. • California

BORN: Feb. 10, 1991, in Vallejo, Calif.

HIGH SCHOOL: Bethel High School, Vallejo, Calif.

Acquired: College Free Agent, 2013

NFL YEAR: 4th • YEAR WITH BRONCOS: 4th

NFL GAMES PLAYED/STARTED: 38/16 • POSTSEASON GP/GS: 5/2



ANDERSON AT A GLANCE:

• A fourth-year player who appeared in 38 regular-season games (16 starts) and five postseason contests (2 starts) for the Broncos during the last three years after making the team as a college free agent in 2013.

22's TROPHY CASE

- Rushed for 720 yards on 152 carries (4.7 avg.) with five touchdowns in addition to catching 25 passes for 183 yards (7.3 avg.) in the 2015 regular season.
- Led all NFL players with 234 rushing yards during the 2015 postseason, including 90 yards and a touchdown in Denver's Super Bowl 50 win against the Carolina Panthers to represent the third-highest rushing total by an undrafted running back in Super Bowl history.
- Selected as AFC Offensive Player of the Week (vs. New England, 11/19/15) after winning the game in overtime on a career-long 48-yard run and finishing with 15 carries for 113 yards (7.5 avg.) with two touchdowns.
- Emerged as a starter for the Broncos midway through the 2014 season and totaled 179 carries for 849 yards (4.7 avg.) with eight rushing touchdowns to become just the fifth undrafted running back in NFL history to make the Pro Bowl.
- Finished the 2014 season with 10 total touchdowns (8 rush, 2 rec.), marking the most by an undrafted Broncos running back in a single season.
- Led the NFL with seven rushing touchdowns in December 2014 to tie for the third-most rushing scores by an undrafted player in a single month in NFL history.
- Posted the top two rushing performances by an undrafted player in team history in back-to-back weeks in 2014 (167 and 168 yds., Weeks 11 and 12).
- Totaled two games with three rushing touchdowns in 2014, becoming only the second player
 in team annals (Terrell Davis, 3-1998) with multiple games in a season posting at least three
 rushing scores.
- Finished his rookie season in 2013 with seven carries for 38 yards (5.4 avg.) while contributing in 22 offensive plays and 36 special-teams snaps for Denver.
- Saw action in all 25 games in two seasons at the University of California-Berkley and rushed for 1,135 yards and 12 touchdowns on 198 carries (5.7 avg.) after transferring from Laney College.
- Entered the NFL with Denver as a college free agent on May 1, 2013.

CAREER TRANSACTIONS: Signed by Denver as a college free agent 5/1/13.



2016: Anderson carried 20 times for 92 yards (4.6 avg.) with one touchdown and added four catches for 47 yards (11.8 avg.) with one touchdown vs. Car. (9/8)... Rushed 20 times for 74 yards (3.7 avg.) with one touchdown and caught three passes for 19 yards (6.3 avg.) vs. Ind. (9/18)... Carried 14 times for 37 yards (2.6 avg.) and caught one pass for four yards at Cin. (9/25).

2015: Anderson appeared in 15 games (6 starts) in the regular season, finishing second on the team with 720 yards on 152 carries (4.7 avg.) with five touchdowns in addition to catching 25 passes for 183 yards (7.3 avg.)

ANDERSON ONE OF FIVE UNDRAFTED PRO BOWL RUNNING BACKS

UNDRAFTED RUNNING BACKS TO MAKE THE PRO BOWL, NFL HISTORY

Season(s) **Player** Team John Settle Atlanta 1988 Kansas City Priest Holmes 2001-03 Willie Parker Pittsburgh 2006-07 2010-12, '14 Arian Foster Houston C.J. Anderson 2014 Denver



ANDERSON HAS SUPER BOWL TO REMEMBER

MOST RUSHING YARDS BY AN UNDRAFTED PLAYER, SINGLE GAME, SUPER BOWL HISTORY

	Player	Opponent (Date)	Att.	Yds.	Avg.	TD
1.	Dominic Rhodes, Ind.	vs. Chicago (2/4/07)	21	113	5.4	1
2.	Willie Parker, Pit.	vs. Seattle (2/5/06)	10	93	9.3	1
3.	C.J. Anderson, Den.	vs. Carolina (2/7/16)	23	90	3.9	1
4.	Willie Parker, Pit.	vs. Arizona (2/1/09)	19	53	2.8	0
5.	Steve Young, S.F.	vs. San Diego (1/29/95)	5	49	9.8	0

... Carried 54 times for 234 yards (4.3 avg.) with two touchdowns and made nine catches for 39 yards (4.3 avg.) in Denver's three postseason contests... Posted the third 100-yard rushing performance of his career (14-101-7.2 avg.) and scored on a career-long 28-yard run vs. G.B. (11/1)... Recorded just the fourth overtime touchdown in team history on a career-long 48-yard run and finished with 15 carries for 113 yards (7.5 avg.) with two touchdowns vs. N.E. (11/29)... Named AFC Offensive Player of the Week for his efforts vs. N.E.... Rushed 15 times for 72 yards (4.8 avg.) with a 1-yard touchdown and caught two passes for 11 yards (5.5 avg.) in Denver's AFC Divisional Playoff Game vs. Pit. (1/17)... Carried the ball 16 times for 72 yards (4.5 avg.) and caught three passes for 18 yards (6.0 avg.) in Denver's AFC Championship Game vs. N.E. (1/24)... Rushed 23 times for 90 yards (3.9 avg.) with one touchdown in Denver's Super Bowl 50 victory vs. Car. (2/7) to represent the third-highest rushing total by an undrafted running back in Super Bowl history.

2014: Anderson started 7-of-15 regular-season games for the Broncos and totaled 849 yards on 179 rushes (4.7 avg.) with eight touchdowns in addition to catching 34 passes for 324 yards (9.5 avg.) with two scores... Selected to his first Pro Bowl to become just the fifth undrafted running back in NFL history to receive that honor... Finished the regular season with 10 total touchdowns (8 rush, 2 rec.) to represent the most by an undrafted Broncos running back in a single season... Racked up 163 yards from scrimmage (90 rush, 73 rec.) at Oak (11/9) after relieving injured starter Ronnie Hillman... Made his first career start at Stl. (11/16)... Posted the top two rushing performances by an undrafted player in team history in back-to-back weeks (167 vs. Mia. (11/23) and 168 yards at K.C. (11/30))... Earned FedEx Ground Player of the Week honors for his performance against the Chiefs... Led all NFL players with 709 total yards (472 rush, 237 rec.) in November, good for third in franchise history for yards from scrimmage in a single month... Paced the NFL with seven rushing touchdowns in December to tie for the third-most rushing scores by an undrafted player in a single month in NFL history... Tallied a career-high three rushing touchdowns vs. Buf. (12/7) and Oak. (12/28) to tie for third most in a game in club history... Named AFC Offensive Player of the Week for his three-touchdown performance against the Raiders.

2013: Anderson, who entered the NFL with Denver as a college free agent on May 1, appeared in five regular-season games, finishing his rookie season with 38 yards rushing on seven carries (5.4 avg.)... Missed the final three preseason games and the first seven contests of the regular season with a knee injury sustained during training camp... Made his NFL debut vs. Was. (10/27)... Rushed twice for nine yards (4.5 avg.) and caught his first career pass for 14 yards in Super Bowl XLVIII vs. Sea. (2/2).

<u>COLLEGE:</u> Anderson appeared in all 25 games (2 starts) in two seasons at the University of California-Berkley after transferring from Laney College... Rushed for 1,135 yards and 12 touchdowns on 198 carries (5.7 avg.) for the Golden Bears and added 22 receptions for 350 yards and two scores... Totaled 126 rushes for 790 yards (6.3 avg.) and four touchdowns as a senior while topping the 100-yard mark on three occasions... Earned first-team All-America honors and led the NorCal Conference in rushing during his final season at Laney College in 2010, racking up 1,644 yards and 13 touchdowns on 206 attempts (8.0 avg.).

<u>PERSONAL:</u> Anderson attended Bethel High School in Vallejo, Calif., where he rushed for nearly 4,000 yards during his prep career and led his team to four consecutive playoff appearances... Majored in interdisciplinary studies at Cal... Cortrelle Javon Anderson was born on Feb. 10. 1991.

	ANDERSON'S REGULAR SEASON RECORD																	
				RU	SHIN	G			RECE	IVING				SCOR	ING			
Year Club G S No. Yds. Avg. LG TD No. Yds. Avg. LG TD TD TDr TDp TDrt 2pt Pts.																		
2013 Denver	5	0	7	38	5.4	11	0	0	0	0.0	_	0	0	0	Ö	0	0	0
2014 Denver	15	7	179	849	4.7	27	8	34	324	9.5	51t	2	10	8	2	0	0	60
2015 Denver	15	6	152	720	4.7	48t	5	25	183	7.3	27	0	5	5	0	0	0	30
2016 Denver	3	3	54	203	3.8	28	2	8	70	8.8	25t	1	3	2	1	0	0	18
CAREER TOTALS	38	16	392	1,810	4.6	48t	15	67	577	8.6	51t	3	18	15	3	0	0	98

ADDITIONAL STATISTICS: Miscellaneous tackles — 2014 (1), 2015 (5), TOTAL (6).

Ande	ERSON: UNDRA	FTED T	o S TAF	RTER	
MOST RUSHING YARDS	BY AN UNDRAFTED PL	AYER, SIN	GLE GAME,	BRONCOS	S HISTORY
Player	Opponent (Date)	Att.	Yds.	Avg.	TD
1. C.J. Anderson	at K.C. (11/30/14)	32	168	5.3	0
2. C.J. Anderson	vs. Mia. (11/23/14)	27	167	6.2	1
Selvin Young	vs. K.C. (12/9/07)	17	156	9.2	0
4. Mike Bell	vs. Ind. (10/29/06)	15	136	9.1	2
Selvin Young	at K.C. (11/11/07)	20	109	5.5	1

ANDERSON'S POSTSEASON RECORD

				RU	ISHINO	3			RECE	IVING				SCOR	ING			
Year Club	G	S	No.	Yds.	Avg.	LG	TD	No.	Yds.	Avg.	LG	TD	TD	TDr	TDp	TDrt	2pt	Pts.
2013 Denver	1	0	2	9	4.5	6	0	1	14	14.0	14	0	0	0	Ö	0	.0	0
2014 Denver	1	1	18	80	4.4	22	0	6	29	4.8	15	0	0	0	0	0	0	0
2015 Denver	3	1	54	234	4.3	34	2	9	39	4,3	8	0	2	2	0	0	0	12
CAREER TOTALS	5	2	73	323	4.4	34	2	16	82	5.1	15	0	2	2	0	0	0	12

ANDERSON'S SINGLE-GAME HIGHS

(Postseason in parentheses)

Rushes — 32 at Kansas City, 11/30/14 (23 vs. Carolina, 2/7/16). Rushing yards — 168 at Kansas City, 11/30/14 (90 vs. Carolina, 2/7/16). Longest rush — 48t vs. New England, 11/29/15 (34, twice, last vs. Carolina, 2/7/16). Rushing touchdowns — 3, twice, last vs. Oakland, 12/28/14 (1, twice, last vs. Carolina, 2/7/16). Receiving yards — 86 at St. Louis, 11/16/14 (29 vs. Indianapolis, 1/11/15). Longest reception — 51t at Oakland, 11/9/14 (15 vs. Indianapolis, 1/11/15). Receiving touchdowns — 1, three times, last vs. Carolina, 9/8/16 (none). Rushing yards in one quarter — 71 (3rd) vs. Miami, 11/23/14 (36, twice, last vs. Carolina, 2/7/16). Rushing yards in one half — 114 (2nd) vs. Miami, 11/23/14 (66 (1st) vs. Indianapolis, 1/11/15). Total touchdowns — 3, twice, last vs. Oakland, 12/28/14 (1, twice, last vs. Carolina, 2/7/16).


ANDERSON'S 100-YARD RUSHING GAMES (4)

*denotes win (Anderson's teams are 4-0 when he records 100 or more yards rushing in a game.)

Date	Opponent	No.	Yds.	Avg.	LG	TD
11/23/14	vs. Miami*	27	167	6.2	26	- 1
11/30/14	at Kansas City*	32	168	5.3	20	0
11/1/15	vs. Green Bay*	14	105	7.2	28t	- 1
11/29/15	vs. New England	15	113	7.5	48t	2

C.J. ANDERSON'S 2016 GAME-BY-GAME

2016 D	ENVER (3-0)			RU	SHIN	IG			REC	EIVII	NG		SCOR	ING
Date	Opponent	P/S	No.	Yds.	Avg.	LG	TD	No.	Yds.	Avg.	LG	TD	2pt.	Pts.
Sep 8	vs. Carolina*	S	20	92	4.6	28	1	4	47	11.8	25t	1	0	12
Sep 18	vs. Indianapolis*	S	20	74	3.7	13	1	3	19	6.3	11	0	0	6
Sep 25			14	37	2.6	13	0	1	4	4.0	4	0	0	0
Season	Totals	3/3	54	203	3.8	28	2	8	70	8.8	25t	1	0	18



ZAIRE ANDERSON

INSIDE LINEBACKER

5-11 • 220 • 1st Yr. • Nebraska

BORN: Aug. 19, 1992, in Philadelphia

HIGH SCHOOL: Frankford High School, Philadelphia

Acquired: College Free Agent, 2015

NFL Year: 1st • Year with Broncos: 1st

NFL GAMES PLAYED/STARTED: 4/0



ANDERSON AT A GLANCE:

- A first-year linebacker from the University of Nebraska who appeared in three games in 2016 are spending his entire rookie season competing on Denver's practice squad.
- Started 18-of-28 games in three seasons at Nebraska, registering 159 tackles (77 solo), five sacks (38 yds.), six passes defensed three forced fumbles and two fumble recoveries.
- Entered the NFL with Denver as a college free agent on May 2, 2015.

CAREER TRANSACTIONS: Signed by Denver as a college free agent 5/2/15; Waived by Denver 9/5/15; Signed by Denver (practice squad) 9/7/15.



2016: Anderson made his NFL debut vs. Car. (9/8)... Recorded one special-teams tackle vs. Ind. (9/18)... Forced a fumble on punt coverage and added one special-teams stop at Cin. (9/25).

2015: Anderson entered the NFL with Denver as a college free agent on May 2... Spent the entire 2015 season competing on Denver's practice squad after seeing action in all four preseason games

<u>COLLEGE:</u> Anderson started 18-of-28 games in three seasons at the University of Nebraska after beginning his career at Riverside (Calif.) City College... Registered 159 tackles (77 solo), five sacks (38 yds.), six passes defensed three forced fumbles and two fumble recoveries... Led the Cornhuskers with 103 tackles (48 solo) in addition to recording two sacks (16 yds.), five passes defensed, three forced fumbles and two fumble recoveries as a senior, earning honorable-mention All-Big Ten Conference honors... Played 12 games (5 starts) as a junior, totaling 52 tackles (28 solo), three sacks (22 yds.) and one pass defensed... Recorded 95 tackles, 6.5 sacks and two passes defensed in 2011 at Riverside CC... Named a JC Gridwire All-American and the National Division East Conference Defensive Player of the Year in 2010 after finishing the year with 92 tackles, 17 tackles for a loss and nine sacks.

PERSONAL: Anderson played prep ball at Frankford High School in Philadelphia, where he was named a first-team All-Philadelphia Public selection his senior season... Earned his degree in child, youth and family sciences in 2014 and played his senior season as a graduate student at Nebraska... Zaire Anderson was born on Aug. 18, 1992, in Philadelphia.

	AN	1DE	RSC	ON'S	5 RE	EGULA	AR SE	ASC	N	RE	CORE			
Year Club	G	S	UT	Α	TT	S-Yds.	I-Yds.	PD	FF	FR	TD-Int.	TD-FR	S	Pts.
2015 Denver					PR	RACTICE SO	QUAD							
2016 Denver	3	0	0	0	0	0-0	0-0	0	0	0	0	0	0	0
CAREER TOTALS	3	Ó	Ó	Ó	Ó	0-0	0-0	O	Ó	Ó	Ó	Ó	Ó	Ó
ADDITIONAL STATI	STICS	: Speci	al-teams	s tackle	es — 20	16 (2), TO	TAL (2). Sp	ecial-te	ams F	F — 2	016 (1), To	OTAL (1).		

ZAIRE ANDERSON'S 2016 GAME-BY-GAME

2016 D	ENVER (3-0)		T₽	CKLE	ES						
Date	Opponent	P/S	UT	Α	TT	S-Yds.	I-Yds.	PD	FF	FR	
Sep 8	vs. Carolina*	Р	0	0	0	0-0	0-0	0	0	0	
Sep 18	vs. Indianapolis*	Р	0	0	0	0-0	0-0	0	0	0	
Sep 25	at Cincinnati*	Р	0	0	0	0-0	0-0	0	0	0	
Season	Totals	3/0	0	0	0	0-0	0-0	0	0	0	



SHAQUIL BARRETT

OUTSIDE LINEBACKER

6-1 • 237 • 3RD YR. • COLORADO STATE BORN: Nov. 17, 1992, in Baltimore, Md. HIGH SCHOOL: Boys Town (Neb.) High School ACQUIRED: College Free Agent, 2014

NFL YEAR: 3rd • YEAR WITH BRONCOS: 3rd

NFL GAMES PLAYED/STARTED: 19/6 • POSTSEASON GP/GS: 3/0



BARRETT AT A GLANCE:

- A third-year outside linebacker who has played 29 games (6 starts) and three postseason contests, posting 44 tackles (39 solo), 5.5 sacks (39 yds.), five passes defensed, four forced fumbles, two fumble recoveries and 10 special-teams stops.
- Competed on the Broncos' practice squad for the majority of his rookie season in 2014 in addition to spending two weeks on the active roster.
- Appeared in 38 career games (35 starts) for Colorado State University and totaled 246 tackles (116 solo), 18 sacks (119 yds.), 32.5 tackles for a loss (149 yds.) and three interceptions (101 yds.).
- Finished his career at CSU with seven forced fumbles, four fumble recoveries and three blocked kicks.
- Named Mountain West Conference Defensive Player of the Year as a senior for the Rams in 2013 after ranking fifth in the nation with 12 sacks (77 yds.) and 20.5 tackles for a loss (98 yds.).
- Entered the NFL with Denver as a college free agent on May 16, 2014.

CAREER TRANSACTIONS: Signed by Denver as a college free agent 5/16/14; Waived by Denver 8/30/14; Signed by Denver (practice squad) 9/1/14; Signed by Denver (active roster) 10/15/14; Waived by Denver 10/20/14; Signed by Denver (practice squad) 10/22/14; Signed by Denver (active roster) on 1/10/15.



2016: Barrett recorded one solo tackle and one pass defensed vs. Car. (9/8)... Posted one solo stop vs. Ind. (9/18)... Notched one solo tackle and one special-teams stop at Cin. (9/25).

2015: Barrett saw action in all 16 games (6 starts) and three postseason contests, posting 41 tackles (28 solo), 5.5 sacks (39 yds.), four passes defensed, four forced fumbles, two fumble recoveries and nine special-teams tackles... Tallied two tackles and one special-teams stop in Denver's three postseason contests... Made one tackle and one special-teams stop in his NFL debut vs. Bal. (9/13)... Strip-sacked Lions QB Matthew Stafford in the fourth quarter on Sunday Night Football... Recorded four tackles (2 solo), one sack (7 yds.), one forced fumble on special teams and three solo special-teams stops at Oak. (10/11)... Started his first career game at Cle. (10/18), finishing with nine tackles (6 solo), 1.5 sacks (10 yds.), three tackles for loss, one pass defensed, one forced fumble and one fumble recovery... Notched four tackles (3 solo) and recovered a special-teams fumble that led to a fourth-quarter touchdown vs. N.E. (11/29)... Posted three solo stops, one sack (3 yds.) and one pass defensed at S.D. (12/6)... Sacked Raiders QB Derek Carr for 12 yards and posted three solo tackles and one special-teams stop vs. Oak. (12/13)... Tallied two solo tackles and forced one fumble vs. S.D. (1/3)... Assisted on one tackle each in Denver's AFC Divisional Playoff Game vs. Pit. (1/17) and in Denver's AFC Championship Game vs. N.E. (1/24)... Posted one special-teams stop in Denver's Super Bowl 50 victory vs. Car. (2/7).

2014: Barrett, who entered the NFL with the Broncos as a college free agent, spent 16 weeks of the regular season competing on the club's practice squad... Was on the 53-man roster for the club's Week 7 game vs. S.F. (10/19) but was not activated... Active but did not play in Denver's AFC Divisional Playoff Game vs. Ind. (1/11).

COLLEGE: Barrett played three seasons (2011-13) for Colorado State University after transferring from the University of Nebraska-Omaha, which dropped its football program... Started 35-of-38 games for CSU and totaled 246 tackles (116 solo), 18 sacks (119 yds.), 32.5 tackles for a loss (149 yds.), three interceptions (101 yds.), six passes defensed, seven forced fumbles, four fumble recoveries and three blocked kicks... Named Mountain West Conference Defensive Player of the Year as a senior in 2013 after ranking fifth in the nation with 12 sacks (77 yds.) and 20.5 tackles for a loss (98 yds.).

<u>PERSONAL:</u> Attended Boys Town (Neb.) High School, where he was an all-state defensive lineman... Named Athlete of the Year at Boys Town... Shaquil Akeem Barrett was born on Nov. 17, 1992, in Baltimore, Md.

	B	AR	RET	T'S	RE	GULAF	RSEA	SOI	N R	EC	ORD			
Year Club	G	S	UT	Α	TT	S-Yds.	I-Yds.	PD	FF	FR	TD-Int.	TD-FR	S	Pts.
2014 Denver	0	0	0	0	0	0-0	0-0	0	0	0	0	0	0	0
2015 Denver	16	6	28	13	41	5.5-39	0-0	4	3	1	0	0	0	0
2016 Denver	3	0	3	0	3	0-0	0-0	- 1	0	0	0	0	0	0
CAREER TOTALS	19	6	31	13	44	5.5-39	0-0	5	3	- 1	Ó	Ó	Ó	Ó



		B	ARR	EΠ	r's f	POSTS	EASC	ON F	REC	OF	D			
Year Club	G	S	UT	Α	TT	S-Yds.	I-Yds.	PD	FF	FR	TD-Int.	TD-FR	S	Pts.
2014 Denver	0	0	0	0	0	0-0	0-0	0	0	0	0	0	0	0
2015 Denver	3	0	0	2	2	0-0	0-0	0	0	0	0	0	0	0
CAREER TOTALS	3	0	0	2	2	0-0	0-0	0	0	0	0	0	0	0

ADDITIONAL STATISTICS: Special-teams tackles — 2015 (1), TOTAL (1).


BARRETT'S SINGLE-GAME HIGHS

(Postseason in parentheses)

 $\begin{array}{l} \textbf{Tackles} \longrightarrow 9 \text{ at Cleveland, } 10/18/15 \text{ (1, twice, last vs. New England, } 1/24/16). \textbf{Sacks} \longrightarrow 1.5 \text{ at Cleveland, } 10/18/15 \text{ (none).} \\ \textbf{Forced tumbles} \longrightarrow 1, \text{ three times, last vs. San Diego, } 1/3/16 \text{ (none).} \textbf{Recovered tumbles} \longrightarrow 1 \text{ at Cleveland, } 10/18/15 \text{ (none).} \\ \textbf{Special-teams tackles} \longrightarrow 3 \text{ at Oakland, } 10/1/15 \text{ (1 vs. Carolina, } 2/7/16). \\ \end{array}$

SHAQUIL BARRETT'S 2016 GAME-BY-GAME

2016 D	ENVER (3-0)		T⊿	CKLE	ES					
Date	Opponent	P/S	UT	Α	TT	S-Yds.	I-Yds.	PD	FF	FR
Sep 8	vs. Carolina*	P	1	0	1	0-0	0-0	1	0	0
Sep 18	vs. Indianapolis*	Р	1	0	1	0-0	0-0	0	0	0
Sep 25	at Cincinnati*	Р	1	0	1	0-0	0-0	0	0	0
Season	Totals	3/0	3	0	3	0-0	0-0	1	0	0



KAPRI BIBBS

RUNNING BACK

5-11 • 203 • 3RD YR. • COLORADO STATE

BORN: Jan. 10, 1993, in Colorado Springs, Colo. HIGH SCHOOL: Plainfield (III.) North High School

Acquired: College Free Agent, 2014

NFL Year: 3rd • Year with Broncos: 3rd

NFL GAMES PLAYED/STARTED: 4/0



BIBBS AT A GLANCE:

- A third-year running back who has appeared in four games for the Broncos in addition to competing on the team's practice squad (2014-15).
- Spent four weeks of his rookie season in 2014 on Denver's active roster in addition to competing on the club's practice squad.
- Broke Colorado State University's single-season records for rushing yards (1,741), rushing touchdowns (31), total touchdowns (31) and points (186) in his lone season with the Rams after playing at the junior college level.
- Ranked sixth in the nation with 1,741 rushing yards and tied for No. 1 in the country with 31 touchdowns for the Rams in 2013.
- Entered the NFL with Denver as a college free agent on May 16, 2014.

CAREER TRANSACTIONS: Signed by Denver as a college free agent 5/16/14; Waived by Denver 8/30/14; Signed by Denver (practice squad) 9/1/14; Signed by Denver (active roster) 10/20/14; Waived by Denver 11/22/14; Signed by Denver (practice squad) 11/26/14; Waived by Denver 9/5/15; Signed by Denver (practice squad) 9/7/15; Signed by Denver (practice squad) 10/21/15.



2016: Bibbs made one catch for six yards vs. Car. (9/8)... Carried one time for seven yards vs. Ind. (9/18)... Posted two special-teams tackles at Cin. (9/25).

2015: Bibbs was active for one game with Denver during his second NFL season while spending the rest of the year on the practice squad... Made his NFL debut at Cle. (10/18), returning one kickoff for 15 yards and posting one special-teams stop.

2014: Bibbs, who entered the NFL with Denver as a college free agent, spent the first seven weeks of his rookie season on the Broncos' practice squad before being elevated to the active roster on Oct. 22... Spent Games 11-16 on the Broncos practice squad.

<u>COLLEGE:</u> Played one season (2013) for Colorado State after two years in the junior college ranks... Appeared in all 14 games for the Rams as a junior in 2013 and was named a first-team All-Mountain West Conference selection... Broke the CSU single-season records for rushing yards (1,741), rushing touchdowns (31), total touchdowns (31) and points (186)... Received second-team All-America honors from the Walter Camp Football Foundation... Ranked sixth in the nation with 1,741 rushing yards and tied for No. 1 in the country with 31 touchdowns on 281 attempts (6.2 avg.)... Set a CSU single-game rushing mark with 312 yards vs. Nevada (11/9)... Scored six touchdowns at New Mexico (11/16) to set conference and school single-game records... Spent the Fall of 2012 taking classes at Front Range Community College in Ft. Collins, Colo., before transferring to CSU... Played his freshman season at Snow College in Ephraim, Utah, where he appeared in 11 games and rushed for 425 yards and six touchdowns on 74 attempts (5.6 avg.).

PERSONAL: Attended Plainfield (III.) North High School, where he set 26 school records, was a two-time Prairie League MVP and capped his prep career by earning Chicago Offensive Player of the Year honors from ESPNChicago.com (300 att., 2,654 yds., 38 TDs)... Established state records with 520 rushing yards and seven touchdowns in a 2010 game... Majored in ethnic studies at Colorado State... First name is pronounced kuh-PREE... Kapri Lashaw Bibbs was born on Jan. 10, 1993, in Colorado Springs, Colo.


			B	IBB	S' R	EG	UL	AR	SE	ASC	NC	REC	ORE					
					RUSI	HING				RE	CEIVIN	IG			SCOR	ING		
Year	Club	G	S	No.	Yds.	Avg.	LG	TD	No.	Yds.	Avg.	LG TD	TD	TDr	TDp	TDrt	2pt F	²ts.
2014	Denver	0	0	0	0	0.0	_	0	0	0	0.0	— 0	0	0	Ö	0	.0	0
2015	Denver	1	0	0	0	0.0	_	0	0	0	0.0	— 0	0	0	0	0	0	0
2016	Denver	2	0	1	7	7.0	7	0	1	6	6.0	6 0	0	0	0	0	0	0
CAREE	R TOTALS	2	0	1	7	7.0	7	0	1	6	6.0	6 0	0	0	0	0	0	0

ADDITIONAL STATISTICS: Special-teams tackles — 2015 (1), 2016 (2), TOTAL (3),



KAPRI BIBBS' 2016 GAME-BY-GAME

2016 D	ENVER (3-0)			RU	SHIN	IG			REC	EIVII	NG		SCOR	ING
Date	Opponent	P/S	No.	Yds.	Avg.	LG	TD	No.	Yds.	Avg.	LG	TD	2pt.	Pts.
Sep 8	vs. Carolina*	Р	0	0	_	_	0	1	6	6.0	6	0	0	0
Sep 18	vs. Indianapolis*	Р	1	7	7.0	7	0	0	0	_	_	0	0	0
Sep 25	at Cincinnati*	Р	0	0	_	_	0	0	0	_	_	0	0	0
Season '	Totals	3/0	1	7	7.0	7	0	1	6	6.0	6	0	0	0



DEVONTAE BOOKER

RUNNING BACK

5-11 • 219 • UTAH

BORN: May 27, 1992, in Sacramento, Calif.

HIGH SCHOOL: Grant Union High School, Sacramento, Calif.

Acquired: Draft #4 (136th overall), 2016
NFL Year: 1st • Year with Broncos: 1st

NFL GAMES PLAYED/STARTED: 3/0

BOOKER AT A GLANCE:

- A rookie running back who has rushed 16 times for 62 yards (3.9 avg.) and caught two passes for 17 yards (11.0 avg.) in his NFL season in 2016.
- Started 19-of-23 games played at the University of Utah after beginning his collegiate career at American River College.
- Rushed for 2,773 yards on 560 carries (5.0 avg.) with 21 touchdowns and caught 80 passes for 624 yards (7.8 avg.) with two touchdowns in his two seasons at Utah.
- Attended Grant Union High School in Sacramento, Calif., where he rushed for 2,884 yards and 45 touchdowns as a senior and was named to the Sacramento Bee's all-metro teams in 2008 and '09.
- Selected by the Broncos in the fourth round (136th overall) of the 2016 NFL Draft.



2016: Selected by the Broncos in the fourth round (136th overall) of the 2016 NFL Draft, Booker carried three times for eight yards (2.7 avg.) in his NFL debut vs. Car. (9/8)... Rushed nine times for 46 yards (5.1 avg.) and caught one pass for five yards vs. Ind. (9/18)... Carried four times for eight yards (2.0 avg.) and caught one pass for 17 yards at Cin. (9/25).

COLLEGE: Booker started 19-of-23 games played at the University of Utah after beginning his collegiate career at American River College... Opened the first 10 games of 2015 before suffering a season-ending knee injury, finishing with 1,261 yards on 268 carries (4.7 avg.) with 11 touchdowns in addition to catching 37 passes for 318 yards (8.6 avg.)... Led the nation with 305 touches from scrimmage (30.5 per game) and carries per game (26.8) at the time of his knee injury... Named a Maxwell Award semifinalist (national player of the year) and Doak Walker Award semifinalist (nation's top running back) in addition to earning All-Pac-12 second-team honors... Started 9-of-13 contests his junior season, finishing with 292 carries for 1,512 yards (5.2 avg.) with 10 touchdowns in addition to 43 catches for 306 yards (7.1 avg.) with two touchdowns... Posted the second-most yards (1,512) and third-most carries (292) in school history, earning a first-team All-Pac-12 selection... Did not play football during the 2013 season.

HIGH SCHOOL: Booker attended Grant Union High School in Sacramento, Calif., where he rushed for 2,884 yards and 45 touchdowns as a senior... Helped Grant High to the 2008 CIF State Open Division state title as a junior, leading the team in rushing yards (1,850) and touchdowns (36)... Named to the Sacramento Bee's all-metro teams in 2008 and 2009.

PERSONAL: Booker received a bachelor's degree in sociology in December of 2015... Devontae Booker was born on May 27, 1992, in Sacramento, Calif.

BOOKER' REGULAR SEASON RECORD

				nusi	TING				nc	PEININ	lu				SUUN	ING		
Year Club	G	S	No.	Yds.	Avg.	LG	TD	No.	Yds.	Avg.	LG	TD	TD	TDr	TDp	TDrt	2pt I	Pts.
2016 Denver	3	0	16	62	3.9	12	0	2	22	11.0	17	0	0	0	Ö	0	0	0
CAREER TOTALS	3	0	16	62	3.9	12	0	2	22	11.0	17	0	0	0	0	0	0	0

DECEMBLE

CCODING

ADDITIONAL STATISTICS: Miscellaneous tackles — 2016 (1), TOTAL (1).

DITETUME

DEVONTAE BOOKER'S 2016 GAME-BY-GAME

2016 D	ENVER (3-0)			RU	SHIN	IG			REC	EIVII	NG		SCOR	ING
Date	Opponent	P/S	No.	Yds.	Avg.	LG	TD	No.	Yds.	Avg.	LG	TD	2pt.	Pts.
Sep 8	vs. Carolina*	Р	3	8	2.7	6	0	0	0	_	_	0	0	0
Sep 18	vs. Indianapolis*	Р	9	46	5.1	12	0	1	5	5.0	5	0	0	0
Sep 25	at Cincinnati*	Р	4	8	2.0	3	0	1	17	17.0	17	0	0	0
Season 7	Totals	3/0	16	62	3.9	12	0	2	22	11.0	17	0	0	0



JARED CRICK

DEFENSIVE END

6-4 • 285 • 5th Yr. • Nebraska

BORN: Aug. 21, 1989, in Cozad, Neb.
HIGH SCHOOL: Cozad (Neb.) High School

Acquired: Unrestricted Free Agent, 2016

NFL YEAR: 5th • YEAR WITH BRONCOS: 1st

NFL GAMES PLAYED/STARTED: 66/35 • POSTSEASON GP/GS: 3/1



CRICK AT A GLANCE:

- A fifth-year defensive lineman who appeared in 66 regular-season games (35 starts) and three postseason contests (1 starts) with Houston (2012-15) and Denver (2016).
- Totaled 151 tackles (84 solo), 5.5 sacks (34 yds.), 14 passes defensed, one forced fumble and two fumble recoveries in his first five NFL seasons.
- Opened all 16 contests and one postseason game for Houston in 2015, recording 48 tackles (28 solo), two sacks (14 yds.), one forced fumble and two fumble recoveries.
- Set career highs in 2014 for tackles (56), sacks (29) and passes defensed (6) while playing under Broncos Defensive Line Coach Bill Kollar.
- Played 42 games (33 starts) at the University of Nebraska, totaling 167 tackles (75 solo), 20 sacks (145 yds.), eight passes defensed and two blocked kicks.
- Named to the All-Big 12 Conference first team and Associated Press All-America second team as a junior for Nebraska after posting 73 tackles and 9.5 sacks (57 yds.)
- Joined the Broncos as an unrestricted free agent on April 6, 2016.
- Selected by the Texans in the fourth round (126th overall) of the 2012 NFL Draft.

<u>CAREER TRANSACTIONS</u>: Signed by Houston as a draft choice 5/14/12; Signed by Denver as an unrestricted free agent 4/6/16.



2016: Crick made one solo tackle vs. Car. (9/8) in his Broncos debut... Posted two tackles (1 solo) and one pass defensed vs. Ind. (9/18)... Registered two tackles (1 solo) at Cin. (9/25).

2015: Crick opened all 16 games for the first time in his career, recording 48 tackles (28 solo), two sacks (14 yds.), two passes defensed, one forced fumble and two fumble recoveries... Tallied multiple defensive stops in 12 games... Started and recorded five tackles (2 solo) in Houston's AFC Wild Card Playoff Game vs. K.C. (1/9).

2014: Crick saw action in all 16 games (15 starts) and posted career highs in tackles (56), sacks (3.5) and passes defensed (6)... Tallied five or more tackles in six contests, including a career-best nine stops (2 solo) vs. Cin. (11/23)... Posted his first career sack vs. Buf. (9/28)... Finished the season with sacks in consecutive contests vs. Bal. (12/21) and vs. Jac. (12/28).

2013: Crick appeared in all 16 contests (1 start), registering 20 tackles (11 solo) and three passes defensed... Made his first career start in Houston's season opener at S.D. (9/9).

2012: Selected by the Houston Texans in the fourth round (126th overall) of the 2012 NFL Draft, Crick saw action in 15 regular-season games and two playoff contests during his rookie campaign... Posted 22 tackles (13 solo) and two passes defensed... Made his NFL debut vs. Mia. (9/9)... Appeared in both of Houston's postseason games, recording one tackle in Houston's AFC Divisional Playoff Game at N.E. (1/13).

<u>COLLEGE:</u> Crick appeared in 42 games for the University of Nebraska, opening 33 consecutive contests before suffering a season-ending pectoral injury his senior season... Totaled 167 tackles (75 solo), 20 sacks (145 yds.), eight passes defensed, one forced fumble, two fumble recoveries and two blocked kicks... Finished his collegiate career ranked eighth on Nebraska's all-time sacks list (20)... Named to the All-Big 12 Conference first team and Associated Press All-America second team as a junior after posting 73 tackles and 9.5 sacks (57 yds.)... Received All-Big 12 Conference first-team honors following his sophomore year... Earned the Brook Berringer Memorial Scholarship for his community work and was Nebraska's first-ever winner of a Big Ten Sportsmanship Award.

<u>PERSONAL:</u> Crick was a three-sport star at Cozad (Neb.) High School, competing in football, basketball and track and field... Earned All-Nebraska honors as a junior and senior from the *Omaha World-Herald* and the *Lincoln Journal Star.*.. Played defensive end and tight end as a senior, making 68 tackles and catching 15 passes for 284 yards and four touchdowns... Jared Crick was born on Aug. 21, 1989.



		CR	ICK'	SR	REGU	JLAR !	SEAS	ON	RE	CO	RD			
Year Club	G	S	UT	Α	TT	S-Yds.	I-Yds.	PD	FF	FR	TD-Int.	TD-FR	S	Pts.
2012 Houston	15	0	13	9	22	0-0	0-0	2	0	0	0	0	0	0
2013 Houston	16	1	11	9	20	0-0	0-0	3	0	0	0	0	0	0
2014 Houston	16	15	29	27	56	3.5-20	0-0	6	0	0	0	0	0	0
2015 Houston	16	16	28	20	48	2.0-14	0-0	2	1	2	0	0	0	0
2016 Denver	3	3	3	2	5	0-0	0-0	- 1	0	0	0	0	0	0
CAREER TOTALS	67	35	84	67	151	5.5-34	0-0	14	1	2	Ó	Ó	Ó	Ó

		•	CRIC	K'S	PO	STSE	ASON	1 RE		RD				
Year Club	G	S	UT	Α	TT	S-Yds.	I-Yds.	PD	FF	FR	TD-Int.	TD-FR	S	Pts.
2012 Houston	2	0	0	1	1	0-0	0-0	0	0	0	0	0	0	0
2015 Houston	1	1	2	3	5	0-0	0-0	0	0	0	0	0	0	0
CAREER TOTALS	3	1	2	4	6	0-0	0-0	0	0	0	0	0	0	0

CRICK'S SINGLE-GAME HIGHS

(Postseason in parentheses)

JARED CRICK'S 2016 GAME-BY-GAME

2016 D	ENVER (3-0)		TA	CKLE	ES					
Date	Opponent	P/S	UT	Α	TT	S-Yds.	I-Yds.	PD	FF	FR
Sep 8	vs. Carolina*	S	1	0	1	0-0	0-0	0	0	0
Sep 18	vs. Indianapolis*	S	1	1	2	0-0	0-0	1	0	0
Sep 25	at Cincinnati*	S	1	1	2	0-0	0-0	0	0	0
Season	Totals	3/3	3	2	5	0-0	0-0	1	0	0



AUSTIN DAVIS

QUARTERBACK

6-2 • 221 • 5th Yr. • Southern Miss

BORN: June 2, 1989, in Meridian, Miss.

HIGH SCHOOL: West Lauderdale School, Collinsville, Miss.

Acquired: Free Agent, 2016

NFL YEAR: 5th . YEAR WITH BRONCOS: 1st

NFL GAMES PLAYED/STARTED: 13/10



4

DAVIS AT A GLANCE:

- A fifth-year quarterback who has appeared in 13 games (10 starts) with St. Louis (2012-14), Cleveland (2015) and Denver (2016).
- Completed 236-of-378 passes (62.4 pct.) with 13 touchdowns and 12 interceptions (80.4 rtg.) in addition to rushing for 69 yards on 23 carries (3.0 avg.).
- Saw action in three games (2 starts) for Cleveland in 2015, finishing 56-of-94 (59.6 pct.) for 547 yards with one touchdown and one interception.
- Started 8-of-10 games played for St. Louis in 2014, completing 180-of-294 passes (63.4 pct.) for 2,001 yards with 12 touchdowns and nine interceptions (85.1 rtg.)
- Passed Pro Football Hall of Fame QB Brett Favre in nearly every major statistical record at Southern Miss University after beginning his career as a walk-on.
- Joined the Broncos as a free agent on Sept. 3, 2016.
- Entered the NFL with St. Louis as a college free agent on May 8, 2012.

CAREER TRANSACTIONS: Signed by St. Louis as a college free agent 5/8/12; Waived by St. Louis 8/31/13; Signed by Miami (practice squad) 9/10/13; Waived by Miami 9/17/13; Signed by St. Louis 10/23/13; Released by St. Louis 9/5/15; Signed by Cleveland 9/7/15; Released by Cleveland 8/29/16; Signed by Denver 9/3/16.



2016: Davis competed with Cleveland in training camp and the preseason before being signed by Denver on Sept. 3... Was inactive vs. Car. (9/8), vs. Ind. (9/18) and at Cin. (9/25).

2015: Davis appeared in three games (2 starts) with Cleveland, completing 56-of-94 passes (59.6 pct.) for 547 yards with one touchdown and three interceptions... Was active, but did not play in seven contests.

2014: Davis saw action in 10 games (8 starts) and completed 180-of-284 passes (63.4 pct.) for 2,001 yards with 12 touchdowns and nine interceptions (85.1 rtg.)... Went 3-5 in his eight starts while opening games 2-9... Made his first career start at T.B. (9/14)... Threw three touchdowns in consecutive weeks vs. Dal. (9/21) and at Phil (10/5).

2013: Davis spent training camp with the Rams before being signed to the Dolphins' practice squad... Signed with the Rams after Week 8 and was active for nine games.

2012: Davis, who entered the NFL as a college free agent with St. Louis on May 8, spent the entire season on the active roster.

COLLEGE: Davis passed Pro Football Hall of Fame QB Brett Favre in nearly every major statistical record in Southern Mississippi University history... Finished his collegiate career 933-of-1,527 passing (61.1 pct.) for 10,898 yards with 83 touchdowns and 27 interceptions in addition to rushing 460 times for 1,375 yards (3.0 avg.) with 25 touchdowns.

Led Southern Miss to 12 wins and a Conference USA championship as a senior... Passed Brett Favre in nearly every major statistical record in school history, including a school record 3,331 yards in 2011...Named the 2011 Burlsworth Trophy winner as the nation's top former walk-on... Earned All-Conference USA second team honors as a sophomore and junior... Earned a degree in business administration.

PERSONAL: Davis attended West Lauderdale School in Collinsville, Miss., where he threw for 1,100 yards passing with 15 touchdowns in addition to rushing for 600 yards with six touchdowns as a senior...Received all-area honors and participated in the Mississippi/Alabama All-Star game... Also named all-state in baseball... Drafted by the Boston Red Sox in the 2012 MLB Draft in the 31st round...Brother, Bo, played for the San Diego Padres... Austin Davis was born on June 2, 1989.

DAVIS' REGULAR SEASON RECORD

						PASSII	VG							
Year Club	G	S	Att.	Comp.	Pct.	Yds.	Yds./Att.	TD	%	Int.	%	LG	Sack/Yds.	Rtg.
2012 St. Louis	0	0	0	0	_	0	_	0	_	0	_	0	0.0	_
2013 St. Louis	0	0	0	0	_	0	_	0	_	0	_	0	0.0	_
2014 St. Louis	10	8	284	180	63.4	2,001	7.0	12	4.2	9	3.2	59t	29/179	85.1
2015 Cleveland	3	2	94	56	59.6	547	5.8	1	1.1	3	3.2	42t	11/96	66.2
2016 Denver	0	0	0	0	_	0	_	0	_	0	_	0	0.0	_
CAREER TOTALS	13	10	378	236	62.4	2,548	6.7	13	3.4	12	3.2	59t	40/275	80.4
			RUSHIN	G							SCOF	RING		
Year Club	At	t.	Yds.	Avg.	LG	TD		T	D .	TDr	TDp	TDr	t 2pt	Pts.
2012 St. Louis		0	0	_	_	0			0	0	Ö	(0 0	0
2013 St. Louis		0	0	_	_	0			0	0	0	(0	0
2014 St. Louis	1	6	36	2.3	12	0		1	2	0	12	(0	72
2015 Cleveland		7	33	4.7	17	0			1	0	1	(0	6
2016 Denver		0	0	_	_	0			0	0	0	(0	0
CAREER TOTALS	2	3	69	3.0	17	0		1	3	0	13	() 0	78

ADDITIONAL STATISTICS: Fumble recoveries — 2014 (2), TOTAL (2).

DAVIS' SINGLE-GAME HIGHS

(Postseason in parentheses)


Pass attempts — 49 at Philadelphia, 10/5/14. Pass completions — 30 vs. Dallas, 9/21/14. Longest pass completion — 59t at Arizona, 11/9/14. Touchdown passes — 3, twice, last at Philadelphia, 10/5/14.

AUSTIN DAVIS' 2016 GAME-BY-GAME

(Victories asterisked)

2016 DENVER	(3-0)		P	ASSING					RUS	HING	3	
Opponent vs. Car. (9/8)* vs. Ind. (9/18)* at Cin. (9/25)*	P/S	Att. Comp	Yds.	Pct. TD INT INACTIVE INACTIVE INACTIVE	LG	S/Yds.	Rtg.	Att.	Yds.	Avg.	LG	TD

Season Totals



TODD DAVIS

INSIDE LINEBACKER

6-1 • 230 • 3rd Yr. • SACRAMENTO STATE

Born: May 17, 1992, in Palmdale, Calif.

HIGH SCHOOL: Paraclete High School, Lancaster, Calif.

Acquired: Waivers (New Orleans), 2014

NFL Year: 3rd • Year with Broncos: 3rd

NFL GAMES PLAYED/STARTED: 28/7 • POSTSEASON GP/GS: 4/0



DAVIS AT A GLANCE:

- A third-year linebacker who has seen action in a combined 28 regular-season games (7 starts) and four postseason contests with New Orleans (2014) and Denver (2014-16).
- Recorded 48 tackles (34 solo), 0.5 sacks (2.5 yds.), two passes defensed, one fumble recovery and 12 special-teams stops in his first three NFL seasons.
- Posted 14 tackles (11 solo) and seven special-teams stops for Denver in 2015.
- Totaled 17 tackles (9 solo), two passes defensed and five special-teams tackles—all with Denver—in six games (2 starts) in 2014.
- Played 45 games for Sacramento State University and finished his collegiate career with 351 tackles (157 solo), 9.5 sacks (68 yds.), three interceptions (35 yds.), six passes defensed and one blocked kick.
- Left Sacramento State ranked second in school history with 351 tackles (157 solo).
- Assigned to the Broncos via waivers from New Orleans on Nov. 13, 2014.
- Entered the NFL with New Orleans as a college free agent on June 23, 2014.

CAREER TRANSACTIONS: Signed by New Orleans as a college free agent 6/23/14; Waived by New Orleans 8/30/14; Signed by New Orleans (practice squad) 9/1/14; Waived by New Orleans 9/4/14; Signed by New Orleans (practice squad) 9/18/14; Signed by New Orleans (active roster) 10/18/14; Waived by New Orleans 10/20/14; Signed by New Orleans (practice squad) 10/22/14; Signed by New Orleans (active roster) 10/29/14; Waived by New Orleans 11/12/14; Claimed off waivers by Denver 11/13/14.



2016: Davis led the team with seven tackles (6 solo) and added 0.5 sacks (2.5 yds.) vs. Car. (9/8)... Notched five tackles (3 solo) vs. Ind. (9/18)... Recorded five solo tackles at Cin. (9/25).

2015: Davis appeared in all 16 regular-season games (2 starts) and all three of Denver's postseason contests, finishing with 14 tackles (11 solo) and seven special-teams stops... Recovered a fumble and a tackle on special teams at K.C. (9/17)... Led the team with a career-best three special-teams stops at Cle. (10/18)... Started and made four solo tackles vs. Oak. (12/13)... Played in Denver's AFC Divisional Playoff Game vs. Pit. (1/17), in Denver's AFC Championship Game vs. N.E. (1/24) and Denver's Super Bowl 50 victory vs. Car. (2/7).

2014: Davis, who entered the NFL with New Orleans as a college free agent, appeared in a combined nine regular-season games (2 starts) for the Saints and Broncos... Played three games for the Saints and recorded three special-teams stops... Waived by New Orleans on Nov. 12 and was claimed by Denver on Nov. 13... Saw action in six contests (2 starts) with the Broncos, totaling 17 tackles (9 solo), two passes defensed and two special-teams stops... Made his Broncos debut vs. Mia. (11/23), playing 15 special-teams snaps and tallying a special-teams tackle... Recorded his first career defensive tackle at S.D. (12/14) and finished the game with four total stops (1 solo)... Made his first career start at middle linebacker on *Monday Night Football* at Cin. (12/22) and finished with a career-high seven tackles (3 solo)... Led the team with six tackles (5 solo) and recorded his first pass defensed vs. Oak. (12/28).

<u>COLLEGE:</u> Davis played 45 games at Sacramento State University and finished his collegiate career ranked second in school history with 351 tackles (157 solo) in addition to totaling 9.5 sacks (68 yds.), four forced fumbles, one fumble recovery, three interceptions (35 yds.), six passes defensed and one blocked kick... Appeared in 12 games as a senior and tallied a team-leading 131 tackles (54 solo), five sacks (36 yds.), two forced fumbles, two interceptions (34 yds.), four passes defensed and one blocked kick... Named a first-team All-Big Sky Conference selection and second-team All-America choice by *The Sports Network* following his senior year... Named second-team All-Big Sky and the team's defensive MVP as a junior.

PERSONAL: Davis attended Paraclete High School in Lancaster, Calif., where he recorded 119 tackles and three sacks as a senior to earn first-team all-state honors.... Todd Davis was born on May 17, 1992, in Palmdale, Calif.



		D	AVIS	' RE	EGU	LAR S	EASC	ON F	REC	OR	RD.			
Year Club	G	S	UT	Α	TT	S-Yds.	I-Yds.	PD	FF	FR	TD-Int.	TD-FR	S	Pts.
2014 N.O./	Den. 9	2	9	8	17	0-0	0-0	2	0	0	0	0	0	0
2015 Denv	er 16	2	11	3	14	0-0	0-0	0	0	0	0	0	0	0
2016 Denv	er 3	3	14	3	17	0.5-2.5	0-0	0	0	0	0	0	0	0
CAREER TO	TALS 28	7	34	14	48	0.5-2.5	0-0	2	0	0	0	0	0	0
ADDITIONAL	. STATISTI	CS: Spec	cial-team	is tacki	'es — 2	014 (5), 20	15 (7), TOT	AL (12)	. Spec	ial-tea	ms FR —	2015 (1),	TOTA	AL (1).

			DAN	/IS	POS	STSE	NOSA	RE	CO	RD				
Year Club	G	S	UT	Α	TT	S-Yds.	I-Yds.	PD	FF	FR	TD-Int.	TD-FR	S	Pts.
2014 Denver	1	0	3	3	6	0-0	0-0	0	0	0	0	0	0	0
2015 Denver	3	0	0	0	0	0-0	0-0	0	0	0	0	0	0	0
CAREER TOTALS	4	0	3	3	6	0-0	0-0	0	0	0	0	0	0	0

DAVIS' SINGLE-GAME HIGHS

(Postseason in parentheses)

TODD DAVIS' 2016 GAME-BY-GAME

				,		,				
2016 D	ENVER (3-0)		T₽	CKLE	ES					
Date	Opponent	P/S	UT	Α	TT	S-Yds.	I-Yds.	PD	FF	FR
Sep 8	vs. Carolina*	S	6	1	7	0.5-2.5	0-0	0	0	0
Sep 18	vs. Indianapolis*	S	3	2	5	0-0	0-0	0	0	0
Sep 25	at Cincinnati*	S	5	0	5	0-0	0-0	0	0	0
Season	Totals	3/3	14	3	17	0.5-2.5	0-0	0	0	0



RILEY DIXON

PUNTER

6-4 • 221 • SYRACUSE

BORN: Aug. 24, 1993, in Oneida, N.Y.

HIGH SCHOOL: Christian Brother Academy, Syracuse, N.Y.

Acquired: Draft #7 (228th overall), 2016

NFL Year: 1st • Year with Broncos: 1st

NFL GAMES PLAYED/STARTED: 3/0



DIXON AT A GLANCE:

- A rookie punter who has punted 10 times for 469 yards (46.9 avg. / 41.3 net).
- Played 39 games for Syracuse University after joining the team as a walk-on, totaling 218 punts for 9,291 yards (42.9 avg.) with 72 punts inside the 20-yard line.
- Selected by the Broncos in the seventh round (228th overall) of the 2016 NFL Draft.



2016: Selected in the seventh round (228th overall) of the 2016 NFL Draft, Dixon punted three times for 140 yards (46.7 avg. / 42.7 net) vs. Car. (9/8)... Punted two times for 98 yards (49.0 avg. / 39.0 net) vs. Ind. (9/18)... Punted five times for 231 yards (46.2 avg. / 41.4 net) at Cin. (9/25).

COLLEGE: Dixon played 39 games for Syracuse University after joining the team as a walk-on, totaling 218 punts for 9,291 yards (42.9 avg.) with 72 punts inside the 20-yard line... Appeared in 12 games in 2015, totaling 65 punts for 2,839 yards (43.7 gross / 41.9 net) while placing 28 kicks inside the 20-yard line (43.1%) in his senior season at Syracuse... Named one of 10 semifinalists for the Ray Guy Award (nation's top punter) and a semifinalist for the William V. Campbell Trophy (most outstanding football scholar-athlete)... Played 12 games as a junior, punting 75 times for 3,182 yards (42.4 avg.) with 23 punts inside the 20-yard line... Earned honorable mention All-ACC recognition and was a Burlsworth Trophy nominee (most outstanding player who began his career as a walk-on)... Completed the eventual game-winning pass (1 yd.) on a fake field goal in double overtime vs. Villanova (8/29/14)... Rushed for 42 yards on a fake punt against Notre Dame (9/27/14)... Saw action in all 13 games in 2013, punting 75 times for 3,161 yards (42.1 avg.)... Booted a school-record 75-yard punt against Clemson (10/5/13)... Rewarded with a scholarship at the end of his redshirt sophomore season.

HIGH SCHOOL: Dixon handled punting and kicking duties for Christian Brothers Academy in Syracuse, N.Y.... Named to the 2010 *Post-Standard* All-Central New York First Team... Also lettered in baseball.

PERSONAL: Dixon earned his undergraduate degree in accounting and is currently pursuing a master's degree in accounting... Named to Syracuse's Athletic Director Honor Roll in nine consecutive semesters in addition to making the 2013 and 2014 All-ACC Academic teams... Riley Dixon was born on Aug. 24, 1993, in Oneida, N.Y.

		DIX	ON'S	REG	ULAR	SEA	SON	REC	ORE	
Year Club	G	S	No.	Yds.	Avg.	Net.	TB	In 20	LG	Blk.
2016 Denver	3	0	10	469	46.9	41.3	2	1	54	0
CAREER TOTALS	3	0	10	469	46.9	41.3	2	1	54	0

RILEY DIXON'S 2016 GAME-BY-GAME

2016 D	ENVER (3-0)		PUNTING									
Date	Opponent	P/S	No.	Yds.	Avg.	Net.	TB	In 20	LG	Blk.	Opp. Ret.	Ret. Yds.
Sep 8	vs. Carolina*	P	3	140	46.7	42.7	0	0	54	0	2	12
Sep 18	vs. Indianapolis*	Р	2	98	49.0	39.0	1	1	53	0	0	0
Sep 25	at Cincinnati*	Р	5	231	46.2	41.4	1	0	53	0	2	4
Season	Totals	3/0	10	469	46.9	41.3	2	1	54	0	4	16



LORENZO DOSS

CORNERBACK

5-11 • 187 • 2ND YR. • TULANE Born: Nov. 9. 1991. in New Orleans

HIGH SCHOOL: St. Augustine High School, New Orleans

Acquired: Draft #5 (164th overall), 2015

NFL Year: 2nd • Year with Broncos: 2nd

NFL Games Played/Started: 6/0 • Postseason GP/GS: 0/0



DOSS AT A GLANCE:

- A second-year cornerback who appeared in six games and made one special-teams tackle during his rookie season with the Broncos in 2015.
- Started 34-of-37 games played in his three-year career at Tulane University, finishing with 126 tackles (94 solo), 15 interceptions, 35 passes defensed, one sack and two fumble recoveries.
- Owns the second most career interceptions (15) in Green Wave history with his 271 interception return yards ranking first in school annals.
- Selected by the Broncos in the fifth round (164th overall) of the 2015 NFL Draft.

CAREER TRANSACTIONS: Signed by Denver as a draft choice 5/14/15.



2016: Doss was inactive vs. Car. (9/8), vs. Ind. (9/18) and at Cin. (9/25).

2015: Selected by the Broncos in the fifth round (164th overall) of the 2015 NFL Draft, Doss spent his entire rookie season on the active roster and appeared in six games... Made his NFL debut on special teams at Det. (9/27)... Posted a solo special-teams stop vs. K.C. (11/15)... Inactive for Denver's three postseason contests.

COLLEGE: Doss started 34-of-37 games played in his three-year career at Tulane University, finishing with 126 tackles (94 solo), 15 interceptions, 35 passes defensed, one sack and two fumble recoveries... Started all 12 games as a junior and earned second-team All-American Athletic Conference and All-Louisiana honors... Recorded 48 tackles (36 solo), three interceptions and 12 passes defensed... Named to the Chuck Bednarik Award, Bronko Nagurski Trophy and Walter Camp Player of the Year Preseason Watch Lists... Claimed second-team All-America status in addition to first-team All-Conference USA honors after leading the Green Wave with seven interceptions as a sophomore... Added 34 tackles (25 solo) and 16 passes defensed to go along with 185 interception return yards—including two touchdowns... Set a school freshman record with five interceptions.

PERSONAL: Doss helped lead St. Augustine High School in New Orleans to a pair of state playoff appearances, including a district title, as a senior... Named an honorable mention 4A all-state selection and a first-team All-District 10-4A pick as a senior after catching 15 passes for 330 yards (22.0 avg.)... Selected to represent Orleans Parish in the 2011 Lake Pontchartrain All-Star Classic... Lettered four years in baseball and twice in track and field... Majored in public relations at Tulane... His brother, Lee, played football at Southern University... Lorenzo Doss was born on April 22, 1994, in New Orleans.

	DOSS' REGULAR SEASON RECORD														
Year Club	G	S	UT	Α	TT	S-Yds.	I-Yds.	PD	FF	FR	TD-Int.	TD-FR	S	Pts.	
2015 Denver	6	0	0	0	0	0-0	0-0	0	0	0	0	0	0	0	
2016 Denver	0	0	0	0	0	0-0	0-0	0	0	0	0	0	0	0	
CAREER TOTALS	6	0	0	0	0	0-0	0-0	0	0	0	0	0	0	0	
ADDITIONAL STATI	ADDITIONAL STATISTICS: Special-teams tackles — 2015 (1) TOTAL (1)														

LORENZO DOSS' 2016 GAME-BY-GAME

2016 D	ENVER (3-0)		TA	CKLE	S					
Date	Opponent	P/S	UT	Α	TT	S-Yds.	I-Yds.	PD	FF	FR
Sep 8	vs. Carolina*	Р	0	0	0	0-0	0-0	0	0	0
Sep 18	vs. Indianapolis*	Р	0	0	0	0-0	0-0	0	0	0
Sep 25	at Cincinnati*	Р	0	0	0	0-0	0-0	0	0	0
Season 1	Totals	0/0	0	0	0	0-0	0-0	0	0	0



JAMES ERENTZ

6-2 • 285 • 2ND YR. • IOWA BORN: June 5, 1989, in Iowa City, Iowa

HIGH SCHOOL: Iowa City (Iowa) High School Acquired: Waivers (Houston), 2015

NFL YEAR: 2nd • YEAR WITH BRONCOS: 2nd

NFL Games Played/Started: 15/0 Postseason GP/GS: 1/0

FERENTZ AT A GLANCE:

- A second-year center who appeared in 15 games and one postseason contest with Denver (2015-16) after spending his rookie season in 2014 competing on Houston's practice squad.
- Started 38 consecutive games during his last three seasons at the University of Iowa (2010-12), earning second-team All-Big Ten honors following his senior campaign.
- Assigned to the Broncos via waivers from Houston on Aug. 6, 2015.
- Entered the NFL with Houston as a college free agent on May 16, 2014.

CAREER TRANSACTIONS: Signed by Houston as a college free agent 5/16/14; Waived by Houston 8/30/14; Signed by Houston (practice squad) 9/1/14; Waived by Houston 9/5/15; Claimed off waivers by Denver 9/6/15.



2016: Ferentz was active but did not play vs. Car. (9/8)... Played special teams vs. Ind. (9/18)... Was active but did not play at Cin. (9/25).

2015: Ferentz saw action on offense and special teams in 14 regular-season games and one postseason contest during his first season with Denver... Contributed in short-yardage situations, lining up at fullback and as an extra lineman... Made his NFL debut vs. Bal. (9/13)... Played his first career offensive snaps and saw action on special teams vs. Min. (10/4)... Was active, but did not play in Denver's AFC Divisional Playoff Game vs. Pit. (1/17)... Made his postseason debut in Denver's AFC Championship Game vs. N.E. (1/24)... Active, but did not play in Denver's Super Bowl 50 victory vs. Car. (2/7).

2014: Ferentz, who entered the NFL with Houston as a college free agent on May 16, spent his entire rookie season competing on the club's practice squad.

COLLEGE: Ferentz started 38-of-39 games played at the University of Iowa, opening 38 consecutive games during his last three seasons (2010-12)... Named to the Rimington Trophy (nation's top center) preseason watch list prior to his junior and senior seasons... Chosen as a second team All-Big Ten Conference selection by league coaches following his senior campaign... Opened all 13 games and was named honorable-mention All-Big Ten as a junior... Invited to compete in the East-West Shrine Game following the 2012 season.

PERSONAL: Ferentz was named first-team all-state as a junior and senior at lowa City (lowa) High School. where he helped his team advance to the state playoffs three consecutive years... Lettered four times in wrestling... His father, Kirk, is the University of Iowa's head football coach and his brother, Brian, is the offensive line coach for the Hawkeyes... James Ferentz (pronounced FAIR-ins) was born on June 5, 1989, in Iowa City, Iowa.

FERENTZ'S REGULAR SEASON RECORD

Year	Club	G	S
2014	Houston	PRACTIC	E SQUAD
2015	Denver	14	0
2016	Denver	1	0
CAREE	R TOTALS	15	0

FERENTZ'S POSTSEASON RECORD

Club S Year G 2015 Denver 0 CAREER TOTALS Ó



BENNIE FOWLER

WIDE RECEIVER

16

6-1 • 212 • 2nd Yr. • Michigan State

BORN: June 10, 1991, in Bloomfield, Mich.

HIGH SCHOOL: Detroit Country Day School, Beverly Hills, Mich.

Acquired: College Free Agent, 2014

NFL Year: 2nd • Year with Broncos: 2nd

NFL Games Played/Started: 17/1 • Postseason GP/GS: 3/0

FOWLER AT A GLANCE:

- A second-year wide receiver who saw action in all 17 regular-season games (1 start) and three postseason contests for Denver in 2015 after spending the entire 2014 season competing on the Broncos' practice squad.
- Posted 16 catches for 203 yards (12.7 avg.) in addition to making five special-teams tackles in 2015.
- Caught future Hall of Fame quarterback Peyton Manning's final pass attempt—a two-point conversion in the fourth quarter of Super Bowl 50 that gave Denver a 24-10 lead against Carolina.
- Appeared in 44 games (15 starts) during his collegiate career at Michigan State University and recorded 93 catches for 1,341 yards (14.4 avg.) with 11 touchdowns.
- Entered the NFL with Denver as a college free agent on May 10, 2014.

<u>CAREER TRANSACTIONS</u>: Signed by Denver as a college free agent 5/10/14; Waived by Denver 8/30/14; Signed by Denver (practice squad) 8/31/14.



2016: Fowler was inactive vs. Car. (9/8) and vs. Ind. (9/18)... Made one catch for 13 yards in his season debut at Cin. (9/25).

2015: Fowler appeared in all 16 regular-season games (1 start) and three postseason contests for Denver... Posted 16 catches for 203 yards (12.7 average) and five special-teams tackles... Tallied a special-teams stop in his NFL debut vs. Bal. (9/13)... Forced a fumble on punt coverage and added a special-teams stop at K.C. (9/17)... Made his first NFL catch at Det. (9/27) and finished the game with four receptions for 50 yards (12.5 avg.)... Hauled in a pair of passes for 46 yards (23.0 avg.) with a career-long of 41 yards at Oak. (10/11)... Earned his first NFL start at Pit. (12/20)... Recorded a pair of catches for 35 yards (17.5 avg.) in Denver's AFC Divisional Playoff Game vs. Pit. (1/17)... Saw action on offense and special teams in Denver's AFC Championship Game vs. N.E. (1/24)... Caught a two-point conversion—the last pass of QB Peyton Manning's 18-year career—to increase the Broncos' lead to 24-10 in Denver's Super Bowl 50 victory vs. Car. (2/7).

2014: Fowler, who entered the NFL with Denver as a college free agent, spent his entire rookie season on the club's practice squad.

<u>COLLEGE:</u> Fowler appeared in 44 games (15 starts) for Michigan State University and recorded 93 catches for 1,341 yards (14.4 avg.) with 11 touchdowns in addition to 16 rushes for 102 yards (6.4 avg.) and one score... Led the team in receiving yards (622) and receiving touchdowns (6) on 36 catches (17.3 avg.) as a senior in 2013 while producing a score or a first down on 26 of his grabs... Paced the Spartans with 524 receiving yards and added four touchdowns on a career-high 41 catches as a junior in 2012.

PERSONAL: Fowler attended Detroit Country Day School in Beverly Hills, Mich., where he was named an honorable mention all-state selection by the Associated Press as a senior all-purpose player (1,478 yds., 15 TDs)... Bennie Fowler was born on June 10, 1991, in Bloomfield, Mich.

FOWLER'S REGULAR SEASON RECORD														
	RECEIVING SCORING													
Year Club	G	S	No.	Yds.	Ava.	LG	TD	TD	TDr	TDp	TDrt	2pt	Pts.	
2015 Denver	16	1	16	203	12.7	41	0	0	0	Ö	0	0	0	
2016 Denver	1	0	1	13	13.0	13	0	0	0	Ó	0	0	0	
CAREER TOTALS	17	1	17	216	12.7	41	0	0	0	0	0	0	0	
ADDITIONAL STATISTICS: Special-teams tackles — 2015 (5), TOTAL (5), Special-teams FF — 2015 (1), TOTAL (1).														

FOWLER'S POSTSEASON RECORD RECEIVING SCORING 31 31 Year Club 2015 Denver No. Yds. TD TD **TDr** TDp **TDrt** 2 0 CAREER TOTALS Ó



FOWLER'S SINGLE-GAME HIGHS

(Postseason in parentheses)

Receptions — 4 at Detroit, 9/27/15 (2 vs. Pittsburgh, 1/17/16). Receiving yards — 50 at Detroit, 9/27/15 (35 vs. Pittsburgh, 1/17/16). Special Teams Tackles — 1, five times, last vs. Green Bay, 11/1/15. (none)

BENNIE FOWLER'S 2016 GAME-BY-GAME

(Victories asterisked)

2016 DE	ENVER (3-0)			REC	EIVIN	IG		SCOR	ING
Date	Opponent	P/S	No.	Yds.	Avg.	LG	TD	2pt.	Pts.
Sep 8	vs. Carolina*			- 1	NACTIVI	Ε			
Sep 18	vs. Indianapolis*			- 1	NACTIVI	Ε			
Sep 25	at Cincinnati*			- 1	NACTIVI	Ε			

Season Totals



MAX GARCIA

, ,

GUARD

6-4 • 310 • 2ND YR. • FLORIDA

BORN: Nov. 9, 1991, in Norcross, Ga.

HIGH School: Norcross (Ga.) High School

Accurate Prof. #4 (132d everyll) 2015

Acquired: Draft #4 (133rd overall), 2015
NFL YEAR: 2nd • YEAR WITH BRONCOS: 2nd

NFL Games Played/Started: 19/8 • Postseason GP/GS: 3/0



GARCIA AT A GLANCE:

- A second-year offensive lineman who has seen action at both guard spots in 19 regular-season games (8 starts) and three postseason contests for Denver (2015-16).
- Started 37-of-39 games played at the University of Florida and the University of Maryland, earning starts at left tackle, left guard and center.
- Earned second-team All-Southeastern Conference honors after starting all 13 games at center his redshirt senior season for the Gators and grading out to more than 97 percent in his 757 snaps played.
- Selected by the Broncos in the fourth round (133rd overall) of the 2015 NFL Draft.

CAREER TRANSACTIONS: Signed by Denver as a draft choice 5/13/15.



2016: Garcia started at left guard vs. Car. (9/8), vs. Ind. (9/18) and at Cin. (9/25).

2015; Selected by the Broncos in the fourth round (133rd overall) of the 2015 NFL Draft, Garcia appeared in all 16 regular-season games (5 starts) and all three postseason contests, seeing action at both guard spots... Made his NFL debut vs. Bal. (9/13)... Made his first start at left guard vs. N.E. (11/29), seeing action in all 79 offensive snaps at both guard spots.

<u>COLLEGE:</u> Garcia started 37-of-39 games played at the University of Florida and the University of Maryland, earning starts at left tackle, left guard and center... Voted second-team All-Southeastern Conference as a senior at Florida after starting all 13 games at center for the Gators following an offseason transition from left tackle and left guard... Graded out to more than 97 percent in his 757 snaps played... Was on the Rimington Trophy (nation's top center) watch list... Named SEC Offensive Lineman of the Week on two occasions... Started all 12 games and saw action at both left tackle and left guard in his first year competing with the Gators... Anchored the offensive line after being the only starter to not miss time due to injury... Redshirted in 2012 due to NCAA transfer rules... Started 12 games at left tackle for Maryland in 2011.

PERSONAL: Garcia was named honorable mention Class 5A All-Georgia his senior year at Norcross (Ga.) High School... Competed in the shot put and discuss events... Traveled to Australia in the summer of 2009 to compete in World Track meet... Majored in Family, Youth and Community Sciences at Florida... Played in the 2015 Senior Bowl and Medal of Honor Bowl following his collegiate career... Max Garcia was born on Nov. 9. 1991. in Norcross. Ga.


GARCIA'S REGULAR SEASON RECORD

Year	Club	G	S
2015	Denver	16	5
2016	Denver	3	3
CARE	ER TOTALS	19	8

ADDITIONAL STATISTICS: Miscellaneous tackles — 2015 (3), TOTAL (3). Miscellaneous FR — 2015 (2), TOTAL (2).

GARCIA'S POSTSEASON RECORD

Year	Club	G	S
2015	Denver	3	0
CARE	ER TOTALS	3	0



ADAM GOTSIS

DEFENSIVE END

6-4 • 287 • GEORGIA TECH

BORN: Sept. 23, 1992, in Melbourne, Victoria, Australia

High School: Kew High School, Abbotsford, Victoria, Australia

Acquired: Draft #2 (63rd overall), 2016
NFL Year: 1st • Year with Broncos: 1st

NFL GAMES PLAYED/STARTED: 3/0

GOTSIS AT A GLANCE:

- A rookie defensive end who appeared in 48 games (37 starts) at Georgia Tech, totaling 110 tackles (69 solo), 12.5 sacks (75 yds.), two interceptions (2 yds.), two fumble recoveries and four blocked kicks.
- Competed in Australian Rules Football for eight years before playing American Rules Football for the Monash Warriors in Melbourne, Victoria, Australia.
- Became the highest-drafted Australian-born player in NFL history and the first Australianborn player to be drafted by the Broncos.
- Selected by the Broncos in the second round (63rd overall) of the 2016 NFL Draft.



2016: Selected by the Broncos in the second round (63rd overall) of the 2016 NFL Draft, Gotsis made his NFL debut vs. Car. (9/8)... Saw action on defense vs. Ind. (9/18)... Contributed on two tackles at Cin. (9/25).

COLLEGE: Gotsis appeared in 48 games (37 starts) at Georgia Tech, totaling 110 tackles (69 solo), 12.5 sacks (75 yds.), two interceptions (2 yds.), two fumble recoveries and four blocked kicks... Opened the first nine games of his senior campaign, finishing the year with 31 tackles (20 solo), five tackles for loss, a team-best three sacks (13 yds.) and two fumble recoveries before a season-ending knee injury... Started all 14 games along the defensive line his junior season, posting 36 tackles (23 solo), three sacks (23 yds.), one interception, three passes defensed and two blocked kicks... Named to the All-ACC Second Team by both the media and coaches... Opened all 13 games of his sophomore campaign at nose tackle, recording 38 tackles (23 solo), 5.5 sacks (35 yds.), one interception (2 yds.) and one pass defensed in addition to blocking two kicks... Ranked second on team in tackles for loss (14.5) and sacks (5.5)... Tallied five tackles and blocked two kicks vs. Ole Miss in the Music City Bowl (12/30).

HIGH SCHOOL: Gotsis attended Kew High School in Abbotsford, Victoria, Australia... Competed in Australian Rules Football for eight years before playing American Rules Football in the Gridiron Victoria (club league with 13 teams across the state of Victoria) for the Monash Warriors in Melbourne... Recorded a team-high 12.5 sacks and earned league MVP honors in 2010.

PERSONAL: Gotsis majored in Business Administration at Georgia Tech... Became the highest-drafted Australian-born player in NFL history... Adam Gotsis was born on Sept. 23, 1992, in Melbourne, Victoria, Australia.

	GOTSIS' REGULAR SEASON RECORD														
Year Club	G	S	UT	Α	TT	S-Yds.	I-Yds.	PD	FF	FR	TD-Int.	TD-FR	S	Pts.	
2016 Denver	2	0	0	0	0	0-0	0-0	0	0	0	0	0	0	0	
CAREER TOTALS	2	0	0	0	0	0-0	0-0	0	0	0	0	0	0	0	

ADAM GOTSIS' 2016 GAME-BY-GAME

2016 D	ENVER (3-0)		TA	CKLE	ES						
Date	Opponent	P/S	UT	Α	TT	S-Yds.	I-Yds.	PD	FF	FR	
Sep 8	vs. Carolina*	P	0	0	0	0-0	0-0	0	0	0	
Sep 18	vs. Indianapolis*	Р	0	0	0	0-0	0-0	0	0	0	
Sep 25	at Cincinnati*	Р	0	2	2	0-0	0-0	0	0	0	
Season	Totals	3/0	0	2	2	0-0	0-0	0	0	0	



VIRGIL GREEN

TIGHT END

6-5 • 255 • 6TH **Y**R. • **N**EVADA **B**ORN: Aug. 3, 1988, in Tulare, Calif.

HIGH SCHOOL: Tulare (Calif.) Union High School
ACQUIRED: Draft #7a (204th overall), 2011
NFL YEAR: 6th • YEAR WITH BRONCOS: 6th

NFL GAMES PLAYED/STARTED: 74/23 • POSTSEASON GP/GS: 10/3



GREEN AT A GLANCE:

- A sixth-year tight end who played 74 regular-season games (23 starts) and 10 playoff contests (3 starts) during his first five NFL seasons with the Broncos.
- Started 5-of-16 games in 2015, posting 12 catches for a career-high 173 yards (14.4 avg.) with one touchdown
- Named a 2015 Broncos Community Ambassador award winner after being chosen as a Denver Broncos Community Champion Award winner in 2014.
- Started a career-high nine games for Denver in 2014, including the final six contests of the season in which the Broncos ranked sixth in the NFL in rushing (147.7 ypg).
- Appeared in every game for the first time in his career in 2013 and recorded nine receptions for 45 yards (5.0 avg.).
- Played 50 games (34 starts) for the University of Nevada and helped the Wolf Pack average 500.2 yards per game during his four-year career (2007-10) to rank third in the nation in that period.
- Selected by the Broncos in the seventh round (204th overall) of the 2011 NFL Draft.

CAREER TRANSACTIONS: Signed by Denver as a draft choice 7/28/11.



2016: Green caught a career-high four passes for 28 yards (7.0 avg.) vs. Car. (9/8)... Caught three passes for 46 yards (15.3 avg.) vs. Ind. (9/18)... Was inactive at Cin. (9/25).

2015: Green played 16 regular-season games (5 starts) and three postseason contests (1 start), setting career highs in catches (12) and receiving yards (173) in addition to contributing five special-teams tackles... Recorded a career-best 61 receiving yards on three catches (20.3 avg.) vs. G.B. (11/1)... Caught two passes for 14 yards (7.0 avg.) in Denver's AFC Divisional Playoff Game vs. Pit. (1/17)... Started at tight end in Denver's AFC Championship Game vs. N.E. (1/24).

2014: Green played 13 regular-season games (9 starts), totaling 74 receiving yards on six catches (12.3 avg.) with one touchdown... Added a career-high five special-teams tackles... Opened the final six games of the season as Denver ranked sixth in the NFL in rushing (147.7. ypg) during that stretch... Missed Games 8-10 due to a calf injury... Caught three passes for 46 yards (15.3 avg.)—both career-highs—and hauled in his first career touchdown vs. Oak. (12/28).

2013: Green played all 16 regular-season games (3 starts) for the first time in his career and caught a personal-best nine passes for 45 yards (5.0 avg.)... Finished with three special-teams stops... Appeared in all three playoff games, carrying the ball once for six yards.

2012: Green played 12 regular-season games (2 starts) for the Broncos, setting career highs with five catches for 63 yards (12.6 avg.)... Caught a career-best three passes for 44 yards, including a long of 28 yards, vs. N.O. (10/28)... Recovered an onside kick late in the fourth quarter vs. S.D. (11/18).

2011: Selected by Denver in the seventh round (204th overall) of the 2011 NFL Draft, Green played 15 regular-season games (3 starts) and contributed three catches for 24 yards (8.0 avg.) in addition to blocking for the league's No. 1 rushing attack (164.5 ypg.)... Logged the fourth-most plays on special teams for the Broncos and totaled three tackles on those units... Played in both of Denver's postseason contests, including a start in the Broncos AFC Divisional Playoff Game at N.E. (1/14).

<u>COLLEGE:</u> Green played 50 career games (34 starts) at the University of Nevada and totaled 72 receptions for 939 yards (13.0 avg.) with 11 touchdowns while helping the Wolf Pack rank fifth in the nation with 500.2 total yards per game from 2007-10... Recorded a personal-best 35 catches for 515 yards (14.7 avg.) with five touchdowns in his senior campaign to earn first-team All-Mountain West Conference honors... Named the Nevada Strength and Conditioning Athlete of the Year as a junior in 2009 in addition to being selected to the All-WAC second team.

PERSONAL: Green totaled 61 receptions for 1,014 yards (16.6 avg.) with 12 touchdowns during his career at Tulare Union (Calif.) High School, where he earned first-team All-East Yosemite League honors following his senior season... Lettered four years in basketball and another in track and field... Majored in general studies at Nevada... Named a 2014 Denver Broncos Community Champion Award winner for his contributions off



the field... Works with the Mile High United Way to support successful learning for children in schools... Participated in multiple Hometown Huddle events, the Broncos' annual Play 60 event for the 16 branches of Boys & Girls Clubs of Metro Denver... Virgil Leo Green was born on Aug. 3, 1988, in Tulare, Calif.

	GREEN'S REGULAR SEASON RECORD													
				SCORING										
Year Club	G	S	No.	Yds.	Avg.	LG	TD	TD	TDr	TDp	TDrt	2pt	Pts.	
2011 Denver	15	3	3	24	8.0	9	0	0	0	Ò	0	0	0	
2012 Denver	12	2	5	63	12.6	28	0	0	0	0	0	0	0	
2013 Denver	16	3	9	45	5.0	10	0	0	0	0	0	0	0	
2014 Denver	13	9	6	74	12.3	38	1	1	0	1	0	0	6	
2015 Denver	16	5	12	173	14.4	32	1	1	0	1	0	0	6	
2016 Denver	2	1	7	74	10.6	18	0	0	0	0	0	0	0	
CAREER TOTALS	74	23	42	453	10.8	38	2	2	0	2	0	0	12	

ADDITIONAL STATISTICS: Special-teams tackles — 2011 (3), 2012 (1), 2013 (3), 2014 (5), 2015 (4), TOTAL (16). Miscellaneous tackles — 2011 (1), 2015 (1), TOTAL (2). Rushing — 2014 (2 for 3 yds.), TOTAL (2 for 3 yds.).

		GI	REE	N'S I	POST	SEA	\S0I	N REC	ORD				
				SCORING									
Year Club	G	S	No.	Yds.	Avg.	LG	TD	TD	TDr	TDp	TDrt	2pt	Pts.
2011 Denver	2	1	0	0	0.0	_	0	0	0	Ö	0	.0	0
2012 Denver	1	0	0	0	0.0	_	0	0	0	0	0	0	0
2013 Denver	3	0	1	3	3.0	3	0	0	0	0	0	0	0
2014 Denver	1	1	1	4	4.0	4	0	0	0	0	0	0	0
2015 Denver	3	1	2	14	7.0	11	0	0	0	0	0	0	0
CAREER TOTALS	10	3	4	21	5.3	11	0	0	0	0	0	0	0

ADDITIONAL STATISTICS: One rush for 6 yds. vs. New England, 1/19/14.

GREEN'S SINGLE-GAME HIGHS

(Postseason in parentheses)

Receptions — 4 vs. Carolina, 9/8/16 (2 vs. Pittsburgh, 1/17/16). Receiving yards — 61 vs. Green Bay 11/1/15 (14 vs. Pittsburgh, 1/17/16). Longest reception — 38 vs. Oakland, 12/28/14 (11 vs. Pittsburgh, 1/17/16). Receiving touchdowns — 1, twice, last at Kansas City, 9/17/15 (none).

VIRGIL GREEN'S 2016 GAME-BY-GAME

2016 DE	ENVER (3-0)			REC	EIVIN	IG		SCOR	ING
Date	Opponent	P/S	No.	Yds.	Avg.	LG	TD	2pt.	Pts.
Sep 8	vs. Carolina*	S	4	28	7.0	13	0	0	0
Sep 18	vs. Indianapolis*	Р	3	46	15.3	18	0	0	0
Sep 25 at Cincinnati*				ll ll	NACTIV	E			
Season Totals		2/1	7	74	10.6	18	0	0	0



CHRIS HARRIS JR.

CORNERBACK

5-10 • 199 • 6TH YR. • KANSAS
BORN: June 18, 1989, in Bixby, Okla.
HIGH SCHOOL: Bixby (Okla.) High School
ACQUIRED: College Free Agent. 2011

Acquired: College Free Agent, 2011

NFL Year: 6th • Year with Broncos: 6th

NFL GAMES PLAYED/STARTED: 82/66 • POSTSEASON GP/GS: 8/7



HARRIS JR. AT A GLANCE:

 A sixth-year cornerback who played 82 regular-season games (66 starts) in his first six NFL seasons with Denver, totaling 13 interceptions (306 yds.) and 57 passes defensed during that span.

25's TROPHY CASE

 Selected to his second consecutive Pro Bowl in 2015—one of just five undrafted cornerbacks in pro

football history to make multiple Pro Bowls with his original team—in addition to being named a second-team All-Pro choice.

- Named a 2015 Broncos Community Ambassador award winner.
- Earned his first Pro Bowl selection in 2014 to become just the sixth undrafted cornerback in NFL history to accomplish that feat with his original team.
- Voted by his teammates as the recipient of the 2014 Ed Block Courage Award after coming back from a torn ACL in 2013 to start every game and ranking first in opponent quarterback rating (47.8) when targeted, according to Pro Football Focus.
- Recognized as the recipient of the Darrent Williams Good Guy Award in 2013 given annually
 to the Bronco who best exemplifies Williams' enthusiasm, cooperation and honesty while
 dealing with members of the press.
- Emerged as a regular starter for the Broncos in 2012, opening the final 12 games of the regular season and allowing the fifth-fewest receiving yards (400) and tying for the eighth-fewest completions allowed (35) in the NFL among players targeted at least 60 times.
- Represented one of just two defensive backs in the league in 2012 to record multiple interceptions (3) and sacks (2.5), while returning two of his picks for touchdowns to tie the franchise single-season record.
- Recorded the longest interception return for a touchdown in Broncos history with his 98-yard pick-six at Baltimore (12/16/12).
- Played all 16 regular-season games (4 starts) and two playoff contests (1 start) as a rookie in 2011 after making Denver's active roster out of training camp.
- Named to the 2011 NFL All-Rookie Team by the PFW/PFWA and Football Outsiders after ranking first among NFL rookie defensive backs (fourth on the Broncos) with 65 tackles (56 solo) to go along with one interception (15 yds.), six passes defensed and six special-teams stops.
- Played 50 games (41 starts) for the University of Kansas and finished his career ranked third among defensive backs with 290 tackles (197 solo) in addition to four sacks (21 yds.) and three interceptions (11 yds.).
- Entered the NFL with Denver as a college free agent on July 27, 2011.

CAREER TRANSACTIONS: Signed by Denver as a college free agent 7/27/11.



2016: Harris Jr. posted two solo tackles, one interception and three passes defensed vs. Car. (9/8)... Tallied three solo stops and one pass defensed vs. Ind. (9/18)... Registered five tackles (4 solo) and one pass defensed at Cin. (9/25).

2015: Harris Jr. was selected to his second consecutive Pro Bowl and named a second-team All-Pro by the Associated Press after starting all 16 regular-season games and finishing with 58 tackles (49 solo), two interceptions (94 yds.) and six passes defensed... Tallied 14 tackles (12 solo), two passes defensed and one sack (4 yds.) in Denver's three postseason contents... Intercepted Raiders QB Derek Carr at Oak. (10/11) and returned it 74 yards for a touchdown—the seventh longest such play in team history... Posted three solo tackles and one pass defensed in Denver's AFC Divisional Playoff Game vs. Pit. (1/17)... Recorded six tackles (4 solo) and one pass defensed in Denver's AFC Championship Game vs. N.E. (1/24)... Notched five solo



HARRIS JR. GOES FROM UNDRAFTED TO PRO BOWLER

UNDRAFTED CORNERBACKS TO MAKE MULTIPLE PRO BOWLS WITH THEIR ORIGINAL TEAM, NFL HISTORY

D COLLINELIDATION OF THE	, MIAKE MOLITICE I	IIO DOWLO WIIII IIIL	III OIIIGINAL ILAM, NI L'IIIGIOII
Player	Team	Rookie Yr.	Pro Bowls w/original team
Cornell Green	Dallas	1962	5 (1967-69, '71'72)*
Emmitt Thomas	Kansas City	1966	5 (1968, '71-72, '74-75)*
Robert James	Buffalo	1969	3 (1972-74)
Everson Walls	Dallas	1981	4 (1981-83, '85)
Chris Harris Jr.	Denver	2011	2 (2014-15)

*Named an AFL All-Star before being selected to the Pro Bowl

tackles and one sack (4 vds.) in Denver's Super Bowl 50 victory vs. Car. (2/7).

2014: Harris Jr. started all 16 regular-season games for the first time in his career, earning his first Pro Bowl selection just months after having ACL surgery... Became just the sixth undrafted cornerback in pro football history to make a Pro Bowl with his original team... Selected as the Broncos' 2014 Ed Block Courage Award winner for his commitment to the principles of sportsmanship and courage... Totaled 55 tackles (51 solo), three interceptions (52 yds.), a team-high 17 passes defensed, one forced fumble and one fumble recovery... Ranked first among all cornerbacks for opponent quarterback rating (47.8) and did not allow a single touchdown according to Pro Football Focus... Posted a career-high four passes defensed vs. Ari. (10/5)... Recorded his first career fumble recovery at Oak. (11/9) and his first career forced fumble vs. Mia. (11/23).

2013: Harris Jr. played all 16 regular-season games (15 starts) and matched his career high with 65 tack-les to rank second among Broncos defensive backs... Tied for the team lead with three interceptions and set a new career mark with 14 pass breakups... Saw action in one playoff game for the Broncos before a season-ending knee injury... Became the first Bronco since Champ Bailey in 2009 to record interceptions in back-to-back games when he picked off a pass from Eli Manning in the fourth quarter at NYG (9/15)... Led the team with a career-best 11 tackles vs. Jac. (10/13)... Tied for the team lead with six tackles and added a career-best three pass breakups at K.C. (12/1)... Suffered a torn ACL in Denver's AFC Divisional Playoff Game vs. S.D. (1/12) and was placed on injured reserve on Jan. 14.

2012: Harris Jr. played 15 games (12 starts) in the regular season and tied for the team lead with three interceptions—two of them returned for touchdowns—and nine passes defensed... Added 61 tackles (51 solo) and 2.5 sacks (17.5 yds.) as one of just two defensive backs in the NFL to post multiple interceptions and sacks... Ranked fifth in the NFL in receiving yards allowed (400) and tied for the eighth-fewest completions (35) allowed among players with at least 60 defensive targets... Finished fifth in the league with his 144 interception return yards to represent the fourth-highest single-season total in franchise history... Missed Denver's Week 2 contest at Atl. (9/17) with an ankle injury... Recorded his first career multiple-interception game and his first career touchdown on a 46-yard interception return to cap Denver's 24-point comeback at S.D. (10/15)... Sacked Panthers quarterback Cam Newton and led the Broncos with seven tackles while seeing time at outside cornerback, nickel corner, and safety at Car. (11/11)... Intercepted Ravens quarterback Joe Flacco and returned it a franchise-record 98 yards for a touchdown at Bal. (12/16)... Tied a franchise postseason record with four pass breakups in Denver's AFC Divisional Playoff Game vs. Bal. (1/12).

2011: Harris Jr., who entered the NFL with Denver as a college free agent on July 27, played all 16 regular-season games (4 starts) as a rookie and finished fifth on the club (first among NFL rookie defensive backs) with 65 tackles (56 solo) to go along with one interception (15 yds.) and six passes defensed... Ranked fifth on the Broncos with six special-teams stops... Played in both of Denver's postseason contests, including a start in the AFC Divisional Playoff Game at N.E. (1/14), and tied for third on the team with 13 tackles (7 solo)... Named to the 2011 NFL All-Rookie Team by the PFW/PFWA and Football Outsiders.

<u>COLLEGE:</u> Harris Jr. finished his career at the University of Kansas ranked third among defensive backs with 290 tackles (197 solo) and added four sacks (21 yds.) and three interceptions (11 yds.) for the Jayhawks... Played 50 career games (41 starts), seeing time at cornerback and safety... Named KU Defensive Back of the Year as a senior and was selected as the co-recipient of Kansas' Don Fambrough Award for unselfishness following his junior campaign... Opened 10 games as a true freshman for Kansas in 2007 and was tabbed as the Big 12 Conference Newcomer of the Year in addition to receiving honorable mention Freshman All-America recognition.

PERSONAL: Harris Jr. attended Bixby (Okla.) High School, where he was an all-state defensive back and was named district player of the year as a senior in 2006... Lettered in basketball and track and was a member of the academic state champion teams during his final two prep seasons... Majored in social psychology at Kansas... Started the Chris Harris Jr. Foundation to support "underdogs"—individuals, particularly children, who are at a disadvantage because of circumstances beyond their control... Holds a free Underdog Football Skills Academy in Denver as well as his hometown of Tulsa, Okla.... Volunteers with his wife Leah in the Big Brothers Big Sisters

HARRIS JR. BREAKS OUT IN 2014

LOWEST OPPONENT QB RATING, NFL, 2014 (SOURCE: PRO FOOTBALL FOCUS)

	Player	Rec.	Yds.	Rtg.
1.		46	356	47.8
2.	Richard Sherman, Sea.	31	422	48.4
	Aqib Talib, Den.	55	578	72.2
4.	Darrelle Revis, N.E.	41	557	72.6
5.	Desmond Trufant, Atl.	54	649	74.0



program... Selected as the Broncos' 2014 Ed Block Courage Award winner for his commitment to the principles of sportsmanship and courage... Named the 2013 winner of the Darrent Williams Good Guy Award, an award given for accountability and accessibility in the day-to-day workings of the season presented by the Denver chapter of the Pro Football Writers of America... Chris Harris Jr. was born on June 18, 1989, in Bixby, Okla.

	н	AR	RIS .	JR.	S RI	EGULA	AR SE	ASC	N	RE	CORE			
Year Club	G	S	UT	Α	TT	S-Yds.	I-Yds.	PD	FF	FR	TD-Int.	TD-FR	S	Pts.
2011 Denver	16	4	56	9	65	0-0	1-15	6	0	0	0	0	0	0
2012 Denver	15	12	51	10	61	2.5-17.5	3-144	9	0	0	2	0	0	12
2013 Denver	16	15	58	7	65	0-0	3-1	14	0	0	0	0	0	0
2014 Denver	16	16	51	4	55	1-2	3-52	17	1	1	0	0	0	0
2015 Denver	16	16	49	9	58	0-0	2-94	6	2	0	1	0	0	6
2016 Denver	3	3	9	1	10	0-0	1-0	5	0	0	0	0	0	0
CAREER TOTALS	82	66	274	40	314	3.5-19.5	13-306	57	3	1	3	0	0	18

ADDITIONAL STATISTICS: Special-teams tackles — 2011 (6), TOTAL (6). Special-teams fumble recoveries — 2011 (1), 2012 (1), TOTAL (2).

	HARRIS JR.'S POSTSEASON RECORD														
Year Club	G	S	UT	Α	TT	S-Yds.	I-Yds.	PD	FF	FR	TD-Int.	TD-FR	S	Pts.	
2011 Denver	2	1	7	6	13	0-0	0-0	0	0	0	0	0	0	0	
2012 Denver	1	1	3	0	3	0-0	0-0	4	0	0	0	0	0	0	
2013 Denver	1	1	2	0	2	0-0	0-0	1	0	0	0	0	0	0	
2014 Denver	1	1	3	0	3	0-0	0-0	1	0	0	0	0	0	0	
2015 Denver	3	3	12	2	14	1-4	0-0	2	0	0	0	0	0	0	
CAREER TOTALS	8	7	27	8	35	1-4	0-0	8	0	0	0	0	0	0	

HARRIS JR.'S SINGLE-GAME HIGHS

(Postseason in parentheses)

Tackles — 11 vs. Jacksonville, 10/13/13 (8 at New England, 1/14/12). Interceptions — 2 at San Diego, 10/15/12 (none). Interception return yards — 98 at Baltimore, 12/16/12 (none). Passes defensed — 4 vs. Arizona, 10/5/14 (4 vs. Baltimore, 1/12/13). Sacks — 1, three times, last vs. Buffalo, 12/7/14 (1 vs. Carolina, 2/7/16). Sack yards — 11 vs. Oakland, 9/30/12 (4 vs. Carolina, 2/7/16). Forced fumbles — 1 vs. Miami, 11/23/14 (none). Fumble recoveries — 1 at Oakland, 11/9/14 (none).

CHRIS HARRIS JR.'S 2016 BY-GAME

2016 D	ENVER (3-0)		TΔ	CKLE	ES						
Date	Opponent	P/S	UT	Α	TT	S-Yds.	I-Yds.	PD	FF	FR	
Sep 8	vs. Carolina*	S	2	0	2	0-0	1-0	3	0	0	
Sep 18	vs. Indianapolis*	S	3	0	3	0-0	0-0	1	0	0	
Sep 25	at Cincinnati*	S	4	1	5	0-0	0-0	1	0	0	
Season	Totals	3/3	9	1	10	0-0	1-0	5	0	0	



JEFF HEUERMAN

TIGHT END

6-5 • 255 • 2ND YR. • OHIO STATE BORN: Nov. 24, 1992, in Naples, Fla.

Нідн School: Barron Collier High School, Naples, Fla.

Acquired: Draft #3 (92nd overall), 2015

NFL Year: 2nd • Year with Broncos: 2nd

NFL GAMES PLAYED/STARTED: 1/0



HEUERMAN AT A GLANCE:

- A second-year tight end who missed his initial NFL season in 2015 with a knee injury suffered during rookie mini camp.
- Played 51 career games (36 starts) at Ohio State University, totaling 52 receptions for 792 yards (15.2 avg.) with seven touchdowns in four seasons.
- Tallied 17 catches for 207 yards (12.2 avg.) with two touchdowns as a senior team co-captain, helping the Buckeyes to the 2014 College Football Playoff National Championship.
- Selected by the Broncos in the third round (92nd overall) of the 2015 NFL Draft.

CAREER TRANSACTIONS: Signed by Denver as a draft choice 6/4/15.



2016: Heuerman was inactive vs. Car. (9/8) and vs. Ind. (9/18)... Made his NFL debut and made one catch for 29 yards at Cin. (9/25).

2015: Selected by the Broncos in the third round of the 2015 NFL Draft (92nd overall), Heuerman tore his ACL in rookie mini camp and missed the 2015 season.

COLLEGE: Heuerman played 51 career games (36 starts) at Ohio State University, totaling 52 receptions for 792 yards (15.2 avg.) with seven touchdowns in four seasons... Served as one of Ohio State University's co-captains, starting 14-of-15 games played and tallying 17 catches for 207 yards (12.2 avg.) with two touchdowns his senior year... Helped lead the Buckeyes to the College Football Playoff National Championship... Named a second-team All-Big Ten Conference selection and was on the John Mackey Award (nation's top tight end) mid-season watch list... Started all 14 games as a junior, recording career highs in receptions (26), receiving yards (466) and touchdowns (4) while earning All-Big Ten honorable mention honors... Led all Buckeyes receivers with 17.9 yards per reception... Named the Mackey Award Player of the Week following his career-best five-catch, 116-yard receiving outing vs. Purdue (11/2/13).

PERSONAL: Heuerman earned all-conference, all-area and all-district honors as a senior at Barron Collier High School in Naples, Fla... Led Barron Collier to three District 3A titles... Played hockey for eight years and competed on the junior circuit... His father, Paul, was a basketball captain at Michigan and his brother, Mike, played tight end at Notre Dame... Last name is pronounced HIRE-mun... Jeff Heuerman was born on Nov. 24. 1992, in Naples, Fla.

	HE	JEF	RMA	N'S I	REGU	LAF	SEAS	ON	REC	ORI)		
				SCOR	ING								
Year Club	G	S	No.	Yds.	Avg.	LG	TD	TD	TDr	TDp	TDrt	2pt	Pts.
2015 Denver					IN.	Jured I	RESERVE						
2016 Denver	1	0	1	29	29.0	29	0	0	0	0	0	0	0
CAREER TOTALS	1	Ö	1	29	29.0	29	Ō	Ó	Ō	Ō	Ó	Ō	Ö

JEFF HEUERMAN'S 2016 GAME-BY-GAME

2016 DE	ENVER (3-0)			REC	EIVIN	IG		SCORI	NG
Date	Opponent	P/S	No.	Yds.	Avg.	LG	TD	2pt.	Pts.
Sep 8	vs. Carolina*			ll.	NACŤIV	E		•	
Sep 18	vs. Indianapolis*			- 0	VACTIV	E			
Sep 25	at Cincinnati*	Р	1	29	29.0	29	0	0	0
Season 1	Totals	1/0	1	29	29.0	29	0	0	0



ANDY JANOVICH

FULLBACK

6-1 • 238 • NEBBASKA

BORN: May 23, 1993, in Gretna, Neb.
HIGH SCHOOL: Gretna (Neb.) High School
ACQUIRED: Draft #6 (176th overall), 2016
NFL YEAR: 1st • YEAR WITH BRONCOS: 1st

NFL GAMES PLAYED/STARTED: 3/1



JANOVICH AT A GLANCE:

- A rookie fullback who appeared in 50 games (10 starts) for the University of Nebraska, contributing on offense and special teams.
- Led Nebraska with 13 special-teams tackles in 2015, earning honorable mention All-Big Ten Conference accolades.
- Attended Gretna (Neb.) High School, where he was named first-team All-Nebraska by the Omaha World-Herald as a linebacker,
- Selected by the Broncos in the sixth round (176th overall) of the 2016 NFL Draft.



2016: Selected by the Broncos in the sixth round (176th overall) of the 2016 NFL Draft, Janovich scored on a 28-yard touchdown run on his first NFL carry vs. Car. (9/8)... Became just the third player in franchise history over the last 30 years to score on his first career rushing attempt... Caught one pass for 11 yards vs. Ind. (9/18)... Started his first NFL game, rushed once for two yards and caught one pass for 13 yards at Cin. (9/25).

COLLEGE: Janovich appeared in 50 games (10 starts) for the University of Nebraska, contributing on offense at fullback and on various special-teams units... Appeared in 13 games (6 starts) as a senior, finishing with 42 carries for 265 yards (6.3 avg.) with three touchdowns and led the team with 13 special-teams tackles... Totaled 113 yards of offense vs. Southern Miss (9/27)... Saw action in 13 games (2 starts) and caught one pass for 16 yards in 2014... Awarded a scholarship prior to the start of his sophomore season and played 13 games, but did not register any statistics.

HIGH SCHOOL: Janovich attended Gretna (Neb.) High School, where he was named first-team All-Nebraska by the *Omaha World-Herald* as a linebacker and was part of the *Lincoln Journal Star's* second-team Super State squad as a senior... Led Gretna to the Nebraska Class B semifinals in his senior campaign, leading the team with 112 tackles and rushing for 799 yards with 18 touchdowns... Selected to play in the Nebraska Shrine Bowl... Enjoyed a perfect record during final two seasons in wrestling, winning the 2012 Class B 220-pound championship with a 46-0 record and 2011 the 189-pound title with a 53-0 record.

PERSONAL: Janovich majored in management at the University of Nebraska... Named to the Nebraska Scholar-Athlete Honor Roll in the spring of 2013... Andy Janovich was born on May 23, 1993, in Gretna, Neb.

	JANOVICH'S REGULAR SEASON RECORD																		
						RE	CEIVIN	G				SCOR	ING						
Year	Club	G	S	No.	Yds.	Avg.	LG	TD	No.	Yds.	Avg.	LG	TD	TD	TDr	TDp	TDrt	2pt	Pts.
2016	Denver	3	1	2	30	15.0	28t	1	2	24	12.0	13	0	1	- 1	Ö	0	0	6
CARFE	2 IATAT S	2	- 1	2	30	15.0	281	- 1	2	2/	12 0	12	n	- 1	- 1	n	n	n	6

JANOVICH'S SINGLE-GAME HIGHS

(Postseason in parentheses)

Rushes — 1, twice, last at Cincinnati 9/25/16. Rushing yards — 28 vs. Carolina, 9/8/16. Longest rush —28t vs. Carolina, 9/8/16. Rushing touchdowns —1 vs. Carolina, 9/8/16. Receivins — 1, twice, last at Cincinnati 9/25/16. Receiving yards — 13 at Cincinnati, 9/25/16. Longest reception —13 at Cincinnati, 9/25/16.

ANDY JANOVICH'S 2016 GAME-BY-GAME

2016 D	ENVER (3-0)			RU	SHIN	IG			REC	EIVII	NG		SCOR	ING
Date	Opponent	P/S	No.	Yds.	Avg.	LG	TD	No.	Yds.	Avg.	LG	TD	2pt.	Pts.
Sep 8	vs. Carolina*	Р	1	28	28.0	28t	1	0	0	_	_	0	0	6
Sep 18	vs. Indianapolis*	Р	0	0	_	_	0	1	11	11.0	11	0	0	0
Sep 25	at Cincinnati*	Ρ	1	2	2.0	2	0	1	13	13.0	13	0	0	0
Season	Season Totals 3			30	15.0	28t	1	2	24	12.0	13	0	0	6



SHILOH KEO

35

CETY

5-11 • 205 • 5TH YR. • IDAHO

Born: Dec. 17, 1987, in Everett, Wash.

HIGH SCHOOL: Archbishop Murphy High School, Everett, Wash.

Acquired: Free Agent, 2015

NFL YEAR: 5th . YEAR WITH BRONCOS: 2nd

NFL Games Played/Started: 47/11 • Postseason GP/GS: 6/1

KEO AT A GLANCE:

- A fifth-year safety who played 47 career games (11 starts) and six postseason contests (1 start) with Houston (2011-13) and Denver (2015-16), totaling 68 tackles (56 solo), three interceptions and seven passes defensed in addition to 20 special-teams stops and one special-teams fumble recovery.
- Appeared in four regular season games and two postseason contests for Denver in 2015 after competing with Houston (2014) and Cincinnati (2015) in training camps the past two seasons.
- Started 11-of-16 games for Houston 2013, finishing with 60 tackles (49 solo), one interception and six passes defensed.
- Played 55 games (50 starts) at the University of Idaho, recording 358 tackles (237 solo), 11 interceptions (168 yds.), 31 passes defensed, three forced fumbles, three fumbles recoveries and one sack.
- Joined the Broncos as a free agent on Dec. 9, 2015.
- Selected by Houston in the fifth round (144th overall) of the 2011 NFL Draft.

CAREER TRANSACTIONS: Signed by Houston as a draft choice 7/31/11; Waived by Houston 9/3/11; Signed by Houston 9/4/11 (practice squad); Signed by Houston (active roster) 10/19/11; Waived by Houston 9/3/14; Signed by Cincinnati 1/10/15; Waived by Cincinnati 9/5/15; Signed by Denver 12/9/15; Designated reserve/ suspended 9/1/16; Released by Denver 9/17/16; Signed by Denver 9/21/16.



2016: Keo was resigned by Denver on Sept. 21 after serving a two-game suspension... Made one solo tackle and recovered a special-teams fumble at Cin. (9/25).

2015: Keo totaled three solo tackles, two special-teams stops and one interception (22 yds.) in four games with Denver after signing with the team on Dec. 9... Appeared in two of the Broncos' postseason contests, making three solo stops... Spent training camp with Cincinnati before being waived on Sept. 5... Made his Broncos debut on defense and special teams vs. Oak. (12/13)... Intercepted Chargers QB Philip Rivers (22 yds.) vs. S.D. (1/3)... Notched three solo tackles in Denver's AFC Championship Game vs. N.E. (1/24)... Saw action on defense and special teams in Denver's Super Bowl 50 victory vs. Car. (2/7).

2014: Keo competed with Houston in training camp before being waived on Sept. 3.

2013: Appeared in all 16 games (11 starts) for Houston, posting a career-best 60 tackles (49 solo), one interception and six passes defensed in addition to three special-teams stops... Returned three punts for 15 yards (6.5 avg.)... Made his first NFL start at S.D. (9/9)... Intercepted Chiefs QB Alex Smith (4 yds.) at K.C. (10/20)... Registered a personal-best six solo tackles vs. Ind. (11/3).

2012: Keo saw action in all 16 games and both postseason contests (1 start) for Houston and served as a special-teams captain... Led the Texans will 11 special-teams stops and finished the season with four defensive tackles (3 solo), one interception (1 yd.) and one pass defensed... Made eight tackles (3 solo) in two playoff contests... Picked off Patriots QB Ryan Mallett for his first career interception at N.E. (12/10).

2011: Selected by the Texans in the fifth round (144th overall) of the 2011 NFL Draft, Keo appeared in 10 games and made four special-teams tackles... Played in both of Houston's playoff games, contributing one special-teams stop... Made his NFL debut at Ten. (10/23).

<u>COLLEGE</u>: Keo started 50-of-55 games played at the University of Idaho, recording 358 tackles (237 solo), 11 interceptions (168 yds.), 31 passes defensed, three forced fumbles, three fumbles recoveries and one sack... Averaged 11.0 yards on 53 punt returns and 20.3 yards on eight kickoff returns... Ranks first in Idaho history in career punt return yards (585) and single-season punt return yards (319)... Named All-Western Athletic Conference second-team in 2010 after starting 12-of-13 games and finishing with 61 tackles (40 solo), three interceptions, one sack, one forced fumble and two fumble recoveries.

PERSONAL: Keo rushed for 2,946 yards and scored 37 touchdowns in addition to returning punts and kickoffs in his two seasons at Archbishop Murphy High School in Everett, Wash.... Named the Cascade Conference
Defensive Player of the Year at defensive back by the Associated Press and a 2A all-state and all-conference
selection at running back as a senior... Led his high school to a 14-1 overall record in his final season, gaining
1,675 yards with 22 touchdowns... Also played baseball in high school... Majored in sports science at Idaho...

3.7

Shiloh Keo (pronounced KAY-oh) was born on Dec. 17, 1987, in Everett, Wash.

			K	EO'S	RE	EGUI	LAR S	EASC)N F	REC	OR	D			
Year	Club	G	S	UT	Α	TT	S-Yds.	I-Yds.	PD	FF	FR	TD-Int.	TD-FR	S	Pts.
2011	Houston	10	0	0	0	0	0-0	0-0	0	0	0	0-0	0-0	0	0
2012	Houston	16	0	3	1	4	0-0	1-1	1	0	0	0-0	0-0	0	0
2013	Houston	16	11	49	11	60	0-0	1-4	6	0	0	0-0	0-0	0	0
2015	Denver	4	0	3	0	3	0-0	1-22	1	0	0	0-0	0-0	0	0
2016	Denver	1	0	1	0	1	0-0	0-0	0	0	0	0-0	0-0	0	0
CAREE	R TOTALS	47	11	56	12	68	0-0	3-27	8	0	0	0-0	0-0	0	0

ADDITIONAL STATISTICS: Special-teams tackles — 2011 (4), 2012 (11), 2013 (3), 2015 (2), TOTAL (20). Special-teams FR — 2015 (1), TOTAL (1). Rushing — 2013 (1 rush for 8 yards, 8.0 avg., 8 LG, 0 TD), TOTAL (1 rush for 8 yards, 8.0 avg., 8 LG, 0 TD). Punt returns — 2011 (1 for 11 yds., 11.0 avg., 11 LG, 0 TD), 2013 (3 for 15 yds., 5.0 avg., 9 LG, 0 TD), TOTAL (4 for 26 yds., 6.5 avg., 11 LG, 0 TD).

			KEC	o's	POS	STSEA	SON	RE	COF	RD				
Year Club	G	S	UT	Α	TT	S-Yds.	I-Yds.	PD	FF	FR	TD-Int.	TD-FR	S	Pts.
2011 Houston	2	0	0	0	0	0-0	0-0	0	0	0	0-0	0-0	0	0
2012 Houston	2	1	3	5	8	0-0	0-0	0	0	0	0-0	0-0	0	0
2015 Denver	2	0	3	0	3	0-0	0-0	0	0	0	0-0	0-0	0	0
CAREER TOTALS	6	1	6	5	11	0-0	0-0	0	0	0	0-0	0-0	0	0

KEO'S SINGLE-GAME HIGHS

(Postseason in parentheses)

Tackles — 6, twice, last vs. Jacksonville, 11/24/13 (4, twice, last at New England, 1/13/13). Interceptions — 1, three times, last vs. San Diego, 1/3/16 (none). Interception yards — 22 vs. San Diego, 1/3/16 (none). Passes Defensed — 2 vs. Denver, 12/22/13 (none).

SHILOH KEO'S 2016 GAME-BY-GAME

				(,					
2016 D	ENVER (3-0)										
Date	Opponent	P/S	UT	Α	TT	S-Yds.	I-Yds.	PD	FF	FR	
			SIG	NED BY	DENVER	SEPT. 21					
Sep 25	at Cincinnati*	Р	1	0	1	0-0	0-0	0	0	0	
Preseas	on Totals	1/0	1	0	1	0-0	0-0	0	0	0	



DARIUS KILGO

NOSE TACKLE

6-3 • 319 • 2nd Yr. • Maryland

BORN: Dec. 14, 1991, in Matthews, N.C.

HIGH SCHOOL: Weddington High School, Matthews, N.C.

Acquired: Draft #6 (203rd overall), 2015

NFL Year: 2nd • Year with Broncos: 2nd

NFL GAMES PLAYED/STARTED: 12/0 • POSTSEASON GP/GS: 0/0



KILGO AT A GLANCE:

- A second-year nose tackle who appeared in 12 regular-season games for Denver, posting nine tackles (7 solo) and one pass defensed.
- Opened 36-of-42 games played University of Maryland, totaling 123 tackles (72 solo), 5.5 sacks (40 yds.), three passes defensed, one forced fumble and five fumble recoveries.
- Named an honorable mention All-Big Ten Conference selection following his senior year in 2014 after posting a career-high 41 tackles (29 solo) to go along with two sacks (16 yds.) and three fumble recoveries.
- Selected by the Broncos in the sixth round (203rd overall) of the 2015 NFL Draft.

CAREER TRANSACTIONS: Signed by Denver as a draft choice 5/13/15.



2016: Kilgo made one solo tackle vs. Car. (9/8)... Assisted on one tackle vs. Ind. (9/18)... Recorded one solo stop at Cin. (9/25).

2015: Selected by the Broncos in the sixth round (203rd overall) of the 2015 NFL Draft, Kilgo appeared in nine regular-season games as a rookie and made six tackles (5 solo)... Was inactive for all three of Denver's postseason contests... Recorded two tackles (1 solo) in his NFL debut vs. Bal. (9/13)... Notched a pair of solo tackles at K.C. (9/17).

COLLEGE: Kilgo opened 36-of-42 games played at Maryland, totaling 123 tackles (72 solo), 5.5 sacks (40 yds.), three passes defensed, one forced fumble and five fumble recoveries... Named an honorable mention All-Big Ten Conference selection as a senior after contributing a career-best 41 tackles (29 solo), two sacks (16 yds.) and three fumble recoveries for the University of Maryland... Served on Maryland's leadership council as a junior and started 12-of-13 games, registering 37 tackles (16 solo) and two sacks (13 yds.)... Started 11-of-12 games played at nose tackle in 2012, totaling 40 tackles (23 solo), five tackles for a loss, one forced fumble and one fumble recovery.

PERSONAL: Kilgo recorded 67 tackles, four sacks and two forced fumbles as a senior at Weddington (N.C.) High School... Received all-conference and all-country honors as a junior, finishing with 83 tackles, five sacks and three forced fumbles... Lettered in basketball and indoor track and field. Majored in criminology and criminal justice at Maryland... Darius Kilgo was born on Dec. 14, 1991, in Weddington, N.C.

		KII	_GO	SR	EGU	JLAR	SEAS	ON	RE	CO	RD			
Year Club 2015 Denver	G 9	S 0	UT 5	A 1	TT 6	S-Yds . 0-0	I-Yds. 0-0	PD 1	FF 0	FR 0	TD-Int.	TD-FR	S 0	Pts.
2016 Denver CAREER TOTALS	3 12	0 0	2 7	1 2	3 9	0-0 0-0	0-0 0-0	0 1	0 0	0 0	0 0	0 0	0 0	0 0
			KILC	30 ′9	S PC	STSE	ASON	1 RE	ECC	RD)			
Year Club 2015 Denver	G 0	S 0	UT 0	A 0	TT 0	S-Yds . 0-0	I-Yds. 0-0	PD 1	FF 0	FR 0	TD-Int .	TD-FR 0	S 0	Pts.
CAREER TOTALS	0	0	0	0	0	0-0	0-0	1	O	0	0	Ō	0	0

DARIUS KILGO'S 2016 GAME-BY-GAME

(VICTORIES ASTERISKEU)											
2016 DENVER (3-0) TACKLES											
Date	Opponent	P/S	UT	Α	TT	S-Yds.	I-Yds.	PD	FF	FR	
Sep 8	vs. Carolina*	Р	1	0	1	0-0	0-0	0	0	0	
Sep 18	vs. Indianapolis*	Р	0	1	1	0-0	0-0	0	0	0	
Sep 25	at Cincinnati*	Р	1	0	1	0-0	0-0	0	0	0	
Season	Totals	3/0	2	1	3	0-0	0-0	0	0	0	



JAMES FERENTZ

NIC CNIA PPER

LONG SNAPPER

6-1 • 250 • 1st Yr. • Iowa

BORN: Aug. 13, 1990, in DeWitt, Iowa

HIGH SCHOOL: Central High School, DeWitt, Iowa

Acquired: Free Agent, 2016

NFL YEAR: 1st . YEAR WITH BRONCOS: 1st

NFL GAMES PLAYED/STARTED: 3/0

KREITER AT A GLANCE:

- A first-year long snapper who made the active roster with Denver in 2016 after spending training camp with Dallas in 2014 and 2015.
- Snapped in 40 games for the University of Iowa, earning honorable mention All-Big Ten Conference honors as a senior.
- Joined the Broncos as a free agent on March 17, 2016.
- Entered the NFL with Dallas as a college free agent on May 12, 2014.

CAREER TRANSACTIONS: Signed Dallas as a college free agent 5/12/14; Waived by Dallas 8/36/14; Signed by Dallas 3/17/15; Waived by Dallas 8/31/15; Signed by Denver 4/7/16.



2016: Kreiter made his NFL debut vs. Car. (9/8)... Snapped vs. Ind. (9/18) and at Cin. (9/25).

2015: Kreiter competed with Dallas in training camp.


2014: Kreiter spent training camp with Dallas.

COLLEGE: Kreiter snapped in 40 games for the University of Iowa, earning honorable mention All-Big Ten Conference honors as a senior... Recorded nine special-teams tackles during his career on punt coverage... Named Academic All-Big Ten in his last three seasons in college.

PERSONAL: Kreiter attended Central High School in DeWitt, Iowa, where he earned first team all-state honors as a senior and second team accolades as a junior... Competed in wrestling, baseball and track and field... Spent his time out of football teaching in Iowa... Casey Kreiter was born on Aug. 13, 1990, in DeWitt, Iowa.

KREITER'S REGULAR SEASON RECORD

Year	Club	G	S
2016	Denver	3	0
CARE	ER TOTALS	3	0



CODY LATIMER

WIDE RECEIVER

6-2 • 215 • 3RD YR. • INDIANA

Born: Oct. 10, 1992, in Dayton, Ohio

HIGH SCHOOL: Jefferson Township High School, Dayton, Ohio

Acquired: Draft #2 (56th overall), 2014

NFL Year: 3rd • Year with Broncos: 3rd

NFL GAMES PLAYED/STARTED: 25/2 • POSTSEASON GP/GS: 3/0

LATIMER AT A GLANCE:

- A third-year wide receiver who played 25 regular-season games (2 starts) and three postseason contests in his first three seasons with Denver.
- Caught six passes for 59 yards (9.8 avg.) with one touchdown and added four special-teams tackles in 2015.
- Totaled two receptions for 23 yards (11.5 avg.) and two kickoff returns for 22 yards (11.0 avg.) during his rookie season in 2014.
- Opened 24-of-32 games at Indiana University and finished his collegiate career ranked seventh in school history in receptions (135) and yards (2,042).
- Made at least one catch in every game played for Indiana, tying for the fourth most 100-yard receiving games (7) by a Hoosier.
- Selected by the Broncos in the second round (56th overall) of the 2014 NFL Draft.

CAREER TRANSACTIONS: Signed by Denver as a draft choice 6/2/14.



2016: Latimer posted two special-teams tackles vs. Car. (9/8)... Caught two passes for 12 yards (6.0 avg.) and made one special-teams stop vs. Ind. (9/18)... Caught one pass for 10 yards and returned three kickoffs for 83 yards (27.7 avg.)—his 46-yard kickoff return in the second quarter was the longest such play by the Broncos since Dec. 28, 2014—at Cin. (9/25).

2015: Latimer played 14 regular-season games (1 start) and three postseason contests, making six catches for 59 yards (9.8 avg.) with one touchdown... Caught three passes for 30 yards (10.0 avg.) vs. K.C. (11/15)... Made his first career start and caught two passes for 22 yards (11.0 avg.) with one touchdown at Chi. (11/22)... Recorded a pair of catches for 18 yards (9.0 avg.) in Denver's AFC Divisional Playoff Game vs. Pit. (1/17)... Caught one pass for 13 yards and made two special-teams tackles in the Bronocs' AFC Championship Game vs. N.E. (1/24)... Saw action on offense and special teams in Denver's Super Bowl 50 victory vs. Car. (2/7).

2014: Selected by the Broncos in the second round (56th overall) of the 2014 NFL Draft, Latimer appeared in eight regular-season games as a rookie and totaled two receptions for 23 yards (11.5 avg.) and two kickoff returns for 22 yards (11.0 avg.)... Made his Broncos debut in the season opener vs. Ind. (9/7) and saw action in 10 special-teams plays... Recorded his first career kickoff return (8 yds.) at N.E. (11/2)... Hauled in his first career reception at Oak. (11/9).

COLLEGE: Latimer played 32 games (24 starts) at Indiana University and finished his collegiate career ranked seventh in school history in receptions (135) and yards (2,042)... Made at least one catch in every game played for the Hoosiers, tying for the fourth most 100-yard receiving games (7) at Indiana... Started all 12 games as a senior and led_the team with 72 receptions for 1,096 yards (15.2 avg.) with nine touchdowns... Named a second-team All-Big Ten Conference selection for the second consecutive season and was recognized as Indiana's Anthony Thompson Most Valuable Player.

PERSONAL: Latimer competed at wide receiver and defensive back at Jefferson Township High School in Dayton, Ohio, where he was named a first-team all-conference selection following his senior season... Scored 12 offensive touchdowns, one defensive touchdown and five special-teams touchdowns during his final prep campaign... Latimer's late father, Colby, was a member of the Bowling Green football team in 1986... Raises money for the American Cancer Society by donating proceeds from T-shirt sales on his personal website... Cody Derek Latimer was born on Oct. 10. 1992. in Dayton. Ohio.

LATIMER'S REGULAR SEASON RECORD

				RECE	IVING				PUNT	RETU	RNS			KICK	OFF R	ETURN	IS
Year Club	G	S	No.	Yds.	Avg.	LG	TD	No.	Yds.	Avg.	LG	TD	No.	Yds.	Avg.	LG 1	TD.
2014 Denver	8	0	2	23	11.5	14	0	0	0	0.0	_	0	2	22	11.0	14	0
2015 Denver	14	1	6	59	9.8	15	1	0	0	_	_	0	0	27	_	27	0
2016 Denver	3	1	3	22	7.3	10	0	0	0	_	_	0	3	83	27.7	46	0
CAREER TOTALS	25	2	11	104	9.5	15	1	0	0	0.0	_	0	5	132	26.4	46	0

ADDITIONAL STATISTICS: Special-teams tackles — 2015 (4), 2016 (3), TOTAL (7). Miscellaneous tackles — 2015 (1), TOTAL (1). Rushing — 2015 (2 rushes for 1 yard (0.5 avg., 0 TD)), TOTAL (2 rushes for 1 yard (0.5 avg., 0 TD)).

LATIMER'S POSTSEASON RECORD

			RECEIVING						PUNT	RETU	RNS	KICKOFF RETURNS			
Year Club	G	S	No.	Yds.	Avg.	LG	TD	No.	Yds.	Avg.	LG TD	No.	Yds. /	Avg.	LG TD.
2014 Denver	0	0	0	0	0.0	_	0	0	0	0.0	— 0	0	0	0.0	 0
2015 Denver	3	0	2	18	9.0	12	0	0	0	0.0	— 0	0	0	0.0	— 0
CAREER TOTALS	3	0	2	18	9.0	12	0	0	0	0.0	— 0	0	0	0.0	— 0

ADDITIONAL STATISTICS: Special-teams tackles — 2015 (2), TOTAL (2).

CODY LATIMER'S 2016 GAME-BY-GAME

2016 DE	ENVER (3-0)		REC	SCORING					
Date	Opponent	P/S	No.	Yds.	Avg.	LG	TD	2pt.	Pts.
Sep 8	vs. Carolina*	Р	0	0	_	_	0	0	0
Sep 18	vs. Indianapolis*	S	2	12	6.0	8	0	0	0
Sep 25	at Cincinnati*	Р	1	10	10.0	10	0	0	0
Season Totals		3/1	3	22	7.3	10	0	0	0



PAXTON LYNCH

QUARTERBACK

6-7 • 245 • MEMPHIS

BORN: Feb. 12, 1994, in San Antonio

HIGH SCHOOL: Trinity Christian Academy, Deltona, Fla.

Acquired: Draft #1 (26th overall), 2016

NFL Year: 1st • Year with Broncos: 1st

NFL GAMES PLAYED/STARTED: 0/0



LYNCH AT A GLANCE:

- A rookie quarterback who started all 38 games played at the University of Memphis, completing 758-of-1,205 passes (62.9%) for 8,863 yards with 59 touchdowns and 23 interceptions in addition to rushing for 17 scores.
- Finished second in school history in career passing yards (8,863), touchdown passes (59) and completion percentage (62.9).
- Led the Tigers to a 9-4 record as a junior in 2015, completing 296-of-443 passes for 3,776 yards (66.8%) with 28 touchdowns and four interceptions.
- Earned All-American Athletic Conference honors following his final two collegiate seasons.
- Selected by the Broncos in the first round (26th overall) of the 2016 NFL Draft.



2016: Selected by the Broncos in the first round (26th overall) of the 2016 NFL Draft, Lynch was active but did not play vs. Car. (9/8), vs. Ind. (9/18) and at Cin. (9/25).

COLLEGE: Lynch opened all 38 games played at the University of Memphis, completing 758-of-1,205 passes (62.9%) for 8,863 yards with 59 touchdowns and 23 interceptions in addition to rushing for 17 scores... Started all 13 games in his final collegiate season as a redshirt junior, completing 296-of-443 passes (66.8%) for 3,776 yards with 28 touchdowns and four interceptions... Named one of five finalists for the Johnny Unitas Golden Arm Award and a semifinalist for the Davey O'Brien National Quarterback Award and the 79th Maxwell Award in addition to first-team All-American Conference... Tied an NCAA record for the most touchdown passes (7) in a half in the first half against SMU (11/28/15)... Started all 13 games for the Tigers in 2014, completing 259-of-413 passes (62.7%) for 3,031 yards with 22 touchdown and nine interceptions in addition to rushing for 321 yards and 13 scores... Established a school record for total yards of offense (3,352) while earning AAC second-team honors... Started 12 games as a redshirt freshman, throwing for 2,056 yards on 203-of-349 passing (58.2%) with nine touchdowns and 10 interceptions... Redshirted during his true freshman season at Memphis.

HIGH SCHOOL: Lynch played quarterback at Trinity Christian Academy in Deltona, Fla.... Passed for more than 3,000 yards combined during is junior and senior seasons despite missing half of his final season with a knee injury... Threw for 237 yards and three touchdowns in the Central Florida All-Star Game in December of 2011, earning the game's MVP award.

PERSONAL: Lynch majored in Sports and Leisure Management at the University of Memphis... Earned Tiger 3.0 list recognition for the Fall 2012, Spring 2013 and Spring 2014 semesters... Paxton Lynch was born on Feb. 12, 1994, in San Antonio.

PAXTON LYNCH'S 2016 GAME-BY-GAME

(Victories asterisked) 2016 **DENVER** (3-0) PASSING RUSHING Opponent P/S Att. Comp. Yds. Pct. TD INT LG S/Yds. Rtg. Att. Yds. Ava. LG TD vs. Car. (9/8)* DNP vs. Ind. (9/18)* DNP DNP at Cin. (9/25) Preseason Totals 0/0 0 0 0/0 0



BRANDON MARSHALL

INSIDE LINEBACKER

6-1 • 238 • 5TH **Yr. • NEVADA BORN:** Sept. 10, 1989, in Las Vegas

HIGH SCHOOL: Cimarron-Memorial High School, Las Vegas

Acquired: Free Agent, 2013

NFL YEAR: 5th • YEAR WITH BRONCOS: 4th

NFL GAMES PLAYED/STARTED: 39/32 • POSTSEASON GP/GS: 7/4

MARSHALL AT A GLANCE:

- A fifth-year linebacker who played 39 career regular-season games (32 starts) and seven playoff contests (4 starts) during his first five NFL seasons with Jacksonville (2012) and Denver (2013-16).
- Finished second on the Broncos with 101 tackles (76 solo) in 2015 in addition to tallying 1.5 sacks (10.5 yds.), one interception, four passes defensed and two forced fumbles.
- Voted by his teammates as the co-recipient of the 2015 Ed Block Courage Award after coming back from a foot injury to post his second consecutive 100-plus tackle season.
- Selected by the local media as the recipient of the Darrent Williams Good Guy Award in 2015, given annually to the Bronco who best exemplifies Williams' enthusiasm, cooperation and honesty while dealing with members of the press.
- Named a 2015 Broncos Community Ambassador award winner.
- Led the Broncos with 110 tackles (88 solo) in 2014 with that total ranking second in the NFL among first-year defensive starters.
- Spent the majority of the 2013 season on the Broncos' practice squad before being elevated to the active roster and appearing in four games (1 reg. season, 3 postseason).
- Saw action in five games for the Jaguars as a rookie in 2012 and contributed three special-teams tackles for the club.
- Totaled 259 career tackles, including 40 stops for a loss, as a four-year starter at the University of Nevada.
- Joined the Broncos as a practice-squad signee on Sept. 2, 2013.
- Selected by Jacksonville in the fifth round (142nd overall) of the 2012 NFL Draft.

CAREER TRANSACTIONS: Signed by Jacksonville as a draft choice 6/5/12; Waived by Jacksonville 10/27/12; Signed by Jacksonville 10/30/12; Waived by Jacksonville 11/1/12; Signed by Jacksonville (practice squad) 11/5/12; Signed by Jacksonville (active roster) 12/18/12; Waived by Jacksonville 8/30/13; Signed by Denver (practice squad) 9/2/13; Signed by Denver (active roster) 12/24/13.



2016: Marshall recorded six solo tackles vs. Car. (9/8)... Totaled four solo stops and one pass defensed vs. Ind. (9/18)... Led the team with nine tackles (4 solo) at Cin. (9/25).

2015: Marshall started all 16 regular-season games and all three postseason contests, totaling 100-plus tackles (101) for the second consecutive season and adding 1.5 sacks (10.5 yds.), one interception, four passes defensed and two forced fumbles... Teamed with ILB Danny Trevathan to become the first pair of Broncos since 2009 with 100-plus tackles each in a single season... Registered 14 tackles (9 solo), two passes defensed and one forced fumble in three postseason games... Made five tackles (4 solo) and forced a fumble that led to CB Bradley Roby's 21-yard game-winning fumble return with 0:27 remaining at K.C. (9/17)... Led the team with 12 tackles (11 solo) at Det. (9/27)... Picked off Steelers OB Ben Roethlisberger in the fourth quarter at Pit. (12/20)... Notched four tackles (3 solo) and one pass defensed in Denver's AFC Divisional Playoff Game vs. Pit. (1/17)... Posted five tackles (4 solo), one pass defensed and one forced fumble in Denver's AFC Championship Game vs. N.E. (1/24)... Tallied five tackles (2 solo) in Denver's Super Bowl 50 victory vs. Car. (2/7).

MARSHALL A TACKLING MACHINE

MOST SOLO DEFENSIVE TACKLES, NFL, 2014-PRES. (PRESS BOX TOTALS)

Player
Lavonte David, T.B.
Luke Kuechly, Car.

Reshad Jonés, Mia.
 Telvin Smith, Jac.
 Brandon Marshall, Den.
 195
 186
 176

No.

199

198

2014: Marshall played in 14 regular-season games (13 starts), totaling a team-high 110 tackles (88 solo), two sacks (17 yds.), one interception (0 yds.), nine passes defensed, one forced fumble and two special-teams stops... Racked up the second-most defensive stops by an NFL player in his first year as a starter in 2014... Totaled a career-best 15 tackles (13 solo) at Stl. (11/16)... Led the team with nine solo tackles vs. Buf. (12/7) and swatted down a career-high three passes defensed to become just the sixth player in the NFL in 2014 to post at least nine tackles and three passes defensed in a single game... Notched his first career sack vs. K.C. (9/14)... Recorded his first career interception vs. Buf. (12/7)... Missed the final two games of the regular season with a foot injury before returning to start in Denver's AFC Divisional Playoff Game vs. Ind (1/11).

2013: Marshall spent the first 16 weeks of the 2013 season on Denver's practice squad after being waived by Jacksonville at the conclusion of training camp... Signed to the Broncos' active roster Dec. 24... Appeared in Denver's regular-season finale as well as all three playoff contests... Made his first career defensive tackle to go along with a special-teams stop at Oak. (12/29)... Contributed one special-teams tackle in Super Bowl XLVIII vs. Sea. (2/2).

2012: Selected by Jacksonville in the fifth round (142nd overall) of the 2012 NFL Draft. Marshall saw action in four of the team's first six games as a rookie before splitting time on the Jaguars' practice squad and active roster during the second half of the season... Posted three special-teams tackles.

COLLEGE: Marshall recorded 259 tackles (145 solo), 40 tackles for a loss, six sacks, three interceptions, seven fumble recoveries and three forced fumbles as a four-year starter at the University of Nevada... Made 102 tackles with 10 tackles for a loss as a senior to earn second-team All-Western Athletic Conference honors from Phil Steele Publications.

PERSONAL: Marshall played linebacker, running back and tight end at Cimarron-Memorial High School in Las Vegas, earning first-team All-Sunset Conference and second-team all-state as a senior... Finished his prep career with 68 tackles, 13 sacks, 57 quarterback pressures, four fumble recoveries and 10 offensive touchdowns... Partnered with the Rose Andom Center in December 2014 to host a clothing drive benefiting survivors of domestic violence... Participated in the teams' Hometown Huddle event in 2014, the Broncos' annual Play 60 event for the 16 branches of Boys & Girls Clubs of Metro Denver... Brandon Markieth Marshall was born on Sept 10, 1989, in Las Vegas.

MARSHALL'S REGULAR SEASON RECORD															
Year	Club	G	S	UT	Α	TT	S-Yds.	I-Yds.	PD	FF	FR	TD-Int.	TD-FR	S	Pts.
2012	Jacksonville	5	0	0	0	0	0-0	0-0	0	0	0	0	0	0	0
2013	Denver	1	0	1	0	1	0-0	0-0	0	0	0	0	0	0	0
2014	Denver	14	13	88	22	110	2-17	1-0	9	1	0	0	0	0	0
2015	Denver	16	16	77	24	101	1.5-10.5	1-0	3	2	0	0	0	0	0
2016	Denver	3	3	14	5	19	0-0	0-0	1	0	0	0	0	0	0
CARE	ER TOTALS	39	32	180	60	230	3.5-27.5	2-0	13	3	Ó	Ó	Ó	Ó	Ó
BRON	COS TOTALS	35	32	180	60	230	3.5-27.5	2-0	13	3	Ö	Ó	Ó	Ó	Ó

ADDITIONAL STATISTICS: Special-teams tackles — 2012 (3), 2013 (1), 2014 (2), 2015 (1), TOTAL (7).

MARSHALL'S POSTSEASON RECORD														
Year Club	G	S	UT	Α	TT	S-Yds.	I-Yds.	PD	FF	FR	TD-Int.	TD-FR	S	Pts.
2013 Denver	3	0	0	0	0	0-0	0-0	0	0	0	0	0	0	0
2014 Denver	1	1	4	2	6	0-0	0-0	0	0	0	0	0	0	0
2015 Denver	3	3	9	5	14	0-0	0-0	2	1	0	0	0	0	0
CAREER TOTALS	7	4	13	7	20	0-0	0-0	2	- 1	0	0	0	0	0

ADDITIONAL STATISTICS: Special-teams tackles — 2013 (1), TOTAL (1).


MARSHALL'S SINGLE-GAME HIGHS

(Postseason in parentheses)

Tackles — 15, at St. Louis, 11/16/14 (6 vs. Indianapolis, 1/11/15). Sacks — 1, 3x, last vs. Baltimore, 9/13/15 (none). Sack yards — 12 at Kansas City, 11/30/14 (none). Interceptions — 1, twice, last at Pittsburgh, 12/20/15 (none). Passes defensed — 3 vs. Buffalo, 12/7/14 (1, twice, last vs. New England, 1/24/16). Forced fumbles — 1, three times, last vs. Green Bay, 11/1/15 (1 vs. New England, 1/24/16). Special-teams tackles — 1, seven times, last vs. Oakland, 12/13/15 (1 vs. Seattle, 2/2/14).

BRANDON MARSHALL'S 2016 BY GAME

2016 D	ENVER (3-0)		T⊿	CKLE	ES						
Date	Opponent	P/S	UT	Α	TT	S-Yds.	I-Yds.	PD	FF	FR	
Sep 8	vs. Carolina*	S	6	0	6	0-0	0-0	0	0	0	
Sep 18	vs. Indianapolis*	S	4	0	4	0-0	0-0	1	0	0	
Sep 25	at Cincinnati*	S	4	5	9	0-0	0-0	0	0	0	
Season	Totals	3/3	14	5	19	0-0	0-0	1	0	0	



CONNOR McGOVERN

GUARD

6-4 • 306 • MISSORUI

BORN: April 27, 1993, in Fargo, N.D.

HIGH SCHOOL: Shanley High School, Fargo, N.D.

ACQUIRED: Draft #5 (144th overall), 2016

NFL YEAR: 1st • YEAR WITH BRONCOS: 1st

NFL GAMES PLAYED/STARTED: 0/0



MCGOVERN AT A GLANCE:

- A rookie offensive lineman who appeared in 49 games (40 starts) for the University of Missouri, helping the team to two SEC East Division Championships.
- Attended Shanley High School in Fargo, N.D., where he led his school to two state titles and was named the North Dakota Gatorade Player of the Year.
- Selected by the Broncos in the fifth round (144th overall) of the 2016 NFL Draft.



2016: Selected by the Broncos in the fifth round (144th overall) of the 2016 NFL Draft, McGovern was inactive vs. Car. (9/8), vs. Ind. (9/18) and at Cin. (9/25).

COLLEGE: McGovern appeared in 49 games (40 starts) for the University of Missouri, helping the team to two SEC East Division Championships... Started all 12 games at left tackle as a senior... Set school weightroom records in the squat (690 pounds for five repetitions)... Opened all 14 games as a junior, starting the first four games at right tackle before switching back to right guard for the final 10 contests... Contributed to the team's second consecutive SEC East Championship... Started all 14 games for the Tigers at right guard as a sophomore, playing a role in an offense that ranked 16th nationally in total offense (490.7 ypg) and 13th in scoring (39.1 ppg)... Helped the team to its first-ever SEC East title... Appeared in nine contests as a true freshman, seeing action at guard and on kick protection units.

HIGH SCHOOL: McGovern was named the North Dakota Gatorade Player of the Year as a senior after helping Shanley High School in Fargo, N.D., to its second consecutive state championship... Earned first-team all-state honors on offense as a senior in addition to all-state accolades on offense and defense his junior campaign... Racked up 89 tackles, three sacks and two forced fumbles on defense as a senior, while notching 49 stops and three sacks as a junior... Lettered in weightlifting and wrestling for two seasons.

PERSONAL: McGovern majored in agricultural economics at Missouri... Connor McGovern was born on April 27, 1993, in Fargo, N.D.

MCGOVERN'S REGULAR SEASON RECORD

 Year
 Club
 G
 S

 2016
 Denver
 0
 0

 CAREER TOTALS
 0
 0



BRANDON McManus

6-3 • 201 • 3RD YR. • TEMPLE
BORN: July 25, 1991, in Philadelphia

HIGH SCHOOL: North Penn High School, Lansdale, Pa.

Acquired: Free Agent, 2014

NFL YEAR: 3rd • YEAR WITH BRONCOS: 3rd

NFL GAMES PLAYED/STARTED: 34/0 • POSTSEASON GP/GS: 4/0



McManus at a glance:

- A third-year kicker who has seen action in 34 regular-season games and four postseason contests for Denver (2014-16), connecting on 44-of-54 career field goals (81.5%).
- Finished the 2015 season tied for third in franchise history with 30 made field goals and ranked fourth in the NFL with a kickoff touchback percentage of 70.5.
- Named AFC Special Teams Player of the Month (October, 2015) after converting 10-of-11 field goals, including the first two game-winning kicks of his career.
- Totaled the second-most made field goals all-time in a single postseason (10-for-10) in 2015.
- Competed in the preseason with Indianapolis as a rookie in 2013 and with the N.Y. Giants in 2014 before being acquired by Denver in a trade.
- Received the 2012 College Football Performance Awards Specialist Trophy as the nation's best overall kicker following his senior year at Temple University.
- Holds Temple career records for points scored (338), field goals made (60) and punting average (45.4).
- Joined the Broncos on Aug. 26, 2014, in a trade with the N.Y. Giants in exchange for a seventh-round draft choice.

<u>CAREER TRANSACTIONS:</u> Signed by Indianapolis as a college free agent 4/30/13; Waived by Indianapolis 8/26/13; Signed to a future contract by N.Y. Giants on 1/2/14; Traded to Denver 8/26/14; Waived by Denver 11/25/14; Signed by Denver (practice squad) 12/4/14; Signed by Denver (active roster) 12/6/14.



2016: McManus made all three extra points vs. Car. (9/8)... Finished 4-of-5 on field goals (23, 43, 33, 35) and 2-for-2 on extra points vs. Ind. (9/18)... Connected on his one field goal attempt (20) at Cin. (9/25).

2015: McManus tied for third in franchise history with 30 made field goals (35 attempts), including three game-winning kicks, and added 35 extra points (36 attempts) for 125 total points... Totaled 55 touchbacks on 78 kickoffs for the league's fourth-best percentage (70.5)... Was a perfect 10-for-10 on field goals in Denver's three postseason games to represent the second-most made field goals all-time in a single postseason... Began the season with 13 consecutive field goals, which tied for second in Broncos history to start a season... Was a perfect 4-for-4 (57, 56, 43, 33) vs. Bal. (9/13), becoming the second kicker in NFL history to convert two field goals of 56 yards or longer in the same game... Named AFC Special Teams Player for the Month for October after connecting on 10-of-11 field goals, including the first two game-winning kicks of his career... Kicked the game-winning 37-yard field goal on the first possession of overtime vs. Cin. (12/28)... Tied an NFL postseason record with five made field goals (28, 41, 51, 41, 45) in Denver's AFC Divisional Playoff Game vs. Pit. (1/17)... Tied K Matt Prater with his seventh made field goal of the season (including postseason) from 50-plus yards, connecting on both of his attempts (52, 31) in Denver's AFC Championship Game vs. N.E. (1/24)... Drilled three field goals (34, 33, 30) in Denver's Super Bowl 50 victory vs. Car. (2/7).

2014: McManus, who spent the preseason with the N.Y. Giants before being traded to Denver on Aug. 26, appeared in 15 regular-season games and one playoff contests for the Broncos... Connected on 9-of-13 (.692) field goals and converted all 41 PATs in addition to ranking fourth in the NFL in touchback percentage (70.3 / 64-of-91)... Waived on Nov. 25 before being signed back to the active roster on Dec. 6 to handle kickoff duties for the remainder of the season.

McManus Perfect in 2015 Postseason MOST FIELD GOALS MADE, SINGLE POSTSEASON, NFL HISTORY Player Year **FGM FGA** Adam Vinatieri, Ind. 2006 14 15 2. Brandon McManus. Den. 10 iŏ 2015 3. David Akers, Phi. 9 2008 10 John Kasay, Car. 2003 9 11 Steve Christie, Buf. 9 10 Chuck Nelson, Min.

2013: McManus, who entered the NFL with Indianapolis as a college free agent, competed with the Colts during the preseason before being waived on Aug. 26.

<u>COLLEGE:</u> McManus holds Temple University career records for points scored (338), field goals made (60) and attempted (83) and punting average (45.4)... Named the recipient of the 2012 College Football Performance Awards Specialist Trophy as the nation's best overall kicker after converting 14-of-17 field goals and 32-of-33 extra point tries for 74 points... Punted 54 times for 2,433 yards (45.1 avg.), including 15 kicks of 50-plus yards as a senior... Earned All-Big East first-team honors as a punter and was a second-team choice as a kicker.

PERSONAL: McManus was a four-year letterwinner as a kicker and punter at North Penn High School in Lansdale, Pa.... Selected to play in the 2009 Big 33 All-Star Game... Named a first-team All-Suburban One Conference selection and a first-team *Times-Herald* All-Area pick as a senior... Scored 229 career points and helped his team win district championships in 2005 and 2008 and conference titles in 2006 and 2008... Majored in biology/pre-med at Temple... Co-founded the Anti Bully Squad to create a permanent solution to bullying through education, advocation, awareness and prevention... Brandon Tyler McManus was born on July 25. 1991. in Philadelphia.

MCMANUS'	REGULAR	SEASON	RECORD

FIELD GOALS											PA	Ts	
Year Cli	ub	G	1-19	20-29	30-39	40-49	50-59	60+	TOTAL	Pct.	Md./Att.	Pct.	Pts.
2014 De	enver	15	0/0	5/5	2/3	2/3	0/2	0/0	9/13	.692	41/41	1.000	68
2015 De	enver	16	0/0	12/12	8/8	5/8	5/7	0/0	30/35	.857	35/36	.972	125
2016 De	enver	3	0/0	2/2	2/2	1/1	0/1	0/0	5/6	.833	7/8	.875	22
CAREER 1	TOTALS	34	0/0	19/19	12/13	8/12	5/10	0/0	43/53	.815	83/85	.976	215

ADDITIONAL STATISTICS: Kickoffs — 2014 (91 for 5,981 yards, 65.7 avg., 64 TBs), 2015 (78 for 5,012 yards, 64.3 avg., 55 TBs), 2016 (18 for 1,153 yards, 64.1 avg., 13 TBs), TOTAL (187 for 12,146 yards, 65.0 avg., 132 TBs). Punts — 2015 (1 for 41 yards, 41.0 avg., 1 TB), TOTAL (1 for 41 yards, 41.0 avg., 1 TB).

MCMANUS' POSTSEASON RECORD

				FIEL	D GOALS	3				PA	Ts	
Year Club	G	1-19	20-29	30-39	40-49	50-59	60+	TOTAL	Pct.	Md./Att.	Pct.	Pts.
2014 Denver	1	0/0	0/0	0/0	0/0	0/0	0/0	0/0	.000	0/0	0.0	0
2015 Denver	3	0/0	1/1	4/4	3/3	2/2	0/0	10/10	1.000	3/3	100.0	33
CAREER TOTALS	4	0/0	1/1	4/4	3/3	2/2	0/0	10/10	1.000	3/3	100.0	33

ADDITIONAL STATISTICS: Kickoffs — 2014 (4 for 235 yards, 58.8 avg., 2 TBs), 2015 (17 for 1,102 yards, 64.8 avg., 14 TBs), TOTAL (21 for 1,337 yards, 63.7 avg., 16 TBs).

MCMANUS' SINGLE-GAME HIGHS

(Postseason in parentheses)

Field goals made — 4, four times, last vs. Indianapolis, 9/18/16 (5 vs. Pittsburgh, 1/17/16). Field goals attempted — 5, three times, last vs. Indianapolis, 9/18/16 (5 vs. Pittsburgh, 1/17/16). Longest field goal made — 57 vs. Baltimore, 9/13/15 (52 vs. New England, 1/24/16). PATs made — 6 vs. San Francisco, 10/19/14 (2 vs. New England, 1/24/16). Points scored — 14, twice, last vs. Indianapolis, 9/18/16 (15 vs. Pittsburgh, 1/17/16).

MCMANUS' GAME-WINNING KICKS (3)

Date 10/4/15	Opponent vs. Minnesota	Down/Tied 20-20, 4th	Distance 39 yards	Time Left 1:51, 4th	Drive/T.O.P. 9-55-3:20
10/18/15	at Cleveland	23-23, OT	34 yards	4:56, OT	13-72-6:42
12/28/15	vs. Cincinnati	17-17, OT	37 yards	10:00, OT	14-61-5:00

BRANDON MCMANUS' 2016 GAME-BY-GAME

2016 ₺	ENVER (3-0)			F	TELD	GOA	_S				PA ⁻	Ts	
Date	Opponent	P/S	10-19	20-29	30-39	40-49	50-59	60+	TOTAL	Pct.	Md./Att.	Pct.	Pts.
Sep 8	vs. Carolina*	Ρ	0/0	0/0	0/0	0/0	0/0	0/0	0/0	_	3/3	1.000	3
Sep 18	vs. Indianapolis*	Р	0/0	1/1	2/2	1/1	0/1	0/0	4/5	.800	2/2	1.000	14
Sep 25	at Cincinnati*	Ρ	0/0	1/1	0/0	0/0	0/0	0/0	1/1	1.000	2/3	1.000	5
Preseas	on Totals	3/0	0/0	2/2	2/2	1/1	0/0	0/0	5/6	.833	7/8	.875	22



VON MILLER

OUTSIDE LINEBACKER

6-3 • 250 • 6th Yr. • Texas A&M

BORN: March 26, 1989, in DeSoto, Texas
HIGH SCHOOL: DeSoto (Texas) High School
AcquireD: Draft #1 (2nd overall), 2011
NFL YEAR: 6th • YEAR WITH BRONCOS: 6th

NFL Games Played/Started: 75/75 • Postseason GP/GS: 7/7



MILLER AT A GLANCE:

- A sixth-year linebacker and four-time Pro Bowl selection who has 273 tackles (214 solo), 65 sacks (427 yds.), one interception, 10 passes defensed, 17 forced fumbles and four fumble recoveries in his first six seasons with Denver.
- Notched 60 career sacks through his first five seasons, representing the sixth most in NFL history (since 1982).
- Named MVP of Super Bowl 50—the 10th defensive player to earn the honor—after posting 2.5 sacks (27 yds.) and forcing two fumbles that led to touchdowns in Denver's 24-10 win against Carolina.

58's TROPHY CASE

Pro Bowls (4)	.2011-12, 14-15
All-Pro (First Team) (2)	2012, '15
All-Pro (Second Team) (2)	2011, '14
Super Bowl 50 MVP	2015
NFL Defensive Rookie of the	he Year 2011

- Received All-Pro recognition from the Associated Press in four of his five NFL seasons, including first-team designations in 2012 and 2015.
- Ranks second in NFL history (since 1982) in sacks per game (0.86) among players appearing in at least 40 contests.
- Owns the second-most seasons (4) with double-digit sack totals in Broncos history.
- Selected to his fourth Pro Bowl in 2015, joining Hall of Fame running back Floyd Little and Ring of Fame safety Steve Atwater as the only players in team history to make at least four Pro Bowls in their first five years with the team.
- Totaled 35 tackles (30 solo), 11 sacks (78 yds.), one pass defensed, four forced fumbles and three fumble recoveries in 2015 while starting all 16 games for the third time in his career.
- Named AFC Defensive Player of the Month for October 2014 after leading all NFL players in sacks (7) and tackles for a loss (10).
- Voted as runner-up for the NFL Defensive Player of the Year in 2012, setting a Broncos single-season record with 18.5 sacks and finishing the year also ranked in the NFL's Top 5 in quarterback knockdowns (27), tackles for a loss (28) and forced fumbles (6).
- Joined current teammate DeMarcus Ware (Dal., 2008) in 2012 as the only two players since at least 1994 with 15 sacks, 25 tackles for a loss and five forced fumbles in a single season.
- Won AFC Defensive Player of the Month honors after leading the conference with eight sacks and 10 tackles for a loss in November 2012.
- Named NFL Defensive Rookie of the Year and a Pro Bowl starter in 2011 after tying the franchise rookie sack record (11.5).
- Became just the second player in Broncos history (K David Treadwell, 1989) to be selected to the Pro Bowl as a rookie.
- Earned AFC Player of the Week honors on three occasions (Week 11—2011; Week 11—2012; Week 2—2016).
- Posted 27.5 sacks in 26 starts over his last two seasons at Texas A&M University and won the Butkus Award (nation's best linebacker) in addition to being named a consensus All-American as a senior in 2010.
- Finished his collegiate career with 33 sacks (fourth in school history) and 50.5 tackles for a loss in 47 games played (30 starts).
- Selected by the Broncos in the first round (2nd overall) of the 2011 NFL Draft.

CAREER TRANSACTIONS: Signed by Denver as a draft choice 7/29/11.





MILLER ON A TORRID PACE THROUGH FIVE SEASONS MOST SACKS THROUGH FIRST FIVE SEASONS MOST SACKS PER GAME (MIN. 40 GP) GP Plaver GP Sk. **Player** Sk. Sk./G Reggie White, Phi. J.J. Watt, Hou. 73 81.0 J.J. Watt 83 76.0 0.92 80 74.5 2. Von Miller 75 65.0 0.87 3. 3. Derrick Thomas, K.C. 79 66.0 Regaie White 232 198.0 0.85 DeMarcus Ware, Dal. Aldon Smith 59 80 47.5 4 64 5 4 0.81 75 170 Richard Dent, Chi. 61.5 5. DeMarcus Ware 136.5 0.80 Von Miller, Den. 72 60.0

sacks (20 yds.)—including a strip-sack of Andrew Luck that led to a 15-yard touchdown return—in addition to posting seven tackles (5 solo) and one pass defensed vs. Ind. (9/18)... Named AFC Defensive Player of the Week for the third time in his career for his efforts against Indianapolis... Posted two tackles (1 solo) and one sack (5 yds.) at Cin. (9/25).

- 2015: Miller was selected to his fourth career Pro Bowl—one of three players in team history to make at least four Pro Bowls in their first five years with the club—after recording his fourth 10+sack season (11-78) and adding 35 tackles (30 solo), four forced fumbles and three fumble recoveries... Posted five sacks (40 yds.) between the AFC Championship and Super Bowl to tie Terrell Suggs (2010) for the most sacks in consecutive postseason games... Named MVP of Super Bowl 50 after totaling six tackles (5 solo), 2.5 sacks (27 yds.), two forced fumbles and one pass defensed with both of his forced fumbles leading to Denver's only touchdowns of the game... Recorded four solo tackles and became the third-fastest player in NFL history to 50 sacks (58 games) at K.C. (9/17)... Moved into eighth all-time in team history with his 56th career sack (7 yds.) vs. N.E. (11/29)... Posted his 14th career multi-sack game, taking down Chargers QB Philip Rivers twice (15 yds.) at S.D. (12/6)... Became the third Bronco in team history to post 10-plus sacks in four or more seasons vs. Oak. (12/13)... Registered two solo tackles in Denver's AFC Divisional Playoff Game vs. Pit. (1/17)... Set a Broncos postseason record with 2.5 sacks (13 yds.) in addition to intercepting one pass (4 yds.) and making five tackles (4 solo) in Denver's AFC Championship Game vs. N.E. (1/24)... Matched his team-record 2.5 sacks (27 yds.), forced two fumbles that led to touchdowns and posted six tackles (5 solo) to earn MVP honors in Denver's Super Bowl 50 victory vs. Car. (2/7).
- 2014: Miller started all 16 regular-season games for the second time in his career and earned his third Pro Bowl nod after totaling 59 tackles (42 solo), 14 sacks (82.5 yds.), two passes defensed and one fumble recovery... Became the fifth Broncos linebacker to be selected to at least three Pro Bowls and just the sixth player in team history to make at least three Pro Bowls in his first four years in the league... Led the Broncos with 16 tackles for a loss and 28 quarterback hits... Moved into fourth place on the club's single-season sack chart with his 14 sacks... Recorded his 12th career multiple-sack game vs. S.F. (10/19)... Posted six consecutive games with a sack (Games 2-7), to tie for the longest such streak of his career... Named AFC Defensive Player of the Month for October after leading all NFL players in sacks (7) and tackles for a loss (10) for the month... Recorded his 13th multiple-sack game (2-11) at K.C. (11/30)... Posted a team-high six tackles (5 solo), including two tackles for a loss, in Denver's AFC Divisional Playoff Game vs. Ind. (1/11).
- 2013: Miller started all nine games he appeared in after serving a six-game suspension to begin the season and ending the year on injured reserve... Made his 2013 debut with two tackles, including one for a loss and two quarterback hits at Ind. (10/20)... Sacked Robert Griffin III and forced a fumble that was recovered by Derek Wolfe vs. Was. (10/27)... Recovered his first career fumble and returned it 60 yards for a touchdown at N.E. (11/24) to mark seventh-longest such play in team history... Tore his ACL at Hou. (12/22) and was placed on injured reserve on Dec. 24.
- 2012: Miller started every game for the Broncos in his second NFL season and finished as the runner-up for NFL Defensive Player of the Year after ranking in the league's Top 5 in sacks (18.5), quarterback knockdowns (27), quarterback hurries (12), tackles for a loss (28), run stuffs (13) and forced fumbles (6)... Ranked fourth on the team with 68 tackles (55 solo) and added an interception return for a touchdown while receiving first-team All-Pro recognition and being selected to his second consecutive Pro Bowl as a starter... Set the franchise single-season record with 18.5 sacks to rank third in the NFL and joined DeMarcus Ware (Dal., 2008) as one of two players since at least 1994 with 15 sacks, 25 tackles for a loss and five forced fumbles in a single season... Named AFC Defensive Player of the Month for November after totaling 20 tackles (18 solo), eight sacks (54 yds.), 10 tackles for a loss and three forced fumbles in four games... Recorded a pair of sacks, while adding eight tackles (7 solo).

MILLER 10TH DEFENSIVE PLAYER TO BE NAMED SUPER BOWL MVP

NFL DEFENSIVE PLAYERS TO BE NAMED SUPER BOWL MVP												
Year	SB	Player	Team	Position								
1970	V	Chuck Howley	Dallas	Linebacker								
1972	VII	Jake Scott,	Miami	Safety								
1977	XII	Harvey Martin	Dallas	Defensive End								
1977	XII	Randy White	Dallas	Defensive Tackle								
1985	XX	Richard Dent	Chicago	Defensive End								
1995	XXX	Larry Brown	Dallas	Cornerback								
2000	XXXV	Ray Lewis	Baltimore	Linebacker								
2002	XXXVII	Dexter Jackson	Tampa Bay	Safety								
2013	XLVIII	Malcolm Smith	Seattle	Linebacker								
2015	50	Von Miller	Denver	Linebacker								

MILLER IN DENVER'S RECORD BOOKS MOST SACKS IN A SEASON, BRONCOS HISTORY MOST 10-SACK SEASONS, BRONCOS HISTORY Player Year No. Player No. Years Von Miller Simon Fletcher 2012 18.5 5 1989-93 2. Elvis Dumervil 2009 17.0 2 Paul Smith 4 1970-73 3. Simon Fletcher 1992 16.0 Von Miler 4 2011-12, '14-15 2007, '09, '12 1980, '84-85 4. Von Miller 2014 14.0 Elvis Dumervil 3 Simon Fletcher Rulon Jones 3 1993 135 Simon Fletcher 1991 Rich Jackson 3 1968-70 13.5 MOST CAREER SACKS, BRONCOS HISTORY Player Years Simon Fletcher 1985-95 97.5 Karl Mecklenburg 1983-94 79.0 2 3 Barru Chavous 1973-85 75.0 4. Rulon Jones 1980-88 73.5 Von Miller 2011-pres. 65.0

one pass breakup, one forced fumble and five tackles for a loss at N.E. (10/7)... Set a career high with three sacks (18 yds.) at Cin. (11/4)... Earned Peter King's (*Sports Illustrated*) Defensive Player of the Week award after making six tackles—all of which came for a loss or no gain—in addition to one sack, one forced fumble and a quarterback hit on quarterback Cam Newton that resulted in an interception returned for a touchdown at Car. (11/11)... Became the first Bronco since at least 1982 to record three sacks and two forced fumbles in a single game vs. S.D. (11/18), earning Peter King's Defensive Player of the Week award for the second consecutive week... Intercepted his first career pass and returned it 26 yards for a touchdown vs. T.B. (12/2)... Extended his sack streak to a career-best six games, strip-sacking quarterback Carson Palmer for his fifth forced fumble in a five-week span at Oak. (12/6)... Became the Broncos' single-season sack record holder with 1.5 sacks vs. Cle. (12/23)... Sacked quarterback Brady Quinn to extend his single-season record to 18.5 vs. K.C. (12/30)... Led the team with nine tackles and a half sack in Denver's AFC Divisional Playoff Game vs. Bal. (1/12).

2011: Selected by Denver in the first round (2nd overall) of the 2011 NFL Draft, Miller started all 15 games played and tied the franchise rookie record with 11.5 sacks en route to being named the Associated Press NFL Defensive Rookie of the Year... Elected as a starter for the Pro Bowl to become just the second Bronco to play in the league's annual All-Star game as a rookie in addition to garnering second-team All-Pro honors from the Associated Press... Finished fifth on the club with 64 tackles (50 solo) and added a team-best 19 tackles for a loss and 24 quarterback hits to go along with four passes defensed and two forced fumbles... Named the Denver Athletic Club's Colorado Athlete of the Year... Missed Week 13 with a thumb injury and was forced to play the season's final six games, including the playoffs, with a cast on his hand... Produced two separate five-game stretches with at least a half sack.

COLLEGE: Miller played 47 games (30 starts) at Texas A&M University and finished his career with 182 tackles (104 solo), 33 sacks (fourth in school history), 50.5 tackles for a loss, 10 forced fumbles and four fumble recoveries... Posted 27.5 sacks in 26 starts over his last two seasons and won the Butkus Award (nation's best linebacker) in addition to being named a consensus All-American as a senior in 2010... Tabbed as a unanimous All-Big 12 Conference performer after leading the nation with 17 sacks (115 yds.) as a junior in 2009 playing a hybrid "jack" position... Named to *The Sporting News* 'Freshman All-Big 12 Team in 2007 after seeing action in nine games as a true freshman for the Aggies.

PERSONAL: Miller attended DeSoto (Texas) High School, where he was named the District 8-5A Defensive MVP as a senior after totaling 76 tackles and six sacks... Majored in university studies with a concentration in agriculture and life sciences at Texas A&M... Started Von's Vision, a foundation dedicated to providing eye care, glasses and contact lenses to underprivileged youth... Visited the Middle East as part of an NFL USO Tour in March 2013... Von Miller was born on March 26, 1989, in DeSoto, Texas.

		MIL	LEF	R'S	RE	JULAR	SEA	50N	IR	ECC	ORD			
Year Club 2011 Denver 2012 Denver 2013 Denver 2014 Denver 2015 Denver 2016 Denver CAREER TOTALS	15 16 9 16 16 3 75	\$ 15 16 9 16 16 3 75	UT 50 55 27 42 30 9 214	14 13 7 17 5 3 59	77 64 68 34 59 35 12 273	S-Yds. 11.5-77 18.5-129.5 5-29 14-82.5 11-78 5-31 65-427	0-0 1-26 0-0 0-0 0-0 0-0 1-26	PD 4 2 1 2 1 1 1	FF 2 6 3 1 4 1 17	FR 0 0 1 1 3 0 5	TD-Int. 0 1 0 0 0 0 0 1	TD-FR 0 0 1 0 0 0 0	\$ 0 0 0 0 0	Pts. 0 6 6 0 0 12
		I	/ILL	ER	'S F	OSTS	EASO	N R	EC	ORI	D			
Year Club 2011 Denver 2012 Denver 2014 Denver 2015 Denver CAREER TOTALS	G 2 1 1 3 7	\$ 2 1 1 3 7	UT 3 7 5 11 26	A 0 2 1 2 5	TT 3 9 6 13 31	S-Yds. 1-4 0.5-3.5 0-0 5-40 6.5-47.5	I-Yds. 0-0 0-0 0-0 1-4 1-4	PD 0 0 0 2 2	FF 0 0 0 2 2	FR 0 0 0 0 0	TD-Int. 0 0 0 0 0	TD-FR 0 0 0 0 0	\$ 0 0 0 0	Pts. 0 0 0 0

MILLER'S SINGLE-GAME HIGHS

(Postseason in parentheses)

Tackles — 10 at San Diego, 11/27/11 (9 vs. Baltimore, 1/12/13). Sacks — 3, three times, last vs. Indianapolis, 9/18/13 (2.5^, twice, last vs. Carolina, 2/7/16). Sack yards — 29 vs. San Diego, 11/18/12 (27^ vs. Carolina, 2/7/16). Interceptions — 1 vs. Tampa Bay, 12/2/12 (1 vs. New England, 1/24/16). Interception return yards — 26 vs. Tampa Bay, 12/2/12 (4 vs. New England, 1/24/16). Forced fumbles — 2 vs. San Diego, 11/18/12 (2^ vs. Carolina, 2/7/16). Fumble recoveries — 1, five times, last at San Diego, 12/6/15 (none). Fumble return yards — 60 at New England, 11/24/13 (none).

MILLER'S MULTIPLE-SACK GAMES (17)

*denotes win; # denotes postseason (The Broncos are 14-3 when Miller records more than one sack in a game.)

Date	Opponent	S-Yds.
10/2/11	at Green Bay	2-12
11/13/11	at Kansas City*	1.5-6.5
11/17/11	vs. N.Y. Jets*	1.5-12
9/9/12	vs. Pittsburgh*	2-15
10/7/12	at New England	2-7
11/4/12	at Cincinnati*	3-18
11/18/12	vs. San Diego*	3-29
12/23/12	vs. Cleveland*	1.5-12.5
11/24/13	at New England	2-11
10/5/14	vs. Arizona*	2-15.5
10/12/14	at N.Y. Jets*	2-10
10/19/14	vs. San Francisco*	2-18
11/30/14	at Kansas City*	2-11
12/6/15	at San Diego* "	2-15
1/24/16	vs. New England*#	2.5-13
2/7/16	vs. Carolina*# *	2.5-27
9/18/16	vs. Indianapolis Î	3-24

MILLER'S SACKS BY QUARTERBACK

Figures in italics include postseason totals

Quarterback		Quarterback Sacks
Philip Rivers	11.0	Shaun Hill1.0
Tom Brady	7.5	Josh Freeman1.0
Alex Smith	5.0	Robert Griffin III1.0
Andy Dalton	5.0	Teddy Bridgewater1.0
Cam Newton	4.5	Jay Cutler1.0
Ben Roethlisberger.		Caleb Hanie1.0
Derek Carr		Matt Hasselbeck1.0
Andrew Luck		Drew Stanton1.0
Colin Kaepernick		Russell Wilson1.0
Geno Smith	2.0	Matt Moore1.0
Brady Quinn	2.0	Aaron Rodgers1.0
Aaron Rodgers		Matt Ryan1.0
Mark Sanchez		Logan Thomas1.0
Brandon Weeden	1.5	Ryan Fitzpatrick1.0
Matt Cassel		Kyle Orton1.0
Carson Palmer	1.5	Joe Flacco0.5

VON MILLER'S 2016 GAME-BY-GAME

2016 D	ENVER (3-0)		T⊿	CKLE	ES						
Date	Opponent	P/S	UT	Α	TT	S-Yds.	I-Yds.	PD	FF	FR	
Sep 8	vs. Carolina*	S	3	0	3	1-6	0-0	0	0	0	
Sep 18	vs. Indianapolis*	S	5	2	7	3-20	0-0	1	1	0	
Sep 25	at Cincinnati*	S	1	1	2	1-5	0-0	0	0	0	
Season	Totals	3/3	9	3	12	5-31	0-0	1	1	0	



COREY NELSON

INSIDE LINEBACKER

6-1 • 226 • 3RD YR. • OKLAHOMA

BORN: April 22, 1992, in Dallas

HIGH SCHOOL: Skyline High School, Dallas Acquired: Draft #7 (242nd overall), 2014 NFL Year: 3rd • Year with Broncos: 3rd

NFL GAMES PLAYED/STARTED: 35/0 • POSTSEASON GP/GS: 4/0



NELSON AT A GLANCE:

- A third-year linebacker who saw action in all 35 regular-season games and four postseason contests in his first three NFL seasons with Denver, totaling 26 defensive tackles (19 solo) and 11 special-teams stops.
- Named the Broncos' inaugural Community Rookie of the Year in 2014 for his off-field contributions during his first NFL season.
- Played 45 games (27 starts) for the University of Oklahoma and finished his collegiate career with 154 tackles (76 solo), 7.5 sacks (43 yds.), one interception (24 yds.), 11 passes defensed and one fumble recovery.
- Started 27 of his final 31 contests for the Sooners, including all five games played as a senior in 2013 before suffering a season-ending pectoral injury.
- Selected by the Broncos in the seventh round (242nd overall) of the 2014 NFL Draft.

CAREER TRANSACTIONS: Signed by Denver as a draft choice 6/2/14.



2016: Nelson posted two solo tackles vs. Car. (9/8)... Saw action on defense and special teams vs. Ind. (9/18)... Notched one solo tackle at Cin. (9/25).

2015: Nelson played all 16 regular-season games and totaled 10 tackles (9 solo), one sack (1 yds.) and seven special-teams stops... Saw action on defense and special teams in all three of Denver's postseason games, contributing one tackle and three special-teams stops... Totaled two or more special-teams stops in three games... Posted one solo defensive stop and a team-high three special-teams tackles in Denver's Super Bowl 50 victory vs. Car. (2/7).

2014: Selected by the Broncos in the seventh round (242nd overall) of the 2014 NFL Draft, Nelson played all 16 regular-season games and totaled 13 tackles (7 solo), one pass defensed and four special-teams stops... Made his Broncos debut in the season opener vs. Ind. (9/7) on special teams... Recorded his first career special-teams tackle at Sea. (9/21)... Tallied his first career defensive stop at NYJ (10/12) and finished with a team-high seven tackles (3 solo).

<u>COLLEGE</u>: Nelson started 27 of his final 31 contests for the University of Oklahoma and finished his collegiate career with 154 tackles (76 solo), 7.5 sacks (43 yds.), one interception (24 yds.), 11 passes defensed and one fumble recovery... Suffered a season-ending pectoral injury five games into his senior campaign... Named an honorable mention All-Big 12 Conference selection as a sophomore after appearing in all 13 games (11 starts) and totaling a career-high 59 tackles (29 solo) in addition to 5.5 sacks (34 yds.), four passes defensed and one fumble recovery.

PERSONAL: Nelson was named 5A Defensive Player of the Year by the Associated Press and a first-team All-American by MaxPreps.com after his senior year at Skyline High School in Dallas, where he collected 133 tackles and nine sacks while blocking five field goals... Selected as an all-state defensive end as a sophomore... Majored in communication at Oklahoma and was selected to the Academic All-Big 12 Teams in 2011 (first team) and 2012 (second team)... Named the Broncos' inaugural Community Rovike of the Year in 2014 for his contributions to the community during his first NFL season... Corey Nelson was born on April 22, 1992, in Dallas.

	- 1	1EL	.501	1 ′S	REC	JULAF	SEA	102	1 R	EC	ORD			
Year Club	G	S	UT	Α	TT	S-Yds.	I-Yds.	PD	FF	FR	TD-Int.	TD-FR	S	Pts.
2014 Denver	16	0	7	6	13	0-0	0-0	1	0	0	0	0	0	0
2015 Denver	16	0	9	1	10	1-1	0-0	0	0	0	0	0	0	0
2016 Denver	3	0	3	0	3	0-0	0-0	0	0	0	0	0	0	0
CARFER TOTALS	35	ń	17	7	24	1.1	0-0	1	ń	ń	ń	ń	ń	ń

ADDITIONAL STATISTICS: Special-teams tackles — 2014 (4), 2015 (7), TOTAL (11).



		N	ELS	ON	'S P	OSTS	EASO	NR	EC	OR	D			
Year Club	G	S	UT	Α	TT	S-Yds.	I-Yds.	PD	FF	FR	TD-Int.	TD-FR	S	Pts.
2014 Denver	1	0	0	0	0	0-0	0-0	0	0	0	0	0	0	0
2015 Denver	3	0	1	0	1	0-0	0-0	0	0	0	0	0	0	0
CAREER TOTALS	4	Ó	1	Ó	1	0-0	0-0	Ó	Ó	Ó	0	Ó	Ó	Ó
ADDITIONAL STATE	ISTICS	: Spec	ial-team	s tack	les — 2	2014 (1), 20	015 (3), TO	TAL (4)).					

COREY NELSON'S 2016 GAME-BY-GAME

2016 D	ENVER (3-0)		T₽	CKLE	S					
Date	Opponent	P/S	UT	Α	TT	S-Yds.	I-Yds.	PD	FF	FR
Sep 8	vs. Carolina*	P	2	0	2	0-0	0-0	0	0	0
Sep 18	vs. Indianapolis*	Р	0	0	0	0-0	0-0	0	0	0
Sep 25	at Cincinnati*	Р	1	0	1	0-0	0-0	0	0	0
Season	Totals	3/0	3	0	3	0-0	0-0	0	0	0



JORDAN NORWOOD

WIDE RECEIVER

5-11 • 180 • 7TH YR. • PENN STATE BORN: Sept. 29, 1986, in Honolulu

HIGH SCHOOL: State College (Pa.) Area High School

Acquired: Free Agent, 2014

NFL YEAR: 7th . YEAR WITH BRONCOS: 3rd

NFL GAMES PLAYED/STARTED: 31/11 • POSTSEASON GP/GS: 3/1



NORWOOD AT A GLANCE:

- A seventh-year wide receiver who totaled 61 receptions for 636 yards (10.4 avg.) with one touchdown during his first seven NFL seasons with Philadelphia (2009), Cleveland (2010-12) and Denver (2014-16).
- Appeared in 11 regular-season games (5 starts) in addition to three postseason contests (1 start) in 2015, finishing with 22 catches for 207 yards (9.4 avg.), six punt returns for 51 yards (8.5 avg.) and two kickoff returns for 29 yards (14.5 avg.).
- Posted the longest punt return (61 yds.) in Super Bowl history in Denver's 24-10 win vs. Carolina in Super Bowl 50.
- Competed with the Broncos during training camp in 2014 before being placed on injured reserve (knee) and missing the season.
- Posted a career-high 23 catches for 268 yards (11.7 avg.) with one score in 14 games (4 starts) with Cleveland in 2011.
- Played four seasons at Penn State University, totaling 158 receptions for 2,015 yards (12.8 avg.) with 13 touchdowns.
- Joined the Broncos a free agent on Dec. 31, 2013.
- Entered the NFL with Cleveland as a college free agent on May 1, 2009.

CAREER TRANSACTIONS: Signed by Cleveland as a college free agent 5/1/09; Waived by Cleveland 9/5/09; Signed by Philadelphia (practice squad) 9/23/09; Signed by Philadelphia (active roster) 12/1/09; Waived by Philadelphia 12/7/09; Signed by Philadelphia (practice squad) 12/9/09; Waived by Philadelphia 9/4/10; Signed by Cleveland (practice squad) 9/6/10; Signed by Cleveland (active roster) 11/30/10; Waived by Cleveland 8/26/13; Signed by Tampa Bay 8/28/13: Waived by Tampa Bay 8/31/13: Signed by Denver 12/31/13.



2016: Norwood returned two punts for 26 yards (13.0 avg.) vs. Car. (9/8)... Caught three passes for 24 yards (8.0 avg.) and returned two punts for 26 yards (13.0 avg.) vs. Ind. (9/18)... Returned one punt for 11 yards and carried one time at Cin. (9/25).

2015: Norwood appeared in 11 regular-season games (5 starts) and three postseason contests (1 start), finishing with 22 catches for 207 yards (9.4 avg.)... Contributed in the return game, returning six punts for 51 yards (8.5 avg.) and two kickoffs for 29 yards (14.5 avg.)... Hauled in three passes for 48 yards (16.0 avg.) and returned three punts for 33 yards (11.0 avg.) vs. S.D. (1/3)... Started and caught one pass for 10 yards in his first career postseason appearance in Denver's AFC Divisional Playoff Game vs. Pit. (1/17)... Caught two passes for 16 yards (8.0 avg.) and returned three punts for 21 yards (7.0 avg.) in Denver's AFC Championship Game vs. N.E. (1/24)... Posted the longest punt return in Super Bowl history (61 yds.) in Denver's Super Bowl 50 victory vs. Car. (2/7).

2014: Norwood missed the entire 2014 season with a knee injury sustained in training camp.

2013: Norwood spent the year out of football after competing with Cleveland and Tampa Bay during the preseason.

2012: Norwood saw action in two games for Cleveland and totaled 13 catches for 137 yards (10.5 avg.)...
Led the team with a career-best nine catches for 81 yards (9.0 avg.) at NYG (10/7)—the highest reception

NORWOOD SETS SUPER BOWL PUNT RETURN RECORD

| Condition | Cond

total for a Browns player in seven seasons... Placed on injured reserve (foot) on Oct. 12.

2011: Norwood appeared in a career-best 14 games (4 starts) and recorded 23 receptions for 268 yards (11.7 avg.) with one touchdown... Returned four punts for 35 yards (8.8 avg.)... Posted at least one reception in each of his final eight games of the season... Made his first career catch—a 6-yard reception—vs. Cin. (9/11)... Totaled 69 yards on four catches (17.3 avg.) and scored his first career touchdown at Cin. (11/27).

2010: Norwood spent the first 12 weeks on Cleveland's practice squad before being elevated to the club's 53-man roster... Inactive for the Browns' final five games.

2009: Norwood, who entered the NFL as a college free agent with Cleveland on May 1, competed with the Browns during training camp before being waived and spending the rest of his rookie season with Philadelphia... Spent 13 weeks on the Eagles' practice squad and appeared in one game for the club while on its active roster... Made his NFL debut at Atl. (12/6).

COLLEGE: Norwood played four seasons at Penn State University and totaled 158 receptions for 2,015 yards (12.8 avg.) with 13 touchdowns... Posted a career-best 637 yards and six scores on 41 catches (15.5 avg.) as a senior... Competed on the Nittany Lions' basketball team during the 2006-07 season, seeing action in four games for the school.

PERSONAL: Norwood attended State College (Pa.) Area High School, where he was a star football and basketball player... Posted 21 catches for 273 yards (13.0 avg.) with four touchdowns in helping the football team to the Class AAAA state semifinals... Selected as a two-time Mountain Athletic Conference Defensive Player of the Year as a point guard on the basketball team that captured the 2003 state title... His father, Brian Norwood, is the associate head coach (safeties) at Baylor University... His older brother, Gabe, was a member of the George Mason University basketball team that advanced to the 2006 NCAA Final Four... Jordan Shea Rashad Norwood was born on Sept. 29, 1986, in Honolulu.

		N	ORW	100	D'S R	EGU	LAR	SEA	SON F	REC	ORD			
					RE	CEIVING					SCORI	NG		
Year	Club	G	S	No.	Yds.	Avg.	LG	TD	TD	TDr	TDp	TDrt	2pt	Pts.
2009	Philadelphia	1	0	0	0	0.0	_	0	0	0	Ò	0	.0	0
2010	Cleveland	0	0	0	0	0.0	_	0	0	0	0	0	0	0
2011	Cleveland	14	4	23	268	11.7	51	1	1	0	1	0	0	6
2012	Cleveland	2	0	13	137	10.5	27	0	0	0	0	Ó	0	0
2013						0 TU0	F FOOTE	BALL						
2014	Denver					INJUR	ED RESI	ERVE						
2015	Denver	11	5	22	207	9.4	34	0	0	0	0	0	0	0
2016	Denver	3	2	3	24	8.0	9	0	0	0	0	0	0	0
CARE	ER TOTALS	31	11	61	636	10.4	51	1	1	0	1	0	0	6
4000		27100			0044 (4)		0.0	4410	0045 (0 (0.5	4410	0010	

ADDITIONAL STATISTICS: Punt returns — 2011 (4 for 35 yds., 8.8 avg., 14 LG), 2015 (6 for 51 yds., 8.5 avg., 14 LG), 2016 (5 for 63 yards, 12.6 avg., 15 LG), TOTAL (15 for 149 yds., 9.9 avg., 15 LG), Kick returns — 2015 (2 for 29 yds., 14.5 avg., 15 LG), TOTAL (2 for 79 yds., 15 LG), Rushed once for 1 yd. af N.Y. Giants, 107/12. Rushed once for no yards at Cincinnati, 9/25/16. Special teams FR— 2015 (1), Total (1). Miscellaneous tackles— 2015 (1), Total (1).

		NO	RWC	OOD'S	POS	STS	EASC	ON REC	OF	SD			
				REC	EIVING					SCORI	NG		
Year Club	G	S	No.	Yds.	Avg.	LG	TD	TD	TDr	TDp	TDrt	2pt	Pts.
2015 Denver	3	1	3	26	8.7	13	0	0	0	Ò	0	0	0
CAREER TOTALS	3	1	3	26	8.7	13	0	0	0	0	0	0	0

ADDITIONAL STATISTICS: Punt returns — 2015 (4 for 82 yds., 20.5 avg., 61 LG), TOTAL (4 for 82 yds., 20.5 avg., 61 LG).

NORWOOD'S SINGLE-GAME HIGHS

(Postseason in parentheses)

Receptions — 9 at N.Y. Giants, 10/7/12 (2 vs. New England, 1/24/16). Receiving yards — 81 at N.Y. Giants, 10/7/12 (16 vs. New England, 1/24/16). Longest reception — 51 vs. Jacksonville, 11/20/11 (13 vs. New England, 1/24/16). Receiving touchdowns — 1 at Cincinnati, 11/27/11 (none). Punt return long — 15 vs. Carolina, 9/8/16 (61* vs. Carolina, 2/7/16). *Super Bowl Record

JORDAN NORWOOD'S 2016 GAME-BY-GAME

2016 DE	NVER (3-0)			REC	EIVIN	IG		SCOR	ING
Date	Opponent	P/S	No.	Yds.	Avg.	LG	TD	2pt.	Pts.
Sep 8	vs. Carolina*	S	0	0	_	_	0	0	0
Sep 18	vs. Indianapolis*	S	3	24	8.0	9	0	0	0
Sep 25	at Cincinnati*	Р	0	0	_	_	0	0	0
Preseaso	n Totals	3/2	3	24	8.0	9	0	0	0



RUSSELL OKUNG

and the second second

OFFENSIVE TACKLE

6-5 • 310 • 7th Yr. • Oklahoma State

BORN: Oct. 7, 1988, in Richmond, Texas

HIGH SCHOOL: George Bush High School, Fort Bend, Texas

Acquired: Unrestricted Free Agent, 2016

NFL Year: 7th • Year with Broncos: 1st

NFL GAMES PLAYED/STARTED: 75/75 • POSTSEASON GP/GS: 12/12

OKUNG AT A GLANCE:

• A seventh-year offensive tackle who started all 75 regular-season games played and 12 postseason contests—all at left tackle—in his first seven NFL seasons with Seattle (2010-15) and Denver (2016).

73's **TROPHY CASE Pro Bowls (1)**2012

- Allowed the second-fewest sacks (20.0) among NFL offensive linemen with at least 70 starts at left tackle since entering the league in 2010.
- Contributed to a Seahawks offense that ranked second in the league in rushing (135.2 ypg.) from 2010-15.
- Opened 12 postseason contests at left tackle, which ties for first among NFL offensive linemen since 2010.
- Appeared in 13 games and both postseason contests for Seattle in 2015, helping the Seahawks to their fifth postseason appearance in six seasons.
- Named to the 2012 Pro Bowl after starting 15 games and helping running back Marshawn Lynch achieve 1,590 yards rushing and 11 touchdowns.
- Started 47-of-52 games (39 at LT; 8 at RT) at Oklahoma State University, earning unanimous All-American and first-team All-Big 12 honors as a junior and senior in addition to being named an Outland Trophy Finalist and the Big 12 Offensive Lineman of the Year as senior in 2009.
- Joined the Broncos as an unrestricted free agent on March 17, 2016.
- Selected by Seattle in the first round (6th overall) of the 2010 NFL Draft.

CAREER TRANSACTIONS: Signed by Seattle as a draft choice 8/6/10; Signed by Denver as an unrestricted free agent 3/17/16.



2016: Okung started and made his Broncos debut at left tackle vs. Car. (9/8)... Started vs. Ind. (9/18) and at Cin. (9/25) at left tackle.

2015: Okung started all 13 regular-season games played and both postseason contests for Seattle as the club made the postseason for the fourth consecutive season... Helped the Seahawks rank third in the league in rushing (141.8 ypg.)—the fourth consecutive season the team boasted a top-4 rushing attack—and fourth in league in total offense (378.6 ypg.) and scoring (26.4 ppg.).

2014: Okung opened all 14 regular-season games played and three postseason contests for Seattle... Contributed to Seattle winning 12-plus games for the second consecutive season and fourth time in team history in addition to reaching the club's second Super Bowl trip in as many seasons... Helped Seattle lead the NFL with 172.6 rushing yards per game on a franchise-record 2,762 yards as RB Marshawn Lynch (81.6 ypg./13 TDs) and QB Russell Wilson (53.1 ypg./6 TDs) both finished as two of the top-20 rushers and rushing-scorers in the league... Paved the way for Seattle's franchise-best 350 rushing yards vs. NYG (11/9)... Started at left tackle in Seattle' NFC Divisional Playoff Game vs. Car. (1/10), NFC Championship Game vs. G.B. (1/18) and Super Bowl XLIX vs. N.E. (2/1).

2013: Okung started all eight regular-season games played and three postseason contests... Missed eight

OKUNG ONE OF LEAGUE'S BEST LTs SINCE 2010

FEWEST SACKS ALLOWED AT LT, MIN. 70 STARTS (STATS, LLC.)

	Player	Team	No.
1.	Russell Okung	Sea.	20.0
2.	Joe Thomas	Cle.	21.5
	Andrew Whitworth	Cin.	21.5
4.	Jared Veldheer	Oak./Ari.	23.0
5	Jason Peters	Phi	24 0

games with a toe injury... Opened the first two games of the season before being placed on injured reserve/ designated to return... Came back to play beginning in Week 11... Helped Lynch to 14 total touchdowns (12 rush, 2 rec.) as Seattle ranked fourth in the NFL in rushing (136.8 ypg)... Started in Seattle's NFC Divisional Playoff Game vs. N.O. (1/11), NFC Championship Game vs. S.F. (1/19) and Super Bowl XLVIII vs. Den. (2/2).

2012: Okung was voted a Pro Bowl starter for the first time in his career after opening 15 regular-season games and both postseason contests... Paved the way for Lynch's 1,590 yards and 11 rushing touchdowns... Helped the Seahawks' rushing attack rank third in the league (161.2 ypg.)... Was credited with 2.0 sacks allowed (.133/G), which was the lowest sack rate of his career, according to STATS, LLC.... Started at left tackle in Seattle's NFC Wild Card Playoff Game at Was. (1/6) and NFC Divisional Playoff Game at Atl. (1/13).

2011: Okung opened the first 12 games of the season before being placed on injured reserve with a torn pectoral muscle... Helped Lynch set a club record by scoring at least one touchdown in 11 consecutive games...

2010: Selected by Seattle in the first round (6th overall) in the 2010 NFL Draft, Okung started all 10 regular-season games played and two postseason contests... Made his NFL debut in Week 4 at Stl. (10/3)... Started the last seven games of the regular season after missing six games with an ankle injury... Opened at left tackle in Seattle's NFC Wild Card Playoff Game vs. N.O. (1/8) and NFC Divisional Playoff Game at Chi. (1/16).

COLLEGE: Okung appeared in 52 games (47 starts) at Oklahoma State University, where he left school as one of the most decorated offensive linemen in Big 12 history... Opened 47 consecutive games (39 at LT; 8 at RT) to close out his collegiate career... Named an Outland Trophy Finalist and Big 12 Offensive Linemen of the Year in addition to being the only offensive lineman named a semi-finalist for the Lombardi Award following his senior season in 2009... Earned first-team All-America and first-team All-Big 12 honors as a junior and senior... Registered 317 knock-downs with 48 touchdown-resulting blocks during his three-plus years as a starter.

<u>PERSONAL</u>: Okung attended George Bush High School in Fort Bend, Texas, where he was named a first-team All-Greater Houston and first-team all-district selection... Named to the *Dallas Morning News'* Top 100 squad as a senior... Russell Okung was born Oct. 7, 1988, in Richmond, Texas.

	ОК	UNG	'S REGULAR SEASON RECORD
Year Club	G	S	
2010 Seattle	10	10	
2011 Seattle	12	12	
2012 Seattle	15	15	
2013 Seattle	8	8	
2014 Seattle	14	14	
2015 Seattle	13	13	
2016 Denver	3	3	
CAREER TOTALS	75	75	
		OKU	NG'S POSTSEASON RECORD

Year Club G S 2010 Seattle 2 2 2020 Seattle 2 2

 Year
 Club
 G
 S

 2010
 Seattle
 2
 2

 2012
 Seattle
 2
 2

 2013
 Seattle
 3
 3

 2014
 Seattle
 3
 3

 2015
 Seattle
 2
 2

 CAREER TOTALS
 12
 12



MATT PARADIS

CENTER

6-3 • 300 • 2ND YR. • BOISE STATE
BORN: Oct. 12, 1989, in Council, Idaho
HIGH SCHOOL: Council (Idaho) High School
ACQUIRED: Draft #6 (207th overall), 2014
NFL YEAR: 2nd • YEAR WITH BRONCOS: 2nd

NFL GAMES PLAYED/STARTED: 19/19 • POSTSEASON GP/GS: 3/3



- A second-year center who started all 19 regular-season games and three postseason contests played with Denver (2015-16).
- Participated in every offensive snap in 2015 after spending the entire 2014 season competing on the Broncos' practice squad.
- Played 35 career games (27 starts) at Boise State University after working his way up from a walk-on defensive lineman and a participant in 8-man high school football.
- Started his final 26 games at center for Boise State, earning All-Mountain West Conference accolades after his junior (first team) and senior (second team) campaigns.
- Selected by the Broncos in the sixth round (207th overall) of the 2014 NFL Draft.

CAREER TRANSACTIONS: Signed by Denver as a draft choice 6/2/14; Waived by Denver 8/30/14; Signed by Denver (practice squad) 8/31/14.



2015: Paradis started at center vs. Car. (9/8), vs. Ind. (9/18) and at Cin. (9/25).

2015: Paradis played every offensive snap—the only Broncos player in 2015 to accomplish the feat—while starting all 16 regular season games and three postseason contests... Allowed just one sack and was called for only two penalties on the year... Made his NFL debut vs. Bal. (9/13).

2014; Selected by Denver in the sixth round (207th overall) of the 2014 NFL Draft, Paradis spent his rookie season competing on Denver's practice squad.

COLLEGE: Paradis was named a second-team All-Mountain West Conference selection after starting all 13 games at center for Boise State University and helping the offense rank ninth nationally red zone efficiency (.906), 16th in scoring (38.8 ppg) and 24th in total yards (470.8 per game)... Selected as Boise State's Outstanding Offensive Lineman and was named a game captain in four contests as senior... Opened all 13 games at center in 2012 and earned first-team all-conference recognition while contributing to a unit that ranked sixth in the nation in sacks allowed (0.77 per game)... Switched from defensive line to offensive line before the start of his sophomore season... Redshirted as a true freshman and was named the team's Defensive Scout Player of the Year after walking on to the squad.

PERSONAL: Paradis was named the 1A Idaho High School Player of the Year in 2008 while playing 8-man football for Council (Idaho) High School... Received first-team all-state recognition on both offense and defense as a junior in 2007... Majored in business economics at Boise State... Named to the National Football Foundation's Hampshire Honor Society in 2013 and was a member of the Academic All-Mountain West Team... Last name is pronounced PARE-ud-diss... Matt Paradis was born on Oct. 12. 1989.

PARADIS' REGULAR SEASON RECORD

Year Club G PRACTICE SQUAD 2014 Denver 2015 Denver 16 16 2016 Denver 3 3 CAREER TOTALS 19 19

ADDITIONAL STATISTICS: Miscellaneous tackles — 2015 (1), TOTAL (1).

PARADIS' POSTSEASON RECORD

 Year
 Club
 G
 S

 2015
 Denver
 3
 3

 CAREER TOTALS
 3
 3



WILL PARKS

CAEETY

6-1 • 194 • ARIZONA

Born: July 29, 1994, in Philadelphia

HIGH SCHOOL: Germantown High School, Philadelphia

Acquired: Draft #6 (219th overall), 2016

NFL Year: 1st • Year with Broncos: 1st

NFL GAMES PLAYED/STARTED: 3/0



PARKS AT A GLANCE:

- A rookie safety who started 31-of-53 games played for the University of Arizona, totaling 197 tackles (130 solo), one sack (7 yds.), four interceptions (102 yds.) and 24 passes defensed.
- Attended Germantown High School in Philadelphia, where he was named a first-team All-Southeastern Pennsylvania selection as a cornerback his senior year.
- Selected by the Broncos in the sixth round (219th overall) of the 2016 NFL Draft.



2016: Selected by Denver in the sixth round (219th overall) of the 2016 NFL Draft, Parks made his NFL debut vs. Car. (9/8)... Notched one solo tackle vs. Ind. (9/18)... Intercepted his first career pass in addition to posting two solo tackles and one pass defensed at Cin. (9/25).

<u>COLLEGE:</u> Parks started 31-of-53 games played for the University of Arizona, totaling 197 tackles (130 solo), one sack (7 yds.), four interceptions (102 yds.) and 24 passes defensed... Opened all 13 games as a senior for the Wildcats and was named one of the teams' four captains... Tallied a team-best 76 tackles (53 solo), seven passes defensed and two forced fumbles... Earned honorable mention All-Pacific-12 Conference honors... Started all 14 contests at the 'spur' position as a junior, totaling 81 tackles (52 solo), one sack (7 yds.), two interceptions (14 yds.), 10 passes defensed and one fumble recovery.

HIGH SCHOOL: Parks played cornerback, receiver, running back and kick returner for Germantown High School in Philadelphia... Named to the All-Southeastern Pennsylvania first team as a senior after making 27 tackles and four interceptions (119 yards)... Played in the Chesapeake Bowl... Scored 13 touchdowns between his junior and senior year on offense... Also lettered in basketball and track and field.

PERSONAL: Parks majored in sports and society at Arizona... Will Parks was born on July 29, 1994, in Philadelphia.

		PA	RKS	' R	EGU	LAR S	SEAS	ON	RE	COF	RD			
Year Club	G	S	UT	Α	TT	S-Yds.	I-Yds.	PD	FF	FR	TD-Int.	TD-FR	S	Pts.
2016 Denver	3	0	3	0	3	0-0	1-0	1	0	0	0	0	0	0
CAREER TOTALS	3	0	3	0	3	0-0	1-0	1	0	0	0	0	0	0

WILL PARKS' 2016 GAME-BY-GAME

2016 D	ENVER (3-0)		T/	CKLE	ES						
Date	Opponent	P/S	UT	Α	TT	S-Yds.	I-Yds.	PD	FF	FR	
Sep 8	vs. Carolina*	Р	0	0	0	0-0	0-0	0	0	0	
Sep 18	vs. Indianapolis*	Р	1	0	1	0-0	0-0	0	0	0	
Sep 25	at Cincinnati*	Р	2	0	2	0-0	1-0	1	0	0	
Season '	Totals	3/0	3	0	3	0-0	1-0	1	0	0	



JOHN PHILLIPS

TIGHT END

6-5 • 251 • 8th Yr. • Virginia

BORN: June 11, 1987, in Low Moor, Va.

HIGH SCHOOL: Bath County High School, Hot Springs, Va.

Acquired: Unrestricted Free Agent (San Diego), 2016

NFL YEAR: 8th • YEAR WITH BRONCOS: 1st

NFL GAMES PLAYED/STARTED: 98/33 • POSTSEASON GP/GS: 2/1

PHILLIPS AT A GLANCE:

- An eighth-year tight end who played 93 regular-season games (33 starts) and two playoff contests (1 start) during his first seven NFL seasons with Dallas (2009-12), San Diego (2013-15) and Denver (2016).
- Totaled 47 catches for 327 yards (7.1 avg.) with five touchdowns in addition to totaling 35 special-teams tackles while appearing in 15 games or more in six NFL seasons.
- Caught 15 passes for 100 yards (6.7 avg.) with two touchdowns in 47 games (12 starts) in three seasons with San Diego.
- Started 5-of-16 games for San Diego in 2015, posting 10 catches for 69 yards (6.9 avg.) with one touchdown in addition to making five special-teams stops.
- Appeared in 48 games (20 starts) in his first four NFL seasons with Dallas, tallying 30 catches for 218 yards (7.3 avg.) with two touchdowns.
- Recorded 10 or more special-teams tackles in two separate seasons (2011—Dal.; 2014—S.D.).
- Spent the entire 2010 season on injured reserve with a knee injury.
- Played 49 games (32 starts) for the University of Virginia, finishing his collegiate career with 71 catches for 680 yards (9.6 avg.) with five touchdowns.
- Joined the Broncos as an unrestricted free agent on July 28, 2016.
- Selected by Dallas in the sixth round (208th overall) of the 2009 NFL Draft.

CAREER TRANSACTIONS: Signed by Dallas as a draft choice 7/29/09; Signed by San Diego 3/13/13; Released by San Diego 9/5/15; Signed by San Diego 9/10/15; Signed by Denver 7/28/16.



- 2016: Phillips made his Broncos debut vs. Car. (9/8)... Saw action on offense and special teams vs. Ind. (9/18)... Caught two passes for nine yards, including a 1-yard score at Cin. (9/25).
- 2015: Phillips started 5-of-16 games for San Diego, posting 10 catches for 69 yards (6.9 avg.) with one touchdown in addition to making five special-teams stops... Matched his career-high with four catches for 35 yards (8.8 avg.) at Min. (9/27).
- **2014**: Phillips appeared in 16 games (1 start) for San Diego and recorded a career-best tying 10 special-teams stops... Caught a one-yard touchdown pass—his lone catch of the season—vs. K.C. (10/19)... Tallied three special-teams tackles vs. Den. (12/14).
- **2013**: Phillips played 15 games (6 starts) in his first season with San Diego, finishing with four catches for 30 yards (7.5 avg.) and four special-teams tackles... Suffered a season-ending knee injury and placed on injured reserve on 12/22.
- **2012**: Phillips started a career-best 9 games and saw action in all 16 contests in his final season with Dallas... Caught eight passes for 55 yards (6.9 avg.) with one touchdown in addition to posting four special-teams stops.
- **2011:** Phillips opened 7-of-16 games for Dallas, notching career-bests in receptions (15) and yards (101)... Added a career-best tying 10 special-teams tackles... Forced a fumble on special teams at N.E. (10/16)... Tallied a career-best three special-teams tackles at Was. (12/20)... Hauled in a 12-yard touchdown reception vs. NYG (12/11).
- 2010: Phillips injured his knee in training camp and spent the entire season on injured reserve.
- 2009: Selected by Dallas in the sixth round (208th overall) of the 2009 NFL Draft, Phillips played 16 games (4 starts) and caught seven passes for 62 yards (8.9 avg.)... Appeared in Dallas' two postseason contests, catching a one-yard touchdown... Made his NFL debut at T.B. (9/13)... Started his first game at Phi. (11/8)... Caught a one-yard touchdown in Dallas' NFC Wild Card Game vs. Phi. (1/9).

by Denver in the seventh round (204th overall) of the 2011 NFL Draft, Green played 15 regular-season g **COLLEGE**: Phillips appeared in 49 games (32 starts) for the University of Virginia, finishing with 71 catches for

8

680 yards (9.6 avg.) with five touchdowns... Named to the All-Atlantic Coast Conference first team as a senior after catching 49 passes for 395 yards (7.9 avg.) with two touchdowns... Caught 17 passes for 193 yards (11.4 avg.) with two touchdowns as a junior.

<u>PERSONAL:</u> Phillips attended Bath County High School in Hot Springs, Va., where he was a two-time first-team all-state member and the *Roanoke Times* Defensive Player of the Year as a senior... Finished his prep career with 87 receptions for 1,513 yards and 16 touchdowns in addition to posting 324 tackles and 42 sacks at defensive end... Named all-district in basketball and baseball... Phillips was born on June 11, 1987, in Lowmoor. Va.

PHILLIPS' REGULAR SEASON RECORD													
				REC	CEIVING					SCOR	ING		
Year Club	G	S	No.	Yds.	Avg.	LG	TD	TD	TDr	TDp	TDrt	2pt	Pts.
2009 Dallas	16	4	7	62	8.9	23	0	0	0	Ö	0	0	0
2010 Dallas					IN.	JURED	RESERVE						
2011 Dallas	16	7	15	101	6.7	12t	1	1	0	1	0	0	6
2012 Dallas	16	9	8	55	6.9	19	1	1	0	1	0	0	6
2013 San Diego	15	6	4	30	7.5	13	0	0	0	0	0	0	0
2014 San Diego	16	1	1	1	1.0	1t	1	1	0	1	0	0	6
2015 San Diego	16	5	10	69	6.9	15	1	1	0	1	0	0	6
2016 Denver	3	1	2	9	4.5	8	1	1	0	1	0	0	6
CAREER TOTALS	98	33	47	327	7.0	23	5	5	0	5	0	0	30

ADDITIONAL STATISTICS: Special-teams tackles — 2009 (2), 2011 (10), 2012 (4), 2013 (4), 2014 (10), 2015 (5), TOTAL (35). Special-teams FF — 2011 (1), TOTAL (1). Special-teams FR — 2012 (1), TOTAL (1).

		Pł	HLL	IPS'	POST	SEA	102A	REC	ORD)			
			SCOR	ING									
Year Club	G	S	No.	Yds.	Avg.	LG	TD	TD	TDr	TDp	TDrt	2pt	Pts.
2009 Dallas	2	1	1	1.0	1	1t	1	1	0	ì	0	.0	6
CAREER TOTALS	2	1	1	1.0	1	1t	1	1	0	1	0	0	6

PHILLIPS' SINGLE-GAME HIGHS

(Postseason in parentheses)

Receptions — 4, twice, last at Arizona, 12/4/11 (1 vs. Philadelphia, 1/9/10). Receiving yards — 40 at New Orleans, 12/19/09 (1 vs. Philadelphia, 1/9/10). Longest reception — 23 at New Orleans, 12/19/09 (1t vs. Philadelphia, 1/9/10). Receiving touchdowns — 1, five times, last at Cincinnati, 9/25/16 (1 vs. Philadelphia, 1/9/10). Special Teams Tackles — 3, twice, last vs. Denver, 12/14/14 (none).

JOHN PHILLIPS' 2016 GAME-BY-GAME

2016 DE	ENVER (2-0)			REC	EIVIN	IG		SCOR	ING
Date	Opponent	P/S	No.	Yds.	Avg.	LG	TD	2pt.	Pts.
Sep 8	vs. Carolina*	Р	0	0	_	_	0	0	0
Sep 18	vs. Indianapolis*	Р	0	0	_	_	0	0	0
Sep 25				9	4.5	8	1	0	6
Preseaso	Preseason Totals 3,		2	9	4.5	8	1	0	6



SHANE RAY

OUTSIDE LINEBACKER

6-3 • 245 • 2ND YR. • MISSOURI

BORN: May 18, 1993, in Shawnee Mission, Kan.

HIGH SCHOOL: Bishop Miege High School, Roeland Park, Kan.

Acquired: Draft #1 (23rd overall), 2015

NFL Year: 2nd • Year with Broncos: 2nd

NFL GAMES PLAYED/STARTED: 17/1 • POSTSEASON GP/GS: 3/0

RAY AT A GLANCE:

- A second-year outside linebacker who appeared in 17 regular-season games (1 start) and three postseason contests, totaling 29 tackles (19 solo), seven sacks (40 yds.) and one fumble returned for a touchdown (15 yds.).
- Started 14-of-40 games played at the University of Missouri in three seasons, totaling 120 tackles (82 solo) and 19 sacks (131 yds.).
- Received unanimous Southeastern Conference Defensive Player of the Year honors following his junior season in 2014 after leading the league in sacks (14.5) and tackles for loss (22.5) in addition to recording 65 tackles (47 solo) and three forced fumbles.
- Ranked third nationally in both sacks (14.5) and tackles for a loss (22.5) as a 2014 consensus first-team All-American.
- Selected by the Broncos in the first round (23rd overall) of the 2015 NFL Draft.

CAREER TRANSACTIONS: Signed by Denver as a draft choice 6/1/15.



2015: Ray tallied two tackles (1 solo) vs. Car. (9/8)... Registered one tackle and recovered a fourth-quarter fumble and returned it 15 yards for his first career touchdown vs. Ind. (9/18)... Posted three sacks (12 yds.) in addition to making six tackles (3 solo) in his first NFL start at Cin. (9/25)... Became the first player since 2002 (John Henderson, Jac.) to have three sacks in hist first career start.

2015: Selected by the Broncos in the first round (23rd overall) of the 2015 NFL Draft, Ray posted 20 tackles (15 solo) and four sacks (28 yds.) in 14 regular-season games during his rookie campaign... Saw action in all three of Denver's postseason contests, making two solo tackles and forcing one fumble... Made his NFL debut vs. Bal. (9/13)... Recorded his first career sack (8 yds.) vs. Min. (10/4)... Played at Cle. (10/18) before leaving with a knee injury and was inactive the next two games... Made his postseason debut in Denver's AFC Divisional Playoff Game vs. Pit. (1/17)... Posted a pair of solo tackles and forced one fumble in Denver's Super Bowl 50 victory vs. Car. (2/7).

College: Ray started 14-of-40 games played in three seasons at the University of Missouri, totaling 120 tackles (82 solo) and 19 sacks (131 yds.)... Started all 14 games as a senior and was named the 2014 Southeastern Conference Defensive Player of the Year after leading the conference in sacks (14.5-94) and tackles for loss (22.5-122) while adding 65 tackles (47 solo) and three forced fumbles... Earned consensus first-team All-American honors after ranking third in the nation in sacks (14.5) and tackles for loss (22.5)... Selected as finalist for the Hendricks Award (nation's top defensive end) and as a semifinalist for the Lombardi (top linemen) and Bednarik (top defensive player) awards after breaking Missouri's single-season sack record... Chosen as the SEC Defensive Player of the Week on four occasions... Appeared in all 14 games as a redshirt sophomore, registering 39 tackles (27 solo), 4.5 sacks (37 yds.) and one fumble recovery... Contributed to the team's 11-1 regular season and first-ever SEC East title.

PERSONAL: Ray played defensive end at Bishop Miege High School in Roeland Park, Kan., earning first-team all-state honors as a senior and leading his team to a state title as a junior... Compiled 231 tackles, 48 tackles for loss, 25.5 sacks and seven forced fumbles in his junior and senior campaigns... Majored in agriculture at Missouri... His father, Wendell, played football at Missouri and was selected by Minnesota in the fifth round of the 1981 NFL Draft... Shane Ray was born on May 18, 1993, in Shawnee Mission, Kan.

	RAY'S REGULAR SEASON RECORD														
Year Club	G	S	UT	Α	TT	S-Yds.	I-Yds.	PD	FF	FR	TD-Int.	TD-FR	S	Pts.	
2015 Denver	14	0	15	5	20	4-28	0-0	- 1	0	0	0	0	0	0	
2016 Denver	3	1	4	5	9	3-12	0-0	0	0	1	0	1	0	6	
CAREER TOTALS	17	- 1	19	10	29	7-40	0-0	- 1	0	- 1	0	- 1	0	6	



			RA'	Y'S	POS	TSEA	SON	REC	OF	RD				
Year Club	G	S	UT	Α	TT	S-Yds.	I-Yds.	PD	FF	FR	TD-Int.	TD-FR	S	Pts.
2015 Denver	3	0	2	0	2	0-0	0-0	0	1	0	0	0	0	0
CAREER TOTALS	3	0	2	0	2	0-0	0-0	0	1	0	0	0	0	0

RAY'S SINGLE-GAME HIGHS

(Postseason in parentheses)

Tackles — 6 at Cincinnati, 9/25/16 (2 vs. Carolina, 2/7/16). Sacks — 3 at Cincinnati, 9/25/16 (none). Sack yards — 12 at Cincinnati, 9/25/16 (none). Forced fumbles — none (1 vs. Carolina, 2/7/16). Fumble recoveries — 1 vs. Indianapolis, 9/18/16 (none). Fumble return yards — 15t vs. Indianapolis, 9/18/16 (none).

SHANE RAY'S 2016 GAME-BY-GAME

2016 D	ENVER (3-0)		TΔ	CKLE	S						
Date	Opponent	P/S	UT	Α	TT	S-Yds.	I-Yds.	PD	FF	FR	
Sep 8	vs. Carolina*	Р	1	1	2	0-0	0-0	0	0	0	
Sep 18	vs. Indianapolis*	Р	0	1	1	0-0	0-0	0	0	1	
Sep 25	at Cincinnati*	S	3	3	6	3-12	0-0	0	0	0	
Season	eason Totals		4	5	9	3-12	0-0	0	0	1	



BRADLEY ROBY

CORNERBACK

5-11 • 194 • 3rd Yr. • Ohio State

BORN: May 1, 1992, in Fort Worth, Texas

Нідн School: Peachtree Ridge High School, Suwanee, Ga.

Acquired: Draft #1 (31st overall), 2014

NFL Year: 3rd • Year with Broncos: 3rd

NFL GAMES PLAYED/STARTED: 35/6 • POSTSEASON GP/GS: 4/0

ROBY AT A GLANCE:

- A third-year cornerback who played all 35 regular-season games (6 starts) and four postseason contests in his first three NFL seasons with the Broncos.
- Totaled 111 tackles (103 solo), three interceptions, one sack (3 yds.), 23 passes defensed, three forced fumbles and three fumble recoveries in his career.
- Recorded 40 tackles (34 solo), 10 passes defensed, one interception, one forced fumble and one fumble recovery returned for a touchdown for Denver in 2015.
- Tied for the second-most passes defensed (13) and tackles (64) among rookie cornerbacks in 2014.
- Started all 37 games played during his career at Ohio State University, totaling eight interceptions and 44 passes defensed.
- Contributed five touchdowns during his collegiate career, including two interception returns, two blocked punt returns and one fumble return.
- Selected by the Broncos in the first round (31st overall) of the 2014 NFL Draft.

CAREER TRANSACTIONS: Signed by Denver as a draft choice 6/10/14.



2016: Roby registered five solo tackles vs. Car. (9/8)... Saw action on defense vs. Ind. (9/18)... Notched two solo stops at Cin. (9/25).

2015: Roby notched 40 tackles (34 solo), one interception (19 yds.), 10 passes defensed, one forced fumble and one fumble returned for a touchdown in 16 regular-season games... Totaled five solo tackles, three passes defensed and one forced fumble in three postseason contests... Returned a fumble 21 yards for a touchdown with 0:27 remaining in the fourth quarter for the game-winning score at K.C. (9/17)... Intercepted Lions QB Matthew Stafford (19 yds.) at Det. (9/27)... Recorded five solo tackles, one pass defensed and one forced fumble vs. Min. (10/4)... Totaled three solo tackles and forced a fumble that led to Denver's game-winning drive in Denver's AFC Divisional Playoff Game vs. Pit. (1/17)... Intercepted Patriots QB Tom Brady on a two-point conversion attempt with 0:13 seconds left in the game to seal Denver's victory in the AFC Championship Game vs. N.E. (1/24)... Posted two solo tackles and three passes defensed in Denver's Super Bowl 50 victory vs. Car. (2/7).

2014: Selected in the first round (31st overall) of the 2014 NFL Draft, Roby played 16 regular-season games (2 starts) and totaled 64 tackles (62 solo), one sack (3 yds.), two interceptions, 13 passes defensed, two forced fumbles and two fumble recoveries... Tied for the second-most passes defensed (13) and tackles (64) among rookie cornerbacks in 2014... Made his Broncos debut in the season opener vs. Ind. (9/7) and finished with seven solo tackles, three passes defensed and a fumble recovery... Recorded his first career sack (3 yds.) at NYJ (10/12)... Picked off quarterback Tom Brady at N.E. (11/2) for his first career interception... Tallied four solo tackles and one pass defensed in his first career start vs. Mia. (11/23)... Totaled a career-high nine solo tackles and one forced fumble vs. Buf. (12/7)... Picked off quarterback Andrew Luck in the second quarter of Denver's AFC Divisional Playoff Game vs. Ind. (1/11), joining safety Quinton Carter (2011) as the only rookies in team history with a postseason pick.

COLLEGE: Roby started all 37 games played during his career at Ohio State University, totaling eight interceptions (two returned for touchdowns) and 44 passes defensed... Returned two blocked punts for touchdowns and one recovered fumble for a touchdown as a Buckeye... Named a first-team All-Big Ten Conference

	ROBY MAKES IMMEDIATE IMPACT AS A ROOKIE														
моз	MOST PASSES DEFENSED BY A ROOKIE, NFL, 2014 MOST TACKLES BY A ROOKIE CB, NFL, 2014														
	Player	GP	GS	PD		Player	GP	GS	TT						
1.	E.J. Gaines, Stl.	15	15	15	1	 E.J. Gaines, Stl. 	15	15	70						
2.	Bradley Roby, Den.	16	2	13		2. Bradley Roby, Den.			64						
	Bashaud Breeland, Was.	16	15	13	3	Bashaud Breeland, W.	as. 16	15	58						
4.	Kyle Fuller, Chi.	16	14	10	4	4. Kyler Fuller, Chi.	16	14	50						
	Travis Carrie, Oak.	13	4	8		Travis Carrie, Oak.	13	4	37						

selection for his 2013 campaign in which he totaled 69 tackles (54 solo), three interceptions (120 yds.) and 16 passes defensed... Opened all 12 games in 2012 for the undefeated Buckeyes and was named a second-team All-America selection in addition to a first-team all-conference pick... Led the nation and tied a school record with 19 passes defensed while being tabbed as a Jim Thorpe Award semifinalist... Finished his 2012 season as the only player in the country to score touchdowns three different ways (INT, FR, BP)... Started all 13 games as a redshirt freshman in 2011 and earned the Buckeyes' First Year Defensive Player Award after tying for the team lead with three interceptions (57 yds.).

PERSONAL: Roby played cornerback, wide receiver and kick returner at Peachtree Ridge High School in Suwanee, Ga., where he was a four-time scholar athlete... Received All-Gwinnett County accolades following his senior year in 2009 after leading his team to the state quarterfinals... Majored in communications at Ohio State... The son of Betty and James, Bradley Roby was born on May 1, 1992, in Fort Worth, Texas.

		R	OBY'S	5 R	EGU	LAR S	SEAS	ON	RE	COF	RD			
Year Club 2014 Denver 2015 Denver 2016 Denver CAREER TOTALS	G 16 16 3 35	\$ 2 4 0 6	UT 62 34 7 103	A 2 6 0 8	TT 64 40 7 111	S-Yds . 1-3 0-0 0-0 1-3	I-Yds. 2-0 1-19 0-0 3-19	PD 13 10 0 23	FF 2 1 0 3	FR 2 1 0 3	TD-Int. 0 0 0 0 0	TD-FR 0 1 0 1	\$ 0 0 0 0	Pts. 0 0 0 0
			ROE	3Y'S	PO	STSE	ASON	RE	CO	RD				
Year Club 2014 Denver 2015 Denver CAREER TOTALS	G 1 3 4	S 0 0 0	UT 2 5 7	A 0 0 0	TT 2 5 7	S-Yds. 0-0 0-0 0-0	I-Yds. 1-2 0-0 1-2	PD 1 3 3	FF 0 1 1	FR 0 0 0	TD-Int . 0 0 0	TD-FR 0 0 0	S 0 0 0	Pts. 0 0 0

(Postseason in parentheses)

Tackles — 9 vs. Buffalo, 12/7/14 (3 vs. Pittsburgh, 1/17/16). Interceptions — 1, three times, last at Detroit, 9/27/15 (1 vs. Indianapolis, 1/11/15). Interception return yards — 19 at Detroit, 9/27/15 (2 vs. Indianapolis, 1/11/15). Passes defensed — 3 vs. Indianapolis, 9/7/14 (3 vs. Carolina, 2/7/16). Sacks — 1 at N.Y. Jets, 10/12/14 (none). Sack yards — 3 at N.Y. Jets, 10/12/14 (none). Forced fumbles — 1, 3x, last vs. Minnesota, 10/4/15 (1 vs. Pittsburgh, 1/17/16). Fumble recoveries — 1, three times, last at Kansas City, 9/17/15 (none). Fumble return yards — 21t at Kansas City, 9/17/15 (none).

BRADLEY ROBY'S 2016 GAME-BY-GAME

				•						
2016 D	ENVER (3-0)		T₽	CKLE	ES					
Date	Opponent	P/S	UT	Α	TT	S-Yds.	I-Yds.	PD	FF	FR
Sep 8	vs. Carolina*	P	5	0	5	0-0	0-0	0	0	0
Sep 18	vs. Indianapolis*	Р	0	0	0	0-0	0-0	0	0	0
Sep 25	at Cincinnati*	Р	2	0	2	0-0	0-0	0	0	0
Season	Totals	3/0	7	0	7	0-0	0-0			



TY SAMBRAILO

OFFENSIVE LINEMAN

6-5 • 315 • 2ND YR. • COLORADO STATE

BORN: March 10, 1992, in Watsonville, Calif.

HIGH SCHOOL: St. Francis Catholic High School, Watsonville, Calif.

Acquired: Draft #2 (59th overall), 2015

NFL Year: 2nd • Year with Broncos: 2nd

NFL GAMES PLAYED/STARTED: 4/4

SAMBRAILO AT A GLANCE:

- A second-year offensive lineman who has starter four games with Denver (2015-16) at both offensive tackle positions.
- Opened the first three regular-season games in 2015 at left tackle before being placed on injured reserve with a shoulder injury.
- Started 42-of-48 games during his career at Colorado State University, seeing time at all five positions along the offensive line in four seasons with the Rams.
- Voted first-team All-Mountain West Conference as a senior for CSU in 2014 after grading out to 90 percent or above in each contest while adding more than 60 knockdown blocks at left tackle.
- Selected by the Broncos in the second round (59th overall) of the 2015 NFL Draft.

CAREER TRANSACTIONS: Signed by Denver as a draft choice 5/5/15.



2016: Sambrailo was inactive vs. Car. (9/8) and vs. Ind. (9/18)... Started at right tackle at Cin. (9/25).

2015: Selected by the Broncos in the second round (59th overall) of the 2015 NFL Draft, Sambrailo opened the first there games of the season at left tackle before being placed on injured reserve with a shoulder injury... Made his NFL debut at left tackle vs. Bal. (9/13)... Injured his shoulder at Det. (9/27) and was inactive for four weeks before being placed on injured reserve on Nov. 3.

COLLEGE: Sambrailo started 42-of-48 games during his career at Colorado State University, seeing time at all five positions along the offensive line in four seasons with the Rams... Voted first-team All-Mountain West Conference as a senior after starting all 11 games played at left tackle... Graded out to 90 percent or above in every game while adding more than 60 knockdown blocks... Helped lead the Rams to their best record (10-3) since 2000 while blocking for a 4,000-yard passer (Garrett Grayson - 4,006) and a 1,200-yard rusher (Dee Hart - 1,275)... Started all 14 games at left tackle en route to earning second-team All-Mountain West honors as a junior.

PERSONAL: Sambrailo, who majored in business administration at Colorado State, is an avid skier who earned USSA titles in the slalom, giant slalom and super-G events for his age group... Named the Santa Cruz Coast Athletic League Offensive and Defensive Lineman of the Year following his senior campaign at St. Francis Catholic High School in Watsonville, Calif.... Played offensive tackle, defensive line, tight end and kicker for his high school team... Lettered in soccer, basketball and baseball in addition to handling kicking duties for the football team his junior season... His grandfather, Bill Sambrailo, played football at Santa Clara... Last name is pronounced sam-BRI-low... Tyler Sambrailo was born on March 10, 1992, in Watsonville, Calif.

SAMBRAILO'S REGULAR SEASON RECORD

Year	Club	G	S
2015	Denver	3	3
2016	Denver	1	- 1
CARE	ER TOTALS	4	4



EMMANUEL SANDERS

WIDE RECEIVER

5-11 • 180 • 7th Yr. • Southern Methodist

BORN: March 17, 1987, in Bellville, Texas HIGH SCHOOL: Bellville (Texas) High School

Acquired: Unrestricted Free Agent (Pittsburgh), 2014

NFL YEAR: 7th . YEAR WITH BRONCOS: 3rd

NFL Games Played/Started: 90/52 • Postseason GP/GS: 8/4



 A seventh-year wide receiver who saw action in 90 regular-season games (52 starts) and eight postseason contests (4 starts) during his first seven NFL seasons with Pittsburgh (2010-13) and Denver (2014-16), total-

10's TROPHY CASE

ing 355 receptions for 4,774 yards (13.4 avg.) with 28 touchdowns during that span.

- Recorded consecutive 1,000-yard seasons during his first two years with Denver (2014-15). totaling 11 100-yard receiving games, 15 touchdowns and 26 catches of 25-plus yards.
- Finished second on the Broncos with 76 receptions for 1,135 yards (14.9 avg.) and six touchdowns in the 2015 regular season in addition to ranking second among all NFL players with 230 yards on 16 catches in the postseason.
- Earned his first career Pro Bowl selection following his initial season with the Broncos in 2014 after ranking fifth in the NFL in receptions (101) and receiving yards (1,404)—figures that ranked fifth and fourth, respectively, in league history among players with a new team.
- Combined with teammate Demaryius Thomas (111-1.619) to record the most receiving yards (3.023) and tie for the most receptions (212) by an offensive tandem in the NFL in 2014—marking the second time a pair of Broncos teammates posted 100-plus receptions in the same season.
- Owns 1,070 career kickoff return yards on 44 attempts (24.3 avg.) and is one of just four NFL players since he entered the league in 2010 to post at least 3,000 yards receiving and 1,000 vards on kickoff returns.
- Named AFC Special Teams Player of the Week during his rookie season in 2010 after posting two kickoff returns of 35-plus yards, including a 37-yarder that set up the Steelers' game-winning field goal at Miami (10/24/10).
- Finished his collegiate career at Southern Methodist University as the school's all-time leader in career receptions (235), receiving yards (3,791), receiving touchdowns (34) and 100-yard receiving games (16).
- Joined the Broncos as an unrestricted free agent (Pittsburgh) on March 16, 2014.
- Selected by Pittsburgh in the third round (82nd overall) of the 2010 NFL Draft.

CAREER TRANSACTIONS: Signed by Pittsburgh as a draft choice 6/14/10: Signed by Denver as an unrestricted free agent 3/16/14.

2016: Sanders posted five catches for 49 yards (9.8 avg.) vs. Car. (9/8)... Tallied three catches for 39 yards (13.0 avg.) vs. Ind. (9/18)... Recorded his 12th career 100-yard game, finishing with nine catches for 117 yards (13.0 avg.) with two touchdowns at Cin. (9/25).

2015: Sanders recorded his second consecutive 1,000-yard season, finishing with 76 receptions for 1,135 yards (14.9 avg.) with six touchdowns in addition to returning 17 punts for 103 yards (6.1 avg.)... Posted 16 catches for 230 yards (14.4 avg.) in Denver's three postseason contests... Recorded his first 100-yard game (9-111) of the season at Oak. (10/11)... Scored on a career-long 75-yard reception and finished with four catches for 109 yards (27.3) at Cle. (10/18)... Caught six passes for 90 yards (15.0 avg.) with a 64-yard touchdown

SANDERS AMONG NFL RECEIVING LEADERS IN 2014 **MOST RECEIVING YARDS, NFL, 2014 MOST RECEPTIONS, NFL, 2014 Player** Team No. Player Team No. Pit. Antonio Brown Pit. 129 1. Antonio Brown 1,698 Den. 1.619 Demaryius Thomas Den Demaryius Thomas 2 111 2 3 Julio Jones Atl 104 3 Julio Jones Atl. 1 593 4 Matt Forte Chi. 102 Jordy Nelson G.B. 1,519 **Emmanuel Sanders** Den. 101 **Emmanuel Sanders** Den. 1.404



SANDERS A KEY ADDITION IN 2014

MOST RI	EC. YDS. WITH A NEW T	EAM, NF	L HISTORY	ı	МО	ST REC. WITH A NEW TEA	M, NFL I	HISTORY
	Player	Year	No.			Player	Year	No.
1.	Brandon Marshall, Chi.	2012	1,508		1.	Brandon Marshall, Chi.	2012	118
2.	Randy Moss, N.E.	2007	1,493		2.	Randy Moss, N.E.	2007	112
3.	Santana Moss, Was.	2005	1,483		3.	Terance Mathis, Atl.	1994	111
4.	Emmanuel Sanders, Den.	2014	1,404		4.	Eric Metcalf, Atl.	1995	104
5.	Henry Ellard, Was.	1994	1,397		5.	Emmanuel Sanders, Den.	2014	101

reception at Ind. (11/8), making him the ninth Bronco with multiple 60-plus yard scores in a season... Set a career-high with 181 receiving yards (10-181) at Pit. (12/20), with his 205 yards from scrimmage (181 rec., 24 rush) representing the 25th time in team history a Broncos player topped 200 yards of offense... Caught five passes for 85 yards (17.0 avg.) in Denver's AFC Divisional Playoff Game vs. Pit. (1/17)... Posted five catches for a team-high 62 yards (12.4 avg.) in Denver's AFC Championship Game vs. N.E. (1/24)... Posted a game-high six catches for 83 yards (13.8 avg.) in Denver's Super Bowl 50 victory vs. Car. (2/7).

- 2014: Sanders started all 16 games and earned his first career Pro Bowl selection after setting career-highs in receptions (101), receiving yards (1,404) and touchdowns (9)... Recorded 16 catches of 25-plus yards, the second-best mark in the NFL in 2014... Ranked fourth and fifth, respectively, in NFL history for receiving yardage and reception totals for players in their first year with a new team... Combined with Demaryius Thomas (111) to become just the second 100-catch duo in franchise history (Rod Smith/Ed McCaffrey, 2000)... Registered seven 100-yard receiving games... Notched his first career 100-yard game vs. K.C. (9/14)... Had 11 receptions for 149 yards at Sea. (9/21) with eight of those receptions converting for first downs... Hauled in his first touchdown as a Bronco vs. S.F. (10/19)...Totaled nine receptions for 120 yards (13.3 avg.) and a career-high three touchdowns, which tied a team record, vs. S.D. (10/23)... Posted his fifth 100-yard receiving game of the season (10 rec. for a career-high 151 yds.) at N.E. (11/2) to become just the third Bronco (WR Rod Smith, 2000; WR Brandon Lloyd, 2010) to record at least five 100-yard receiving games through the team's first eight contests... Recorded his second career multi-touchdown game (5-67, 2 TDs) and his second such performance in three games at Oak. (11/9)... Notched his sixth 100-yard receiving game (5-102) before leaving the game with a concussion sustained in the third quarter at Stl. (11/16)... Made his first career postseason start in the AFC Divisional Playoff Game vs. Ind. (1/11) and finished with seven catches for 46 yards (6.6 avg.).
- 2013: Sanders played all 16 games for the second consecutive season and started 10 contests while finishing with 67 receptions, 740 receiving yards and six touchdowns... Totaled four catches of 40-plus yards, including a career-long 55-yard touchdown reception at NYJ (10/13)... Returned 10 kickoffs for 268 yards (26.8 avg.)... Made seven catches in the Steelers' regular-season opener vs. Ten. (9/8) to surpass 100 career receptions... Ran for a two-point conversion at Oak. (10/27)... Caught a touchdown in three consecutive contests (Games 11-13).
- **2012**: Sanders appeared in all 16 regular-season games for the Steelers and registered 44 receptions for 626 yards (14.2 avg.) with one touchdown... Converted first downs on 15-of-18 third-down catches... Added nine punt returns for 93 yards (10.3 avg.) on special teams.
- 2011: Sanders saw action in 11 regular-season games and totaled 22 catches for 288 yards (13.1 avg.) with two touchdowns... Missed five games with knee and foot injuries... Led the Steelers with six receptions for 81 yards (13.5 avg.) in Pittsburgh's AFC Wild Card Game at Den. (1/8).
- 2010: Selected by Pittsburgh in the third round (82nd overall) of the 2010 NFL Draft, Sanders played in 13 regular-season games (1 start) for the Steelers and finished his rookie season with 28 receptions for 376 yards (13.4 avg.) with two touchdowns... Served as the club's primary kickoff returner and totaled 628 yards on 25 returns (25.1 avg.)... Appeared in all three postseason contests for the Steelers and contributed seven catches for 91 yards (13.0 avg.)... Caught his first career touchdown pass vs. N.E. (11/14)... Started his first career game in Pittsburgh's regular-season finale at Cle. (1/2)... Contributed two catches for 17 yards (8.5 avg.) in Super Bowl XLV vs. G.B. (2/6) before leaving the game with a foot injury.
- **COLLEGE:** Sanders finished his collegiate career as Southern Methodist University's all-time career leader in receptions (235), receiving yards (3,791), receiving touchdowns (34) and 100-yard receiving games (16) as he topped the 600-yard mark in all four seasons on campus... Named first-team All-Conference USA following his senior year when he set single-season school records with 98 catches for 1,339 yards (13.7 avg.) to go along with seven touchdowns.

PERSONAL: Sanders was an all-district running back, wide receiver and safety at Bellville (Texas) High School, where he was named Team MVP and Tri-County Offensive Player of the Year following his senior campaign... Emmanuel Sanders was born on March 17, 1987.

SANDERS' REGULAR SEASON RECORD

					RE	RECEIVING				ICKOF	F RETI	JRNS	;		PUNT	RETU	IRNS		
Year	Club	G	S	No.	Yds.	Avg.	LG	TD	No.	Yds.	Avg.	LG	TD	No.	FC	Yds.	Avg.	LG	TD
2010	Pittsburgh	13	1	28	376	13.4	35	2	25	628	25.1	48	0	4	- 1	60	15.0	38	0
2011	Pittsburgh	11	0	22	288	13.1	32	2	5	93	18.6	25	0	3	0	22	7.3	10	0
2012	Pittsburgh	16	7	44	626	14.2	37	- 1	1	27	27.0	27	0	9	9	93	10.3	63	0
2013	Pittsburgh	16	10	67	740	11.0	55t	6	10	268	26.8	46	0	0	0	0	0.0	_	0
2014	Denver	16	16	101	1,404	13.9	48	9	3	54	18.0	22	0	1	- 1	11	11.0	11	0
2015	Denver	15	15	76	1,135	14.9	75t	6	1	13	13.0	13	0	17	20	103	6.1	14	0
2016	Denver	3	3	17	205	12.1	41t	2	0	0	_	_	0	0	0	0	_	_	0
CARE	R TOTALS	90	52	355	4,774	13.4	75t	28	45	1,083	24.1	48	0	34	31	289	8.5	63	0
BRON	COS TOTALS	34	34	194	2,744	14.1	75t	17	4	67	16.8	35	0	18	21	114	6.3	14	0

ADDITIONAL STATISTICS: Special-teams tackles — 2010 (12), 2011 (2), TOTAL (14). Miscellaneous Tackles — 2014 (1), 2015 (2), 2016 (1), TOTAL (4), Special-teams fumbles — 2010 (1 FF), 2011 (1 FR), TOTAL (1 FF, 1 FR). Rushing — 2012 (1 for 4 yds.), 2013 (1 for 25 yds.), 2014 (8 for 44 yds.), 2015 (3 for 29 yds.), TOTAL (13 for 102 yds., 7.8 avg., 25 LG). Completed a 15-yard pass vs. Seattle (9/18/11). Sacked for a loss of seven yards on a pass attempt vs. Washington (10/28/12). Ran for a two-point conversion at Oakland (10/27/13).

SANDERS' POSTSEASON RECORD

				RE	CEIVII	NG		K	CKOF	F RETU	JRNS	3		PUNT	RETU	IRNS		
Year Club	G	S	No.	Yds.	Avg.	LG	TD	No.	Yds.	Avg.	LG	TD	No.	FC	Yds.	Avg.	LG	TD
2010 Pittsbur	gh 3	0	7	91	13.0	12	0	0	0	0.0	_	0	0	0	0	0.0	_	0
2011 Pittsbur	gh 1	0	6	81	13.5	18	0	0	0	0.0	_	0	0	0	0	0.0	_	0
2014 Denver	1	1	7	46	6.6	17	0	0	0	0.0	_	0	0	0	0	0.0	_	0
2015 Denver	3	3	16	230	14.4	34	0	0	0	0.0	_	0	0	0	0	0.0	_	0
CAREER TOTAL	.S 8	4	36	448	12.4	34	0	0	0	0.0	_	0	0	0	0	0.0	_	0

ADDITIONAL STATISTICS: Special-teams tackles — 2010 (5), TOTAL (5). Miscellaneous Tackles—2015 (1), TOTAL (1).

SANDERS' SINGLE-GAME HIGHS

(Postseason in parentheses)

Receptions — 11 at Seattle, 9/21/14 (7 vs. Indianapolis, 1/11/15). **Receiving yards** — 181 at Pittsburgh, 12/20/15 (85 vs. Pittsburgh, 1/17/16). **Longest reception** — 75t at Cleveland, 10/18/15 (34 vs. Pittsburgh, 1/17/16). **Receiving touchdowns** — 3 vs. San Diego, 10/23/14 (none). **Kick returns** — 6 vs. New England, 11/14/10 (none). **Kick return yards** — 156 vs. New England, 11/14/10 (none). **Longest kick return** — 48 at Miami, 10/24/10 (none). **Punt returns** — 3, four times, last vs. Baltimore, 9/13/15 (none). **Punt return yards** — 76 at N.Y. Giants, 11/4/12 (none). **Longest punt return** — 63 at N.Y. Giants, 11/4/12 (none).

SANDERS' 100 YARD RECEIVING GAMES (12)

*denotes win (Sanders' teams are 8-4 when he records 100 or more yards receiving in a game.)

Date	Opponent	No.	Yds.	Avg.	LG	TD
9/14/14	vs. Kansas City*	8	108	13.5	48	0
9/21/14	at Seattle	11	149	13.5	42	0
10/5/14	vs. Arizona*	7	101	14.4	30	0
10/23/14	vs. San Diego*	9	120	13.3	38	3
11/2/14	at New England	10	151	15.1	28	0
11/16/14	at St. Louis	5	102	20.4	42t	1
11/23/14	vs. Miami*	9	125	13.9	35	0
10/11/15	at Oakland*	9	111	12.3	45	0
10/18/15	at Cleveland*	4	109	27.3	75t	1
11/29/15	vs. New England*	6	113	18.8	39	0
12/20/15	at Pittsburgh	10	181	18.1	61t	1
9/25/16	at Cincinnati*	9	117	13.0	41t	2

EMMANUEL SANDERS' 2016 GAME-BY-GAME

2016 DI	ENVER (3-0)			REC	EIVIN	1G		SCOR	ING
Date	Opponent	P/S	No.	Yds.	Avg.	LG	TD	2pt.	Pts.
Sep 8	vs. Carolina*	S	5	49	9.8	15	0	0	0
Sep 18	vs. Indianapolis*	S	3	39	13.0	19	0	0	0
Sep 25	at Cincinnati*	S	9	117	13.0	41t	2	0	12
Season T	otals	3/3	17	205	12.1	41t	2	0	12



MICHAEL SCHOFIELD

OFFENSIVE LINEMAN

6-6 • 301 • 3rd Yr. • Michigan

BORN: Nov. 15, 1990, in Orland Park, III.

HIGH SCHOOL: Carl Sandburgh High School, Orland Park, III.

Acquired: Draft #3 (95th overall), 2014

NFL Year: 3rd • Year with Broncos: 3rd

NFL GAMES PLAYED/STARTED: 16/16 • POSTSEASON GP/GS: 3/3

SCHOFIELD AT A GLANCE:

- A third-year offensive lineman who started all 16 regular-season games played and three postseason contests for the Broncos (2014-16) after spending his entire rookie season in 2014 on Denver's active roster.
- Appeared in all 52 possible games during his career at the University of Michigan, making 26 starts at right tackle and opening another 10 contests at left guard.
- Received second-team All-Big Ten Conference recognition from the NFL Draft Report in 2013
 after starting all 13 games for Michigan and helping the team rank second in the league with
 just 17 sacks allowed on the season.
- Selected by the Broncos in the third round (95th overall) of the 2014 NFL Draft.

CAREER TRANSACTIONS: Signed by Denver as a draft choice 6/3/14.



2016: Schofield started at right guard vs. Car. (9/8)... Started at right guard before moving outside to right tackle in the first quarter vs. Ind. (9/18)... Started at right guard (54 snaps) and played left tackle (13 snaps) at Cin. (9/25).

2015: Schofield started all 13 regular-season games played and all three postseason contests at right tackle... Made his NFL debut and first start at right tackle vs. Min. (10/4).

2014: Selected by the Broncos in the third round (95th overall) of the 2014 NFL Draft, Schofield spent his entire rookie year on Denver's active roster but did not see any game action.

COLLEGE: Schofield appeared in all 52 possible games during his career at the University of Michigan, making 26 starts at right tackle and opening another 10 contests at left guard... Delivered 31 touchdown-resulting blocks for the Wolverines' rushing attack during his three seasons (2011-13) as a starter... Named second-team All-Big Ten Conference from *NFL Draft Report* after starting all 13 games at right tackle as senior and helping the Wolverines rank second in the Big Ten Conference with just 17 sacks allowed on the season... Posted 67 knockdowns and 10 touchdown-resulting blocks during his senior campaign... Started all 13 games at right tackle for the Wolverines his junior year and tallied 84 knockdowns to go along with 11 touchdown-resulting blocks... Opened 10-of-13 games at left guard his sophomore year for the Sugar Bowlchampion Wolverines... Blocked for a rushing offense that ranked second in the Big Ten (13th in the nation) with 221.9 yards per game and featured a pair of 1,000-yard rushers (Dennard Robinson and Fitzgerald Toussaint)... Appeared in all 13 games for Michigan as a redshirt freshman.

<u>PERSONAL:</u> Schofield attended Carl Sandburgh High School in Orland Park, Ill., where he was a three-year starter at offensive tackle... Allowed zero sacks as a senior team captain and was named the offense's most valuable player while also pacing the defense with 83 tackles... Majored in physical education at Michigan... Earned the Wolverines' Athletic Achievement Award during his redshirt season in 2009... Last name is pronounced SKO-field... Michael Ross Schofield III was born on Nov. 15, 1990, in Orland Park, Ill.

SCHOFIELD'S REGULAR SEASON RECORD

Year	Club	G	S
2014	Denver	0	0
2015	Denver	13	13
2016	Denver	3	3
CARE	ER TOTALS	16	16

SCHOFIELD'S POSTSEASON RECORD

 Year
 Club
 G
 S

 2015
 Denver
 3
 3

 CAREER TOTALS
 3
 3



TREVOR SIEMIAN

QUARTERBACK

6-3 • 215 • 2ND YR. • NORTHWESTERN

BORN: Dec. 26, 1991, in Windermere, Fla.

Нідн School: Olympia High School, Windermere, Fla.

Acquired: Draft #7a (250th overall), 2015

NFL Year: 2nd • Year with Broncos: 2nd

NFL GAMES PLAYED/STARTED: 4/3



SIEMIAN AT A GLANCE:

- A second-year quarterback who spent his rookie season in 2015 with Denver on the active roster and appeared in one regular-season game.
- Played 44 games (14 starts) in his career at Northwestern University, completing 550-of-934 passes (58.9%) for 5,931 yards with 27 touchdowns and 24 interceptions in addition to rushing for six touchdowns.
- Finished his career ranked fourth all-time at NU in career passing yardage (5,931), fourth in completions (550), sixth in total offense (5,908 yds.) despite only starting 14 games.
- Selected by the Broncos in the seventh round (250th overall) of the 2015 NFL Draft.
 CAREER TRANSACTIONS: Signed by Denver as a draft choice 5/15/15.



2016: Siemian posted a win in his first NFL start vs. Car. (9/8), finishing the regular-season opener 18-of-26 passing (69.2 pct.) with one touchdown and two interceptions (69.1 rtg.) in addition to rushing five times for 20 yards (4.0 avg.)... Completed 22-of-33 passes (66.7 pct.) for 266 yards with one interception vs. Ind. (9/18)... Became the first player in NFL history with 300 passing yards, four passing touchdowns and zero interceptions in his first career road start at Cin. (9/25)... Finished the game 23-of-35 for 312 yards (65.7 pct.) with four touchdowns (132.1 rtg.).

2015: Selected by the Broncos in the seventh round (250th overall) of the 2015 NFL Draft, Siemian was active for six games regular season games and played in one contest... Took one snap in his NFL debut at Pit. (12/20)... Inactive for Denver's three playoff contests.

COLLEGE: Siemian played 44 games (14 starts) during his career at Northwestern University, completing 550-of-934 passes (58.9 pct.) for 5,931 yards with 27 touchdowns and 24 interceptions in addition to rushing for six scores... Started all 11 games played his redshirt senior season, recording 228 completions on 392 attempts for 2,214 yards with seven touchdown and 11 interceptions in addition to five rushing touchdowns before missing the remainder of the season with a torn ACL... Saw action in all 12 games as a junior, completing 178-of-298 passes for 2,149 yards with 11 touchdowns and nine interceptions.

PERSONAL: Siemian threw for an Orange County-record 6,144 career yards and 53 touchdowns in three seasons at Olympia High School in Winderemer, Fla., and was named the *Orlando Sentinel's* 2009 Central Florida Offensive Player of the Year... Selected a first-team All-Central Florida pick in 2009 and a second-team choice in 2008 as well as first-team all-metro in 2009... Also lettered in baseball... Majored in communication studies at Northwestern... Last name is pronounced sim-EE-in... Trevor Siemian was born on Dec. 26, 1991, in Windermere, Fla.

SIEMIAN'S REGULAR SEASON RECORD

						PASSII	NG							
Year Club	G	S	Att.	Comp.	Pct.	Yds.	Yds./Att.	TD	%	Int.	%	LG	Sack/Yds.	Rtg.
2015 Denver	1	0	0	0	_	0	_	0	_	0	_	_	0/0	_
2016 Denver	3	3	94	63	67.0	756	8.0	5	8.0	3	3.2	55t	5/28	95.9
CAREER TOTALS	3	3	94	63	67.0	756	8.0	5	8.0	3	3.2	55t	5/28	95.9

SIEMIAN'S SINGLE-GAME HIGHS

(Postseason in parentheses)

Pass attempts — 35 at Cincinnati, 9/25/16. Pass completions — 23 at Cincinnati, 9/25/16. Passing yards — 312 at Cincinnati, 9/25/16 Completion percentage (min. 10 att.) — 69.2% vs. Carolina, 9/8/16. Touchdown passes — 4 at Cincinnati, 9/25/16. Longest pass completion — 55t at Cincinnati, 9/25/16.



TREVOR SIEMIAN'S 2016 GAME-BY-GAME

2016 DENVER	(3-0)		P	ASSI	N	i				RUSHING						
Opponent	P/S	Att.	Comp.	Yds.	Pct.	TD	INT	LG	S/Yds.	Rtg.	Att.	Yds.	Avg.	LG	TD	
vs. Car. (9/8)*	S	26	18	178	69.2	1	2	25t	2/19	69.1	5	20	4.0	11	0	
vs. Ind. (9/18)*	S	33	22	266	66.7	0	1	44	1/0	78.6	1	7	7.0	7	0	
at Cin. (9/25)*	S	35	23	312	65.7	4	0	55t	2/9	132.1	3	5	1.7	5	0	
Season Totals	3/3	94	63	756	67.0	5	3	55t	5/28	95.9	9	32	3.01	11	0	



JUSTIN SIMMONS

SAFETY

6-2 • 202 • Boston College

BORN: Nov. 19, 1993, in Manassas, Va.

HIGH SCHOOL: Martin County High School, Stuart, Fla.

Acquired: Draft #3 (98th overall), 2016
NFL Year: 1st • Year with Broncos: 1st

NFL GAMES PLAYED/STARTED: 2/0



SIMMONS AT A GLANCE:

- A rookie safety who opened 32-of-50 games at Boston College, racking up 229 tackles (165 solo), eight interceptions (50 yds.), 22 passes defensed, four forced fumbles, four fumble recoveries and one sack (15 yds.).
- Attended Martin County High School in Stuart, Fla., earning All-Area Defensive Player of the Year honors in addition to being named second-team All-Florida.
- Selected by the Broncos in the third round (98th overall) of the 2016 NFL Draft.



2016: Selected by the Broncos in the third round (98th overall) of the 2016 NFL Draft, Simmons posted one solo tackle in his NFL debut vs. Car. (9/8)... Notched four solo tackles vs. Ind. (9/18)... Was inactive at Cin. (9/25).

COLLEGE: Simmons opened 32-of-50 games at Boston College, racking up 229 tackles (165 solo), eight interceptions (50 yds.), 22 passes defensed, four forced fumbles, four fumble recoveries and one sack (15 yds.)... Started all 12 games at safety for the nation's top-ranked defense (254.3 ypg.) as a senior... Finished with 67 tackles (49 solo), five interceptions (28 yds.), seven passes defensed, two forced fumbles and three fumble recoveries, earning All-Atlantic Coast Conference second-team honors... Opened all 13 games in his junior campaign, starting the first seven contests at safety before moving to cornerback for the final six games... Led the team with 76 tackles (63 solo) and added two interceptions (20 yds.), seven passes defensed and one sack (15 yds.)... Saw action in all 13 games as a sophomore, recording 34 tackles (22 solo), three passes defensed and one fumble recovery... Appeared in all 12 games as a true-freshman, starting six contests at safety and one at cornerback.

<u>HIGH SCHOOL:</u> Simmons attended Martin County High School in Stuart, Fla., where he earned All-Area Defensive Player of the Year honors from *Scripps Treasure Coast Newspapers...* Named second-team all-state as a senior in addition to first-team all-area as a junior and senior... Played in the Palm Beach County-Treasure Coast Senior All-Star Game... Totaled 24 career interceptions and returned two for touchdowns in addition to seeing action at wide receiver and running back.

PERSONAL: Simmons majored in communications at Boston College and was presented with the Jay McGillis Memorial Scholarship... Justin Simmons was born on Nov. 19, 1993, in Manassas, Va.

	S	IMN	JON	S'S	RE	GULA	R SEA	450	NF	REC	ORD			
Year Club	G	S	UT	Α	TT	S-Yds.	I-Yds.	PD	FF	FR	TD-Int.	TD-FR	S	Pts.
2016 Denver	2	0	5	0	5	0-0	0-0	0	0	0	0	0	0	0
CAREER TOTALS	2	0	5	0	5	0-0	0-0	0	0	0	0	0	0	0

JUSTIN SIMMONS'S 2016 GAME-BY-GAME

2016 D	ENVER (3-0)		T₽	CKLE	ES						
Date	Opponent	P/S	UT	Α	TT	S-Yds.	I-Yds.	PD	FF	FR	
Sep 8	vs. Carolina*	P	1	0	1	0-0	0-0	0	0	0	
Sep 18	vs. Indianapolis*	Р	4	0	4	0-0	0-0	0	0	0	
Sep 25	at Cincinnati*			INA	CTIVE						
Season	Totals	2/0	5	0	5	0-0	0-0	0	0	0	



DONALD STEPHENSON

OFFENSIVE TACKLE

6-6 • 312 • 5TH YR. • OKLAHOMA

BORN: Sept. 30, 1988, in Kansas City, Mo.

HIGH SCHOOL: Blue Springs High School, Kansas City, Mo. Acquired: Unrestricted Free Agent (Kansas City), 2016

NFL YEAR: 5th • YEAR WITH BRONCOS: 1st

NFL GAMES PLAYED/STARTED: 62/23 • POSTSEASON GP/GS: 3/3

STEPHENSON AT A GLANCE:

- A fifth-year offensive tackle who started 23-of-62 regular-season games played and all three
 postseason contests during his first four NFL seasons with Kansas City (2012-15) and Denver
 (2016).
- Started 15 games at left tackle, eight games at right tackle and one game as a short-yardage tight end in his first four years in the league.
- Saw action in all 16 games (6 starts at LT, 1 start at RT) in 2015 in addition to opening both postseason contests for the Chiefs at right tackle.
- Appeared in 32 games (23 starts at LT) along the offensive line at the University of Oklahoma, earning All-Big 12 Conference honorable-mention honors as senior in 2011.
- Joined the Broncos as an unrestricted free agent on March 9, 2016.
- Selected by Kansas City in the third round (74th overall) of the 2012 NFL Draft.

CAREER TRANSACTIONS: Signed by Kansas City as a draft choice 5/17/12; Signed by Denver as an unrestricted free agent 3/9/16.



2016: Stephenson started at right tackle vs. Car. (9/8)... Opened the game at right tackle before leaving in the first quarter with a calf injury vs. Ind. (9/18)... Was inactive at Cin. (9/25).

2015: Stephenson appeared in all 16 regular-season games (7 starts) for the third time in his career and made two postseason starts... Opened the first six games of the season at left tackle before starting the season finale at right tackle... Helped the Chiefs rush for the sixth most yards per game (127.8) in the NFL... Allowed two or less sacks for the third consecutive season according to STATS, LLC... Started at right tackle in Kansas City's AFC Wild Card Playoff Game vs. Hou. (1/9) and AFC Divisional Playoff Game at N.E. (1/16).

2014: Stephenson appeared in 12 regular-season games for the Chiefs, allowing two sacks according to STATS, LLC... Helped the Chiefs rank 10th in the league in rushing yards per game (119.9) as RB Jamaal Charles posted his third consecutive 1,000-yard season... Made his season debut in Week 5 at S.F. (10/5).

2013: Stephenson started 7-of-16 games played and one postseason contest... Started three games at right tackle before shifting to left tackle for the final four games of the season... Contributed to Charles' 1,287-yard rushing total... Started at right tackle in the Chiefs' AFC Wild Card Playoff Game at Ind. (1/4).

2012: Selected by the Chiefs in the third round (74th overall) of the 2012 NFL Draft, Stephenson started seven games and saw action in every regular-season contest as a rookie... Made his NFL debut on special teams vs. Atl. (9/9)... Made his first career start as short-yardage tight end at S.D. (11/1)... Started at left tackle in five of the final six games of the season.

COLLEGE: Stephenson appeared in 32 games at the University of Oklahoma with all 23 of his starts coming at left tackle between his junior and senior seasons... Opened 13 contests at left tackle his senior campaign en route to earning All-Big 12 Conference honorable mention honors... Saw action in 14 games (10 starts) his junior season.

PERSONAL: Stephenson attended Blue Springs High School outside of Kansas City, Mo., where he was named all-league as a junior... Missed most of his senior season due to injury... Donald Stephenson was born on Sept. 30, 1988, in Kansas City, Mo.

STEPHENSON'S REGULAR SEASON RECORD

Year	Club	G	S
2012	Kansas City	16	7
2013	Kansas City	16	7
2014	Kansas City	12	0
2015	Kansas City	16	7
2016	Denver	2	2
CARE	R TOTALS	62	23

STEPHENSON'S POSTSEASON RECORD

Year	Club	G	S
2013	Kansas City	1	- 1
2015	Kansas City	2	2
CARF	FR TOTALS	3	3



DARIAN STEWART

SAFETY

5-11 • 214 • 7th Yr. • South Carolina

Born: Aug. 4, 1988, in Hunstville, Ala.

HIGH SCHOOL: Lee High School, Hunstville, Ala.

Acquired: Unrestricted Free Agent (Baltimore), 2015

NFL YEAR: 7th • YEAR WITH BRONCOS: 2nd

NFL GAMES PLAYED/STARTED: 87/49 • POSTSEASON GP/GS: 5/5

STEWART AT A GLANCE:

- A seventh-year safety who appeared in 87 career regular-season games (49 starts) with St. Louis (2010-13), Baltimore (2014) and Denver (2015-16) in addition to starting five postseason contests.
- Totaled 268 tackles (192 solo), three interceptions (27 yds.), 31 passes defensed, five forced fumbles, three fumble recoveries, 24 special-teams stops and one blocked punt during his first six NFL seasons.
- Started 13-of-15 games played for Denver in 2015, posting 59 tackles (46 solo), one interception, 10 passes defensed, one forced fumble and two fumble recoveries.
- Saw action in all 16 games (14 starts) for the first time in his career with Baltimore in 2014, finishing fourth on the Ravens with 53 tackles (37 solo) and adding four passes defensed, one forced fumble and one blocked punt.
- Competed in the first two postseason games of his career for Baltimore in 2014 and recorded three tackles, one interception, one fumble recovery and two passes defensed.
- Played in 50 games (36 starts) at the University of South Carolina, totaling 197 tackles, two interceptions, 22 passes defensed, four forced fumbles and four fumble recoveries.
- Joined the Broncos as an unrestricted free agent (Baltimore) on March, 12, 2015.
- Entered the NFL with St. Louis as a college free agent on April 26, 2010.

CAREER TRANSACTIONS: Signed by St. Louis as a college free agent 4/26/10; Signed by Baltimore as an unrestricted free agent 3/23/14: Signed by Denver as an unrestricted free agent 3/12/15.



2016: Stewart totaled five solo tackles vs. Car. (9/8)... Tallied one solo stop vs. Ind. (9/18)... Recorded six tackles (4 solo) at Cin. (9/25).

2015: Stewart started 13-of-15 regular-season games played in 2015, posting 59 tackles (46 solo), one interception, 10 passes defensed, one forced fumble and two fumble recoveries... Totaled 10 tackles (7 solo), one sack (8 yds.), one interception (8 yds.), one forced fumble and three passes defensed in three postseason starts... Intercepted Ravens QB Joe Flacco in the end zone with 0:28 seconds left in the fourth quarter to seal Denver's season-opening victory vs. Bal. (9/13)... Matched his career high with three passes defensed and added four solo tackles vs. N.E. (11/29)... Posted five tackles (4 solo) and one special-teams stop in Denver's AFC Divisional Playoff Game vs. Pit. (1/17)... Intercepted Patriots QB Tom Brady and added three tackles (1 solo) in Denver's AFC Championship Game vs. N.E. (1/24)... Recorded three solo tackles, one sack (8 yds.), two passes defensed and one forced fumble Denver's Super Bowl 50 victory vs. Car. (2/7).

2014: Stewart saw action in all 16 games (14 starts) for the first time in his career with Baltimore in 2014, producing 53 tackles (37 solo), four passes defensed, one forced fumble and one blocked punt... Started the first two playoff games of his career and tallied three tackles (3 solo), two passes defensed, one interception and one forced fumble... Made a season-high nine tackles in his Ravens debut vs. Cin. (9/7)... Blocked a punt that was returned 11 yards for a touchdown vs. Jac. (12/14)... Started and creorded one solo tackle, one interception, two passes defensed and one fumble recovery in Baltimore's AFC Wild Card Playoff Game at Pit. (1/3).

2013: Stewart appeared in 13 games (6 starts) for the Rams and collected 36 tackles (30 solo), five passes defensed, one forced fumble, one fumble recovery and three special-teams stops... Notched a season-best nine tackles (8 solo) and posted two passes defensed vs. N.O. (12/15)... Forced a fumble and returned it 19 yards vs. Jac. (10/6).

2012: Stewart played 12 games for St. Louis and registered six solo tackles, one pass defensed and six special-teams stops... Recorded three solo tackles each at Buf. (12/9) and vs. Ari. (10/4).

2011: Stewart appeared in 15 games (13 starts) for the Rams and recorded 91 tackles, three sacks (23 yds.), one interception, 10 passes defensed, two forced fumbles and seven special-teams stops... Led the Rams in passes defensed (10) and ranked third on the team in tackles (91)... Posted a career-high 12 tackles (7 solo) to go along with one sack (8 yds.) and one special-teams stop vs. Sea. (11/20)... Returned his first career interception 27 yards for a touchdown vs. N.O. (10/30).

2010: Stewart, who entered the NFL with St. Louis as a college free agent, played 13 games as a rookie and recorded 11 tackles (8 solo) to go along with one sack (8 yds.), one pass defensed and four special-teams stops.

COLLEGE: Stewart played 50 games (36 starts) for the University of South Carolina, compiling 197 tackles, two interceptions, 22 passes defensed, four forced fumbles and four fumble recoveries... Started all 13 games his senior season and was selected to play the East-West Shrine Game.

PERSONAL: Stewart played running back and free safety at Lee High School in Hunstville, Ala., where he was selected at the *Hunstville Times'* Super All-Metro Most Valuable Player as a senior... Excelled on the basketball court as a point guard, lettering four times and being named City MVP in 2004... Darian Stewart was born on Aug. 4, 1988, in Hunstville, Ala.

	STEWART'S REGULAR SEASON RECORD														
Year	Club	G	S	UT	Α	TT	S-Yds.	I-Yds.	PD	FF	FR	TD-Int.	TD-FR	S	Pts.
2010	St. Louis	13	0	8	3	11	1-8	0	2	0	0	0	0	0	0
2011	St. Louis	15	13	55	36	91	3-23	1-27	11	2	0	1	0	0	6
2012	St. Louis	12	0	6	0	6	0-0	0	0	0	0	0	0	0	0
2013	St. Louis	13	6	30	6	36	0-0	0	5	1	1	0	0	0	0
2014	Baltimore	16	14	37	16	53	0-0	1-0	3	- 1	0	0	0	0	0
2015	Denver	15	13	46	13	58	0-0	1-0	10	1	2	Ó	Ô	0	0
2016	Denver	3	3	10	2	12	0-0	0-0	Ó	0	0	0	Ó	0	0
CARE	R TOTALS	87	49	192	76	267	4-31	3-27	31	5	3	1	Ó	Ó	6

ADDITIONAL STATISTICS: Special-teams tackles — 2010 (4), 2011 (7), 2012 (6), 2013 (3), 2015 (4), TOTAL (24). Blocked a punt that was returned by Baltimore's Kamar Aiken for a TD vs. Jacksonville (12/14/14).

		SI	EW.	ARI	r's f	POSTS	EASC	DN F	REC	OF	RD.			
Year Club	G	S	UT	Α	TT	S-Yds.	I-Yds.	PD	FF	FR	TD-Int.	TD-FR	S	Pts.
2014 Baltimore	2	2	3	0	3	0-0	1-0	2	0	1	0	0	0	0
2015 Denver	3	3	8	3	11	1-8	1-8	3	1	0	0	0	0	0
CAREER TOTALS	5	5	11	3	14	1-8	2-8	3	1	- 1	0	0	0	0

ADDITIONAL STATISTICS: Special-teams tackles — 2015 (1), TOTAL (1).

STEWART'S SINGLE-GAME HIGHS

(Postseason in parentheses)

Tackles — 12 vs. Seattle, 11/20/11 (5 vs. Pittsburgh, 1/17/15). Interceptions — 1, three times, last vs. Baltimore, 9/13/15 (1, twice, last vs. New England, 1/16/16). Interception return yards — 27 vs. New Orleans, 10/30/11 (8 vs. New England, 1/24/16). Passes Defensed — 3, three times, last vs. New England, 11/29/15 (2, twice, last vs. Carolina, 2/7/16). Fumble recoveries — 1, four times, last vs. San Diego, 12/6/15 (1 at Pittsburgh, 1/3/15). Fumble return yards — 19 vs. Jacksonville, 10/6/13 (0 at Pittsburgh, 1/3/15).

DARIAN STEWART'S 2016 GAME-BY-GAME

2016 DENVER (3-0)		TACKLES								
Date	Opponent	P/S	UT	Α	TT	S-Yds.	I-Yds.	PD	FF	FR
Sep 8	vs. Carolina*	S	5	0	5	0-0	0-0	0	0	0
Sep 18	vs. Indianapolis*	S	1	0	1	0-0	0-0	0	0	0
Sep 25	at Cincinnati*	S	4	2	6	0-0	0-0	0	0	0
Season Totals		3/3	10	2	12	0-0	0-0	0	0	0



AQIB TALIB

CORNERBACK

6-1 • 205 • 9th Yr. • Kansas

Born: Feb. 13, 1986, in Cleveland

HIGH SCHOOL: Berkner High School, Richardson, Texas Acquired: Unrestricted Free Agent (New England), 2014

NFL YEAR: 9th • YEAR WITH BRONCOS: 3rd

NFL GAMES PLAYED/STARTED: 110/96 • POSTSEASON GP/GS: 8/8

TALIB AT A GLANCE:

 A ninth-year cornerback who appeared in 110 career regular-season games (96 starts) with Tampa Bay (2008-12), New England (2012-13) and Denver (2014-16) in addition to starting eight postseason contests.

 Totaled 386 tackles (303 solo), one sack (8 yds.), 31 interceptions (579 vds.), 103 passes defensed, three forces fumbles and three fumble recoveries during his first eight seasons in the NFL.

21's TROPHY CASE **Pro Bowls (3)** 2013-15 All-Pro (Second Team) (1) 2013

- Posted the most interceptions (31) in the NFL among cornerbacks since he entered the league and is one of just four players at his position to be selected to the Pro Bowl in each of the last three seasons.
- Ranks first in the NFL with nine interceptions returned for touchdowns since becoming a regular starter in 2009.
- Earned his third consecutive Pro Bowl nod in 2015, finishing the season with 45 tackles (39 solo), three interceptions (123 yds., 2 TDs) and 13 passes defensed.
- Selected to his second consecutive Pro Bowl in his first year with the Broncos in 2014 after ranking third in the NFL opponent quarterback rating (72.2) when targeted defensively, according to Pro Football Focus.
- Helped Denver's defense allow the fewest yards per attempt (6.02) in the NFL as one of three Pro Bowlers in the Bronco's secondary in 2014.
- Named to his first career Pro Bowl in 2013 in addition to being recognized as a second-team All-Pro selection by the Associated Press.
- Selected as the NFL Alumni Defensive Back of the Year following his 2010 season when he totaled a career-high six interceptions for Tampa Bay.
- Named Conference Defensive Player of the Week on two occasions: at Arizona (10/31/10) and at San Diego (12/14/14).
- Matched a Buccaneers franchise record with a career-best three interceptions at Washington (10/4/09).
- Started 32-of-34 games played at the University of Kansas and earned consensus first-team All-America honors and unanimous first-team All-Big 12 Conference recognition following his final season for the Jayhawks in 2007.
- Joined the Broncos as an unrestricted free agent (New England) on March 12, 2014.
- Selected by Tampa Bay in the first round (20th overall) of the 2008 NFL Draft.

CAREER TRANSACTIONS: Signed by Tampa Bay as a draft choice 7/25/08: Traded to New England 11/1/12: Signed by Denver as an unrestricted free agent 3/12/14.

TALIB FINDS THE END ZONE BRONCOS WITH MULTIPLE INTERCEPTIONS RETURNED FOR A TOUCHDOWN, SINGLE SEASON **Player** Year No. Nemiah Wilson 1967 222222 John Rowser 1976 Mike Harden 1986 Jimmy Spencer Deltha O'Neal 2002 Champ Bailey 2005 Chris Harris Jr. 2012 Aqib Talib 2 2014 Agib Talib 2015



TALIB RACKS UP THE INTERCEPTIONS

MOST INTERCEPTIONS BY A CB. NFL. (2008-PRES.)

	Player	No.
1.	Aqib Talib, T.B./N.E./Den.	31
2.	Asante Samuel, Phi./Atl.	29
3.	Tramon Williams, G.B.	28
4.	Brent Grimes, Atl./Mia.T.B.	26
	Richard Sherman, Sea	26

MOST INTERCEPTIONS FOR A TD. NFL. (2008-PRES.)

	Player	No.
1.	Aqib Talib, T.B./N.E./Den.	9
2.	Charles Tillman, Chi.	7
	Charles Woodson, G.B./Oak.	7
4.	Dominique Rodgers-Cromartie, Ari./Phi./Den./NYG	6



2016: Talib had one tackle and one pass defensed vs. Car. (9/8)... Recorded his ninth career interception returned for a touchdown (46 yds.)—his Broncos' franchise-record fifth—and added two solo tackles and two passes defensed vs. Ind. (9/18)... Notched five solo tackles and one pass defensed at Cin. (9/25).

2015: Talib became one of four cornerbacks to be selected to the last three Pro Bowls with his third career nod after posting 45 tackles (39 solo), three interceptions (123, yds., 2 TDs) and 14 passes defensed... Recorded 14 tackles (13 solo) and six passes defensed in Denver's three postseason contests... Intercepted Ravens QB Joe Flacco and returned it 51 yards for his seventh-career pick-six vs. Bal. (9/13)... Blocked an extra point at Det. (9/27)... Intercepted Browns QB Josh McCown at Cle. (10/18) and returned it 63 yards for a touchdown—tying him for the most interception returns for touchdown in a career (4) in Broncos history and giving him the most interceptions returned for touchdown since entering the league in 2008... Posted four solo tackles and two passes defensed in Denver's AFC Championship Game vs. Pit. (1/17)... Tallied five tackles (4 solo) and two passes defensed in Denver's Super Bowl 50 victory vs. Car. (2/7).

2014: Talib started 15 regular-season games and earned his second consecutive Pro Bowl selection after totaling 63 tackles (54 solo), four interceptions (62 yds.), 17 passes defensed, one sack (8 yds.) and one forced fumble... Returned two of his interceptions for touchdowns to become the eighth Bronco with multiple interception returns for touchdowns in franchise history (single season)... Secured the Broncos' win at NYJ (10/12) with a 22-yard interception return for a touchdown with 15 seconds remaining in the contest... Named AFC Defensive Player of the Week for his season-high eight tackles, one interception and three passes defensed in the team's win at S.D. (12/14), becoming the first NFL cornerback and fourth player in 2014 to reach those marks in a single game... Picked off quarterback Andy Dalton at Cin. (12/22) and returned the interception 33 yards for a touchdown on *Monday Night Football*... Recorded his first career sack (8 yds.) vs. Oak. (12/28).

2013: Talib started all 13 games played for the Patriots and earned his first career Pro Bowl selection in addition to being named second-team All-Pro by the Associated Press... Totaled 44 tackles (35 solo), four interceptions (12 yds.), 14 passes defensed, one forced fumble and one fumble recovery in the regular season... Added five tackles (3 solo) in two postseason starts... Combined to make four interceptions in Weeks 2-4 to represent the second three-game interception streak of his career... Matched his career high with three takeaways (2 INTs, 1 FF) vs. NYJ (9/12)... Tied a career high with four passes defensed at Atl. (9/29).

2012: Talib started 9-of-10 games played with Tampa Bay and New England, splitting time between the two clubs after a mid-season trade... Tallied 40 tackles (33 solo), two interceptions (59 yds.), 10 passes defensed and one fumble recovery on defense... Appeared in the season's first four games for the Buccaneers and recorded 21 tackles (20 solo), one interception and seven passes defensed... Blocked his first career punt in the season opener vs. Car. (9/9)... Traded to New England on Nov. 1 along with a 2013 seventh-round draft pick in exchange for a 2013 fourth-round selection... Opened 5-of-6 regular-season games for the Patriots and registered 19 tackles (13 solo), one interception (59 yds.), two passes defensed and one fumble recovery... Started both of New England's playoff games and contributed 10 tackles (9 solo) and one pass defensed... Intercepted Colts quarterback Andrew Luck and returned it 59 yards for a touchdown vs. Ind. (11/18) in his first game with the Patriots... Posted a career-best 10 tackles (9 solo) in New England's AFC Divisional Playoff Game vs. Hou. (1/13).

2011: Talib opened all 13 games played for Tampa Bay and totaled 42 tackles (41 solo), two interceptions (55 yds., 2 TDs), 11 passes defensed and one forced fumble... Scored on a 27-yard interception return and forced a fumble at Ten. (11/27)... Placed on injured reserve (hamstring) on Dec. 19.

2010: Talib started all 11 games he appeared in for the Buccaneers and made a career-high six interceptions (91 yds.) to go along with 50 tackles (47 solo) and 11 passes defensed... Named NFL Alumni Defensive Back of the Year, joining teammate Ronde Barber (2001) as the only players in franchise history to receive the honor... Recorded interceptions in his first three games of the season... Selected as NFC Defensive Player of the Week after posting two interceptions, including one returned 45 yards for a score, at Ari. (10/31)... Placed on injured reserve (hip) on Dec. 6.

TALIB A PRO BOWLER IN THREE STARIGHT YEARS

MOST PRO BOWL SELECTIONS BY AN NFL CORNERBACK SINCE 2013

Player	Team(s)	No.
Agib Talib	N.E./Dèn.	3
Patrick Peterson	Ari.	3
Richard Sherman	Sea.	3
Darelle Revis	N.E./NYJ	3

2009: Talib started 15 games for Tampa Bay and tallied a personal-best 69 tackles (62 solo), 15 passes defensed and one fumble recovery in addition to intercepting five passes.

2008: Selected by Tampa Bay in the first round (20th overall) of the 2008 NFL Draft, Talib appeared in 15 games (2 starts) as a rookie and contributed 27 tackles (19 solo), four interceptions (32 yds.) and nine passes defensed... Recorded his first career interception vs. Atl. (9/14).

<u>COLLEGE</u>: Talib opened 32-of-34 career games played at the University of Kansas and totaled 162 tackles, 13 interceptions, 43 passes defensed, two forced fumbles and two fumble recoveries for the Jayhawks... Declared for the NFL Draft following his junior season after being named a consensus first-team All-American and unanimous first-team All-Big 12 Conference selection... Named MVP of the 2008 Orange Bowl vs. Virginia Tech (1/3/08) after giving Kansas its first lead with a 60-yard interception returned for a touchdown.

PERSONAL: Talib attended Berkner High School in Richardson, Texas, where he was a first-team all-district and all-city defensive back... Agib Talib (pronounced UH-keeb TUH-leeb) was born on Feb. 13, 1986, in Cleveland.

			TA	LIB'	s R	EGU	JLAR	SEAS	ON	RE	CO	RD			
Year	Club	G	S	UT	Α	TT	S-Yds.	I-Yds.	PD	FF	FR	TD-Int.	TD-FR	S	Pts.
2008	Tampa Bay	15	2	19	8	27	0-0	4-32	9	0	0	0	0	0	0
2009	Tampa Bay	15	15	62	7	69	0-0	5-99	15	0	1	0	0	0	0
2010	Tampa Bay	11	11	47	3	50	0-0	6-91	11	0	0	1	0	0	6
2011	Tampa Bay	13	13	41	1	42	0-0	2-55	11	1	0	2	0	0	12
2012	T.B./N.E.	10	9	33	7	40	0-0	2-59	9	0	1	1	0	0	6
2013	New England	13	13	35	9	44	0-0	4-12	14	1	1	0	0	0	0
2014	Denver	15	15	54	9	63	1-8	4-62	16	1	0	2	0	0	12
2015	Denver	15	15	39	6	45	0-0	3-123	13	0	0	2	0	0	12
2016	Denver	3	3	7	1	8	0-0	1-46	4	0	0	1	0	0	6
CARE	ER TOTALS	110	96	307	53	388	1-8	31-579	103	3	3	9	0	0	54
BRON	COS TOTALS	33	33	100	18	116	1-8	8-231	33	1	0	5	0	0	30

ADDITIONAL STATISTICS: Blocked a punt vs. Carolina, 9/9/12. Blocked an extra point at Detroit, 9/27/15

	TALIB'S POSTSEASON RECORD														
Year	Club	G	S	UT	Α	TT	S-Yds.	I-Yds.	PD	FF	FR	TD-Int.	TD-FR	S	Pts.
2012	New England	2	2	9	1	10	0-0	0-0	1	0	0	0	0	0	0
2013	New England	2	2	3	2	5	0-0	0-0	0	0	0	0	0	0	0
2014	Denver	1	1	4	0	4	0-0	0-0	1	0	0	0	0	0	0
2015	Denver	3	3	13	1	14	0-0	0-0	6	0	Ó	Ó	0	0	0
CARE	R TOTALS	8	8	29	4	33	0-0	0-0	8	Ó	Ó	Ó	Ó	O	O

TALIB'S SINGLE-GAME HIGHS

(Postseason in parentheses)

Tackles — 9 vs. Carolina, 11/14/10 (10 vs. Houston, 1/13/13). Interceptions — 3 at Washington, 10/4/09 (none). Interception return yards — 63 at Cleveland, 10/18/15 (None). Passes Defensed — 4, twice, last at Atlanta, 9/29/13 (2, three times, last vs. Carolina, 2/7/16). Sacks — 1 vs. Oakland, 12/28/14 (None). Sack yards — 8 vs. Oakland, 12/28/14 (None).

TALIB'S INTERCEPTIONS BY QUARTERBACK

AQIB TALIB'S 2016 GAME-BY-GAME

2016 D	ENVER (2-0)		TA	CKLE	ES					
Date	Opponent	P/S	UT	Α	TT	S-Yds.	I-Yds.	PD	FF	FR
Sep 8	vs. Carolina*	S	0	1	1	0-0	0-0	1	0	0
Sep 18	vs. Indianapolis*	S	2	0	2	0-0	1-46	2	0	0
Sep 25	at Cincinnati*	S	5	0	5	0-0	0-0	1	0	0
Sasson T	Intale	3/3	7	- 1	g.	0-0	1-/6	1	n	n



JORDAN TAYLOR

WIDE RECEIVER

6-5 • 210 • 1st Yr. • Rice

BORN: Feb. 18, 1992, in Sherman, Texas HIGH SCHOOL: Dennison (Texas) High School

Acquired: College Free Agent, 2015
NFL Year: 1st • Year with Broncos: 1st





TAYLOR AT A GLANCE:

- A first-year wide receiver who spent the entire 2015 season competing on Denver's practice squad.
- Started 37-of-42 games at wide receiver for Rice University and amassed 175 receptions for 2,585 yards (14.8 avg.) with 20 touchdowns after converting from quarterback to wide receiver during his redshirt freshman season.
- Entered the NFL with Denver as a college free agent on May 2, 2015.

CAREER TRANSACTIONS: Signed by Denver as a college free agent 5/2/15; Waived by Denver 9/5/15; Signed by Denver (practice squad) 9/7/15.



2016: Taylor made his NFL debut vs. Car. (9/8)... Caught his first career pass (20 yds.) vs. Ind. (9/18)... Saw action on offense and special teams at Cin. (9/25).

2015: Taylor, who entered the NFL with Denver as a college free agent, spent his entire rookie season on the club's practice squad.

<u>COLLEGE:</u> Taylor started 37-of-42 games at wide receiver for Rice University and amassed 175 receptions for 2,585 yards (14.8 avg.) with 20 touchdowns after converting from quarterback to wide receiver during his redshirt freshman season... Recorded 100-yard games on eight occasions... Named a second-team All Conference-USA selection in 2013 and 2014... Finished 2014 with 54 catches for 842 yards (14.8 avg.) with seven touchdowns despite missing three games with an injury... Recorded 48 catches for 780 yards (16.3 avg.) with six scores in his last eight games of the 2014 season.

PERSONAL: Taylor threw for 3,766 yards and 40 touchdowns in addition to rushing for 2,500 yards and 39 touchdowns in his career... Earned all-district and honorable mention all-state honors as a wide receiver as a sophomore before moving to quarterback as a junior... Caught 29 passes for 546 yards (18.8) and 11 touchdowns as a sophomore... Played baseball and earned all-district honors as an outfielder as a junior as a senior... His brother, Ryan, was an offensive lineman at UCLA and is now the offensive line coach at Tyler (Texas) Junior College... Jordan Taylor was born on Feb. 18, 1992, in Sherman, Texas.

TAYLOR'S REGULAR SEASON RECORD													
RECEIVING									SCORING				
Year Club	G	S	No.	Yds.	Avg.	LG	TD SQUAD	TD	TDr	TDp	TDrt	2pt	Pts.
2015 Denver 2016 Denver	3	0	1	20	20.0	20	OUUAD 0	0	0	0	0	0	0
CAREER TOTALS	3	Ó	1	20	20.0	20	Ö	Ŏ	Ŏ	Ŏ	Ö	Ö	Ö

JORDAN TAYLOR'S 2016 GAME-BY-GAME

	(Victories asterisked
(3.0)	PECEIVING

2016 DE	NVER (3-0)			REC	EIVIN	IG		SCOR	ING
Date	Opponent	P/S	No.	Yds.	Avg.	LG	TD	2pt.	Pts.
Sep 8	vs. Carolina*	Р	0	0	_	_	0	0	0
Sep 18	vs. Indianapolis*	Р	1	20	20.0	20	0	0	0
Sep 25	at Cincinnati*	Р	0	0	_	_	0	0	0
Season T	otals	3/0	1	20	20.0	20	0	0	0



DEMARYIUS THOMAS

.

WIDE RECEIVER

6-3 • 229 • 7th Yr. • Georgia Tech

BORN: Dec. 25, 1987, in Montrose, Ga.

HIGH SCHOOL: West Laurens High School, Montrose, Ga.

Acquired: Draft #1a (22nd overall), 2010

NFL YEAR: 7th • YEAR WITH BRONCOS: 7th

NFL GAMES PLAYED/STARTED: 88/75 • POSTSEASON GP/GS: 10/10

THOMAS AT A GLANCE:

• A seventh-year wide receiver and three-time Pro Bowl selection who played 88 regular-season games (75 starts) and opened all 10 postseason contests for the Broncos during his first six seasons in Denver.

• Ranks first in franchise history with 44 total games with 100-plus receiving yards—a figure that ranks sec-

ond in the NFL since 2011 when he recorded his first 100-yard receiving output.

- Surpassed 1,300 receiving yards (1,304) in 2015 to join Marvin Harrison (5) and Torry Holt (4) as the only players in NFL history with four consecutive seasons totaling at least 90 receptions and 1,300 receiving yards.
- Named to his third consecutive Pro Bowl in 2014—tying for the most selections by a wide receiver in Broncos history (Rod Smith)—after setting a franchise single-season record with 1,619 receiving yards and ranking second in team annals with 111 catches on the year.
- Set a team record in 2014 for most 100-yard receiving games (10), reaching the century mark in seven consecutive contests (Games 4-10) to tie for the second-longest streak in league history.
- Combined with teammate Emmanuel Sanders (101-1,404) to record the most receiving yards (3,023) and tie for the most receptions (212) by an offensive tandem in the NFL in 2014—marking the second time a pair of Broncos teammates posted 100-plus receptions in the same season.
- Established a Broncos single-game receiving yardage record with his 226-yard performance vs. Arizona (10/5/14) to earn AFC Offensive player of the Week recognition.
- Ranked second in the NFL with 14 receiving touchdowns and fourth in the league with 1,430 yards on 92 catches in 2013 to earn his second consecutive Pro Bowl selection and Associated Press second-team All-Pro recognition.
- Combined with teammate Eric Decker to represent the most prolific receiving tandem (2,718 yds.) in the NFL in 2013.
- Selected to his first Pro Bowl following the 2012 season in which he caught 94 passes for 1,434 yards (15.3 avg.) with 10 touchdowns, ranking fourth in the league in receiving yards and posting the second-most 25+yard receptions (18) in the NFL.
- Fueled Denver's 29-23 win against Pittsburgh in the AFC Wild Card round (1/8/12) with his four-catch, 204-yard performance that included an 80-yard game-winning touchdown reception on the first play of overtime.
- Totaled eight receptions for 97 yards (12.1 avg.) with one touchdown in his NFL debut vs.
 Seattle (9/19/10) to mark the second-most catches by a Broncos rookie in his pro debut and become just the ninth player (since 1970) to record at least eight catches in their first NFL game.
- Finished his career at Georgia Tech ranked fourth in school history in receiving yards (2,339), fourth in touchdown catches (15) and seventh in receptions (120).
- Averaged nearly 20 yards per reception during his collegiate career, posting the fifth-best receiving average (19.5) for a career in Atlantic Coast Conference history.
- Selected by the Broncos in the first round (22nd overall) of the 2010 NFL Draft.

CAREER TRANSACTIONS: Signed by Denver as a draft choice 8/1/10.



2016: Thomas caught four passes for 48 yards (12.0 avg.) vs. Car. (9/8)... Led the team with five catches for 90 yards (18.0 avg.) and caught a two-point conversion vs. Ind. (9/18), moving past WR Ed McCaffrey into fourth place on the team's all-time receptions list (465)... Tallied his 33rd career 100-yard game (6-100-1 TD) at Cin. (9/25).

2015: Thomas surpassed 1,300 receiving yards (105-1,304, 6 TDs) in 2015 to join Marvin Harrison (5) and Jerry Rice (4) as the only players in NFL history with four consecutive seasons totaling at least 90 receptions and 1,300 receiving yards... Started all 16 games for the fourth consecutive season... Posted seven catches for 60 yards (8.6 avg.) in Denver's three postseason contents... Moved up to fourth place all-time in club history with 6,228 career receiving yards vs. N.E. (11/29)... Tied former WR Ed McCaffrey for third place in Broncos history with his 46th career touchdown reception at Pit.(12/20)... Passed Ring of Fame WR Rod Smith for the most 100-yard receiving games (32) in team history (regular season and postseason) vs. S.D. (1/3)... Set Denver's career postseason reception record (50) and finished with four catches for 40 yards (10.0 avg.) and a two-point conversion in the team's AFC Divisional Playoff Game vs. Pit. (1/17)... Caught one pass for eight yards and drew a third-down pass interference call in the end zone on the team's final drive in Denver's Super Bowl 50 victory vs. Car. (2/7).

2014: Thomas, who was voted a captain by his teammates, started all 16 regular-season games, earning his third straight Pro Bowl selection and second consecutive All-Pro second-team nod from the Associated Press after setting a Broncos single-season record with 1,619 yards on 111 receptions (14.6 avg.) with 11 touchdowns... Set a franchise single-season record for most games with 100-plus yards receiving (10) and became just the seventh player in pro football history with 10 such games in a single year... Recorded 100 receiving yards in Games 4-10 to tie for the second-longest streak in league history and set a club record... Joined Marvin Harrison and Jerry Rice as the only players in NFL history with three consecutive 1.400-yard. 10-touchdown seasons... Joined Broncos Ring of Famer Rod Smith (2000-01, '05) as the only receivers in franchise history to be named to at least three Pro Bowls... Teamed with Emmanuel Sanders to become only the second 100-catch duo in club history (Rod Smith/Ed McCaffrey, 2000)... Combined with Sanders to record the most receiving yards (3,023) and tie for the most receptions (212) by an offensive tandem in the NFL in 2014... Caught the game-tying two-point conversion pass from quarterback Peyton Manning to force overtime at Sea. (9/21)... Set a Broncos single-game receiving yardage record with his 226 yards vs. Ari. (10/5) and was named AFC Offensive Player of the Week for his performance... Caught 11 passes for 108 yards (9.8 avg.) at Oak. (11/9) to top 1,000 yards on the year and become just the fourth player in Broncos history with three consecutive 1,000-yard receiving seasons... Caught seven passes for 103 yards (14.7 avg.) at Stl. (11/19) to represent his seventh consecutive game with at least 100 yards receiving, marking the longest streak of its kind in team history and tying for the second-longest such streak in league history... Topped the 100-reception mark for the first time in his career with seven catches for 115 yards (16.4 avg.) at Cin. (12/22)... Caught five passes for 59 yards (11.8 avg.) with one touchdown in Denver's AFC Divisional Playoff Game vs. Ind. (1/11) to tie Rod Smith for the most postseason scoring receptions in franchise history.

2013: Thomas started all 16 regular-season games, earning his second consecutive Pro Bowl selection and Associated Press second-team All-Pro honors after posting 92 receptions for 1,430 yards (15.5 avg.) with 14 touchdowns... Ranked fourth in the NFL in receiving yards and second in receiving scores... Led all NFL players in receptions (28) and receiving yards (327) in the postseason in addition to collecting two touchdown catches in three playoff games... Posted his first career 10-catch game (10-94) vs. Oak. (9/23)... Recorded his first three-touchdown game at S.D. (11/10) to earn AFC Offensive Player of the Week honors... Surpassed the 1,000-yard mark for the second straight season after catching three passes for 106 yards (35.3 avg.), including a game-long 77-yard reception, at K.C. (12/1)... Hauled in a game-high eight passes (54 yds.) and opened the scoring with a 2-yard touchdown catch in the first quarter of Denver's AFC Divisional Playoff Game vs. S.D. (1/12)... Caught seven passes for a game-high 134 yards (19.1 avg.) with one touchdown in Denver's AFC Championship Game vs. N.E. (1/19)... Set a Super Bowl record with 13 receptions for 118 yards (9.1 avg.) with one touchdown in Super Bowl XLVIII vs. Sea. (2/2).

2012: Thomas started all 16 regular-season games for the first time in his career and earned his first Pro Bowl selection after finishing as the team's leading receiver with 94 catches for 1,434 yards (15.3 avg.) and 10 touchdowns... Ranked in the league's top 10 in receiving yards (4th), receptions (8th), receiving average (2nd), touchdowns (7th) and 25+yard catches (2nd)... Topped the 100-yard mark in seven games... Caught quarterback Peyton Manning's 400th career touchdown throw when he took a screen pass 71 yards to the end zone in the third quarter vs. Pit. (9/9)... Surpassed the 1,000-yard mark for the first time in his career, finishing with a game-high 82 receiving yards (4-82) with one touchdown at K.C. (11/25)... Registered his second career multiple-touchdown game with a pair of scoring catches vs. T.B. (12/2)... Topped the 100-yard mark for the sixth game of the season vs. Cle. (12/23)... Made a 17-yard touchdown catch in Denver's AFC Divisional Playoff Game vs. Bal. (1/12).

2011: Thomas played 11 regular-season games (5 starts) and ranked second on the team with 32 receptions for 551 yards (17.2 avg.) with four touchdowns... Inactive for the first five games of the year while recovering from an offseason Achilles injury and a broken thumb suffered in training camp... Started both postseason contests and totaled 10 catches for 297 yards (29.7 avg.) with one score... Set a franchise record by leading the Broncos in receiving in the season's final seven games... Posted 25 receptions for 448 yards (17.9 avg.) with three touchdowns in Denver's final five regular-season games... Fueled Denver's 29-23 win vs. Pit. (1/8) in the AFC Wild Card Game when he caught an 80-yard touchdown on the first play of overtime (longest overtime scoring play in NFL postseason history)... Totaled four receptions for 204 yards against the Steelers to mark the most receiving yards by a Bronco in playoff history and the second-highest receiving average (51.0) in a single game in NFL annals.

2010: Selected by Denver in the first round (22nd overall) of the 2010 NFL Draft, Thomas played 10 games (2 starts) and totaled 22 receptions for 283 yards (12.9 avg.) with two touchdowns to go along with 16 kick-off returns for 398 yards (24.9 avg.)... Missed Denver's season opener at Jac. (9/12) with a foot injury that



THOMAS OWNS BRONCOS SINGLE-GAME RECEIVING MARKS

MOST RECEIVING YARDS, SINGLE GAME, BRONCOS REGULAR-SEASON HISTORY

	Player	Opponent	Rec.	Yds.	Avg.	TDs
1.	Demaryius Thomas	vs. Ari. (10/5/14	8	226	28.3	2
2.	Shannon Sharpe	at K.C. (10/20/02)	12	214	17.8	2
3.	Jabar Gaffney	vs. K.C.`(1/3/10) '	14	213	15.2	0
4.	Rod Smith	vs. Atl. (10/31/04)	9	208	23.1	1
5.	Brandon Marshall	at Ind. (12/13/09)	21	200	9.5	2

MOST RECEIVING YARDS, SINGLE GAME, BRONCOS POSTSEASON HISTORY

	Player	Opponent	Rec.	Yds.	Avg.	TDs
1.	Demaryius Thomas	vs. Pit. (1/8/12)	4	204	51.Ŏ	1
2.	Steve Watson	vs. Pit. (12/30/84)	11	177	16.1	1
3.	Haven Moses	vs. Oak.`(1/1/78) '	5	168	33.6	2
4.	Shannon Sharpe	at LAA (1/9/94)	13	156	12.0	1
5.	Rod Smith .	vs. Atl. (1/31/99)	5	152	30.4	1

THOMAS TAKING DOWN FRANCHISE RECEIVING RECORDS

MOST REC. YDS., SINGLE SEA	SON, BRON	ICOS HISTORY	MOST RECEPTIONS, SINGLE SEASON, BRONCOS HISTOI							
Plaver	Year	No.	Plaver	Year	No.					
1. Demaryius Thomas	2014	1,619	 Rod Smith 	2000	113					
2. Rod Smith	2000	1,602	2. Demaryius Thomas	2014	111					
3. Brandon Lloyd	2010	1,448	3. Demaryius Thomas	2015	105					
4. Demaryius Thomas	2012	1,434	4. Brandon Marshall	2008	104					
5. Demaryius Thomas	2013	1,430	Brandon Marshall	2007	102					

sidelined him the entire preseason... Recorded eight receptions for 97 yards (12.1 avg.) with one touchdown vs. Sea. (9/19) in his NFL debut to mark the second-most catches by a Broncos rookie in his pro debut and become just the ninth player in league history (since 1970) to record at least eight catches in his first NFL game... Caught a 17-yard touchdown over All-Pro cornerback Darrelle Revis vs. NYJ (10/17)... Inactive in Games 11-15 due to an ankle injury.

COLLEGE: Thomas played 39 games (36 starts) at Georgia Tech, where finished his career ranked fourth in school history in receiving yards (2,339), fourth in touchdown catches (15) and seventh in receptions (120)... Averaged nearly 20 yards per reception during his career, posting the fifth-best receiving average (19.5) in Atlantic Coast Conference history... Earned third-team All-America honors from the Associated Press and first-team All-ACC accolades as a senior in 2009 after ranking second in the nation with a school-record 25.1-yard average on 46 catches for 1,154 yards, which ranked second all-time in Georgia Tech annals.

PERSONAL: Thomas attended West Laurens High School in Montrose, Ga., where he was a first-team Class AA all-state selection by the Atlanta Journal Constitution and a two-time all-region and All-Heart of Georgia choice... Caught 56 passes for 756 yards (13.5 avg.) with seven touchdowns as a senior... Played on the school's state championship basketball team... First name is pronounced duh-MARE-ee-us... Demaryius Thomas was born on Dec. 25, 1987, in Montrose, Ga.

THOMAS' REGULAR SEASON RECORD

					RECE	IVING			KICKOFF RETURNS						SCORING					
Year	Club	G	S	No.	Yds.	Avg.	LG	TD	No.	Yds.	Avg.	LG	TD	TD	TDr	TDp	TDrt	2pt	Pts.	
2010	Denver	10	2	22	283	12.9	31	2	16	398	24.9	65	0	2	0	2	0	0	12	
2011	Denver	11	5	32	551	17.2	47	4	0	0	0.0	_	0	4	0	4	0	0	24	
2012	Denver	16	16	94	1,434	15.3	71t	10	0	0	0.0	_	0	10	0	10	0	0	60	
2013	Denver	16	16	92	1,430	15.5	78t	14	0	0	0.0	_	0	14	0	14	0	0	84	
2014	Denver	16	16	111	1,619	14.6	86t	11	0	0	0.0	_	0	11	0	11	0	1	66	
2015	Denver	16	16	105	1,304	12,4	48t	6	0	0	0.0	_	0	6	0	6	0	0	36	
2016	Denver	3	3	15	238	15.9	55t	- 1	0	0	0.0	_	0	1	0	- 1	0	1	8	
CARE	R TOTALS	88	74	471	6.859	14.6	86t	48	16	398	24.9	65	0	48	0	48	0	2	292	

ADDITIONAL STATISTICS: Rushing — 2010 (2-1, 0.5 avg., 1 LG), 2011 (1 for 5), TOTAL (3-6, 2.0 avg., 5 LG). Special-teams tackles — 2010 (3), TOTAL (3). Miscellaneous tackles — 2010 (2), 2013 (2), 2015 (2), TOTAL (6). Fumbles — 2010 (1 FR), TOTAL (1 FR).

THOMAS' POSTSEASON RECORD

					RECE	IVING			KICKOFF RETURNS						SCORING					
Year	Club	G	S	No.	Yds.	Avg.	LG	TD	No. Y	ds.	Avg.	LG	TD	TD	TDr	TDp	TDrt	2pt	Pts.	
2011	Denver	2	2	10	297	29.7	80t	1	0	0	0.0	_	0	1	0	i	0	.0	6	
2012	Denver	1	1	3	37	12.3	17t	1	0	0	0.0	_	0	1	0	1	0	0	6	
2013	Denver	3	3	28	306	10.9	30	3	0	0	0.0	_	0	1	0	1	0	0	6	
2014	Denver	1	1	5	59	11.8	24	1	0	0	0.0	_	0	1	0	1	0	0	6	
2015	Denver	3	3	7	60	8.6	15	0	0	0	0.0	_	0	0	0	0	0	1	2	
CAREE	R TOTALS	10	10	53	759	14.3	80t	6	0	0	0.0	_	0	3	0	3	0	- 1	26	

THOMAS' SINGLE GAME HIGHS

(Postseason in parentheses)

Receptions — 11 at Oakland, 11/9/14 (13° vs. Seattle, 2/2/14). Receiving yards — 226^ vs. Arizona, 10/5/14 (204^ vs. Pittsburgh, 1/8/12). Longest reception — 86t vs. Arizona, 10/5/14 (80t vs. Pittsburgh, 1/8/12). Receiving touchdowns — 3^, twice, last vs. Miami, 11/23/14 (1, six times, last vs. Indianapolis, 1/11/15). Consecutive games with 100 receiving yards — 7^, Games 4-10, 2014 (2, 1/19/14-2/2/14). Kick returns — 5 at San Francisco (London), 10/31/10 (none). Kick return yards — 144 at Tennessee, 10/3/10 (none). Longest kick return — 65 at Tennessee, 10/3/10 (none)

^{*}Super Bowl Record; ^Broncos Record




THOMAS' 100-YARD RECEIVING GAMES (33; INCLUDES 3 POSTSEASON)

*denotes win (Thomas' teams are 27-6, including postseason, when he records 100 or more yards receiving in a game.)

DEMARYIUS THOMAS' 2016 GAME-BY-GAME

							,			
2016 D	ENVER (3-0)			REC	EIVIN	1G		SCOR	ING	
Date	Opponent	P/S	No.	Yds.	Avg.	LG	TD	2pt.	Pts.	
Sep 8	vs. Carolina*	S	4	48	12.0	23	0	0	0	
Sep 18	vs. Indianapolis*	S	5	90	18.0	44	0	1	2	
Sep 25	at Cincinnati*	S	6	100	16.7	55t	1	0	6	
Season 1	Totals	3/3	15	238	15.9	55t	1	1	8	



T.J. WARD

43

SAFETY

5-11 • 200 • 7TH YR. • **OREGON BORN:** Dec. 12, 1986, in San Francisco

HIGH SCHOOL: De La Salle High School, Concord, Calif.

AcquireD: Unrestricted Free Agent (Cleveland), 2014

NFL YEAR: 7th • YEAR WITH BRONCOS: 2nd

NFL GAMES PLAYED/STARTED: 84/84 • POSTSEASON GP/GS: 4/4

WARD AT A GLANCE:

 A seventh-year safety and two-time Pro Bowl selection who started all 84 career regular-season games and four postseason contests played for Cleveland (2010-13) and Denver (2014-16) during his first six NFL seasons.

 43's TROPHY CASE

 Pro Bowls (2)
 2013-14

 All-Pro (Second Team) (1)
 2013

Totaled 490 tackles (378 solo), seven interceptions (188 yds.), 7.5 sacks (70 yds.), 42 passes defensed, seven forced fumbles and one fumble recovery in his career.

- Accumulated the second most tackles for a loss (19) by a defensive back in the NFL from 2013-15, while earning consecutive Pro Bowl nods in 2013 and '14.
- Started all 12 regular-season games played for Denver in 2015, finishing with 61 tackles (50 solo), two sacks (18 yds.), two forced fumbles and six passes defensed.
- Voted to his second consecutive Pro Bowl after finishing with 74 tackles (60 solo), two sacks (23 yds.), two interceptions (55 yds.) and six passes defensed in his first year with Denver in 2014.
- Earned second-team All-Pro recognition by the Associated Press in 2013 and was selected to his first Pro Bowl after recording a career-high 129 tackles (96 solo) for the Browns.
- Voted by his teammates as Cleveland's recipient of the 2013 Ed Block Courage Award after overcoming a knee injury in 2012 to start all 16 games the following year.
- Led all NFL rookies with 105 tackles in 2010 and became the first Browns rookie in 18 years to start all 16 games for the club.
- Appeared in 37 career games at the University of Oregon and totaled 190 tackles and three interceptions after entering the program as a walk-on.
- Joined the Broncos as an unrestricted free agent (Cleveland) on March 12, 2014.
- Selected by Cleveland in the second round (38th overall) of the 2010 NFL Draft.

CAREER TRANSACTIONS: Signed by Cleveland as a draft choice 7/26/10; Signed by Denver as an unrestricted free agent 3/12/14.



2016: Ward notched five solo tackles and one pass defensed vs. Car. (9/8)... Led the team with eight solo tackles and had one pass defensed vs. Ind. (9/18)... Notched two solo stops and one pass defensed at Cin. (9/25).

2015: Ward stared all 12 regular-season games played, totaling 61 tackles (50 solo), two sacks (18 yds.), two forced fumbles and six passes defensed... Totaled 17 tackles, one interception (-3 yds.), one pass defensed and one fumble recovery in Denver's three postseason contests... Posted nine tackles (4 solo) and one pass defensed at Det. (9/27)... Sacked Vikings QB Teddy Bridgewater twice for 18 yards, including a strip-sack of the Vikings quarterback with 0:35 remaining to seal the Broncos' victory vs. Min. (10/4)... Was inactive for Games 12-14 with an ankle injury... Tallied four solo tackles in Denver's AFC Divisional Playoff Game vs. Pit. (1/17)... Totaled six tackles (1 solo) in Denver's AFC Championship Game vs. N.E. (1/24)... Posted seven tackles (4 solo), one interception (-3 yds.) and one fumble recovery in Denver's Super Bowl 50 victory vs. Car. (2/7).

WARD A FORCE IN THE BACKFIELD

MOST TACKLES FOR LOSS BY A DEFENSIVE BACK, NFL, 2013-16 Player Sk. Stuff TFL 1. T.J. McDonald, L.A. 5.0 13.5 21.0 Reshad Jones, Mia. 5.0 14 21.0 3. Tyrann Mathieu, Ari. 2.0 11 20.0

 4. T.J. Ward, Cle./Den.
 5.5
 13.5
 19.0

 5. Malcolm Jenkins N.O./Mia.
 3.5
 11
 17

2014: Ward started 15 regular-season games and earned his second consecutive Pro Bowl selection after totaling 74 tackles (60 solo), two sacks (23 yds.), two interceptions (55 yds.) and six passes defensed... Participated in the second-most defensive snaps (1,002) for the Broncos... Sacked quarterback Russell Wilson for a loss of 10 yards and tackled running back Marshawn Lynch in the end zone for a safety at Sea. (9/21)... Recorded a team-high eight solo tackles at N.E. (11/2)... Made his first interception as a Bronco at Oak. (11/9) ... Picked off quarterback Ryan Tannehill with 3:45 remaining in the fourth quarter vs. Mia. (11/23) and returned it 37 yards to the Miami 8-yard line to set up Denver's game-winning touchdown... Registered his second sack of the year in the first quarter at K.C. (11/30) to become the first Broncos safety since Brian Dawkins in 2011 to post multiple sacks in a season... Surpassed 400 career defensive stops with his six-tackle performance at S.D. (12/14)... Led the Broncos with a season-high nine tackles (5 solo) at Cin. (12/22) before leaving the game with a neck injury that held him out of the regular-season finale vs. Oak. (12/28)... Made his first career postseason appearance in Denver's AFC Divisional Playoff Game vs. Ind. (1/11) and totaled two solo tackles and two passes defensed.

2013: Ward was named to his first Pro Bowl and received second-team All-Pro honors from the Associated Press after starting all 16 games for the Browns and totaling a career-high 129 tackles (96 solo), two interceptions (57 yds.), two sacks (12 yds.), nine passes defensed and one fumble recovery... Led all NFL defensive backs with 10 tackles for a loss, according to press box totals... Scored two defensive touchdowns—on a 44-yard interception return vs. Buf. (10/3) and a 51-yard fumble return vs. Chi. (12/15)... Recorded double-digit tackle totals on five occasions, including a personal-best 13 defensive stops (10 solo) at G.B. (10/20)... Voted by his teammates as the recipient of the Ed Block Courage Award for recovering from a knee injury sustained in 2012.

2012: Ward started all 14 games played for Cleveland and registered 68 tackles (50 solo), one interception (37 yds.), one sack (10 yds.), four passes defensed and a career-best three forced fumbles... Forced two fumbles in the Browns' 20-14 win vs. Pit. (11/25)... Missed the Browns' final two games after being placed on injured reserve (knee) on Dec. 18.

2011: Ward opened the Browns' first eight games and totaled 38 tackles (27 solo), one sack (7 yds.), three passes defensed and one forced fumble... Inactive for six games before being placed on injured reserve (foot) on Dec. 22.

2010: Selected by Cleveland in the second round (38th overall) of the 2010 NFL Draft, Ward opened all 16 games for the club and led all league rookies with a team-best 105 tackles (80 solo) to go along with two interceptions (39 yds.), 10 passes defensed and one forced fumble... Added a team-high 18 special-team stops... Became the first Browns rookie defensive back to start all 16 games since Antonio Langham in 1994.

<u>COLLEGE:</u> Ward began his collegiate career at the University of Oregon as a walk-on before earning a scholarship and going on to play in 37 career games for the Ducks... Totaled 190 tackles, three interceptions and one sack during his four seasons in Eugene... Led Oregon with 101 tackles as a junior in 2008 to earn honorable mention All-Pacific-10 Conference recognition.

PERSONAL: Ward attended De La Salle High School in Concord, Calif., where he contributed as a reserve defensive back on three consecutive national championship squads (2001-03) before injuring his knee during the preseason in 2004 and missing his entire senior campaign... Was a prep teammate of Broncos Offensive Assistant/Quarterbacks Brian Callahan... His father, Terrell, played defensive back at San Diego State and was drafted by Philadelphia in the seventh round (188th overall) in 1980... His younger brother, Terron, played running back at Oregon State University from 2011-14... Established the T.J. Ward Foundation, which focuses on education, family values and community service... Participated in the annual Drive for Life, the largest single community blood drive in Colorado... Terrell Ray Williams Ward Jr. was born on Dec. 12, 1986, in San Francisco.

			W	ARD	'S R	REGU	JLAR :	SEAS	ON	RE	COI	RD			
Year	Club	G	S	UT	Α	TT	S-Yds.	I-Yds.	PD	FF	FR	TD-Int.	TD-FR	S	Pts.
2010	Cleveland	16	16	80	25	105	0-0	2-39	10	1	0	0	0	0	0
2011	Cleveland	8	8	27	11	38	1-7	0-0	3	1	0	0	0	0	0
2012	Cleveland	14	14	50	18	68	1-10	1-37	4	3	0	0	0	0	0
2013	Cleveland	16	16	96	33	129	1.5-12	2-57	9	0	1	1	1	0	12
2014	Denver	15	15	60	14	74	2-23	2-55	6	0	0	0	0	0	0
2015	Denver	12	12	50	11	61	2-18	0-0	6	2	0	0	0	0	0
2016	Denver	3	3	15	0	15	0-0	0-0	3	0	0	0	0	0	0
CARE	ER TOTALS	84	84	378	112	490	7.5-70	7-188	41	7	- 1	- 1	1	0	12
BRON	COS TOTAL	30	30	125	25	150	4-41	2-55	14	2	0	0	0	Ò	0

ADDITIONAL STATISTICS: Special-teams tackles — 2010 (18), 2011 (1), TOTAL (19). Returned a fumble 51 yards for a TD vs. Chicago, 12/15/13. Blocked a field goal vs. Atlanta, 10/10/10.

			WAF	RD'S	PO	STSE	ASON	I RE	CO	RD				
Year Club	G	S	UT	Α	TT	S-Yds.	I-Yds.	PD	FF	FR	TD-Int.	TD-FR	S	Pts.
2014 Denver	1	1	2	0	2	0-0	0-0	2	0	0	0	0	0	0
2015 Denver	3	3	9	8	17	0-0	13	1	0	1	Ó	0	0	0
CAREER TOTALS	4	4	11	8	19	0-0	13	3	O	- 1	Ō	Ō	0	Ó

WARD'S SINGLE-GAME HIGHS


(Postseason in parentheses)

 $\begin{array}{l} \textbf{Tackles} \ -13 \ \text{at Green Bay, } \ 10/20/13 \ (6 \ \text{vs. New England, } \ 1/24/16). \ \textbf{Interceptions} \ -2 \ \text{at Jacksonville, } \ 11/21/10 \ (1 \ \text{vs. Carolina, } \ 2/7/16). \ \textbf{Interception return yards} \ -44 \ \text{vs. Buffalo, } \ 10/3/13 \ (-3 \ \text{vs. Carolina, } \ 2/7/16). \ \textbf{Passes Defensed} \ -2, \\ \textbf{seven times, last vs. Indianapolis, } \ 11/8/15 \ (2 \ \text{vs. Indianapolis, } \ 1/11/15). \ \textbf{Sacks} \ -2 \ \text{vs. Minnesota, } \ 10/4/15 \ (\text{none}). \\ \end{array}$



T.J. WARD'S 2016 GAME-BY-GAME

2016 D	ENVER (3-0)		TA	CKLE	S					
Date	Opponent	P/S	UT	Α	TT	S-Yds.	I-Yds.	PD	FF	FR
Sep 8	vs. Carolina*	S	5	0	5	0-0	0-0	1	0	0
Sep 18	vs. Indianapolis*	S	8	0	8	0-0	0-0	1	0	0
Sep 25	at Cincinnati*	S	2	0	2	0-0	0-0	1	0	0
Preseas	on Totals	3/3	15	0	15	0-0	0-0	3	0	0



DEMARCUS WARE

OUTSIDE LINEBACKER

94's TROPHY CASE

NFL All-Decade Team...... 2000s

Pro Bowls (9)2006-12, 14-15

All-Pro (First Team) (4) . . 2007-09, '11

All-Pro (Second Team) (3) . . 2006. 10. 12

6-4 • 258 • 12TH YR. • TROY

BORN: July 31, 1982, in Auburn, Ala. HIGH SCHOOL: Auburn (Ala.) High School

Acquired: Free Agent, 2014

NFL YEAR: 12th . YEAR WITH BRONCOS: 3rd

NFL Games Played/Started: 170/167 • Postseason GP/GS: 8/8



WARE AT A GLANCE:

 A 12th-vear outside linebacker and member of the 2000s NFL All-Decade Team who ranks second among active players and 10th all-time with 136.5 career sacks.

- Farned his eighth and ninth Pro Bowl nods in his first two seasons with the Broncos (2014-15) to give him the most selections by an active NFL defensive player.
- Registered double-digit sack totals in eight of his 11 seasons, including league-leading marks in 2008 (20.0)

and 2010 (15.5)—one of five players in NFL history (since 1982) to lead the league in sacks on multiple occasions.

- Ranks second in NFL history with a sack rate of 0.81/game during his career, trailing only Pro Football Hall of Fame defensive end Reggie White (0.85/game) among players appearing in at least 100 games.
- Owns 33 career multi-sack games, including eight contests with three sacks and one game with a career-best four sacks (at Philadelphia, 10/30/11).
- Forced 35 fumbles, including 29 strip-sacks, during his career to rank tied for third in the NFL since he entered the league in 2005.
- Spent his first nine NFL seasons (2005-13) in Dallas and was selected to start in seven Pro Bowls as a Cowboy in addition to being named first-or second-team All-Pro by the Associated Press on seven occasions.
- Recorded a career-best 20 quarterback takedowns in 2008 (seventh most for a single season at that time) to earn NFC Defensive Player of the Year honors from the KC Committee of 101 as well as NFL Alumni Pass Rusher of the Year recognition.
- Posted a sack in 10 consecutive games (2007-08) to tie Broncos Ring of Famer Simon Fletcher for the longest sack streak in league history since the statistic became official in 1982.
- Played outside linebacker in the Cowboys' 3-4 base defense during his first eight seasons and was chosen as the only two-time winner of the Dick Butkus Award (2008, '11), given to the top linebacker at the high school, collegiate and professional levels of football.
- Named NFC Defensive Player of the Week on four occasions: (Week 16 2005; Week 15 -2008; Week 15 - 2009; Week 3 - 2010).
- Named AFC Defensive Player of the Month on one occasion: (September, 2015)
- Totaled 201 tackles, 27.5 sacks, 58 tackles for a loss and nine forced fumbles during his collegiate career at Troy University, earning Sun Belt Conference Defensive Player of the Year honors as a senior in 2007 after leading the Trojans to their first-ever bowl appearance.
- Joined the Broncos as a free agent on March 12, 2014.
- Selected by Dallas in the first round (11th overall) of the 2005 NFL Draft.

CAREER TRANSACTIONS: Signed by Dallas as a draft choice 7/30/05: Released by Dallas 3/11/14: Signed by Denver 3/12/14.



2016: Ware posted three tackles (2 solo) and 1.5 sacks (9.5 yds.) vs. Car. (9/8)... Tallied 0.5 sack (3.5 yds.) before leaving with an elbow injury vs. Ind. (9/18)... Was inactive at Cin. (9/25).

2015: Ware, who was named a team captain prior to the season by his Broncos teammates, was selected to his ninth career Pro Bowl... Finished the season with 25 tackles (18 solo), 7.5 sacks (57.5 yds.), one forced fumble and one fumble recovery in 11 regular-season games (10 starts)... Posted 10 tackles (5 solo), 3.5 sacks (40 yds.), one fumble recovery and 12 quarterback hits in three postseason contests en route to his first career



WARE AMONG NFL'S ALL-TIME SACK LEADERS **MOST SACKS IN NFL HISTORY (SINCE 1982)** Player No. Player No. 200.0 Jared Allen 136.0 1 Bruce Smith 198 0 2 Reggie White 12. John Abraham 133.5 3. Kevin Greene 160.0 13. Leslie O'Neal 132.5 Chris Doleman 150.5 Lawrence Taylor 132.5 5. Michael Strahan 141.5 15. Rickey Jackson 128.0 Derrick Thomas Jason Taylor 139.5 16. 126.5 Richard Dent 137 5 17 Simeon Rice 122 0 John Randle 137.5 18. Clyde Simmons 121.5 Julius Peppers* 19. 119.5 137.5 Dwight Freeney* 10. **DeMarcus Ware*** 136.5 20 Robert Mathis 118.0 *active player

Super Bowl victory... Notched his 32nd career multi-sack game with 1.5 quarterback takedowns (9.5 yds.) at Det. (9/27)... Named AFC Defensive Player of the Month for September—the first conference player of the month award in his career—after leading the league's top-ranked defense by posting 10 tackles (8 solo) and 3.5 sacks (22.5 yds.)... Notched one sack (13 yds.) for the fourth consecutive game vs. Min. (10/4).... Strip-sacked Packers QB Aaron Rodgers (10 yds.), which resulted in a safety vs. G.B. (11/2)—his NFL record 33nd appearance on *Sunday Night Football*... Was inactive for five games with a back injury... Recovered the game-winning fumble in overtime vs. Cin. (12/28)... Recovered a fourth-quarter fumble that led to Denver's game-winning drive and sacked Steelers QB Ben Roethlisberger (13 yds.) on fourth down in the fourth quarter in Denver's AFC Divisional Playoff Game vs. Pit. (1/17)... Punched a ticket to his first career Super Bowl after posting two tackles, 0.5 sacks (3 yds.) and seven quarterback hits in Denver's AFC Championship Game vs. N.E. (1/24)... Tallied five tackles (3 solo), two sacks (24 yds.) and four quarterback hits in Denver's Super Bowl 50 victory vs. Car. (2/7).

- 2014: Ware, who was named a team captain prior to the season by his Broncos teammates, played all 16 games (15 starts) for the ninth time in his career and earned his eighth Pro Bowl selection after totaling 41 tackles (34 solo), 10 sacks (56.5 yds.), one interception (3 yds.), one pass defensed and two forced fumbles... Tied for the most Pro Bowl selections (8) among active NFL defensive players... Posted his eighth career season with 10 or more sacks... Recorded 1.5 sacks (4.5 yds.) in his Broncos debut vs. Ind. (9/7)... Totaled three sacks (26 yds.) vs. S.F. (10/19) to pass Simeon Rice into 15th place on the NFL's all-time list with 123 career quarterback takedowns... Notched his eighth sack of the season at N.E. (11/2), joining LB Von Miller to represent just the eighth pair of teammates since 1982 to post at least eight sacks apiece through a season's first eight games... Posted his 127th career sack at K.C. (11/30) to pass Chiefs great Derrick Thomas for the 14th-most sacks in NFL history.
- **2013**: Ware started all 13 games played for the Cowboys and totaled 36 tackles (24 solo), six sacks (40 yds.), one interception, two passes defensed and one fumble recovery after making the switch from outside linebacker to defensive end... Missed Games 7-9 with a quad injury, snapping his streak of 134 consecutive regular-season games played to begin his career.
- 2012: Ware opened all 16 games and recorded 72 tackles (48 solo), 11.5 sacks (64 yds.) and five forced fumbles... Earned his seventh straight Pro Bowl selection... Posted two sacks at N.Y. Giants (9/5) in his 113th game to give him 101.5 for his career, making him the second-fastest player (Reggie White, 96 games) to reach 100 sacks... Set a career high with 13 tackles (8 solo) at Sea. (9/16) and matched that total four games later at Car. (10/21)... Registered his 107th career sack vs. NYG (10/28) to become Dallas' all-time sack leader.
- **2011:** Ware earned his sixth consecutive Pro Bowl selection and fourth career first-team All-Pro recognition from the Associated Press after opening all 16 games and tallying 67 tackles (51 solo), 19.5 sacks (125 yds.), three passes defensed and two forced fumbles... Contributed a career-best four sacks (23 yds.) and a forced fumble at Phi. (10/30).
- **2010:** Ware was named to his fifth career Pro Bowl after starting all 16 games for the Cowboys and leading the NFL with 15.5 sacks (105 yds.) to go along with 108 tackles (64 solo), one pass defensed, two forced fumbles and two fumble recoveries... Posted three sacks at Hou. (9/26) to earn his fourth career NFC Defensive Player of the Week honor... Registered his second three-sack performance of the season at Phi. (1/2) and added a 17-vard fumble return for a touchdown.
- 2009: Ware opened 15-of-16 games played as a Pro Bowl starter and first-team Associated Press All-Pro selection, recording 92 tackles (50 solo), 11 sacks (51 yds.), two passes defensed and five forced fumbles... Opened both of Dallas' postseason games and contributed 13 tackles (6 solo), three sacks (18 yds.) and one forced fumble... Named NFC Defensive Player of the Week after notching a pair of sacks and two forced fumbles at N.O. (12/19)... Logged two sacks in Dallas' NFC Wild Card Playoff Game vs. Phi. (1/9).

2008: Ware set a Cowboys record with an NFL-best 20 sacks (115 yds.) in 16 starts while also posting career

Ware's Furious Sack Pace												
FEWEST (GAMES TO REACH 100 CAR	REER SACKS	MOS	T SACKS PER GAME (SIN	CE 1982	/ MIN.	50 GP)					
	Plaver	No.		Plaver	GP	Sk	Sk/G					
1.	Reggie White, Phi./G.B.	96	1.	J.J. Watt, Hou.	83	76.0	0.92					
2.	DeMarcus Ware, Dal./Den.	113	2.	Von Miller, Den.	75	65.0	0.87					
3.	Bruce Smith, Buf.	115	3.	Reggie White, Phi./G.B./Car.	232	198.0	0.85					
4.	Jared Allen, K.C./Min.	122	4.	Aldon Smith, S.F./Oak.	59	47.5	0.81					
	Lawrence Taylor, NYG	122	5.	DeMarcus Ware, Dal./Den.	170	136.5	0.81					



WARE'S RECORD-TYING SACK STREAK

MOST CONSECUTIVE GAMES WITH A FULL SACK (SINCE 1982)

	Player	No.	Dates
1.	DeMarcus Ware, Dal.	10	Dec. 16, 2007 - Oct. 19, 2008
	Simon Fletcher, Den.	10	Nov. 15, 1992 - Sept. 20, 1993
3.	Kevin Greene, S.F./Car.	9	Dec. 7, 1997 - Oct. 18, 1998
	Bruce Smith, Buf.	9	Nov. 16, 1986 - Oct. 25, 1987

highs in tackles (110) and forced fumbles (6)... Added three passes defensed and one fumble recovery... Earned his third career Pro Bowl selection along with first-team All-Pro honors from the Associated Press... Recorded three sacks at Stl. (10/19) to tie the NFL record for consecutive games (10) with a quarterback takedown... Tallied his third three-sack game of the season and eclipsed 50 career sacks vs. NYG (12/14) to take home NFC Defensive Player of the Week honors.

2007: Ware was named a Pro Bowl starter for the second consecutive season and a first-team All-Pro designee for the first time in his career after recording 80 tackles (50 solo), 14 sacks (109 yds.), four passes defensed and four forced fumbles for the Cowboys... Registered four solo tackles and a sack in Dallas' NFC Divisional Playoff Game vs. NYG (1/13).

2006: Ware made his first career Pro Bowl and was a second-team All-Pro selection by the Associated Press after starting all 16 games and totaling 82 tackles (62 solo), 11.5 sacks (89 yds.), one interception (41 yds.), three passes defensed, five forced fumbles and one fumble recovery... Scored two defensive touchdowns—a 69-yard fumble return for a score at Phi. (10/8) and a 41-yard interception for a touchdown at Atl. (12/16)... Posted the first three-sack performance of his career at Car. (10/29) and equaled that effort in Dallas' regular-season finale vs. Det. (12/31).

2005: Selected by Dallas in the first round (11th overall) of the 2005 NFL Draft, Ware opened all 16 games for the Cowboys as a rookie and racked up 66 tackles (44 solo), eight sacks (47 yds.) and three forced fumbles... Recorded his first career sack by taking down 49ers quarterback Tim Rattay at S.F. (9/25)... Earned NFL Defensive Rookie of the Month honors in October after totaling 16 tackles and three sacks in five games... Posted three sacks (all of which forced fumbles) at Car. (12/24) to earn NFC Defensive Player of the Week and Diet Pepsi Rookie of the Week recognition.

<u>COLLEGE:</u> Ware started for three seasons at Troy University and finished his collegiate career with 201 tackles, 27.5 sacks, 58 tackles for a loss and nine forced fumbles... Led the Trojans to their first-ever Bowl appearance as a senior in 2004 and was named Sun Belt Conference Defensive Player of the Year after totaling 53 tackles. 19 tackles for a loss, 10.5 sacks and four forced fumbles.

PERSONAL: Ware played two seasons of prep football at Auburn (Ala.) High School, where he earned all-area honors as a senior linebacker and wide receiver... Earned a degree in business information systems from Troy, becoming the first member of his family to graduate from college... Named a 2014 Denver Broncos Community Champion Award winner for his contributions off the field... Volunteered his time for numerous community initiatives in and around the Dallas area, including the Boys & Girls Club of Arlington and Make-a-Wish Foundation of North Texas... Served as an NFL Play 60 Spokesperson, which included a public service announcement at the White House with President Obama... DeMarcus Ware was born on July 31, 1982, in Auburn, Ala.

			W	ARE	'S R	EG	ULAR	SEAS	ON	RE	COI	RD			
Year	Club	G	S	UT	Α	TT	S-Yds.	I-Yds.	PD	FF	FR	TD-Int.	TD-FR	S	Pts.
2005	Dallas	16	16	44	22	66	8-47	0-0	0	3	0	0	0	0	0
2006	Dallas	16	16	62	21	82	11.5-89	1-41	3	5	1	1	1	0	12
2007	Dallas	16	16	50	30	80	14-109	0-0	4	4	0	0	0	0	0
2008	Dallas	16	16	56	54	110	20-115	0-0	3	6	1	0	0	0	0
2009	Dallas	16	15	50	42	92	11-51	0-0	2	5	0	0	0	0	0
2010	Dallas	16	16	64	44	108	15.5-105	0-0	1	2	2	0	1	0	6
2011	Dallas	16	16	51	16	67	19.5-125	0-0	3	2	0	0	0	0	0
2012	Dallas	16	16	48	24	72	11.5-64	0-0	0	5	0	0	0	0	0
2013	Dallas	13	13	24	12	36	6-40	1-0	2	0	1	0	0	0	0
2014	Denver	16	15	34	7	41	10-56.5	1-3	1	2	0	0	0	Ó	0
2015	Denver	11	10	18	7	25	7.5-57.5	0-0	0	- 1	1	0	0	0	0
2016	Denver	2	2	2	2	4	2-13	0-0	0	0	0	0	0	Ó	0
CARE	R TOTALS	170	167	503	281	784	136-874	3-44	19	35	6	1	2	Ó	18
BRON	COS TOTAL	S 29	27	54	16	70	19.5-127	1-3	1	3	- 1	0	0	Ō	Ó

ADDITIONAL STATISTICS: Returned an interception 41 yards for a score at Atlanta, 12/16/06. Returned a fumble 69 yards for a score at Philadelphia, 10/8/06. Returned a fumble 17 yards for a touchdown at Philadelphia, 1/2/11.

			WAF	₹E′S	PO	STSE	ASON	I RE	CO	RD				
Year Club	G	S	UT	Α	TT	S-Yds.	I-Yds.	PD	FF	FR	TD-Int.	TD-FR	S	Pts.
2006 Dallas	1	1	1	0	1	0-0	0-0	0	0	0	0	0	0	0
2007 Dallas	1	1	3	1	4	1-9	0-0	0	0	0	0	0	0	0
2009 Dallas	2	2	6	7	13	3-17	0-0	0	1	0	0	0	0	0
2014 Denver	1	1	3	1	4	0-0	0-0	0	0	Ó	0	0	Ó	0
2015 Denver	3	3	5	5	10	3.5-40	0-0	0	0	1	0	0	Ó	0
CAREER TOTALS	8	8	18	14	32	7.5-66	0-0	Ó	- 1	- 1	Ó	Ó	Ó	Ó
BRONCOS TOTALS	4	4	8	6	14	3.5-40	0-0	Ŏ	Ó	- 1	Ŏ	Ŏ	Ŏ	Ŏ



WARE A NINE-TIME PRO BOWLER

MOST PRO BOWL SELECTIONS AMONG ACTIVE NFL DEFENSIVE PLAYERS

Player	Pos.	No.
 DeMarcus Ware, Dal./Den. 	OLB/DE	9
Julius Peppers, Car./Chi./G.B.	OLB/DE	8
Darrelle Revis, N.E./T.B./NYJ	CB	7
Dwight Freeney, Ind./S.D./Ari.	OLB/DE	7

WARE'S SINGLE-GAME HIGHS

(Postseason in parentheses)

Tackles — 13, twice, last at Carolina, 10/2/1/12 (8 at Minnesota, 1/17/10). Sacks — 4 at Philadelphia, 10/30/11 (2, twice, last vs. Carolina, 2/7/16). Sack Yards — 27 at Philadelphia, 1/2/11 (24 vs. Carolina, 2/7/16). Interceptions — 1, three times, last at Kansas City, 11/30/14 (none). Interception return yards — 41 at Atlanta, 12/16/06 (none). Passes Defensed — 2, twice, last vs. St. Louis, 10/23/11 (none). Forced fumbles — 3 at Carolina, 12/24/05 (1 vs. Philadelphia, 1/9/10). Fumble recoveries — 1, eight times, last vs. Cincinnati, 12/28/15 (none).

WARE'S SACKS BY QUARTERBACK

	Figures in italics include postseason	totals	
QuarterbackSacks	Quarterback Sa	icks	Quarterback Sacks
Eli Manning14.5	Joe Flacco	.3.0	Ryan Fitzpatrick1.0
Donovan McNabb8.5	Matt Schaub	.3.0	Jeff García1.0
Michael Vick6.5	Andrew Luck	.3.0	Bruce Gradkowski1.0
Rex Grossman6.0	Ben Roethlisberger	.2.5	Kurt Warner1.0
Alex Smith 6.0	Shaun Hill	.2.5	Matt Leinart1.0
Drew Brees 5.0	Matt Moore	.2.0	Peyton Manning1.0
Tom Brady 4.5	Mark Sanchez		Jamie Martin1.0
Marc Bulger4.0	Vince Young	.2.0	Josh McCown1.0
Matt Hasselbeck 4.0	Mark Brunell	.2.0	Carson Palmer1.0
Kevin Kolb 4.0	Matt Cassel	.2.0	Tim Rattay1.0
Aaron Rodgers4.0	Sam Bradford		John Skelton1.0
Cam Newton 4.0	Matthew Stafford	.1.5	Geno Smith1.0
Matt Ryan 3.5	Trent Edwards	.1.5	Russell Wilson1.0
Brett Favre	Kerry Collins	.1.0	Derek Anderson1.0
Josh Freeman3.0	Todd Collins	.1.0	Teddy Bridgewater1.0
Colin Kaepernick 3.0	Jay Cutler		Logan Thomas
Jon Kitna 3.0	Andy Dalton	.1.0	Brandon Weeden0.5
Jason Campbell3.0	Jay Feeley	.1.0	Nick Foles 0.5
Jake Delhomme3.0	Philip Rivers		

WARE'S MULTIPLE-SACK GAMES (34)

*denotes win (Wa	are's teams are 22-11	, including the	postseason, when he red	ords multiple sacks i	n a game.)
Date	Opponent	S-Yds.	Date	Opponent	S-Yds.
12/24/05	at Carolina*	3-13	1/2/11	at Philadelphia*	3-27
12/31/06	vs. Detroit	3-11	9/11/11	at N.Y. Jets	2-11
9/23/07	at Chicago*	2-21	9/18/11	at San Francisco*	2-15
10/8/07	at Buffalo*	1.5-13.5	10/16/11	at New England	2-11
11/4/07	at Philadelphia*	1.5-7.5	10/30/11	at Philadelphia	4-23
12/22/07	at Carolina*	2-11.5	12/24/11	vs. Philadelphia	2-12
10/19/08	at St. Louis	3-15	1/1/12	at N.Y. Giants	1.5-12.5
11/27/08	vs. Seattle*	3-21	9/5/12	at N.Y. Giants*	2-21
12/14/08	vs. N.Y. Giants*	3-18	9/23/12	vs. Tampa Bay*	2-19
10/11/09	at Kansas City*	2-14	11/4/12	at Atlanta	1.5-1.5
10/25/09	vs. Atlanta*	2-10	9/15/13	at Kansas City	2-12
11/15/09	at Green Bay	2-7	9/22/13	vs. St. Louis*	2-12
12/19/09	at New Orleans*	2-9	9/7/14	vs. Indianapolis*	1.5-4.5
1/9/10	vs. Philadelphia*^	2-8	10/19/14	vs. San Francisco*	3-26
9/26/10	at Houston*	3-16	9/27/15	at Detroit*	1.5-9.5
10/10/10	vs. Tennessee	2-3	2/7/16	vs. Carolina*^	2-24
12/19/10	vs. Washington*	2-11	9/8/16	vs. Carolina	1.5-9.5
			^Playoff Game		

WARE A TWO-TIME NFL SACK LEADER

PLAYER TO LEAD THE NFL IN SACKS IN MULTIPLE SEASONS (SINCE 1982)

Player	Year 1	Year 2
Mark Gastineau, NYJ	1983 (19.0)	1984 (22.0)
Reggie White, Phi.	1987 (21.0)	1988 (18.0)
Kevin Greene, Pit./Car.	1994 (14.0)	1996 (14.5)
Michael Strahan, NYG	2001 (22.5)	2003 (18.5)
DeMarcus Ware, Dal.	2008 (20.0)	2010 (15.5)



DEMARCUS WARE'S 2016 GAME-BY-GAME

2016 D	ENVER (3-0)		T⊿	CKLE	ES						
Date	Opponent	P/S	UT	Α	TT	S-Yds.	I-Yds.	PD	FF	FR	
Sep 8	vs. Carolina*	Ś	2	1	3	1.5-9.5	0-0	0	0	0	
Sep 18	vs. Indianapolis*	S	0	1	1	0.5-3.5	0-0	0	0	0	
Sep 25	at Cincinnati*			INA	CTIVE						
Presease	on Totals	2/2	2	2	4	2-13	0-0	0	0	0	



DEKODA WATSON

LINEBACKER

6-2 • 245 • 7TH YR. • FLORIDA STATE BORN: March 3, 1988, in Aiken, S.C.

HIGH SCHOOL: South Aiken (S.C.) High School ACQUIRED: Unrestricted Free Agent, 2016 NFL YEAR: 7th • YEAR WITH BRONCOS: 1st

NFL GAMES PLAYED/STARTED: 76/7 • POSTSEASON GP/GS: 4/0



WATSON AT A GLANCE:

- A seventh-year linebacker who played 76 regular-season games (7 starts) and four postseason contests with Tampa Bay (2010-13), Jacksonville (2014), Dallas (2014), New England (2015) and Denver (2016).
- Totaled 83 tackles (66 solo), three sacks (19 yds.), one interception, four passes defensed, two forced fumbles and four fumble recoveries in addition to 40 special-teams stops in his first seven NFL seasons.
- Saw action in three regular-season games and two postseason contests for New England in 2015, contributing three special-teams tackles.
- Tallied eight tackles (3 solo) and six special-teams stops with Jacksonville (9 gms.) and Dallas (1 gm.) in 2014 in addition to appearing in two postseason contests with the Cowboys.
- Named NFC Special Teams Player of the Month (November, 2012) after totaling one blocked punt that led to a touchdown, one special-teams fumble recovery and two special-teams tackles.
- Opened 32-of-47 games at Florida State University, recording 184 tackles, 11.5 sacks, two interceptions, 10 passes defensed, three fumble recoveries and one safety in addition to blocking three kicks.
- Joined the Broncos as an unrestricted free agent on May 16, 2016.
- Selected by the Buccaneers in the seventh round (217th overall) of the 2010 NFL Draft.

CAREER TRANSACTIONS: Signed by Tampa Bay as a draft choice 6/18/10; Signed by Jacksonville as an unrestricted free agent 3/12/14; Released by Jacksonville 11/11/14; Signed by Dallas 11/14/14; Released by Dallas 5/8/15; Signed by New England 5/12/15; Released by New England 8/31/15; Signed by New England 9/16/15; Released by New England 12/29/15; Signed by Denver as an unrestricted free agent 5/16/16.



2016: Watson made his Broncos debut vs. Car. (9/8)... Saw action vs. Ind. (9/18)... Notched one solo tackle and one special-teams stop at Cin. (9/25).

2015: Watson appeared in three regular-season games and two postseason contests with New England... Signed by New England prior to Week 2 after competing wit the Patriots in training camp... Saw action in two games in Weeks 2-3 before rejoining the club for Week 17 at Mia. (1/3)... Contributed two special-teams tackles in three regular-season games... Tallied one tackle and one special-teams stop in New England's AFC Divisional Playoff Game vs. K.C. (1/16).

2014: Watson played 10 regular season games with Jacksonville (9) and Dallas (1) and two postseason games for the Cowboys... Appeared in the Jaguars' first nine games, totaling eight tackles (3 solo) and six special-teams stops... Notched a career-best three special-teams tackles vs. Dal. (11/9)... Played one game with Dallas and was inactive for the rest of the regular season... Notched one special-teams tackle in two postseason contests with the Cowboys.

2013: Watson saw action in 15 regular-season games (3 starts) for Tampa Bay, setting career highs in tackles (37), solo stops (29) and sacks (2)... Added one interception, one forced fumble, one fumble recovery and five special-teams stops... Opened the last three games of his season, racking up 17 tackles (15 solo), one forced fumble and one special-teams stop... Posted a career-best 11 tackles (9 solo) vs. S.F. (12/15).

2012: Watson appeared in all 16 regular-season games for Tampa Bay and made two solo defensive tackles in addition to seven special-teams stops... Blocked a pair of punts and recovered two fumbles on special teams... Named Special Teams Player of the Month for November after contributing one blocked punt that led to a touchdown, one special-teams fumble recovery and two special-teams tackles in Tampa Bay victories... Blocked a punt that was returned for a touchdown vs. S.D. (11/11)... Recovered a special-teams fumble at Car. (11/18) and vs. Phi. (12/9).

2011: Watson played 14 regular-season games (2 starts) for Tampa Bay, tallying 17 tackles (15 solo), one sack (7 yds.), two passes defensed, one forced fumble, one fumble recovery and six special-teams stops...

Returned a fumble seven yards for a touchdown vs. Dal. (12/17).

2010: Selected by Tampa Bay in the seventh round (217th overall) of the 2010 NFL Draft, Watson appeared in 15 games (1 start) as a rookie... Posted 18 tackles (16 solo) and one pass defensed in addition to 13 special-teams stops... Tallied multiple special-teams tackle in four games... Made his NFL debut vs. Cle. (9/12)... Started his first career game vs. Car. (11/14) and made three solo tackles.

COLLEGE: Watson started 32-of-47 games at Florida State University, recording 184 tackles, 11.5 sacks, two interceptions, 10 passes defensed, three fumble recoveries and one safety in addition to blocking three kicks... Named a team captain and second-team All-Atlantic Coast Conference selection as a senior after registering 65 tackles, 6.5 sacks, one pass defensed and one fumble recovery.

PERSONAL: Watson attended South Aiken (S.C.) High School, where he played defensive end... Registered 225 tackles, 61.0 tackles for loss and 29.0 sacks over his junior and senior seasons, earning Prep Star All-Region honors and was named to the *Orlando Sentinel* All-Southern Team... Competed in track and field as a sprinter... Traveled to Costa Rica on a mission trip in March 2012 to promote the game of football and lend support to underprivileged communities... Graduated from Florida State with a degree in social science... Dekoda Watson was born on March 3. 1988. in Aiken. S.C.

	WATSON'S REGULAR SEASON RECORD														
Year	Club	G	S	UT	Α	TT	S-Yds.	I-Yds.	PD	FF	FR	TD-Int.	TD-FR	S	Pts.
2010	Tampa Bay	15	1	16	2	18	0-0	0-0	1	0	0	0	0	0	0
2011	Tampa Bay	14	2	15	2	17	1-7	0-0	2	1	1	0	1	0	6
2012	Tampa Bay	16	0	2	0	2	0-0	0-0	0	0	2	0	0	0	0
2013	Tampa Bay	15	3	29	8	37	2-12	1-0	1	1	1	0	0	0	0
2014	Jac./Dal.	10	1	3	5	8	0-0	0-0	0	0	0	0	0	0	0
2015	New Englan	d 3	0	0	0	0	0-0	0-0	0	0	0	0	0	0	0
2016	Denver	3	0	1	0	1	0-0	0-0	0	0	0	0	0	0	0
CARE	R TOTALS	76	7	66	17	83	3-19	1-0	4	2	4	0	1	0	6

ADDITIONAL STATISTICS: Special-teams tackles — 2010 (13), 2011 (6), 2012 (7), 2013 (5), 2014 (4), 2015 (2), 2016 (1), TOTAL (40).

			W	ATS	ON	'S P	OSTS	EASC	NR	REC	OR	D			
Year	Club	G	S	UT	Α	TT	S-Yds.	I-Yds.	PD	FF	FR	TD-Int.	TD-FR	S	Pts.
2014	Dallas	2	0	0	0	0	0-0	0-0	0	0	0	0	0	0	0
2015	New England	2	0	0	0	0	0-0	0-0	0	0	0	0	0	0	0
CAREE	R TOTALS	4	0	0	1	- 1	0-0	0-0	0	0	0	0	0	0	0

ADDITIONAL STATISTICS: Special-teams tackles — 2014 (1), 2015 (1), TOTAL (2).

WATSON'S SINGLE-GAME HIGHS

(Postseason in parentheses)

Tackles — 11 vs. San Francisco, 12/15/13 (1 vs. Kansas City, 1/16/16). Sacks — 1, three times, last at Detroit, 11/24/13 (none). Sack yards — 11 at New York Jets, 9/8/13 (none). Special Teams Tackles — 3 vs. Dallas, 11/9/14 (1, twice, last vs. Kansas City, 1/24/16).

DEKODA WATSON'S 2016 GAME-BY-GAME

2016 D	ENVER (3-0)		T⊿	CKLE	ES					
Date	Opponent	P/S	UT	Α	TT	S-Yds.	I-Yds.	PD	FF	FR
Sep 8	vs. Carolina*	P	0	0	0	0-0	0-0	0	0	0
Sep 18	vs. Indianapolis*	Р	0	0	0	0-0	0-0	0	0	0
Sep 25	at Cincinnati*	Р	1	0	1	0-0	0-0	0	0	0
Season 1	Totals	3/0	1	0	1	0-0	0-0	0	0	0



KAYVON WEBSTER

CORNERBACK

5-11 • 198 • 4th Yr. • South Florida

BORN: Feb. 1, 1991, in Opa-Locka, Fla.

HIGH SCHOOL: Monsignor Pace High School, Opa-Locka, Fla.

Acquired: Draft #3 (90th overall), 2013

NFL Year: 4th • Year with Broncos: 4th

NFL GAMES PLAYED/STARTED: 44/2 • POSTSEASON GP/GS: 7/0

WEBSTER AT A GLANCE:

- A fourth-year cornerback who played 44 games (2 starts) and seven postseason contests during his first four NFL seasons with the Broncos, tallying 61 tackles (55 solo), one interception (10 yds.), 12 passes defensed and one forced fumble.
- Tied for the team-lead with nine special teams tackles for Denver in 2015.
- Recorded 19 tackles (18 solo) and two passes defense in 12 games for the Broncos in 2014.
- Appeared in 14 regular-season games (2 starts) as a rookie in 2013, totaling 38 tackles (34 solo), one interception (10 yds.), nine passes defensed and one forced fumble.
- Saw action in 49-of-50 possible games (32 starts) during his career at the University of South Florida and totaled 190 tackles (136 solo), two sacks (39 yds.), three interceptions (34 yds.), 18 passes defensed, four forced fumbles and two fumble recoveries.
- Earned first-team All-Big East Conference recognition following his senior season in which he led the Bulls with a career-high 82 tackles (61 solo) and added forced three fumbles.
- Clocked at 4.34 seconds in the 40-yard dash as one of the most physically gifted players in the 2013 draft class.
- Selected by the Broncos in the third round (90th overall) of the 2013 NFL Draft.

CAREER TRANSACTIONS: Signed by Denver as a draft choice 6/13/13.



2016: Webster was named special-teams captain by his teammates... Posted one solo tackle and one special-teams stop vs. Car. (9/8)... Notched one tackle vs. Ind. (9/18)... Played at Cin. (9/25).

2015: Webster tied for the team-lead with nine special teams tackles and added two passes defensed while playing 15 games in the regular season... Contributed on defense and special teams in Denver's three postseason contests, downing two punts inside the 5-yard line, forcing one muffed punt and adding two special-teams stops... Posted one solo tackle and one pass defensed vs. S.D. (1/3)... Recorded one special-teams stop and downed a punt inside the 5-yard line in Denver's AFC Divisional Playoff Game vs. Pit. (1/17)... Notched two tackles and one pass defensed in Denver's AFC Championship Game vs. N.E. (1/24)... Posted one special-teams tackle in Denver's Super Bowl 50 victory vs. Car. (2/7).

2014: Webster played 12 regular-season games, totaling 19 tackles (18 solo), two passes defensed and four special-teams stops... Recorded a season-high four solo tackles at NYJ (10/12) and matched that total six weeks later vs. Mia. (11/23)... Missed Games 12-14 with a shoulder injury sustained against the Dolphins... Recorded a career-high two passes defensed vs. Oak. (12/28).

2013: Selected by the Broncos in the third round (90th overall) of the 2013 NFL Draft, Webster played 14 games (2 starts) as a rookie, finishing with 38 tackles to go along with one interception (10 yds.), nine passes defensed, one forced fumble and two special-teams stops... Appeared in all three postseason contests for Denver... Made a pair of special-teams stops in Denver's Week 2 win at NYG (9/15)... Made his first NFL start at Dal. (10/6) and forced a fumble... Intercepted his first career pass vs. Jac. (10/13).

COLLEGE: Webster played 49-of-50 possible games (32 starts) at the University of South Florida, totaling 190 career tackles (136 solo), two sacks (39 yds.), three interceptions (34 yds.), 18 passes defensed, four forced fumbles and two fumble recoveries... Opened 11-of-12 games as a senior and was named a first-team All-Big East Conference selection after becoming the league's only cornerback to lead his team in tackles (82)... Started all 11 games played for the Bulls as a junior and was a second-team all-conference pick after tallying 49 tackles (36 solo), two interceptions, nine passes defensed, one forced fumble and one fumble recovery.

PERSONAL: Webster was a two-time All-Dade County selection in football as a two-way player for Monsignor Pace High School in Opa-Locka, Fla... Caught 30 passes for 500 yards (16.7 avg.) and eight touchdowns on offense in addition to posting 65 tackles, four sacks, seven forced fumbles and 10 fumble recoveries on defense as a senior... Graduated from South Florida with a degree in health science... Kayvon Webster was born on Feb. 1, 1991, in Opa-Locka, Fla.

WEBSTER'S REGULAR SEASON RECORD														
Year Club	G	S	UT	Α	TT	S-Yds.	I-Yds.	PD	FF	FR	TD-Int.	TD-FR	S	Pts.
2013 Denver	14	2	34	4	38	0-0	1-10	9	1	0	0	0	0	0
2014 Denver	12	0	18	1	19	0-0	0-0	2	0	0	0	0	0	0
2015 Denver	15	0	2	0	2	0-0	0-0	2	0	0	0	0	0	0
2016 Denver	3	0	1	1	2	0-0	0-0	0	0	0	0	0	0	0
CAREER TOTALS	44	2	55	6	61	0-0	1-10	13	- 1	0	0	0	0	0
ADDITIONAL STAT	TISTICS.	: Speci	al-teams	tackle	es — 20	113 (2), 201	4 (4), 2013	5 (9), 20	016 (1), TOT.	AL (16).			

WEBSTER'S POSTSEASON RECORD														
Year Club	G	S	UT	Α	TT	S-Yds.	I-Yds.	PD	FF	FR	TD-Int.	TD-FR	S	Pts.
2013 Denver	3	0	0	0	0	0-0	0-0	0	0	0	0	0	0	0
2014 Denver	1	0	0	0	0	0-0	0-0	0	0	0	0	0	0	0
2015 Denevr	3	0	2	0	2	0-0	0-0	- 1	0	0	0	0	0	0
CAREER TOTALS	7	0	2	0	2	0-0	0-0	1	0	0	0	0	0	0

ADDITIONAL STATISTICS: Special-teams tackles — 2015 (1), TOTAL (1).

WEBSTER'S SINGLE-GAME HIGHS

(Postseason in parentheses)

Tackles — 5, three times, last vs. San Diego, 12/12/13 (2 vs. New England, 1/24/16). Interceptions — 1 vs. Jacksonville, 10/13/13 (none). Interception return yards — 10 vs. Jacksonville, 10/13/13 (none). Passes Defensed — 2 vs. Oakland, 12/28/14 (1 vs. New England, 1/24/16).

KAYVON WEBSTER'S 2016 GAME-BY-GAME

				(*		ionou)					
2016 D	ENVER (3-0)		T₽	CKLE	ES						
Date	Opponent	P/S	UT	Α	TT	S-Yds.	I-Yds.	PD	FF	FR	
Sep 8	vs. Carolina*	Р	1	0	1	0-0	0-0	0	0	0	
Sep 18	vs. Indianapolis*	Р	0	1	1	0-0	0-0	0	0	0	
Sep 25	at Cincinnati*	Р	0	1	1	0-0	0-0	0	0	0	
Preseas	on Totals	3/0	1	1	2	0-0	0-0	0	0	0	



DARRION WEEMS

OFFENSIVE LINE

6-5 • 310 • 4TH YR. • OREGON

BORN: Sept. 4, 1988, in Winnetka, Calif.

HIGH SCHOOL: William Howard Taft High School, Los Angeles

Acquired: Free Agent, 2016

NFL YEAR: 4th • YEAR WITH BRONCOS: 1st

NFL GAMES PLAYED/STARTED: 4/0

WEEMS AT A GLANCE:

- A fourth-year offensive tackle who has played three games with Dallas (2015) and Denver (2016).
- Saw action in one game with Dallas between 2012-15 after spending time competing on practice squads with Indianapolis (2012) and Denver (2012).
- Appeared in 39 games (22 starts) at the University of Oregon, opening all 14 games as a senior and helping the Ducks rank third nationally in scoring.
- Joined the Broncos as a free agent on Jan. 13, 2016.
- Entered the NFL with Minnesota as a college free agent on May 4, 2012.

CAREER TRANSACTIONS: Signed by Minnesota as a college free agent 5/4/12; Waived by Minnesota 7/24/12; Signed by New England 7/27/12; Waived by New England 8/31/12; Signed by Indianapolis (practice squad) 9/3/12; Waived by Indianapolis 9/18/12; Signed by Denver (practice squad) 10/2/12; Signed by Dallas (active roster) 12/6/12; Waived by Dallas 9/15/15; Signed by Dallas (practice squad) 9/17/15; Signed by Denver 1/13/16.



2016: Weems made his Broncos debut vs. Car. (9/8)... Played 63 snaps at right guard after entering the game in the first quarter vs. Ind. (9/18)... Saw action on offense and special teams at Cin. (9/25).

2015: Weems appeared in one game with Dallas before spending 15 weeks competing on the Cowboy's practice squad... Appeared in his first career game in the team's season-opener vs. NYG (9/13).

2014: Weems was inactive for two games with Dallas before being placed on injured reserve (shoulder).

2013: Weems was inactive for all 16 regular season games with Dallas.

2012: Weems, who entered the NFL with Minnesota as a college free agent, spent the last four weeks of the season on Dallas' active roster... Competed in training camp with New England before being waived before the start of the regular season... Spent time on practice squads with Indianapolis and Denver before being signed to Dallas' active roster on Dec. 6.

COLLEGE: Weems saw action in 39 games (22 starts) at the University of Oregon... Opened all 14 games at left tackle as a senior, helping the Ducks rank third in the nation in scoring, fifth in rushing and sixth in total offense... Started 7-of-11 games as a junior, seeing time at both tackle positions and blocking for the nation's top-ranked scoring offense (47.0 ppg) and total offense (530.7 ypg).

<u>PERSONAL:</u> Weems attended William Howard Taft High School in Los Angeles... Began his high school career at McMain High School in New Orleans before moving to Los Angeles after Hurricane Katrina in 2005... Daririon Weems was born on Sept. 4, 1998, in Winnetka, Calif.

WEEMS' REGULAR SEASON RECORD

Year	Club	G	S
2012	Dallas	0	0
2013	Dallas	0	0
2014	Dallas	0	0
2015	Dallas	1	0
2016	Denver	3	0
CAREE	R TOTALS	4	0



SYLVESTER WILLIAMS

NOSE TACKLE

6-2 • 313 • 4TH YR. • NORTH CAROLINA BORN: Nov. 21, 1988, in Jefferson City, Mo.

HIGH SCHOOL: Jefferson City (Mo.) High School

Acquired: Draft #1 (28th overall), 2013

NFL Year: 4th • Year with Broncos: 4th

NFL GAMES PLAYED/STARTED: 47/35 • POSTSEASON GP/GS: 7/6



- A fourth-year nose tackle who appeared in 47 regular-season games (35 starts) and seven postseason contests (6 starts) for the Broncos during his first four NFL seasons.
- Opened all 15 games played in 2015, finishing with a career-best 25 tackles (18 solo) and 2.5 sacks (6 yds.) for the league's top-ranked defense (283.1 ypg).
- Started 13-of-16 games for Denver in 2014 and totaled 21 tackles (17 solo) for the league's second-ranked run defense that yielded the fewest rushing yards per game (79.8) in team history.
- Played 13 regular-season games (4 starts) and started all three postseason contests during his rookie campaign in 2013, totaling 19 tackles (12 solo), two sacks (8 yds.) and one fumble recovery.
- Opened all 45 games played during his collegiate career at the University of North Carolina (2011-12) and Coffeyville Community College (2009-10).
- Recognized as a first-team All-America and All-Atlantic Coast Conference selection following
 his senior campaign for the Tar Heels in which his six sacks tied for the league lead among
 defensive tackles.
- Started all 20 contests at Coffeyville C.C., working his way up from a walk-on in 2009 to a first-team All-Kansas Jayhawk Community College Conference pick in 2010.
- Selected by the Broncos in the first round (28th overall) of the 2013 NFL Draft.

CAREER TRANSACTIONS: Signed by Denver as a draft choice 7/25/13.



2016: Williams made one solo tackle vs. Car. (9/8)... Started at nose tackle vs. Ind. (9/18) and at Cin. (9/25). 2015: Williams opened all 15 regular-season games played in 2015, finishing with a career-best 25 tackles (18 solo) and 2.5 sacks (6 yds.)... Tallied a pair of tackles and one pass defensed in Denver's three postseason contests... Posted three tackles (2 solo) and one sack (2 yds.) at Det. (9/27)... Notched 0.5 sacks (4 yds.) and four tackles (3 solo) vs. Min. (10/4)... Blocked a 38-yard field goal and made one tackle at Oak. (10/11)... Posted two tackles (1 solo) and one pass defensed in Denver's Super Bowl 50 victory vs. Car. (2/7).

2014: Williams played all 16 regular-season games (13 starts), totaling 21 tackles (17 solo) and one pass defensed... Contributed to a defensive line that allowed just 79.8 rushing yards per game in 2014—the lowest single-season figure in team history and second-best mark in the NFL in 2014.

2013: Selected by the Broncos in the first round (28th overall) of the 2013 NFL Draft, Williams played 13 games (4 starts) as a rookie, totaling 19 tackles (12 solo), two sacks (8 yds.), five tackles for a loss and one fumble recovery... Contributed two special-teams tackles during the regular season... Started all three playoff games for Denver and recorded three tackles (2 solo)... Posted one solo tackle for a loss in his NFL debut vs. Bal. (9/5)... Made his first NFL start vs. Ten. (12/8)... Registered his first career sack and tallied a career-best five tackles vs. S.D. (12/12)... Led the Broncos with three tackles for a loss at Hou. (12/22)... Recovered his first career fumble at Oak. (12/29).

COLLEGE: Williams started all 45 games played during his collegiate career at the University of North Carolina (2011-12) and Coffeyville Community College (2009-10), totaling 184 tackles (84 solo), 15.5 sacks (89 yds.), one interception, five passes defensed, two forced fumbles and four blocked kicks... Named a first-team All-America and All-Atlantic Coast Conference selection following his senior campaign for the Tar Heels in which his six sacks tied for the league lead among defensive tackles... Started all 13 games in his first season at North Carolina in 2011 and was the recipient of the team's Jeffrey Cowell Memorial Award given to the outstanding first-year player for the defense... Opened all 20 contests at Coffeyville C.C., working his way up from a walk-on in 2009 to a first-team All-Kansas Jayhawk Community College Conference pick in 2010.

<u>PERSONAL</u>: Williams played just one season of prep football at Jefferson City (Mo.) High School, making the team as a 310-pound senior and helping the school achieve a final ranking of No. 12 in the state and win the Freelance Football League title... Graduated from North Carolina with a degree in communications... Worked the night shift at Modine Manufacturing Company making radiator parts for large trucks before enrolling in college and pursuing a career in football... Sylvester Williams was born on Nov. 21, 1988, in Jefferson City, Mo.

		_ \	WIL	LIAN	/IS	REC	iULAF	SEA	501	N R	EC	ORD			
Year Clu	b	G	S	UT	Α	TT	S-Yds.	I-Yds.	PD	FF	FR	TD-Int.	TD-FR	S	Pts.
2013 Den	ver	13	4	12	7	19	2-8	0-0	0	0	1	0	0	0	0
2014 Den	ver	16	13	17	4	21	0-0	0-0	1	0	0	0	0	0	0
2015 Den	ver	15	15	18	7	25	2.5-6	0-0	0	0	0	0	0	0	0
2016 Den	ver	3	3	1	0	1	0-0	0-0	0	0	0	0	0	0	0
CARFER TO	PIATE.	47	35	47	18	65	4 5-16	0-0	- 1	Π	- 1	n	n	n	n

ADDITIONAL STATISTICS: Special-teams tackles — 2013 (2), TOTAL (2). Blocked FG— 2015 (1), TOTAL (1).

		W	ILLI	AM	S' P	OSTS	EASC	NF	REC	OR	D			
Year Club	G	S	UT	Α	TT	S-Yds.	I-Yds.	PD	FF	FR	TD-Int.	TD-FR	S	Pts.
2013 Denver	3	3	2	1	3	0-0	0-0	0	0	0	0	0	0	0
2014 Denver	1	0	1	0	1	0-0	0-0	0	0	0	0	0	0	0
2015 Denver	3	3	1	1	2	0-0	0-0	1	0	0	0	0	0	0
CAREER TOTALS	7	6	4	2	6	0-0	0-0	- 1	0	0	0	0	0	0

WILLIAMS' SINGLE-GAME HIGHS

(Postseason in parentheses)

 $\label{eq:total condition} \textbf{Tackles} - 5, \text{ twice, last at Houston, } 12/22/13 \ (2, \text{ twice, last vs. Carolina, } 2/7/16). \textbf{Sacks} - 1, \text{ four times, last vs. Kansas City, } 11/15/15 \ (\text{none}). \textbf{Sack yards} - 8 \ \text{at Houston, } 12/22/13 \ (\text{none}).$

SYLVESTER WILLIAMS' 2016 GAME-BY-GAME

2016 D	ENVER (3-0)		T/	CKLE	ES					
Date	Opponent	P/S	UT	Α	TT	S-Yds.	I-Yds.	PD	FF	FR
Sep 8	vs. Carolina*	S	1	0	1	0-0	0-0	0	0	0
Sep 18	vs. Indianapolis*	S	0	0	0	0-0	0-0	0	0	0
Sep 25	at Cincinnati*	S	0	0	0	0-0	0-0	0	0	0
Season 1	Intale	3/3	1	n	1	0-0	0-0	n	n	n



BILLY WINN

DEFENSIVE END

6-4 • 300 • 5TH YR. • **B**OISE **S**TATE **B**ORN: April 15, 1989, in Las Vegas

HIGH SCHOOL: Las Vegas (Nev.) High School

Acquired: Unrestricted Free Agent (Indianapolis), 2016

NFL YEAR: 4th • YEAR WITH BRONCOS: 4th

NFL GAMES PLAYED/STARTED: 55/21

WINN AT A GLANCE:

- A fifth-year defensive end who saw action in 55 games (21 starts) in his first four NFL seasons with Cleveland (2012-14), Indianapolis (2015) and Denver (2016).
- Posted 94 tackles (62 solo), three sacks (19 yds.), two interceptions, five passes defensed, two forced fumbles and four fumble recoveries in his career.
- Played 12 games (3 starts) for Indianapolis in 2015, registering 14 tackles (6 solo) and two fumble recoveries before being placed on injured reserve on Dec. 21, 2015.
- Spent the first three seasons of his career and the 2015 preseason with Cleveland before being traded to Indianapolis on Sept. 11, 2015.
- Started 41-of-53 games at Boise State University, totaling 131 career tackles, 15.5 sacks, four fumble recoveries and one forced fumble.
- Joined the Broncos as an unrestricted free agent on Aug. 1, 2016.
- Selected by Cleveland in the sixth round (205th overall) of the 2012 NFL Draft.

CAREER TRANSACTIONS: Signed by Cleveland as a draft choice 5/11/12; Traded to Indianapolis 9/11/15; Signed by Denver 8/1/16.



2016: Winn made his Broncos debut vs. Car. (9/8)... Posted one solo tackle vs. Ind. (9/18) and at Cin. (9/25). 2015: Winn played 12 games (3 starts) for Indianapolis after being acquired in a trade before the start of the regular season... Spent training camp competing with the Browns... Recorded 14 tackles (11 solo) and two fumble recoveries... Matched a career-high with five tackles vs. N.O. (10/25)... Placed on injured reserve on Dec. 21.

2014: Winn saw action in 13 games (5 starts) for Cleveland, totaling a career-best 31 tackles (17 solo), one interception, one forced fumble and one blocked field goal... Blocked a 31-yard field goal vs. T.B. (11/2)... Picked off Cam Newton vs. Car. (12/21).

2013: Winn played 11 games (3 starts) for Cleveland, posting 30 tackles (21 solo), two sacks (13 yds.) and one forced fumble... Saw action at fullback in goaline situations... Forced a fumble that led to a touchdown vs. Chi. (12/15).

2012: Selected Browns in the sixth round (205th overall) of the 2012 NFL Draft, Winn started 10-of-16 games played... Tallied 26 tackles (19 solo), one sack (6 yds.), one interception and two fumble recoveries... Made his NFL debut and earned his first start vs. Phi. (9/9)... Recorded first career fumble recovery and returned it 35 yards vs. Cin. (10/14)... Notched his first sack vs. S.D. (10/28)... Posted his first interception vs. Pit. (11/25).

COLLEGE: Winn opened 41-of-53 games at Boise State University, totaling 131 career tackles, 15.5 sacks, four fumble recoveries and one forced fumble... Tallied 33 tackles, three sacks and one fumble recovery as a senior... Posted 28 tackles and 4.5 sacks as a junior... Named to the second-team All-Mountain West Conference team as a sophomore after notching 44 tackles, six sacks and three passes defensed.

PERSONAL: Winn attended Las Vegas (Nev.) High School where he was named an all-state first-team choice as a senior after recording 18.0 sacks, three forced fumbles and two fumble recoveries... Lettered in wrestling and track... Played in the East-West All-American Bowl following his senior season... Billy Winn was born on April 15, 1989, in Las Vegas.

			WI	NN'	5 R	EGU	LAR S	SEAS	ON	RE	COF	RD			
Year	Club	G	S	UT	Α	TT	S-Yds.	I-Yds.	PD	FF	FR	TD-Int.	TD-FR	S	Pts.
2012	Cleveland	16	10	19	7	26	1-6	1-0	3	0	2	0	0	0	0
2013	Cleveland	11	3	18	3	21	2-13	0-0	0	1	0	0	0	0	0
2014	Cleveland	13	5	17	14	31	0-0	1-0	2	0	0	0	0	0	0
2015	Indianapolis	12	3	6	8	14	0-0	0-0	0	0	2	0	0	0	0
2016	Denver	3	0	2	0	2	0-0	0-0	0	0	0	0	0	0	0
CARE	ER TOTALS	55	21	62	32	94	3-19	2-0	5	2	4	0	0	0	0

9




WINN'S SINGLE-GAME HIGHS

(Postseason in parentheses)

BILLY WINN'S 2016 GAME-BY-GAME

2016 D	ENVER (3-0)		T⊿	CKLE	ES					
Date	Opponent	P/S	UT	Α	TT	S-Yds.	I-Yds.	PD	FF	FR
Sep 8	vs. Carolina*	Р	0	0	0	0-0	0-0	0	0	0
Sep 18	vs. Indianapolis*	P	1	0	1	0-0	0-0	0	0	0
Sep 25	at Cincinnati*	Р	1	0	1	0-0	0-0	0	0	0
Season 1	Totals	3/0	1	0	1	0-0	0-0	0	0	0



DEREK WOLFE

DEFENSIVE END

6-5 • 285 • 5th Yr. • CINCINNATI

BORN: Feb. 24, 1990, in Lisbon, Ohio

HIGH SCHOOL: Beaver Local High School, Lisbon, Ohio

Acquired: Draft #2a (36th overall), 2012

NFL Year: 5th • Year with Broncos: 5th

NFL GAMES PLAYED/STARTED: 58/58 • POSTSEASON GP/GS: 5/5

WOLFE AT A GLANCE:

- A fifth-year defensive lineman who started all 58 regular-season games played and five post-season contests during his first five NFL seasons with Denver, totaling 150 tackles (105 solo), 18.5 sacks (118 yds.), five passes defensed and one fumble recovery.
- Notched a career-best 49 tackles (35 solo) and 5.5 sacks (38.5 yds.) in 2015, finishing with at least half a sack in nine of his last 10 games (including the postseason).
- Named AFC Defensive Player of the Week after posting seven tackles (4 solo) vs. G.B. (11/1/15).
- Recorded 35 tackles (24 solo), 1.5 sacks (1 yd.), three passes defensed and one fumble recovery in addition to one blocked field goal for the Broncos in 2014.
- Opened all 16 contests in 2012 to join Barney Chavous (1973) as the only Broncos defensive linemen in team history to start every game as a rookie.
- Finished fourth on the team with six sacks (41 yds.) during his rookie campaign while participating in the seventh-most defensive snaps (903) on the club.
- Started his final 38 games at the University of Cincinnati, finishing fourth on the Bearcats' all-time list with 19.5 career sacks.
- Named Big East Conference co-Defensive Player of the Year and earned second-team All-America honors as a senior in 2011 after recording 9.5 sacks on the season and ranking first among Football Subdivision defensive tackles with 21.5 tackles for a loss.
- Selected by the Broncos in the second round (36th overall) of the 2012 NFL Draft.

CAREER TRANSACTIONS: Signed by Denver as a draft choice 5/21/12.



2016: Wolfe recorded two solo tackles vs. Car. (9/8)... Posted four tackles (3 solo), 1.5 sacks (3.5 yds.) and one pass defensed vs. Ind. (9/18)... Recorded four solo tackls at Cin. (9/25).

2015: Wolfe tallied a career-best 49 tackles (35 solo) and 5.5 sacks (38.5 yds.) while starting all 12 games played in the regular season... Posted 15 tackles (10 solo) and 2.5 sacks (15 yds.) in Denver's three postseason contests... Finished the regular season and postseason with at least half a sack in seven straight contests and in nine of his last 10 games overall... Named AFC Defensive Player of the Week after leading the team with seven tackles (3 solo) vs. G.B. (11/1)... Led the team with a career-best eight tackles (6 solo) and sacked Patriots QB Tom Brady for 4 yards vs. N.E. (11/29)... Took down Steelers QB Ben Roethlisberger (8 yds.) and added four tackles (1 solo) in Denver's AFC Divisional Playoff Game vs. Pit. (1/17)... Posted six solo tackles, one sack (2 yds.) and one pass defensed in Denver's AFC Championship Game vs. N.E. (1/24)... Tallied five tackles (3 solo) and 0.5 sacks (5 yds.) in Denver's Super Bowl 50 victory vs. Car. (2/7).

2014: Wolfe started all 16 regular-season games for the second time in his career, totaling 35 tackles (24 solo), 1.5 sacks (1 yd.) and one pass defensed... Contributed to a defensive line that allowed just 79.8 rushing yards per game—the lowest single-season figure in team history and second-best mark in the NFL in 2014... Recorded season highs with five tackles each at NYJ (10/12) and N.E. (11/2)... Blocked his first career field goal at S.D. (12/14).

2013: Wolfe started the first 11 games for Denver, registering 16 tackles (11 solo) and four sacks (34 yds.) before missing six games and being placed on injured reserve (illness) on Jan. 14... Made a pair of tackles behind the line of scrimmage vs. Bal. (9/5)... Recovered his first career fumble and sacked quarterback Robert Griffin III vs. Was. (10/27).

2012: Wolfe opened all 16 regular-season games as well as Denver's postseason contest to join Barney Chavous (1973) as the only defensive linemen in Broncos history to start every game as a rookie... Finished third on the team with six sacks (41 yds.) and added 40 tackles (26 solo) while playing 903 defensive snaps... Became just the sixth Broncos rookie to register a sack in the team's season opener as he dropped quarterback Ben Roethlisberger for a 9-yard loss vs. Pit. (9/9)... Sacked quarterback Brady Quinn for a 5-yard loss in the second quarter vs. K.C. (12/30) to mark his third consecutive game with a quarterback takedown... Made three tackles in Denver's AFC Divisional Playoff Game vs. Bal. (1/12).

95

COLLEGE: Wolfe played 45 career games at the University of Cincinnati, starting his final 38 contests and totaling 161 tackles (89 solo), 19.5 sacks (126 yds.), two passes defensed, three forced fumbles and three fumble recoveries... Finished fourth on the school's all-time sack list... Named Big East Conference co-Defensive Player of the Year and a second-team All-America selection after totaling 70 tackles (37 solo), 9.5 sacks (66 yds.), two forced fumbles and one fumble recovery as a senior... Ranked fifth in the nation with 21.5 tackles for a loss—a total that represented the fourth-most in school history and the most by a Football Bowl Subdivision defensive tackle in 2011... Recorded 48 tackles (29 solo), four sacks (21 yds.) and one pass defensed as a junior to earn second-team all-conference honors from *The NFL Draft Report...* Contributed as a 13-game starter a as sophomore, totaling 41 tackles (21 solo), five sacks (32 yds.), one forced fumble and one fumble recovery... Played seven games at defensive tackle as a true freshman after being recruited to the Bearcats as an offensive tackle... Recognized as the All-American Strength and Conditioning Athlete of the Year by the National Strength and Conditioning Association (NSCA) in April 2011.

PERSONAL: Wolfe lettered three times as a defensive end, outside linebacker, tight end and offensive tackle at Beaver Local High School in Lisbon, Ohio, where he finished his prep career with 205 tackles... Collected 78 tackles and seven sacks as a senior in 2007 to earn Division III All-Ohio, All-Ohio Valley Athletic Conference, All-Eastern District and All-Ohio Valley Class AAAA first-team honors... Competed on the school's powerlifting team and qualified for the state finals as a junior and senior... Majored in criminal justice at Cincinnati and was named to the Big East Academic Honor Roll as a senior... Named the recipient of the 2015 Lou Holtz/Ohio Valley Hall of Fame Banquet's Lifetime Achievement Award... Derek J. Wolfe was born on Feb. 24. 1990. in Lisbon. Ohio.

			wo	LFE	'S I	REG	ULAR	SEAS	SON	RE		RD			
Year	Club	G	S	UT	Α	TT	S-Yds.	I-Yds.	PD	FF	FR	TD-Int.	TD-FR	S	Pts.
2012	Denver	16	16	26	14	40	6-41	0-0	2	0	0	0	0	0	0
2013	Denver	11	11	11	5	16	4-34	0-0	0	0	1	0	0	0	0
2014	Denver	16	16	24	11	35	1.5-1	0-0	1	0	0	0	0	0	0
2015	Denver	12	12	35	14	49	5.5-38.5	0-0	1	0	0	0	0	0	0
2016	Denver	3	3	9	1	10	1.5-3.5	0-0	1	0	0	0	0	0	0
CAREE	R TOTALS	58	58	105	45	150	18.5-118	0-0	5	0	1	Ō	0	0	0

ADDITIONAL STATISTICS: Blocked a field goal at San Diego, 12/14/14.

		V	VOL	FE'	5 PC	DSTSE	EASO	N R	EC	ORI)			
Year Club	G	S	UT	Α	TT	S-Yds.	I-Yds.	PD	FF	FR	TD-Int.	TD-FR	S	Pts.
2012 Denver	1	1	2	1	3	0-0	0-0	0	0	0	0	0	0	0
2014 Denver	1	1	2	1	3	0-0	0-0	0	0	0	0	0	0	0
2015 Denver	3	3	10	5	15	2.5-15	0-0	1	0	0	0	0	0	0
CAREER TOTALS	5	5	14	7	21	2.5-15	0-0	1	O	Ô	Ó	Ō	O	0

WOLFE'S SINGLE-GAME HIGHS

(Postseason in parentheses)

Tackles — 8 vs. New England, 11/29/15 (6 vs. New England, 1/24/16). Sacks — 1.5 vs. Indianapolis, 9/18/16 (1, twice, last vs. New England, 1/24/16). Sack yards — 15 vs. Oakland, 12/13/15 (8 vs. Pittsburgh, 1/17/16). Pass defensed — 1, three times, last at N.Y. Jets, 10/12/14 (1 vs. New England, 1/24/16). Fumble recoveries — 1, twice, last at Cincinnati, 11/4/12 (none). Fumble return yards — 1 vs. Washington, 10/27/13 (none).

DEREK WOLFE'S 2016 GAME-BY-GAME

2016 D	ENVER (3-0)		T₽	CKLE	ES						
Date	Opponent	P/S	UT	Α	TT	S-Yds.	I-Yds.	PD	FF	FR	
Sep 8	vs. Carolina*	S	2	0	2	0-0	0-0	0	0	0	
Sep 18	vs. Indianapolis*	S	3	1	4	1.5-3.5	0-0	1	0	0	
Sep 25	at Cincinnati*	S	4	0	4	0-0	0-0	0	0	0	
Season	Totals	3/3	9	1	10	1.5-3.5	0-0	1	0	0	



SAM BRENNER

CENTER

6-2 • 310 • 4TH YR. • UTAH

BORN: April 27, 1990, in Oceanside, Calif. **HIGH SCHOOL:** Oceanside (Calif.) High School

Acquired: Waivers (Miami), 2015

NFL YEAR: 4th • YEAR WITH BRONCOS: 2nd

NFL GAMES PLAYED/STARTED: 10/4 • POSTSEASON GP/GS: 0/0



- A fourth-year center who appeared in 10 games (4 starts) for Miami (2013-15) and Denver (2015) during his first three NFL seasons.
- Spent eight weeks of the 2015 regular season and the entire postseason on Denver's active roster after being claimed off waivers from Miami.
- Appeared in three contests for the Dolphins in 2015 after starting 4-of-7 games played for the club during his rookie season in 2013.
- Spent the majority of his second season in 2014 on the Dolphins' practice squad before appearing on the team's active roster for the final game of the season.
- Started 26-of-51 games for the University of Utah, allowing just two combined sacks during the course of his junior and senior campaigns.
- Assigned to the Broncos via waivers from Miami on Nov. 18, 2015.
- Entered the NFL with Miami as a college free agent on May 3, 2013.

CAREER TRANSACTIONS: Signed by Miami as a college free agent 5/3/13; Waived by Miami 8/31/13; Signed by Miami (practice squad) 9/2/13; Signed by Miami (active roster) 11/16/13; Waived by Miami 8/30/14; Signed by Miami (practice squad) 9/1/14; Signed by Miami (active roster) 12/23/14; Waived by Miami 9/5/15; Signed by Miami (practice squad) 9/6/15; Signed by Miami (active roster) 9/11/15; Waived by Miami 9/14/15; Signed by Miami (practice squad) 9/16/15; Signed by Miami (active roster) 9/26/15; Waived by Miami 11/7/15; Signed by Miami 11/10/15; Waived by Miami 11/17/15; Claimed off waivers by Denver 11/18/15.



2015: Brenner appeared in three games with Miami before being claimed off waivers by Denver on Nov. 18 and spending the rest of the regular season and postseason on the club's active roster... Was inactive in eight regular season games and all three of Denver's postseason contests.

2014: Brenner spent the first 16 weeks of the season on Miami's practice squad... Promoted to the active roster and was inactive for the club's season finale.

2013: Brenner, who entered the NFL as a college free agent with Miami, started 4-of-7 games played... Earned all four of his starts at left guard... Made his NFL debut and first career start vs. S.D. (11/17).

COLLEGE: Brenner was a two-year starter at the University of Utah, playing 50-of-51 possible games and earning 26 starts in his collegiate career... Allowed just two sacks in 25 games as a junior and senior... Named second-team All-Pacific 12 Conference as a senior after starting all 12 games at left tackle (10) and right guard (2)... Started 12 games at right guard and one game at left tackle as a junior.

PERSONAL: Brenner was a two-time first-team all-league, all-North County and all-California Interscholastic Federation selection at Oceanside (Calif.) High School... Played in the California Bowl All-Star game following his senior season... Sam Brenner was born on April 27, 1990, in Oceanside, Calif.

BRENNER'S REGULAR SEASON RECORD G S Year Club 2013 Miami 7 4 2014 Miami 0 0 3 Ō Mia./Den. 2015 **CAREER TOTALS** 10

BRENNER'S POSTSEASON RECORD

Year	Club	G	S
2015	Denver	0	0
CARE	ER TOTALS	0	0



VANCE WALKER

DEFENSIVE END

6-2 • 305 • 8th Yr. • GEORGIA TECH BORN: April 26, 1987, in Fort Mill, S.C. HIGH SCHOOL: Fort Mill (S.C.) High School ACQUIRED: Unrestricted Free Agent, 2015 NFL YEAR: 8th • YEAR WITH BRONCOS: 2nd

NFL GAMES PLAYED/STARTED: 104/32 • POSTSEASON GP/GS: 7/2



WALKER AT A GLANCE:

- An eighth-year defensive end who appeared in 104 regular-season games (32 starts) and seven postseason contests (2 starts) with Atlanta (2009-12), Oakland (2013), Kansas City (2014) and Denver (2015) during his first seven NFL seasons.
- Totaled 172 tackles (120 solo), 12 sacks (73 yds.), two passes defensed, three forced fumbles and one fumble recovery in his career.
- Produced multiple sacks in each of his last five seasons (2011-15), including two sacks (16 yds.) for the Broncos in 2015 while adding 33 tackles (22 solo).
- Started a personal-best 15 games for the Raiders in 2013, totaling a career-high 40 tackles (29 solo) and three sacks (15 yds.).
- Played 49 games (29 starts) for Georgia Tech, racking up 110 tackles (69 solo), 13 sacks, four forced fumbles and three fumble recoveries.
- Named a finalist for the 2008 Bednarik Award, presented annually to the nation's top defensive player, and was a first-team All-Atlantic Coast Conference selection his senior year.
- Joined the Broncos as a free agent on March 12, 2015.
- Selected by the Falcons in the seventh round (210th overall) of the 2009 NFL Draft.

CAREER TRANSACTIONS: Signed by Atlanta as a draft choice 6/5/09; Waived by Atlanta 9/5/09; Signed by Atlanta (practice squad) 9/6/09; Signed by Atlanta (active roster) 9/21/09; Signed by Oakland as an unrestricted free agent 3/18/13; Signed by Kansas City as an unrestricted free agent 3/14/14; Released by Kansas City 3/6/15; Signed by Denver 3/12/15.



2016: Walker saw action on defense and special teams at Chi. (8/11)... Placed on injured reserve on Aug. 19. 2015: Walker posted 33 tackles (22 solo) and two sacks (16 yds.) while playing 15 regular-season games (4 starts) in his first season in Denver... Notched five tackles (3 solo) in Denver's three postseason contests... Started and made three tackles in his Broncos debut vs. Bal. (9/13)... Recorded a career-best six tackles (3 solo) vs. K.C. (11/15)... Posted two tackles (1 solo) in Denver's AFC Divisional Playoff Game vs. Pit. (1/17)... Registered one solo stop in Denver's AFC Championship Game vs. N.E. (1/24)... Posted a pair of tackles (1 solo) in Denver's Super Bowl 50 victory vs. Car. (2/7).

2014: Walker played all 16 games (2 starts) with Kansas City, finishing with 19 tackles (14 solo) and two sacks (14 yds.)... Registered a season-high four tackles (3 solo) at Ari. (12/7)... Matched his career-high with five tackles (3 solo) at Cle. (10/18).

2013: Walker started all 15 games he appeared in for Oakland, totaling a career-high 40 tackles (29 solo), three sacks (15 yds.) and seven tackles for a loss... Tied his career high with five solo tackles, including one sack (6 yds.), at K.C. (10/13).

2012: Walker saw action in all 16 games (9 starts) for Atlanta, recording 32 tackles (21 solo), three sacks (20 yds.) and one forced fumble... Started both postseason contests and registered six tackles (4 solo) and one sack (8 yds.)... Posted a season-high four tackles each at S.D. (9/23) and at N.O. (11/11).

2011: Walker played all 16 games for Atlanta, totaling 18 tackles (13 solo), two sacks (8 yds.), one forced fumble and one fumble recovery... Posted his first career sack (4 yds.) at Hou. (12/4).

2010: Walker saw action in all 16 games (1 start) for Atlanta, recording 13 tackles (8 solo) and two passes defensed... Tied his career high with five tackles (4 solo) vs. Cin. (10/24)... Appeared in his first career post-season contest in Atlanta's NFC Divisional Playoff Game vs. G.B. (1/15).

2009: Selected by Atlanta in the seventh round (210th overall) of the 2009 NFL Draft, Walker played 10 games (1 start) and recorded 13 tackles (8 solo) and two passes defensed in his rookie campaign... Totaled a season-high three solo tackles vs. Was. (11/8).

COLLEGE: Walker saw action in 49 games (29 starts) at Georgia Tech and produced 110 tackles (69 solo), 13 sacks, four forced fumbles and three fumble recoveries during his career... Named a first-team All-Atlantic Coast Conference selection as a junior and a senior and was chosen as a finalist for the 2008 Bednarik

Award, presented annually to the nation's top defensive player.

PERSONAL: Walker prepped at Fort Mill (S.C.) High School, where he recorded 17.5 sacks and 41 tackles for loss as a senior... Vance Walker was born on April 26, 1987.

		1	WAI	_KEI	R'S	REC	ULAR	SEA	SON	I R	EC	ORD			
Year	Club	G	S	UT	Α	TT	S-Yds.	I-Yds.	PD	FF	FR	TD-Int.	TD-FR	S	Pts.
2009	Atlanta	10	1	13	2	15	0-0	0-0	2	0	0	0	0	0	0
2010	Atlanta	16	1	8	7	15	0-0	0-0	0	0	0	0	0	0	0
2011	Atlanta	16	0	13	5	18	2-8	0-0	0	1	1	0	0	0	0
2012	Atlanta	16	9	21	11	32	3-20	0-0	0	1	0	0	0	0	0
2013	Oakland	15	15	29	11	40	3-15	0-0	0	0	0	0	0	0	0
2014	Kansas City	16	2	14	5	19	2-14	0-0	0	0	0	0	0	0	0
2015	Denver	15	4	22	11	33	2-16	0-0	0	0	0	0	0	0	0
CARE	R TOTALS	104	32	123	16	172	12-73	0-0	2	2	1	0	0	0	0

			W	ALK	ER	S P	OSTS	EASO	NR	EC	OR	D			
Year	Club	G	S	UT	Α	TT	S-Yds.	I-Yds.	PD	FF	FR	TD-Int.	TD-FR	S	Pts.
2010	Atlanta	1	0	0	0	0	0-0	0-0	0	0	0	0	0	0	0
2011	Atlanta	1	0	0	0	0	0-0	0-0	0	0	0	0	0	0	0
2012	Atlanta	2	2	4	2	6	1-8	0-0	0	0	0	0	0	0	0
2015	Denver	3	0	3	2	5	0-0	0-0	Ó	0	Ó	0	0	0	0
CAREE	R TOTALS	7	2	7	4	11	1-8	0-0	O	0	Ô	Ó	Ō	0	0

WALKER'S SINGLE-GAME HIGHS

(Postseason in parentheses)

VANCE WALKER'S 2016 GAME-BY-GAME

2016 D	ENVER (0-0)		T⊿	CKLE	ES					
Date	Opponent	P/S	UT	Α	TT	S-Yds.	I-Yds.	PD	FF	FR
Aug 11	at Chicago*	P	0	0	0	0-0	0-0	0	0	0
Preseas	on Totals	1/0	0	0	0	0-0	0-0	0	0	0

DENVER BRONCOS / WEEK 3 / THROUGH MONDAY, SEPTEMBER 26, 2016

94

104

OPPONENTS

```
WON 3, LOST 0
                                                             * RUSHING
                                                                                               No. Yds
                                                                                                            Avg Long TD
09/08 W 21-20 Carolina
                                        76,843 C. Anderson
76,379 Booker
                                                                                              54 203
                                                                                                            3.8 28
                                                                                              16 62 3.9 12
09/18 W 34-20 Indianapolis
09/25 W 29-17
                                                                                              9
                     at Cincinnati
                                                  63,850 Siemian
                                                                                                     32
                                                                                                            3.6
                                                                                                                   11
                                                                                                                          Ω
10/02
                      at Tampa Bay
                                                           Janovich
                                                                                                2.
                                                                                                     30 15.0
                                                                                                                   28t.
                                                                                                                          1
                                                                                              1
10/09
                      Atlanta
                                                            Bibbs
                                                                                                           7.0
                                                          Norwood
TEAM
10/13
                      at San Diego
                                                                                                      0
                                                                                                            0.0
                                                                                                                    Ω
                                                                                                1
                                                                                             83 334
10/24
                      Houston
                                                                                                            4.0
                                                                                                                   28t
10/30
                     San Diego
                                                          OPPONENTS
                                                                                             82 383
                                                                                                           4.7 50
                    at Oakland
                                                                                           No. Yds
                                                           * RECEIVING
11/06
                                                                                                           Ava Lona TD
                                                          Sanders
11/13
                      at New Orleans
                                                                                              17
                                                                                                    205 12.1 41t
                                                                                             15 238 15.9
11/27
                    Kansas City
                                                          Thomas
                                                        C. Anderson
                                                                                              8 70 8.8 25t
                    at Jacksonville
12/04
                      at Tennessee
                                                                                                7
                                                                                                     74
12/11
                                                           Green
                                                                                                           10.6
                                                                                                                   18
                                                                                              3
                      New England
                                                          Norwood
                                                                                                    24
12/18
                                                                                                           8.0
                                                                                                                   9
                                                                                                                          0
                                                                                             3
2
2
12/25
                      at Kansas City
                                                          Latimer
                                                                                                     22 7.3 10
                      Oakland
01/01
                                                            Janovich
                                                                                                     24 12.0
                                                                                                                   13
                                                                                                    22 11.0 17
                                                            Booker
                             Denv.
                                           Opp.
                                66
                                           60
                                                                                                           4.5 8
TOTAL FIRST DOWNS
                                                        Phillips
                                                                                              2
                                                                                                     9
                               19 Heuerman
37 35 Taylor
10 6 Fowler
16/33 20/41 Bibbs
48.5 48.8 TEAM
1/1 1/2 OFFT
  Rushing
                                                        Heuerman
Taylor
                                                                                                     29
                                                                                                           29.0 29
                                                                                                1
  Passing
                                                                                                1
                                                                                                     20 20.0
                                                                                                                   2.0
  Penalty
                                                                                                1
                                                                                                     13 13.0 13
  3rd Down: Made/Att
                                                                                                      6
                                                                                                           6.0
                                                                                                                   6
                                                                                                1
                                                                                              63 756 12.0 55t
  3rd Down Pct.
                                                           OPPONENTS
                                                                                              60 597 10.0 30
  4th Down: Made/Att
                                  1/1
                                                1/2
                                 100.0 50.0
  4th Down Pct.

        4th Down Pct.
        100.0
        50.0
        * INTERCEPTIONS

        OSSESSION AVG.
        28:45
        31:15
        Talib

        OTAL NET YARDS
        1062
        918
        Parks

        Avg. Per Game
        354.0
        306.0
        Harris

        Total Plays
        182
        198
        TEAM

        Avg. Per Play
        5.8
        4.6
        OPPONENTS

        ET YARDS RUSHING
        334
        383
        * PUNTING

        Avg. Per Game
        111.3
        127.7
        Dixon

        Total Rushes
        83
        82
        TEAM

        ET YARDS PASSING
        728
        535
        OPPONENTS

        Avg. Per Game
        242.7
        178.3
        * PUNT RETURNS

        Sacked/Yards Lost
        5/28
        12/62
        Norwood

        Gross Yards
        756
        597
        Keo

        Att./Completions
        94/63
        104/60
        TEAM

        Completion Pct.
        67.0
        57.7
        OPPONENTS

        Had Intercepted
        3
        3
        * KICKOFF RETURN

        UNTS/AVERAGE
        10/46.9
        13/54.5
        Latimer
    </tr
                                                           * INTERCEPTIONS
                                                                                             No. Yds Avg Long TD
                                                                                              1 46 46.0
1 1 1.0
POSSESSION AVG.
                                                                                                                  46t
TOTAL NET YARDS
                                                                                                                  1
                                                                                               1 0 0.0
                                                                                                                   Ω
                                                                                                    47 15.7
                                                                                               3
                                                                                                                   46t.
                                                                                              3 24 8.0 19
NET YARDS RUSHING
                                                                                   No. Yds Avg Net TB In Lg B
                                                                                     10 469 46.9 41.3 2 1 54 0
                                                                                    10 469 46.9 41.3 2 1 54 0
Total Rushes
NET YARDS PASSING
                                                                                    13 709 54.5 43.5 4 4 76 0
                                                                                          Ret FC Yds Avg Long TD
                                                                                                     63 12.6 15 0
                                                                                             5 1
                                                                                              0 1
                                                                                                       0
                                                                                                            --- ---
                                                                                             5 2 63 12.6 15 0
4 1 16 4.0 8 0
                                                           * KICKOFF RETURNS
                                                                                            No. Yds Avg Long TD
                                             13/54.5
PUNTS/AVERAGE
                                              13/54.5 Latimer
13/43.5 TEAM
                                                                                           3 83 27.7 46
3 83 27.7 46
                                10/46.9
NET PUNTING AVG.
                                10/41.3
PENALTIES/YARDS
                                                                                             5 96 19.2 27
                              17/117
                                             25/248 OPPONENTS
                                2/2
                                             2/2
                                                           * FIELD GOALS
                                                                                      1-19 20-29 30-39 40-49 50+
FUMBLES/BALL LOST
                                   10 6 McManus
3 4 TEAM
5 2 OPPONENTS
2 0 McManus: (\( \)(\)(\)(\)(\)(\)(\)
TOUCHDOWNS
                                                                                       0/ 0 2/ 2 2/ 2 1/ 1 0/1
0/ 0 2/ 2 2/ 2 1/ 1 0/1
  Rushing
                                                                                       0/ 0 0/ 0 2/ 2 2/ 2 1/2
  Passing
  Returns
                                                            McManus: ()(54N,23G,43G,33G,35G)(20G)
* SCORE BY PERIODS
                             Q1 Q2 Q3 Q4 OT PTS OPP: (44G,36G,50N)(48G,52G)(34G)
                             6 30 3 45 0 84
OPPONENTS
                             17
                                  20
                                         7
                                             13
                                                   0
                                                        57
                                             FG S PTS
                    TD-Ru-Pa-Rt K-PAT
* SCORING
McManus
                   0 0 0 0 7/8 5/6 0 22
C. Anderson
                     3 2 1 0
                                        0
                                                        18
                   2 0 2 0
Sanders
                                                    Ω
                                                        12
                    1 0 1 0
Thomas
                    1 1 0 0
1 0 1 0
Janovich
                                                    0
                                                          6
Phillips
                                                    0
                                                          6
                    1 0 0 1
Ray
                                                          6
                   1 0 0 1 0 6
10 3 5 2 7/8 5/60 84
Talib
TEAM
                  6 4 2 0 6/6 5/6 0 57
2-Pt Conv: Thomas, TM 1-2, OPP 0-0
SACKS: Miller 5, Ray 3, Ware 2, Wolfe 1.5,
T. Davis 0.5, TM 12, OPP 5
FUM/LOST: Booker 1/1, Thomas 1/1
* PASSING
                                   Att Cmp Yds Cmp% Yds/Att TD
                                                                             TD% Int Int% Long Sack/Lost Rating
                                    94 63 756 67.0 8.04 5
94 63 756 67.0 8.04 5
L04 60 597 57.7 5.74 2
Siemian
                                                                             5.3 3 3.2 55t 5/ 28 95.9
```

5.3 3 1.9 3

3.2 55t

2.9 30

5/ 28

12/ 62

95.9 68.5

	DENVER BRONCOS 2016 DEFENSIVE STATISTICS (3-0)													
				(1	based on	press b	ox totals)						
	PLAYER	TT	UT	AT	Sk.	Yds.	Int.	Yds.	TFL	QBH	PD	FF	FR	
1	Brandon Marshall	19	14	5	0	0	0	0	0	0	1	0	0	
2	Todd Davis	17	14	3	0.5	2.5	0	0	0	2	0	0	0	
3	T.J. Ward	15	15	0	0	0	0	0	0	1	3	0	0	
4	Darian Stewart	12	10	2	0	0	0	0	0	0	0	0	0	
	Von Miller	12	9	3	5	31	0	0	3	6	1	1	0	
6	Derek Wolfe	10	9	1	1.5	3.5	0	0	1	3	1	0	0	
	Chris Harris	10	9	1	0	0	1	0	0	0	5	0	0	
8	Shane Ray	9	4	5	3	12	0	0	2	4	0	0	1	
9	Aqib Talib	8	7	1	0	0	1	46	0	0	4	0	0	
10	Bradley Roby	7	7	0	0	0	0	0	0	0	0	0	0	
11	Justin Simmons	5	5	0	0	0	0	0	0	0	0	0	0	
	Jared Crick	5	3	2	0	0	0	0	1	3	1	0	0	
13	DeMarcus Ware	4	2	2	2	13	0	0	1	3	0	0	0	
14	Will Parks	3	3	0	0	0	1	1	0	0	1	0	0	
	Shaquil Barrett	3	3	0	0	0	0	0	0	1	1	0	0	
	Corey Nelson	3	3	0	0	0	0	0	0	0	0	0	0	
	Darius Kilgo	3	2	1	0	0	0	0	0	0	0	0	0	
18	Billy Winn	2	2	0	0	0	0	0	0	0	0	0	0	
	Kayvon Webster	2	1	1	0	0	0	0	0	0	0	0	0	
	Adam Gotsis	2	0	2	0	0	0	0	0	0	0	0	0	
21	Dekoda Watson	1	1	0	0	0	0	0	0	0	0	0	0	
	Shiloh Keo	1	1	0	0	0	0	0	0	0	0	0	0	
	Sylvester Williams	1	1	0	0	0	0	0	0	1	0	0	0	
	TOTALS	154	125	29	12	62	3	47	8	24	18	1	1	

			SPECIA	L TEAMS	STATIST	FICS (bas	ed on pr	ess box	totals)
	PLAYER	TT	UT	AT	FF	FR	BK	BP	TD
1	Cody Latimer	3	3	0	0	0	0	0	0
2	Zaire Anderson	2	2	0	1	0	0	0	0
	Kapri Bibbs	2	2	0	0	0	0	0	0
4	Dekoda Watson	1	0	1	0	0	0	0	0
	Shaquil Barrett	1	0	1	0	0	0	0	0
	Kayvon Webster	1	1	0	0	0	0	0	0
	TOTALS	10	8	2	1	0	0	0	0

MIS. TACKLES: Booker 1, Okung 1, Sanders 1, Siemian 1, Thomas 1

MIS. FUMBLE RECOVERIES: None
MIS. FORCED FUMBLES: None
TWO-POINT CONVERSION STOPS: None

DEFENSIVE TOUCHDOWNS: Talib (46-yd. INT ret. vs. Ind., 9/18),

Ray (15-yd. FUM ret. vs. Ind., 9/18)

BLOCKED PUNTS: None BLOCKED KICKS: None

			BRO	ONC	OS 2	016	GAI	NE-B	Y-G	AME	PAF	RTIC	IPAT	ION								
	vs. Car. (9/18)	vs. Ind. (9/18)	(9/25)	(10/2)	vs. Atl. (10/9)	at S.D. (10/13)	vs. Hou. (10/24)	vs. S.D. (10/30)	at Oak. (11/6)	at N.O. (11/13)	vs. K.C. (11/27)	at Jac. (12/4)	at Ten. (12/11)	vs. N.E. (12/18	at K.C. (12/25)	0ak. (1/1)						
	s. Car	s. Ind	at Cin. (9/25)	at T.B. (10/2)	s. Atl.	ıt S.D.	s. Hou	s. S.D	ıt Oak.	t N.O.	s. K.C	ıt Jac.	ıt Ten.	S. N.E	I K.C.	vs. Oak	_				DNP	. W
Anderson, C.J.	RB	RB	RB														3	-	3	-	0	- 0
Anderson, Zaire	P	P	P														3	-	0	-	0	- 0
Barrett, Shaquil	Р	Р	Р														3	-	0	-	0	- 0
Bibbs, Kapri	Р	Р	Р														3	-	0	-	0	- 0
Booker, Devontae	Р	Р	Р														3	-	0	-	0	- 0
Crick, Jared	DE	DE	DE														3	-	3	-	0	- 0
Davis, Austin	INA	INA	INA														0	-	0	-	0	- 3
Davis, Todd	ILB	ILB	ILB														3		3	-	0	- 0
Dixon, Riley	P	P	P														3	-	0	-	0	- 0
Doss, Lorenzo Ferentz, James	INA DNP	INA P	INA P														2	-	0	-	1	- 3
Fowler, Bennie	INA	INA	P														1	-	0	-	0	- 0
Garcia, Max	LG	LG	LG														3	-	3	-	0	- 0
Gotsis, Adam	P	P	P														3	-	0	-	0	- 0
Green, Virgil	TE	P	INA														2	-	1	-	0	- 1
Harris Jr., Chris	RCB	RCB	RCB														3	-	3	-	0	- 0
Heuerman, Jeff	INA	INA	Р														1	-	0	-	0	- 2
Janovich, Andy	Р	Р	FB														3	-	1	-	0	- 0
Keo, Shiloh	SUS	SUS	Р														1	-	0	-	0	- 0
Kilgo, Darius	P	P	P														3	-	0	-	0	- 0
Kreiter, Casey	P	P	P														3	-	0	-	0	- 0
Latimer, Cody	P	WR	P														3	-	1	-	0	- 0
Lynch, Paxton Marshall, Brandon	DNP ILB	DNP	DNP ILB														3	-	0	-	0	- 0
McGovern, Connor	INA	INA	INA														0	-	0	-	0	- 0
McManus, Brandon	P	P	P														3	-	0	-	0	- 0
Miller, Von	SLB	SLB	SLB														3	-	3	-	0	- 0
Nelson, Corey	P	P	P														3	-	0	-	0	- 0
Norwood, Jordan	WR	WR	Р														3	-	2	-	0	- 0
Okung, Russell	LT	LT	LT														3	-	3	-	0	- 0
Paradis, Matt	С	С	С														3	-	3	-	0	- 0
Parks, Will	P	P	P														3	-	0	-	0	- 0
Peko, Kyle	INA	INA	PS														0	-	0	-	0	- 2
Phillips, John	P	P 2	TE														3		1	-	0	- 0
Ray, Shane	P P	P P	WLB P														3	-	1	-	0	- 0
Roby, Bradley Sambrailo, Ty	INA	INA	RT														1	-	1	-	0	- 0
Sanders, Emmanuel	WR	WR	WR														3	-	3	-	0	- 0
Schofield, Michael	RG	RG	RG														3	-	3	-	0	- 0
Siemian, Trevor	QB	QB	QB														3	-	3	-	0	- 0
Simmons, Justin	P	P	INA														2	-	0	-	0	- 1
Stephenson, Donald	RT	RT	INA														2	-	2	-	0	- 1
Stewart, Darian	FS	FS	FS														3	-	3	-	0	- 0
Talib, Aqib	LCB	LCB	LCB														3	-	3	-	0	- 0
Taylor, Jordan	P	P	P														3	-	0	-	0	- 0
Thomas, Demaryius	WR	WR	WR														3	-	3	-	0	- 0
Ward, T.J.	SS	SS	SS														3	-	3	-	0	- 0
Ware, DeMarcus Watson, Dekoda	WLB P	WLB P	INA P														3	-	0	-	0	- 1
Webster, Kayvon	<u>Р</u>	P	P														3	•	0	-	0	- 0
Weems, Darrion	<u>г</u> Р	P	P														3	-	0	-	0	- 0
Williams, Sylvester	NT	NT	NT														3	-	3	-	0	- 0
Winn, Billy	P	P	P														3	-	0	-	0	- 0
Wolfe, Derek	DE	DE	DE														3	-	3	-	0	- 0
		K	EY: IR -inju	red reserv	e; DNP- d	d not play	; NFI -non	-football i	njury; NW	T-not with	team; PS	-practice	squad; SU	S -suspen	ded							

2016 GAME-BY-GAME STARTERS													
OFFENSE													
GAME	WR	LT	LG	C	RG	RT	TE	WR	QB	RB	FB (Other)		
vs. Car. (9/18)	Thomas	Okung	Garcia	Paradis	Schofield	Stephenson	Green	Sanders	Siemian	Anderson	Norwood (WR)		
vs. Ind. (9/18)	Thomas	Okung	Garcia	Paradis	Schofield	Stephenson	Latimer (WR)	Sanders	Siemian	Anderson	Norwood (WR)		
at Cin. (9/25)	Thomas	Okung	Garcia	Paradis	Schofield	Sambrailo	Phillips	Sanders	Siemian	Anderson	Janovich		
at T.B. (10/2)													
vs. Atl. (10/9)													
at S.D. (10/13)													
vs. Hou. (10/24)													
vs. S.D. (10/30)													
at Oak. (11/6)													
at N.O. (11/13)													
vs. K.C. (11/27)													
at Jac. (12/4)													
at Ten. (12/11)													
vs. N.E. (12/18													
at K.C. (12/25)													
vs. Oak. (1/1)													
DEFENSE													
GAME	LE	NT	DE	SLB	WLB	ILB	ILB	LCB	RCB	SS	FS		
vs. Car. (9/18)	Wolfe	Williams	Crick	Miller	Ware	Marshall	T. Davis	Talib	Harris Jr.	Ward	Stewart		
vs. Ind. (9/18)	Wolfe	Williams	Crick	Miller	Ware	Marshall	T. Davis	Talib	Harris Jr.	Ward	Stewart		
at Cin. (9/25)	Wolfe	Williams	Crick	Miller	Ray	Marshall	T. Davis	Talib	Harris Jr.	Ward	Stewart		
at T.B. (10/2)													
vs. Atl. (10/9)													
at S.D. (10/13)													
vs. Hou. (10/24)													
vs. S.D. (10/30)													
at Oak. (11/6)													
at N.O. (11/13)													
vs. K.C. (11/27)													
at Jac. (12/4)													
at Ten. (12/11)													
vs. N.E. (12/18													
at K.C. (12/25)													
vs. Oak. (1/1)													

			DENVER	BRONCOS 2	016 PLAY TIN	ME ANAL	YSIS				
Dos	6	C.C.	Offini	-		DofDI	DefDI/C	DofDI9/	Co Too DI G	nTmDI/C	CaTaa Dio/
QB	3	3	196	65.3	100.0	ретрі 0	ретрі/G 0	0.0	Spimpis 0	0 primpi	3 p1mP1%
					-						
									•		•
											0.0 64.2
											0.0
											63.0
	_					_	-				-
Pos	G	GS	OffPI	OffPI/G	OffPI%	DefPl	DefPI/G	DefPI%	SpTmPl S	pTmPl/G	SpTmPl%
WR	3	3	167	55.7	85.2	0	0	0.0	0	0	0.0
WR	3	3	157	52.3	80.1	0	0	0.0	1	0.3	1.2
WR			111	37	56.6			0.0	12	•	14.8
											18.5
											58.0
											29.6
											44.4
											0.0
WK	1	Ü	11			0	0	0.0	13	13	48.1
Pos	G	GS	Offpl			DefPl	DefPI/G	DefPl%	SnTmPl 9	nTmPI/G	SnTmPl%
				-							17.3
											17.3
							0				17.3
T	3	3	183	61	93.4	0	0	0.0	14	4.7	17.3
Т	3	0	83	27.7	42.3	0	0	0.0	14	4.7	17.3
Т	1	1	67	67	100.0	0	0	0.0	4	4	14.8
Т	2	2	66	33	51.2	0	0	0.0	4	2	7.4
С	3	0	0	0	0.0	0	0	0.0	24	8	29.6
С	2	0	0	0	0.0	0	0	0.0	6	3	10.5
Pos	G	GS	OffPI			DefPl	DefPI/G	DefPI%	SpTmPl S	SpTmPI/G	SpTmPl%
DE	3	3	0	0	0.0	163	54.3	76.5	20	6.7	24.7
DE	3	3	0	0	0.0	152	50.7	71.4	11	3.7	13.6
NT	3	3	0	0	0.0	128	42.7	60.1	13	4.3	16.0
DE	3	0	0	0	0.0	53	17.7	24.9	3	1	3.7
NT	3	0	0	0	0.0	27	9	12.7	2	0.7	2.5
DE	3	0	0	0	0.0	24	8	11.3	1	0.3	1.2
									•	•	
											18.5
											0.0
											25.9 0.0
											56.8
											0.0
											64.2
											81.5
											38.3
LD	3	Ü	Ü			-	0.5	0.5	31	10.5	30.3
Pos	G	GS	OffPI	OffPI/G	OffPI%	DefPl	DefPI/G	DefPl%	SpTmPl S	pTmPI/G	SpTmPl%
S	3	3	0	0	0.0	204	68	95.8	15	5	18.5
СВ	3	3	0	0	0.0	202	67.3	94.8	0	0	0.0
S	3	3	0	0	0.0	195	65	91.5	0	0	0.0
СВ	3	3	0	0	0.0	181	60.3	85.0	12	4	14.8
СВ	3	0	0	0	0.0	123	41	57.7	4	1.3	4.9
S	2	0	0	0	0.0	69	34.5	47.3	43	21.5	79.6
S	3	0	0	0	0.0	30	10	14.1	41	13.7	50.6
		0	0	0	0.0	21	7	9.9	62	20.7	76.5
СВ	3	0	U	U						_0.,	
	3 1	0	0	0	0.0	1	1	1.5	22	22	
CB S	1	0	0	0 Spec	ial Teams				22	22	81.5
СВ				0		1 DefPl 0	1 DefPI/G 0	1.5 DefPl% 0.0	22	22	
	Pos RB	QB 3 Pos G RB 3 Pos G WR 3 TE 2 WR 3 TE 1 WR 1 Pos G G 3 T 3 T 1 T 2 C 3 DE 3 NT 3 DE 3 NT 3 DE 3 LB 3	QB 3 3 Pos G GS RB 3 1 RB 3 0 Pos G GS WR 3 3 WR 3 2 TE 2 1 WR 3 0 TE 1 0 WR 3 0 TE 1 0 WR 3 0 TE 1 0 Pos G GS G GS G GS G GS G GS DE 3 3 DE 3 3 NT 3 3 DE 3 0 NT 3 3 DE 3 0 NT 3 3 LB 3 3 LB	QB 3 3 196 Pos G GS OffPI RB 3 1 88 RB 3 0 36 RB 3 0 12 Pos G GS OffPI WR 3 3 167 WR 3 2 111 TE 2 1 82 WR 3 2 111 TE 2 1 82 WR 3 0 30 TE 3 1 59 WR 3 0 30 TE 1 0 19 WR 3 0 30 TE 1 0 19 WR 3 196 11 Pos G GS OffFPI G 3 3 196 T 3 3 196<	Pos G GS OffPI/G OffPI/G QB 3 3 196 65.3 RB 3 3 196 65.3 RB 3 3 143 47.7 RB 3 1 88 29.3 RB 3 0 36 12 RB 3 0 12 4 Pos G GS Offpl/ Offpl/G 6 WR 3 3 167 55.7 WR 3 2 111 37 WR 3 2 111 37 TE 2 1 82 41 WR 3 0 30 10 TE 3 1 59 19.7 TE 3 1 58 19.3 WR 3 0 30 10 TE 1 0 19 19	Pos G GS OffPI OffPI/G OffPI/G OffPI/K RB 3 3 143 47.7 73.0 RB 3 1 88 29.3 44.9 RB 3 0 36 12 18.4 RB 3 0 12 4 6.1 Reversers Pos G GS OffPI OffPI/G OffPI/% WR 3 3 167 55.7 85.2 WR 3 3 167 55.7 85.2 WR 3 2 111 37 56.6 TE 2 1 82 41 63.6 WR 3 1 59 19.7 30.1 TE 2 1 82 41 63.6 WR 3 0 30 10 15.3 TE 1 0 19 19 </td <td>Pos G GS OffPJ OffFPJ/G OffPJ/G OffPJ/G OFPJ QB 3 3 196 65.3 100.0 0 Pos G GS OffPJ OffPJ/G OffPJ/G DefPJ RB 3 1 88 29.3 44.9 0 RB 3 1 88 29.3 44.9 0 RB 3 0 12 4 6.1 0 RB 3 0 12 4 6.1 0 WR 3 3 167 55.7 85.2 0 WR 3 3 157 55.3 80.1 0 WR 3 2 111 37 56.6 0 TE 2 1 82 14 63.6 0 WR 3 1 59 19.7 30.1 0 TE 3 3</td> <td>Pos G GS Offpl Offpl/G Offpl/S Doffpl/S Doffpl/S</td> <td>Pos G GS OffPI OffPI/G OffPI/G OffPI/G OffPI/G OFFPI/G DefPI/G OUTO OUTO</td> <td> Pos</td> <td> Pos</td>	Pos G GS OffPJ OffFPJ/G OffPJ/G OffPJ/G OFPJ QB 3 3 196 65.3 100.0 0 Pos G GS OffPJ OffPJ/G OffPJ/G DefPJ RB 3 1 88 29.3 44.9 0 RB 3 1 88 29.3 44.9 0 RB 3 0 12 4 6.1 0 RB 3 0 12 4 6.1 0 WR 3 3 167 55.7 85.2 0 WR 3 3 157 55.3 80.1 0 WR 3 2 111 37 56.6 0 TE 2 1 82 14 63.6 0 WR 3 1 59 19.7 30.1 0 TE 3 3	Pos G GS Offpl Offpl/G Offpl/S Doffpl/S Doffpl/S	Pos G GS OffPI OffPI/G OffPI/G OffPI/G OffPI/G OFFPI/G DefPI/G OUTO OUTO	Pos	Pos

Particular		BRONCOS 2016 GAME-BY-GAME STATISTICS																	
First Denses		_	≅			_	13)	1/24)	(C)	_	3)	(72	æ	Ē	8	2)		z	
First Denses		Car. (9/8)	Ind. (9/18	in. (9/25)	. B. (10/2	Atl. (10/9	.D. (10/	Hous. (10	3.D. (10/3)ak. (11/6	1.0. (11/1	K.C. (11/	ack. (12/	enn. (12/	N.E. (12/1	(.C. (12/2	0ak. (1/1	3. SEASO Fal	
Total	First Downs	vs.	Š	at	at	Š	at	۸S.	S	at	at	VS.	at.	at	SA	at	νs.	19 19	
Passing 1 1 2 1 3 1 3 3 3 3 3 3 3	Total																	66	
Panally																		19 37	
Converted 1 2 3 6 4.5	Penalty																	10	
Mateophe		5	5	6														16	
Facility Control Richards Facility (10,0) (20,0) (33	
Memphy 1 0 0 100.00		50.0%	43.0%	30.0%														40.5%	
Third Difference																		1	
Meta	Efficiency																	100.0%	
Page		307	400	355														1062	
No.	Plays	57	65	60														182	
Methods	Avg./play Rushing	5.4	6.2	5.9														5.8	
Apy_furth	Net Yards																	334	
FIT-yells		29 5.1		23														83 4.0	
Set Form 19	TFL - yds.																	7-8	
Sacist 2		159	266	303														728	
Gross Val. 178 266 312 312 313 313 315	Sacks	2	1	2														5	
Attempts	Yds. Lost Gross Yds.																	28 756	
Pet. 69.2% 69.7% 69.7% 69.7% 67.9% 7.0	Attempts	26	33	35														94	
Int. 2 1 1 0 September 2 September 3 S																		63 67.0%	
Kickolfs 1 No. 4 8 6 4.4 13-1 Punts 13-1 No. 3 2 5 46 Avg. 46,7 40,0 46.2 46. Avg. 46,7 40,0 46.2 46. Het Avg. 47,7 30.0 41.4 46. Ket Avg. 40,7 40,0 46.2 46. Met Avg. 40,7 40,0 46.2 46. March St. Fall Blocked 46. March St. Fall Blocked Month St. Fall Blocked	Int.	2	1	0														3	
No.		5.7	7.8	8.2														7.7	
Punts No. 3 2 5 5 1 Yards 140 98 231 46 Ang. 467 490 462 465 Met Aug. 427 390 41.4 Had Blocked 0 0 0 0 Kicks, Had Blocked 7 Field Goals-ATs 0-0 0-0 0-1 Field Goals-ATs 0-0 0-0 0-1 Field Goals-ATs 0-0 0-0 0-1 Tards 25 25 11 Ang. 130 130 11.0 11 Kickoff Rutuns Kickoff Rutuns No. 0 0 3 3 Yards 0 0 83 Yards 0 0 10 Yards 0 0	No.																	18	
No. 3 2 5 64 64 64 64 64 64 64		3-3	6-6	4-4														13-13	
Avg.	No.																	10	
Net Aug. 42,7 39,0 41,4 41. Had Blocked 0 0 0 0 Field Goals-PATs 0 0 0 0 Pull Returs																		469 46.9	
Kicks, Had Blocked Field Goals-PATs 0 0 0 0 0 1 0 1 Punt Returns No. 2 2 1 1 Yards 26 26 11	Net Avg.	42.7	39.0	41.4														41.3	
Field Gals-PATS Q-0 Q-0 Q-1		0	0	0														0	
No. 2 2 1 1 Yards 26 26 11 Avg. 13.0 13.0 11.0 No. 0 0 0 3 Yards 0 0 0 33 Avg. 0.0 0 0 27.7 Interception Returns No. 1 1 1 1 Yards 0 46 1 1 Avg. 0.0 46 0 1 0 Yards 0 0 46 1 1 Yards 0 45 1 1 Yards 0 1 46 1 1 Yards 0 1 46 1 1 Yards 0 1 46 1 1 Yards 0 1 40 1 1 Yards 0 1 40 1 1 Yards 0 1 40 1 1 Yards 0 1 5 1 1 Yards 0 1 40 1 1 Yards 0 1 4 5 1 1 Yards 0 1 4 5 1 1 Yards 0 1 4 5 1 1 Yards 0 1 4 6 1 1 Yards 0 1 4 7 7 7 7 7 7 7 7 7 7 7 7 7 7 7 7 7 7	Field Goals-PATs	0-0	0-0	0-1														0-1	
Yards		2	2	1														5	
Kickoff Returns Kickoff Returns No. 0 0 83 Yards 0 0 83 8 Avg. 0 0 27. 27. Interception Returns No. 1 1 1 1 4 4 4 4 4 4 4 4 4 4 4 4 4 9. 23. 29. 23. 29. 23. 29. 23. 29. 29. 23. 29.	Yards	26	26	11														63	
No.		13.0	13.0	11.0														12.6	
Avg. 0.0 0.0 27.7 27.	No.																	3	
Interception Returns																		83 27.7	
Yards	Interception Returns																		
Avg. 0.0 46.0 1.0 23.																		3 47	
Number	Avg.																	23.5	
Yds. Lost 22 54 41 11 No. 1 0 1 <th colspa<="" td=""><td></td><td>4</td><td>8</td><td>5</td><td></td><td></td><td></td><td></td><td></td><td></td><td></td><td></td><td></td><td></td><td></td><td></td><td></td><td>17</td></th>	<td></td> <td>4</td> <td>8</td> <td>5</td> <td></td> <td>17</td>		4	8	5														17
No.	Yds. Lost																	117	
Lost		1	0	1														2	
Total TDs	Lost																	2	
Rush 2 1 0 Pass 1 0 4 Returns 0 2 0 Extra Points 8-1 Made-Attempts 3-3 3-3 2-4 8-1 Kicking MdAtt. 3-3 2-2 2-3 7- Rushing MdAtt. 0-0 0-0 0-1 0- Passing MdAtt. 0-0 1-1 0-0 0- Field Goals 1-Field Goals Made-Attempts 0-0 4-5 1-1 5- Red Zone Efficiency 5cored-Attempts 1-2 1-4 2-3 5- Efficiency 50.0% 25.0% 67.0% 55.6 Goal-to-Go Efficiency 5cored-Attempts 1-1 1-2 2-3 4- Efficiency 100.0% 50.0% 67% 66.7° Safeties 0 0 0 0 Total Points 21 34 29 8		3	3	4														10	
Returns	Rush	2	1	0														3	
Extra Points Made-Attempts 3-3 3-3 2-4 8-1																		5 2	
Kicking MdAtt. 3-3 2-2 2-3 Rushing MdAtt. 0-0 0-0 0-1 Passing MdAtt. 0-0 1-1 0-0 Field Goals Made-Attempts 0-0 4-5 1-1 Red Zone Efficiency Scored-Attempts 1-2 1-4 2-3 Efficiency 50.0% 25.0% 67.0% 55.6% Goal-to-Go Efficiency Scored-Attempts 1-1 1-2 2-3 4- Efficiency 100.0% 50.0% 66.7% Safeties 0 0 0 Total Points 21 34 29	Extra Points																		
Rushing MdAtt. 0-0 0-0 0-1 Passing MdAtt. 0-0 1-1 0-0 Field Goals Made-Attempts 0-0 4-5 1-1 Red Zone Efficiency Scored-Attempts 1-2 1-4 2-3 Efficiency 50.0% 25.0% 67.0% Goal-to-Go Efficiency Scored-Attempts 1-1 1-2 2-3 Efficiency 10.0% 50.0% 66.7% Safeties 0 0 0 Total Points 21 34 29																		8-10 7-8	
Field Goals Made-Attempts 0-0 4-5 1-1 5- Red Zone Efficiency Scored-Attempts 1-2 1-4 2-3 5- Efficiency 50.0% 25.0% 67.0% 55.6° Goal-to-Go Efficiency Scored-Attempts 1-1 1-2 2-3 4- Efficiency 100.0% 50.0% 67% 66.7° Safeties 0 0 0 66.7° Total Points 21 34 29 8	Rushing MdAtt.	0-0	0-0	0-1														0-1	
Made-Attempts 0-0 4-5 1-1 5- Red Zone Efficiency Scored-Attempts 1-2 1-4 2-3 5- Efficiency 50.0% 25.0% 67.0% 55.6° Goal-to-Go Efficiency Scored-Attempts 1-1 1-2 2-3 4- Efficiency 100.0% 50.0% 67% 66.7° Safeties 0 0 0 0 Total Points 21 34 29 8		0-0	1-1	0-0														1-1	
Scored-Attempts 1-2 1-4 2-3 5- Efficiency 50.0% 25.0% 67.0% 55.6% Goal-to-Go Efficiency Scored-Attempts 1-1 1-2 2-3 4- Efficiency 100.0% 50.0% 67% 66.7% Safeties 0 0 0 Total Points 21 34 29 8	Made-Attempts	0-0	4-5	1-1														5-6	
Efficiency 50.0% 25.0% 67.0% 55.6% Goal-to-Go Efficiency Scored-Attempts 1-1 1-2 2-3 4- Efficiency 100.0% 50.0% 67% 66.7% Safeties 0 0 0 Total Points 21 34 29		1-2	1-4	2-3														5-9	
Scored-Attempts 1-1 1-2 2-3 4- Efficiency 100.0% 50.0% 67% 66.7% Safeties 0 0 0 Total Points 21 34 29 8	Efficiency																	55.6%	
Efficiency 100.0% 50.0% 67% Safeties 0 0 0 Total Points 21 34 29 8	Goal-to-Go Efficiency Scored-Attempts	1-1	1-2	2-3														4-6	
Total Points 21 34 29 8	Efficiency	100.0%	50.0%	67%														66.7%	
									· <u> </u>							· <u> </u>		0 84	
20.4 C. T.	Time of Poss. Avg.	27:41	30:41	27:54														28:45	

	OPPONENTS 2016 GAME-BY-GAME STATISTICS																
	≅	8)	<u>(c</u>	(2)	6	/13)	10/24)	30)	()	13)	(27)	(4)	(11)	18)	22)	£	N
	rs. Car. (9/8)	rs. Ind. (9/18)	at Cin. (9/25)	at T. B. (10/2)	s. Atl. (10/9)	at S.D. (10/13)	s. Hous. (10/24)	rs S.D. (10/30)	at Oak. (11/6)	at N.O. (11/13)	rs. K.C. (11/27)	at Jack. (12/4)	at Tenn. (12/11)	ıs N.E. (12/18)	at K.C. (12/25)	rs. Oak. (1/1)	REG. SEASON TOTAL
First Downs				at	۸x	at	N.	N.	at	at	A	at	at	N	at	Ν	
Total Rushing	21 8	19 4	20 7														60 19
Passing	12	11	12														35
Penalty Third-Down Efficiency	1	4	1														6
Converted	9	6	5														20
Attempts Efficiency	15 60.0%	43.0%	12 42.0%														29 48.8%
Fourth-Down Efficiency																	10.075
Converted Attempts	0	<u>1</u> 1	<u>0</u> 1														1 2
Efficiency	0.0%	100.0%	0.0%														50.0%
Total Offense Net Yards	333	253	332														918
Plays	68	66	64														198
Avg./play Rushing	4.9	3.8	5.2														4.6
Net Yards	157	83	143														383
Attempts Avg./rush	32 4.9	21 4.0	29 4.9														82 4.7
TFL - yds.	0-0	0-0	2-5														2-5
Passing Net Yards	176	170	189														535
Sacks	3	5	4														12 62
Yds. Lost Gross Yds.	18 194	27 197	206														597
Attempts	33	40	31														104
Compl. Pct.	18 54.5%	21 52.5%	21 67.7%														60 57.7%
Int.	1	1	1														3
Avg./play Kickoffs	4.9	3.8	5.4														5.1
No.	5	5	4														14
In End Zone-TB Punts	5-5	5-5	4-1														14-11
No.	4	4	5														13
Yards Avg.	252 63.0	226 56.5	231 46.2														709 54.5
Net Avg. Had Blocked	46.5	45.0 0	40.0														43.5
Kicks, Had Blocked	0	U	0														0
Field Goals-PATs Punt Returns	0-0	0-0	0-0														0-0
No.	2	0	2														4 16
Yards Avg.	12 6.0	0.0	2.0														16 4.0
Kickoff Returns	0.0																
No. Yards	<u>1</u> 9	2 47	2 40														5 96
Avg.	9.0	23.5	20.0														19.2
Interception Returns No.	2	1	0														3
Yards	5	19	0														24
Avg. Penalties	2.5	19.0	0.0														8.0
Number	8	8	9														25
Yds. Lost Fumbles	85	94	69														248
No.	0	1	1														2
Lost Touchdowns	0	1	1														2
Total TDs	2	2	2														6
Rush Pass	1	1	0														4
Returns Extra Points	0	0	0														0
Made-Attempts	2-2	2-2	2-2														6-6
Kicking MdAtt. Rushing MdAtt.	2-2 0-0	2-2 0-0	2-2 0-0														6-6 0-0
Passing MdAtt.	0-0	0-0	0-0														0-0
Field Goals Made-Attempts	2-3	2-2	1-1														5-6
Red Zone Efficiency																	
Scored-Attempts Efficiency	2-3 67.0%	2-2 100.0%	2-4 50.0%														6-9 66.7%
Goal-to-Go Efficiency																	
Scored-Attempts Efficiency	1-1 100.0%	2-2 100.0%	2-2 100.0%														5-5 100.0%
Safeties	0	0	0														0
Total Points Time of Poss. Avg.	20 32:19	20 29:19	17 32:06														57 31:15
or i oss. Avy.	JL. 17	۷.۱۵	UL.UU														01.10

DENVER BRONCOS 2016 QUARTER-BY-QUARTER STATISTICS

				File	RST QU	AR								
	Pts.	Yds.	Rush	Page	1st Dwn.	Md.	3rd I	Dwn. Pct.	Md.	4th I	Dwn. Pct.	TOP	Pei No.	nalties Yds.
Denver	0	96	28	77	7 7	2	3	67.0%	0	0	0.0%	9:33	0	0
vs. Car. (9/8)	7	76	44	32	4	1	2	50.0%	0	0	0.0%	5:27	1	15
Denver	3	132	33	99	5	0	3	0.0%	0	0	0.0%	8:59	0	0
vs. Ind. (9/18)	3	47	14	33	2	1	4	25.0%	0	0	0.0%	6:01	0	0
Denver	3	63	14	49	6	1	4	25.0%	0	0	0.0%	8:54	2	20
at Cin. (9/25)	7	91	75	16	4	1	2	50.0%	0	0	0.0%	6:06	3	24
Denver														
at T.B. (10/2)														
Denver														
vs. Atl. (10/13)														
Denver														
at S.D. (10/13)														
Denver														
vs. Hou. (10/24)														
Denver														
vs. S.D. (10/30)														
Denver														
at Oak. (11/6)														
Denver														
at N.O. (11/13)														
Denver														
vs. K.C. (11/27)														
Denver						_								
at Jac. (12/4)														
Denver	_					_			_					
at Tenn. (12/11)														
Denver						_								
vs. N.E. (12/18)														
Denver	_					_			_					
at K.C. (12/25)														
Denver	_					_								
vs. Oak. (1/1)														
DEN. REG. SEASON TOT.		291	75	225	40	•	40	00.00/	•	_	0.00/	0.00	•	00
OPP. REG. SEASON TOT.	6	214	133	81	18	3	10	30.0% 37.5%	0	0	0.0%	9:08	0	20
UPP. REG. SEASON TOT.	17	214	133	81	10	3	8	37.5%	0	U	0.0%	5:51	4	39
Denver														
Denver						т								
Denver														
DEN. POSTSEASON TOT. OPP. POSTSEASON TOT.					_			_			_			_

	THIRD QUARTER													
							3rd [4th I				alties
	Pts.	Yds.	Rush 34		1st Dwn.	Md.		Pct.	Md.	Att.	Pct.	TOP	No.	Yds.
Denver vs. Car. (9/8)	0	89 32	26	55 13	7	0	1	0.0%	0	0	0.0%	8:03 6:57	1	10 35
Denver	3	51	35	16	4	1	2	50.0%	0	0	0.0%	6:57	3	14
vs. Ind. (9/18)	7	82	49	33	6	2	2	100.0%	0	0	0.0%	8:03	2	19
Denver	0	16	13	3	0	0	1	0.0%	0	0	0.0%	2:07	0	0
at Cin. (9/25)	0	75	36	39	6	2	4	50.0%	0	0	0.0%	12:53	2	20
Denver	_					-								
at T.B. (10/2)														
Denver	_													
vs. Atl. (10/13)														
Denver														
at S.D. (10/13)														
Denver														
vs. Hous. (10/24)														
Denver														
vs. S.D. (10/30)														
Denver														
at Oak. (11/6)														
Denver														
at N.O. (11/13)														
Denver														
vs. K.C. (11/27)														
Denver														
at Jack. (12/4)														
Denver														
at Tenn. (12/11)														
Denver														
vs. N.E. (12/18)														
Denver														
at K.C. (12/25)														
Denver														
vs. Oak. (1/1)														
DEN. REG. SEASON TOT.	3	156	82	74	11	1	4	25.0%	0	0	0.0%	5:42	4	24
OPP. REG. SEASON TOT.	7	189	111	85	13	4	9	44.4%	0	0	0.0%	9:17	7	74
D						7			7					
Denver														
Denver														
Denver														
Denver	_													
DEIIVEI														
DEN. POSTSEASON TOT.														
OPP. POSTSEASON TOT.														

				SEC	OND QU	JAR								
	Pts.	Yds.	Rush	Dage	1st Dwn.	Md.	3rd I	Dwn. Pct.	Md	4th	Dwn. Pct.	TOP	Pen No.	nalties Yds.
Denver	7	82 82	67	15	3	mu.	AII. 2	50.0%	mu.	0	0.0%	3:55	NU.	7
vs. Car. (9/8)	10	134	55	79	10	5	5	100.0%	0	0	0.0%	11:05	2	15
Denver	10	162	15	116	11	3	3	100.0%	0	0	0.0%	9:32	1	10
vs. Ind. (9/18)	3	25	46	10	2	1	3	33.0%	0	0	0.0%	5:28	1	16
Denver	13	108	13	95	6	3	4	75.0%	0	0	0.0%	6:28	2	16
at Cin. (9/25)	7	75	28	47	6	2	3	67.0%	0	0	0.0%	8:32	1	5
Denver														
at T.B. (10/2)														
Denver														
vs. Atl. (10/13)														
Denver														
at S.D. (10/13)														
Denver														
vs. Hou. (10/24)														
Denver														
vs. S.D. (10/30)														
Denver														
at Oak. (11/6)														
Denver														
at N.O. (11/13)														
Denver														
vs. K.C. (11/27)														
Denver														
at Jac. (12/4)														
Denver						1			1			i		
at Tenn. (12/11)														
Denver														
vs. N.E. (12/18)														
Denver														
at K.C. (12/25)														
Denver														
vs. Oak. (1/1)														
DEN. REG. SEASON TOT.	30	352	95	226	20	7	9	77.8%	0	0	0.0%	6:38	5	33
OPP. REG. SEASON TOT.	20	234	129	136	18	8	11	72.7%	0	0	0.0%	8:21	4	36
orr. Hea. benook ror.		204	120	100				12.170			0.070	0.21		- 00
Denver														
Denver														
Denver														
DEN. POSTSEASON TOT.														
OPP. POSTSEASON TOT.														

				FOU	RTH QL	JAR								
	Pts.	Yds.	Rush	Dana	1st Dwn.	Md.	3rd [Own. Pct.	Md.		Dwn. Pct.	TOP	Per No.	alties Yds.
Denver	14	40	19	31	1St DWII.	2	AII. 4	50.0%	mu.	AII.	100.0%	6:10	NU.	5 5
vs. Car. (9/8)	3	91	32	70	6	3	5	60.0%	0	0	0.0%	8:50	2	20
Denver	7	55	20	35	4	1	3	33.0%	0	0	0.0%	5:13	4	30
vs. Ind. (9/18)	18	99	5	111	9	2	5	40.0%	1	1	100.0%	9:47	5	59
Denver	13	168	12	156	9	2	3	67.0%	0	0	0.0%	10:25	1	5
at Cin. (9/25)	3	91	4	87	4	0	3	0.0%	0	1	0.0%	4:35	3	20
Denver														
at T.B. (10/2)														
Denver														
vs. Atl. (10/13)														
Denver at S.D. (10/13)														
						-			-					
Denver vs. Hous. (10/24)														
									_					
Denver vs. S.D. (10/30)														
Denver	_					_			_					
at Oak. (11/6)														
Denver	_					_			_					
at N.O. (11/13)														
Denver														
vs. K.C. (11/27)														
Denver														
at Jack. (12/4)														
Denver														
at Tenn. (12/11)														
Denver														
vs. N.E. (12/18)														
Denver														
at K.C. (12/25)														
Denver vs. Oak. (1/1)														
									-					
DEN. REG. SEASON TOT.	34	263	51	222	17	5	10	50.0%	1	1	100.0%	7:16	6	40
OPP. REG. SEASON TOT.	24	281	41	268	19	5	13	38.5%	1	2	50.0%	7:44	10	99
Denver						Ŧ			T					
Denver														
Denver														
DEN. POSTSEASON TOT.														
OPP. POSTSEASON TOT.														

OVERTIME														
	Di-	3rd Dwn. 4th Dwn. Pts. Yds. Rush Pass 1st Dwn. Md. Att. Pct. Md. Att. Pct. TOP							TOD		nalties			
Denver	PIS.	TOS.	HUSTI	Pass	1ST DWn.	ma.	Att.	PCI.	ma.	AII.	PCI.	TUP	No.	Yds.
Denver														
Denver														
DEN. REG. SEASON TOT. OPP. REG. SEASON TOT.														
UPP. REG. SEASON TOT.														

DENVER BRONCOS 2016 HALF-BY-HALF STATISTICS

vs. Ind. (9/18) 6 72 29 53 4 2 7 29/19% 0 0 0.0% 11/29 1 16 Denver 16 171 27 144 12 4 8 50.0% 0 0 0.0% 15/22 4 36 at Clin. (9/25) 14 166 103 63 10 1 5 60.0% 0 0 0.0% 14/38 4 29 Denver at T.B. (10/2) Denver vs. Alt. (10/13) Denver at S.D. (10/13) Denver st. Hou. (10/24) Denver at Clark. (11/6) Denver vs. K.C. (11/27) Denver vs. K.C. (11/27) Denver vs. K.C. (11/27) Denver vs. K.C. (11/27) Denver at Table (12/21) Denver vs. K.C. (11/27) Denver vs. K.C. (11/27) Denver vs. K.C. (11/27) Denver vs. K.C. (11/27) Denver at Clark. (11/6) Denver vs. K.C. (11/27) Denver benver at Clark. (11/6) Denver vs. K.C. (11/27) Denver benver at Clark. (11/21) Denver benver benver at Clark. (11/21) Denver benver benver benver at Clark. (11/13) Denver benver benver benver at Clark. (11/13) Denver benver benver benver benver benver benver clark. (11/13) Denver benver benver clark. (11/13) Denver c						FIRST	HA	LF							
Denver 17 178 95 92 10 3 5 60.0% 0 0 0.0% 132.8 2 7 8 8 2 7 8 8 2 7 8 8 6.0% 0 0 0.0% 163.28 12 7 8 8 2 7 8 8 6.0% 0 0 0.0% 163.21 3 30 8 9 111 14 6 7 8 6.0% 0 0 0.0% 163.21 3 30 8 9 1 11 14 6 7 8 6.0% 0 0 0.0% 163.21 3 30 8 1 1 1 1 1 1 1 1 1 1 1 1 1 1 1 1 1 1											4th [
Use. Car. (9/8)															
Denver 13 294 79 215 16 3 6 50.0% 0 0 0.0% 18:31 1 10 10 10 10 10 10 1															
vs. Ind. (9/18) 6 72 29 53 4 2 7 29/19% 0 0 0.0% 11/29 1 16 Denver 16 171 27 144 12 4 8 50.0% 0 0 0.0% 15/22 4 36 at Clin. (9/25) 14 166 103 63 10 1 5 60.0% 0 0 0.0% 14/38 4 29 Denver at T.B. (10/2) Denver vs. Alt. (10/13) Denver at S.D. (10/13) Denver st. Hou. (10/24) Denver at Clark. (11/6) Denver vs. K.C. (11/27) Denver vs. K.C. (11/27) Denver vs. K.C. (11/27) Denver vs. K.C. (11/27) Denver at Table (12/21) Denver vs. K.C. (11/27) Denver vs. K.C. (11/27) Denver vs. K.C. (11/27) Denver vs. K.C. (11/27) Denver at Clark. (11/6) Denver vs. K.C. (11/27) Denver benver at Clark. (11/6) Denver vs. K.C. (11/27) Denver benver at Clark. (11/21) Denver benver benver at Clark. (11/21) Denver benver benver benver at Clark. (11/13) Denver benver benver benver at Clark. (11/13) Denver benver benver benver benver benver benver clark. (11/13) Denver benver benver clark. (11/13) Denver c															
Deriver 16 171 27 144 12 4 8 50.0% 0 0 0.0% 15.22 4 36 4 29	Denver														
at Cin. (9/25)	vs. Ind. (9/18)	6	72			4	2	7	29.0%	0	0	0.0%	11:29		16
Denver vs. Alt. (10/13) Denver at S.D. (10/13) Denver at Gak. (11/16) Denver at Gak. (11/16) Denver at Los. (11/17) Denver at Los. (11/17) Denver at K.C. (11/17	Denver	16	171	27	144	12	4		50.0%	0	0	0.0%			
at T.E. (10/2) Denver ss. All. (10/13) Denver ss. All. (10/13) Denver ss. Hou. (10/24) Denver ss. No. (10/24) Denver at Dak. (11/6) Denver at Dak. (11/6) Denver at Jak. (1/13) Denver st. K.C. (1/27) Denver st. K.C. (1/27) Denver st. K.C. (1/27) Denver benver benver benver cs. All. (1/1) Denver benver benver cs. All. (1/1) benver benver cs. All. (1/1) benver benver cs. All. (1/1) benver	at Cin. (9/25)	14	166	103	63	10	1	5	60.0%	0	0	0.0%	14:38	4	29
Denver at S.D. (10/13) Denver at S.D. (10/13) Denver s. Hou. (10/24) Sense at Control (10/24) Denver s. Hou. (10/24) Denver at I.O. (11/13) Denver at N.O. (11/13) Denver evs. K.C. (11/27) Denver evs. K.C. (11/27) Denver at I.O. (11/27)	Denver														
vs. All. (10/13) Denver vs. S.D. (10/13) Denver vs. S.D. (10/24) Denver at Oak (1/16) Denver at I.D. (1/1/13) Denver benver at I.D. (1/1/13) Denver benver at I.D. (1/1/13) Denver benver Denver Denver Denver Denver Denver Denver	at T.B. (10/2)														
Denver vs. Hou. (10/24) Denver vs. Hou. (10/24) Denver vs. S.D. (10/30) Denver vs. S.D. (10/30) Denver vs. K.D. (10/30) Denver vs. K.C. (11/3) Denver vs. K.C. (11/27) Denver vs. K.C. (11/28) Denver vs. K.C. (11/28) Denver vs. K.C. (11/28) Denver vs. K.C. (11/28) Denver vs. Gas. (1/1) DEN REG. SEASON TOT. 36 643 201 451 38 10 19 52.6% 0 0 0.0% 15:47 7 53 OPP. REG. SEASON TOT. 37 448 231 227 28 9 19 47.4% 0 0 0.0% 14:13 8 75 Denver Denver Denver Denver	Denver														
at S.D. (10/13) Denver S. Hou. (10/24) Denver at Oak. (11/6) Denver at N.O. (11/13) Denver	vs. Atl. (10/13)														
at S.D. (10/13) Denver S. Hou. (10/24) Denver at Oak. (11/6) Denver at N.O. (11/13) Denver	Denver														_
Deriver vs. Hou. (10:24) Deriver vs. S.D. (10/30) Deriver at Oak. (11/6) Deriver at At N.D. (11/13) Deriver at At N.D. (11/13) Deriver at Jac. (12/4) Deriver at Jac. (12/4) Deriver vs. M.E. (12/11) Deriver vs. M.E. (12/18) Deriver vs. M.E. (12															
Use Hour (10/24) Denver S. S. D. (10/30) Denver at N.D. (11/13) Denver at R.D. (11/13) Denver at L.D. (11/13) Denver at L.D. (11/13) Denver benver										_					_
Denver at IA. (1/15) Denver at IA. (1/17) Denver at															
Denver St. D. (10/30) Denver at It O. (11/13) Denver at J. Denver at		-													
Deriver at N.O. (1/13) Deniver at N.O. (1/13) Deniver sk.C. (1/127) Deniver sk.C. (1/127) Deniver st. (1/14) Deniver st. (1/14) Deniver st. (1/18) Deniver st.															
at Dak. (11/16) Denver at N.O. (11/13) Denver at N.O. (11/13) Denver at Jac. (12/4) Denver at Tenn. (12/11) Denver at Senson Tot. 36 643 201 451 38 10 19 52.6% 0 0 0.0% 15:47 7 53 Denver Denver Denver Denver Denver															
Denver vs. N.C. (11/27) Denver at Jac. (12/4) Denver at Jac. (12/4) Denver vs. N.E. (12/18) Denver vs. N.E. (12/18) Denver vs. N.E. (12/18) Denver vs. N.E. (12/25) Denver vs. Oak. (1/1) DEN REG. SEASON TOT. 36 643 201 451 38 10 19 52.6% 0 0 0.0% 15:47 7 53 OPP. REG. SEASON TOT. 37 448 231 227 28 9 19 47.4% 0 0 0.0% 14:13 8 75 Denver Denver Denver	Denver														
at M.O. (11/13) Denver Benver at Ken. (11/27) Benver at Tenn. (12/11) Denver at Ken. (12/18) Denver at Ken. (12/25) Denver at K.C. (12/25) Denver benver at K.C. (12/25) Denver benver	at Oak. (11/6)														
Denver vs. K.C. (11/27) Denver at Jac. (12/4) Denver at R.C. (12/11) Denver vs. N.E. (12/18) Denver vs. N.E. (12/25) Denver vs. Oak. (1/1) DEN. POSTSEASON TOT. 36 643 201 451 38 10 19 52.6% 0 0 0.0% 15:47 7 53 OPP. REG. SEASON TOT. 37 448 231 227 28 9 19 47.4% 0 0 0.0% 14:13 8 75 Denver Denver Denver	Denver														
NS. K.C. (1/127) Denver at Jac. (12/4) Denver at Jac. (12/4) Denver at Jac. (12/11) Denver NS. N.E. (12/18) Denver at K.C. (12/25) Denver at K.C. (12/25) Denver NS. Oak. (1/1) DEN, REG. SEASON TOT. 36 643 201 451 38 10 19 52.6% 0 0 0.0% 15:47 7 53 OPP. REG. SEASON TOT. 37 448 231 227 28 9 19 47.4% 0 0 0.0% 14:13 8 75 Denver Denver Denver Denver	at N.O. (11/13)														
NS. K.C. (1/127) Denver at Jac. (12/4) Denver at Jac. (12/4) Denver at Jac. (12/11) Denver NS. N.E. (12/18) Denver at K.C. (12/25) Denver at K.C. (12/25) Denver NS. Oak. (1/1) DEN, REG. SEASON TOT. 36 643 201 451 38 10 19 52.6% 0 0 0.0% 15:47 7 53 OPP. REG. SEASON TOT. 37 448 231 227 28 9 19 47.4% 0 0 0.0% 14:13 8 75 Denver Denver Denver Denver	Denver														
Denver at Jac. (12/4) Denver at Tenn. (12/11) Denver vs. N.E. (12/18) Denver vs. N.E. (12/18) Denver vs. N.E. (12/25) Denver vs. Oak. (1/1) DEN. REG. SEASON TOT. 36 643 201 451 38 10 19 52.6% 0 0 0.0% 15:47 7 53 OPP. REG. SEASON TOT. 37 448 231 227 28 9 19 47.4% 0 0 0.0% 14:13 8 75 Denver Denver Denver Denver Denver	vs. K.C. (11/27)														
at Jac. (12/4) Denver Denver vs. Oak. (1/1) Denver vs. Oak. (1/1) Denver															_
Denver at Tens. (12/11) Denver vs. N.E. (12/18) Denver at K.C. (12/25) Denver at K.C. (12/25) Denver vs. Oak. (1/1) DEN. REG. SEASON TOT. 36 643 201 451 38 10 19 52.6% 0 0 0.0% 15:47 7 53 DPP. REG. SEASON TOT. 37 448 231 227 28 9 19 47.4% 0 0 0.0% 14:13 8 75 Denver Denver Denver															
at Tenn. (12/11) Denver sv. N.E. (12/18) Denver vs. Oak. (1/1) DEN. REG. SEASON TOT. 36 643 201 451 38 10 19 52.6% 0 0 0.0% 15:47 7 53 Denver Denver Denver Denver Denver Denver										_					_
Deriver vs. N.E. (12/18) Deriver at K.C. (12/25) Deriver vs. Oak. (1/1) DEN. REG. SEASON TOT. 36 643 201 451 38 10 19 52.6% 0 0 0.0% 15:47 7 53 PPP. REG. SEASON TOT. 37 448 231 227 28 9 19 47.4% 0 0 0.0% 14:13 8 75 Deriver Der															
US. N.E. (12/18) Denver al K.C. (12/25) Denver vs. Oak. (1/1) DEN. REG. SEASON TOT. 36 643 201 451 38 10 19 52.6% 0 0 0.0% 15:47 7 53 DPP. REG. SEASON TOT. 37 448 231 227 28 9 19 47.4% 0 0 0.0% 14:13 8 75 Denver Denver Denver		-													
Denver vs. Oak. (1/1) DEN. REG. SEASON TOT. 36 643 201 451 38 10 19 52.6% 0 0 0.0% 15:47 7 53 OPP. REG. SEASON TOT. 37 448 231 227 28 9 19 47.4% 0 0 0.0% 14:13 8 75 Denver Denver Denver Denver DEN. POSTSEASON TOT.															
at K.C. (12/25) Denver DEN. REG. SEASON TOT. 36 643 201 451 38 10 19 52.6% 0 0 0.0% 15:47 7 53 OPP. REG. SEASON TOT. 37 448 231 227 28 9 19 47.4% 0 0 0.0% 14:13 8 75 Denver Denver DEN. POSTSEASON TOT.															
Denver															
VIS. DBA. (1/1) DEN. REG. SEASON TOT. 36 643 201 451 38 10 19 52.6% 0 0 0.0% 15:47 7 53 DEN. REG. SEASON TOT. 37 448 231 227 28 9 19 47.4% 0 0 0.0% 14:13 8 75 Denver Denver Denver DEN. POSTSEASON TOT.	at K.C. (12/25)														
DEN. REG. SEASON TOT. 36 643 201 451 38 10 19 52.6% 0 0 0.0% 15:47 7 53 OPP. REG. SEASON TOT. 37 448 231 227 28 9 19 47.4% 0 0 0.0% 14:13 8 75 Denver Denver Denver DEN. POSTSEASON TOT.	Denver														
OPP. REG. SEASON TOT. 37 448 231 227 28 9 19 47.4% 0 0 0.0% 14:13 8 75 Denver Denver Denver Denver Denver Denver DENVERSEASON TOT.	vs. Oak. (1/1)														
OPP. REG. SEASON TOT. 37 448 231 227 28 9 19 47.4% 0 0 0.0% 14:13 8 75 Denver Denver Denver Denver Denver Denver DENVERSEASON TOT.	DEN REG SEASON TOT	36	6/12	201	451	38	10	10	52 6%	n	n	0.0%	15:47	7	53
Denver Denver Denver Denver DEN. POSTSEASON TOT.															
Denver Denver Denver DEN. POSTSEASON TOT.		31	.70	-01	LLI	20	, ,	-13				0.070	. ,,,,,		.0
Denver DEN. POSTSEASON TOT.	Denver									П					
Denver DEN. POSTSEASON TOT.															
Denver DEN. POSTSEASON TOT.	Denver						П								_
DEN. POSTSEASON TOT.															
DEN. POSTSEASON TOT.	Denver														_
	Delitei														
	DEN DOCTORACON TOT						-								
	DEN. POSTSEASON TOT. OPP. POSTSEASON TOT.														

				S	ECON	DH								
	Pts.	V-1-	Rush	D	1st Dwn.		3rd Att.	Dwn. Pct.	Md.		Dwn. Pct.	TOP	Pen No.	alties Yds.
Denver	14	Yds. 129	53	86	1St DWn.	1 VIU .	Att.	40.0%	Mu.	Att.	100.0%	14:13	NO.	15
vs. Car. (9/8)	3	123	58	83	7	3	8	37.5%	0	0	0.0%	15:07	5	55
Denver	21	106	55	51	8	2	5	40.0%	0	0	0.0%	12:10	7	44
vs. Ind. (9/18)	14	181	54	144	15	4	7	57.1%	1	1	1.0%	17:50	7	78
Denver	13	184	25	159	9	2	4	50.0%	0	0	0.0%	12:32	1	5
at Cin. (9/25)	3	166	40	123	10	2	7	28.6%	0	1	0.0%	17:28	5	40
Denver														
at T.B. (10/2)														
Denver vs. Atl. (10/13)														
Denver at S.D. (10/13)														
	+													
Denver vs. Hou. (10/24)														
Denver														
vs. S.D. (10/30)														
Denver						_			_					
at Oak. (11/6)														
Denver									1					
at N.O. (11/13)														
Denver														
vs. K.C. (11/27)														
Denver														
at Jac. (12/4)														
Denver														
at Tenn. (12/11)														
Denver														
vs. N.E. (12/18)														
Denver														
at K.C. (12/25)														
Denver														
vs. Oak. (1/1)														
DEN. REG. SEASON TOT.	48	419	133	296	28	6	14	42.9%	1	1	100.0%	12:58	10	64
OPP. REG. SEASON TOT.	20	470	152	350	32	9	22	40.9%	1	2	50.0%	16:48	17	173
Denver														
Denver														
Denver														
DEN. POSTSEASON TOT. OPP. POSTSEASON TOT.														
UFF. FUOTOERSUN TUT.														

DENVER BRONCOS 2016 TIME SPENT IN LEAD CHART

		LE	D	ТІІ	ED	ВЕН	IIND
GAME	W/L	TIME	PCT	TIME	PCT	TIME	PCT
vs. Car. (9/18)	W, 21-20	9:26:00	15.7%	17:02:00	28.4%	33:32:00	55.9%
vs. Ind. (9/18)	W, 34-20	34:44:00	57.9%	22:29:00	37.5%	2:47:00	4.6%
at Cin. (9/25)	W, 29-17	21:19:00	35.5%	12:41:00	21.1%	26:00:00	43.3%
at T.B. (10/2)							
vs. Atl. (10/9)							
at S.D. (10/13)							
vs. Hou. (10/24)							
vs. S.D. (10/30)							
at Oak. (11/6)							
at N.O. (11/13)							
vs. K.C. (11/27)							
at Jac. (12/4)							
at Ten. (12/11)							
vs. N.E. (12/18							
at K.C. (12/25)							
vs. Oak. (1/1)							
	TOTAL	65:29:00	36.4%	52:12:00	29.0%	62:19:00	34.6%
	AVERAGE	21:49:40	00.7 /0	17:24:00	23.0 /0	20:46:20	07.0 /0

Category	Player	AFC Rank	AFC Leader	NFL Rank	NFL Leader
Scoring	B. McManus- 22	11th	J. Tucker, Bal 31	T-22nd	D. Hopkins- 38
Rushing Yards	C. Anderson- 203	8th	L. Blount, N.E 298	14th	L. Blount, N.E 298
Passing Yards	T. Siemian- 756	10th	A. Dalton, Cin 938	20th	D. Brees, N.O 1062
Passer Rating	T. Siemian- 95.9	4th	J. Garoppolo- 119.0	11th	Two Players- 119
Receiving Yards	D. Thomas- 238	8th	J. Landry, Mia 314	T-15th	M. Jones, Det 408
Receptions	E. Sanders- 17	T-8th	J. Landry, Mia 24	T-17th	Two Players- 24
Gross Punting Avg	R. Dixon- 46.9	7th	J. Berry, Pit 49.9	14th	T. Morstead, N.O 53.1
let Punting Avg	R. Dixon- 41.3	7th	J. Berry, Pit 44.4	13th	S. Martin, Det 50.2
nterceptions	Three players- 1	T-8th	M. Peters, K.C 4	T-12th	M. Peters, K.C 4
Sacks	V. Miller- 5.0	1st	V. Miller, Den 5.0	1st	V. Miller, Den 5.0
(ickoff Ret. Avg	C. Latimer- 27.7	4th	Q. Enunwa, NYJ 54.0	19th	Q. Enunwa, NYJ 54.0
Punt Ret. Avg	J. Norwood- 12.6	3rd	B. Tate, Buf 17.0	12th	E. Weems, Atl 23.8

HOW THE BRONCOS RANK IN THE AFC AND NFL — 2016 REGULAR SEASON

Offense	Total	AFC Rank	AFC Leader	NFL Rank	NFL Leader
Points Per Game	28.0	2nd	San Diego- 29.0	4th	Atlanta- 34.7
Total Yards Per Game	354.0	T-10	Oakland- 436.0	T-21st	Atlanta- 448.0
Yards Per Play	5.84	4th	Oakland- 6.67	9th	Atlanta- 7.04
Rushing Yards Per Game	111.3	9th	New England- 150.7	14th	New England- 150.7
Net Passing Yds. Per Game	242.7	9th	Cincinnati- 293.0	20th	New Orleans- 341.7
Interceptions (fewest)	3	T-8th	Two Teams- 0	T-17th	Five Teams- 0
Sacks (fewest)	5	T-3rd	Two Teams- 2	T-7th	Three Teams- 2
First Downs Per Game	22.0	5th	Oakland- 23.7	T-12th	New Orleans- 25.0
Third-Down Efficiency	48.48%	2nd	New York Jets- 48.72%	5th	Dallas- 52.50%
Fourth-Down Efficiency	100.0%	T-1st	Two Teams- 100.0%	T-1st	Five Teams - 100.0%
Red-Zone Efficiency	44.4%	12th	Indianapolis- 88.89%	T-25th	Indianapolis- 88.89%
Kickoff Ret. Avg.	27.7	2nd	Baltimore- 29.3	3rd	Minnesota- 30.2
Punt Ret. Avg.	12.6	3rd	Buffalo- 17.0	9th	Atlanta- 23.8
Defense	Total	AFC Rank	AFC Leader	NFL Rank	NFL Leader
Points Per Game	19.0	T-5th	Baltimore- 14.7	T-8th	Philadelphia- 9.0
Total Yards Per Game	306.0	3rd	Baltimore- 254.3	7th	Seattle- 250.3
Yards Per Play	4.64	2nd	Baltimore- 4.49	4th	Minnesota- 4.40
Rushing Yards Per Game	127.7	14th	New York Jets- 71.7	27th	Green Bay- 42.7
Net Passing Yds. Per Game	178.3	3rd	Houston- 151.3	4th	Houston- 151.3
Interceptions Thrown (most)	3	T-6th	Kansas City- 8	T-10th	Kansas City- 8
Sacks (most)	12	1st	Denver- 12	2nd	Minnesota- 15
First Downs Per Game	20.0	6th	Baltimore- 14.0	14th	Seattle- 13.3
Third-Down Efficiency	48.8%	16th	San Diego- 26.47%	30th	Seattle- 24.39%
Fourth-Down Efficiency	50.0%	T-9th	Six Teams- 0.0%	T-12th	9 Teams - 0.0%
Red-Zone Efficiency	66.7%	12th	Kansas City- 23.08%	T-24th	Kansas City- 23.08%
Kickoff Ret. Avg.	19.2	6th	Jacksonville- 14.0	13th	Jacksonville- 14.0
Punt Ret. Avg.	4.0	1st	Denver- 4.0	T-2nd	Atlanta- 0.0

2016 DENVER BRONCOS WEEK-BY-WEEK NFL RANKINGS												
		OFFENSE			DEFENSE							
Game	Total	Rush	Pass	Total	Rush	Pass						
vs. Carolina (9/8)	20	6	29	14	31	7						
vs. Indianapolis (9/18)	16	4	26	6	24	2						
at Cincinnati (9/25)	T-21	14	20	7	27	4						
at Tampa Bay (10/2)												
vs Atlanta (10/9)												
at San Diego (10/13)												
vs. Houston (10/24)												
vs. San Diego (10/30)												
at Oakland (11/6)												
at New Orleans (11/13)												
BYE WEEK												
vs. Kansas City (11/27)												
at Jacksonvile (12/4)												
at Tennessee (12/11)												
vs. New England (12/18)												
at Kansas City (12/25)												
vs. Oakland (1/1/2017)												

DENVER BRONCOS 2016 POSTSEASON LEADERS BY CATEGORY Category **Player AFC Rank AFC** Leader **NFL Rank NFL** Leader Scoring **Rushing Yards Passing Yards** Passer Rating Receiving Yards Receptions **Gross Punting Avg Net Punting Avg** Interceptions Sacks Kickoff Ret. Avg Punt Ret. Avg HOW THE BRONCOS RANK IN THE AFC AND NFL — 2016 POSTSEASON Offense Total AFC Rank **AFC** Leader NFL Rank NFL Leader Points Per Game Total Yards Per Game Yards Per Play Rushing Yards Per Game Net Passing Yds. Per Game Interceptions (fewest) Sacks (fewest) First Downs Per Game Third-Down Efficiency Fourth-Down Efficiency Red-Zone Efficiency Kickoff Ret. Avg. Punt Ret. Avg. Defense Total **AFC Rank AFC** Leader NFL Rank NFL Leader Points Per Game Total Yards Per Game Yards Per Play Rushing Yards Per Game Net Passing Yds. Per Game Interceptions Thrown (most) Sacks (most) First Downs Per Game Third-Down Efficiency Fourth-Down Efficiency Red-Zone Efficiency Kickoff Ret. Avg. Punt Ret. Avg.

^{* -} not on active roster

BRONCOS 2016 TD DRIVE ANALYSIS											
	TD	TD Drive			•						
Yards	Length	Length	Posession Time	TDs	Plays	TDs					
1-9 yards	4	-	00:00-00:59	,	1	-					
10-19 yards	-	-	01:00-01:59	2	2	-					
20-29 yards	2	1	02:00-02:59	1	3	1					
30-39 yards	-	-	03:00-03:59	1	4	1					
40-49 yards	1	1	04:00-04:59	3	5	1					
50-59 yards	1	1	05:00-05:59	-	6	1					
60-69 yards	-	1	06:00-06:59	-	7	-					
70-79 yards	-	1	07:00-07:59	1	8	1					
80-89 yards	-	3	08:00-08:59	-	9	-					
90-99 yards	-	-	09:00-09:59	-	10	2					
			10:00-10:59	-	11	-					
			11:00-11:59	-	12	-					
			12:00-12:59	-	13	1					
			13:00-13:59	-	14	-					
			14:00-14:59	-	15	-					
			15:00 +	-	16	-					
TOTAL	8	8		8		7					

	BROI	NCOS	OPPO	NENT
YARDS	TD	FG	TD	FG
(MINUS)	-	-	-	-
0-9	-	-	-	-
10-19	-	-	-	-
20-29	1	-	-	2
30-39	-	-	-	-
40-49	1	-	-	-
50-59	1	2	-	2
60-69	1	1	1	1
70-79	1	2	3	-
80-89	3	-	2	-
90-99	-	-	-	-
TOTAL	8	5	6	5

2016 LONGEST/SHORTEST SCORING DRIVES

MOST PLAYS		
Broncos:	14	(at Cin., Sept. 25, FG, 73 yds., 7:02)
Opponent:	18	(vs. Car., Sept. 8, TD, 89 yds., 9:15)
FEWEST PLAYS		
Broncos:	3	(at Cin., Sept. 25, TD, 46 yds., 1:03)
Opponent:	5	(at Cin., Sept. 25, TD, 74 yds., 2:50)
MOSY YARDS		
Broncos:	83	(at Cin., Sept. 25, TD, 4 plays, 1:39)
Opponent:	89	(vs. Car., Sept. 8, TD, 18 plays, 9:15)
FEWEST YARDS		
Broncos:	23	(vs. Car., Sept. 8, TD, 10 plays, 4:41)
Opponent:	21	(vs. Ind., Sept. 18, FG, 9 plays, 3:36)
MOST TIME		
Broncos:	7:56	(at Cin., Sept. 25, TD, 13 plays, 82 yds.)
Opponent:	9:15	(vs. Car., Sept. 8, TD, 18 plays, 89 yds.)
LEAST TIME		
Broncos:	1:03	(at Cin., Sept. 25, TD, 3 plays, 46 yds.)
Opponent:	1:42	(vs. Car., Sept. 8, FG, 7 plays, 52 yds.)

20	16 G <i>i</i>	AME-	OPENII	NG DR	IVES	
		BRONC	os		OPPONEN	IT
	Pts.	FD	Yds.	Pts.	FD	Yds.
vs. Car. (9/18)	0	3	46	7	4	71
vs. Ind. (9/18)	0	2	39	3	1	26
at Cin. (9/25)	0	0	9	7	3	74
at T.B. (10/2)						
vs. Atl. (10/9)						
at S.D. (10/13)						
vs. Hou. (10/24)						
vs. S.D. (10/30)						
at Oak. (11/6)						
at N.O. (11/13)						
vs. K.C. (11/27)						
at Jac. (12/4)						
at Ten. (12/11)						
vs. N.E. (12/18						
at K.C. (12/25)						
vs. Oak. (1/1)						
TOTAL	0	5	94	17	8	171

2016	2ND	HALI	F-OPEI	NING D	DRIVE	S
		BRONC	os		OPPONEN	IT
	Pts.	FD	Yds.	Pts.	FD	Yds.
vs. Car. (9/18)	0	3	50	0	1	19
vs. Ind. (9/18)	3	4	60	7	6	79
at Cin. (9/25)	0	0	9	0	1	11
at T.B. (10/2)						
vs. Atl. (10/9)						
at S.D. (10/13)						
vs. Hou. (10/24)						
vs. S.D. (10/30)						
at Oak. (11/6)						
at N.O. (11/13)						
vs. K.C. (11/27)						
at Jac. (12/4)						
at Ten. (12/11)						
vs. N.E. (12/18						
at K.C. (12/25)						
vs. Oak. (1/1)						
TOTAL	3	7	119	7	8	109

		BRONC	OS 201	6 GAMI	E-BY-(GAME SCORING DRIVES	
Opponent	Plays	Yards	Time	Res.	Qtr	Scoring Play	Quarterback
vs. Car. (9/8)	5	80	2:36	TD	2	Janovich 28 yd. run	Siemian
	8	78	4:08	TD	4	Anderson 25 yd. run	Siemian
	10	23	4:41	TD	4	Anderson 1 yd. run	Siemian
vs. Ind. (9/18)	7	70	2:47	FG	1	McManus 23 yd. Field Goal	Siemian
	6	69	3:19	TD	2	Anderson 4 yd. run	Siemian
	11	50	2:38	FG	2	McManus 43 yd. Field Goal	Siemian
	13	60	6:57	FG	3	McManus 33 yd. Field Goal	Siemian
	8	58	2:11	FG	4	McManus 35 yd. Field Goal	Siemian
at Cin. (9/25)	14	73	7:02	FG	1	McManus 20 yd. Field Goal	Siemian
	3	46	1:03	TD	2	Sanders 41 yd. pass from Siemian	Siemian
	10	55	4:29	TD	2	Sanders 7 yd. pass from Siemian	Siemian
	13	82	7:56	TD	4	Phillips 1 yd. pass from Siemian	Siemian
	4	83	1:39	TD	4	Thomas 55 yd. pass from Siemian	Siemian
AVERAGE	8.6	63.6	3:57				
TD AVG.	7.4	64.5	3:43				
FG AVG.	10.6	62.2	4:19				

						DENVE	R BRO	NCOS	2016 TH	IRD DOW	N DISTANCE (CHART				
	TOTA	L 3RD I	DOWNS	l	RUSH		l	PASS			3RD DOW		YARDS		3RD DOWN	
Game Denver	Md.	Att.	Pct. 50.0%	Md.	Att.	Pct.	Md.	Att.	Pct. 28.6%	Penalty	Yds. Needed	Yds. Gained	Run	Pass	Yds. Needed	Yds. Gained
vs. Car. (9/8)	5	10 15	60.0%	3	3	100.0% 50.0%	2	7	61.5%	0	69 115	51 108	32 3	19 105	6.9 7.7	5.1 7.2
Denver	5	11	45.0%	1	3	33.3%	4	8	50.0%	0	64	64	8	56	5.8	5.8
vs. Ind. (9/18)	6	14	43.0%	2	3	66.7%	4	11	36.4%	0	95	51	23	28	6.8	3.6
Denver	6	12	50.0%	1	3	33.3%	5	9	55.6%	0	80	143	19	124	6.7	11.9
at Cin. (9/25)	5	12	42.0%	2	3	66.7%	3	9	33.3%	0	96	56	4	52	8.0	4.7
Denver																
at T.B. (10/2)																
Denver																
vs. Atl. (10/13)																
Denver																
at S.D. (10/13)																
Denver																
vs. Hou. (10/24)																
Denver																
vs. S.D. (10/30)																
. ,																
Denver																
at Oak. (11/6)																
Denver																
at N.O. (11/13)																
Denver																
vs. K.C. (11/27)																
Denver																
at Jac. (12/4)																
Denver																
at Tenn. (12/11)																
Denver																
vs. N.E. (12/18)																
, ,																
Denver at K.C. (12/25)																
Denver																
vs. Oak. (1/1)																
DENVER TOTAL	16	33	48.5%	5	9	55.6%	11	24	45.8%	0	213	258	59	199	6.5	7.8
OPPONENT TOTAL	20	41	51.7%	5	8	62.5%	15	33	45.5%	0	306	215	30	185	7.5	5.2

	DENV	ER BRONCOS	2016 FI	ELD POS	ITION C	HART			
Game	OFF. DRIVES	CUMULATIVE Starting line	AVG. Start	INSIDE OWN 20	AT OWN 20	INSIDE 50	AT 50	PAST 50	INSIDE Opp. 20
Denver vs. Car. (9/8)	11 10	318 263	DEN 29 CAR 26	1 2	2 0	10 10	0 0	1 0	0
Denver vs. Ind. (9/18)	9 12	223 320	DEN 25 IND 27	1	1	9 12	0	0	0
Denver at Cin. (9/25)	12 11	313 334	DEN 26 CIN 30	6	1 1	10 10	0	2 1	0
Denver at T.B. (10/2)									
Denver vs. Atl. (10/13)									
Denver at S.D. (10/13)									
Denver vs. Hou. (10/24)									
Denver vs. S.D. (10/30)									
Denver at Oak. (11/6)									
Denver at N.O. (11/13)									
Denver vs. K.C. (11/27)									
Denver at Jac. (12/4)									
Denver at Tenn. (12/11)									
Denver vs. N.E. (12/18)									
Denver at K.C. (12/25)									
Denver vs. Oak. (1/1)									
DENVER TOTAL OPPONENT TOTAL	32 33	854 917	DEN 27 OPP 28	8	4 2	29 32	0	3 1	0

			DENVER	BRONCOS	S 2016 GOA	L-TO-GO	CHART				
			D BREAKDO\	WN	SCOR	ING EFFIC	IENCY		FAI		
Game	Pos.	TDs	Run	Pass	TD%	FGs	Score%	MFG	DWN	TO	EOH
Denver	1	1	1	0	100.0%	0	100.0%	0	0	0	0
vs. Car. (9/8)	1	1	1	0	100.0%	0	100.0%	0	0	0	0
Denver	2	1	1	0	50.0%	1	100.0%	0	0	0	0
vs. Ind. (9/18)	2	2	1	1	100.0%	0	100.0%	0	0	0	0
Denver	3	2	0	2	66.7%	1	100.0%	0	0	0	0
at Cin. (9/25)	2	2	2	0	100.0%	0	100.0%	0	0	0	0
Denver											
at T.B. (10/2)											
Denver											
vs. Atl. (10/13)											
Denver											
at S.D. (10/13)											
Denver											
vs. Hou. (10/24)											
Denver											
vs. S.D. (10/30)											
Denver											
at Oak. (11/6)											
Denver											
at N.O. (11/13)											
Denver											
vs. K.C. (11/27)											
Denver											
at Jac. (12/4)											
Denver at Tenn. (12/11)											
Denver vs. N.E. (12/18)											
Denver											
at K.C. (12/25)											
Denver											
vs. Oak. (1/1)											
DENVER TOTAL	6	4	2	2	66.7%	2	100.0%	0	0	0	0
OPPONENT TOTAL	5	5	4	1	100.0%	0	100.0%	0	0	0	0

			DENVER	RBRONCO	S 2016 REC	ZONE C	HART				
			D BREAKDOV	VN	SCOR	ING EFFIC	IENCY			LED	
Game	Pos.	TDs	Run	Pass	TD%	FGs	Score%	MFG	DWN	TO .	EOH
Denver vs. Car. (9/8)	1 3	1 2	1	0	100.0% 66.7%	0	100.0% 100.0%	0	0	0	0
,	-		•	•							
Denver vs. Ind. (9/18)	5 2	1 2	1	0	20.0% 100.0%	3	60.0% 100.0%	0	0	1 0	0
, ,			•	•							
Denver	3 4	2	0 2	2	66.7%	1	100.0%	0	0	0	0
at Cin. (9/25)	4	2	2	U	50.0%	1	75.0%	U	ı	U	U
Denver											
at T.B. (10/2)											
Denver											
vs. Atl. (10/13)											
Denver											
at S.D. (10/13)											
Denver											
vs. Hou. (10/24)											
Denver											
vs. S.D. (10/30)											
Denver											
at Oak. (11/6)											
Denver											
at N.O. (11/13)											
Denver											
vs. K.C. (11/27)											
Denver											
at Jac. (12/4)											
Denver											
at Tenn. (12/11)											
Denver											
vs. N.E. (12/18)											
Denver											
at K.C. (12/25)											
Denver											
vs. Oak. (1/1)											
DENVER TOTAL	9	4	2	2	44.4%	4	88.9%	0	0	1	0
OPPONENT TOTAL	9	6	4	2	66.7%	2	88.9%	Ō	1	Ö	Ö

BRONCOS 2016 100-YARD RUSHING AND RECEIVING / 300-YARD PASSING GAMES

				Í	00-YA	RD RU	JSHING GAME
	E	BRONCOS					_
GAME	Player	Att.	Yds.	Avg.	LG	TDs	GAME
vs. Panthers (9/8)	-	-	-	-	-	-	vs. Panthers (9/8)
vs. Colts (9/18)	-	-	-	-	-	-	vs. Colts (9/18)
at Bengals (9/25)	-	-		-			at Bengals (9/25)
at Buccaneers (10/2)	-	-	-	-	-	-	at Buccaneers (10/2
vs. Falcons (10/9)	-			-			vs. Falcons (10/9)
at Chargers (10/13)	-		-	-	-	-	at Chargers (10/13)
vs. Texans (10/24)			-	-	-		vs. Texans (10/24)
vs. Chargers (10/30)	-	-	-	-	-	-	vs. Chargers (10/30
at Raiders (11/6)	-	-	-	-	-	-	at Raiders (11/6)
at Saints (11/13)			-	-	-		at Saints (11/13)
vs.Chiefs (11/27)				-	-		vs.Chiefs (11/27)
at Jaguars (12/4)	-	-	-	-	-		at Jaguars (12/4)
at Titans (12/11)	-	-	-	-	-		at Titans (12/11)
vs. Patriots (12/18)	-	-	-	-	-	-	vs. Patriots (12/18)
at Chiefs (12/25)	-		-	-	-	-	at Chiefs (12/25)
vs. Raiders (1/1)	-	-	-	-	-		vs. Raiders (1/1)
POSTSEASON							POSTSEASON
	-		-	-	-	-	
	-	-	-	-	-	-	

	OI	PPONENTS				
GAME	Player	Att.	Yds.	Avg.	LG	TDs
vs. Panthers (9/8)	-	-	-	-	-	-
vs. Colts (9/18)	-	-	-	-	-	-
at Bengals (9/25)	-	-	-	-	-	-
at Buccaneers (10/2)	-					
vs. Falcons (10/9)	-		-	-	-	-
at Chargers (10/13)	-	-	-			-
vs. Texans (10/24)	-	-	-			-
vs. Chargers (10/30)	-	-	-	-	-	-
at Raiders (11/6)	-	-	-	-	-	-
at Saints (11/13)	-	-	-	-	-	-
vs.Chiefs (11/27)	-	-	-	-	-	-
at Jaguars (12/4)	-	-	-	-	-	-
at Titans (12/11)	-	-	-	-	-	-
vs. Patriots (12/18)	-		-	-	-	
at Chiefs (12/25)	-		-	-	-	
vs. Raiders (1/1)	-	-	-	-	-	-
POSTSEASON						
	-		-	-		-
	-	-	-		-	

	BRO	ONCOS				
GAME	Player	Rec.	Yds.	Avg.	LG	TDs
vs. Panthers (9/8)		-	-	-	-	
vs. Colts (9/18)		-	-	-	-	-
at Bengals (9/25)	E. Sanders	9	117	13	41	2
	D. Thomas	6	100	16.7	55	1
at Buccaneers (10/2)	-	-	-		-	-
vs. Falcons (10/9)	-	-	-		-	-
at Chargers (10/13)	-	-	-	-	-	-
vs. Texans (10/24)	-	-	-	-	-	-
vs. Chargers (10/30)			-			
at Raiders (11/6)			-			
at Saints (11/13)	-	-	-			-
vs.Chiefs (11/27)	-	-	-	-	-	-
at Jaguars (12/4)	-	-	-	-	-	-
at Titans (12/11)	-	-	-		-	-
vs. Patriots (12/18)	-	-	-	-	-	-
at Chiefs (12/25)	-	-	-	-	-	-
vs. Raiders (1/1)	-	-	-	-	-	-

	OI	PPONENTS				
GAME	Player	Rec.	Yds.	Avg.	LG	TDs
vs. Panthers (9/8)		-	-	-	-	
vs. Colts (9/18)		-	-	-	-	
at Bengals (9/25)	-	-			-	
at Buccaneers (10/2)	-	-	-	<u>-</u>	-	
vs. Falcons (10/9)	-	-	-	-	-	
at Chargers (10/13)	=	-	-	-	-	
vs. Texans (10/24)	-	-				
vs. Chargers (10/30)		-	-	-	-	
at Raiders (11/6)		-	-	-	-	
at Saints (11/13)	=	-	-	-	-	
vs.Chiefs (11/27)	-		-	-	-	
at Jaguars (12/4)	-	-				
at Titans (12/11)	-	-	-	-	-	
vs. Patriots (12/18)	-	-	-	-	-	
at Chiefs (12/25)	-	-	-	-	-	
vs. Raiders (1/1)	-	-	-	-	-	
POSTSEASON						
	-	-	-	-	-	
	-	-	-	-	-	

					300-Y	ARD
	В	RONCOS				
GAME	Player	CmpAtt.	Yds.	TDs	INTs	Rtg
vs. Panthers (9/8)			-	-	-	
vs. Colts (9/18)						
at Bengals (9/25)	T. Siemian	23-35	312	4	0	132.1
at Buccaneers (10/2)	-	-			-	
vs. Falcons (10/9)	-	-			-	
at Chargers (10/13)						
vs. Texans (10/24)	-	-			-	
vs. Chargers (10/30)	-	-			-	
at Raiders (11/6)			-	-	-	
at Saints (11/13)						
vs.Chiefs (11/27)						
at Jaguars (12/4)	-	-	-	-	-	
at Titans (12/11)	-	-	-	-	-	
vs. Patriots (12/18)	-	-	-	-	-	
at Chiefs (12/25)	-	-	-	-	-	
vs. Raiders (1/1)	-	-	-	-	-	
POSTSEASON				•		
	-	-	-	-	-	

Player -	CmpAtt.	Yds.	TDs	INTs	D4
-			100	INIS	Rtg.
	-				
	-				
-	-	-		-	
	-	-		-	-
-	-	-	-	-	
	-	-		-	-
	-	-		-	-
	-	-		-	-
-	-	-	-	-	
	-				
	-				
	-	-		-	-
-	-	-		-	-
-	-	-	-	-	-
-	-	-	-	-	-

	BRONCOS	BIIGHIM	2 (10 · V-	arde)	BRONCOS PASSING (20+Yards)									
0								-	=					
vs. Car. (9/8)	Qtr. 1	13:01	Yards 13	Player C. Anderson	Game vs. Car. (9/8)	Qtr. 1	Time 4:58	Yards 21	Player (QB) C. Anderson (T. Siemian)					
vo. our. (0/0)	2	14:14	28	C. Anderson	vo. car. (0/0)	3	11:24	23	D. Thomas (T. Siemian)					
	2	12:23	28	A. Janovich*		4	15:00	25	C. Anderson (T. Siemian)					
	3	10:05	10	C. Anderson										
	3 3	3:19 1:38	11 10	T. Siemian C. Anderson										
vs. ind. (9/18)	1	3:38	11	D. Booker	vs. ind. (9/18)	1	7:00	44	D.Thomas (T.Siemian)					
	2	13:12	11	C. Anderson		2	13:47	20	J. Taylor (T.Siemian)					
	3	4:54 2:18	12 13	D. Booker										
at Cin. (9/25)	3	8:55	13	C. Anderson C. Anderson	at Cin. (9/25)	2	14:04	41	E.Sanders (T.Siemian)*					
x 0 (0, 20)	Ū	0.00		0.7	(6/28)	4	6:02	29	J. Heuerman (T. Siemian)					
						4	4:32	55	D. Thomas (T. Siemian)*					
at T.B. (10/2)					at T.B. (10/2)									
A. 1.D. (10/2)					ut 1.5. (10/2)									
vs. Atl. (10/9)					vs. Atl. (10/9)									
at S.D. (10/13)					at S.D. (10/13)									
ut 0.D. (10/10)					αι σ.υ. (10/13)									
vs. Hou. (10/24)					vs. Hou. (10/24)									
vs. S.D. (10/30)					vs. S.D. (10/30)									
vs. 3.D. (10/30)					vs. 3.D. (10/30)									
at Oak. (11/6)					at Oak. (11/6)									
at N.O. (11/13)					at N.O. (11/13)									
,														
1/ 0 (44 (07)					16.0 (44.07)									
vs. K.C. (11/27)					vs. K.C. (11/27)									
at Jac. (12/4)					at Jac. (12/4)									
at Tenn. (12/13)					at Tenn. (12/13)									
,					, , ,									
N.E. (40/40)					N.F. (40(40)									
vs. N.E. (12/18)					vs. N.E. (12/18)									
at K.C. (12/25)					at K.C. (12/25)									
vs. Oak. (1/1)					vs. Oak. (1/1)									
SEASON TOTAL	S				SEASON TOTALS									
	No.	Yds.	Avg.	TDs		No.	Yds.	Avg.	TDs					
TOTALS	11	160	14.5	1	TOTALS	8	258	32.3	3					
POSTSEASON T	PIATO				POSTSEASON TOT	'ΔΙ Q								
I USISEASUN I	No.	Yds.	Avg.	TDs	FUSTSEASUN TUT	No.	Yds.	Avg.	TDs					
TOTALS	140.	ıuə.	Avy.	103	TOTALS	NU.	ıus.	Avy.	100					
					1 1									

	OPPON	ENT RUS	HING (1	O+Yards)		OPPO	NENT PA	SSING (2	0+Yards)
lame	Qtr.	Time	Yards	Player	Game	Qtr.	Time		Player (QB)
s. Car. (9/8)	1	11:01 8:55	11 20	J. Stewart T. Ginn	vs. Car. (9/8)				
a ind (0/10)	2	:33	12	C. Newton	vo ind (0/10)	2	10.40	20	D. Doroett /A. Luci
s. ind. (9/18)		13:36	21	A. Luck	vs. ind. (9/18)	3 4	10:42 7:45	22	P. Dorsett (A. Luck J. Doyle (A. Luck)
Cin. (9/25)	1 2	12:05 13:07	50 11	J. Hill A. Dalton	at Cin. (9/25)	2 4	6:19 3:35		C. Uzomah (A. Dalt A. Green (A. Daltor
	3	7:25	10	A. Dalton		4	2:19		B. LaFell (A. Daltor
	3	5:49	15	A. Dalton					
T.B. (10/2)					at T.B. (10/2)				
1.5. (10/2)					ut 1.5. (10/2)				
s. Atl. (10/9)					vs. Atl. (10/9)				
+ C D (10/10)					o+ C D (40/40)				
t S.D. (10/13)					at S.D. (10/13)				
s. Hou. (10/24)					vs. Hou. (10/24)				
/					(10,21)				
rs. S.D. (10/30)					vs. S.D. (10/30)				
5.5. (.0/00)					vs. s.b. (10/00)				
t Oak. (11/6)		-			at Oak. (11/6)				
+ N O (11/12)					at N.O. (44/40)				
t N.O. (11/13)					at N.O. (11/13)				
rs. K.C. (11/27)					vs. K.C. (11/27)				
,									
t Jac. (12/4)					at Jac. (12/4)				
t Tenn. (12/13)					at Tenn. (12/13)				
. rom. (12/10)					at 16111. (12/13)				
rs. N.E. (12/18)					vs. N.E. (12/18)				
K.C. (12/25)					at K.C. (12/25)				
s. Oak. (1/1)	_	_	_		vs. Oak. (1/1)		_	_	
SEASON TOTALS					SEASON TOT	ALS			
	No.	Yds.	Avg.	TDs	OLMON 101	No.	Yds.	Avg.	TDs
OTALS	8	150	18.8	0	TOTALS	5	121	24.2	0
OSTSEASON TO	TALS				POSTSEASON	I TOTALS			
	No.	Yds.	Avg.	TDs		No.	Yds.	Avg.	TDs
TALS					TOTALS				

		DEN	IVER BRO	ONCOS	2016 T	AKEAW	AY CHART			
				BRO	NCOS		1	OPP0	NENTS	
GAME	W/L	+/-	INT	FUM	Total	Pts.	INT	FUM	Total	Pts.
vs. Car. (9/18)	W	-2	1	0	1	7	2	1	3	7
vs. Ind. (9/18)	W	+1	1	1	2	14	1	0	1	3
at Cin. (9/25)	W	+1	1	1	2	7	0	1	1	0
at T.B. (10/2)										
vs. Atl. (10/9)										
at S.D. (10/13)										
vs. Hou. (10/24)										
vs. S.D. (10/30)										
at Oak. (11/6)										
at N.O. (11/13)										
vs. K.C. (11/27)										
at Jac. (12/4)										
at Ten. (12/11)										
vs. N.E. (12/18										
at K.C. (12/25)										
vs. Oak. (1/1)										
TOTALS	3-0	EVEN	3	2	5	28	3	2	5	10

					DENVER E	BRONCOS	3 201	6	TURNOVE	R L	0G (EVEN				
T	AKEA	WAY	S (5 TO	T., 3	INT, 2 FUM, 2	28 pts.)			G	IVEA	WAYS	(5 TO	Г., 3 І	NT, 2 FUM,	10 pts.)	
Game	Qtr.	Time	Takeaw	ay	Player	Field Pos.	Pts.		Game	Qtr.	Time	Giveawa	ıy	Player	Field Pos.	Pts.
vs. Car. (9/8)	4	14:15	Intercep	tion	Harris Jr.	CAR 38	7		vs. Car. (9/8)	1	11:47	Fumble		Booker	CAR 29	7
, ,									, ,	1	1:09	Intercep	tion	Siemian	CAR 36	0
										3	9:17	Intercep	tion	Siemian	CAR 11	0
vs. Ind. (9/18)	4	14:06	Intercep	tion	Talib	TD	7		vs. Ind. (9/18)	2	6:28	Intercep	tion	Siemian	IND 45	3
	4	4:09	Fumble		Ray	TD	7									
at Cin. (9/25)	1	0:12	Fumble		Keo	CIN 46	7		at Cin. (9/25)	3	12:48	Fumble		Thomas	DEN 37	0
	4	4:23	Intercep	tion	Parks	CIN 40	0									
BRONCOS -	TAKE	AWAY	LEADE	ERS					BRONCOS (GIVE	AWAY	LEADE	RS			
Player	INT	FUM	Totals	Pts.					Player	INT	FUM	Totals	Pts.			
Harris Jr.	1	0	1	7					Siemian	3	0	3	3			
Keo	0	1	1	7					Thomas	0	1	1	0			
Parks	1	0	1	0					Booker	0	1	1	7			
Ray	0	1	1	7												
Talib	1	0	1	7												
TOTALS	3	2	5	28					TOTALS	3	2	5	10			

	2016	NDIVIDL	JAL GAME-B	Y-GAME	STATISTIC	S — BR	ONCOS LEA	DERS		
	SCORI		RUSHE		RUSH Y		RECEPTI		REC. Y	DS
Game	0001		nio o ni					0.10		
vs. Panthers (9/8)	C. Anderson	12	C. Anderson	20	C. Anderson	92	E. Sanders	5	E. Sanders	49
vs. Colts (9/18)	B. McManus	14	C. Anderson	20	C. Anderson	74	D. Thomas	5	D. Thomas	90
at Bengals (9/25)	E. Sanders	12	C. Anderson	14	C. Anderson	37	E. Sanders	9	E. Sanders	117
at Buccaneers (10/2)										
vs. Falcons (10/9)										
at Chargers (10/13)										
vs. Texans (10/24)										
vs. Chargers (10/30)										
at Raiders (11/6)										
at Saints (11/13)										
vs. Chiefs (11/27)										
at Jaguars (12/4)										
at Titans (12/11)										
vs. Patriots (12/18)										
at Chiefs (12/25)										
vs. Raiders (1/1)										
AVERAGE		12.7		18.0		67.7		6.3		85.3
Postseason										
AVERAGE										
	TACKL	ES	SACKS	S	INTS		PASSES	DEF.	ST. TAC	(LES
Game										
vs. Panthers (9/8)	T. Davis	7	D. Ware	1.5	C. Harris	1	C. Harris	3	C. Latimer	2
vs. Colts (9/18)	T. Ward	8	V. Miller	3.0	A. Talib	1	A. Talib	2	Two Players	1
at Bengals (9/25)	B. Marshall	9	S. Ray	3.0	W. Parks	1	Four Players	1	K. Bibbs	2
at Buccaneers (10/2)										
vs. Falcons (10/9)										
at Chargers (10/13)										
vs. Texans (10/24)										
vs. Chargers (10/30)										
at Raiders (11/6)										
at Saints (11/13)										
vs. Chiefs (11/27)										
at Jaguars (12/4)										
at Titans (12/11)										
vs. Patriots (12/18)										
at Chiefs (12/25)										
vs. Raiders (1/1)										
AVERAGE		8.0		2.5		1.0		2.0		1.7
Postseason										
AVERAGE										
	PUNT R	ĒT.	PR YD	S	KICKOFF	RET.	KOR Y	DS	PUNT	S
Game										
vs. Panthers (9/8)	J. Norwood	2	J. Norwood	26	-	0	-	0	R. Dixon	3
vs. Colts (9/18)	J. Norwood	2	J. Norwood	26	-	0	-	0	R. Dixon	2
at Bengals (9/25)	J. Norwood	1	J. Norwood	11	C. Latimer	3	C. Latimer	83	R. Dixon	5
at Buccaneers (10/2)										
vs. Falcons (10/9)	1									
at Chargers (10/13)	1									
vs. Texans (10/24)										
vs. Chargers (10/30)										
at Raiders (11/6)	1									
at Saints (11/13)	1									
vs. Chiefs (11/27)										
at Jaguars (12/4)										
at Titans (12/11)	1									
vs. Patriots (12/18)	1									
at Chiefs (12/25)										
vs. Raiders (1/1)	1									
AVERAGE	+	1.7		21.0		3.0		83.0		3.3
Postseason	1									
	1									
	1									
AVERAGE	1									
	ı		l .						-	

	2016 IN	DIVIDU	AL GAME-BY	-GAME	STATISTICS	— OPP	ONENTS LEA	ADERS		
	SCORIN		RUSHE		RUSH Y		RECEPTI		REC. Y	DS
Game										
vs. Panthers (9/8)	G. Gano	8	J. Stewart	15	J. Stewart	64	G. Olsen	7	K. Benjamin	91
vs. Colts (9/18)	A. Vinatieri	8	F. Gore	13	F. Gore	44	J. Ferguson	5	T. Hilton	41
at Bengals (9/25)	J. Hill	12	J. Hill	17	J. Hill	97	A. Green	8	A. Green	77
at Buccaneers (10/2)										
vs. Falcons (10/9)										
at Chargers (10/13)										
vs. Texans (10/24)										
vs. Chargers (10/30)										
at Raiders (11/6)										
at Saints (11/13)										
vs. Chiefs (11/27)										
at Jaguars (12/4)										
at Titans (12/11)										
vs. Patriots (12/18)										
at Chiefs (12/25)										
vs. Raiders (1/1)										
AVERAGE		9.3		15.0		68.3		6.7		69.7
Postseason										
AVERAGE										
	TACKLE	S	SACKS	S	INTS		PASSES	DEF.	ST. TACK	LES
Game										
vs. Panthers (9/8)	L. Kuechly	10	Two Players	1.0	Two Players	1	Six Players	1	D. Mayo	1
vs. Colts (9/18)	A. Cromartie	6	Z. Kerr	1.0	D. Butler	1	Two Players	1	Two Players	1
at Bengals (9/25)	Two Players	7	Two Players	1.0	-	-	Five Players	1	Two Players	1
at Buccaneers (10/2)										
vs. Falcons (10/9)										
at Chargers (10/13)										
vs. Texans (10/24)										
vs. Chargers (10/30)										
at Raiders (11/6)										
at Saints (11/13)										
vs. Chiefs (11/27)										
at Jaguars (12/4)										
at Titans (12/11)										
vs. Patriots (12/18)										
at Chiefs (12/25)										
vs. Raiders (1/1)		77		1.0				1.0		1.0
AVERAGE		7.7		1.0		1.0		1.0		1.0
Postseason										
AVERAGE	DIINT DI		DP VD	c	KICKUEE	DET	VOD V	ne	DUNT	c
Game	PUNT RI	-1.	PR YD	J	KICKOFF	115	KOR Y	-0	PUNT	U
vs. Panthers (9/8)	T. Ginn	2	T. Ginn	12	T. Ginn	1	T. Ginn	9	A. Lee	4
vs. Colts (9/18)	Q. Bray	0	Q. Bray	0	Q. Bray	2	Q. Bray	47	P. McAfee	4
at Bengals (9/25)	Two Players	1	A. Erickson	4	R. Burkhead	2	R. Burkhead	40	K. Huber	5
at Buccaneers (10/2)	i iuyoto		7 ETIONOUTI	4	Sarmioau	-	Sammoau	40		J
vs. Falcons (10/9)										
at Chargers (10/13)										
vs. Texans (10/24)										
vs. Chargers (10/30)										
at Raiders (11/6)										
at Saints (11/13)										
vs. Chiefs (11/27)										
at Jaguars (12/4)										
at Titans (12/11)										
vs. Patriots (12/18)										
at Chiefs (12/25)										
vs. Raiders (1/1)										
AVERAGE		1.0		5.3		1.7		32.0		4.3
Postseason										
	•		I.		i e				1	

Brandon Marshall			BRO	ONC	OS 2	016	GAM	IE-B\	Y-GA	ME	TACK	(LE (CHAF	RT				
Street		ıs. Car. (9/18)	/s. Ind. (9/18)	at Cin. (9/25)	at T.B. (10/2)	/s. Atl. (10/9)	at S.D. (10/13)	/s. Hou. (10/24)	rs. S.D. (10/30)	at Oak. (11/6)	at N.O. (11/13)	ıs. K.C. (11/27)	at Jac. (12/4)	at Ten. (12/11)	ıs. N.E. (12/18	at K.C. (12/25)	vs. 0ak. (1/1)	
Total Davis	Brandon Marshall				10	-	10	-	-	10	10	-	10		-	10	-	
Vom Miller 3 7 2 Derick Worle Chris harris J. Derek Worle 2 4 4 4 Chris harris J. Derek Worle 2 1 6 Derek Worle 2 1 6 Derek Worle 2 1 6 Derek Worle 3 7 7 2 Derek Worle 4 1 6 Derek Worle 2 1 6 Derek Worle 3 1 7 2 7 Derek Worle 4 1 7 5 8 Defear Core Worle 4 1 1 1 1 1 1 1 1 1 1 1 1 1 1 1 1 1 1 1																		
Darian Silvart Silvare T.J. Ward	5	8	2															
Derek Wolfe		3	7	2														
Chris Harris Jr. 2 3 5 Shane Ray 2 1 6 Aqib Talib 1 2 5 Bradley Roby 2 1 6 Aqib Talib 1 2 5 Bradley Roby 5 2 June Bradley Roby 5 3 1 Shaquil Barrett 1 1 1 1 June Bradley Robs 1 2 Corey Nelson 2 1 1 June Bradley Robs 1 1 1 Dekoda Watson 5 1 1 Dekoda Watson 5 1 1 Dekoda Watson 5 1 Sylvester Williams 1 TOTALS 49 47 58 0 0 0 0 0 0 0 0 0 0 0 0 0 0 0 0 0 0 Demonstrate Ware 1 3 1 Delaca Watson 5 1 June Bradley Roby 6 1 1 Dekoda Watson 5 1 Sylvester Williams 1 TOTALS 49 47 58 0 0 0 0 0 0 0 0 0 0 0 0 0 0 0 0 0 0 Demonstrate Ware 1 3 1 Delaca Watson 5 1 Shane Ray 3 3 DelMarcus Ware 1 3 1 3 1 3 1 3 1 3 1 3 1 3 1 3 1 3 1	Darian Stewart	5	1	6														
Shane Ray Aqub Talib Bradley Roby 5 2 Justin Simmons 1 4 Jeaned Crick 1 2 2 DeMarcus Ware Shapul Barret 1 1 1 1 1 1 1 1 1 1 1 1 1 1 1 1 1 1 1	Derek Wolfe	2	4	4														
Aquin Tallib	Chris Harris Jr.	2	3	5														
Bround Protect 1 2 2 2 2 2 2 2 2 2	Shane Ray	2	1															
Justin Simmons Aqib Talib	1	2																
Jamed Crick 1	Bradley Roby	5		2														
DeMarcus Ware 3		1	4															
Shaquil Barrett				2														
Will Parks 1 2 Corey Nelson 2 1 1 Darius Kilgo 1 1 1 1 Adam Gotsis 2 Adam Gotsis 2 2 2 2 2 2 2 2 2 2 2 2 2 2 2 2 2 2	DeMarcus Ware	3	1															
Corey Nelson 2 1 1 Darius Kiljo		1	1	1														
Darfus Kilgo			1															
Adam Gotsis 2 Kayvon Webster 1 1 1 Billy Winn 1 1 1 Dekoda Watson 1 1 Shiloh Keo	•																	
Kayvon Webster 1	-	1	1															
BILLY WIND 1 1 Dekold Watson 1 Sylvester Williams 1 TOTALS 1 SP (10/2) BRONCOS 2016 GAME-BY-GAME SACK CHART BRONCOS 2016 GAME-BY-GAME SACK CHART BRONCOS 2016 GAME-BY-GAME SACK CHART				2														
Dekoda Watson 5		1																
Shiloh Keo 5/ylvester Williams 1	•		1															
Sylvester Williams TOTALS 49 47 58 0 0 0 0 0 0 0 0 0 0 0 0 0 0 0 0 0 0																		
BRONCOS 2016 GAME-BY-GAME SACK CHART Solution Columbia Colu				1														
BRONCOS 2016 GAME-BY-GAME SACK CHART (8/18) 1.	•																	
No. Miller Spans (176) No. Ail. (10/2) TOTALS	49	47	58	0	0	0	0	0	0	0	0	0	0	0	0	0	1	
Non Willer 1. S. Car. (9/18) 1. Va. Car. (10/27) 1. Va. Car. (10			BF	RONO	cos	2016	GA	ME-E	3Y-G	AME	SAC	CK CI	HAR					
Von Miller 1 3 1 Shane Ray 3 DeMarcus Ware 1.5 0.5 Derek Wolfe 1.5 Todd Davis 7 TOTALS 1.5 TOTALS 2016 GAME-BY-GAME INTERCEPTION CHART																		
Von Miller 1 3 1 Shane Ray 3 DeMarcus Ware 1.5 0.5 Derek Wolfe 1.5 Todd Davis 7 ToTALS 3 4.5 4.5 0 0 0 0 0 0 0 0 0 0 0 0 0 0 0 0 0 0 0		≅	~	_	_	_	3	24)	30)	_	3)	(75	_	-	<u>@</u>	<u>2</u>	_	
Von Miller 1 3 1 Shane Ray 3 DeMarcus Ware 1.5 0.5 Derek Wolfe 1.5 Todd Davis 7 ToTALS 3 4.5 4.5 0 0 0 0 0 0 0 0 0 0 0 0 0 0 0 0 0 0 0		9/18	9/18	/25)	0/5	6/0	5	(10/	10,	11/6	17	17,	2/4	12/1	12/	2/2:	F	
Von Miller 1 3 1 Shane Ray 3 DeMarcus Ware 1.5 0.5 Derek Wolfe 1.5 Todd Davis 7 ToTALS 3 4.5 4.5 0 0 0 0 0 0 0 0 0 0 0 0 0 0 0 0 0 0 0		<u>ت</u> ت	д. С	· (6	Ę	Ξ.	Ξ.	į	D. (ر ت	T		Ξ.	<u>-</u>	Ë.	Ξ	- <u>k</u>	
Von Miller 1 3 1 Shane Ray 3 DeMarcus Ware 1.5 0.5 Derek Wolfe 1.5 Todd Davis 7 TOTALS 3 4.5 4.5 0 0 0 0 0 0 0 0 0 0 0 0 0 0 0 0 0 0 0		క్త	₫.	ij	H.	₹	S.D	울.	نە	Oat	S.	¥	Jac	Ę.	z i	У. С	o.	
Shane Ray 3 DeMarcus Ware 1.5 0.5 Derek Wolfe 1.5 TOTALS 3 4.5 4.5 0 0 0 0 0 0 0 0 0 0 0 0 0 0 0 0 0 0 0					at	۸S	at	۸S	۸S	at	at	۸S	at	at	۸S	at	۸S	
DeMarcus Ware Derek Wolfe Dere		1	3															5
Derek Wolfe Todd Davis TOTALS																		3
Total Davis Total Davis Total Sirver (12/14) Total Sirver (12/24) Total Sirver (12/25) Total Sirver (12/26) Total Davis To		1.5		0.5														2
TOTALS 3 4.5 4.5 0 0 0 0 0 0 0 0 0 0 0 0 0 0 0 0 0 0 0			1.5															1
BRONCOS 2016 GAME-BY-GAME INTERCEPTION CHART vs. Ind. (9/18) vs. Ind. (9/18) vs. Atl. (10/2) vs. Atl. (10/3) vs. Atl. (10/3) vs. Atl. (10/3) vs. Atl. (10/3) at Dak. (11/13) at Dak. (11/13) at Jac. (12/4) vs. N.E. (12/14) at K.C. (12/25)																		(
sylud Signary Signary Signary Signary Signary Signary Signary State Signary State Signary State Signary State Signary State State Signary Signary State Signary State Signary State Signary Signary State Signary St	TOTALS	3	4.5	4.5	0	0	0	0	0	0	0	0	0	0	0	0	0	12
syludy syludy at Cin. (9/18) vs. Ind. (9/18) at Cin. (9/25) at Cin. (9/26) at Cin. (9/26) at Cin. (10/30) at Cin. (12/4) at Cin. (12/11) at Cin. (12/11) at Cin. (12/11) at Cin. (12/11)		BR	ONC	08 2	2016	GAI	ME-B	Y-G	AME	INT	RCE	PTI	ON C	HAR	ī			
Chris Harris Jr. 1 Will Parks 1																		
Chris Harris Jr. 1 Will Parks 1							_	4	<u> </u>			<u> </u>			_	_		
Chris Harris Jr. 1 Will Parks 1		/18)	18)	(2)	(2)	(6/	/13	0/2	0/31	(9/	/13	1/2]	4	7	2/18	/25)	£	
Chris Harris Jr. 1 Will Parks 1		6)	6)	7/6)	(J	11	문	<u>-</u>	Ξ.	Ε	Ξ	Ξ.	(12,	(12	Ξ.	(12	Ξ.	
Chris Harris Jr. 1 Will Parks 1		Car.	Ē.	Ē	œ.	Æ.	Ξ.	Нou	S.D	<u>*</u>	0.	K.C.	ac.	en.	Z.	ن	0ak	
Chris Harris Jr. 1 Will Parks 1		ß.	Š.	at C	atT	8	ats	Š.	S.	at 0	at N	NS.	at J	at T	Ŋ.	at X	Š	
Will Parks 1	Chris Harris Jr					_		_	-			_		•	-			
		'		1														
MUIU I GIIU	Aqib Talib		1															
TOTALS 1 1 1 0 0 0 0 0 0 0 0 0 0 0		1		1	n	n	n	n	Ω	Λ	Λ	Λ	Λ	Λ	Λ	n	0	

GAME	W/L	KICKOFF	LENGTH	ATTN.	TEMP.	TV	BROADCAST CREW	OFFICIALS
vs. Panthers (9/8)	W, 21-20	6:40 PM MDT	3:12	76, 843	85° F	NBC	Al Michaels Cris Collinsworth Michelle Tafoya	REF: Steratore (114); UMP: Schuster (89); HL: Walker (123); LJ: Arthur(108); FJ: Weatherford (116); SJ: Wagoner (25); BJ: Paganelli (105); RO: Weidner
vs. Colts (9/18)	W, 34-20	2:25 PM MDT	3:12	76, 379	85° F	CBS	Jim Nantz Phil Simms Tracy Wolfson	REF:Coleman (65); UMP: Rice (44); HL: Bowers (174); LJ: Code (16); FJ: Brown (43); SJ: Eck (76); BJ: Miles (111); RO: Nazzaro
at Bengals (9/25)	W, 29-17	1:02 PM MDT	3:05	63, 850	81° F	CBS	lan Eagle Dan Fouts Evan Washburn	REF: Parry (132); UMP: Pellis (131); HL: McGrath (5); LJ: Seeman (45); FJ: Walker (26); SJ: Washington (7); BJ: Paganell (46); RO: McGrath
at Buccaneers (10/2)								
vs. Falcons (10/9)								
at Chargers (10/13)								
vs. Texans (10/24)								
vs. Chargers (10/30)								
at Raiders (11/6)								
at Saints (11/13)								
vs. Chiefs (11/27)								
at Jaguars (12/4)								
at Titans (12/11)								
vs. Patriots (12/18)								
at Chiefs (12/25)								
vs. Raiders (1/1)								

GAME	Result	KICKOFF	LENGTH	ATTN.	TEMP.	TV	BROADCAST CREW	OFFICIALS
at Chicago (8/11)	W, 22-0	6:00 PM MDT	2:50	61,862	88° F	KTVD-TV	Ron Zappolo John Lynch Rod Mackey	REF: Hussey (35); UMP: Michalek (115); HL: Mackie (106); LJ: Marinucci (107); SJ:Baynes (56); FJ: Buchanan (86); BJ: Ferguson (61); RO: Wimmer
vs. 49ers (8/20)	L, 31-24	7:05 PM MDT	3:04	75, 422	73° F	KTVD-TV	Ron Zappolo John Lynch Rod Mackey	REF: Morelli (135); UMP: Schuster (129); HL: Stelljes (22); LJ: Johnson (101); SJ:Cheek (41); FJ: Foxcroft (167); BJ: Steed (12); RO: More
vs. Rams (8/27)	W, 17-9	7:05 PM MDT	3:01	75,532	78° F	KTVD-TV	Ron Zappolo Alfred Williams Rod Mackey	REF: Cheffers (51); UMP: Fowler (71); HL: Payne (79); LJ: Podraza (47); SJ: Novak (1); FJ: Coleman (95); BJ: Quirk (Quirk); RO: Stewart
at Cardinals (9/1)	L, 38-17	6:30 PM MST	2:57	64,551	Indoor	KTVD-TV	Ron Zappolo Alfred Williams Rod Mackey	REF: Blakeman (); UMP: George (); HL Cruz (); LJ: Veteri (); SJ: Larrew (); FJ: Hill (); BJ: Patrick (); RO: Reels

2016 DENVER BRONCO MISCELLANEOUS STATISTICS (Won 3, Lost 0)

DRIVE ENGINEERING	Drives	Drive	Prives Ended By								Points				Directing Offense**				
Quarterback	Started	TD	FG	FGA	PNT	DWN	TRN	SAF	CLK	RPL	Yielded	Drive	Drive Effic	ciency*	Plays	Yards	Avg.	3 & Out	
T. SIEMIAN	32	8	5	1	10	0	5	0	3	0	69	2.16	40.6%	48.3%	179	1065	6.0	9	
DENVER	32	8	5	1	10	0	5	0	3	(0)	69	2.16	40.6%	48.3%	179	1065	6.0	9	
Opponents	33	6	5	1	13	1	4	0	3	(0)	57	1.73	33.3%	40.0%	193	920	4.8	11	

(*—the second number is the percentage the quarterback has put his team in position to score, allowing for missed field goals and subtracting those drives ended by the clock and replaced due to injury. Quarterbacks who leave the game during a drive only get a replacement credit if team goes on to earn at least one first down. Blocked punts for safeties counted as drive ended by punt; **—does not include plays when not at helm or not truly setting a play in motion, i.e., muffed punts/kneeldowns/spiked balls: Siemian 2-for-[-2]; Opponents 4-for-[-1]. (3 & outs includes all drives without first downs, minus FGs and clock.)

KICKOFF ANALYSIS	No.	Орр,										OSY		ASY		
Kicker	Total	Ret.	FC	MF	NA	TB EZ+	In20/25	TD	ОВ	OnS SQB F	FK	All	Ret.	All	Ret.	In Denver
B. McMANUS	18	5	0	0	0	13 11	1/3	0	0	(0) (0) (0	0)	432	107	024	021	12 KO / 9 TB / 7 EZ+
Opponents	14	3	0	0	0	11 10	2/2	0	0	(0) (0) (0	0)	352	77	D25	D26	10 KO / 10 TB / 10 EZ+

(KEY: MF—muffed; EZ+—through or over end zone; OSY—Opponent Cumulative Starting Yardlines; ASY—Average Starting Yardline; Ret—averages using returned kicks only. Onsides (OnS), short squibs (SOB) and free kicks (FK) omitted in figuring the above (return counts could be off); out-of-bounds (OB) are not. Yardlines determined from spot of penalties. Returns on onside kicks/squibs are omitted from the above.)

FIRST DOWN TENDENCIES	ST DOWN TENDENCIES Rushing			Passing	Passing Overall						Times Gained						Miscellany		
Team	Plays	Yards	Avg.	Plays	Yards	Avg.	Plays	Yards A	Avg.	20+	10+	5+	2-	0	Neg.	TD	QBS	TO	
DENVER	43	151	3.5	43	330	7.7	86	481	5.59	5	17	32	40	17	9	1	1	2	
Opponents	44	169	3.8	42	142	3.4	86	311	3.62	2	9	27	38	23	7	3	5	2	

YARDS GAINED ANALYSIS

4th Down	Season	By Quarter	Plus Territory (50-in)
Att Yards Avg.	Att. Yards Avg.	1st 2nd 3rd 4th OT	Att. Yards Avg. Pts
8 1 1 1.0	182 1062 5.84	291 352 156 263 -	86 424 4.9 62
2 2 12 6.0	198 918 4.64	214 234 189 281	75 312 4.2 57
	Att Yards Avg. 8 1 1 1.0	Att Yards Avg. Att. Yards Avg. 8 1 1 1.0 182 1062 5.84	Att Yards Avg. Att. Yards Avg. 1st 2nd 3rd 4th OT 8 1 1 1.0 182 1062 5.84 291 352 156 263 -

Drives In Opponent Territory (minus drives with 50+ scores or no plays): Denver 17/31 (54.8%, 24.9 ypd); Opponents 16/33 (48.5%, 19.5 ypd).

I HIKU UUW	N EFFICIENC	Y ANAL	YSIS										1			Second		
Team 3rd [Down &: 1	2	3	4	5	6	7	8	9	10	11-14	15-19	20+	Rush	Pass	Half/OT	Total	Pct.
DENVER	4- 7	2- 4	1- 2	0- 0	1- 2	0- 0	1- 5	1- 2	1- 2	2- 3	3- 4	0- 2	0- 0	5-10	11-23	9-19	16-33	48.5
Opponents	4- 6	4- 6	0- 2	1- 1	1- 3	2- 4	1- 2	1- 3	2- 2	3- 5	0- 1	0- 3	1- 3	5- 8	15-33	15-29	20-41	48.8
OVERTIME: N	V/A. AVERAGE	YARDS 1	FO GO: D	enver 6.5	5 (33/213)	; Oppone	nts 7.5 (4	1/308).										

DENVER DEFENSE: 5 QB sacks (25 yards), 1 INT (TD). **OPPONENT DEFENSE:** 2 QB sacks (10 yards), 1 INT. **SECOND DOWN EFFICIENCY:** Denver 22-62 (35.5; 1-4 yds: 12-19); Opponent 21-69 (30.4; 1-4 yds: 7-14)

TURNOVER ANALYSIS

DENVER's 5 turnovers have led to 10 Opponent points: 1 TD, 1 FG; 17.5% of Opponents' total points (57).

BY QTR (5): 2 / 1 / 2 / 0 (0 OT) OPPONENTS' 5 turnovers have led to 29 Denver points: 4 TD, 0 G; 34.5% of Denver's total points (84).

BY QTR (5): 2 / 1 / 2 / 0 (0 OT) BY QTR (5): 1 / 0 / 0 / 4 (0 OT)

AVERAGE STARTING FIELD POSITION

	Denver	Opponent
Drives Started	32	33
Cumulative Starting Yardlines	854	918
Average Field Position	D27	O28
Drives Started In Plus Territory	3	1
Scores/TD,FG	2/2,0	0/0,0
FGA/Punts/Downs	0/1/0	0/1/0
Turnovers/Clock/Ran Out Clock	0/0/0	0/0/0
Drives Started Inside Own 20/At Own 20	12 (8/4)	5 (3/2)
Points Scored (TD/FG)	24 (3/1)	14 (2/0)
Drives Started Inside Opponent 20 (Pts)	0 (0)	0 (0)

SCORING PERCENTAGE INSIDE-THE-20 (RED ZONE)

	Denver	Opponent
Times Penetrated Opponent 20	9	9
Total Scores	8	8
Touchdowns (Rush/Pass)	4 (4/0)	6 (4/2)
Field Goals-Attempts	5-5	2-2
Turnovers/Downs/Punts/Clock	1/0/0/0	0/1/0/0
Scores From The 20 & Outside/TD,FG	5/4,1	3/0,3
Total Red Zone Plays-Yards	30-48/1.6	26-80/3.1
Third Down Efficiency	1-6/16.7	2-5/40.0
Fourth Down Efficiency	1-1/100.0	0-1/0.0
Overall Scoring Percentage	88.9	88.9
TD Percentage	44.4	66.7
#-Ran Out Clock Not Trying To Score	0	0
(#—not included in total count or any stats above	e once choice	is made.)

YARDS LOST DUE TO PENALTIES	Denver	Opponent
Times Penalized After Offensive Gain/Score	1	6
Yards Lost Due To Penalties	3	59
Touchdowns Called Back	0	0
Field Goals Called Back	0	0
First Downs Lost	0	4

TIME COENT IN THE LEAD

EVEAURED DUNTING

FIRST DOWNS EARNED

I IIIO I DOITING EAITHED						
Player	Rush	Pass	Rec.	_	Total	(3/4)
T. SIEMIAN	3	37	0	_	40	(13)
C. ANDERSON	9	0	3	_	12	(3)
E. SANDERS	0	0	11	_	11	(2)
D. THOMAS	0	0	9	_	9	(4)
D. BOOKER	5	0	0	_	5	(0)
V. GREEN	0	0	5	_	5	(3)
A. JANOVICH	1	0	2	_	3	(1)
C. LATIMER	0	0	2	_	2	(1)
K. BIBBS	1	0	0	_	1	(1)
B. FOWLER	0	0	1	_	1	(0)
J. HEUERMAN	0	0	1	_	1	(0)
J. NORWOOD	0	0	1	_	1	(0)
J. PHILLIPS	0	0	1	_	1	(0)
J. TAYLOR	0	0	1	_	1	(0)
(3/4-first downs earned on the	nird and	d fourth	down p	lays.)		. ,

TRUE QUARTERBACK RUSHING

Player	Att.	Yds	Avg.	K-downs Abort	Adjusted	Spiked Ps
T. SIEMIAN	. 9	32	3.6	3-(-3) 0	6 35 5.8	0

GOAL-TO-GO SITUATIONS

	Summary											
Team	Total*	TD	FG F	GA	DWN	TO (CLK	Plays	TDs	Pct.	TD Pct.	
DENVER	6	4	2	0	0	0	0	14	4	28.6	66.7	
OPPONENTS	. 5	5	0	0	0	0	0	7	5	71.4	100.0	
(*-does not incl	ude puri	osel	v runn	ina	out th	e clo	ck: D	enver 0. C	Пода	ent 0.)		

HIME SPENT IN THE LEAD	Denver	Tied	Opponent	
3 Games (180:00 total time)	75:42	43:24	60:54	Denver has led in 3 games.
Percentage	42.1	24.1	33.8	Opponent has led in 3 games.

EXPANDED PUN	ING			No.	Return	Avg.	Long	Pct. No	t Net					Owi	n 25 &	Inside	Plus Terr.	Adj	juste	d 50 8	& Out
Player	Punts	Yards	Avg.	Ret.	Yards	Return	Retur	n Returne	ed Avg.	In 20/15/10/5	TB	FC	60+ 50+	No.	Yds.	Avg.	NoYds (In2	0)	No.	Yds.	Avg.
R. DIXON	10	469	46.90	4	16	4.0	8	60.0	41.30	1/1/0/0	2	1	0 4	5	238	47.6	2- 80 (0)	8	389	48.6





Denver 21, Carolina 20

Thursday, Sept. 8, 2016 • 6:40 p.m. MDT • Sports Authority Field at Mile High • Denver

WEATHER: Sunny and Clear, 85°, Wind E 10 mph • TIME: 3:12 • ATTENDANCE: 76,843

For the fifth consecutive season the Denver Broncos captured a victory in their season opener, defeating the Carolina Panthers by a score of 21-20 in a rematch of Super Bowl 50.

Denver running back C.J. Anderson rushed for a game-high 92 yards and had 47 yards receiving in the match up, which marked the first time since 1970 that Super Bowl participants from the previous season met in Week 1.

The Broncos' promising opening drive was thwarted when rookie running back Devontae Booker fumbled on his initial NFL carry. Panthers linebacker Shaq Thompson recovered the fumble, giving Carolina possession of the ball on its own 29-yard line.

The Panthers capitalized on the turnover, striking first off a 14-yard touchdown pass from quarterback Cam Newton to wide receiver Kelvin Benjamin.

On the Broncos' ensuing possession, quarterback Trevor Siemian, making his first NFL start, threw his first of two interceptions with Panthers linebacker Thomas Davis recording the takeaway.

After the Denver's defense held stout on the first drive of the second quarter, rookie fullback Andy Janovich ripped off a 28-yard touchdown run on his first career carry to tie the score at 7-7.

Carolina would tack on an additional 10 points before halftime to take a 17-7 lead into the locker room. Newton scrambled for a 2-yard touchdown, capping an 18-play, 89-yard drive, while kicker Graham Gano split the uprights from 44 yards with three seconds remaining in the half.

Siemian threw his second interception of the game to open the half in a scoreless third quarter for both teams.

The Broncos then came out firing on all cylinders in the fourth quarter, outscoring the Panthers 14-3.

On the first play of the fourth, Anderson took a screen pass from Siemian 25 yards for a score, pulling within 17-14.

Two plays later, Broncos cornerback Chris Harris Jr. tipped a Newton pass and caught the ball, registering the Broncos' only takeaway of the game.

Denver turned the interception into seven points after a 10-play, 23-yard drive ended in a 1-yard rushing score from Anderson—his second touchdown of the game. With the touchdown, Denver took its first lead of the game, 21-17.

Carolina and Gano answered with a 36-yard field goal to pull within one, 21-20, but that's as close as Carolina would get.

The Panthers mounted a final drive into field goal range after converting a 4th-and-21 thanks to a defensive penalty.

With nine seconds left, Gano pushed a potential game-winning 50-yard field goal wide left, sealing the Denver victory.

The win marked Denver's 29th victory in 33 home openers under Owner Pat Bowlen.

OFFICIALS:

Referee — Gene Steratore (114); Umpire — Bill Schuster (89); Head Linesman — Ed Walker (123); Line Judge — Gary Arthur (108); Side Judge — Bob Waggoner (25); Field Judge — Mike Weatherford (116); Back Judge — Dino Paganelli (105); Replay — Paul Weidner

DENVER BRONCOS

NSF		DEFEN	ISF-	
00	D. HIIOHIAS	DE	90	D. Wolle
73	R. Okung	NT	92	S. Williams
76	M. Garcia	DE	93	J. Crick
61	M. Paradis	SLB	58	V. Miller
79	M. Schofield	MLB	94	D. Ware
71	D. Stephenson	ILB	54	B. Marshall
85	V. Green	ILB	51	T. Davis
10	E. Sanders	LCB	21	A. Talib
22	C. Anderson	RCB	25	C. Harris Jr.
13	T. Siemian	SS	43	T. Ward
11	J. Norwood	FS	26	D. Stewart
	88 73 76 61 79 71 85 10 22 13	88 D. Thomas 73 R. Okung 76 M. Garcia 61 M. Paradis 79 M. Schofield 71 D. Stephenson 85 V. Green 10 E. Sanders 22 C. Anderson 13 T. Siemian 11 J. Norwood	88 D. Thomas DE 73 R. Okung NT 76 M. Garcia DE 61 M. Paradis SLB 79 M. Schofield MLB 71 D. Stephenson ILB 85 V. Green ILB 10 E. Sanders LCB 22 C. Anderson RCB 13 T. Siemian SS	88 D. Thomas DE 95 73 R. Okung NT 92 76 M. Garcia DE 93 61 M. Paradis SLB 58 79 M. Schofield MLB 94 71 D. Stephenson ILB 54 85 V. Green ILB 51 10 E. Sanders LCB 21 22 C. Anderson RCB 25 13 T. Siemian SS 43

BRONCOS SUBSTITUTIONS: K 8 B.McManus, P 9 R.Dixon, WR 14 C.Latimer, RB 23 D.Booker, CB 29 B.Roby, S 31 J.Simmons, FB 32 A.Janovich, S 34 W.Parks, RB 35 K.Bibbs, CB 36 K.Webster, LS 42 C.Kreiter, OLB 48 S.Barrett, ILB 50 Z.Anderson, ILB 52 C.Nelson, OLB 56 S.Ray, OLB 57 D.Watson, OL 77 D.Weems, TE 86 J.Phillips, WR 87 J.Taylor, DE 97 B.Winn, NT 98 D.Kilgo, DE 99 A.Gotsis. DID NOT PLAY: QB 12 P.Lynch, C 53 J.Ferentz. INACTIVE: QB 4 A.Davis, WR 16 B.Fowler, CB 37 L.Doss, G 60 C.McGovern, OL 74, T.Sambrailo, TE 82 J.Heuerman, DT 90 K.Peko.

CAROLINA PANTHERS

П	OFFE	NSE		DEFEN	ISF-	
T,					-	
	WR	17	D. Funchess	LDE	95	C. Johnson
	LT	73	M. Oher	LDT	98	S. Lotulelei
	LG	68	A. Norwell	RDT	99	K. Short
	C	67	R. Kalil	RDE	94	K. Ealy
	RG	70	T. Turner	CB	27	R. McClain
	RT	74	M. Remmers	MLB	59	L. Kuechly
	TE	84	E. Dickson	WLB	58	T. Davis
	TE	88	G. Olsen	LCB	24	J. Bradberry
	QB	1	C. Newton	RCB	25	B. Benwikere
	TE	80	S. Simonson	SS	20	K. Coleman
	RB	28	J. Stewart	FS	33	T. Boston

PANTHERS SUBSTITUTIONS: P 8 A.Lee, K 9 G.Gano, WR 10 C.Brown, WR 13 K.Benjamin, QB 14 J.Webb, WR 19 T.Ginn, CB 21 T.Williams, DB 26 D.Worley, FB 35 M.Tolbert, DB 42 C.Jones, RB 43 F.Whittaker, LS 44 J.Jansen, LB 54 S.Thompson, LB 55 D.Mayo, LB 56 A.Klein, LB 57 J.Cash, T 60 D.Williams, DT 90 P.Soliai, DE 91 R.Delaire, DT 92 V.Butler, DE 97 M.Addison. DID NOT PLAY: QB 3 D.Anderson, G 66 G.Gradkowski, G 78 D.Hawkins. INACTIVE: WR 11 B.Bersin, WR 18 D.Byrd, S 29 D.Marlowe, RB 34 C.Artis-Payne, LB 52 J.Norris, G 69 T.Larsen, DE 93 L.Edwards.

		1	2	3	4	OT	TOTAL	FIELD GOA	LS (made () & missed)
VISITOR HOME	Carolina Panthers Denver Broncos	7	10	0	3		20	G. Gano	(44)(36) 50WL
HUIVIE		U	/	U	14		21		
Team	Qtr Clock Time	PLAY DI	ESCRIPTIO	N (Extra P	oint) (Driv	e Info)			SCORE Visitor Home

Toom	04	Clock	DLAV DECEDIDATION (Entre Deint) (Drive Infe)	SCO	DRE
Team	Qtr	Time	PLAY DESCRIPTION (Extra Point) (Drive Info)	Visitor	Home
PANTHERS	1	7:13	K. Benjamin 14 yd. pass from C. Newton (G. Gano kick) (8-71, 4:24)	7	0
BRONCOS	2	12:16	A. Janovich 28 yd. run (B. McManus kick) (5-80, 2:36)	7	7
PANTHERS	2	3:01	C. Newton 2 yd. run (G. Gano kick) (18-89, 9:15)	14	7
PANTHERS	2	0:03	G. Gano 44 yd. Field Goal (7-52, 1:42)	17	7
BRONCOS	4	14:50	C. Anderson 25 yd. pass from T. Siemian (B. McManus kick) (8-78, 4:08)	17	14
BRONCOS	4	9:26	C. Anderson 1 yd. run (B. McManus kick) (10-23, 4:41)	17	21
PANTHERS	4	4:21	G. Gano 36 yd. Field Goal (10-57, 5:05)	20	21

						FINA	AL INI	DIVIDL	IAL STATISTIC	S									
		Cai	olina	Panth	ers								Denve	er Broi	ıcos				
RUSHING		ATT	Υ	'DS	AVG		LG	TD	RUSHING			ATT	Υ	'DS	AV	G	LG	ì	1
J. Stewart		15		64	4.3		11	0	C. Anderson			20		92	4.	6	28	3	
C. Newton		11		54	4.9		12	1	A. Janovich			1		28	28.	0	28	3	
T. Ginn		1		20	20.0		20	0	T. Siemian			5		20	4.		11		
F. Whittaker		3		13	4.3		6	0	D. Booker			3		8	2.	7	6	6	
M. Tolbert		2		6	3.0		5	0											
TOTAL		32		157	4.9		20	1	TOTAL			29		148	5.	1	28	3	
				TK	D/									Т	KD/				
PASSING	ATT	CMP	YDS	Y		LG	IN	Rtg.	PASSING	ΑT	Т	СМР	YDS		,	TD	LG	IN	Ri
C. Newton	33	18	194	3/1	3 1	18	1	69.5	T. Siemian	2	26	18	178	3 2/	19	1	25	2	69
TOTAL	33	18	194	3/1		18	1	69.5	TOTAL	2	26	18			19	1	25	2	69
PASS RECEIVING			NO	YD	3	AVG	LG	TD	PASS RECEIVING				N	0	YDS		AVG	LG	1
G. Olsen			7	7		0.4	18	0	E. Sanders					5	49		9.8	15	
K. Benjamin			6	9		5.2	17	1	D. Thomas					4	48		12.0	23	
C. Brown			1	1		1.0	11	0	C. Anderson					4	47		11.8	25	
D. Funchess			1		9	9.0	9	0	V. Green					4	28		7.0	13	
T. Ginn			1		5	5.0	5	0	K. Bibbs					1	6		6.0	6	
F. Whittaker			1		4	4.0	4	0	K. DIDUS					'	U		0.0	U	
M. Tolbert			1		1	1.0	1	0											
TOTAL			18	19		0.8	18	1	TOTAL				1	8	178		9.9	25	
INTERCEPTIONS			10	YDS	AV		LG	TD	INTERCEPTIONS				NO .	YDS		AVG	0.0	LG	Т
T. Davis		'		1D8 4	4.		4	0					NU 1	0		0.0		0	
B. Benwikere			1	1	4. 1.		1	0	C. Harris Jr.				1	U		0.0		U	
TOTAL			2	5	1. 2.		4	0	TOTAL				1	0		0.0		0	
						_	-												_
PUNTING	NO	YD		AVG	NET	TB	IN20	LG	PUNTING		NO		YDS	AVG		NET	TB	IN20	
A. Lee	4	25		63.0	46.5	2	0	76	R. Dixon		3		140	46.7		2.7	0	0	
TOTAL	4	25	2 (63.0	46.5	2	0	76	TOTAL		3		140	46.7	4	2.7	0	0	
PUNT RETURNS		N		DS	AVG	FC	LG	TD	PUNT RETURNS				NO	YDS		/G	FC	LG	
T. Ginn				12	6.0	0	8	0	J. Norwood				2	26		3.0	0	15	i
[DOWNED]			1	0	0.0	0	_	0	[TOUCHBACK]				2	0		0.0	0	_	
RETURNS			2	12	6.0	0	8	0	RETURNS				2	26	13	.0	0	15	i
KICKOFF RETURNS		N	0 Y	DS	AVG	FC	LG	TD	KICKOFF RETURNS	3			NO	YDS	A۱	/G	FC	LG	1
T. Ginn			1	9	9.0	0	9	0	[TOUCHBACK]				5	0	C	0.0	0	_	
[TOUCHBACK]			3	0	0.0	0	0	0											
RETURNS			1	9	9.0	0	9	0	RETURNS				0	0	0	.0	0	_	
Carolina Panthers		Own			Opp			Out	Denver Broncos			Own				Opp.			0
	n Lost	Rec.	Yds	TD	FF Rec		TD	Bnds		um	Lost	Rec.	Yds	TD	FF	Rec.	Yds	TD	Bn
	0 0	0	0	0	1 (0	0	D. Booker	1	1	0		0	0	0	0		
		-	-	-				-				•	-	-	-	-			
	0 0	0	0	0	0	0	0	0											

	F	INAL TEAM	STATISTICS
	PANTHERS	BRONCOS	
TOTAL FIRST DOWNS	21	21	FGs - PATs Had E
By Rushing	8	9	Net Punting Avera
By Passing	12	11	TOTAL RETURN \
By Penalty	1	1	No. and Yards
THIRD DOWN EFFICIENCY	9-15-60%	5-10-50%	No. and Yards
FOURTH DOWN EFFICIENCY	0-0-0%	1-1-100%	No. and Yards
TOTAL NET YARDS	333	307	PENALTIES Numl
Total Offensive Plays (inc. times thrown passing)		57	FUMBLES Number
Average gain per offensive play	4.9	5.4	TOUCHDOWNS
NET YARDS RUSHING	157	148	Rushing
Total Rushing Plays	32	29	Passing
Average gain per rushing play	4.9	5.1	EXTRA POINTS N
Tackles for a loss-number and yards	0-0 176	1-1	Kicking Made- FIELD GOALS Ma
NET YARDS PASSING	3-18	159 2-19	RED ZONE EFFICI
Times thrown - yards lost attempting to pass Gross yards passing	194	178	GOAL TO GO EFF
PASS ATTEMPTS-COMPLETIONS-HAD INTERCEPT		26-18-2	SAFETIES
Avg gain per pass play (inc.# thrown passing)	4.9	5.7	FINAL SCORE
KICKOFFS Number-In End Zone-Touchbacks	5-5-5	4-3-3	TIME OF POSSES
PUNTS Number and Average	4-63.0	3-46.7	THINE OF TOOOLO
Had Blocked	0	0	

	PANTHERS	BRONCOS
FGs - PATs Had Blocked	0-0	0-0
Net Punting Average	46.5	42.7
TOTAL RETURN YARDAGE (Not Including Kickoffs) 17	26
No. and Yards Punt Returns	2-12	2-26
No. and Yards Kickoff Returns	1-9	0-0
No. and Yards Interception Returns	2-5	1-0
PENALTIES Number and Yards	8-85	4-22
FUMBLES Number and Lost	0-0	1-1
TOUCHDOWNS	2	3
Rushing	1	2
Passing	1	1
EXTRA POINTS Made-Attempts	2-2	3-3
Kicking Made-Attempts	2-2	3-3
FIELD GOALS Made-Attempts	2-3	0-0
RED ZONE EFFICIENCY	2-3-67%	
GOAL TO GO EFFICIENCY	1-1-100%	1-1-100%
SAFETIES	0	0
FINAL SCORE	20	21
TIME OF POSSESSION	32:19	27:41

					В	KUNU			ISIVE STATI	21162							
	(Press Box Totals)																
PLAYER	UT	Α	TT	S-YDS	I-YDS	PD	FF	FR	PLAYER	UT	Α	TT	S-YDS	I-YDS	PD	FF	FR
T. Davis	6	1	7	0.5-2.5	0-0	0	0	0	S. Ray	1	1	2	0-0	0-0	0	0	0
B. Marshall	6	0	6	0-0	0-0	0	0	0	J. Crick	1	0	1	0-0	0-0	0	0	0
T. Ward	5	0	5	0-0	0-0	1	0	0	S. Barrett	1	0	1	0-0	0-0	1	0	0
D. Stewart	5	0	5	0-0	0-0	0	0	0	K. Webster	1	0	1	0-0	0-0	0	0	0
B. Roby	5	0	5	0-0	0-0	0	0	0	J. Simmons	1	0	1	0-0	0-0	0	0	0
V. Miller	3	0	3	1-6	0-0	0	0	0	D. Kilgo	4	0		0-0	0-0	0	0	0
D. Ware	2	1	3	1.5-9.5	0-0	0	0	0			-				-	-	-
C. Harris	2	0	2	0-0	1-0	3	0	0	S. Williams	1	0	1	0-0	0-0	0	0	0
D. Wolfe	2	0	2	0-0	0-0	0	0	0	A. Talib	0	1	1	0-0	0-0	1	0	0
C. Nelson	2	0	2	0-0	0-0	0	0	0	TEAM TOTALS	45	4	49	3-18	1-0	6	0	0



Denver 34, Indianapolis 20

Sunday, Sept. 18, 2016 • 2:25 p.m. MDT • Sports Authority Field at Mile High • Denver

WEATHER: Sunny, 85°, Wind E 4 mph • TIME: 3:12 • ATTENDANCE: 76,379

Two defensive touchdowns helped spark the Broncos as Denver topped the Indianapolis Colts, 34-20, for its second win of the 2016 season. With the victory, Denver moved to 2-0 to start the year, marking the fourth straight season the team opened up with a two-game win streak.

Denver opened the game with a promising offensive drive, but could not capitalize as kicker Brandon McManus pushed a 54-yard field goal wide left.

On the ensuing Colts drive, quarterback Andrew Luck marched Indianapolis down the field before stalling at Denver's 30-yard line. Colts kicker Adam Vinatieri gave the visitors a 3-0 lead off a 48-yard field goal.

Denver would then answer with three points of its own as a 44-yard pass from quarterback Trevor Siemian to wide receiver Demaryius Thomas set McManus up for a 23-yard field goal knotting the game at 3-3.

Siemian and the Denver offense opened up the second quarter by finding the end zone. From the Colt's 4-yard line, Anderson darted up the middle for the first touchdown of the game.

Indianapolis' defense generated the first turnover of the game after cornerback Darius Butler jumped a Siemian pass, returning it 19 yards. Butler injured his hamstring on the return, preventing a touchdown, and the Colts had to settle for a 52-yard field goal from Vinatieri to pull within 10-6.

With less than 10 seconds left in the first half, Denver extended its lead to 13-6 after McManus hit his second of the day, a 43-yarder.

On the first possession of the second half, the Colts put together a 13-play, 79-yard drive that culminated in a 5-yard touchdown run by Robin Turbin, tying the game at 13.

After McManus' third field goal—a 33-yarder—the Broncos padded their lead early in the fourth quarter when cornerback Aqib Talib jumped a Luck pass, taking it 46 yards for a pick-six.

Midway through the fourth, Indianapolis made things interesting when Luck found running back Frank Gore for a 7-yard touchdown pass, to pull within 23-20 with 4:02 remaining.

After a Denver field goal put the home team up by six points with less than two minutes remaining, the Colts took over looking to drive for the winning score.

On the first play of their drive, Luck was sacked by Broncos linebacker Von Miller, who forced a fumble that was recovered by teammate Shane Ray and returned 15 yards for a touchdown.

Siemian then hit Thomas for the two-point conversion, sealing the 34-20 victory.

The game marked the 10th time in team history—and the first since 2012—that the Broncos recorded multiple defensive touchdowns in a single contest.

OFFICIALS:

Referee — Walt Coleman (65); Umpire — Jeff Rice (44); Head Linesman — Derick Bowers (174); Line Judge — Kevin Codey (16); Side Judge — Alan Eck (76); Field Judge — Terry Brown (43); Back Judge — Terrance Miles (111); Replay — Louis Nazzaro

DENVER BRONCOS

OFFE	NSE		DEFEN	1SF -	
OIIL	NOL		DELLE	IOL	
WR	88	D. Thomas	DE	95	D. Wolfe
LT	73	R. Okung	NT	92	S. Williams
G	76	M. Garcia	DE	93	J. Crick
C	61	M. Paradis	SLB	58	V. Miller
RG	79	M. Schofield	MLB	94	D. Ware
RT	71	D. Stephenson	ILB	54	B. Marshall
WR	11	J. Norwood	ILB	51	T. Davis
WR	10	E. Sanders	LCB	21	A. Talib
RB	22	C. Anderson	RCB	25	C. Harris Jr.
QB	13	T. Siemian	SS	43	T. Ward
WR	14	C. Latimer	FS	26	D. Stewart

BRONCOS SUBSTITUTIONS: K 8 B.McManus, P 9 R.Dixon, RB 23 D.Booker, CB 29 B.Roby, S 31 J.Simmons, FB 32 A.Janovich, S 34 W.Parks, RB 35 K.Bibbs, CB 36 K.Webster, LS 42 C.Kreiter, OLB 48 S.Barrett, ILB 50 Z.Anderson, ILB 52 C.Nelson, C 53 J.Ferentz, OLB 56 S.Ray, OLB 57 D.Watson, OL 77 D.Weems, TE 85 V.Green, TE 86 J.Phillips, WR 87 J.Taylor, DE 97 B.Winn, NT 98 D.Kilgo, DE 99 A.Gotsis. DID NOT PLAY: QB 12 P.Lynch. INACTIVE: QB 4 A.Davis, WR 16 B.Fowler, CB 37 L.Doss, G 60 C.McGovern, OL 74 T.Sambrailo, TE 82 J.Heuerman, DT 90 K.Peko.

INDIANAPOLIS COLTS

OFFE	NCE		- DEFEN	IQF_	
OIIL	INOL		DELLE	IOL	
TE	86	E. Swoope	DE	90	K. Langford
LT	74	A. Castonzo	NT	54	D. Parry
LG	75	J. Mewhort	CB	20	D. Butler
C	78	R. Kelly	SLB	93	E. Walden
RG	71	D. Good	MIKE	52	D. Jackson
RT	76	J. Reitz	WILL	55	Si. Moore
TE	83	D. Allen	RUSH	98	R. Mathis
WR	13	T. Hilton	LCB	30	R. Melvin
QB	12	A. Luck	SS	29	M. Adams
TE	84	J. Doyle	FS	26	C. Geathers
RB	23	F. Gore	RCB	32	A. Cromartie

COLTS SUBSTITUTIONS: P 1 P.McAfee, K 4 A.Vinatieri, WR 10 D.Moncrief, WR 11 Q.Bray, WR 15 P.Dorsett, S 27 W.Guy, RB 28 J.Todman, RB 33 R.Turbin, RB 34 J.Ferguson, CB 35 D.Morris, S 41 M.Farley, ILB 44 A.Morrison, LS 45 M.Overton, ILB 53 E.Jackson, OLB 56 A.Ayers, ILB 57 J.McNary, C 72 J.Harrison, T 73 J.Haeg, WR 80 C.Rogers, DT 91 H.Ridgeway, OLB 92 C.Maggitt, NT 94 Z.Kerr, DT 99 T.McGill. DID NOT PLAY: QB 16 S.Tolzien. INACTIVE: CB 21 V.Davis, CB 25 P.Robinson, S 32 T.Green, OLB 58 T.Cole, T 62 L.Clark, C 63 A.Blythe, DT 96 H.Anderson.

			1	2	3	4	OT.	TOTAL	FIELD GOALS	S (made ()	& mi	ssed)
VISITOR II	ndianapo	lis Colts	3	3	7	7	_	20	A. Vinatieri	(48)(52)		
HOME D	Denver Br	oncos	3	10	3	18	_	34	B. McManus	54WL(23)(43)(3	3)(35)
Team	Qtr	Clock Time	PLAY D	ESCRIPTIO	N (Extra P	oint) (Driv	re Info)			Vis	SC(sitor	ORE Home
COLTS	1	8:17	A. Vinatie	ri 48 yd. Field	d Goal (7-2	6, 3:24)					3	0
BRONCOS	1	5:30		nus 23 yd. Fie							3	3
BRONCOS	2	11:41	C. Anders	son 4 yd. run	(B. McMan	us kick) (6-	69, 3:19)				3	10
COLTS	2	2:43	A. Vinatie	ri 52 yd. Field	d Goal (9-2	1, 3:36)	,				6	10
BRONCOS	2	0:05	B. McMai	nus 43 yd. Fie	eld Goal (11	1-50, 2:38)					6	13
COLTS	3	8:06	R. Turbin	5 yd. run (A	. Vinatieri k	ick) (13-79,	6:54)				13	13
BRONCOS	3	1:09	B. McMai	nus 33 yd. Fie	eld Goal (13	3-60, 6:57)	,				13	16
BRONCOS	4	13:52	A. Talib 4	6 yd. interce	ption return	(B. McMan	us kick)				13	23
COLTS	4	4:02	F. Gore 7	vd. pass from	n A. Luck (A. Vinatieri	kick) (12-80	0, 5:28)			20	23
BRONCOS	4	1:51	B. McMai	nus 35 yd. Fie	eld Goal (8-	58, 2:11)	/ \				20	26
BRONCOS	4	1:42		yd. fumble i			homas pass	3)			20	34



								FINA	AL IN	DIVID	JAL STATISTIC	S									
			Inc	liana	polis	Colt	s								Denve	r Bron	icos				
RUSHING			ATT		YDS		AVG		LG	TD	RUSHING			ATT	Υ	DS	AVG		LG		TE
F. Gore			13		44		3.4		8	0	C. Anderson			20		74	3.7		13		
A. Luck			3		22		7.3		21	0	D. Booker			9		46	5.1		12		
R. Turbin			3		10		3.3		5	1	K. Bibbs			1		7	7.0		7		(
J. Ferguson			2		7		3.5		6	0	T. Siemian			1		7	7.0	1	7		(
TOTAL			21		83		4.0		21	1	TOTAL			31	1	134	4.3		13		1
						TKD/										TH	(D /				
PASSING	AT		CMP	YE		YD	TD	LG	IN	Rtg.	PASSING	AT		CMP	YDS				LG	IN	Rtg.
A. Luck	4		21	19		5/27	1	30	1	64.3	T. Siemian		13	22	266		/0		44	1	78.6
TOTAL	4	0	21	19	97	5/27	1	30	1	64.3	TOTAL	3	3	22	266	1	/0	0 4	44	1	78.6
PASS RECEIVING				N	10	YDS	1	AVG	LG	TD	PASS RECEIVING				N	0	YDS	A۱	۷G	LG	TD
J. Ferguson					5	29		5.8	11	0	D. Thomas					5	90	18	3.0	44	C
T. Hilton					4	41		10.3	16	0	V. Green					3	46	15	5.3	18	(
J. Doyle					4	37		9.3	22	0	E. Sanders					3	39	13	3.0	19	(
F. Gore					3	19		6.3	7	1	J. Norwood					3	24	8	3.0	9	(
D. Allen					2	25		12.5	13	0	C. Anderson					3	19		5.3	11	(
P. Dorsett					1	30		30.0	30	0	C. Latimer					2	12	6	6.0	8	(
D. Moncrief					1	9	,	9.0	9	0	J. Taylor					1	20		0.0	20	(
Q. Bray					1	7		7.0	7	0	A. Janovich					1	11		1.0	11	(
a. Dray						,		7.0	,	Ü	D. Booker					1	5		5.0	5	(
TOTAL				2	21	197		9.4	30	1	TOTAL				2		266	12		44	Ċ
INTERCEPTIONS				NO	YI	DS	AV	G	LG	TD	INTERCEPTIONS				NO	YDS		AVG		LG	TD
D. Butler				1		19	19.	.0	19	0	A. Talib				1	46	4	46.0		46	1
TOTAL				1		19	19.		19	0	TOTAL				1	46		16.0		46	1
				_																	
PUNTING		NO	YE		AVG		NET	ТВ	IN20	LG	PUNTING		NO		YDS	AVG			ТВ	IN20	LG
P. McAfee		4	22		56.5		45.0	1	1	72	R. Dixon		2		98	49.0		9.0	1	1	53
TOTAL		4	22	26	56.5	, 4	45.0	1	1	72	TOTAL		3		98	49.0	39	1.0	1	1	53
PUNT RETURNS			1	10	YDS	A۱	VG	FC	LG	TD	PUNT RETURNS				NO	YDS	AV	G I	FC	LG	TD
Q. Bray				0	0	(0.0	1	0	0	J. Norwood				2	26	13.	0	0	14	C
[TOUCHBACK]				1	0	(0.0	0	_	0	[OUT OF BOUNDS]				1	0	0.	0	0	_	C
											[TOUCHBACK]				1	0	0.	0	0	_	C
RETURNS				0	0	0	0.0	1	0	0	TOTAL				2	26	13.	0	0	14	0
KICKOFF RETURNS	;		1	10	YDS	Α'	VG	FC	LG	TD	KICKOFF RETURNS	S			NO	YDS	AV	G I	FC	LG	TD
Q. Bray				2	47	23	3.5	0	27	0	[TOUCHBACK]				5	0	0.	0	0	0	C
[TOUCHBACK]				6	0	(0.0	0	_	0											
RETURNS				2	47	23	3.5	0	27	0	RETURNS				0	0	0.	0	0	_	0
Indianapolis Colts			Own				Opp).		Out	Denver Broncos			Own			(Эрр.			Out
	m L	ost	Rec.	Yds	TD	FF			TD	Bnds		um	Lost	Rec.	Yds	TD		Rec.	Yds	TD	Bnds
A. Luck	1	1	0	0	0	0		0 0		0	V. Miller	0	0	0	0	0	1	0	0	0	(
71. Edok			o	o		0		0 0		Ü	S. Ray	0	0	0	0	0	0	1	15	1	O
TOTAL	1	1	0	0	0	0	,	0 0	0	0	TOTAL	0	0	0	0	0	1	1	15	1	C
IUIAL									IMAI	TEAM	STATISTICS										
TOTAL	ļ .										UTATIOTIO							0017	-0	DDO	1000
TOTAL								COLTC										COLT		BRON	0-0
	MAIC							COLTS	BRO	NCOS	ECo. DATo Hod I	Dlook	, d								U-U
TOTAL FIRST DO	WNS							19	BRO	24	FGs - PATs Had I		ed					0- 45			39 (
TOTAL FIRST DO'	WNS							19 4	BRO	24 7	Net Punting Aver	age		(Not I	ncludin	g Kicko	ffs)	45			39.0 72
TOTAL FIRST DO' By Rushing By Passing	WNS							19		24	Net Punting Aver TOTAL RETURN No. and Yards	age YARD Punt	AGE Retu	irns		g Kicko	ffs)	45 1 0-	.0 19 -0		7: 2-2
TOTAL FIRST DO' By Rushing By Passing By Penalty THIRD DOWN EFI	FICIE	NCY					6-1	19 4 11 4 4-43%	5-1 ⁻	24 7 13 4 1-45%	Net Punting Aver TOTAL RETURN No. and Yards No. and Yards	age YARD Punt Kicko	AGE Retu	irns eturns		g Kicko	ffs)	45 1 0- 2-4	.0 19 -0 47		7: 2-2: 0-0
TOTAL FIRST DO' By Rushing By Passing By Penalty THIRD DOWN EFI FOURTH DOWN E	FICIE EFFIC	NCY					6-1	19 4 11 4 4-43% -100%	5-1 ⁻ 0	24 7 13 4 1-45% -0-0%	Net Punting Aver TOTAL RETURN No. and Yards No. and Yards No. and Yards	age YARD Punt Kicko Inter	AGE Retu off Re	irns eturns on Re		g Kicko	ffs)	45 1 0- 2-4 1-1	.0 19 -0 47		7: 2-20 0-0 1-40
TOTAL FIRST DO' By Rushing By Passing By Penalty THIRD DOWN EFI FOURTH DOWN E TOTAL NET YARE	FICIE EFFIC OS	NCY IEN(CY				6-1 1-1	19 4 11 4 4-43% -100% 253	5-1 ⁻ 0	24 7 13 4 1-45% -0-0% 400	Net Punting Aver TOTAL RETURN No. and Yards No. and Yards No. and Yards PENALTIES Num	age YARD Punt Kicko Interd ber ar	AGE Retu off Re ception	irns eturns on Re ards		g Kicko	ffs)	45 0- 2-4 1-1 8-9	.0 19 -0 47 19		2-20 0-0 1-40 8-5
TOTAL FIRST DO' By Rushing By Passing By Penalty THIRD DOWN EFI FOURTH DOWN EFI TOTAL NET YARE Total Offensive	FICIE EFFIC DS Play:	NCY IEN(CY ic. time		own pa	ssing)	6-1 1-1	19 4 11 4 4-43% -100% 253 66	5-1 ⁻ 0	24 7 13 4 1-45% -0-0% 400 65	Net Punting Aver TOTAL RETURN No. and Yards No. and Yards No. and Yards	age YARD Punt Kicko Interd ber ar	AGE Retu off Re ception	irns eturns on Re ards		g Kicko	ffs)	45 0- 2-4 1-1 8-9	.0 19 -0 47		72 2-26 0-0 1-46 8-54 0-0
TOTAL FIRST DO' By Rushing By Passing By Penalty THIRD DOWN EFI FOURTH DOWN E TOTAL NET YARE Total Offensive Average gain pi	FICIE EFFIC DS Play: er off	NCY IENO s (in	CY ic. time		own pa	ssing)	6-1 1-1	19 4 11 4 4-43% -100% 253 66 3.8	5-1 ⁻ 0	24 7 13 4 1-45% -0-0% 400 65 6.2	Net Punting Aver TOTAL RETURN No. and Yards No. and Yards No. and Yards PENALTIES Num FUMBLES Numb TOUCHDOWNS Rushing	age YARD Punt Kicko Interd ber ar	AGE Retu off Re ception	irns eturns on Re ards		g Kicko	ffs)	45 0. 2-4 1-1 8-9 1-	.0 19 -0 47 19 94 -1 2		72 2-26 0-6 1-46 8-54 0-6
TOTAL FIRST DO' By Rushing By Passing By Penalty THIRD DOWN EFFOURTH DOW	FICIE EFFIC DS Plays er off HING	NCY IENO s (in	CY ic. time		own pa	ssing)	6-1 1-1	19 4 11 4 4-43% -100% 253 66 3.8 83	5-1 ⁻ 0	24 7 13 4 1-45% -0-0% 400 65 6.2 134	Net Punting Aver TOTAL RETURN No. and Yards No. and Yards PENALTIES Num FUMBLES Numb TOUCHDOWNS Rushing Passing	age YARD Punt Kicko Interd ber ar	AGE Retu off Re ception	irns eturns on Re ards		g Kicko	ffs)	45 1 0. 2-4 1-1 8-9	.0 19 -0 47 19 94 -1 2		72 2-26 0-0 1-46 8-54 0-0
TOTAL FIRST DO' By Rushing By Passing By Penalty THIRD DOWN EFFOURTH DOWN TOTAL NET YARD Total Offensive Average gain pu NET YARDS RUS Total Rushing F	FICIE EFFIC DS Plays er off HING Plays	NCY IENO s (in	CY ic. time ive play		own pa	ssing)	6-1 1-1	19 4 11 4 4-43% -100% 253 66 3.8 83 21	5-1 ⁻ 0	24 7 13 4 1-45% -0-0% 400 65 6.2 134 31	Net Punting Aver TOTAL RETURN No. and Yards No. and Yards PENALTIES Num FUMBLES Numb TOUCHDOWNS Rushing Passing Interceptions	age YARD Punt Kicko Interd ber ar	AGE Retu off Re ception	irns eturns on Re ards		g Kicko	ffs)	45 1 0- 2-4 1-1 8-9 1-	.0 19 -0 47 19 94 -1 2 1		72 2-26 0-0 1-46 8-54 0-0
TOTAL FIRST DO' By Rushing By Passing By Penalty THIRD DOWN EFFOURTH DOW	FICIE EFFIC OS Plays er off HING Plays er rus	NCY IENG s (in ensi	CY ic. time ive play g play	,		ssing)	6-1 1-1	19 4 11 4 4-43% -100% 253 66 3.8 83	5-11 0	24 7 13 4 1-45% -0-0% 400 65 6.2 134	Net Punting Aver TOTAL RETURN No. and Yards No. and Yards PENALTIES Num FUMBLES Numb TOUCHDOWNS Rushing Passing Interceptions Fumbles	age YARD Punt Kicko Interd ber ard er and	AGE Retu off Re cepti nd Ya I Los	irns eturns on Re ards t		g Kicko	ffs)	45 1 0- 2-4 1-1 8-9 1-	.0 19 -0 47 19 -1 -1 2 1 0		72 2-26 0-0 1-46 8-54 0-0
TOTAL FIRST DO' By Rushing By Passing By Penalty THIRD DOWN EFI TOTAL NET YARE Total Offensive Average gain poer Average gain poer Average gain poer Tackles for a lo NET YARDS PASS	FICIE EFFIC OS Plays er off HING Plays er rus iss-ni SING	NCY IENO s (in ensi	CY ic. time ive play g play er and	yards	;	-,	6-1 1-1	19 4 11 4 4-43% -100% 253 66 3.8 83 21 4.0 0-0 170	5-11 0	24 7 13 4 1-45% -0-0% 400 65 6.2 134 31 4.3 4-5 266	Net Punting Aver TOTAL RETURN No. and Yards No. and Yards PENALTIES Num FUMBLES Numb TOUCHDOWNS Rushing Passing Interceptions	age YARD Punt Kicko Interd ber ar er and	AGE Retu off Re cepti nd Ya I Los	irns eturns on Re ards t		g Kicko	ffs)	45 1 0. 2-4 1-1 8-9 1.	.0 19 -0 47 19 94 -1 2 1		7: 2-20 0-1 1-40 8-5- 0-1
TOTAL FIRST DO' By Rushing By Passing By Penalty THIRD DOWN EFI FOURTH DOWN EFI TOTAL NET YARE TOTAL OFFI TOTAL OFFI TOTAL OFFI TOTAL RUSHING FAVE TOTAL RUSHING FAVE TARDS PASS TIMES THOME	FICIE EFFIC DS Plays er off HING Plays er rus sss-ni SING	NCY IENO s (in ensi	CY ic. time ive play g play er and	yards	;	-,	6-1 1-1	19 4 11 4 4-43% -100% 253 66 3.8 83 21 4.0 0-0 170 5-27	5-11 0	24 7 13 4 1-45% -0-0% 400 65 6.2 134 31 4.3 4-5 266 1-0	Net Punting Aver TOTAL RETURN No. and Yards No. and Yards PENALTIES Num FUMBLES Numb TOUCHDOWNS Rushing Passing Interceptions Fumbles EXTRA POINTS N Kicking Made- Passing Made	Age YARD Punt Kicko Intereber ar er and Made- Attem	AGE Retu off Re cepti nd Ya I Los Atten pts npts	irns eturns on Re ards t		g Kicko	ffs)	45 100- 2-4 1-18-9 1- 1-2- 2- 2- 2- 0-	.0 19 -0 47 19 94 -1 2 1 1 0 -2 -2 -2		72 2-26 0-0 1-46 8-54 0-0 3-3 2-2 1-1
TOTAL FIRST DO' By Rushing By Passing By Penalty THIRD DOWN EFF FOURTH DOWN EFF TOTAL NET YARD TOTAL NET YARD Average gain pe Average gain pe Tackles for a lo NET YARDS PASS Times thrown Gross yards pa	FICIE EFFIC DS Plays er off HING Plays er rus iss-ni SING yard ssing	NCY IENG s (in ensi	CY ic. time ive play g play er and st atter	yards npting	; g to pa	iss	6-1 1-1	19 4 11 4 4-43% -100% 253 66 3.8 83 21 4.0 0-0 170 5-27 197	5-11 0	24 7 13 4 1-45% -0-0% 400 65 6.2 134 31 4.3 4-5 266 1-0 266	Net Punting Aver TOTAL RETURN No. and Yards No. and Yards PENALTIES Num FUMBLES Numb TOUCHDOWNS Rushing Passing Interceptions Fumbles EXTRA POINTS N Kicking Made- Passing Made FIELD GOALS MA	Age YARD Punt Kicko Intereber ar er and Made-Attem Attem ade-At	AGE Retu off Reception of Ya I Los Atten opts opts temp	irns eturns on Re ards t		g Kicko		45 10. 2-4 1-1 8-9 1.	.0 19 -0 47 19 -1 2 1 1 0 0 -2 -2 -0 -2		72 2-26 0-(1-46 8-54 0-(3-3 2-2 4-1
TOTAL FIRST DO' By Rushing By Passing By Penalty THIRD DOWN EFF FOURTH DOWN EFF TOTAL NET YARD TOTAL NET YARD Average gain power to the service of the servi	FICIE EFFIC DS Plays er off HING Plays er rus iss-ni SING yard ssing	NCY IENO s (in ensi s shing umb	CY ic. time ive play g play ier and st atter ETIONS	yards nptino	; g to pa	iss RCEPT	6-1 1-1	19 4 11 4 4-43% -100% 253 66 3.8 83 21 4.0 0-0 170 5-27 197	5-11 0	24 7 13 4 1-45% -0-0% 400 65 6.2 134 4.3 4-5 266 1-0 266 3-22-1	Net Punting Aver TOTAL RETURN No. and Yards No. and Yards PENALTIES Num FUMBLES Numb TOUCHDOWNS Rushing Passing Interceptions Fumbles EXTRA POINTS N Kicking Made- Passing Made FIELD GOALS MR RED ZOME EFFIC	Age YARD Punt Kicko Intero ber ar er and Made- Attem -Atten ade-At IENCY	AGE Retu off Reception of Yall Los Atten opts opts opts temp	irns eturns on Re ards t		g Kicko	2-	45 10. 2-4 1-1 8-9 1- 2- 2- 2- 2- 2-100°	.0 19 -0 47 19 -1 2 1 0 0 -2 -2 -0 -2		39.0 722-200-0 0-0-1-408-54 0-0-0 3-3-3-2-2-1-1 4-5-500
TOTAL FIRST DO' By Rushing By Passing By Penalty THIRD DOWN EFI FOURTH DOWN EFI TOTAL NET YARD Average gain pount Total Rushing F Average gain pount Tackles for a lo NET YARDS PASS Times thrown - Gross yards pa PASS ATTEMPTS Avg gain per pa	FICIE EFFIC OS Plays er off HING Plays er rus sss-ni ss-ni s s s-ni s s-ni s s-ni s s-ni s s-ni s s-ni s s-ni s s-ni s s-ni s	NCY IENG s (in ensi shing umb	CY ac. time ive play g play er and st atter ETIONS (inc.# tl	yards npting S-HAD nrown	g to pa) INTER	iss RCEPT ng)	6-1 1-1	19 4 11 4 4-43% -100% 253 66 3.8 83 21 4.0 0-0 170 5-27 197 0-21-1 3.8	5-11 0	24 7 13 4 1-45% -0-0% 400 65 6.2 134 31 4.3 4-5 266 1-0 266 3-22-1 7.8	Net Punting Aver TOTAL RETURN No. and Yards No. and Yards PENALTIES Num FUMBLES Numb TOUCHDOWNS Rushing Passing Interceptions Fumbles EXTRA POINTS N Kicking Made- Passing Made FIELD GOALS Mt GOALS Mt GOALS AT GOALS TO GO	Age YARD Punt Kicko Intero ber ar er and Made- Attem -Atten ade-At IENCY	AGE Retu off Reception of Yall Los Atten opts opts opts temp	irns eturns on Re ards t		g Kicko	2-	45 10. 2-4 1-1 8-9 1- 2- 2- 0. 2- 2-100° 2-100°	.0 19 -0 47 19 -1 -1 1 0 -2 -2 -0 -2 %		722-26 0-(
TOTAL FIRST DO' By Rushing By Passing By Penalty THIRD DOWN EFF TOTAL NET YARD TOTAL NET YARD Average gain po NET YARDS RUS Total Rushing F Average gain po Tackles for a lo NET YARDS PASS Times thrown - Gross yards average PASS ATTEMPTS	FICIE EFFIC DS Plays er rus er rus ss-nu SING ssing i-CON ass p	NCY IENG s (in shin wheli lay (End	CY ac. time ive play g play er and st atter ETIONS (inc.# tl Zone-1	yards npting S-HAD nrown	g to pa) INTER	iss RCEPT ng)	6-1 1-1)	19 4 11 4 4-43% -100% 253 66 3.8 83 21 4.0 0-0 170 5-27 197	5-11 0	24 7 13 4 1-45% -0-0% 400 65 6.2 134 4.3 4-5 266 1-0 266 3-22-1	Net Punting Aver TOTAL RETURN No. and Yards No. and Yards PENALTIES Num FUMBLES Numb TOUCHDOWNS Rushing Passing Interceptions Fumbles EXTRA POINTS N Kicking Made- Passing Made FIELD GOALS MR RED ZOME EFFIC	Age YARD Punt Kicko Intero ber ar er and Made- Attem -Atten ade-At IENCY	AGE Retu off Reception of Yall Los Atten opts opts opts temp	irns eturns on Re ards t		g Kicko	2-	45 1 0. 2-4 1-1 8-9 1. 2- 2- 0. 2-100° 2-100°	.0 19 -0 47 19 -1 2 1 0 0 -2 -2 -0 -2		722-26 0-(1-468-54 0-(3-3-3 2-2-2 1-1 4-5-25%

					Б	NUNU	JUS L	JETEN	ISIVE STATI	91169							
							(Press B	ox Totals)								
PLAYER	UT	Α	TT	S-YDS	I-YDS	PD	FF	FR	PLAYER	UT	Α	TT	S-YDS	I-YDS	PD	FF	FR
T. Ward	8	0	8	0-0	0-0	1	0	0	B. Winn	1	0	1	0-0	0-0	0	0	0
V. Miller	5	2	7	3-20	0-0	1	1	0	S. Barrett	1	0	1	0-0	0-0	0	0	0
T. Davis	3	2	5	0-0	0-0	0	0	0	W. Parks	1	0	1	0-0	0-0	0	0	0
B. Marshall	4	0	4	0-0	0-0	1	0	0	D. Ware	0	1	1	0.5-3.5	0-0	0	0	0
J. Simmons	4	0	4	0-0	0-0	0	0	0	S. Rav	0	1	1	0.0 0.0	0-0	0	0	1
D. Wolfe	3	1	4	1.5-3.5	0-0	1	0	0	,	0		- 1			-	0	
C. Harris Jr.	3	0	3	0-0	0-0	1	0	0	D. Kilgo	0	1	1	0-0	0-0	0	0	0
A. Talib	2	0	2	0-0	1-46	2	0	0	K. Webster	0	1	- 1	0-0	0-0	0	0	0
J. Crick	1	1	2	0-0	0-0	1	0	0	TEAM TOTALS	37	10	47	5.0-27	1-46	8	1	1
D. Stewart		Ó	1	0-0	0-0	'n	0	0									



Denver 29, Cincinnati 17

Sunday, Sept. 25, 2016 • 1:02 p.m. EST • Paul Brown Stadium • Cincinnati

WEATHER: Sunny, 81°, Wind S 3 mph • **TIME:** 3:05 • **ATTENDANCE:** 63,850

The Denver Broncos picked up their first road victory of the season with a 29-17 victory over the Cincinnati Bengals in a backand-forth affair in front of 63,850 fans at Paul Brown Stadium.

Denver was led by quarterback Trevor Siemian (23-of-35 for 312 yards, 4 TDs, 132.1 rtg.), who became the first player in NFL history to throw for 300 yards and four touchdowns without an interception in his first career road start.

Cincinnati opened the game on a 5-play, 74-yard drive, culminating in a 3-yard touchdown run from Bengals running back Jeremy Hill, the first of two from Hill on the day.

On the ensuing Broncos drive, Denver cut the Bengals' lead to 7-3 following a 20-yard field goal from kicker Brandon McManus.

At the end of the first quarter, Denver posted its first takeaway of the game after Cincinnati's Adam Jones fumbled a punt. Denver's Zaire Anderson forced the fumble, while Shiloh Keo recovered the ball at the Bengals' 46-yard line.

Three plays into the second quarter, the Broncos capitalized off the turnover, taking their first lead of the game. Siemian hit wide receiver Emmanuel Sanders for a 41-yard score to go up 10-7.

Cincinnati answered Denver's score with a touchdown drive of its own. Hill scampered four yards for his second touchdown run of the game, putting the Bengals up 14-10.

With less than five minutes remaining in the first half, Denver engineered a 10-play, 55-yard drive that resulted in Siemian's second touchdown pass to Sanders—a 7-yarder with 32 seconds remaining—to give Denver a 16-14 lead entering the half.

Both teams held each other scoreless in the third quarter before Bengals kicker Mike Nugent pushed Cincinnati ahead 17-16 early in the fourth with a 34-yard field goal.

On Denver's next drive, Siemian found tight end John Phillips in the middle of the end zone for a 1-yard score for his first touchdown catch as a Bronco. Denver failed to convert the two-point attempt, keeping the lead at 22-17.

After a three-and-out from the Cincinnati offense, Denver put the game away on its ensuing possession. Siemian found tight end Jeff Heuerman for a 29-yard connection to set the Broncos up near midfield.

On third-and-11, Siemian connected on his second deep touchdown pass of the day—a 55-yarder to wide receiver Demaryius Thomas—to put the Broncos ahead 29-17.

Denver safety Will Parks quelled any attempt of a Bengals comeback after a pass tipped by safety T.J. Ward found its way into the rookie's hands.

Linebacker Shane Ray helped seal the win with his third sack of the day to become the first NFL player in 14 seasons to post three sacks in his first career start.

OFFICIALS:

Referee — John Parry (132); Umpire — Mark Pellis (131); Head Linesman — John McGrath (5); Line Judge — Jeff Seeman (45); Side Judge — Keith Washington (7); Field Judge — Jabir Walker (26); Back Judge — Perry Paganelli (46); Replay — Bob McGrath

DENVER BRONCOS

OFFE	NSF		DEFEN	ISF-	
WR		D. Thomas			D. Wolfe
LT	73	R. Okung	NT	92	S. Williams
G	76	M. Garcia	DE	93	J. Crick
C	61	M. Paradis	SLB	58	V. Miller
RG	79	M. Schofield	WLB	56	S. Ray
RT	74	T. Sambrailo	ILB	54	B. Marshall
TE	86	J. Phillips	ILB	51	T. Davis
WR	10	E. Sanders	LCB	21	A. Talib
RB	22	C. Anderson	RCB	25	C. Harris Jr.
QB	13	T. Siemian	SS	43	T. Ward
FB	32	A. Janovich	FS	26	D. Stewart

BRONCOS SUBSTITUTIONS: K 8 B.McManus, P 9 R.Dixon, WR 11 J.Norwood, WR 14 C.Latimer, WR 16 B.Fowler, RB 23 D.Booker, CB 29 B.Roby, S 33 S.Keo, S 34 W.Parks, RB 35 K.Bibbs, CB 36 K.Webster, LS 42 C.Kreiter, O.LB 48 S.Barrett, ILB 50 Z.Anderson, ILB 52 C.Nelson, C 53 J.Ferentz, O.B 57 D.Watson, OL 77 D.Weems, TE 82 J.Heuerman, WR 87 J.Taylor, DE 97 B.Winn, NT 98 D.Kilgo, DE 99 A.Gotsis. DID NOT PLAY: OB 12 P.Lynch. INACTIVE: OB 4 A.Davis, S 31 J.Simmons, CB 37 L.Doss, G 60 C.McGovern, T 71 D.Stephenson, TE 85 V.Green, O.LB 94 D.Ware.

CINCINNATI BENGALS

ΛF	FENSE		- DEFEN	ISE_	
UI	LIVOL	•	DELLE	IOL	
W	R 18	A. Green	L DE	96	C. Dunlap
L0	T 77	A. Whitworth	NT	94	D. Peko
L	G 65	C. Boling	DT	97	G. Atkins
	C 61	R. Bodine	RDE	90	M Johnson
R	G 68	K. Zeitler	SLB	56	K. Dansby
R0	T 70	C. Ogbuehi	MLB	58	R. Maualuga
T	E 81	T. Kroft	WLB	57	V. Rey
H-	B 89	R. Hewitt	LCB	27	D. Kirkpatrick
W	R 86	J. Wright	RCB	24	A. Jones
Q	B 14	A. Dalton	SS	36	S. Williams
Н	B 32	J. Hill	FS	43	G. Iloka

BENGALS SUBSTITUTIONS: K 2 M.Nugent, P 10 K.Huber, WR 11 B.LaFell, WR 12 A.Erickson, CB 21 D.Dennard, HB 25 G.Bernard, CB 26 J.Shaw, S 31 D.Smith, HB 33 R.Burkhead, CB 37 C.Lewis-Harris, S 42 C.Fejedelem, LS 46 C.Harris, LB 52 T.Roach, LB 53 M.Flowers, LB 59 N.Vigil, C 60 T.Johnson, OT 73 E.Winston, OT 74 J.Fisher, WR 83 T.Boyd, TE 87 C.Uzomah, DT 92 P.Sims, DE 93 W.Clarke, DE 99 M.Hunt. DID NOT PLAY: QB 5 A.McCarron. INACTIVE: QB 6 J.Driskel, WR 16 C.Core, CB 20 K.Russell, CB 23 C.Brown, G 63 C.Westerman, DT 69 D.Williams. TE 85 T.Eifert.

		1	2	3	4	OT.	TOTAL	FIELD GOALS (made () & missed)
VISITOR	Denver Broncos	3	13	0	13	_	29	B. McManus (20)
HOME	Cincinnati Bengals	7	7	0	3	_	17	M. Nugent (34)
	Clock							CCODE

Toom	04	Clock	DLAV DESCRIPTION (Fisher Point) (Drive Infe)	SCO	ORE
Team	Qtr	Time	PLAY DESCRIPTION (Extra Point) (Drive Info)	Visitor	Home
BENGALS	1	11:07	J. Hill 3 yd. run (M. Nugent kick) (5-74, 2:50)	0	7
BRONCOS	1	4:05	B. McManus 20 yd. Field Goal (14-73, 7:02)	3	7
BRONCOS	2	13:57	E. Sanders 41 yd. pass from T. Siemian (B. McManus kick) (3-46, 1:03)	10	7
BENGALS	2	4:57	J. Hill 4 yd. run (M. Nugent kick) (8-62, 3:36)	10	14
BRONCOS	2	0:28	E. Sanders 7 yd. pass from T. Siemian (kick blocked) (10-55, 4:29)	16	14
BENGALS	4	14:52	M. Nugent 34 yd. Field Goal (15-60, 8:18)	16	17
BRONCOS	4	6:56	J. Phillips 1 yd. pass from T. Siemian (run failed) (13-82, 7:56)	22	17
BRONCOS	4	4:23	D. Thomas 55 yd. pass from T. Siemian (B. McManus kick) (4-83, 1:39)	29	17



										DROI								
							FIN/	AL IN	DIVIDU	JAL STATISTICS								
		D	enve	r Broi	icos							C	incinna	ati Ben	igals			
RUSHING		ATT		YDS	1	AVG		LG	TD	RUSHING		ATT		DS	AVG	L		TI
C. Anderson		14		37		2.6		13	0	J. Hill		17		97	5.7	5		
D. Booker		4		8		2.0		3	0	A. Dalton		6		40	6.7	1		
T. Siemian		3		5		1.7		5	0	G. Bernard		5		8	1.6		4	-
A. Janovich		1		2		2.0		2	0	B. LaFell		1		-2	-2.0	-	2	-
J. Norwood		1		0		0.0		0	0									
TOTAL		23		52		2.3		13	0	TOTAL		29	1	43	4.9	5	0	
					TKD/									TKI	n/			
PASSING	ATT	CMP	YD		YD	TD	LG	IN	Rtg.	PASSING	ATT	CMP	YDS	YI		LG	IN	Rtg
T. Siemian	35	23	31		2/9	4	55	0	132.1	A. Dalton	31	21		4/1		27	1	72.8
TOTAL	35	23	31		2/9	4	55	Ô	132.1	TOTAL	31	21		4/1		27	1	72.8
PASS RECEIVING			N		YDS		VG	LG	TD	PASS RECEIVING			NO		YDS	AVG	LG	T
E. Sanders					117		3.0	41	2	A. Green			8		77	9.6	20	
D. Thomas					100		6.7	55	1	G. Bernard					36	7.2	10	
J. Phillips				2	9		4.5	8	1	T. Boyd			3		18	6.0	9	
J. Heuerman				1	29		9.0	29	0	B. LaFell			2		34	17.0	27	
D. Booker				1	17		7.0	17	0	C. Uzomah			2		31	15.5	22	
A. Janovich				1	13		3.0	13	0	J. Wright			1	1	10	10.0	10	
B. Fowler				1	13		3.0	13	0									
C. Latimer				1	10		0.0	10	0									
C. Anderson				1	4		4.0	4	0									
TOTAL			2	23	312	13	3.6	55	4	TOTAL			21	1 :	206	9.8	27	
INTERCEPTIONS			NO	YD	S	AVG		LG	TD	INTERCEPTIONS			NO	YDS	AVG	:	LG	Т
W. Parks			1		1	1.0		1	0	INTERIORI TIONO					7.00		Lu	
TOTAL			1		1	1.0		1	0	TOTAL			0	0	0.0	1	_	
PUNTING	NO	ΥI		AVG		ET	TB	IN20	LG	PUNTING	N	10	YDS	AVG	NET	TB	IN20	
R. Dixon	5	23	31	46.2	4	1.4	1	0	53	K. Huber		5	231	46.2	40.0	1	3	
TOTAL	5	23	31	46.2	41	1.4	1	0	53	TOTAL		5	231	46.2	40.0	1	3	5
PUNT RETURNS			NO	YDS	AV	G	FC	LG	TD	PUNT RETURNS			NO	YDS	AVG	FC	LG	TI
J. Norwood			1	11	11.		1	11	0	A. Erickson			1	4	4.0	0	4	
S. Keo			0	0	0.		1		0	A. Jones			1	0	0.0	0	0	
[DOWNED]			1	0	0.		0	_	0	[DOWNED]			1	0	0.0	0	_	
[TOUCHBACK]			1	0	0.		0		0	[OUT OF BOUNDS]			1	0	0.0	0		
[TOOOTIDAOK]			'	U	0.	U	U		U	[TOUCHBACK]			1	0	0.0	0	_	
RETURNS			1	11	11.	n	2	11	0	TOTAL			2	4	2.0	0	4	
KICKOFF RETURNS		I	NO	YDS	AV		FC	LG	TD	KICKOFF RETURNS			NO	YDS	AVG	FC	LG	
			3	83					0								0.4	(
C. Latimer					27.	/	0	46		R. Burkhead			2	40	20.0	0	21	
C. Latimer [TOUCHBACK]			1	0	0.	0	0	_	0	[TOUCHBACK]			4	0	0.0	0	_	. (
C. Latimer [TOUCHBACK]						0												. (
C. Latimer [TOUCHBACK] RETURNS		Own	1	0	0.	0 7	0	_	0	[TOUCHBACK] RETURNS		Own	4	0	0.0 20.0	0	_	. (
C. Latimer [TOUCHBACK] RETURNS Denver Broncos	n Laet	Own	1 3	0 83	0. 27 .	0 7 Opp .	0	46	0 0 Out	[TOUCHBACK] RETURNS Cincinnati Bengals	m la	Own	4 2	0 40	0.0 20.0 Opp	0 0	21	. (0u
C. Latimer [TOUCHBACK] RETURNS Denver Broncos FUMBLES Fum	n Lost	Rec.	1 3 Yds	0 83 TD	0. 27 .	0 7 Opp. Rec.	0 0 Yds	46 TD	0 0 Out Bnds	[TOUCHBACK] RETURNS Cincinnati Bengals FUMBLES Fu		st Rec.	4 2 Yds	0 40 TD	0.0 20.0 Opp FF Rec	0 0 . Yds	21 s TD	Ou Bnd:
C. Latimer [TOUCHBACK] RETURNS Denver Broncos FUMBLES Fum D. Thomas 1	1 1	Rec.	1 3 Yds 0	0 83 TD 0	0. 27 . FF 0	0 7 Opp. Rec. 0	0 0 Yds	TD 0	0 0 Out Bnds 0	[TOUCHBACK] RETURNS Cincinnati Bengals FUMBLES Fu A. Jones	1	st Rec. 1 0	4 2 Yds 0	0 40 TD 0	0.0 20.0 Opp FF Rec	0 0 . Yds	21 s TD	Ou Bnds
C. Latimer [TOUCHBACK] RETURNS Denver Broncos FUMBLES Fum D. Thomas 1 Z. Anderson 0	1 1 0 0	Rec. 0 0	1 3 Yds 0 0	0 83 TD 0 0	0. 27 . FF 0	0 7 Opp. Rec. 0	0 0 Yds 0	TD 0 0	Out Bnds	[TOUCHBACK] RETURNS Cincinnati Bengals FUMBLES Fu	1	st Rec.	4 2 Yds 0	0 40 TD	0.0 20.0 Opp FF Rec	0 0 . Yds	21 s TD	Ou Bnd:
C. Latimer [TOUCHBACK] RETURNS Denver Broncos FUMBLES Fum D. Thomas 1 Z. Anderson C S. Keo C	1 1 0 0 0 0	Rec. 0 0	1 3 Yds 0 0 0	0 83 TD 0 0	0. 27 . FF 0 1	0 7 Opp. Rec. 0 0	0 0 Yds 0 0	TD 0 0 0	0 0 0 0 0 8nds 0 0 0	[TOUCHBACK] RETURNS Cincinnati Bengals FUMBLES Fu A. Jones K. Dansby	1 0	st Rec. 1 0 0 0	4 2 Yds 0 0	0 40 TD 0 0	0.0 20.0 Opp FF Rec	0 0 . Yds	21 s TD	Ou Bnd
C. Latimer (TOUCHBACK) RETURNS Denver Broncos FUMBLES Fum D. Thomas 1 Z. Anderson C S. Keo C	1 1 0 0 0 0	Rec. 0 0	1 3 Yds 0 0	0 83 TD 0 0	0. 27 . FF 0	0 7 Opp. Rec. 0	0 0 Yds 0	TD 0 0 0	Out Bnds	[TOUCHBACK] RETURNS Cincinnati Bengals FUMBLES Fu A. Jones	1	st Rec. 1 0	4 2 Yds 0 0	0 40 TD 0	0.0 20.0 Opp FF Rec	0 0 . Yds	21 s TD	Ou Bnd
C. Latimer [TOUCHBACK] RETURNS Denver Broncos FUMBLES Fum D. Thomas 1 Z. Anderson C S. Keo C	1 1 0 0 0 0	Rec. 0 0	1 3 Yds 0 0 0	0 83 TD 0 0	0. 27 . FF 0 1	0 7 Opp. Rec. 0 0	0 0 Yds 0 0 0	46 TD 0 0 0	0 Out Bnds 0 0 0	[TOUCHBACK] RETURNS Cincinnati Bengals FUMBLES Fu A. Jones K. Dansby TOTAL	1 0	st Rec. 1 0 0 0	4 2 Yds 0 0	0 40 TD 0 0	0.0 20.0 Opp FF Rec	0 0 . Yds	21 s TD	Ou Bnd
C. Latimer [TOUCHBACK] RETURNS Denver Broncos FUMBLES Fum D. Thomas 1 Z. Anderson C S. Keo C	1 1 0 0 0 0	Rec. 0 0	1 3 Yds 0 0 0	0 83 TD 0 0	0. 27 . FF 0 1	0 7 Opp. Rec. 0 0 1	0 0 Yds 0 0 0 0	46 TD 0 0 0 0 TNAL	0 0 Out Bnds 0 0 0	[TOUCHBACK] RETURNS Cincinnati Bengals FUMBLES Fu A. Jones K. Dansby	1 0	st Rec. 1 0 0 0	4 2 Yds 0 0	0 40 TD 0 0	0.0 20.0 Opp FF Rec 1 0	0 0 . Yds) (1	21 ss TD 0 0 0 0	Ou Bnd
C. Latimer [TOUCHBACK] RETURNS Denver Broncos FUMBLES Fum D. Thomas 1 Z. Anderson C S. Keo C	1 1 0 0 0 0	Rec. 0 0	1 3 Yds 0 0 0	0 83 TD 0 0	0. 27 . FF 0 1	0 7 Opp. Rec. 0 0 1	0 0 Yds 0 0 0	46 TD 0 0 0 0 TNAL	0 Out Bnds 0 0 0	[TOUCHBACK] RETURNS Cincinnati Bengals FUMBLES Fu A. Jones K. Dansby TOTAL	1 0	st Rec. 1 0 0 0	4 2 Yds 0 0	0 40 TD 0 0	0.0 20.0 Opp FF Rec	0 0 . Yds) (1	21 ss TD 0 0 0 0	Ou Bnd
C. Latimer [TOUCHBACK] RETURNS Denver Broncos FUMBLES Fum D. Thomas 1 Z. Anderson C S. Keo C	1 1 0 0 0 0 1 1	Rec. 0 0	1 3 Yds 0 0 0	0 83 TD 0 0	0. 27 . FF 0 1	0 7 Opp. Rec. 0 0 1	0 0 Yds 0 0 0 0	46 TD 0 0 0 0 TNAL	0 0 Out Bnds 0 0 0	[TOUCHBACK] RETURNS Cincinnati Bengals FUMBLES Fu A. Jones K. Dansby TOTAL	1 0 1	st Rec. 1 0 0 0	4 2 Yds 0 0	0 40 TD 0 0	0.0 20.0 Opp FF Rec 1 0	0 0 . Yds) (1	21 ss TD 0 0 0 0	Ot Bnd
C. Latimer [TOUCHBACK] RETURNS Denver Broncos FUMBLES Fum D. Thomas 1 Z. Anderson C. S. Keo C. TOTAL 1	1 1 0 0 0 0 1 1	Rec. 0 0	1 3 Yds 0 0 0	0 83 TD 0 0	0. 27 . FF 0 1	0 7 Opp. Rec. 0 0 1	0 0 Yds 0 0 0 0	46 TD 0 0 0 0 TNAL	Out Bnds O O O TEAM	[TOUCHBACK] RETURNS Cincinnati Bengals FUMBLES Fu A. Jones K. Dansby TOTAL STATISTICS	1 0 1	st Rec. 1 0 0 0	4 2 Yds 0 0	0 40 TD 0 0	0.0 20.0 Opp FF Rec 1 0	O O O O O O O O O O O O O O O O O O O	21 ss TD 0 0 0 0	Ou Bnd
C. Latimer [TOUCHBACK] RETURNS Denver Broncos FUMBLES FUM D. Thomas 1 Z. Anderson C. S. Keo C. TOTAL 1 TOTAL FIRST DOW	1 1 0 0 0 0 1 1	Rec. 0 0	1 3 Yds 0 0 0	0 83 TD 0 0	0. 27 . FF 0 1	0 7 Opp. Rec. 0 0 1	0 0 Yds 0 0 0 0 0	46 TD 0 0 0 0 TNAL	0 0 0 0 0 0 0 0 0 0 0 0 0 0 0 0 0 0 0	[TOUCHBACK] RETURNS Cincinnati Bengals FUMBLES Fu A. Jones K. Dansby TOTAL STATISTICS FGS - PATS Had BI	1 0 1 1 Ocked	st Rec. 1 0 0 0	4 2 Yds 0 0	0 40 TD 0 0	0.0 20.0 Opp FF Rec 1 0	0 0 Yds 1 (1 (1 (1 (1 (1 (1 (1 (1 (1 (1 (1 (1 (1	21 ss TD 0 0 0 0	Ou Bnd GAL
C. Latimer [TOUCHBACK] RETURNS Denver Broncos FUMBLES Fum D. Thomas 1 Z. Anderson C. S. Keo C. TOTAL 1 TOTAL FIRST DOW By Rushing By Passing By Pensity	1 1 1 0 0 0 0 0 0 1 1 1	Rec. 0 0 0 0	1 3 Yds 0 0 0	0 83 TD 0 0	0. 27 . FF 0 1	0 7 Opp. Rec. 0 0 1	7 ds 0 0 0 0 0 0 0 0 0 0 0 0 0 0 0 0 0 0	46 TD 0 0 0 0 TNAL	0 0 0 0 0 0 0 0 0 0 0 0 0 0 0 0 0 0 0	[TOUCHBACK] RETURNS Cincinnati Bengals FUMBLES Fu A. Jones K. Dansby TOTAL STATISTICS FGS - PATS Had BI Net Punting Average	1 1 ocked je	st Rec. 1 0 0 0 1 0	4 2 Yds 0 0	0 40 TD 0 0	0.0 20.0 Opp FF Rec 1 0	0 0 Yds 0 (1 (1 (1 (1 (1 (1 (1 (1 (1 (1 (1 (1 (1	21 ss TD 0 0 0 0	GAL 0- 40.
C. Latimer [TOUCHBACK] RETURNS Denver Broncos FUMBLES FUM D. Thomas 1 Z. Anderson C. S. Keo C. TOTAL 1 TOTAL FIRST DOW By Rushing By Passing By Pensity	1 1 1 0 0 0 0 0 0 1 1 1	Rec. 0 0 0 0	1 3 Yds 0 0 0	0 83 TD 0 0	0. 27 . FF 0 1	0 7 Opp. Rec. 0 0 1 1	7 ds 0 0 0 0 0 0 0 0 0 0 0 0 0 0 0 0 0 0	46 TD 0 0 0 0 TNAL	0 0 Out Bnds 0 0 0 0 TEAM NGALS 20 7 12	[TOUCHBACK] RETURNS Cincinnati Bengals FUMBLES Fu A. Jones K. Dansby TOTAL STATISTICS FGS - PATS Had BI Net Punting Averag TOTAL RETURN Y.	1 0 1 Docked Je ARDAG	st Rec. 1 0 0 0 1 0	4 2 Yds 0 0 0	0 40 TD 0 0	0.0 20.0 Opp FF Rec 1 0	0 0 0	21 ss TD 0 0 0 0	0- Bnc 0- 40.
C. Latimer [TOUCHBACK] RETURNS Denver Broncos FUMBLES Fum J. Thomas 1 Z. Anderson C S. Keo C TOTAL 1 TOTAL FIRST DOW By Rushing By Passing By Penalty THIRD DOWN EFFI	1 1 0 0 0 0 0 0 1 1 1 1 1 1 1 1 1 1 1 1	Rec. 0 0 0 0	1 3 Yds 0 0 0	0 83 TD 0 0	0. 27 . FF 0 1	0 7	0 0 0 0 0 0 0 0 0 0 0 0 0 0 0 0 0 0 0	46 TD 0 0 0 0 0 EINAL BEN	0 0 0 0 0 0 0 0 0 0 0 0 0 0 0 0 0 0 0	[TOUCHBACK] RETURNS Cincinnati Bengals FUMBLES Fu A. Jones K. Dansby TOTAL STATISTICS FGS - PATS Had BI Net Punting Avera TOTAL RETURN Y No. and Yards F	1 ocked ge ARDAG unt Re ickoff	st Rec. 1 0 0 0 1 0 E (Not turns Returns	Yds 0 0 0	0 40 TD 0 0	0.0 20.0 Opp FF Rec 1 0	0 0 0 Yds () () () () () () () () () () () () ()	21 ss TD 0 0 0 0	GAL 0- 40.
C. Latimer [TOUCHBACK] RETURNS Denver Broncos FUMBLES Fum D. Thomas 1 Z. Anderson C. S. Keo C. TOTAL 1 TOTAL FIRST DOW By Rushing By Passing By Penalty THIRD DOWN EFF FOURTH DOWN EFF TOUTAL NET YARDS	1 1 0 0 0 0 0 0 1 1 1 1 1 1 1 1 1 1 1 1	Rec. 0 0 0 0 0	1 3 Yds 0 0 0 0	0 83 TD 0 0 0	0. 27. FF 0 1 0 1	0 7	Yds 0 0 0 Yds 0 0 0 0 0 F NCOS 21 3 13 5 5 2-50% 0-0% 355	46 TD 0 0 0 0 0 EINAL BEN	0 0 0 0 0 0 0 0 0 0 0 0 0 0 0 0 0 0 0	[TOUCHBACK] RETURNS Cincinnati Bengals FUMBLES Fu A. Jones K. Dansby TOTAL STATISTICS FGS - PATS Had BI Net Punting Avera; TOTAL RETURN Y, No. and Yards F No. and Yards I PENALTIES Numbi	1 Docked Je ARDAG unt Reickoff ickoff nterceper and	st Rec. 1 0 0 0 1 0 E (Not turns Returns Returns Returns Yards	Yds 0 0 0	0 40 TD 0 0	0.0 20.0 Opp FF Rec 1 0	0 0 0 Yds 0 (1 (1 (1 (1 (1 (1 (1 (1 (1 (1 (1 (1 (1	21 ss TD 0 0 0 0	GAL 0- 40. 2- 2-4 0- 9-6
C. Latimer [TOUCHBACK] RETURNS Denver Broncos FUMBLES Fum J. Thomas 1 Z. Anderson C. S. Keo C. TOTAL 1 TOTAL FIRST DOW By Rushing By Passing By Penalty THIRD DOWN EFFI FOURTH DOWN EFFI TOTAL NET YARDS TOTAL TOTAL NET YARDS TOTAL OTIONERS TOTAL TOTAL NET YARDS TOTAL OTIONERS	1 1 1 0 0 0 0 0 0 1 1 1 1 1 1 1 1 1 1 1	Rec. 0 0 0 0	1 3 Yds 0 0 0 0 0 0	0 83 TD 0 0 0	0. 27. FF 0 1 0 1	0 7	Yds 0 0 0 0 0 0 0 0 0 0 0 0 0 0 0 0 0 0 0	46 TD 0 0 0 0 0 EINAL BEN	0 0 0 0 0 0 0 0 0 0 0 0 0 0 0 0 0 0 0	[TOUCHBACK] RETURNS Cincinnati Bengals FUMBLES Fu A. Jones K. Dansby TOTAL STATISTICS FGS - PATS Had BI Net Punting Averact TOTAL RETURN Y, No. and Yards F, No. and Yards R No. and Yards I PENALTIES Number FUMBLES Number	1 Docked Je ARDAG unt Reickoff ickoff nterceper and	st Rec. 1 0 0 0 1 0 E (Not turns Returns Returns Returns Yards	Yds 0 0 0	0 40 TD 0 0	0.0 20.0 Opp FF Rec 1 0	0 0 0 Yds 0 (1 0 0 0 0 0 0 0 0 0 0 0 0 0 0 0 0 0	21 ss TD 0 0 0 0	GAL 0- 40. 2-4 0- 9-6
C. Latimer [TOUCHBACK] RETURNS Denver Broncos FUMBLES Fum D. Thomas 1 Z. Anderson C. S. Keo C. TOTAL 1 TOTAL FIRST DOW By Rushing By Passing By Penalty THIRD DOWN EFF FOURTH DOWN EF TOTAL NET YARDS TOTAL NET YARDS TOTAL Offensive F Average gain per	1 1 0 0 0 0 0 1 1 1 1 1 1 1 1 1 1 1 1 1	Rec. 0 0 0 0	1 3 Yds 0 0 0 0 0 0	0 83 TD 0 0 0	0. 27. FF 0 1 0 1	0 7	0 0 0 Vds 0 0 0 0 0 0 0 0 0 0 0 0 0 0 0 0 0 0 0	46 TD 0 0 0 0 0 EINAL BEN	0 0 0 0 0 0 0 0 0 0 0 0 0 0 0 0 0 0 0	[TOUCHBACK] RETURNS Cincinnati Bengals FUMBLES Fu A. Jones K. Dansby TOTAL STATISTICS FGS - PATS Had BI Net Punting Avera; TOTAL RETURN Y. No. and Yards Fi No. and Yards I PENAL TIES Number FUMBLES Number TOUCHDOWNS	1 Docked Je ARDAG unt Reickoff ickoff nterceper and	st Rec. 1 0 0 0 1 0 E (Not turns Returns Returns Returns Yards	Yds 0 0 0	0 40 TD 0 0	0.0 20.0 Opp FF Rec 1 0	0 0 0 CO	21 ss TD 0 0 0 0	GAL 0-40. 2-2-40-9-6
C. Latimer [TOUCHBACK] RETURNS Denver Broncos FUMBLES Fum D. Thomas 1 Z. Anderson C. S. Keo C. TOTAL 1 TOTAL FIRST DOW By Rushing By Passing By Penalty THIRD DOWN EFF TOURTH DOWN EFF TOURTH DOWN EFF TOURTH DOWN EFF TOTAL NET YARDS Total Offensive F Average gain Pe NET YARDS RUSH	1 1 0 0 0 0 0 1 1 1 1 1 1 1 1 1 1 1 1 1	Rec. 0 0 0 0	1 3 Yds 0 0 0 0 0 0	0 83 TD 0 0 0	0. 27. FF 0 1 0 1	0 7	Vds 0 0 0 0 0 0 0 0 0 0 0 0 0 0 0 0 0 0 0	46 TD 0 0 0 0 0 EINAL BEN	0 0 0 0 0 0 0 0 0 0 0 0 0 0 0 0 0 0 0	[TOUCHBACK] RETURNS Cincinnati Bengals FUMBLES Fu A. Jones K. Dansby TOTAL STATISTICS FGS - PATS Had BI Net Punting Avera; TOTAL RETURN Y, No. and Yards F No. and Yards I PENALTIES Number FUMBLES Number TOUCHDOWNS Rushing	1 Docked Je ARDAG unt Reickoff ickoff nterceper and	st Rec. 1 0 0 0 1 0 E (Not turns Returns Returns Returns Yards	Yds 0 0 0	0 40 TD 0 0	0.0 20.0 Opp FF Rec 1 0	0 0 0 Yds: 0 (1 1 1 1 1 1 1 1 1 1 1 1 1 1 1 1 1 1	21 ss TD 0 0 0 0	GAL: 0- 40. 2- 2-4 0- 9-6
C. Latimer [TOUCHBACK] RETURNS Denver Broncos FUMBLES Fum D. Thomas 1 Z. Anderson C. S. Keo C. TOTAL 1 TOTAL FIRST DOW By Rushing By Passing By Penalty THIRD DOWN EFFI FOURTH DOWN EFFI FOURTH DOWN TOTAL TOTAL NET YARDS TOTAL Offensive F Average gain peu NET YARDS RUSH Total Rushing Pl	1 1 0 0 0 0 0 1 1 1 1 1 1 1 1 1 1 1 1 1	Y ICY	1 3 Yds 0 0 0 0 0 0	0 83 TD 0 0 0	0. 27. FF 0 1 0 1	0 7	0 0 0 Vds 0 0 0 0 0 0 0 0 0 0 0 0 0 0 0 0 0 0 0	46 TD 0 0 0 0 0 EINAL BEN	0 0 0 0 0 0 0 0 0 0 0 0 0 0 0 0 0 0 0	[TOUCHBACK] RETURNS Cincinnati Bengals FUMBLES Fu A. Jones K. Dansby TOTAL STATISTICS FGS - PATS Had BI Net Punting Averacy TOTAL RETURN Y, No. and Yards F No. and Yards R No. and Yards I PENALTIES Number FUMBLES Number TOUCHDOWNS Rushing Passing	1 0 1 1 Docked Je ARDAG unt Re iickoff nterceper and and Lo	E (Not turns Returns Returns Returns Returns Syst	Yds 0 0 0	0 40 TD 0 0	0.0 20.0 Opp FF Rec 1 0	0 0 0 Yds; 0 1 0 0 1 1 0 0 1 1 0 0 1 1 1 1 1 1 1	21 ss TD 0 0 0 0	0- Bnd 0- 40. 2- 2-4 0- 9-6
C. Latimer [TOUCHBACK] RETURNS Denver Broncos FUMBLES Fum D. Thomas 1 Z. Anderson C. S. Keo C. TOTAL 11 TOTAL FIRST DOW By Rushing By Passing By Penalty THIRD DOWN EFFI FOURTH DOWN EFFI TOTAL NET YARDS TOTAL Offensive F Average gain per NET YARDS RUSH Total Rushing PI Average gain per	1 1 0 0 0 0 0 1 1 1 1 1 1 1 1 1 1 1 1 1	Y ICY nc. timesive play	1 3 Yds 0 0 0 0 0 0 0 0 0 0 0 0 0 0 0 0 0 0 0	0 83 TD 0 0 0 0	0. 27. FF 0 1 0 1	0 7	0 0 0 Vds 0 0 0 0 0 0 0 0 0 0 0 0 0 0 0 0 0 0 0	46 TD 0 0 0 0 0 EINAL BEN	0 0 0 0 0 0 0 0 0 0 0 0 0 0 0 0 0 0 0	[TOUCHBACK] RETURNS Cincinnati Bengals FUMBLES Fu A. Jones K. Dansby TOTAL STATISTICS FGS - PATS Had BI Net Punting Averat TOTAL RETURN Y. No. and Yards F. No. and Yards F. No. and Yards I. PENALTIES Number TUMBLES Number TUMBLATICS Number TOUCHDOWNS Rushing Passing EXTRA POINTS Ma	1 0 0 1 1 1 1 1 1 1 1 1 1 1 1 1 1 1 1 1	E (Not turns Returns Returns ration Re Yards post	Yds 0 0 0	0 40 TD 0 0	0.0 20.0 Opp FF Rec 1 0	0 0 0 Yds 0 1 () () () () () () () () () (21 ss TD 0 0 0 0	0- Bno 0- 40. 2- 2-40- 9-6
C. Latimer [TOUCHBACK] RETURNS Denver Broncos FUMBLES Fum D. Thomas 1 Z. Anderson C. S. Keo C. TOTAL 1 TOTAL FIRST DOW By Rushing By Passing By Passing By Penalty THIRD DOWN EFF TOURTH DOWN EFF TOURTH DOWN EFF TOURTH DOWN EFF TOTAL NET YARDS Total Offensive F Average gain per NET YARDS TOTAL RUSHing PI Average gain per Tackles for a los	1 1 0 0 0 0 0 1 1 1 1 1 1 1 1 1 1 1 1 1	Y ICY nc. timesive play	1 3 Yds 0 0 0 0 0 0 0 0 0 0 0 0 0 0 0 0 0 0 0	0 83 TD 0 0 0 0	0. 27. FF 0 1 0 1	0 7	0 0 0 Vds 0 0 0 0 0 0 0 0 0 0 0 0 0 0 0 0 0 0 0	46 TD 0 0 0 0 0 EINAL BEN	0 0 0 0 0 0 0 0 0 0 0 0 0 0 0 0 0 0 0	[TOUCHBACK] RETURNS Cincinnati Bengals FUMBLES Fu A. Jones K. Dansby TOTAL STATISTICS FGS - PATS Had BI Net Punting Avera TOTAL RETURN Y No. and Yards F No. and Yards I PENALTIES Number FUMBLES Number TOUCHDOWNS Rushing Passing EXTRA POINTS Ma Kicking Made-A	1 0 1 1 1 1 1 1 1 1 1 1 1 1 1 1 1 1 1 1	E (Not turns Returns Returns Returns Sost	Yds 0 0 0	0 40 TD 0 0	0.0 20.0 Opp FF Rec 1 0	0 0 0 Yds (1 1 1 1 1 1 1 1 1 1 1 1 1 1 1 1 1 1 1	21 ss TD 0 0 0 0	0- Bno 0- 40. 2- 2-4 0- 9-6 1-
C. Latimer [TOUCHBACK] RETURNS Denver Broncos FUMBLES Fum J. Thomas 1 Z. Anderson C. S. Keo C. TOTAL 11 TOTAL FIRST DOW By Rushing By Passing By Penalty THIRD DOWN EFFI FOURTH DOWN EFFI FOURTH DOWN TOTAL STOTAL NET YARDS TOTAL NET YARDS RUSH TOTAL NET YARDS PASS	1 1 1 0 0 0 0 0 1 1 1 1 1 1 1 1 1 1 1 1	Y UCY nc. timesive play	1 3 Yds 0 0 0 0 0 0 0 0 0 0 0 0 0 0 0 0 0 0 0	0 83 TD 0 0 0 0	0. 27. FF 0 1 0 1 1 0 1 1 1 1 1 1 1 1 1 1 1 1	0 7	0 0 Vds 0 0 0 0 0 0 0 0 0 0 0 0 0 0 0 0 0 0 0	46 TD 0 0 0 0 0 EINAL BEN	0 0 0 0 0 0 0 0 0 0 0 0 0 0 0 0 0 0 0	[TOUCHBACK] RETURNS Cincinnati Bengals FUMBLES Fu A. Jones K. Dansby TOTAL STATISTICS FGS - PATS Had BI Net Punting Averacy TOTAL RETURN Y No. and Yards F No. and Yards F No. and Yards I PENALTIES Number FUMBLES Number TOUCHDOWNS Rushing Passing EXTRA POINTS Ma Kicking Made-A Rushing Made-A Rushing Made-A	1 0 1 1 1 1 1 1 1 1 1 1 1 1 1 1 1 1 1 1	E (Not turns Returns R	Yds 0 0 0	0 40 TD 0 0	0.0 20.0 Opp FF Rec 1 0	0 0 0 1 1 1 1 1 1 1 1 1 1 1 1 1 1 1 1 1	21 ss TD 0 0 0 0	GAL 0- 40. 2-2-4 0- 9-6 1-
C. Latimer [TOUCHBACK] RETURNS Denver Broncos FUMBLES Fum D. Thomas 1 Z. Anderson C. S. Keo C. TOTAL 1 TOTAL FIRST DOW By Rushing By Passing By Penalty THIRD DOWN EFF FOURTH DOWN EF TOTAL NET YARDS TOTAL NET YARDS TOTAL RUSH YARDS RUSH TOTAL RUSHING PI Average gain per Tackles for a los NET YARDS PASSI Times thrown - y Times thrown - y	1 1 1 1 0 0 0 0 0 0 1 1 1 1 1 1 1 1 1 1	Y UCY nc. timesive play	1 3 Yds 0 0 0 0 0 0 0 0 0 0 0 0 0 0 0 0 0 0 0	0 83 TD 0 0 0 0	0. 27. FF 0 1 0 1 1 0 1 1 1 1 1 1 1 1 1 1 1 1	0 7	Vds 0 0 0 0 0 0 0 0 0 0 0 0 0 0 0 0 0 0 0	46 TD 0 0 0 0 0 EINAL BEN	0 0 0 0 0 0 0 0 0 0 0 0 0 0 0 0 0 0 0	[TOUCHBACK] RETURNS Cincinnati Bengals FUMBLES Fu A. Jones K. Dansby TOTAL STATISTICS FGS - PATS Had BI Net Punting Averat TOTAL RETURN Y. No. and Yards F. No. and Yards F. No. and Yards I. PENALTIES Number TOUCHDOWNS RUSHING PASSING EXTRA POINTS Ma Kicking Made-A Rushing Made-A FIELD GOALS Made- FIELD GOALS Made	1 0 Ocked le ARDAG unt Reickoff and Lo de-Attempts tempts	E (Not turns Returns R	Yds 0 0 0	0 40 TD 0 0	0.0 20.0 Opp FF Rec 1 0 1 BROM	0 0 0 C C C C C C C C C C C C C C C C C	21 SS TD 0 0 0 0 0 0 0 0 0 0 0 0 0 0 0 0 0 0	0- Bnd 0- 40. 2- 2-4 0- 9-6 1-
C. Latimer [TOUCHBACK] RETURNS Denver Broncos FUMBLES Fum D. Thomas 1 Z. Anderson C. S. Keo C. TOTAL 1 TOTAL FIRST DOW By Rushing By Passing By Passing By Penalty THIRD DOWN EFF TOURTH DOWN EFF TOURTH DOWN EFF TOURTH DOWN EFF TOTAL NET YARDS Total Offensive F Average gain per NET YARDS gain per Tackles for a los NET YARDS PASS. Times thrown - Gross yards pass	1 1 1 1 1 0 0 0 0 0 0 0 0 1 1 1 1 1 1 1	Rec. 0 0 0 0 V Y ICY nc. time play play ber and	Yds 0 0 0 0 verses throw	0 83 TD 0 0 0 0	0. 27. FF 0 1 0 1 1 0 1 1 sissing)	0 7 Opp. Rec. 0 0 1 1 1 BRO	0 0 0 0 0 0 0 0 0 0 0 0 0 0 0 0 0 0 0	46 0 0 0 0 0 0 0 0 0 0 0 0 0 0 0 0 0 0 0	0 0 0 0 0 0 0 0 0 0 0 0 0 0 0 0 0 0 0	[TOUCHBACK] RETURNS Cincinnati Bengals FUMBLES Fu A. Jones K. Dansby TOTAL STATISTICS FGS - PATS Had BI Net Punting Avera TOTAL RETURN Y No. and Yards F No. and Yards F No. and Yards I PENALTIES Number FUMBLES Number TOUCHDOWNS Rushing Passing EXTRA POINTS Ma Kicking Made-A Rushing Made-I FIELD GOALS Mad RED ZONE EFFICIE	1 0 1 1 1 1 1 1 1 1 1 1 1 1 1 1 1 1 1 1	E (Not turns Returns R	Yds 0 0 0	0 40 TD 0 0	0.0 20.0 Opp FF Rec 1 0 1 BROM	0 0 0 1 1 (1 1 1 1 1 1 1 1 1 1 1 1 1 1	21 ss TD 0 0 0 0 0 0 0 0 0 0 0 0 0 0 0 0 0 0	GALS 0
C. Latimer [TOUCHBACK] RETURNS Denver Broncos FUMBLES Fum D. Thomas 1 Z. Anderson C. S. Keo C. TOTAL 11 TOTAL FIRST DOW By Rushing By Passing By Penalty THIRD DOWN EFF TOTAL NET YARDS TOTAL NET YARDS TOTAL NET YARDS TOTAL RUSHING PI Average gain pen Tackles for a los NET YARDS PASS Times thrown - y Gross yards pass PASS ATTEMPTS-1	1 1 1 1 0 0 0 0 0 0 1 1 1 1 1 1 1 1 1 1	Rec. 0 0 Ty Y Y ICY nc. time sive play per and ost atter	1 3 Yds 0 0 0 0 0 0 v yards mpting	TD 0 0 0 0 0 0 0 0 0 0 0 0 0 0 0 0 0 0 0	O. 27. FF O 1 1 O 1 1	0 7 Opp. Rec. 0 0 1 1 1 BRO	0 0 0 Vds 0 0 0 0 0 0 0 0 0 0 0 0 0 0 0 0 0 0 0	46 TD 0 0 0 0 0 0 0 0 0 0 0 0 0 0 0 0 0 0	0 0 0 0 0 0 0 0 0 0 0 0 0 0 0 0 0 0 0	[TOUCHBACK] RETURNS Cincinnati Bengals FUMBLES Fu A. Jones K. Dansby TOTAL STATISTICS FGS - PATS Had BI Net Punting Averat TOTAL RETURN Y. No. and Yards I. No. and Yards I. PENALTIES Number FUMBLES Number TOUCHDOWNS Rushing Passing EXTRA POINTS Ma Kicking Made-A Rushing Made-A Rushing Made-FIELD GOALS Mad RED ZONE EFFICIG GOAL TO GO EFFICIC GOAL TO GOAL TO GO EFFICIC GOAL TO G	1 0 1 1 1 1 1 1 1 1 1 1 1 1 1 1 1 1 1 1	E (Not turns Returns R	Yds 0 0 0	0 40 TD 0 0	0.0 20.0 Opp FF Rec 1 0 1 BROM	0 0 0 1 COS	21 ss TD 0 0 0 0 0 0 0 0 0 0 0 0 0 0 0 0 0 0	GAL: 0 40 2 2-4 0 9-6 1- 1- 1- 1- 1-50%
C. Latimer [TOUCHBACK] RETURNS Denver Broncos FUMBLES Fum D. Thomas 1 Z. Anderson C. S. Keo C. TOTAL 11 TOTAL FIRST DOW By Rushing By Passing By Passing By Penalty THIRD DOWN EFFI FOURTH DOWN EFFI FOURTH DOWN EFFI TOTAL NET YARDS TOTAL NET YARDS TOTAL RUSHING TOTAL NET YARDS TOTAL NET YARDS TOTAL NET YARDS TOTAL NET YARDS TOTAL RUSHING TOTAL NET YARDS TOTAL RUSHING TOTAL RUSHING TOTAL RUSHING TOTAL RUSHING TOTAL TO	1 1 1 1 0 0 0 0 0 0 0 1 1 1 1 1 1 1 1 1	Rec. 0 0 0 V Y ICY nc. time play ber and ost atter LETIONS (inc.# ti	Yds 0 0 0 0 yards mpting	TD 0 0 0 0 0 0 0 to pass interpretation	O. 27. FF O 1 1 O 1 1	0 7	0 0 0 Vds 0 0 0 0 0 0 0 0 0 0 0 0 0 0 0 0 0 0 0	46 TD 0 0 0 0 0 0 0 0 0 0 0 0 0 0 0 0 0 0	0 0 0 0 0 0 0 0 0 0 0 0 0 0 0 0 0 0 0	[TOUCHBACK] RETURNS Cincinnati Bengals FUMBLES Fu A. Jones K. Dansby TOTAL STATISTICS FGS - PATS Had BI Net Punting Averacy TOTAL RETURN Y. No. and Yards F. No. and Yards F. No. and Yards I. PENALTIES Number TOUCHDOWNS RUSHING PASSING EXTRA POINTS MA KICKING MAde-A RUSHING MAde-A RUSHING MAGE-FICLE GOAL TO GO EFFICIE GOAL TO GO EF	1 0 1 1 1 1 1 1 1 1 1 1 1 1 1 1 1 1 1 1	E (Not turns Returns R	Yds 0 0 0	0 40 TD 0 0	0.0 20.0 Opp FF Rec 1 0 1 BROM	0 0 1 COS 1 1 1 1 1 1 1 1 1 1 1 1 1 1 1 1 1 1 1	21 ss TD 0 0 0 0 0 0 0 0 0 0 0 0 0 0 0 0 0 0	GAL: 040. 22-4 09-6-1- 2-: 2-1-50%
C. Latimer [TOUCHBACK] RETURNS Denver Broncos FUMBLES Fum D. Thomas 1 Z. Anderson C. S. Keo C. TOTAL 1 TOTAL FIRST DOW By Rushing By Passing By Penalty THIRD DOWN EFF FOURTH DOWN EFF TOTAL NET YARDS TOTAL NET YARDS TOTAL NET YARDS TOTAL RUSHING PI AVERAGE gain per NET YARDS PASS TIMES thrown - YARDS TOTAL - YARDS PASS TIMES THROWN - YARDS TOTAL - YARDS	1 1 1 1 0 0 0 0 0 0 0 0 0 1 1 1 1 1 1 1	Rec. 0 0 0 V Y ICY nc. time give play ber and ost atter LETIONS d d Zone-	Yds 0 0 0 0 yards mpting	TD 0 0 0 0 0 0 0 to pass interpretation	O. 27. FF O 1 1 O 1 1	0 7	0 0 0 V/ds 0 0 0 0 0 0 0 0 0 0 0 0 0 0 0 0 0 0 0	46 TD 0 0 0 0 0 0 T T T T T T T T T T T T	0 0 0 0 0 0 0 0 0 0 0 0 0 0 0 0 0 0 0	[TOUCHBACK] RETURNS Cincinnati Bengals FUMBLES Fu A. Jones K. Dansby TOTAL STATISTICS FGS - PATS Had BI Net Punting Avera; TOTAL RETURN Y, No. and Yards F No. and Yards F No. and Yards I PENALTIES Number TOUCHDOWNS Rushing Passing EXTRA POINTS Ma Kicking Made-A Rushing Made-A Rushing Made-A Rushing Made-A Rushing Made-FIELD GOALS Mad RED ZONE EFFICIE GOAL TO GO EFFICE GOAL TO GO EFFICE GOAL TO GO EFFICE SAFETIES FINAL SCORE	1 0 0 1 1 1 1 1 1 1 1 1 1 1 1 1 1 1 1 1	E (Not turns Returns R	Yds 0 0 0	0 40 TD 0 0	0.0 20.0 Opp FF Rec 1 0 1 BROM	0 0 0 1 1 (0 1 1 1 1 1 1 1 1 1 1 1 1 1 1	21 TD 0 0 0 0 0 D D D D D D D D D D D D D	GAL 0-40. 2-2-4 0-9-6 1- 1-50%
C. Latimer [TOUCHBACK] RETURNS Denver Broncos FUMBLES Fum D. Thomas 1 Z. Anderson C. S. Keo C. TOTAL 11 TOTAL FIRST DOW By Rushing By Passing By Passing By Penalty THIRD DOWN EFFI FOURTH DOWN EFF TOTAL NET YARDS TOTAL RUSHING PI Average gain per Tackles for a los NET YARDS PASS TIMES thrown - y Gross yards pas PASS ATTEMPTS- Avg gain per pas	1 1 1 1 0 0 0 0 0 0 0 0 0 1 1 1 1 1 1 1	Rec. 0 0 0 V Y ICY nc. time give play ber and ost atter LETIONS d d Zone-	Yds 0 0 0 0 yards mpting	TD 0 0 0 0 0 0 0 to pass interpretation	O. 27. FF O 1 1 O 1 1	0 7	0 0 0 Vds 0 0 0 0 0 0 0 0 0 0 0 0 0 0 0 0 0 0 0	46 TD 0 0 0 0 0 0 0 0 0 0 0 0 0 0 0 0 0 0	0 0 0 0 0 0 0 0 0 0 0 0 0 0 0 0 0 0 0	[TOUCHBACK] RETURNS Cincinnati Bengals FUMBLES Fu A. Jones K. Dansby TOTAL STATISTICS FGS - PATS Had BI Net Punting Averacy TOTAL RETURN Y. No. and Yards F. No. and Yards F. No. and Yards I. PENALTIES Number TOUCHDOWNS RUSHING PASSING EXTRA POINTS MA KICKING MAde-A RUSHING MAde-A RUSHING MAGE-FICLE GOAL TO GO EFFICIE GOAL TO GO EF	1 0 0 1 1 1 1 1 1 1 1 1 1 1 1 1 1 1 1 1	E (Not turns Returns R	Yds 0 0 0	0 40 TD 0 0	0.0 20.0 Opp FF Rec 1 0 1 BROM	0 0 1 COS 1 1 1 1 1 1 1 1 1 1 1 1 1 1 1 1 1 1 1	21 TD 0 0 0 0 0 D D D D D D D D D D D D D	GAL: 0-40. 2-2-4 0-9-6 1-

					D	NUNU	JUS L	JETEN	ISIVE STATI	31163							
							(Press B	ox Totals)								
PLAYER	UT	Α	TT	S-YDS	I-YDS	PD	FF	FR	PLAYER	UT	Α	TT	S-YDS	I-YDS	PD	FF	FR
B. Marshall	4	5	9	0-0	0-0	0	0	0	V. Miller	1	1	2	1-5	0-0	0	0	C
D. Stewart	4	2	6	0-0	0-0	0	0	0	J. Crick	1	1	2	0-0	0-0	0	0	0
S. Ray	3	3	6	3-12	0-0	0	0	0	A. Gotsis	0	2	2	0-0	0-0	0	0	0
A. Talib	5	0	5	0-0	0-0	1	0	0	S. Barrett	1	0	1	0-0	0-0	0	0	0
T. Davis	5	0	5	0-0	0-0	0	0	0	D. Watson	1	0	1	0-0	0-0	0	0	0
C. Harris Jr.	4	1	5	0-0	0-0	1	0	0	S. Keo	1	0	1	0-0	0-0	0	0	0
D. Wolfe	4	0	4	0-0	0-0	0	0	0	B. Winn	1	0	1	0-0	0-0	0	0	0
T. Ward	2	0	2	0-0	0-0	1	0	0	C. Nelson	1	0	1	0-0	0-0	0	0	0
W. Parks	2	0	2	0-0	1-1	1	0	0	D. Kilgo	1	0	1	0-0	0-0	0	0	(
B. Roby	2	0	2	0-0	0-0	0	0	0	TEAM TOTALS	43	15	58	4-17	1-1	4	0	

National Football League Game Summary

NFL Copyright © 2016 by The National Football League. All rights reserved. This summary and play-by-play is for the express purpose of assisting media in their coverage of the game; any other use of this material is prohibited without the written permission of the National Football League.

Updated: 9/26/2016

Game Day Weather Surrey Temp: 81" F (27.2" C) Humidity: 53%, Wind: S 3 mph	Date: Sur	ıday,	9/25/20	016			Denver Broncos at Paul Brown Sta			•			Sta	rt Time: 1:02 I	PM EDT
Reference Parry			,	•	Sports Speed S5-M		———— Game Da	ay Weather —		Temp:	81° F (27.2° C	———) Hum	idity	: 53%, Wind:	S 3 mph
Line Judge: Seeman, Jeff (45) Side Judge: Washington, Keith (7) Field Judge: Walker, Jabir (26)							Of	ficials ———							
Defense	Lin	e Juc	dge: Se	eman, Je	ff (45)		Side Judge: Wa	shington, Keith	(7)	F				. ,	
Offense							Li	neups ———							
Offense				Г	Denver Broncos			·		Ci	ncinnati Bend	aals			
LOT 77 A Whithworth NT 94 Dekot LG 76 M Garcia DE 93 J.Crick LG 65 C.Bolling DT 97 G.Alkins C 61 M Paradis SLB 58 V.Miller C 61 M.Paradis DLB 56 S.Ray RG 68 K.Zeitler SLB 56 K.Danstby M.Johnson M.B 56 S.Ray RG 68 K.Zeitler SLB 56 K.Danstby SLB 51 T.Davis TE 81 T.Kroft M.B 58 R.Masulutga TE 86 J.Phillips ILB 51 T.Davis TE 81 T.Kroft M.B 58 R.Masulutga TE 86 J.Phillips ILB 51 T.Davis TE 81 T.Kroft M.B 57 V.Rey M.R 10 E.Sanders LCB 21 A.Talib H.B 89 R.Hewitt LCB 27 D.Kirkpatrick RB 22 C.Anderson RCB 25 C.Harris Jr. W.R 86 J.Wright RCB 24 A.Jones C 81 T. Johnson M.R 12 J.Hill RCB 24 A.Jones C 81 T. Johnson M.R 12 J.Hill RCB 24 A.Jones C 81 T. Johnson M.R 12 J.Hill RCB 24 A.Jones C 81 T. Johnson M.R 12 J.Hill RCB 24 A.Jones C 81 T. Johnson M.R 12 J.Hill RCB 24 A.Jones C 81 T. Johnson M.R 11 J.Norwood, W.R 14 C.Latimer, W.R 16 B.Fowler, RB 23 D.Booker, CB 29 B.Roby, S 33 S.Koo, S 34 W.Parks, RB 35 K.Ribbs, CB 36 K.Webster, I.St 2 C.Kreitler, OLB 48 S.Parrett, ILB 50 C. Akeston, CB 21 J.Heuerman, W.R 87 J.Taylor, DE 97 B.Winn, NT 98 D.Kilgo, DE 99 A.Gotsis Did Not Play DE 99 A.Gotsis Devems, TE 85 V.Green, OLB 94 D.Ware M.R 18 M.R 18 J.R R.T. Boyd, TE 87 C.Uzomsh, DT 92 P.Sims, DE 99 W.Clarke, DE 99 M.Hunt Did Not Play DE 99 A.Gotsis Did Not Play Devems, TE 85 V.Green, OLB 94 D.Ware Deve			Offens				Defense				,	, .		Defense	
LCT 773 R.Okung LG 76 M.Garcia DE 93 J.Crick LG 76 M.Garcia DE 93 J.Crick C 61 M.Paradis SLB 58 V.Miller C 61 M.Paradis RG 79 M.Schofield WLB 56 S.Ray RG 68 K.Zeitler SLB 56 K.Dansby RG 79 M.Schofield WLB 56 S.Ray RG 68 K.Zeitler SLB 56 K.Dansby RG 79 M.Schofield WLB 56 S.Ray RG 68 K.Zeitler SLB 56 K.Dansby RG 79 M.Schofield WLB 56 S.Ray RG 68 K.Zeitler SLB 56 K.Dansby RG 79 M.Schofield WLB 56 S.Ray RG 68 K.Zeitler SLB 56 K.Dansby RG 79 M.Schofield WLB 56 S.Ray RG 68 K.Zeitler SLB 56 K.Dansby RG 79 M.Schofield WLB 56 S.Ray RG 68 K.Zeitler SLB 56 K.Dansby RG 79 M.Schofield WLB 56 K.Rauslubg RG 79 M.Schofield RG 70 M.S	WR	88	D.Thon	nas	DE	95	D.Wolfe	WR	18	A.Green		LDE	96	C.Dunlap	
C	LT	73	R.Okun	ıg	NT	92	S.Williams	LOT	77	A.Whitworth		NT		-	
RG 79 M. Schofield WLB 54 B. Marshall ROT 70 C. Ogbuchi MLB 58 R. Maualuga RT 74 T. Sambrailo ILB 54 B. Marshall ROT 70 C. Ogbuchi MLB 58 R. Maualuga RT 74 T. Sambrailo ILB 54 B. Marshall ROT 70 C. Ogbuchi MLB 57 V. Rey RT 74 T. Sambrailo ILB 54 B. Marshall ROT 70 C. Ogbuchi MLB 57 V. Rey RT 74 T. Sambrailo ILB 54 B. Marshall ROT 70 C. Ogbuchi MLB 57 V. Rey RT 74 T. Sambrailo ROT 70 C. Ogbuchi MLB 57 V. Rey RT 74 T. Sambrailo ROT 70 C. Ogbuchi MLB 57 V. Rey RT 74 T. Sambrailo ROT	LG	76	M.Garc	ia	DE	93	J.Crick	LG	65	C.Boling		DT	97	G.Atkins	
RT	С	61	M.Para	dis	SLB	58	V.Miller	С	61	R.Bodine		RDE	90	M.Johnson	
TE 86 J.Phillips ILB 51 Loavis TE 81 T.Kroft WLB 57 Ney	RG	79	M.Scho	field	WLB	56	S.Ray	RG	68	K.Zeitler		SLB	56	K.Dansby	
MR	RT	74	T.Samb	orailo	ILB	54	B.Marshall	ROT	70	C.Ogbuehi		MLB	58	R.Maualuga	
RB 22 C Anderson RCB 25 C.Harris Jr.	TE		-									WLB		=	
CB 13 T.Siemian SS 43 T.Ward FS 26 D.Stewart FS 27 D.Ward FS 27 D.Ward FS 28 D.Ward FS 28 D.Ward FS 28 D.Ward FS 28 D.Ward FS D.Ward														=	
FB 32 A Janovich										-					
K 8 B.McManus, P 9 R.Dixon, WR 11 J.Norwood, WR 14 C.Latimer, WR 16 B.Fowler, RB 23 D.Booker, CB 29 B.Roby, S 33 S.Keo, S 34 W.Parks, RB 35 K.Bibs, CB 36 K.Webster, CD 84 8 S.Barret, ILB 50 C. Say J.Ferentz, OLB 84 S.Barret, ILB 50 C. Say J.Ferentz, OLB 87 D.Watson, OL 77 D.Weems, TE 82 J.Heuerman, WR 87 J.Taylor, DE 97 B.Winn, NT 98 D.Kilgo, DE 99 A.Gotsis — DId Not Play QB 12 P.Lynch — Not Active — Not Active — Not Active — Not Active GB 4 A.Davis, S 31 J.Simmons, CB 37 L.Doss, G 60 C.McGovern, T 71 D.Stephenson, TE 85 V.Green, OLB 94 D.Ware — Field Goals (made () & missed) — Field Goals (made () & missed) — Field Goals (made () & missed) — Visitor: B.McManus (20) M.Nugent (20) M															
K 8 B.McManus, P 9 R.Dixon, WR 11 J.Norwood, WR 14 C.Latimer, WR 16 B.Fowler, RB 23 D.Booker, CB 29 B.Roby, S 33 S.Keo, S 34 W.Parks, RB 35 K.Bibs, CB 36 K.Webster, CD 84 8 S.Barret, ILB 50 C. Say J.Ferentz, OLB 84 S.Barret, ILB 50 C. Say J.Ferentz, OLB 87 D.Watson, OL 77 D.Weems, TE 82 J.Heuerman, WR 87 J.Taylor, DE 97 B.Winn, NT 98 D.Kilgo, DE 99 A.Gotsis — DId Not Play QB 12 P.Lynch — Not Active — Not Active — Not Active — Not Active GB 4 A.Davis, S 31 J.Simmons, CB 37 L.Doss, G 60 C.McGovern, T 71 D.Stephenson, TE 85 V.Green, OLB 94 D.Ware — Field Goals (made () & missed) — Field Goals (made () & missed) — Field Goals (made () & missed) — Visitor: B.McManus (20) M.Nugent (20) M					Code at the at the area						C				
OB 12 P.Lynch	K.Bibbs, C Z.Anderso D.Weems	CB 36 on, IL , TE	K.Web: B 52 C. 82 J.He:	ster, LS 4 Nelson, C uerman, \	12 C.Kreiter, OLB 48 C 53 J.Ferentz, OLB WR 87 J.Taylor, DE	S.E 57 97	Barrett, ILB 50 D.Watson, OL 77 B.Winn, NT 98 D.Kilgo,	CB 37 C.Lew M.Flowers, I WR 83 T.Bo M.Hunt	vis-H _B 5º yd, ¯	larris, S 42 C.Fe 9 N.Vigil, C 60 TE 87 C.Uzoma	ejedelem, LS 4 T.Johnson, OT h, DT 92 P.Sim	6 C.Ha 73 E.\ ns, DE	arris, Wins 93 V	LB 52 T.Roacl ton, OT 74 J.F V.Clarke, DE 9	h, LB 53 isher, 9
Not Active Not Active Not Active Not Active					- Did Not Play —						- Did Not Pla	у —			
CB 4 A.Davis, S 31 J.Simmons, CB 37 L.Doss, G 60 C.McGovern, T 71 QB 6 J.Driskel, WR 16 C.Core, CB 20 K.Russell, CB 23 C.Brown, G 63 C.Westerman, DT 69 D.Williams, TE 85 T.Eifert Field Goals (made () & missed) B.McManus (20) M.Nugent (34) VISITOR: Denver Broncos 3 13 0 13 0 13 0 29 HOME: Cincinnati Bengals 7 7 7 0 3 3 0 17 Scoring Plays Team Qtr Time Play Description (Extra Point) (Drive Info) Visitor Home Bengals 1 11:07 J.Hill 3 yd. run (M.Nugent kick) (5-74, 2:50) 0 7 0 7 Broncos 1 4:05 B.McManus 20 yd. Field Goal (14-73, 7:02) 3 7 Bengals 2 13:57 E.Sanders 41 yd. pass from T.Siemian (B.McManus kick) (3-46, 1:03) 10 7 Bengals 2 4:57 J.Hill 4 yd. run (M.Nugent kick) (8-62, 3:36) 10 14 Broncos 2 0:28 E.Sanders 7 yd. pass from T.Siemian (kick blocked) (10-55, 4:29) 16 17 Bengals 4 14:52 M.Nugent 34 yd. Field Goal (15-60, 8:18) 16 17 Broncos 4 6:56 J.Phillips 1 yd. pass from T.Siemian (run failed) (13-82, 7:56) 22 17 Broncos 4 6:56 J.Phillips 1 yd. pass	QB 12 P.L	ynch.													
D.Stephenson, TE 85 V.Green, OLB 94 D.Ware C.Westerman, DT 69 D.Williams, TE 85 T.Eifert					- Not Active —						- Not Active	. —	—		
B.McManus C20 M.Nugent C34) C.I	McGovern, T 71						?3 C.	Brown, G 63	
1							Field Goals (n	nade () & miss	ed)						
VISITOR: Denver Broncos 3 13 0 13 0 29	B.McManu	ıs			(20)			M.Nugent			(34)				
Home: Cincinnati Bengals 7 7 0 3 0 17								1		2	3	4		ОТ	Total
Scoring Plays Scoring Plays	VISITOR:		De	enver Broi	ncos			3		13	0	13		0	29
Team Qtr Time Play Description (Extra Point) (Drive Info) Visitor Home Bengals 1 11:07 J.Hill 3 yd. run (M.Nugent kick) (5-74, 2:50) 0 7 Broncos 1 4:05 B.McManus 20 yd. Field Goal (14-73, 7:02) 3 7 Broncos 2 13:57 E.Sanders 41 yd. pass from T.Siemian (B.McManus kick) (3-46, 1:03) 10 7 Bengals 2 4:57 J.Hill 4 yd. run (M.Nugent kick) (8-62, 3:36) 10 14 Broncos 2 0:28 E.Sanders 7 yd. pass from T.Siemian (kick blocked) (10-55, 4:29) 16 14 Bengals 4 14:52 M.Nugent 34 yd. Field Goal (15-60, 8:18) 16 17 Broncos 4 6:56 J.Phillips 1 yd. pass from T.Siemian (run failed) (13-82, 7:56) 22 17 Broncos 4 4:23 D.Thomas 55 yd. pass from T.Siemian (B.McManus kick) (4-83, 1:39) 29 17	HOME:		Cir	ncinnati B	Bengals			•		7	0	3		0	17
Bengals 1 11:07 J.Hill 3 yd. run (M.Nugent kick) (5-74, 2:50) 0 7 Broncos 1 4:05 B.McManus 20 yd. Field Goal (14-73, 7:02) 3 7 Broncos 2 13:57 E.Sanders 41 yd. pass from T.Siemian (B.McManus kick) (3-46, 1:03) 10 7 Bengals 2 4:57 J.Hill 4 yd. run (M.Nugent kick) (8-62, 3:36) 10 14 Broncos 2 0:28 E.Sanders 7 yd. pass from T.Siemian (kick blocked) (10-55, 4:29) 16 14 Bengals 4 14:52 M.Nugent 34 yd. Field Goal (15-60, 8:18) 16 17 Broncos 4 6:56 J.Phillips 1 yd. pass from T.Siemian (run failed) (13-82, 7:56) 22 17 Broncos 4 4:23 D.Thomas 55 yd. pass from T.Siemian (B.McManus kick) (4-83, 1:39) 29 17	_														
Broncos 1 4:05 B.McManus 20 yd. Field Goal (14-73, 7:02) 3 7 Broncos 2 13:57 E.Sanders 41 yd. pass from T.Siemian (B.McManus kick) (3-46, 1:03) 10 7 Bengals 2 4:57 J.Hill 4 yd. run (M.Nugent kick) (8-62, 3:36) 10 14 Broncos 2 0:28 E.Sanders 7 yd. pass from T.Siemian (kick blocked) (10-55, 4:29) 16 14 Bengals 4 14:52 M.Nugent 34 yd. Field Goal (15-60, 8:18) 16 17 Broncos 4 6:56 J.Phillips 1 yd. pass from T.Siemian (run failed) (13-82, 7:56) 22 17 Broncos 4 4:23 D.Thomas 55 yd. pass from T.Siemian (B.McManus kick) (4-83, 1:39) 29 17			Qtr			•	• •	fo)						Visitor	
Broncos 2 13:57 E.Sanders 41 yd. pass from T.Siemian (B.McManus kick) (3-46, 1:03) 10 7 Bengals 2 4:57 J.Hill 4 yd. run (M.Nugent kick) (8-62, 3:36) 10 14 Broncos 2 0:28 E.Sanders 7 yd. pass from T.Siemian (kick blocked) (10-55, 4:29) 16 14 Bengals 4 14:52 M.Nugent 34 yd. Field Goal (15-60, 8:18) 16 17 Broncos 4 6:56 J.Phillips 1 yd. pass from T.Siemian (run failed) (13-82, 7:56) 22 17 Broncos 4 4:23 D.Thomas 55 yd. pass from T.Siemian (B.McManus kick) (4-83, 1:39) 29 17	J				-		=								
Bengals 2 4:57 J.Hill 4 yd. run (M.Nugent kick) (8-62, 3:36) 10 14 Broncos 2 0:28 E.Sanders 7 yd. pass from T.Siemian (kick blocked) (10-55, 4:29) 16 14 Bengals 4 14:52 M.Nugent 34 yd. Field Goal (15-60, 8:18) 16 17 Broncos 4 6:56 J.Phillips 1 yd. pass from T.Siemian (run failed) (13-82, 7:56) 22 17 Broncos 4 4:23 D.Thomas 55 yd. pass from T.Siemian (B.McManus kick) (4-83, 1:39) 29 17					-			Annua kiak) (2.4	, 1.	02)					
Broncos 2 0:28 E.Sanders 7 yd. pass from T.Siemian (kick blocked) (10-55, 4:29) 16 14 Bengals 4 14:52 M.Nugent 34 yd. Field Goal (15-60, 8:18) 16 17 Broncos 4 6:56 J.Phillips 1 yd. pass from T.Siemian (run failed) (13-82, 7:56) 22 17 Broncos 4 4:23 D.Thomas 55 yd. pass from T.Siemian (B.McManus kick) (4-83, 1:39) 29 17					= :	•		viarius KiCK) (3-4	o, I:	:03)					
Bengals 4 14:52 M.Nugent 34 yd. Field Goal (15-60, 8:18) 16 17 Broncos 4 6:56 J.Phillips 1 yd. pass from T.Siemian (run failed) (13-82, 7:56) 22 17 Broncos 4 4:23 D.Thomas 55 yd. pass from T.Siemian (B.McManus kick) (4-83, 1:39) 29 17					-		=	ncked) (10-55 4	. 201						
Broncos 4 6:56 J.Phillips 1 yd. pass from T.Siemian (run failed) (13-82, 7:56) 22 17 Broncos 4 4:23 D.Thomas 55 yd. pass from T.Siemian (B.McManus kick) (4-83, 1:39) 29 17					- ·			Jekeu) (10-33, 4	.∠7)						
Broncos 4 4:23 D.Thomas 55 yd. pass from T.Siemian (B.McManus kick) (4-83, 1:39) 29 17			_		= =			d) (13-82 7·56)							
			4		·				3, 1	:39)					
		danc	e: 63,85		33 ya.		2.2(2		-, -	,					

Final Individual Statistics

	De	nver l	3ronc	os							Cind	cinna	ti Ben	gals			
RUSHING			ATT	YDS	AVG	LG	TD	RUSH	IING				ATT	YDS	AVG	LG	TD
C.Anderson			14	37	2.6	13	0	J.Hill					17	97	5.7	50	2
D.Booker			4	8	2.0	3	0	A.Dalt	on				6	40	6.7	15	0
T.Siemian			3	5	1.7	5	0	G.Berr	nard				5	8	1.6	4	0
A.Janovich			1	2	2.0	2	0	B.LaFe	ell				1	-2	-2.0	-2	0
J.Norwood			1	0	0.0	0	0										
Total			23	52	2.3	13	0	Total					29	143	4.9	50	2
PASSING	ATT	CMP	YDS	SK/YD	TD LC	i IN	RT	PASS	ING		ATT	CMP	YDS	SK/YD	TD L	G IN	RT
T.Siemian	35	23	312	2/9	4 55	5 0	132.1	A.Dalt	on		31	21	206	4/17	0 2	27 1	72.8
Total	35	23	312	2/9	4 55	5 0	132.1	Total			31	21	206	4/17	0 2	27 1	72.8
PASS RECEIVING		TAR	REC	YDS	AVG	LG	TD	PASS	RECE	IVING		TAR	REC	YDS	AVG	LG	TD
E.Sanders		13	9	117	13.0	41	2	A.Gree	en			11	8	77	9.6	20	0
D.Thomas		7	6	100	16.7	55	1	G.Berr	nard			5	5	36	7.2	10	0
J.Phillips		4	2	9	4.5	8	1	T.Boy	d			4	3	18	6.0	9	0
J.Heuerman		1	1	29	29.0	29	0	B.LaFe	ell			3	2	34	17.0	27	0
D.Booker		1	1	17	17.0	17	0	C.Uzor	mah			4	2	31	15.5	22	0
A.Janovich		1	1	13	13.0	13	0	J.Wrig	ht			1	1	10	10.0	10	0
B.Fowler		1	1	13	13.0	13	0	J									
C.Latimer		1	1	10	10.0	10	0										
C.Anderson		4	1	4	4.0	4	0										
J.Norwood		2	0	0	0.0	0	0										
Total		35	23	312	13.6	55	4	Total				28	21	206	9.8	27	0
INTERCEPTIONS			NO	YDS	AVG	LG	TD	INTER	RCEPT	TIONS			NO	YDS	AVG	LG	TD
W.Parks			1	1	1.0	1	0										
Total			1	1	1.0	1	0	Total					0	0	0	0	0
PUNTING	NO	YDS	AVG	NET	TB	IN20	LG	PUNT	ING		NO	YDS	AVG	NET	TB	IN20	LG
R.Dixon	5	231	46.2	41.4	1	0	53	K.Hub	er		5	231	46.2	40.0	1	3	53
Total	5	231	46.2	41.4	1	0	53	Total			5	231	46.2	40.0	1	3	53
PUNT RETURNS		NO	YDS	AVG	FC	LG	TD	PUNT		JRNS		NO	YDS	AVG	FC	LG	TD
J.Norwood		1	11	11.0	1	11	0	A.Erick	kson			1	4	4.0	0	4	0
S.Keo		0	0	0.0	1	0	0	A.Jone	es			1	0	0.0	0	0	0
[DOWNED]		1	0	0.0	0	0	0	[DOW	NED]			1	0	0.0	0	0	0
[TOUCHBACK]		1	0	0.0	0	0	0	[OUT	OF BO	UNDS]		1	0	0.0	0	0	0
								[TOUC	CHBAC	K]		1	0	0.0	0	0	0
Total		1	11	11.0	2	11	0	Total				2	4	2.0	0	4	0
KICKOFF RETURNS		NO	YDS	AVG	FC	LG	TD	KICK	OFF R	ETURNS		NO	YDS	AVG	FC	LG	TD
C.Latimer		3	83	27.7	0	46	0	R.Burk	khead			2	40	20.0	0	21	0
[TOUCHBACK]		1	0	0.0	0	0	0	[TOUC	CHBAC	K]		4	0	0.0	0	0	0
Total		3	83	27.7	0	46	0	Total				2	40	20.0	0	21	0
Denver Brond FUMBLES	cos			FUM	LOST	0\	NN-REC	YDS	TD	FORCED	OPP	-REC	YDS	TD	OUT-	BDS	
D.Thomas				1			0		0	0		0	0	0		0	
Z.Anderson				0			0		0	1			0	0			
S.Keo				0			0		0	0		0 1	0	0		0 0	
Total				1	1		0	0	0	1		1	0	0		0	
Cincinnati Be FUMBLES	engals			FIIM	LOST	Οl	NN-REC	YDS	TD	FORCED	∩PÞ	-REC	YDS	TD	OUT-	RDS	
											01.1				551-1		
A.Jones				1	-		0		0	1		0	0	0		0	
K.Dansby				0			0		0	0		1	0	0		0	
Total				1	1		0	0	0	1		1	0	0		0	

Final Team Statistics

	Visitor Broncos	Home Bengals
TOTAL FIRST DOWNS	21	20
By Rushing	3	7
By Passing	13	12
By Penalty	5	1
THIRD DOWN EFFICIENCY	6-12-50%	5-12-42%
FOURTH DOWN EFFICIENCY	0-0-0%	0-1-0%
TOTAL NET YARDS	355	332
Total Offensive Plays (inc. times thrown passing)	60	64
Average gain per offensive play	5.9	5.2
NET YARDS RUSHING	52	143
Total Rushing Plays	23	29
Average gain per rushing play	2.3	4.9
Tackles for a loss-number and yards	2-2	2-5
NET YARDS PASSING	303	189
Times thrown - yards lost attempting to pass	2-9	4-17
Gross yards passing	312	206
PASS ATTEMPTS-COMPLETIONS-HAD INTERCEPTED	35-23-0	31-21-1
Avg gain per pass play (inc.# thrown passing)	8.2	5.4
KICKOFFS Number-In End Zone-Touchbacks	6-4-4	4-4-1
PUNTS Number and Average	5-46.2	5-46.2
Had Blocked	0	0
FGs - PATs Had Blocked	0-1	0-0
Net Punting Average	41.4	40.0
TOTAL RETURN YARDAGE (Not Including Kickoffs)	12	4
No. and Yards Punt Returns	1-11	2-4
No. and Yards Kickoff Returns	3-83	2-40
No. and Yards Interception Returns	1-1	0-0
PENALTIES Number and Yards	5-41	9-69
FUMBLES Number and Lost	1-1	1-1
TOUCHDOWNS	4	2
Rushing	0	2
Passing	4	0
EXTRA POINTS Made-Attempts	2-4	2-2
Kicking Made-Attempts	2-3	2-2
Rushing Made-Attempts	0-1	0-0
FIELD GOALS Made-Attempts	1-1	1-1
RED ZONE EFFICIENCY	2-3-67%	2-4-50%
GOAL TO GO EFFICIENCY	2-3-67%	2-2-100%
SAFETIES	0	0
FINAL SCORE	29	17
TIME OF POSSESSION	27:54	32:06

Denver Broncos vs Cincinnati Bengals 9/25/2016 at Paul Brown Stadium

Ball Possession And Drive Chart

#	Time Recd	Time Lost		How Ball Obtained	Drive Began	# Play	Yds Gain	Yds Pen	Net Yds	1st Down	Last Scrm	How Given Up	
1	15:00	13:57		Kickoff	DEN 14	3	9	0	9		DEN 23	•	
2	11:07	4:05		Kickoff	DEN 14 DEN 25	3 14	54	19	73	0 6	* CIN 2	Punt Field Goal	
3	0:49	0:00		Punt	DEN 9	3	0	0	0	0	DEN 9	Punt	
4	 15:00	13:57	1.03	Fumble	 CIN 46	3	 46	0	 46	 1	CIN 41	Touchdown	
5	9:29	8:33	0:56		DEN 14	3	2	0	2	0	DEN 16		
6	4:57	0:28		Kickoff	DEN 45	10	60	-5	55	5	* CIN 7	Touchdown	
7	12:48	12:43	0:05	Punt	DEN 25	1	9	0	9	0	DEN 25	5 Fumble	
8	10:12	8:10		Punt	DEN 20	3	7	0	7	0	DEN 27		
9	 14:52	6:56	7:56	Kickoff	DEN 18	13	82	0	 82	 7	* CIN 1	Touchdown	
10	6:02	4:23	1:39		DEN 17	4	83	0	83	2	DEN 45	5 Touchdown	
11	4:17	3:55	0:22	Interception	CIN 40	3	4	0	4	0	CIN 36	Punt	
12	0:28	0:00	0:28	Downs	DEN 12	1	-1	0	-1	0	DEN 12	2 End of Game	
				(313) Aver	age DEN 26								
Ci	ncinnati	Bengal	S										
#	Time Recd	Time Lost		How Ball Obtained	Drive Began	# Play	Yds Gain	Yds Pen	Net Yds	1st Down	Last Scrm	How Given Up	
1	13:57	11:07	2:50	Punt	CIN 26	5	74	0	74	3	* DEN 3	Touchdown	
2	4:05	0:49	3:16	Kickoff	CIN 42	6	17	0	17	1	DEN 41	I Punt	
3	13:57	9:29	4:28	Kickoff	CIN 21	6	20	0	20	1	CIN 41	Punt	
4	8:33	4:57	3:36	Punt	CIN 38	8	56	6	62	5	* DEN 4	Touchdown	
5	0:28	0:00	0:28	Kickoff	CIN 25	1	-1	0	-1	0	CIN 25	End of Half	
6	15:00	12:48	2:12	Kickoff	CIN 25	5	11	0	11	1	CIN 36	Punt	
7	12:43	10:12	2:31	Fumble	DEN 37	4	-6	-10	-16	0	CIN 47	Punt	
8	8:10	14:52	8:18	Punt	CIN 24	15	70	-10	60	5	* DEN 16	5 Field Goal	
9	6:56	6:02	0:54	Kickoff	CIN 25	3	7	0	7	0	CIN 32	Punt	
10	4:23	4:17	0:06	Kickoff	CIN 25	1	0	0	0	0	CIN 25	Interception	
11	3:55	0:28	3:27	Punt	CIN 20	11	84	-15	69	4	* DEN 11	l Downs	
				(334) Aver	age CIN 30								
ir	iside opp	onent's	3 20										
ime	of Poss	ession b	y Quar	ter				1st		2nd	3rd	4th OT	Tota
isit	or Der	nver Bron	icos					8:54		6:28	2:07	10:25	27:5
	e Cino	cinnati Be	ongole					6:06		8:32	12:53	4:35	32:0

Broncos: 4 - DEN 26

Bengals: 6 - CIN 27

Kickoff Drive No.-Start Average

Final Defensive Statistics

Denver Broncos		Regular Defensive Plays									Special Teams Misc									
	TKL	AST	COMB	SK	/ YDS	TFL	Q	IN	PD	FF	FR	TKL	AST	FF	FR	BL	TKL	AST	FF	FR
B.Marshall	4	5	9	0	0	0	0	0	0	0	0	0	0	0	0	0	0	0	0	0
D.Stewart	4	2	6	0	0	0	0	0	0	0	0	0	0	0	0	0	0	0	0	0
S.Ray	3	3	6	3	12	2	3	0	0	0	0	0	0	0	0	0	0	0	0	0
A.Talib	5	0	5	0	0	0	0	0	1	0	0	0	0	0	0	0	0	0	0	0
T.Davis	5	0	5	0	0	0	0	0	0	0	0	0	0	0	0	0	0	0	0	0
C.Harris Jr.	4	1	5	0	0	0	0	0	1	0	0	0	0	0	0	0	0	0	0	0
D.Wolfe	4	0	4	0	0	0	0	0	0	0	0	0	0	0	0	0	0	0	0	0
T.Ward	2	0	2	0	0	0	0	0	1	0	0	0	0	0	0	0	0	0	0	0
W.Parks	2	0	2	0	0	0	0	1	1	0	0	0	0	0	0	0	0	0	0	0
B.Roby	2	0	2	0	0	0	0	0	0	0	0	0	0	0	0	0	0	0	0	0
V.Miller	1	1	2	1	5	1	1	0	0	0	0	0	0	0	0	0	0	0	0	0
J.Crick	1	1	2	0	0	1	0	0	0	0	0	0	0	0	0	0	0	0	0	0
A.Gotsis	0	2	2	0	0	0	0	0	0	0	0	0	0	0	0	0	0	0	0	0
S.Barrett	1	0	1	0	0	0	0	0	0	0	0	0	1	0	0	0	0	0	0	0
D.Watson	1	0	1	0	0	0	0	0	0	0	0	0	1	0	0	0	0	0	0	0
S.Keo	1	0	1	0	0	0	0	0	0	0	0	0	0	0	1	0	0	0	0	0
B.Winn	1	0	1	0	0	0	0	0	0	0	0	0	0	0	0	0	0	0	0	0
C.Nelson	1	0	1	0	0	0	0	0	0	0	0	0	0	0	0	0	0	0	0	0
D.Kilgo	1	0	1	0	0	0	0	0	0	0	0	0	0	0	0	0	0	0	0	0
K.Bibbs	0	0	0	0	0	0	0	0	0	0	0	2	0	0	0	0	0	0	0	0
Z.Anderson	0	0	0	0	0	0	0	0	0	0	0	1	0	1	0	0	0	0	0	0
D.Thomas	0	0	0	0	0	0	0	0	0	0	0	0	0	0	0	0	1	0	0	0
Total	43	15	58	4	17	4	4	1	4	0	0	3	2	1	1	0	1	0	0	0

TKL = Tackle AST = Assist COMB = Combined QH=QB Hit IN = Interception PD = Pass Defense FF = Forced Fumble FR = Fumble Recovery

Cincinnati Bengals		Regular Defensive Plays										S	special ⁻	Team	ıs			Misc								
	TKL	AST	COMB	SK	/ YDS	TFL	QH	IN	PD	FF	FR	TKL	AST	FF	FR	BL	TKL	AST	FF	FR						
A.Jones	5	2	7	0	0	0	0	0	1	1	0	0	0	0	0	0	0	0	0	0						
V.Rey	5	2	7	0	0	0	0	0	0	0	0	0	0	0	0	0	0	0	0	0						
D.Peko	4	1	5	0	0	1	0	0	0	0	0	0	0	0	0	0	0	0	0	0						
S.Williams	2	3	5	0	0	0	0	0	1	0	0	0	0	0	0	0	0	0	0	0						
G.Iloka	4	0	4	0	0	0	0	0	0	0	0	0	0	0	0	0	0	0	0	0						
R.Maualuga	2	2	4	0	0	0	0	0	1	0	0	0	0	0	0	0	0	0	0	0						
M.Hunt	2	1	3	0	0	0	0	0	0	0	0	0	1	0	0	1	0	0	0	0						
C.Dunlap	1	2	3	1	6	1	2	0	1	0	0	0	0	0	0	0	0	0	0	0						
J.Shaw	1	2	3	0	0	0	0	0	0	0	0	0	1	0	0	0	0	0	0	0						
D.Kirkpatrick	2	0	2	0	0	0	0	0	0	0	0	0	0	0	0	0	0	0	0	0						
W.Clarke	1	1	2	1	3	1	1	0	0	0	0	0	0	0	0	0	0	0	0	0						
G.Atkins	1	1	2	0	0	1	2	0	0	0	0	0	0	0	0	0	0	0	0	0						
P.Sims	1	1	2	0	0	0	0	0	0	0	0	0	0	0	0	0	0	0	0	0						
D.Smith	0	2	2	0	0	0	0	0	0	0	0	0	0	0	0	0	0	0	0	0						
K.Dansby	1	0	1	0	0	0	0	0	1	0	1	0	0	0	0	0	0	0	0	0						
D.Dennard	1	0	1	0	0	0	0	0	0	0	0	0	0	0	0	0	0	0	0	0						
M.Johnson	0	0	0	0	0	0	1	0	0	0	0	0	0	0	0	0	0	0	0	0						
J.Wright	0	0	0	0	0	0	0	0	0	0	0	1	2	0	0	0	0	0	0	0						
C.Fejedelem	0	0	0	0	0	0	0	0	0	0	0	1	0	0	0	0	0	0	0	0						
N.Vigil	0	0	0	0	0	0	0	0	0	0	0	0	1	0	0	0	0	0	0	0						
M.Nugent	0	0	0	0	0	0	0	0	0	0	0	0	1	0	0	0	0	0	0	0						
C.Uzomah	0	0	0	0	0	0	0	0	0	0	0	0	0	0	0	0	1	0	0	0						
Total	33	20	53	2	9	4	6	0	5	1	1	2	6	0	0	1	1	0	0	0						

First Half Summary

						FIT:	st i	IC	111 、	Su	11 1 11	IIC	עוג									
		PE	RIOD S	CORES									TIME	OF POS	SESS	ION						
Broncos			3	13 = 1	6			В	Broncos					15:22								
Bengals			7	7 = 14					engals					14:38								
	04=	T!	Dla D		ian (Eva	D-!-	-1) (D		Scori		Plays –									1-14		
Team	Qtr		_	-	ion (Ext)									V	isito		lome
Bengals	1			-	(M.Nugei															(7
Broncos	1				yd. Field					1	1.1.1.3 7		1 00)							3		7
Broncos	2 2			-	d. pass fr					nus i	KICK) (3-40,	, 1:03)							10 10		7 14
Bengals Broncos	2			-	(M.Nugei I. pass fro					kad)	(10-55	. 4.5	20)							16		14
		0.20	L.Jana	513 7 yc	i. pass ire		Jiiiaii	(KICI	K DIOCI	icu)	(10-33	, 4.2										
TOTAL FIRS	T DOWNS													De	enver	Bronco	s 2		Cincir	nnati I	_	als 10
	wns Rushir	na-Passii	na-by P	enalty												1-7-				į	5 - 4 -	
THIRD DOW			ing by i	Criaity												4-8-509					-5-60	
TOTAL NET																17				Ū		66
Total Of	fensive Pla	ıys															5					26
NET YARDS	RUSHING															2	7				1	03
NET YARDS	PASSING															14	4				(63
Gross Y	ards Passi	ng														14	4					63
Times th	nrown-yard:	s lost atte	empting	to pas	s											0-	0				C	0-0
Pass Attemp	ts-Comple	tions-Ha	ad Inter	cepted	I										24	4 - 13 -	0			8	3 - 5 -	- 0
Punts-Numb	er and Ave	erage														3 - 47.	3			2	2 - 38	3.5
Penalties-Nu	mber and	Yards														4 - 3	6				4 - :	29
Fumbles-Nu	mber and L	_ost														0 -	0				1 -	
Red Zone Eff	ficiency															1-2-509	%				2-100	
Average Driv	e Start															DEN 2	7				CIN:	30
		D	enver	Bronco)S										Cinc	innati	Benga	als				
RUSHING				ATT	YDS	AVG	ı	_G	TD	R	USHII	ΝG					ATT	YDS	AVC	;	LG	TD
C.Anderson				8	21	2.6		9	0	J.	Hill						11	85	7.	7	50	2
T.Siemian				1	5	5.0		5	0	A.	.Dalton	1					3	11	3.	7	11	0
D.Booker				1	1	1.0		1	0	G.	.Berna	rd					3	9	3.0)	4	0
J.Norwood				1	0	0.0		0	0	В.	.LaFell						1	-2	-2.0)	-2	0
Total				11	27	2.5		9	0	To	otal						18	103	5.	7	50	2
PASSING		ATT	CMP	YDS	SK/YD	TD	LG I	N	RT	P	ASSIN	IG		P	ATT	CMP	YDS	SK/YD	TD	LG	IN	RT
T.Siemian		24	13	144	0/0	2	41	0 1	100.0	Α.	.Dalton	1			8	5	63	0/0	0	22	0	87.0
Total		24	13	144	0/0	2	41	0 1	100.0	To	otal				8	5	63	0/0	0	22	0	87.0
PASS RECE	IVING		TAR	REC	YDS	AVG	ı	_G	TD	P	ASS R	ECE	IVING	i		TAR	REC	YDS	AVC	ì	LG	TD
E.Sanders			11	7	89	12.7		41	2	Α.	.Green					4	3	34	11.:	3	14	0
D.Thomas			2	2	11	5.5		6	0		.Uzoma					2	1	22	22.0		22	0
D.Booker			1	1	17	17.0		17	0	T.	.Boyd					1	1	7	7.0		7	0
A.Janovich			1	1	13	13.0		13	0													
C.Latimer			1	1	10	10.0		10	0													
C.Anderson			4	1	4	4.0		4	0													
J.Norwood			2	0	0	0.0		0	0													
J.Phillips			2	0	0	0.0		0	0													
Total			24	13	144	11.1		41	2	To	otal					7	5	63	12.	5	22	0
Denver Bror	ncos				Regu	lar De	fensi	ve P	lays					Spe	cial 7	Геатs			Λ	lisc		
Deliver broi		TK	L AS	T COM	ИB S	SK /'	/DS	TFL	Q	IN	PD	FF	FR	TKL	AST	FF	FR	BL T	KL A	ST	FF	FR
Deliver Broi		IN	_ /10			^	0	C	0 0	0	0	0	0	0		0 0	^	0	0	0	0	0
B.Marshall		IN	2	3	5	0	U		, ,	•	0	U	•			0 0	0	٠ ا	O	-	•	•
		IK	2	3	5 3	0	0	C		0	0	0	0	0		0 0		0	0	0	0	0
B.Marshall		IK	2						0 0									ł				
B.Marshall D.Wolfe		IK	2 3 2	0	3	0	0	C	0 0	0	0	0	0	0		0 0	0 0	0	0	0	0	0

Denver Broncos vs Cincinnati Bengals 9/25/2016 at Paul Brown Stadium

First Half Summary

Cincinnati Bengals			R	egular	Defens	ive Pla	ays					S	Special [*]	Team	าร			Misc		
	TKL	AST	COMB	SK	/ YDS	TFL (QH	IN	PD	FF	FR	TKL	AST	FF	FR	BL	TKL	AST	FF	FR
V.Rey	5	1	6	0	0	0	0	0	0	0	0	0	0	0	0	0	0	0	0	0
A.Jones	3	0	3	0	0	0	0	0	0	0	0	0	0	0	0	0	0	0	0	0
D.Peko	2	1	3	0	0	1	0	0	0	0	0	0	0	0	0	0	0	0	0	0
G. Iloka	2	0	2	0	0	0	0	0	0	0	0	0	0	0	0	0	0	0	0	0
Total	12	2	14	0	0	1	0	0	0	0	0	0	0	0	0	0	0	0	0	0

Play By Play First Quarter 9/25/2016

CIN wins the coin toss and elects to defer. DEN elects to Receive, and CIN elects to defend the south goal.

M.Nugent kicks 70 yards from CIN 35 to DEN -5. C.Latimer to DEN 14 for 19 yards (M.Hunt; N.Vigil).

Denver Broncos at 15:00, (1st play from scrimmage 14:56)

1-10-DEN 14	(14:56) T.Siemian pass incomplete short left to E.Sanders.
2-10-DEN 14	(14:52) T.Siemian pass short left to E.Sanders to DEN 23 for 9 yards (G.Iloka).
3-1-DEN 23	(14:09) (Shotgun) T.Siemian pass incomplete short right to J.Norwood (C.Dunlap). {tipped at the line scrimmage}
4-1-DEN 23	(14:05) R.Dixon punts 51 yards to CIN 26, Center-C.Kreiter, out of bounds.

Cincinnati Bengals at 13:57

ار	incinnati bengais a	cinnati bengais at 15:57								
	1-10-CIN 26	(13:57) J.Hill right guard to CIN 30 for 4 yards (B.Marshall).								
	2-6-CIN 30	(13:22) A.Dalton pass short right to A.Green pushed ob at CIN 39 for 9 yards (A.Talib).	P1							
	<u>1-10-CIN 39</u>	(12:44) J.Hill left guard to CIN 47 for 8 yards (C.Harris Jr., B.Marshall).								
	2-2-CIN 47	(12:05) J.Hill left tackle to DEN 3 for 50 yards (D.Stewart).	R2							
		Timeout #1 by CIN at 11:10.								
	<u>1-3-DEN 3</u>	(11:10) J.Hill right guard for 3 yards, TOUCHDOWN.	R3							
		M.Nugent extra point is GOOD, Center-C.Harris, Holder-K.Huber.								

DEN 0 CIN 7, 5 plays, 74 yards, 2:50 drive, 3:53 elapsed

M.Nugent kicks 65 yards from CIN 35 to end zone, Touchback.

Denver Broncos at 11:07

1-10-DEN 25	(11:07) C.Anderson left tackle to DEN 25 for no gain (G.Atkins; D.Peko).	
2-10-DEN 25	(10:36) C.Anderson right tackle to DEN 32 for 7 yards (S.Williams; C.Dunlap).	
3-3-DEN 32	(10:00) T.Siemian scrambles up the middle to DEN 37 for 5 yards (V.Rey).	R1
1-10-DEN 37	(9:17) T.Siemian pass incomplete short left to E.Sanders [M.Johnson].	
	PENALTY on CIN-A.Jones, Defensive Holding, 5 yards, enforced at DEN 37 - No Play.	X2
1-10-DEN 42	(9:10) J.Norwood left tackle to DEN 42 for no gain (V.Rey).	
2-10-DEN 42	(8:29) (Shotgun) T.Siemian pass deep middle to E.Sanders to CIN 39 for 19 yards (A.Jones).	Р3
1-10-CIN 39	(7:54) T.Siemian pass incomplete short middle to E.Sanders (R.Maualuga).	
2-10-CIN 39	(7:48) C.Anderson right tackle to CIN 40 for -1 yards (D.Peko).	
3-11-CIN 40	(7:09) (Shotgun) PENALTY on CIN-K.Dansby, Unnecessary Roughness, 15 yards, enforced at CIN 40 - No Play.	X4
<u>1-10-CIN 25</u>	Penalty on DEN-J.Norwood, False Start, superseded. (7:07) T.Siemian pass short left to E.Sanders to CIN 15 for 10 yards (D.Smith; J.Shaw).	P5
1-10-CIN 15	(6:32) T.Siemian pass incomplete short right. {thrown away}	
	PENALTY on DEN-J.Heuerman, Illegal Shift, 5 yards, enforced at CIN 15 - No Play.	
1-15-CIN 20	(6:23) (Shotgun) T.Siemian pass short left to D.Thomas to CIN 14 for 6 yards (A.Jones).	
2-9-CIN 14	(5:42) (Shotgun) T.Siemian pass short left to D.Thomas to CIN 9 for 5 yards (K.Dansby).	
3-4-CIN 9	(5:03) (Shotgun) T.Siemian pass incomplete short middle to D.Thomas.	
	PENALTY on CIN-D.Kirkpatrick, Illegal Contact, 4 yards, enforced at CIN 9 - No Play.	X6
<u>1-5-CIN 5</u>	(4:58) T.Siemian pass incomplete short right to E.Sanders.	
2-5-CIN 5	(4:54) (Shotgun) C.Anderson right tackle to CIN 2 for 3 yards (S.Williams).	
3-2-CIN 2	(4:14) (Shotgun) T.Siemian pass incomplete short left to J.Norwood.	
4-2-CIN 2	(4:08) B.McManus 20 yard field goal is GOOD, Center-C.Kreiter, Holder-R.Dixon.	

DEN 3 CIN 7, 14 plays, 73 yards, 3 penalties, 7:02 drive, 10:55 elapsed

B.McManus kicks 59 yards from DEN 35 to CIN 6. R.Burkhead pushed ob at CIN 27 for 21 yards (K.Bibbs).

PENALTY on DEN-K.Bibbs, Unnecessary Roughness, 15 yards, enforced at CIN 27.

Cincinnati Bengals at 4:05, (1st play from scrimmage 4:00)

1-10-CIN 42	(4:00) (Shotgun) J.Hill left tackle to CIN 45 for 3 yards (D.Wolfe).	
2-7-CIN 45	(3:26) J.Hill right tackle to DEN 49 for 6 yards (D.Wolfe).	
3-1-DEN 49	(2:51) A.Dalton up the middle to DEN 48 for 1 yard (T.Davis).	R4
<u>1-10-DEN 48</u>	(2:07) J.Hill right tackle to DEN 48 for no gain (B.Winn). DEN-T.Ward was injured during the play.	
2-10-DEN 48	(1:38) (Shotgun) A.Dalton pass incomplete short right to A.Green (A.Talib).	
3-10-DEN 48	(1:33) (Shotgun) A.Dalton pass short left to T.Boyd to DEN 41 for 7 yards (S.Keo).	
4-3-DEN 41	(:56) K.Huber punts 32 yards to DEN 9, Center-C.Harris, fair catch by S.Keo.	

Denver Broncos vs Cincinnati Bengals at Paul Brown Stadium

Denver Broncos at 0:49

1-10-DEN 9	(:49) T.Siemian pass incomplete short middle to C.Anderson [C.Dunlap].
2-10-DEN 9	(:44) C.Anderson right tackle to DEN 9 for no gain (R.Maualuga; W.Clarke).
	Penalty on DEN-R.Okung, Tripping, declined. {Penalty announced as leg whip}
3-10-DEN 9	(:18) (Shotgun) T.Siemian pass incomplete to J.Phillips.
4-10-DEN 9	(:12) R.Dixon punts 45 yards to CIN 46, Center-C.Kreiter. A.Jones to CIN 49 for 3 yards (Z.Anderson). FUMBLES (Z.Anderson), RECOVERED by DEN-S.Keo at CIN 46. S.Keo to CIN 46 for no gain (J.Wright). The Replay Official reviewed the fumble ruling, and the play was Upheld. The ruling on the field stands.

END OF QUARTER		Time	F	irst D	owns		Efficiencies			
	Score	Poss	R	P	X	T	3 Down	4 Down		
Denver Broncos	3	8:54	1	2	3	6	1/4	0/0		
Cincinnati Bengals	7	6:06	3	1	0	4	1/2	0/0		

Play By Play Second Quarter 9/25/2016

Denver Broncos continued.

Denver Broncos at 15:00

1-10-CIN 46	(15:00) C.Anderson left tackle to CIN 45 for 1 yard (V.Rey; P.Sims).	
2-9-CIN 45	(14:29) T.Siemian pass short left to C.Anderson to CIN 41 for 4 yards (V.Rey). CIN-V.Rey was injured during the play.	
3-5-CIN 41	(14:04) T.Siemian pass deep left to E.Sanders for 41 yards, TOUCHDOWN.	P7

B.McManus extra point is GOOD, Center-C.Kreiter, Holder-R.Dixon.

DEN 10 CIN 7, 3 plays, 46 yards, 1:03 drive, 1:03 elapsed

B.McManus kicks 63 yards from DEN 35 to CIN 2. R.Burkhead to CIN 21 for 19 yards (K.Bibbs).

Cincinnati Bengals at 13:57, (1st play from scrimmage 13:51)

1-10-CIN 21	(13:51) B.LaFell left end to CIN 19 for -2 yards (J.Crick). {end around}
2-12-CIN 19	(13:07) A.Dalton scrambles to CIN 30 for 11 yards (C.Harris Jr.).
3-1-CIN 30	(12:22) J.Hill right guard to CIN 32 for 2 yards (D.Wolfe).
1-10-CIN 32	(11:44) G.Bernard left end to CIN 36 for 4 yards (B.Marshall).
2-6-CIN 36	(11:03) G.Bernard right guard to CIN 40 for 4 yards (T.Davis).
3-2-CIN 40	(10:20) (Shotgun) G.Bernard right guard to CIN 41 for 1 yard (J.Crick; B.Marshall).
4-1-CIN 41	(9:40) K.Huber punts 45 yards to DEN 14, Center-C.Harris, downed by CIN-M.Flowers.

Denver Broncos at 9:29

1-10-DEN 14	(9:29) C.Anderson left tackle to DEN 16 for 2 yards (D.Peko).
2-8-DEN 16	(8:51) T.Siemian pass incomplete short middle to C.Anderson (K.Dansby).
3-8-DEN 16	(8:48) (Shotgun) T.Siemian pass incomplete short middle to C.Anderson.
4-8-DEN 16	(8:43) R.Dixon punts 46 yards to CIN 38, Center-C.Kreiter, downed by DEN-C.Nelson.

Cincinnati Bengals at 8:33

1-10-CIN 38	(8:33) A.Dalton pass incomplete short right. {thrown away}	
2-10-CIN 38	(8:26) J.Hill left guard to CIN 42 for 4 yards (V.Miller; B.Marshall).	
3-6-CIN 42	(7:42) (Shotgun) A.Dalton pass incomplete short left to B.LaFell.	
	PENALTY on DEN-B.Roby, Defensive Pass Interference, 6 yards, enforced at CIN 42 - No Play.	X6
<u>1-10-CIN 48</u>	(7:37) A.Dalton pass short right to A.Green to DEN 38 for 14 yards (T.Ward).	P7
<u>1-10-DEN 38</u>	(6:59) (Shotgun) A.Dalton pass incomplete short right to C.Uzomah.	
2-10-DEN 38	(6:55) J.Hill left tackle to DEN 37 for 1 yard (S.Ray; A.Gotsis).	
3-9-DEN 37	(6:19) (Shotgun) A.Dalton pass deep middle to C.Uzomah to DEN 15 for 22 yards (D.Stewart).	P8
<u>1-10-DEN 15</u>	(5:36) A.Dalton pass short right to A.Green pushed ob at DEN 4 for 11 yards (S.Barrett).	P9
<u>1-4-DEN 4</u>	(5:02) J.Hill left guard for 4 yards, TOUCHDOWN.	R10
	M.Nugent extra point is GOOD, Center-C.Harris, Holder-K.Huber.	

DEN 10 CIN 14, 8 plays, 62 yards, 1 penalty, 3:36 drive, 10:03 elapsed

M.Nugent kicks 66 yards from CIN 35 to DEN -1. C.Latimer to DEN 45 for 46 yards (J.Wright; M.Nugent).

Denver Broncos at 4:57, (1st play from scrimmage 4:49)

	1-10-DEN 45	(4:49) T.Siemian pass incomplete deep right to D.Thomas.	
		PENALTY on DEN-T.Sambrailo, Offensive Holding, 10 yards, enforced at DEN 45 - No Play.	
	1-20-DEN 35	(4:43) T.Siemian pass short right to D.Booker to CIN 48 for 17 yards (G.Iloka).	
2	2-3-CIN 48	(4:03) D.Booker right tackle to CIN 47 for 1 yard (R.Maualuga).	
	3-2-CIN 47	(3:19) (Shotgun) T.Siemian sacked at DEN 47 for -6 yards (P.Sims).	
		PENALTY on CIN-G.Iloka, Defensive Holding, 5 yards, enforced at CIN 47 - No Play.	X8
	1-10-CIN 42	(3:00) T.Siemian pass short left to A.Janovich pushed ob at CIN 29 for 13 yards (A.Jones) [M.Johnson]. CIN-A.Jones was injured during the play.	P9
	1-10-CIN 29	(2:30) T.Siemian pass incomplete short left to J.Phillips (S.Williams).	
		Penalty on DEN-J.Phillips, Ineligible Downfield Pass, declined.	
		Timeout #1 by DEN at 02:24.	
2	2-10-CIN 29	(2:24) (Shotgun) T.Siemian pass short right to E.Sanders to CIN 28 for 1 yard (V.Rey) [G.Atkins].	
		Penalty on DEN-M.Garcia, Ineligible Downfield Pass, declined.	
_	3.61 . 337 .		

Two-Minute Warning

3-9-CIN 28 (2:00) (Shotgun) T.Siemian pass short middle to C.Latimer to CIN 18 for 10 yards (V.Rey).

The Replay Official reviewed the pass completion ruling, and the play was Upheld. The ruling on the field stands.

R5

Denver Broncos vs Cincinnati Bengals at Paul Brown Stadium

	ů	
1-10-CIN 18	(1:27) (Shotgun) T.Siemian pass incomplete short right to E.Sanders.	
2-10-CIN 18	(1:24) (Shotgun) C.Anderson left guard to CIN 9 for 9 yards (J.Shaw; D.Smith).	
3-1-CIN 9	(:41) (Shotgun) T.Siemian pass short right to E.Sanders to CIN 7 for 2 yards (D.Kirkpatrick).	P11
	Timeout #2 by DEN at 00:32.	
<u>1-7-CIN 7</u>	(:32) (Shotgun) T.Siemian pass short right to E.Sanders for 7 yards, TOUCHDOWN.	P12
	B.McManus extra point is Blocked (M.Hunt), Center-C.Kreiter, Holder-R.Dixon.	

DEN 16 CIN 14, 10 plays, 55 yards, 1 penalty, 4:29 drive, 14:32 elapsed

B.McManus kicks 65 yards from DEN 35 to end zone, Touchback.

Cincinnati Bengals at 0:28

1-10-CIN 25 $\,$ (:28) A.Dalton kneels to CIN 24 for -1 yards.

END OF QUARTER		Time			owns		Efficiencies		
	Score	Poss	R	P	X	T	3 Down	4 Down	
Denver Broncos	16	6:28	0	5	1	6	3/4	0/0	
Cincinnati Bengals	14	8:32	2	3	1	6	2/3	0/0	

Play By Play Third Quarter 9/25/2016

CIN elects to Receive, and DEN elects to defend the North goal.

B.McManus kicks 65 yards from DEN 35 to end zone, Touchback.

_	D	2.40	
	4-10-CIN 36	(13:00) K.Huber punts 50 yards to DEN 14, Center-C.Harris. J.Norwood to DEN 25 for 11 yards (J.Shaw; J.Wright).	
		Penalty on CIN-C.Ogbuehi, Offensive Holding, declined.	
	3-10-CIN 36	(13:07) (Shotgun) A.Dalton pass incomplete short right. {thrown away}	
	2-10-CIN 36	(13:13) (Shotgun) A.Dalton pass incomplete deep right to A.Green.	
	1-10-CIN 36	(13:52) J.Hill left end to CIN 36 for no gain (T.Davis).	
	2-6-CIN 29	(14:26) A.Dalton pass short right to A.Green to CIN 36 for 7 yards (A.Talib).	P11
	1-10-CIN 25	(15:00) J.Hill left guard to CIN 29 for 4 yards (S.Ray; D.Stewart).	

Denver Broncos at 12:48

1-10-DEN 25 (12:48) T.Siemian pass short left to D.Thomas to DEN 34 for 9 yards (A.Jones) [G.Atkins]. FUMBLES (A.Jones), RECOVERED by CIN-

K.Dansby at DEN 37. K.Dansby to DEN 37 for no gain (D.Thomas). *Penalty on DEN-D.Thomas, Offensive Pass Interference, declined.*

The Replay Official reviewed the pass completion ruling, and the play was Upheld. The ruling on the field stands.

Cincinnati Bengals at 12:43

1-10-DEN 37	(12:43) A.Dalton sacked at DEN 45 for -8 yards (S.Ray).
2-18-DEN 45	(12:03) (Shotgun) A.Dalton sacked at DEN 49 for -4 yards (S.Ray).
3-22-DEN 49	(11:23) (Shotgun) A.Dalton pass short middle to A.Green pushed ob at DEN 41 for 8 yards (B.Roby).
	PENALTY on CIN-B.LaFell, Illegal Block Above the Waist, 10 yards, enforced at DEN 45. [A.Green is credited with four yard reception due to the penalty]
3-28-CIN 45	(10:59) (Shotgun) A.Dalton pass short left to T.Boyd to CIN 47 for 2 yards (D.Wolfe).
4-26-CIN 47	(10:20) K.Huber punts 53 yards to end zone, Center-C.Harris, Touchback.

Denver Broncos at 10:12

1-10-DEN 20	(10:12) C.Anderson right guard to DEN 20 for no gain (R.Maualuga).
2-10-DEN 20	(9:36) T.Siemian sacked at DEN 14 for -6 yards (C.Dunlap).
3-16-DEN 14	(8:55) (Shotgun) C.Anderson left tackle to DEN 27 for 13 yards (V.Rey; A.Jones).
4-3-DEN 27	(8:22) R.Dixon punts 53 yards to CIN 20, Center-C.Kreiter. A.Erickson to CIN 24 for 4 yards (S.Barrett; D.Watson).

Cincinnati Bengals at 8:10

2-8-DEN 13

1-10-CIN 24	(8:10) J.Hill right tackle to CIN 25 for 1 yard (T.Davis).	
2-9-CIN 25	(7:25) (Shotgun) A.Dalton scrambles up the middle to CIN 35 for 10 yards (A.Talib).	R12
<u>1-10-CIN 35</u>	(6:55) (Shotgun) A.Dalton pass short left to A.Green pushed ob at CIN 38 for 3 yards (C.Harris Jr.).	
2-7-CIN 38	(6:20) G.Bernard left tackle to CIN 47 for 9 yards (D.Stewart).	
	PENALTY on CIN-K.Zeitler, Offensive Holding, 10 yards, enforced at CIN 38 - No Play.	
2-17-CIN 28	(5:49) (Shotgun) A.Dalton scrambles up the middle to CIN 43 for 15 yards (T.Ward).	
3-2-CIN 43	(5:03) (Shotgun) A.Dalton pass short right to G.Bernard to CIN 49 for 6 yards (C.Nelson).	P13
	Penalty on DEN-C.Nelson, Defensive Holding, declined.	
<u>1-10-CIN 49</u>	(4:40) (Shotgun) A.Dalton pass short left to J.Wright ran ob at DEN 41 for 10 yards.	P14
<u>1-10-DEN 41</u>	(4:01) J.Hill left guard to DEN 37 for 4 yards (D.Watson).	
2-6-DEN 37	(3:26) J.Hill left guard to DEN 35 for 2 yards (T.Davis).	
3-4-DEN 35	(2:44) (Shotgun) A.Dalton pass short left to G.Bernard pushed ob at DEN 25 for 10 yards (D.Stewart).	P15
<u>1-10-DEN 25</u>	(2:11) A.Dalton pass short right to A.Green to DEN 16 for 9 yards (A.Talib).	
2-1-DEN 16	(1:35) J.Hill left tackle to DEN 15 for 1 yard (B.Marshall; A.Gotsis).	R16
1-10-DEN 15	(:53) G.Bernard right tackle to DEN 13 for 2 yards (D.Kilgo).	

END OF QUARTER		Time			owns		Efficiencies		
	Score	Poss	R	P	X	T	3 Down	4 Down	
Denver Broncos	16	2:07	0	0	0	0	0/1	0/0	
Cincinnati Bengals	14	12:53	2	4	0	6	2/4	0/0	

(:16) G.Bernard right guard to DEN 16 for -3 yards (B.Marshall; S.Ray).

Play By Play Fourth Quarter 9/25/2016

X13

R14

R15

P16

P17

P18

P19

P20

P21

Cincinnati Bengals continued.

3-11-DEN 16 (15:00) (Shotgun) A.Dalton pass incomplete short right to B.LaFell (C.Harris Jr.).

4-11-DEN 16 (14:56) M.Nugent 34 yard field goal is GOOD, Center-C.Harris, Holder-K.Huber.

DEN 16 CIN 17, 15 plays, 60 yards, 8:18 drive, 0:08 elapsed

M.Nugent kicks 65 yards from CIN 35 to DEN 0. C.Latimer to DEN 18 for 18 yards (C.Fejedelem).

Denver Broncos at 14:52, (1st play from scrimmage 14:48)

1-10-DEN 18	(14:48) T.Siemian scrambles up the middle to DEN 19 for 1 yard (D.Peko).	
-------------	--	--

2-9-DEN 19 (14:17) T.Siemian pass short middle to J.Norwood to DEN 24 for 5 yards (M.Johnson).

PENALTY on CIN-M.Johnson, Defensive Holding, 5 yards, enforced at DEN 19 - No Play.

1-10-DEN 24 (13:55) T.Siemian pass short right to D.Thomas to DEN 33 for 9 yards (D.Kirkpatrick).

2-1-DEN 33 (13:24) D.Booker left guard to DEN 35 for 2 yards (R.Maualuga; M.Hunt).

1-10-DEN 35 (12:44) (Shotgun) T.Siemian pass short left to J.Phillips to DEN 43 for 8 yards (A.Jones).

2-2-DEN 43 (12:12) D.Booker right end to DEN 46 for 3 yards (C.Dunlap; S.Williams).

1-10-DEN 46 (11:34) T.Siemian sacked at DEN 43 for -3 yards (W.Clarke).

2-13-DEN 43 (10:48) (Shotgun) T.Siemian pass short left to E.Sanders to CIN 46 for 11 yards (D.Dennard).

3-2-CIN 46 (10:13) PENALTY on DEN-D.Thomas, False Start, 5 yards, enforced at CIN 46 - No Play.

3-7-DEN 49 (9:55) (Shotgun) T.Siemian pass short left to D.Thomas to CIN 35 for 16 yards (S.Williams).

1-10-CIN 35 (9:18) T.Siemian pass short left to B.Fowler to CIN 22 for 13 yards (A.Jones; S.Williams).

1-10-CIN 22 (8:47) D.Booker left guard to CIN 20 for 2 yards (P.Sims).

2-8-CIN 20 (8:10) T.Siemian pass short right to E.Sanders pushed ob at CIN 3 for 17 yards (J.Shaw). CIN-J.Shaw was injured during the play.

1-3-CIN 3 (7:42) A.Janovich right guard to CIN 1 for 2 yards (G.Iloka).

2-1-CIN 1 (7:01) T.Siemian pass short middle to J.Phillips for 1 yard, TOUCHDOWN.

(Pass formation) TWO-POINT CONVERSION ATTEMPT. T.Siemian rushes right end. ATTEMPT FAILS. DEFENSIVE TWO-POINT

ATTEMPT. G.Iloka recovered a fumble. ATTEMPT FAILS. {Fumble forced by CIN#36 S.Williams}

DEN 22 CIN 17, 13 plays, 82 yards, 1 penalty, 7:56 drive, 8:04 elapsed

B.McManus kicks 65 yards from DEN 35 to end zone, Touchback.

B.McManus Ricks 03 yards from DEN 33 to e

1-10-CIN 25	(6.56) A Dalton pass short right to B LaFell to CIN 32 for 7 yards (A Talib)
I = I U=U .IIN /.)	(0: 30) A Dalion bass short right to b Larell to C.In. 32 for 7 varus (A. Falid).

2-3-CIN 32 (6:20) A.Dalton pass incomplete short right. {thrown away}

3-3-CIN 32 (6:13) (Shotgun) A.Dalton pass incomplete short left to A.Green.

4-3-CIN 32 (6:09) K.Huber punts 51 yards to DEN 17, Center-C.Harris, fair catch by J.Norwood.

Denver Broncos at 6:02

Cincinnati Bengals at 6:56

1-10-DEN 17 (6:02) T	Siemian pass deep left to LE	Jauarman to DEN 46 for	20 yarde (G Hoka)

1-10-DEN 46 (5:16) C.Anderson right end to DEN 45 for -1 yards (G.Atkins).

2-11-DEN 45 (4:36) T.Siemian pass incomplete short left to D.Thomas (A.Jones).

3-11-DEN 45 (4:32) (Shotgun) T.Siemian pass deep left to D.Thomas for 55 yards, TOUCHDOWN.

B.McManus extra point is GOOD, Center-C.Kreiter, Holder-R.Dixon.

DEN 29 CIN 17, 4 plays, 83 yards, 1:39 drive, 10:37 elapsed

B.McManus kicks 65 yards from DEN 35 to end zone, Touchback.

Cincinnati Bengals at 4:23

1-10-CIN 25 (4:23) (Shotgun) A.Dalton pass deep middle intended for C.Uzomah INTERCEPTED by W.Parks (T.Ward) at CIN 41. W.Parks to CIN 40 for 1 yard (C.Uzomah).

Denver Broncos at 4:17

1-10-CIN 40 (4:17) C.Anderson left guard to CIN 38 for 2 yards (D.Peko).

Timeout #1 by CIN at 04:12.

2-8-CIN 38 (4:12) C.Anderson right end to CIN 37 for 1 yard (M.Hunt).

Timeout #2 by CIN at 04:07.

3-7-CIN 37 (4:07) (Shotgun) C.Anderson right tackle to CIN 36 for 1 yard (M.Hunt).

Timeout #3 by CIN at 04:03.

4-6-CIN 36 (4:03) R.Dixon punts 36 yards to end zone, Center-C.Kreiter, Touchback.

Cincinnati Bengals at 3:55

1-10-CIN 20 (3:55) (Shotgun) A.Dalton pass short middle to G.Bernard to CIN 25 for 5 yards (D.Stewart).

Denver Broncos vs Cincinnati Bengals at Paul Brown Stadium

2-5-CIN 25	(3:33) (Shotgun) A.Dalton pass short left to G.Bernard pushed ob at CIN 24 for -1 yards (B.Marshall).	
	PENALTY on CIN-R.Bodine, Offensive Holding, 10 yards, enforced at CIN 25 - No Play.	
2-15-CIN 15	(3:25) (Shotgun) A.Dalton pass deep right to A.Green to CIN 35 for 20 yards (W.Parks).	P17
1-10-CIN 35	(3:02) (Shotgun) A.Dalton pass short left to C.Uzomah to CIN 44 for 9 yards (D.Stewart; C.Harris Jr.).	
2-1-CIN 44	(2:42) (Shotgun) A.Dalton pass short middle to T.Boyd to DEN 47 for 9 yards (W.Parks).	P18
1-10-DEN 47	(2:19) (Shotgun) PENALTY on CIN-A.Green, False Start, 5 yards, enforced at DEN 47 - No Play.	
1-15-CIN 48	(2:19) A.Dalton pass deep middle to B.LaFell to DEN 25 for 27 yards (B.Roby).	P19
Two-Minute Warnin	g	
1-10-DEN 25	(2:00) (Shotgun) A.Dalton scrambles right tackle to DEN 21 for 4 yards (B.Marshall).	
2-6-DEN 21	(1:41) (Shotgun) A.Dalton pass short middle to G.Bernard ran ob at DEN 11 for 10 yards (B.Marshall).	P20
1-10-DEN 11	(1:34) (Shotgun) A.Dalton sacked at DEN 11 for 0 yards (S.Ray).	
2-10-DEN 11	(1:14) (Shotgun) A.Dalton sacked at DEN 16 for -5 yards (V.Miller).	
3-15-DEN 16	(:47) (Shotgun) A.Dalton pass short middle to G.Bernard to DEN 11 for 5 yards (C.Harris Jr.). DEN-B.Marshall was injured during the play.	
	Timeout #1 by DEN at 00:33. {charged due to injury inside final 2:00}	
4-10-DEN 11	(:33) (Shotgun) A.Dalton pass incomplete short left to T.Boyd.	

Denver Broncos at 0:28

1-10-DEN 12 (:28) {yard line changed with change of possession} T.Siemian kneels to DEN 11 for -1 yards.

END OF QUARTER		Time	F	irst D	owns		Efficiencies			
	Score	Poss	R	P	X	T	3 Down	4 Down		
Denver Broncos	29	10:25	2	6	1	9	2/3	0/0		
Cincinnati Bengals	17	4:35	0	4	0	4	0/3	0/1		

Miscellaneous Statistics Report

Denver Broncos vs Cincinnati Bengals 9/25/2016 at Paul Brown Stadium

Ten Longest	Dlave for	Donvor	Dropcoc
Tell Longest	Plays IUI	Denver	DIUILUS

Yards	Qtr	Play Start	Play Description
55	4	3-11-DEN 45	(4:32) (Shotgun) T.Siemian pass deep left to D.Thomas for 55 yards, TOUCHDOWN.
41	2	3-5-CIN 41	(14:04) T.Siemian pass deep left to E.Sanders for 41 yards, TOUCHDOWN.
29	4	1-10-DEN 17	(6:02) T.Siemian pass deep left to J.Heuerman to DEN 46 for 29 yards (G.Iloka).
19	1	2-10-DEN 42	(8:29) (Shotgun) T.Siemian pass deep middle to E.Sanders to CIN 39 for 19 yards (A.Jones).
17	2	1-20-DEN 35	(4:43) T.Siemian pass short right to D.Booker to CIN 48 for 17 yards (G.Iloka).
17	4	2-8-CIN 20	(8:10) T.Siemian pass short right to E.Sanders pushed ob at CIN 3 for 17 yards (J.Shaw). CIN-J.Shaw was injured during the
			play.
16	4	3-7-DEN 49	(9:55) (Shotgun) T.Siemian pass short left to D.Thomas to CIN 35 for 16 yards (S.Williams).
13	2	1-10-CIN 42	(3:00) T.Siemian pass short left to A.Janovich pushed ob at CIN 29 for 13 yards (A.Jones) [M.Johnson]. CIN-A.Jones was injured during the play.
13	3	3-16-DEN 14	(8:55) (Shotgun) C.Anderson left tackle to DEN 27 for 13 yards (V.Rey; A.Jones).
13	4	1-10-CIN 35	(9:18) T.Siemian pass short left to B.Fowler to CIN 22 for 13 yards (A.Jones; S.Williams).

Ten Longest Plays for Cincinnati Bengals

Yards	Qtr	Play Start	Play Description
50	1	2-2-CIN 47	(12:05) J.Hill left tackle to DEN 3 for 50 yards (D.Stewart).
27	4	1-15-CIN 48	(2:19) A.Dalton pass deep middle to B.LaFell to DEN 25 for 27 yards (B.Roby).
22	2	3-9-DEN 37	(6:19) (Shotgun) A.Dalton pass deep middle to C.Uzomah to DEN 15 for 22 yards (D.Stewart).
20	4	2-15-CIN 15	(3:25) (Shotgun) A.Dalton pass deep right to A.Green to CIN 35 for 20 yards (W.Parks).
15	3	2-17-CIN 28	(5:49) (Shotgun) A.Dalton scrambles up the middle to CIN 43 for 15 yards (T.Ward).
14	2	1-10-CIN 48	(7:37) A.Dalton pass short right to A.Green to DEN 38 for 14 yards (T.Ward).
11	2	2-12-CIN 19	(13:07) A.Dalton scrambles to CIN 30 for 11 yards (C.Harris Jr.).
11	2	1-10-DEN 15	(5:36) A.Dalton pass short right to A.Green pushed ob at DEN 4 for 11 yards (S.Barrett).
10	3	2-9-CIN 25	(7:25) (Shotgun) A.Dalton scrambles up the middle to CIN 35 for 10 yards (A.Talib).
10	3	1-10-CIN 49	(4:40) (Shotgun) A.Dalton pass short left to J.Wright ran ob at DEN 41 for 10 yards.

Touchdown Scoring Information					0	ffense	Def	ense	Special	Teams					
VISITOR	Denver Broncos					4		0		0					
HOME	Cincinnati Bengals					2		0		0					
Player Scoring	Information														
Club Player		TD	Rush	Rec K	OT C	Punt Ir	nt TD	Fum	Misc	FG	ΧP	2Pt	2Pt	Sfty	Points
			TD	TD		TD		TD	TD			Rush	Rec		
DEN E.Sanders	S	0	0	2	0	0	0	0	0	0	0	0	0	0	12
DEN J.Phillips		0	0	1	0	0	0	0	0	0	0	0	0	0	6
DEN D.Thomas	s	0	0	1	0	0	0	0	0	0	0	0	0	0	6
DEN B.McManu	us	0	0	0	0	0	0	0	0	1	2	0	0	0	5
CIN J.Hill		0	2	0	0	0	0	0	0	0	0	0	0	0	12
CIN M.Nugent	t	0	0	0	0	0	0	0	0	1	2	0	0	0	5

Possession Detail	First H	alf	Second I	Half	Gam	
	Visitor	Home	Visitor	Home	Visitor	Home
Largest Lead	3	7	12	1	12	7
Drives Leading	1	1	5	0	6	1
Time of Possession Leading	0:56	3:16	4:36	0:00	5:32	3:16
Largest Deficit	-7	-3	-1	-12	-7	-12
Drives Trailing	4	3	1	6	5	9
Time of Possession Trailing	13:23	8:32	7:56	17:28	21:19	26:00
Times Score Tied Up		0		0		0
Lead Changes		4		2		6

Playtime Percentage

Percent of playtime per player on offense, defense and special teams

	D€	<i>Perc</i> enver Bronce		me per pia	yer on	offense, defense and			ati Beng	ıals			
		Offense	Defense	Special	Teams				ense		ense	Special	Teams
T Sambrailo	Т	67 100%		4	15%	A Whitworth	Т	67	100%			3	11%
M Garcia	G	67 100%		4		C Boling	G		100%			3	11%
M Paradis	С	67 100%		4		K Zeitler	G		100%			3	11%
M Schofield	Т	67 100%		4		A Dalton	QB		100%				
T Siemian	QB	67 100%				R Bodine	C		100%				
D Thomas	WR	57 85%				C Ogbuehi	T		100%				
E Sanders	WR	57 85%				A Green	WR	64					
R Okung	Т	54 81%		4	15%	B LaFell	WR	60					
C Anderson	RB	48 72%				T Kroft	TE	43				3	11%
J Norwood	WR	41 61%		4	15%	C Uzomah	TE	39				6	22%
A Janovich	FB	27 40%		18		G Bernard	RB	35	52%			Ü	2270
J Phillips	TE	27 40%		4	15%	J Hill	RB	32					
C Latimer	WR	24 36%		15		T Boyd	WR	24					
J Heuerman	TE	19 28%				R Hewitt	TE	21				14	52%
D Booker	RB	16 24%				J Fisher	T	11	16%			6	22%
D Weems	Т	14 21%		4	15%	J Wright	v WR	6	9%			20	74%
B Fowler	WR	11 16%		13	48%	V Rey	LB	0	9 70	65	97%	3	11%
J Taylor	WR	7 10%		7	26%	A Jones	СВ						
D Stewart	FS		67 100%	5	19%		СВ			65	97%	3	11%
C Harris	СВ		66 99%			D Kirkpatrick				63	94%		450/
T Ward	SS		64 96%			G Iloka	FS			62	93%	4	15%
A Talib	СВ		61 91%	3	11%	S Williams	SS			52	78%	1	4%
B Marshall	LB		59 88%	5	19%	K Dansby	LB			50	75%	4	15%
J Crick	DE		55 82%	9	33%	M Johnson	DE			50	75%	3	11%
V Miller	LB		53 79%			C Dunlap	DE			46	69%	4	15%
D Wolfe	DE		49 73%	2	7%	G Atkins	DT 			43	64%		
S Ray	LB		49 73%			M Hunt	DE			42	63%	16	59%
T Davis	LB		46 69%	6	22%	R Maualuga	LB			42	63%	3	11%
S Williams	NT		40 60%	5	19%	D Peko	NT			39	58%	7	26%
B Roby	СВ		30 45%	2	7%	P Sims	NT			30	45%		
W Parks	SS		25 37%	13	48%	D Dennard	СВ			26	39%	3	11%
S Barrett	LB		24 36%	10	37%	J Shaw	СВ			20	30%	15	56%
B Winn	DE		16 24%	2	7%	W Clarke	DE			19	28%	5	19%
D Kilgo	NT		9 13%			D Smith	FS			15	22%	24	89%
D Watson	LB		8 12%	23	85%	N Vigil	LB			5	7%	20	74%
A Gotsis	DE		8 12%	1	4%	C Lewis-Harris	СВ			3	4%	13	48%
C Nelson	LB		5 7%	18	67%	T Roach	LB					21	78%
K Webster	СВ		1 1%	23	85%	R Burkhead	RB					20	74%
S Keo	SS		1 1%	22	81%	M Flowers	LB					20	74%
Z Anderson	LB		1 1%	17	63%	C Fejedelem	SS					19	70%
K Bibbs	RB			18	67%	C Harris	LS					8	30%
B McManus	K			10	37%	K Huber	Р					8	30%
C Kreiter	LS			9	33%	M Nugent	K					7	26%
R Dixon	Р			9	33%	E Winston	G					3	11%
						T Johnson	С					3	11%
						A Erickson	WR					2	7%