

EAGLES GAME NOTES

SUNDAY, OCT. 30, 2016 AT&T STADIUM

PHILADELPHIA EAGLES GAME NOTES



EAGLES AT COWBOYS Sunday, Oct. 30, 2016 • 8:30 p.m.

AT&T Stadium



• The Philadelphia Eagles (4-2) hit the road for the third time in the last four weeks to take on the Dallas Cowboys (5-1) at AT&T Stadium in their second divisional game of the season. Since 2013, the Eagles have won three of their previous five contests against the Cowboys, including a 33-27 victory at Dallas in their most recent match-up in Week 9 of 2015.

SERIES SNAPSHOT LAST FIVE REGULAR-SEASON GAMES

Date	Location	<u>Result</u>
11/8/15	Dallas	. W, 33-27
9/20/15	.Philadelphia	.L, 10-20
12/14/14	.Philadelphia	.L, 27-38
11/27/14	Dallas	.W, 33-10
12/29/13	Dallas	.W, 24-22

• Philadelphia has gone 5-2 at AT&T Stadium (opened in 2009), marking the best winning percentage (.714) by any Cowboys opponent at the venue (min. three games). The Eagles have won three straight *road* games vs. the Cowboys, tying the Broncos for the NFL's longest active winning streak *at* Dallas.

EAGLES vs. COWBOYS LAST FIVE GAMES AT DALLAS

<u>Date</u>	<u>Result</u>
11/8/15	W, 33-27
11/27/14	W, 33-10
12/29/13	W, 24-22
12/2/12	L, 33-38
12/24/11	W, 20-7

BIRDS ON PRIMETIME

- Philadelphia will be playing in its second primetime game of the 2016 season, after defeating Chicago on the road, 24-19, on *Monday Night Football* in Week 2. The Eagles are 61-49 (.555) all-time in regular-season primetime action.
- Since 2010, Philadelphia has won four of its last six *Sunday Night Football* contests against Dallas.

EAGLES vs. COWBOYS SUNDAY NIGHT FOOTBALL (SINCE 2010)

Date	Location	<u>Result</u>
11/8/15	Dallas	.W, 33-27
12/14/14	.Philadelphia	.L, 27-38
12/29/13	Dallas	.W, 24-22
12/2/12	.Dallas	.L, 33-38
10/30/11	Philadelphia	.W, 34-7
12/12/10	Dallas	.W, 30-27

MAKING A POINT

- The Eagles rank 9th in the NFL in points per game (26.0), trailing only Atlanta (32.7), New Orleans (29.3), Carolina (26.8) and Dallas (26.5) in the NFC. Philadelphia has scored 20+ points in each of their last seven games, tied with Indianapolis for the NFL's 2nd-longest active streak (San Diego - 10 games).
- The Eagles are outscoring opponents 86-26 (+60) in the second half of games in 2016, including 60-6 (+54) in the third quarter.

2016 SCHEDULE

PRESEA	SON			
	Aug. 11	- 1	TAMPA BAY	W, 17-9
Thurs.	Aug. 18		Pittsburgh	W, 17-0
Sat.	5	at	Indianapolis N.Y. JETS	W, 33-23
Thurs.	Sept. I		N.T. JEIS	W, 14-6
REGULA	AR SEASON			
Sun.	Sept. 11		CLEVELAND	W, 29-10
Mon.	Sept. 19	at	Chicago	W, 29-14
Sun.	Sept. 25		PITTSBURGH	W, 34-3
Sun.	Oct. 9	at	Detroit	L, 23-24
Sun.	Oct. 16	at	Washington	L, 20-27
Sun.	Oct. 23		MINNESOTA	W, 21-10
Sun.	Oct. 30	at	Dallas	8:30 p.m. (NBC)
Sun.	Nov. 6	at	N.Y. Giants	1:00 p.m. (FOX)
Sun.	Nov. 13		ATLANTA	1:00 p.m. (FOX)
Sun.	Nov. 20	at	Seattle	4:25 p.m. (CBS)
Mon.	Nov. 28		GREEN BAY	8:30 p.m. (ESPN)
Sun.	Dec. 4	at	Cincinnati	1:00 p.m. (FOX)
Sun.	Dec. 11		WASHINGTON	1:00 p.m. (FOX)
Sun.	Dec. 18	at	Baltimore	1:00 p.m. (FOX)
Thurs.	Dec. 22		N.Y. GIANTS	8:25 p.m. (NBC NFLN)
Sun.	Jan. 1		DALLAS	1:00 p.m. (FOX)

POSTSEASON

-8
4-15
2
9
5

ON THE CALL

TELEVISION: NBC will broadcast Sunday night's game to a national audience. Al Michaels will handle the play-by-play duties and former NFL WR Cris Collinsworth will provide analysis. Michele Tafoya will report from the sidelines.

EAGLES RADIO: Calling the game on **94WIP** and the **Eagles Radio Network** will be **Merrill Reese**, the NFL's longest-tenured play-by-play announcer (40th season). Joining Reese in the radio booth will be former Eagles All-Pro wide receiver **Mike Quick**, while **Howard Eskin** will report from the sidelines

<u>EAGLES SPANISH RADIO</u>: Rickie Ricardo, Macu Berral and Gus Salazar will handle the broadcast in Spanish on Mega 105.7 FM in Philadelphia and the Eagles Spanish Radio Network.

<u>NATIONAL RADIO</u>: Westwood One will broadcast Sunday's game to a national audience, with **Kevin Kugler** (play-by-play) and **James Lofton** (analysis) calling the game.

CROSSING PATHS

Cowboys safeties coach **Greg Jackson** played safety for the Eagles from 1994-95 ... Cowboys DT **Cedric Thornton** was originally signed by the Eagles as a rookie free agent in 2011 and started 45 of 61 games with the team from 2011-15 ... Cowboys QB **Mark Sanchez** started 10 of his 13 games with Philadelphia from 2014-15 ... Eagles T **Halapoulivaati Vaitai** is a native of Haltom, TX (Haltom HS) and played collegiately at TCU in Fort Worth, TX ... Eagles S **Jalen Mills** was born in Dallas and grew up in DeSoto, TX (Desoto HS) ... Eagles QB **Chase Daniel** is originally from Southlake, TX ... Eagles LB **Jordan Hicks** played at Texas.



PHILADELPHIA EAGLES GAME NOTES



DOMINANT DEFENSE

- **POINTS ALLOWED:** The Eagles have allowed only 15 scores on 66 total opponent drives in 2016, ranking 2nd in the NFL in opponent scoring efficiency (22.7%) (Minnesota - 21.7%). Philadelphia also ranks 3rd in the NFL in in points allowed per game (14.7), trailing only Minnesota (14.0) and Seattle (14.0). The last time the Eagles allowed 88-or-fewer points in the season's first six games was in 2000 (87 points).
- **POINT DIFFERENTIAL:** Philadelphia has outscored opponents 156-88 (+68) this season and currently leads the NFL in average point differential (+11.3). The Eagles' +68 point differential in 2016 is the team's largest through the first six games of the season since 2004 (+77).
- **<u>RED ZONE EFFICIENCY</u>**: Philadelphia leads the NFL in opponent red zone scoring efficiency (65.0%), allowing only 13 scores on 20 opponent red zone drives.

TAKEAWAYS: The Eagles are one of just seven NFL teams with multiple red zone takeaways (2) this season, ranking 4th in the NFL in takeaways per red zone drive (10.0%) behind Kansas City (23.8%), Buffalo (13.6%) and N.Y. Jets (11.8%).

PASSER RATING: Philadelphia ranks 3rd in the NFL in opponent red zone passer rating (76.8), trailing only Kansas City (52.9) and Buffalo (66.7) in that category.

COMPLETION PERCENTAGE: The Eagles own the NFL's 5thbest opponent red zone completion percentage (42.9%, 12of-28), behind Buffalo (37.5%), Seattle (37.5%), Houston (40.0%) and Minnesota (40.0%).

RUSHING AVERAGE: Philadelphia has posted the NFL's lowest opponent red zone rushing average (1.0) this season.

YARDS PER PLAY: The Eagles rank 1st in the NFL in opponent yards per play inside the 30 (2.35) and 2nd in the NFL in opponent red zone yards per play (1.83) (Carolina - 1.77).

• **SACKS:** Philadelphia has produced 20 sacks in 2016, tied for 3rd-most in the NFL, behind Denver (22) and Buffalo (21). The Eagles lead the NFL in both sacks per game (3.3) and sacks per pass attempt (10.1%) this season.

TAKEDOWN BREAKDOWN: Philadelphia has recorded 10 sacks on first down, the most in the NFL. Fifteen of the Eagles' 20 sacks this season have come in the second half, tied for the 2nd-most in the NFL behind Denver (17).

HOW THEY STACK UP

OFFENSE				
Eagles Cowboys				
<u>Category</u>	Stats Rank	Stats Rank		
Total Offense	322.228th	401.5 3rd		
Rush Offense	111.517th	161.21st		
Pass Offense	210.729th	240.319th		
Points Per Game	26.09th	26.57th		
3rd-Down Off. %	33.829th	46.6 3rd		
4th-Down Off. %	100.0T-1st	100.0T-1st		
Red Zone Off. (TD%)	50.0T-18th	65.2 T-7th		

DEFENSE				
	Eagles	Cowboys		
<u>Category</u>	Stats Rank	Stats Rank		
Total Defense	307.05th	358.317th		
Rush Defense	102.714th	92.210th		
Pass Defense	204.35th	266.221st		
Points Per Game	14.7 3rd	17.87th		
3rd-Down Def. %	40.319th	45.129th		
4th-Down Def. %	30.06th	40.0T-11th		
Red Zone Def. (TD%)	45.05th	52.414th		

TEAM					
Eagles			Cow	Cowboys	
<u>Category</u>	<u>Stats</u>	<u>Rank</u>	<u>Stats</u>	<u>Rank</u>	
Turnover Diff.	+6	5th	+4	T-7th	
Penalties Per Game	9.3	31st	6.0	T-7th	
Penalty Yards Per Game	76.2	31st	47.3	7th	

- **FORCED FUMBLES:** Philadelphia has tied for the NFL's 4thmost forced fumbles (4) in 2016, trailing only Indianapolis (9), Oakland (9) and Washington (9). The Eagles are tied with the Cowboys for the most forced fumbles per game (1.3) this season. Since 2014, Philadelphia ranks 1st in the NFL with 47 forced fumbles.
- **TAKEAWAYS:** The Eagles are tied for the 2nd-most opponent fumble recoveries (7) in the NFL in 2016, trailing only the Broncos (8). Philadelphia is tied for the 7th-most takeaways (12) in the NFL in 2016. The Eagles have posted a 3-0 record when forcing multiple turnovers in games this season.

SUCCESS ON SPECIAL TEAMS

- <u>KICKOFF RETURN TDs</u>: The Eagles have recorded kickoff return TDs in back-to-back games for the first time in franchise history, thanks to an 86-yard TD by **Wendell Smallwood** at Washington in Week 6 and a 98-yard TD by **Josh Huff** vs. Minnesota in Week 7. Philadelphia also became the fifth team since the 1970 NFL merger to have a kickoff return TD by different players in consecutive weeks, as well as the first to do so since Kansas City in 2013 [**Knile Davis** on 12/1/13 vs. Denver; **Quintin Demps** on 12/8/13 at Washington]. Philadelphia is the only NFL team with a kickoff return TDs (2) this season.
- **TOTAL KICKOFF RETURN TDs**: The Eagles are tied with the Vikings for the most combined kickoff and punt return TDs (8) in the NFL since 2013, when **Dave Fipp** was hired as the team's special teams coordinator. Since 2014, Philadelphia leads the NFL in both kickoff return TDs (4) and punt return TDs (4). Additionally, the Eagles are the only NFL team to record multiple kick return TDs in each of the last three seasons (4 in 2014; 2 in 2015; 2 in 2016).
- **KICKOFF RETURN AVERAGE:** Philadelphia leads the NFL in kickoff return average (38.7) in 2016. Since 2014, the team ranks 2nd in the NFL in kickoff return average (26.3), trailing only former Eagles special teams coordinator **John Harbaugh**'s Baltimore Ravens (27.1). Philadelphia also ranks 3rd in the NFL in opponent kickoff return average (17.9), trailing only Denver (14.9) and Carolina (16.8) in that category.
- **STARTING FIELD POSITION AFTER KICKOFF:** The Eagles lead the NFL in both average starting field position after kickoff (31.8) and opponent average starting field position after kickoff (22.7) in 2016. Philadelphia has posted the NFL's top percentage of 20+ yard kickoff returns (77.8%) this season, doing so seven times on nine attempts.
- <u>PUNT RETURN AVERAGE & BLOCKS</u>: Since 2014, the Eagles rank 1st in the NFL in punt return average (12.1). Philadelphia has also posted 4 blocked punt return TDs since 2014: **Najee Goode** (12/6/15 at NE), **Trey Burton** (12/28/14 at NYG), **Chris Maragos** (10/5/14 vs. StL), **Brad Smith** (9/28/14 at SF).

QUARTERBACKS

Carson Wentz 11 Rookie

• Named the Eagles starter just eight days prior to the season opener after Sam Bradford was traded to Minnesota

D1-16

North Dakota State

- Became first rookie in NFL history to throw at least 1 TD with no INTs in each of the first three games of a season. Named NFL Offensive rookie of the month for September 2016.
- Selected by the Eagles with the No. 2 overall pick in the 2016 NFL Draft, becoming the franchise's highest drafted player since QB Donovan McNabb (also second overall) in 1999
- Since 1971, only six other non-FBS QBs have been first-round draft choices: Joe Flacco (Delaware, 18th, 2008), Steve McNair (Alcorn State, 3rd, 1995), Ken O'Brien (UC Davis, 24th, 1983), Phil Simms (Morehead State, 7th, 1979), Doug Williams (Grambling State, 17th, 1978) and Dan Pastorini (Santa Clara, 3rd, 1971)
- At North Dakota State, was a member of five straight NCAA Division I FCS national championship teams (2011-15), including two as a starter in 2014 and 2015
- Compiled an impressive 20-3 guarterback record, while logging 4,762 passing yards and 42 passing TDs, along with 936 rushing yards and 12 rushing TDs
- Finished his collegiate career ranked third in school history in passing yards (5,115), passing TDs (45), completions (392), completion percentage (64.1) and passer efficiency (153.9)

Chase Daniel 10 8th Year FA-KC-16 Missouri

- Spent previous three seasons in Kansas City with former Chiefs OC and current Eagles head coach Doug Pederson
- Spent his first four NFL seasons with the Saints, where he served as a back-up to Pro Bowl QB Drew Brees and was a member of New Orleans' Super Bowl-winning team in 2009
- Was named a Heisman Trophy finalist as a junior at Missouri in 2007 and finished as the school's all-time leader in passing yards (12,515), completions (1,094) and passing TDs (101)

RUNNING BACKS

Ryan Mathews 24 7th Year

- FA-SD-15 **Fresno State** • In his first season with Philadelphia in 2015, finished fourth in the
- NFL with a career-high 5.08 rushing average (min. 100 attempts) Played his first five seasons in San Diego, where he logged two
- 1,000-plus-yard rushing campaigns in 2011 and 2013
- Following the 2013 season, was an All-AFC pick by the Professional Football Writers of America after setting career highs in rushing attempts (285) and rushing yards (1,255)
- Earned Pro Bowl honors in 2011, when he rushed for 1,091 yards and six TDs on 222 carries (4.9 avg.) and set career highs with 50 catches for 455 yards (9.1 avg.)

Darren Sproles 43 12th Year T-NO-14 Kansas State

- In 2015, earned Pro Bowl honors as a return specialist for the 2nd consecutive season after leading NFL in punt return yards (446) and TDs (two) and ranking 2nd in punt return average (11.7)
- Signed a one-year contract extension with the Eagles on 7/29/16
- Leads the NFL with 16,690 all-purpose yards since 2007 ... Is second among all active players in the category with 18,386 allpurpose yards, trailing only BAL's WR Steve Smith Sr.
- Only player in NFL history to record 15-plus rushing TDs (20). 25-plus receiving TDs (29) and five-plus punt return TDs (seven)

- Boasts nine career return TDs (seven punts and two kickoffs), which ranks tied for sixth all-time and tied for second among active players with WR Jacoby Jones, trailing only WR Devin Hester (19) ... His seven career punt return scores are tied for seventh in NFL history
- He and **DeSean Jackson** share the Eagles franchise record for most career punt returns (4)

Kenjon Barner 34 **3rd Year** T-Car-14 Oregon

- Acquired from the Panthers in 2014 for a conditional 7th-round draft pick in 2015
- Finished his collegiate career ranked second in school history with 3,623 rushing yards and tied for second with 41 rushing TDs

Wendell Smallwood 28 Rookie D5a-16 West Virginia

- Posted an 86-yard kickoff return TD at Wash. on Oct. 16, 2016
- Named West Virginia's offensive player of the year as a junior in 2015 and earned All-Big 12 2nd-team honors after posting career highs with 1,519 yards and 12 TDs on 238 attempts (6.4 avg.)
- Finished his three-year collegiate career with 425 carries for 2,462 yards (5.8 avg.) and 12 TDs

WIDE RECEIVERS

Jordan Matthews 81 3rd Year D2-14 Vanderbilt

- Leads the Eagles in catches (25), yards (354) and touchdowns (2) in 2016
- Notched the 10th-most receptions (152) in NFL history by a player in the first two seasons of his career
- Ranks first in team history in receptions (152), second in receiving yards (1,869) and second in TDs (16) among Eagles in the first two seasons of their NFL career
- In 2014, finished his rookie season ranked second all-time among Eagles rookies in receptions (67) and receiving yards (872)
- Finished his collegiate career as the SEC's all-time leader in receptions (262) and receiving yards (3,759).

Nelson Agholor 17	2nd Year	D1-15	USC
• Started 12 games as a overall by the Eagles	rookie in 2015	after being se	elected 20th
• Totaled 179 catches fo) games (30
starts) during his colle	giate career at	USC	

Josh Huff 13	3rd Year	D3-14	Oregon

- Scored on a 98-yard kickoff return vs. Minnesota on 10/23/16
- As a rookie, set a franchise record with a 107-yard kickoff return for a score vs. Tennessee (11/23/14)
- One of the most productive receivers in Oregon history, established school records with 1,140 receiving yards, 12 receiving TDs and six 100-yard games in 2013

Dorial Green-Beckham 18 2nd Year T-Ten-16 Oklahoma

- Acquired by the Eagles in a trade with Tennessee on Aug. 16, 2016 for OL Dennis Kelly
- A 2nd round draft pick of the Titans in 2015, finished his rookie campaign with 32 receptions for 549 yards and four touchdowns and posted higher totals in all three categories than six of the seven wideouts selected before him in the draft



- Also in 2015, ranked sixth in the NFL and first among rookies with 17.2 yards per reception
- In his two seasons at the University of Missouri, totaled 87 catches for 1,278 yards and 17 TDs

Bryce Treggs 16 Rookie W-SF-16 California

- Acquired by the Eagles off waivers from San Francisco on Sept. 4, 2016. Originally signed with the 49ers as a rookie free agent
- Played collegiately at California and finished his career ranked third in school history with 195 career receptions and fourth with 2,506 receiving yards

TIGHT ENDS

Brent Celek 87	10th Year	D5b-07	Cincinnati

- Signed a three-year contract through 2018 on 1/29/16
- Ranks 4th on the Eagles all-time reception list (376)
- Appeared in all 16 games for the third consecutive season and for the eighth time in his career in 2015 and registered 398 yards and three TDs on 27 receptions
- With 157 receiving yards vs. Baltimore on 9/16/12, recorded the second-highest yardage output by a tight end in Eagles history, behind **Pete Retzlaff**'s 204 yards vs. Washington on 11/14/65
- Produced one of the most prolific seasons by an Eagles tight end during the 2009 season, setting career highs in receptions (76), yards (971) and TDs (eight). Those numbers were the secondhighest single-season total in team history in all three categories among tight ends
- Set a franchise playoff record with 10 catches (83 yards and two TDs) in the NFC Championship game on 1/18/09 at Arizona. His two TD receptions tied a team postseason record (**Chad Lewis**, **Fred Barnett**, **Harold Carmichael**)

Zach Ertz 86	4th Year	D2-13	Stanford
· Cigned a five year	r contract avtancian	with the Feel	a during the

- Signed a five-year contract extension with the Eagles during the 2016 offseason, keeping him in Philadelphia until 2021
- In 2015, set career highs in receptions (75) and receiving yards (853) and finished second on the team in both categories
- Recorded 30 catches over the last three games of the 2015 campaign, setting a team record for the most receptions over a three-game span
- One of four tight ends to have multiple games of 13+ catches and 100+ yards since 1960 (Jason Witten 4, Kellen Winslow, Sr. 3, Ertz, 2 and Tony Gonzalez 2)

Trey Burton 47 3rd Year FA-14 Florida

- In 2015, led the team with 19 special teams tackles, the most by an Eagles player in the regular season since 2009
- Recorded a blocked punt and a blocked punt return for a touchdown as a rookie in 2014
- Appeared in 50 games (29 starts) during his collegiate career at Florida, where he registered 720 rushing yards and 16 TDs on 141 carries and 107 catches for 976 yards and four TDs

OFFENSIVE LINE

Jason Peters 71 13th Year T-Buf-09 Arkansas

• Has earned eight Pro Bowl selections and six All-Pro honors (2007-08, 2010-11, 2013-14) during his 12-year NFL career ... Named to the Pro Bowl in five consecutive seasons from 2007-11

- His eight Pro Bowl selections are the most by an undrafted offensive lineman since the 1970 NFL merger
- Earned his eighth career Pro Bowl berth (sixth with the Eagles) in 2015 ... Has garnered the second-most Pro Bowl honors by an offensive lineman in team history, behind **Chuck Bednarik** (eight), who did so as a two-way player at center and linebacker
- Since his first Pro Bowl selection in 2007, only CLE's T **Joe Thomas** (eight) has been selected to as many Pro Bowls as an offensive tackle
- Originally signed with the Bills as a rookie free agent tight end in 2004 with a signing bonus of \$5,000 ... Made career-changing switch from tight end to offensive tackle in 2005

Allen Barbre 76 9th Year FA-13 Missouri Southern St.

- Joined the Eagles in 2013 and emerged as a starter in his third season with Philadelphia in 2015 ... Signed a three-year contract extension during the 2014 offseason
- Originally selected by the Packers in the 4th round (119th overall) of the 2007 NFL Draft

Jason Kelce626th YearD6a-11Cincinnati• Voted to the Pro Bowl for the first time in his career in 2014,

- Voted to the Pro Bowl for the first time in his career in 2014, becoming the first Eagles center to do so since Jim Ringo was named to his 10th Pro Bowl after the 1967 campaign
- Following the 2013 season, was rewarded with a seven-year contract extension through 2020 ... Originally selected by the Eagles in the 6th round of the 2011 NFL Draft, became an immediate starter during his rookie season
- Played collegiately at Cincinnati, where he first joined the Bearcats as a walk-on linebacker in 2006

Brandon Brooks 79 5th Year FA-Hou-16 Miami (Ohio)

- Signed a five-year contract with the Eagles as a free agent during the 2016 offseason ... Originally chosen by Houston in the 3rd round (76th overall) of the 2012 NFL Draft
- Spent the first four years of his career with the Texans, where he appeared in 53 games with 45 starts (including playoffs)
- Was a four-year letterman at Miami (Ohio), where he played in 45 games (41 starts) and was a three-time All-Mid Conference second-team selection

(SUSP) Lane Johnson 65 4th Year D1-13 Oklahoma

- Signed a six-year contract with the Eagles during the 2016 offseason ... Originally selected by Philadelphia with No. 4-overall pick in the 2013 NFL Draft
- Has started all 45 games that he has played in his three-year career (including playoffs) ... In 2015, started all 16 games for the Eagles, opening 14 contests at RT and making his first two career starts at LT at Dallas (11/8/15) and vs. Miami (11/15/15)
- Played collegiately as a QB, TE and defensive lineman before transitioning to the offensive line at Oklahoma in 2011

Halapoulivaati Vaitai 72 Rookie D5b-16 TCU

- Selected by the Eagles in 5th round of the 2016 NFL Draft
- Has experience playing both tackle positions ... Was a two-time All-Big 12 honoree and anchor on TCU's offensive line in 2015 ... Helped pave the way for both a 1,000-yard rusher and receiver in the same season for just the second time in school history





Matt Tobin 64

- In 2015, replaced T/G Andrew Gardner as the starting RG after Gardner suffered a season-ending injury in Week 3 at N.Y. Jets (9/27/15) ... Went on to start 13 games for the Eagles
- Signed by the Eagles as a rookie free agent in 2013
- Was a three-year letterman at Iowa, starting the final 22 games of his collegiate career ... Saw time at both left tackle and left guard for the Hawkeyes

Stefen Wisniewski 61 6th Year FA-Jax-16 Penn State

- Signed with the Eagles as a free agent during the 2016 offseason after spending the 2015 campaign with the Jaguars ... Has started all 16 games in each of the last two seasons
- Originally selected by the Raiders in the 2nd round (48th overall) of the 2011 NFL Draft ... In four seasons with Oakland, started all 77 games played, opening 15 contests at LG and 62 games at C
- Is the son of **Leo Wisniewski**, a nose tackle who was selected by the Baltimore Colts in the 2nd round (28th overall) of the 1982 NFL Draft ... Is the nephew of Steve Wisniewski, who was an eight-time Pro Bowler and two-time first-team All-Pro guard ... The Wisniewski trio all played collegiately at Penn State

Isaac Seumalo 73 Rookie D3-16 **Oregon State**

- Made 37 starts during his collegiate career at Oregon State, opening 23 contests at center, nine at right guard, three at left tackle and two at right tackle
- With the Beavers, earned All-Pac-12 honors during his freshman, sophomore and senior seasons
- Is the son of Joe Seumalo, who was teammates with Eagles head coach Doug Pederson on NFL Europe's Rhein Fire in 1995 ... Joe is currently the DL coach at Arizona State

Dillon Gordon	69	Rookie	FA-16	LSU

- Signed by the Eagles as a rookie free agent during the 2016 offseason. Made the transition from tight end to offensive line upon entering the professional ranks
- Was a three-year starter at tight end for LSU, and caught 7 passes for 96 yards.

Josh Andrews 68 2nd Year FA-14 Oregon State

- Appeared in 13 games with the Eagles in 2015 ... Spent his entire rookie season on the practice squad in 2014
- Started 32 career games at Oregon State, including 30 consecutive contests. Combined to make 25 starts at left guard over his junior and senior seasons with the Beavers

DEFENSIVE LINE

Connor Barwin 98 8th Year FA-Hou-13 Cincinnati

• Compiled 7 sacks, 79 tackles and eight passes defensed in 2015

- Earned second-team All-Pro and Pro Bowl honors in 2014 after ranking fourth in the NFL and first in the NFC with a career-high 14.5 sacks, marking the most ever by an Eagles LB
- Signed with Eagles in 2013 after first 4 NFL seasons in Houston
- His foundation, MTWB, has hosted three concerts since 2014 that have raised over \$685,000 to revitalize neighborhood parks in the city of Philadelphia
- Was a two-sport athlete in football and basketball in college

Fletcher Cox 91 **5th Year**

lowa

- D1-12 Mississippi State • With four sacks, leads the team and ranks 2nd in the NFL in sacks among DTs in 2016. Earned NFC Defensive player of the month honors in September 2016
- An anchor on the Eagles defensive line and one of the best young defenders in the game, signed a six-year contract extension in June 2016 that will keep him in Philadelphia through 2022
- Earned his first trip to the Pro Bowl in 2015 after leading the Eagles defense with a career-high 9.5 sacks ... Also finished second on the defense with a career-high 104 tackles ... Added three forced fumbles
- His 9.5 sacks in 2015 marked the most by an Eagles interior defensive lineman since Corey Simon had 9.5 in 2000
- Earned a spot on PFWA's All-Rookie team in 2012 after being selected 12th overall ... Notched 5.5 sacks, 5th most by a rookie

Bennie Logan 96	4th Year	D3-13	LSU	
 Started all 14 games that he played in 2015 and set career highs in tackles (67) and tackles for loss (nine) 				
• According to Pro Football Focus, finished second in the NFL in 2015 in run stop percentage (14.8 pct.) The stat is defined as the precentage of a player's run defense snaps where he was responsible for a stop				
 Registered 61 tackl 	es in 2014 despite	e playing 55% of	the snaps	
 Anchored the defe 	nsive line of one	of college's to	p defenses	

while at LSU and was honored to wear famed jersey No. 18

Brandon Graham 55 7th Year D1-10 Michigan

- Leads the Eagles with 4 sacks in 2016
- Logged career highs in 2015 with 63 tackles and 6.5 sacks. Finished third on the defense with 12.5 TFLs and tied for the team lead with three forced fumbles
- His seven forced fumbles since 2014 tie for third-most in the NFL
- A 1st round pick of the Eagles in 2010, Graham re-signed with Philadelphia in the 2015 offseason, inking a four-year contract

Vinny Curry 75	5th Year	D2-12	Marshall
• Signed a five-year	contract with the	Eagles in the	2016 offseason
that will keep him	in Philadelphia th	rough 2020	

- Ranked second on the team in 2014 with a career-high nine sacks to go along with four forced fumbles ... Was just one of six players in the NFL to finish the year with at least nine sacks and four forced fumbles
- Tied for third on the team with four sacks in 2013
- Was named the 2011 Conference USA Defensive Player of the Year after posting 11 sacks, seven forced fumbles and 22 TFLs

Beau Allen 94	3rd Year	D7-14	Wisconsin
Recorded a care	er-high 31 tack	les in 2015	
• Never missed a game in college, totaling 94 tackles and 8 sacks			

Was a two-time All-Big Ten honorable mention selection (2012-13)

|--|

- Moves to defensive end in Jim Schwartz's 4-3 defense after playing his first two NFL season at OLB
- A first-round pick of the Eagles in 2014, finished second in the NCAA with 14.5 sacks in 2013 and was named the American Athletic Conference Defensive Player of the Year

Destiny Vaeao 97 Rookie FA-16 Washington State

• Totaled 84 tackles, including 19 for a loss, seven sacks, two forced fumbles and two fumble recoveries in 44 career games at Washington State

Steven Means 51 2nd Year PS-Hou-15 Buffalo

- Originally a fifth-round draft pick of the Bucs in 2013, signed to the Eagles 53-man roster from the Texans practice squad on Dec. 8, 2015
- Was a four-year letterman at the University at Buffalo and finished his career ranked fourth in school history in sacks (18.5)

Taylor Hart 77 3rd Year W-SF-16 Oregon

 5th round draft pick of the Eagles in 2014, was claimed off waivers on Oct. 24 from San Francisco, who claimed him off waivers from the Eagles after final roster cut down in September

Bryan Braman 56 6th Year FA-Hou-14 West Texas A&M

- Played a team-high 428 snaps on special teams in 2015, contributing on 86 percent of special teams plays ... Also recorded the first full sack of his career when he dropped Saints QB **Drew Brees** in a Week 5 win vs. NO
- Logged eight special teams tackles and blocked a punt in 2014
- Spent first three NFL seasons with Houston and was named a Pro Bowl alternate in 2012 after leading them with 16 STT and two blocked punts

(IR) Alex McCalister 57 Rookie D7b-16 Florida

• Finished his career in Gainesville with 52 tackles, 17.5 tackles for loss, 12.5 sacks and two forced fumbles

LINEBACKERS

2nd Year

Jordan Hicks 58

D3-15 Texas

- Through first eight career NFL games (2015), recording teamleading 54 tackles, NFL-high three fumble recoveries, two interceptions (including one returned for a TD), one sack, and one forced fumble Suffered torn pectoral tendon in the Eagles' eighth game of the season at Dallas and was placed on IR
- At Texas, amassed 299 tackles, including 24 for a loss, 5.5 sacks, two INTs, 7 pass breakups, 12 special teams tackles and 1 FR
- As a senior in 2014, earned second-team All-Big 12 honors from the *AP* and league coaches after notching 147 tackles

Nigel Bradham 53 5th Year FA-Buf-16 Florida State

- Originally a fourth-round selection of the Buffalo Bills in the 2012 NFL Draft ... Played first four years in Buffalo before signing as a free agent with the Eagles in the 2016 offseason
- Started all 11 games that he played in 2015 and totaled 57 tackles before sustaining a season-ending ankle injury ... At the time of the injury, his tackle total ranked fourth on the defense
- Had a career year in 2014 while playing under current Eagles defensive coordinator **Jim Schwartz** in Buffalo ... Started all 14 games and set career highs in tackles (102), TFLs (six), sacks (2.5), passes defensed (seven) and forced fumbles (two)

Mychal Kendricks 95 5th Year D2a-12 California

• Started all 13 games that he played in 2015 and finished third on the defense with 91 tackles while collaring three sacks

- Missed 4 games in 2014, but finished with 4 sacks and 108 tackles
- In 2013, tallied career highs in tackles (137), sacks (4) + INTs (3)
- The Pac-12 defensive player of the year in 2011 has been a fixture in the Eagles starting lineup since being drafted

Stephen Tulloch 50 11th Year FA-16 N.C. State

- Signed a one-year contract with the Eagles on Aug. 23, 2016, following a five-year stint with Detroit ... Originally selected in the fourth-round of the 2006 NFL Draft by the Tennessee Titans, where he spent the first five years of his pro career
- Started all 16 games at MLB for the Detroit Lions in 2015 and led the defense with 107 tackles (74 solo)
- Played six seasons (2006-08, 2011-13) of his NFL career under the guidance of Eagles defensive coordinator Jim Schwartz, who served as the Titans defensive coordinator from 2001-08 and as the Lions head coach from 2009-13

Najee Goode 52 5th Year W-TB-13 West Virginia

- Provided solid depth at LB for the Eagles in 2015 and finished third on the team with a career-high 12 special teams tackles
- Quality reserve linebacker was acquired on waivers from Tampa Bay in 2013

Kamu Grugier-Hill 54 Rookie W-NE-16 Eastern Illinois

- Acquired by the Eagles via waivers from the Patriots on Sept. 4, 2016 ... Originally a sixth-round draft choice of the Patriots in 2016. Became 15th player in school history to be drafted
- Played in 49 games at Eastern Illinois and earned first-team Ohio Valley Conference accolades as a junior and senior

(IR) Joe Walker 59	Rookie	D7c-16	Oregon
• A three-year contribu	itor at linebacke	er for Oregon, wa	s a two-time
academic all-confere	ence honorable	mention choice.	Finished his
career with 205 tackl	les, 17 TFLs an	d 5.0 sacks in 40	games

DEFENSIVE BACKS

- Leodis McKelvin 219th YearFA-Buf-16Troy• Prior to signing with Eagles, spent his entire pro career with
- Buffalo, where was the 11th overall pick in 2008 draft
- Began the 2015 season on the reserve/non-football injury list, and went on to play in nine games (five starts). Finished with 32 tackles (25 solo), two interceptions and seven passes defensed
- In 2014, was having a career year under then-Bills and current-Eagles defensive coordinator **Jim Schwartz** ... Logged 48 tackles through the first 10 games of the season and snagged a careerhigh four interceptions and recorded eight passes defensed
- Set a Bills record with 1,468 kickoff return yards as a rookie in 2008

Malcolm Jenkins 27 8th Year FA-NO-14 Ohio State • Inked a new five-year contract with the Eagles in the 2016 offseason after posting career and team highs in tackles (120), passes defensed (15) and forced fumbles (three) in 2015, en route

• Earned NFC Defensive player of the week honors after a 99-yard INT return for a TD during a win at NE (12/6/15)

to his first trip to the Pro Bowl

• Became first Eagle to have a pick six in three consecutive seasons (2014-16)



- In 2014, led team with 113 tackles and 3 INTs, becoming the first Eagles safety to have an INT in 3 straight games since **Brian Dawkins** in 2004
- Former first-round pick of the Saints in 2009 as a cornerback, was a second-team All-Pro selection in 2010

Rodney McLeod 23 5th Year FA-StL-16 Virginia

- Leads the team and all NFL safeties with 3 interceptions in 2016
- Started 16 games at free safety for the Rams in 2015 and finished third on the defense with a career-high 106 tackles (73 solo)
- Originally an undrafted free agent of the St. Louis Rams in 2012, won a starting job in the Rams' secondary at the beginning of the 2013 season and went on to start all 48 games from 2013-15
- A four-year letterman at the University of Virginia, earned honorable mention All-ACC honors as a senior in 2011

Nolan Carroll 22 7th Year FA-Mia-14 Maryland

- In 2015, led the team in pass breakups (15) and ranked second in interceptions (two) before being placed on Injured Reserve (ankle) following Week 12 ... Despite the shortened season, set single-season career highs in tackles (54) and passes defensed.
 ... Re-signed with the Eagles in the 2016 offseason
- Former fifth-round pick of the Miami Dolphins in 2010, who was originally signed by the Eagles in 2014

Jalen Mills 31 Rookie D7a-16 LSU

- A versatile defensive back who was a four-year starter at LSU ... Finished his Tigers career with 216 tackles, eight tackles for loss, six INTs and four sacks in 46 games (45 starts)
- Played in seven games as a senior in 2015 after breaking his ankle in the preseason ... Was a first team All-America selection by CBS Sports after finishing the season with 30 tackles, one sack and three pass breakups
- Started 12 games at safety and one at nickelback as a junior in 2014, and tallied 62 tackles, three TFLs, one INT and five PBUs

Jaylen Watkins 26 2nd Year D4-14 Florida

- Signed to the Eagles 53-man roster off of the Bills practice squad following Week 12 of the 2015 season ... Originally selected by Philadelphia in the 4th round of the 2014 NFL Draft
- During his collegiate career at Florida, recorded 133 tackles, three INTs and 21 passes defensed in 48 games (28 starts)
- Is the brother of Buffalo 2014 first-round selection WR **Sammy Watkins**, with the two pros separated by less than year of age

Chris Maragos 42 7th Year FA-Sea-14 Wisconsin

- In 2015, blocked by a punt by NE's **Ryan Allen** that was returned for a touchdown by Najee Goode (12/6/15)
- Joined the 49ers as a rookie free agent in 2010 with a signing bonus of \$4,000, but became a special teams standout during a three-year tenure with Seattle from 2011-13, which included a Super Bowl championship
- Walked on at Western Michigan and Wisconsin as a WR and received a scholarship offer for only his final collegiate season

Terrence Brooks 29 3rd Year W-Bal-16 Florida State

• Originally a third-round draft pick of the Baltimore Ravens in 2014, was acquired by the Eagles off waivers on Sept. 4, 2016

• Appeared in 23 games in his first two seasons with the Ravens and totaled 26 tackles (22 solo) and three passes defensed

C.J. Smith 37 Rookie FA-16 North Dakota State

- Promoted from the Eagles practice squad on October 13
- Led the Missouri Valley Football Conference in pass breakups in 2013 and 2014

(IR) Ron Brooks 33 5th Year FA-Buf-16 LSU

- Placed on IR on Oct. 24 after suffering a ruptured quad tendon
- Originally a fourth-round pick of the Buffalo Bills in 2012, spent the first four years of his career with the Bills before signing a three-year contract with the Eagles in the 2016 offseason
- Appeared in 47 games with Buffalo, racking up 46 tackles and seven passes defensed ... Also a key contributor on special teams, compiled 29 special teams tackles

SPECIALISTS

Caleb Sturgis 6 4th Year

• Signed by the Eagles following Week 3 of the 2015 season ... Connected on 18 of 22 field goal attempts (81.8%), including two 50-plus-yard field goals

FA-15

- Spent the first two seasons of his pro career with the Dolphins, who selected him in the 5th round of the 2013 NFL Draft
- Was a four-year letterman at Florida, where he connected on 70 of 88 career field goal attempts (79.5%) and finished his career with 340 points ... With the Gators, set career school records in both made field goals (70) and field goal attempts (88)

Donnie Jones 8 13th Year FA-Hou-13 LSU

- His 39.6 career net punt average ranks seventh in NFL history, while his 45.5 gross punt average places 10th all-time
- Is the top punter in Eagles history in terms of both gross average (45.3) and net average (40.4), while also ranking tied for third in most punts inside the 20-yard line (96)
- In 2015, ranked sixth in the NFL in net punt average (41.6) and seventh in gross punt average (47.0) ... His net average set an Eagles single-season record
- Garnered second-team All-Pro honors in 2008 and 2009 while with St. Louis ... Is one of only seven players in NFL history to record a 50.0 gross average in a season, doing so in 2008

Jon Dorenbos 46	14th Year	FA-06	UTEP
 Since signing with 	Philadelphia as a	free agent i	n 2006, has

- played in every game for the Eagles
- In 2016, his magical talents allowed him to finish 3rd on America's Got Talent TV show
- Has carved out a 13-year NFL career, while earning Pro Bowl honors following both the 2009 and 2014 seasons
- Originally signed by Buffalo as a rookie free agent in 2003
- Began his collegiate career in 1999 at Golden West Junior College in Huntington Beach, CA, as a fullback and linebacker, before transferring to UTEP in 2000 ... Went on to handle the long-snapping duties in 23 games over three seasons at UTEP



Florida

2016 DALLAS COWBOYS STATS

DALLAS COWBOYS / WEEK 7 / THROUGH MONDAY, OCTOBER 24, 2016				
WON 5, LOST 1			* RUSHING	No. Yds Avg Long TD
09/11 L 19-20	New York Giants	92,867	Elliott	137 703 5.1 60t 5
09/18 W 27-23	at Washington		A. Morris	33 130 3.9 17 2
09/25 W 31-17	Chicago		Prescott	$\begin{array}{rrrrrrrrrrrrrrrrrrrrrrrrrrrrrrrrrrrr$
10/02 W 24-17 10/09 W 28-14	at San Francisco Cincinnati	91,653	Whitehead	$\begin{array}{cccccccccccccccccccccccccccccccccccc$
10/16 W 30-16	at Green Bay		Beasley	1 7 7.0 7 0
10/30	Philadelphia	,	K. Smith	2 5 2.5 3 0
11/06	at Cleveland		TEAM	202 967 4.8 60t 11
11/13	at Pittsburgh		OPPONENTS	127 553 4.4 36 2
11/20 11/24	Baltimore		* RECEIVING	No. Yds Avg Long TD 33 390 11.8 47 3
12/01	Washington at Minnesota		Beasley Witten	33 390 11.8 47 3 28 274 9.8 31 0
12/11	at New York Gian	nts	Williams	20 311 15.6 47 1
12/18	Tampa Bay		Bryant	11 150 13.6 21 1
12/26	Detroit		Elliott	11 98 8.9 22 0
01/01	at Philadelphia Dal.	Opp.	Butler Dunbar	9 97 10.8 20t 2 5 56 11.2 16 0
TOTAL FIRST DOWN		128	Swaim	3 50 16.7 28 0
Rushing	59	30	K. Smith	2 19 9.5 14 0
Passing	73	88	Whitehead	1 35 35.0 35 0
Penalty	12	10	R. Smith	1 4 4.0 4 0
3rd Down: Made 3rd Down Pct.	Att 34/73/ 46.6	32/71 45.1	A. Morris TEAM	$\begin{array}{cccccccccccccccccccccccccccccccccccc$
4th Down: Made		2/5	OPPONENTS	153 1647 10.8 57 10
4th Down Pct.	100.0	40.0	* INTERCEPTIONS	No. Yds Avg Long TD
POSSESSION AVG.	33:09	26:51	Church	2 14 7.0 14 0
TOTAL NET YARDS	2409 401.5	2150 358.3	Claiborne Carr	$\begin{array}{cccccccccccccccccccccccccccccccccccc$
Avg. Per Game Total Plays	393	367	TEAM	$\begin{array}{cccccccccccccccccccccccccccccccccccc$
Avg. Per Play	6.1	5.9	OPPONENTS	1 0 0.0 0 0
NET YARDS RUSHING		553	* PUNTING	No. Yds Avg Net TB In Lg B
Avg. Per Game	161.2	92.2	C. Jones	17 820 48.2 39.1 2 7 63 0
Total Rushes NET YARDS PASSIN	202 G 1442	127 1597	TEAM OPPONENTS	17 820 48.2 39.1 2 7 63 0 21 930 44.3 37.6 4 6 65 0
Avg. Per Game	240.3	266.2	* PUNT RETURNS	Ret FC Yds Avg Long TD
Sacked/Yards L	ost 9/44	11/50	Whitehead	8 1 61 7.6 14 0
Gross Yards	1486	1647	Beasley	0 2 0 0
Att./Completion Completion Pct		229/153 66.8	TEAM OPPONENTS	$\begin{array}{rrrrrrrrrrrrrrrrrrrrrrrrrrrrrrrrrrrr$
Had Intercepted		4	* KICKOFF RETURNS	No. Yds Avg Long TD
PUNTS/AVERAGE	17/48.2	21/44.3	Whitehead	7 173 24.7 33 0
NET PUNTING AVG.	17/39.1	21/37.6	R. Smith	1 19 19.0 19 0
PENALTIES/YARDS	36/284	34/240	TEAM	8 192 24.0 33 0
FUMBLES/BALL LOS' TOUCHDOWNS	Г 8/4 18	10/5 12	OPPONENTS * FIELD GOALS	12 278 23.2 40 0 1-19 20-29 30-39 40-49 50+
Rushing	11	2	Bailey	0/0 5/5 2/2 2/4 2/2
Passing	7	10	TEAM	0/0 5/5 2/2 2/4 2/2
Returns	0	0	OPPONENTS	0/0 2/2 5/5 1/1 0/1
* SCORE BY PERIO TEAM	DS Q1 Q2 Q3 37 61 31		Bailey: (23G,56G,2 22G)()(44G,22G,32G	5G,54G)(22G,31G)(49G,47N)(47N,
OPPONENTS	10 36 23			/ G)(34G)(36G)(50N)(37G,43G,34G)
	D-Ru-Pa-Rt K-PAT	FG S PTS		
-		11/13 0 51		
	5 5 0 0 3 0 3 0	0 30 0 18		
_	3 3 0 0	0 18		
	2 0 2 0	0 12		
	2 2 0 0	0 12		
-	1 0 1 0 1 1 0 0	0 6 0 6		
	1 0 1 0	0 6		
		11/13 0 159		
OPPONENTS 1		8/ 9 0 107		
2-Pt Conv: TM 0-				
SACKS: T. Crawfo: J. Crawford 1.5,		Irving 1.		
Scandrick 1, Tho:				
OPP 9				
FUM/LOST: Presco Whitehead 1/0, W		2/1,		
* PASSING	Att Cm	o Yds Cmp%	Yds/Att TD TD% I	nt Int% Long Sack/Lost Rating
Prescott	182 12	25 1486 68.7	7 8.16 7 3.8	1 0.5 47 9/ 44 103.9
TEAM		25 1486 68.		1 0.5 47 9/ 44 103.9
OPPONENTS	229 19	53 1647 66.8	3 7.19 10 4.4	4 1.7 57 11/ 50 95.0

DALLAS COWBOYS DEPTH CHART



2016 UNOFFICIAL DALLAS COWBOYS DEPTH CHART

OFFENSE

		OFFENSE		
WR	88 Dez Bryant	19 Brice Butler		
LT	77 Tyron Smith	79 Chaz Green		
LG	65 Ronald Leary			
С	72 Travis Frederick	73 Joe Looney		
RG	70 Zack Martin	63 Emmett Cleary		
RT	68 Doug Free	63 Emmett Cleary		
TE	82 Jason Witten	87 Geoff Swaim	89 Gavin Escobar	
WR	83 Terrance Williams	11 Cole Beasley	13 Lucky Whitehead	
QB	[9 Tony Romo]	4 Dak Prescott	3 Mark Sanchez	
RB	21 Ezekiel Elliott	46 Alfred Morris	25 Lance Dunbar	<u>34</u> Darius Jackson
FB	41 Keith Smith	45 Rod Smith		
		DEFENSE		
DE	98 Tyrone Crawford	95 David Irving	75 Ryan Davis	
DT	96 Maliek Collins	95 David Irving	,	
DT	97 Terrell McClain	92 Cedric Thornton		
DE	90 DeMarcus Lawrence	58 Jack Crawford	93 Benson Mayowa	
SLB	52 Andrew Gachkar	51 Kyle Wilber	57 Damien Wilson	
MLB	59 Anthony Hitchens	53 Mark Nzeocha		
WLE	50 Sean Lee	56 Justin Durant		
СВ	39 Brandon Carr			
CB	24 Morris Claiborne			
CB	32 Orlando Scandrick	<u>30</u> Anthony Brown		
SS	42 Barry Church	27 J.J. Wilcox	<u>35</u> Kavon Frazier	
FS	31 Byron Jones	38 Jeff Heath		
		SPECIAL TEAM	S	
P	6 Chris Jones			
K	5 Dan Bailey			
LS	91 L.P. Ladouceur			
Н	6 Chris Jones			
KOF	13 Lucky Whitehead	24 Morris Claiborne	<u>34</u> Darius Jackson	
PR	13 Lucky Whitehead	11 Cole Beasley		
	Rookies Underlined	[injured players]		
		PRONUNCIATION G	UIDE	
LA'EL C	ollins	LUHel	Benson MAYOWA	may-OH-uh
MALIEK		mah-LEEK	TERRELL McClain	tuh-RELL

MALIEK Collins KAVON Frazier Andrew GACHKAR Louis-Philippe LADOUCEUR LUHel mah-LEEK KAY-von GATCH-car LAH-doo-sahr

TERRELL McClain Mark NZEOCHA TYRON Smith may-OH-uh tuh-RELL nuh-ZAH-chuh TIE-rin

JEFFREY LURIE | CHAIRMAN & CEO

In 1994, Jeffrey Lurie purchased the Philadelphia Eagles, launching the most successful run in franchise history.

The Eagles became a perennial contender as the club established a winning tradition by capturing seven NFC East titles, playing in five NFC Championships and making an appearance in Super Bowl XXXIX. This unprecedented run of success compiled a greater overall winning percentage, more playoff appearances [23] and more playoff victories [11] than it had



under all previous Eagles ownership groups combined.

While Lurie's teams have thrived on the field, he has also built a successful business and community-oriented organization over the two decades that he has served as Chairman and CEO.

After purchasing the Eagles, Lurie recognized that the organization was in need of a total reconstruction, design and relocation of its office headquarters, practice facility and stadium. He immediately committed to providing the franchise with everything it needed to succeed and constructed two state- of-the-art facilities in South Philadelphia: the NovaCare Complex (2001) and Lincoln Financial Field (2003).

Although Lincoln Financial Field was erected specifically to house its primary tenant, the Philadelphia Eagles, Lurie also created a multi-dimensional event destination that could house a wide variety of events. Fittingly, the first ticketed event at the new stadium was a soccer match between Manchester United and FC Barcelona in August 2003.

Since then, Lincoln Financial Field has continued to evolve with an ever-changing entertainment landscape and underwent a two-year, \$125 million revitalization in 2013. Over the years, the venue has hosted high-profile events including sold-out concerts, national and international soccer matches, the NCAA Lacrosse Championships, the Army-Navy Game, Monster Jam, Temple University football games and more.

Lurie serves on numerous NFL committees, including the Finance Committee, Broadcast Committee, International Committee and the Super Bowl Advisory Committee.

Lurie is also a thoughtful and compassionate philanthropist. Inspired by his younger brother, who is autistic, Lurie and his entire family are devoted to raising both money and awareness for research on the causes of the neurodevelopmental disorder.

One of Lurie's philanthropic endeavors was the creation of the team's non-profit charity, the Eagles Charitable Foundation, that now provides children in the Philadelphia region with greater access to vision care as well as supporting autism research and services.

"Autism is one of the most under-funded conditions in the country, and we need to raise awareness," Lurie has noted. "Those who have autism are wonderful people, usually highly intelligent, sweet and caring. They are often unable to effectively communicate with others. A great deal more research needs to be done."

The Eagles won the coveted 2011 Sports Team of the Year Award by Beyond Sport, a global organization that promotes, develops and funds the use of sport to create positive social change across the world, for its campaigns, "Tackling Breast Cancer" and "Go Green!"

Prior to entering business, Lurie served as an adjunct assistant professor of social policy at Boston University. He earned a B.A. from Clark University, a master's in psychology from Boston University and a Ph.D. in social policy from Brandeis University.

Born on September 8, 1951, Lurie has two children. He is married and resides in the Philadelphia area with his wife, Tina. In his free time, he enjoys traveling, golfing, tennis, movies, music and discovering great restaurants.

BEHIND THE SCENES WITH JEFFREY LURIE

Favorite Philadelphia restaurants: Barclay Prime, Nomad, Osteria, Radicchio Café, Tinto, Vernick and Vietnam Restaurant

Favorite Philadelphia breakfast spot: Honey's Sit N Eat Favorite music: Ranges from The Doors to Bob Marley to Shakira First concert attended: Beach Boys Favorite player growing up: Bobby Orr

Favorite TV shows of all-time: Hogan's Heroes, The Fugitive, 24 Favorite books: The Kite Runner, Book of Daniel

Favorite all-time movies: The Great Escape, The Godfather Part II Favorite recent movie: Silver Linings Playbook

Favorite dog breeds: Bernese Mountain Dog, Wheaten Terrier

LURIE'S LANDMARKS

- Is the winningest owner in Eagles history and has led the franchise longer than any owner in team history (21 years)
- His Eagles teams have played in five NFC Championships, captured seven NFC East titles and made an appearance in Super Bowl XXXIX
- Under his direction, the team has played in 23 playoff games and has won 11 of those contests
- One of Lurie's philanthropic endeavors was the creation of the team's non-profit charitable wing in 1995. For 20 years, Eagles Youth Partnership (EYP) served more than 50,000 atrisk children in the greater Philadelphia region annually with a focus on health and education programming
- In 2015, Lurie oversaw EYP's transition to the Eagles Charitable Foundation that now provides children in the local community with greater access to vision care and autism research and services. Its signature program – the Eagles Eye Mobile – travels to local schools to provide free eye exams and prescription eye glasses to under- and uninsured students
- Under Lurie's direction, the Eagles "Go Green!" program was launched and quickly became a ground-breaking initiative aimed at improving the environment by creating programs that improve the quality of life in the Philadelphia region, green the environment and reduce the team's impact on the region's resources. In 2008, the Eagles received the Ongoing Commitment Award from the Environmental Media Association
- Lurie's Screen Pass Pictures served as executive producers of *Inocente*, which earned an Academy Award for Best Short Documentary in 2013, and the 2010 documentary film *Inside Job*, which earned the Academy Award for Best Documentary Feature
- Lurie is a director of the NLM Family Foundation, which devotes much of its resources to autism research and education, and he also established the Lurie Family Foundation

DON SMOLENSKI | PRESIDENT

Don Smolenski, a longtime leader in the Eagles' front office and a veteran sports executive, was named the club's president in June 2012, capping a steady rise through the executive ranks of the organization. Smolenski was originally hired by the team in 1998 as chief financial officer, was later promoted to senior vice president/chief financial officer and was named the team's chief operating officer in 2010.



As president, Smolenski directs

the club's business and strategic efforts, including sales, marketing, communications and operations. He is known for his collaborative, easygoing style, financial acumen and long-term view. He has played a key role in significant projects from the construction of Lincoln Financial Field to the club's internationally recognized environmental and philanthropic programs. He also aided Chairman and CEO Jeffrey Lurie and Executive Vice President of Football Operations Howie Roseman in the team's search for its newest head coach, Doug Pederson.

During his tenure as president, Smolenski has infused energy and creativity throughout the organization with his engaging leadership style. In 2015, he was named to the Most Admired CEOs list by the *Philadelphia Business Journal* and in 2016 the Philadelphia Eagles was named to Philly.com's Top Workplaces list.

When Chairman and CEO Jeffrey Lurie took over the Philadelphia Eagles in 1994, he set out to build a multi-dimensional event venue that housed not only Eagles games, but a variety of entertainment events. In his first year as president, Smolenski spearheaded a twoyear, \$125 million Lincoln Financial Field revitalization project that has helped the organization realize Lurie's vision. Over the years, Lincoln Financial Field has hosted high-profile events including soldout concerts, national and international soccer matches, the NCAA Lacrosse Championships, the Army-Navy Game, Monster Jam and more.

Smolenski plays an important role in the team's environmental initiatives. Because of its Go Green program, the Eagles have emerged as a leader in environmental stewardship in the sports industry. Those efforts include conservation efforts, recycling programs and use of renewable energy including wind and solar.

Smolenski serves as the treasurer of the team's non-profit, charitable wing, the Eagles Charitable Foundation (ECF), a nonprofit 501c3 that today provides children in the Philadelphia region with greater access to vision care and provides funds to support autism research and services. Along with serving as treasurer of ECF, Smolenski helped launch the Eagles Care initiative in 2013. The innovative Eagles Care program forges annual, strategic partnerships with five local nonprofits in order to increase the impact of the team's community efforts. The Eagles also host the annual Huddle Up For Autism event at Lincoln Financial Field in partnership

with the Center for Autism Research at The Children's Hospital of Philadelphia.

In addition to his leadership roles within the Eagles organization, Smolenski is also a member of the Greater Philadelphia Chamber of Commerce Board, the FM Global Advisory Board, the Philadelphia Sports Congress, the Panasonic Advisory Board and the Children's Hospital of Philadelphia (CHOP) Foundation Board of Overseers. Smolenski is also the co-chair of the CHOP Corporate Council and is involved with Leadership Philadelphia, a non-profit organization that promotes leadership and community involvement.

Before joining the Eagles, Smolenski served as chief financial officer for the International Hockey League where he oversaw all league financial matters and played an integral role in the expansion of the league. Through the development of expansion models and the analysis of league performance models, Smolenski saw the league grow from 12 to 19 teams.

Smolenski began his career as a public accountant with Arthur Andersen.

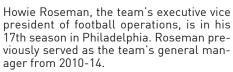
An avid athlete and outdoor enthusiast, Smolenski is a triathlete who has also completed the Detroit, Pittsburgh and Boston Marathons. He earned his bachelor of arts degree in biology from Amherst College and a master's degree in accounting from the University of Hartford. Don and his wife, Karen, have two sons, Jake and Shane.

BEHIND THE SCENES WITH SMOLENSKI

Favorite team growing up: Dallas Tornado Favorite athlete growing up: Kyle Rote, Jr. Biggest influence on your career: My wife Favorite music: U2, Police Favorite TV show of all-time: The Simpsons Favorite movie: Star Wars Favorite app: Philadelphia Eagles mobile app If I was not in football, I'd be: A race car driver



HOWIE ROSEMAN EXECUTIVE VICE PRESIDENT OF FOOTBALL OPERATIONS



In his role, Roseman oversees the team's football operations and scouting departments, sports science department, contract negotiations, salary cap management as well as serves as advisor to chairman and CEO Jeffrey Lurie on NFL strategic matters.



In 2016, Roseman assisted Lurie in the team's search for a new head coach and in the eventual hiring of Kansas City Chiefs offensive coordinator Doug Pederson.

Roseman also bolstered the Eagles scouting department in 2016 with the hiring of Joe Douglas as vice president of player personnel and Andy Weidl as the club's assistant director of player personnel. Douglas and Weidl are both products of the scouting tree of renowned Ravens general manager Ozzie Newsome.

Under Roseman's direction in the 2016 offseason, the Eagles planned and executed the contract extensions of several core players to multi-year contracts, including Fletcher Cox, Vinny Curry, Sam Bradford, Lane Johnson, Zach Ertz, Brent Celek, and Malcolm Jenkins.

In addition, Roseman also initiated two aggressive trades in 2016 that allowed the Eagles to move up from the 13th pick in the first round to the 2nd overall selection and select North Dakota State QB Carson Wentz.

When Roseman was hired in 2010 at the age of 34, he was the youngest person to be named GM in the NFL in the last 30 years.

In his first year as general manager in 2010, Roseman oversaw a major overhaul of the roster, making it one of the youngest in the NFL. That revamped Eagles squad earned an NFC East division championship. In 2014, the Eagles had an NFC-high nine Pro Bowl players.

Roseman's tenacity, creativity and ability to develop and nurture positive relationships in every aspect of his job has played a significant role in Roseman's ascent within the Eagles organization.

After relentlessly pursuing jobs in the front office of an NFL team, Roseman finally got his foot in the door with the Eagles in 2000 as salary cap/staff counsel, and has since worked his way up the ladder.

From 2008-09, Roseman served as the team's vice president of player personnel. In that role, he managed the college scouting staff, organized and ran draft meetings, and scouted the top college prospects throughout the country.

Roseman was elevated to director of football administration in 2003 and to vice president of football administration in 2006. In that role, he worked in the personnel department evaluating players around the NFL and for the draft. He also represented the team to the NFL on contract, salary cap, and player personnel matters.

In 2007, Roseman was invited to participate in the NFL-Stanford Program for managers at the Stanford Graduate School of Business, a program developed by the NFL to promote development of leaders within the league.

Roseman is also active in the Philadelphia-area community, contributing to a variety of initiatives involving military and children. In fact, he was named Honorary Commander for the Joint Base Mc-Guire-Dix-Lakehurst for his continued efforts with the military. His charitable endeavors have benefited the Alex's Lemonade Stand Foundation, the Boys & Girls Clubs of America, USA Football, Pop Warner and Cop Wheels. He is also a member of the Governing Body of the Global Sports Management Summit.

Born in Brooklyn, NY, Roseman earned his bachelor's degree from the University of Florida before earning a JD degree from Fordham Law School. Howie and his wife, Mindy, reside in suburban Philadelphia with their four children.

ROSEMAN'S 2016 OFFSEASON

- January 18 Named Doug Pederson as head coach
- January 25 Signed TE Zach Ertz to a five-year contract extension through 2021
- January 26 Agreed to terms with TE Brent Celek on a three-year contract through 2018
- January 29 Agreed to terms with T Lane Johnson on a six-year contract through 2021
- February 2 Agreed to terms with DE Vinny Curry on a five-year contract through 2020
- February 22 Agreed to terms with S Malcolm Jenkins on a five-year contract through 2020
- March 1 Agreed to terms with QB Sam Bradford on a two-year contract through 2017
- March 8 Signed CB Leodis McKelvin to a two-year contract
- March 9 Acquired a 2016 1st-round pick (8th overall) from Miami in exchange for LB Kiko Alonso, CB Byron Maxwell and a 2016 1st-round pick (13th overall) ... Acquired a 4th-round pick in 2016 from Tennessee in exchange for RB DeMarco Murray and a 4th-round pick in 2016 ... Agreed to terms with G Brandon Brooks on a five-year contract ... Agreed to terms with S Rodney McLeod on a five-year contract ... Agreed to terms with CB Ron Brooks on a three-year contract
- March 10 Signed QB Chase Daniel to a three-year contract through 2018 ... Agreed to terms with LB Nigel Bradham on a two-year contract
- March 15 Agreed to terms with CB Nolan Carroll on a one-year contract
- **April 20** Acquired a 1st-round draft pick (2nd overall) in 2016 and a 4thround pick in 2017 from Cleveland for a 1st-round draft pick (8th overall), a 3rd-round pick (77th overall) and a 4th-round pick (100th overall) in 2016, a 1st-round pick in 2017 and a 2nd-round pick in 2018
- April 28 Selected QB Carson Wentz (North Dakota State) in the 1st round (2nd overall)
- April 29 Selected G Isaac Seumalo (Oregon State) in the 3rd round (79th overall)
- April 30 Selected RB Wendell Smallwood (West Virginia) in the 5th round (153rd overall), T Halapoulivaati Vaitai (TCU) in the 5th round (164th overall), S Blake Countess (Auburn) in the 6th round (196th overall), CB Jalen Mills (LSU) in the 7th round (233rd overall), DE Alex McCalister (Florida) in the 7th round (240th overall), LB Joe Walker (Oregon) in the 7th round (251st overall)
- May 11 Named Joe Douglas as vice president of player personnel and Andy Weidl as assistant director of player personnel
- June 16 Signed DT Fletcher Cox to a six-year contract extension through 2022
- August 16 Acquired WR Dorial Green-Beckham from the Tennessee Titans in exchange for G/T Dennis Kelly
- August 23 Signed LB Stephen Tulloch to a one-year contract
- September 3 Traded QB Sam Bradford to Minnesota for a 1st-round draft choice in 2017 and a 4th-round draft choice in 2018



JOE DOUGLAS VICE PRESIDENT OF PLAYER PERSONNEL

Joe Douglas, who was hired by the Eagles as vice president of player personnel on May 11, 2016, comes to Philadelphia with 16-plus years of NFL scouting experience.

Douglas spent the 2015 season as the director of college scouting for the Chicago Bears after working on the Baltimore Ravens' personnel staff for 16 years (2000-15).

Douglas was instrumental in acquiring a number of key performers for the Ravens,

both through the draft and during the undrafted free agent signing period. Some of the players that he had a hand in obtaining included QB Joe Flacco, G Ben Grubbs, LB Pernell McPhee, LB C.J. Mosley, K Justin Tucker, CB Lardarius Webb and G Marshal Yanda. Grubbs, Mosley, Yanda and Tucker have combined for eight Pro Bowls with the Ravens.

"I have known Joe for several years and have admired his work with both the Ravens and the Bears," said Howie Roseman, Eagles executive vice president of football operations. "He is a guy that we had targeted from the outset. I feel that we are very fortunate to have him lead our player personnel department. [Ravens general manager] Ozzie Newsome and [Bears general manager] Ryan Pace spoke very highly of him and his work. He is passionate about football, passionate about scouting and he played a vital role in the success of the Ravens over the last decade."

As a member of the Ravens organization, Douglas held various posts which included serving as the club's national scout (2012-15), Southeast area scout (2009-11), East Coast area scout (2008) and Northeast area scout (2003-07). Douglas was first hired by Baltimore in 2000, where he worked as a player personnel assistant for three years. He was responsible for fall and spring scouting assignments, college workouts and draft visit coordination, managing the team's college video library and assisting the pro personnel department with special teams evaluations of club opponents and unrestricted free agents.

An All-Atlantic 10 selection, Douglas started 45 consecutive games at tackle for the University of Richmond. Following his collegiate playing career, he transitioned into a volunteer assistant coach with the Spiders' football team in 1999.

As an offensive lineman at Lee-Davis High School (Mechanicsville, VA), Douglas was recognized as a two-time all-state honoree.

He and his wife, Shannon, have two daughters, Addison and Leighton, and a son, Thomas.

DOUGLAS' CAREER TIMELINE			
1999	Richmond	Volunteer Assistant Coach	
2000-02	Baltimore Ravens	Player Personnel Assistant	
2003-07	Baltimore Ravens	Northeast Area Scout	
2008	Baltimore Ravens	East Coast Area Scout	
2009-11	Baltimore Ravens	Southeast Area Scout	
2012-15	Baltimore Ravens	National Scout	
2015-16	Chicago Bears	Director of College Scouting	
2016	Philadelphia Eagles	Vice President of Player Personnel	

EAGLES PERSONNEL DEPARTMENT

Joe Douglas, Vice President of Player Personnel Andy Weidl, Assistant Director of Player Personnel Dwayne Joseph, Director of Pro Scouting Anthony Patch, Senior Director of College Scouting Trey Brown, Director of College Scouting Mike Bradway, Assistant Director of College Scouting Joe Pannunzio, Director of Personnel Operations Chris Shea, Director of Scouting Administration/Personnel Scout Tom Donahoe, Senior Football Advisor Marty Barrett, Senior Scout Rick Mueller, Player Personnel Executive Alan Wolking, Southeast Area Scout David Hinson, Midwest Area Scout Ryan Myers, Pro/College Scout Ted Williams, Pro Scout Phil Bhaya, Pro Scout



DOUG PEDERSON | HEAD COACH



Doug Pederson was named head coach of the Philadelphia Eagles on January 18, 2016, following a three-year run as the offensive coordinator of the Kansas City Chiefs.

While with the Chiefs, Pederson helped quide the team to a 31-17 regular-season record, which included a 10-0 stretch to close out the 2015 campaign, and playoff appearances in 2013 and 2015. During Pederson's time in Kansas City, the Chiefs offense ranked first in the NFL in rushing touchdowns (54), third in yards per carry



(4.64) and seventh in total rushing yards (6,018).

Under Pederson's direction, the Chiefs excelled at protecting the football and committed the third-fewest turnovers (50) in the NFL since 2013. Over that span, Kansas City's +29 turnover differential ranked third in the league behind only Seattle (+37) and Carolina (+34), while the Chiefs were the only team to boast two seasons with at least a +12 differential (+18 in 2013 and +14 in 2015).

In 2015, Pederson helped the Chiefs rebound from a 1-5 start to win a franchise-record 11 consecutive games, including Kansas City's first playoff victory in 22 years. During the Chiefs' 2015 regularseason winning streak, which began in Week 7, the club ranked tied for first in the NFL in rushing touchdowns (14), fourth in rushing yards per game (143.8) and tied for fifth in points per game (27.8). Limited turnovers helped propel Kansas City's run, as the Chiefs committed just seven total turnovers (four INTs, three fumbles) after Week 6 and finished the 2015 regular season with the second-fewest turnovers in the league (15). Kansas City's offense showed guick-strike ability in 2015, as the Chiefs also ranked third in scoring drives of four plays or less (11 TDs for 75 points).

Kansas City acquired QB Alex Smith via trade in 2013 and the 10year veteran experienced the most productive stretch of his career under Pederson's tutelage: a three-year span during which he set a Chiefs record for wins by a starting quarterback in his first three years as a starter (30). During his three years in Pederson's offense, Smith notched three consecutive 3,000-yard seasons, threw the second-fewest interceptions among quarterbacks with at least 1,000 attempts (20) and ranked fourth among all quarterbacks with 1,183 rushing yards. Smith's 20 interceptions from 2013-15 marked the lowest three-season total of his career in years that he played more than 10 games.

Before joining Kansas City, Pederson served as the quarterbacks coach in Philadelphia from 2011-12. In his first season as the Eagles quarterbacks coach, Pederson helped QB Michael Vick become the second quarterback in NFL history to top the 3,000-yard passing and 500-yard rushing plateaus in consecutive seasons. That year, under Pederson's direction, Vick set career highs in completions (253) and passing yards (3,303) while throwing the third-most touchdowns of his career (18). Vick's yards through the air, combined with his 589 rushing yards, helped Philadelphia's offense record a then-franchiserecord 6,386 net yards (now the second-highest total) and notch a team-record 356 first downs. Additionally, the 2011 Eagles offense ranked second in the league in plays of 10-plus yards (258) and tied for second in plays of 20-plus yards (84).

Pederson began his pro coaching career as an offensive quality control coach with the Eagles in 2009 and served in that capacity through the 2010 season. In his two seasons in that role, the Eagles combined for 868 points and set single-season franchise scoring records in back-to-back years (429 in 2009 and 439 in 2010). The 2010 and 2009 scoring outputs currently rank third and fourth, respectively, in franchise history.

In 2010, Pederson assisted an Eagles offense that recorded a thenfranchise-record 6,230 net yards (now fourth), which ranked second in the NFL that season, and a then-franchise-record 439 points, which ranked third in the league. The 2010 Eagles had a propensity for big plays and ranked near the top of the league in plays of 20-plus yards (tied for first, 80), quick-strike touchdown drives (tied for first, 11) and scoring outside of the red zone (second, 139 points).

PEDERSON'S COACHING TIMELINE			
2005-08	Calvary Baptist Academy	Head Coach	
2009-10 Philadelphia Eagles		Offensive Quality Control	
2011-12	Philadelphia Eagles	Quarterbacks	
2013-15	Kansas City Chiefs	Offensive Coordinator	
2016-	Philadelphia Eagles	Head Coach	

PEDERSON'S IMPACT: CHIEFS OFFENSIVE IMPROVEMENT

OFFENSIVE CATEGORY	2012 (Year Prior)	2013 (First Year)	2013-15 (Average)
Scrimmage Yards	5,332	5,617	5,500
Net Passing Yards	2,713	3,340	3,259
Total Points	211	430	396
Scrimmage TDs	17	41	39
Passing TDs	8	24	21
First Downs	286	323	312
Total Turnovers	37	18	17
Interceptions	20	8	7
Passer Rating	63.8	88.6	91.9

During Pederson's first season coaching with the Eagles in 2009, Philadelphia's offense threw for the fifth-most passing yards in Eagles annals (4,089), which at the time ranked second in franchise history.

A 12-year NFL veteran, Pederson played quarterback for the Green Bay Packers, Miami Dolphins, Philadelphia Eagles and Cleveland Browns after originally being drafted by the Carolina Panthers in the 1995 expansion draft. Pederson was coached by three of the most successful coaches in NFL history: Don Shula, Mike Holmgren and Andy Reid. Additionally, Pederson played alongside Pro Bowl quarterbacks Brett Favre, Dan Marino, Donovan McNabb and Jim McMahon.

Pederson served as a backup quarterback for Green Bay from 1995-98 and 2001-04, and was part of Packer teams that won Super Bowl XXXI, two NFC Championships (1996 and 1997) and six division titles. Pederson made eight starts for the Browns in 2000 and logged 1,047 yards and two touchdowns on 117 completions. In 1999, Pederson made nine starts for the Eagles, completing 119 passes for 1,276 yards and seven touchdowns.

In a 1993 contest against the Eagles, Pederson was pressed into duty when Dolphins starter Scott Mitchell left the game with a shoulder injury. In the second half, he helped guide Miami to a 19-14 win that marked Don Shula's 325th career victory.

Pederson attended Northeast Louisiana (now Louisiana Monroe) where he earned four letters and was a three-year starter at quarterback. He finished his college career with 6,445 yards and 33 touchdowns on 571-of-1,032 passing. As a senior, Pederson led the Southland Conference in passing when he completed 205 of 367 passes for 2,282 yards and 10 touchdowns. In 1989, he set a school record with 619 passing yards against Stephen F. Austin. Pederson graduated from Northeast Louisiana with a B.B.A. in business management.

The Bellingham, WA, native (born January 31, 1968) earned three letters each in football, baseball and basketball at Ferndale (WA) H.S., where he was an all-league selection at quarterback, safety and kicker and finished his high school career with 1,880 yards and 19 TDs on 106-of-250 passing.

Pederson and his wife, Jeannie, have three sons: Drew, Josh and Joel. Jeannie played college basketball at Louisiana College.

COACHES CAPSULES

FRANK REICH

Offensive Coordinator

1st year in Philadelphia



- Joined the Eagles in 2016 after spending the previous three seasons with the San Diego Chargers, Served as the Chargers guarterbacks coach in 2013 and was promoted to offensive coordinator in 2014
- Helped Chargers QB Philip Rivers achieve one of the finest stretches of his career, guiding the veteran signal caller to three straight 4,000-yard passing seasons and 92 total touchdowns from 2013-15
- During his two seasons as San Diego's offensive coordinator, the Chargers ranked third in the NFL in completions (822), fourth in completion percentage (66.2) and fifth in net passing yards (8,869)
- Entered NFL coaching ranks as a coaching intern with the Colts in 2006. Was elevated to quarterbacks coach in 2009
- A former third-round draft choice of the Buffalo Bills in the 1985 NFL Draft. enjoyed a 14-year NFL playing career. Was a part of Bills teams that went to four-straight Super Bowls (1990-1993)
- Engineered the greatest comeback in NFL history, bringing the Bills back from a 32 point second-half deficit to defeat the Houston Oilers in a 1992 Wild Card game

JIM SCHWARTZ **Defensive Coordinator** 1st year in Philadelphia



- Hired by the Eagles in 2016. Boasts 22 years of NFL coaching experience
- In 2014, directed a Bills defense that allowed the second-fewest points in the NFL (16.9 ppg), notched a league-high 54 sacks, held opponents to a leaguebest 33.2 percent third-down conversion rate and allowed the second-lowest cumulative quarterback rating (74.5)
- Served as head coach of the Detroit Lions from 2009-2013. Guided the team to its first playoff berth since 1999 when he coached Detroit to a 10-6 record in 2011
- Spent 10 years with the Tennessee Titans, serving as defensive coordinator from 2001-08. Helped the Titans reach Super Bowl XXXIV and win three division titles
- Coached 7 Pro Bowlers in Tennessee: Keith Bulluck, Kevin Carter, Cortland Finnegan, Albert Haynesworth, Chris Hope, Jevon Kearse and Kyle Vanden Bosch
- Attended Georgetown, where he was a four-year letterwinner at linebacker

DAVE FIPP

Special Teams Coordinator

4th year in Philadelphia

- ranked second in the NFL in punt return average (11.4) and Darren Sproles earned his second-straight trip to the Pro Bowl
- In 2014, the Eagles ranked first in the annual Dallas Morning News special teams rankings compiled by Rick Gosselin
- Special teams accounted for a franchisebest and NFL-high seven TDs in 2014 and sent 3 players to the Pro Bowl (Sproles, rookie K Cody Parkey, LS Jon Dorenbos)
- Spent 2011-12 with Miami Dolphins as assistant special teams coach. Those units ranked 2nd (2011) and 4th (2012) in Gosselin's rankings
- Served in same capacity for the San Francisco 49ers (2008-10)
- Coached in college for 10 years at San Jose St., Nevada, Cal Poly, Holy Cross and his alma mater, Arizona
- Walked on at Arizona and played from 1994-97 as a safety and special teamer



- Rejoined Eagles staff in 2016, having previously served as the team's offensive line assistant from 2010-12. Has previously coached with Eagles Head Coach Doug Pederson in both Philly and Kansas City
- Was the assistant offensive line coach for • the Chiefs from 2013-15. In those three seasons, the Chiefs ranked first in the NFL with 54 rushing TDs
- Originally a first-round pick of the New England Patriots in 1992 (13th overall), enjoyed a six-year playing career that included stops in New England (1998-99), Jacksonville (1995), Indianapolis (1997), Kansas City (1998-99) and Philly (2000)



- Joined the Eagles staff in the 2016 offseason and enters his first year of coaching after a 15-year NFL playing career
- Originally a fourth-round pick of the Seattle Seahawks in 1996, he played for Seattle (1996-99), Chicago (2000-03) and Washington (2004-10). In his career he totaled 512 tackles, 62 sacks, 51 PDs, 15 forced fumbles and 12 fumble recoveries



JOHN DEFILIPPO Quarterbacks

1st year in Philadelphia



- Under his direction in 2015, the Eagles Hired by the Eagles in the 2016 offseason after spending the 2015 season as offensive coordinator for the Cleveland Browns
 - Prior to joining the Browns, served as the guarterbacks coach of the Oakland Raiders from 2012-14 and helped develop Raiders rookie QB Derek Carr in 2014. Under his direction. Carr led all rookies in completions (348), passing yards (3,270) and passing touchdowns (21)
 - As former guarterback himself, he starred at Radnor (PA) High School while his father. Gene, served as the athletic director at Villanova from 1993-97
 - Played collegiately at James Madison

JOE D'ORAZIO Offenisve Quality Control/ Assistant Wide Receivers 1st year in Philadelphia



- Joined the Eagles coaching staff in the 2016 offseason after coaching the tight ends at Columbia University in 2015. Also coached the tight ends at the University of Chicago in 2011 and served as a defensive grad assistant at Utah in 2012
- Was a senior assistant with the Kansas City Chiefs from 2013-14 and served as a training camp operations intern for the Eagles in 2010
- Played center at the University of Pennsylvania where he was named first-team All-Ivy twice and served as a captain as a senior in 2010
- A native of Bryn Mawr, PA, he starred at St. Joseph's Prep in Philadelphia

KEN FLAJOLE Linebackers

1st year in Philadelphia



- · Boasts 17 years of NFL coaching experience and enters his first season with the Eagles
- Has coached every defensive position in his 38-year coaching career and most recently coaching the ILBs for the Cleveland Browns in 2013
- Served as the St. Louis Rams' defensive coordinator from 2009-2011 and coached the Carolina Panthers LBs from 2003-08
- Spent 21 years coaching in the college ranks prior to entering the NFL in 1998 with the Green Bay Packers
- Played college football at Pacific Lutheran and Wenatchee Valley CC

COACHES CAPSULES

MATTHEW HARPER

Assistant Special Teams



- Enters his fourth year in Philadelphia and returns as the team's assistant special teams coach, a position he held from 2013-14 before transitioning to assistant defensive backs coach in 2015
- In 2014, the Eagles ranked first in Rick Gosselin's annual Dallas Morning News special teams ranking
- Worked as a coaching intern and graduate assistant at Oregon from 2009-12
- Played two seasons as a safety at Oregon (2006-07) after transferring from the City College of San Francisco
- Son of two-time Nebraska All-America DE and 11-year NFL vet Willie Harper

TIM HAUCK Safeties 1st year in Philadelphia



- Begins his first season on the Eagles coaching staff, but previously played for Philadelphia as a safety from 1999-2002
- Served as the defensive coordinator and CBs coach for UNLV from 2013-14
- Enjoyed a 13-year NFL playing career and appeared in 183 regular-season games. Totaled 357 tackles, 16 PDs, six FFs and four FRs. Also excelled on special teams and logged 162 career tackles
- Played in 51 games for the Eagles and logged 158 tackles on defense and 47 tackles on special teams. Started alongside Brian Dawkins in 1999 and finished second on the team with 122 tackles
- Was a two-time first-team All-American safety at Montana

GREG LEWIS Wide Receivers



- · Hired in the 2016 offseason, the former Eagles wide receiver returns to Philadelphia to coach the position that he played for the Birds from 2003-08
- · Served as an offensive assistant with the New Orleans Saints in 2015 after coaching WRs in the college ranks for three years
- Originally entered the NFL in 2003 with the Eagles as an undrafted player out of the University of Illinois
- Recorded 136 catches for 1,879 yards and eight TDs in Philadelphia and helped the Eagles reach four NFC Championship Games. Caught a 30-yard TD from QB Donovan McNabb in Super Bowl XXXIX

JUSTIN PEELLE **Tight Ends**

4th year in Philadelphia

- Enters his second season as tight ends coach after spending 2013-14 as the Eagles assistant tight ends coach
- In 2015, helped Zach Ertz set career highs in catches (75) and receiving yards (853)
- Played TE for 10 seasons in NFL with San Diego, Miami, Atlanta and San Francisco. Caught 123 passes and 12 TDs
- Drafted in 4th round in 2002 by Chargers from Oregon, where he finished with 70 career catches and 14 scores and was a four-time All-Pac 10 Academic selection

DUCE STALEY **Running Backs**

6th year in Philadelphia

- Worked with RBs DeMarco Murray and Ryan Mathews in 2015, helping the duo become the first Eagles teammates to notch six-or-more rushing TDs in a season since 2003. Also helped Mathews rank 4th in the NFL in yards per carry (5.08)
- In 2013, helped All-Pro RB LeSean McCoy become the first Eagle to lead the NFL in rushing and scrimmage yards since 1947
- Worked first two seasons in Philadelphia as an assistant special teams coach, while helping with the running backs
- Gained 5,785 yards during his 10-year NFL career with Philadelphia (1997-2003) and Pittsburgh (2004-06)
- A third-round pick of Eagles in 1997, ranks 5th on team's all-time rushing list. Is one of three Eagles to top 200 yards rushing in a game (Steve Van Buren and McCoy)
- Won a Super Bowl with Pittsburgh in 2005
- His Eagle teammates voted him offensive MVP three times (1998, 1999, and 2002)

JEFF STOUTLAND **Offensive Line**

4th year in Philadelphia

- In his three seasons with the Eagles, has coached three Pro Bowl players: Jason Peters, Jason Kelce and Evan Mathis
- Coached one of the best offensive lines in the nation at Alabama from 2011-12, including 2013 draft picks Chance Warmack, D.J. Fluker and Barrett Jones
- Helped Crimson Tide to a National Championship victory over Notre Dame in 2012
- Also coached successful offensive lines at Miami, FL (2007-10), Michigan St. (2000-06), Syracuse (1999) and Cornell (1993-96)

PRESS TAYLOR **Offensive Quality Control/** Assistant Quarterbacks 4th year in Philadelphia



- Enters his fourth season in Philadelphia with the added responsiblity of assistant QBs coach after serving as an offensive quality control coach from 2013-15
- Brother, Zac, is the offensive coordinator/ QBs coach at the University of Cincinnati
- Spent two years as a reserve QB at Marshall after transferring from Butler Community College, where he led school to two JUCO championships (2007-08)

CORY UNDLIN Defensive Backs



- A 13-year NFL coaching vet, enters his second season in Philly as DBs coach
- In his first year with the Eagles, S Malcolm Jenkins earned his first career trip to the Pro Bowl. Also helped former Eagles DB Walter Thurmond make a transition from CB to S. Helped the Birds rank 10th in the NFL in takeaways (26) and INTs (15)
- Spent three years with the Denver Broncos prior to arriving in Philadelphia and worked with three Pro Bowl DBs in 2014 -Agib Talib. Chris Harris Jr., and T.J. Ward
- Also had NFL coaching stints in Jacksonville, Cleveland and New England

DINO VASSO Defensive Quality Control/ Assistant Secondary 1st year in Philadelphia



- Enters first season with the Eagles after serving as a coaching assistant with the Kansas City Chiefs (2013-15). Worked primarily with the secondary in Kansas City
- A four-year DB at the University of New Hampshire, he started 51 consecutive games and earned 1st-team AFCA All-American honors as a senior (2010)
- A native of Crum Lynne, PA, lettered in football at Ridley H.S. in Folsom, PA

CHRIS WILSON Defensive Line



1st year in Philadelphia

- Enters his first NFL season after coaching 23 years in the college ranks. Held positions at Missouri, USC, Georgia, Mississippi State and Oklahoma among others
- Coached Jets DE Leonard Williams at USC and worked closely with Eagles Pro Bowl DT Fletcher Cox at Mississippi State
- Played collegiately at Oklahoma where he recorded 303 tackles. Was a 12th-round draft pick of the Chicago Bears in 1992



17 WR | NELSON AGHOLOR

VITALS

Height: 6-0

Weight: 198

College: USC

by Philadelphia

Date Of Birth: May 24, 1993

NFL Experience: 2nd Year

HS: Berkeley Prep (Tampa, FL)

Draft Pick: D1-15 (20th overall)

Hometown: Tampa, FL

USC SINGLE-SEASON RANKINGS RECEPTIONS

1. Marqise Lee, 2012	118
2. Robert Woods, 2011	111
3. Nelson Agholor, 2014	104
4. Keyshawn Johnson, 1995	102
5. Mike Williams, 2003	95

THREE-STEP DROP

If he could be any superhero: The Flash

First job: Cashier at PDQ

Pregame Ritual: Calls his mom on the phone to pray with her If he could play another sport, what position/team: PG, N.Y. Knicks Hobbies: Cooking. "My best meal is yellow rice, pork chops and plantains" Bucket list: Buy his parents a home in Nigeria. "They are from Nigeria and

I want to help them go back there"

Best player he has faced: "Patrick Peterson is a great competitor"

- Favorite throwback jerseys: Michael Jordan, H.S; Reggie Bush, USC; Charlie Ward, FSU
- Favorite books: Things Fall Apart by Chinua Achebe, Oh, the Places You'll Go by Dr. Seuss

Favorite quote: "The will to win is important, but the will to prepare is vital"

A first-round pick of the Eagles in the 2015 NFL Draft, Nelson Agholor started 12 of the 13 games in which he played as a rookie. He finished his collegiate career at USC with 179 catches for 2,571 yards and 20 TDs in 40 games (30 starts). Also a dangerous weapon on special teams, Agholor set a school record with four punt return touchdowns.

2016 HIGHLIGHTS

- Had four catches for 42 yards at Chi. (9/19). Recorded a career-high four receptions for 40-plus yards in back-to-back games to open the season
- Caught a 35-yard TD pass from Carson Wentz in the third quarter of the Eagles' 29-10 opening day win against the Browns (9/11). Finished with 57 yards and one TD on a career-high four receptions

PERSONAL

- Attended Berkeley Prep High School in Tampa, Florida, earning All-America honors from many sources including *Super Prep* as a senior running back, wide receiver, cornerback and safety
- In his career, notched 4,732 rushing yards, 921 receiving yards, 12 interceptions and eight kickoff return touchdowns
- As a senior in 2011, accumulated 212 carries for 1,983 yards and 28 TDs and 10 receptions for 117 yards and two touchdowns. Also racked up 35 tackles and three interceptions on defense while returning eight punts for a 32.0-yard average
- As a junior in 2010, he had 1,440 yards on offense, three INTs on defense and 323 return yards
- As a sophomore in 2009, he made All-State as he ran for 970 yards with 15 TDs and had 14 receptions for 239 yards with three TDs on offense and 31 tackles and four interceptions on defense
- As a 2008 freshman, totaled 1,400 all-purpose yards and five interceptions
- Also played basketball at Berkeley, where he averaged 12.8 points, 4.8 rebounds, 4.3 assists and 2.3 steals as a senior
- Was a communication major at USC
- Born in Nigeria and moved to the United States when he was 5 years old
- Son of Felix and Caroline, is the fourth of five children. Felix played high-level soccer in Nigeria
- Twitter: @nelsonagholor; Instagram: @nelsonagholor15

2015 HIGHLIGHTS

- Scored his first NFL touchdown on a 53-yard pass from QB Sam Bradford to give the Eagles a 14-7 second-quarter lead in a 23-20 win vs. Buf. (12/13). His 53-yarder marked the longest touchdown reception by an Eagles rookie since WR Hank Baskett recorded touchdowns of 89 and 87 yards in 2006
- Snagged a one-handed, 45-yard reception from Bradford in the second quarter at Was. (10/4)
- Started the first game of his NFL career when the Eagles opened in a three-WR set at Atl. (9/14) and made his first NFL reception

17 WR | NELSON AGHOLOR

	AGHOLOR'S CAREER STATISTICS									
RECEIVING									SNAPS	
Year	Team	GP/GS	No	Yds	Avg	Lg	TD	No	Pct	
2015	Philadelphia	13/12	23	283	12.3	53t	1	671	58%	
2016	Philadelphia	6/5	18	191	10.6	35t	1	308	80%	
Totals		19/17	39	474	12.2	53t	2			
	ADDITIONAL CAREER STATISTICS									

Fumbles/Lost: (1/1) - 2015 (1/1)

CAREER HIGHS									
Receptions	4	2x, last: 9/19/16 at Chi.							
Yards	64	10/4/15 at Was.							
Long	53t	12/13/15 vs. Buf.							

COLLEGE HIGHLIGHTS

- Compiled 3,572 all-purpose yards and 24 TDs in his career and became just the 12th Trojan to notch 2,000 receiving yards
- Totaled 540 yards on 37 punt returns (14.6 average) and set a school record with four punt return touchdowns. Also recorded 24 kickoff returns for 443 yards (18.5 average)
- Finished eighth on the USC career receptions list (179) and seventh on the career punt return yardage chart (540), becoming the only Trojan to rank among USC's career Top-8 receivers and Top-7 punt returners
- Accumulated eight 100-yard receiving games in his career, including two 200-yard performances, which is tied for the most ever by a Trojan receiver
- Started all 13 games as a junior in 2014 and led the team with 104 receptions, 1,313 yards and 12 receiving TDs (all career highs)
- Added 19 punt returns for 197 yards (10.4 average) and two TDs and nine kickoff returns for 147 yards
- Earned Associated Press third-team All-America honors and first-team All-Pac-12 honors while finishing as one of 10 semifinalists for the Biletnikoff Award for the nation's top wide receiver. Also won USC's Offensive Perimeter Player of the Year Award
- His 200-yard receiving games vs. Washington State and California in 2014 not only was the first time in a season that a Trojan has had a pair of 200-yard games, but was the first time in USC history that a receiver has had consecutive 200-yard outings
- His 104 receptions in 2014 rank third on USC's all-time single-season list and sixth in Pac-12
- As a sophomore in 2013, started all 14 games and racked up 56 receptions for 918 yards and six touchdowns. Also added 18 punt returns for 343 yards and two touchdowns, and 10 kickoff returns for 175 yards
- His 19.1 average on punt returns was a USC season record and ranked second nationally
- Made the 2013 All-Pac-12 second team as a return specialist and was an honorable-mention selection as a wide receiver
- Won USC's Offensive Perimeter Player of the Year Award and John McKay Award for competitive spirit
- Served as a key backup wide receiver, returned kickoffs and played on special teams as a true freshman in 2012

2016 GAME-BY-GAME STATISTICS

					RE	CEIVIN	G		SNAPS		
Date	Орр	W/L	GP/GS	No	Yds	Avg	Lg	TD	No	Pct	
Sep 11	Cle	W	1/1	4	57	14.3	35t	1	67	87%	
Sep 19	at Chi	W	1/1	4	42	10.5	18	0	56	78%	
Sep 25	Pit	W	1/1	3	21	7.0	11	0	52	82%	
Oct 9	at Det	L	1/1	2	27	13.5	18	0	48	79%	
Oct 16	at Was	L	1/0	3	34	11.3	18	0	42	81%	
Oct 23	Min	W	1/1	2	10	5.0	6	0	43	74%	
Oct 30	at Dal										
Nov 6	at NYG										
Nov 13	Atl										
Nov 20	at Sea										
Nov 28	GB										
Dec 4	at Cin										
Dec 11	Was										
Dec 18	at Bal										
Dec 22	NYG										
Jan 1	Dal										
Totals			6/5	18	191	10.6	35t	1	308	80%	

2015 GAME-BY-GAME STATISTICS

RECEIVING **SNAPS** Date Opp W/L GP/GS No Yds Avg Lg TD No Pct 1/1 1 5 5.0 5 Sep 14 at Atl L 0 59 80% Sep 20 1/1 12 3 31 10.3 0 76% Dal 47 L Sep 27 W 1/1 0 0 0 at NYJ ---68 93% 3 Oct 4 at Was 1/1 64 21.3 45 0 54 96% L 1/1 5 5.0 5 0 Oct 11 NO W 3/ 40% NYG W 0/0 **INACTIVE (ANKLE)** Oct 19 Oct 25 0/0 **INACTIVE (ANKLE)** at Car L Nov 8 at Dal W 0/0 INACTIVE (ANKLE) 10.7 Nov 15 Mia L 1/03 32 21 Π 53 55% Nov 22 1/1 3 3.7 7 0 ТΒ 11 54 76% L Nov 26 L 1/1 2 15 7.5 12 0 at Det 39 66% Dec 6 at NE W 1/1 0 0 0 33 54% ___ Dec 13 Buf W 1/13 62 20.7 53t 1 59 77% Dec 20 Ari L 1/1 0 0 0 57 89% ---2 Dec 26 1/1 35 0 Was L 17.5 18 68 84% 2 0 Jan 3 at NYG W 1/123 11.5 16 46 70% Totals 13/12 23 283 12.3 53t 1 671 58%

- Played in all 13 games, tallying 19 catches for 340 yards and two TDs and also returned five kickoffs for 121 yards
- Made the 2012 Scout.com Freshman All-American second team

INJURY REPORT

• Sustained an ankle injury vs. NO (10/11/15) and was rendered inactive for the following three contests vs. NYG (10/19/15), at Car. (10/25/15) and at Dal. (11/8/15)

94 DT | BEAU ALLEN

Height: 6-3

Weight: 327

VITALS

Date Of Birth: November 14, 1991 Hometown: Minnetonka, MN HS: Minnetonka College: Wisconsin NFL Experience: 3rd Year Draft Pick: D7-14 (224th overall) by Philadelphia

DID YOU KNOW?

In 2016, Allen became the first Eagle since 2008 (Dan Klecko) to play on both sides of the football in the same game. Allen played 17 snaps as a defensive tackle and four as a fullback vs. Cleveland on opening day (9/11)

THREE-STEP

DROP

In any other sport, what position would you play and what team:

Enforcer/left winger for the Philadelphia Flyers First jersey owned: Brett Favre, Green Bay Packers Biggest Pet Peeve: When people with read receipts don't text you back Favorite meal: Mom's Porcupine Meatballs (meatballs with rice inside) Favorite book: Lonesome Dove by Larry McMurtry Favorite athlete to watch now: Legendary Angler Roland Martin Three favorite throwback jerseys: Reggie White, Eagles; Reggie White,

Packers; one of the Hanson Brothers, Charlestown Chiefs (Slap Shot)

** For how big he is, he has very, very good feet. He's quick; he's very strong. He has a lot of raw ability that you like to see in a defensive tackle. **

- Eagles Center Jason Kelce

A seventh-round pick of the Eagles from Wisconsin in 2014, Beau Allen contributed as a member of the defensive line rotation in all 32 games of his first two NFL seasons. Allen, who never missed a game in college, finished his Badger career with 94 tackles and eight sacks en route to becoming a two-time All-Big Ten honorable mention selection (2012-13).

BIRDSEED

- Claims his football career was most influenced by his position coach at Wisconsin, Charlie Partridge, now the head coach at Florida Atlantic. "I thought he was a great coach and I had a lot of respect for him and the way he went about his business. I think he taught us the right way"
- In the 2016 offseason, Beau starred in a commercial for Bob's Discount Furniture along with the company's co-founder Bob Kaufman (pictured below). The store now offers a recliner named after the defensive tackle called "The Allen"



PERSONAL

- Has a Vizsla dog named Penny (short for Penelope Anne Lumpkins, Jr. Allen III)
- Nicknamed "The Polar Bear" at Wisconsin, due to his size and northern heritage
- Son of Matt and Susie Allen. Matt is a senior vice president of sales for Elizabeth Arden and Susie is a registered nurse. Matt also was the varsity spirit squad captain at Wisconsin. His brother, Jack, works in finance in New York City, and his sister, Grace, will be attending University of Wisconsin this fall after winning the state basketball championship as a senior at Minnetonka High School
- Grandfather, Fred T. Westphal, was an All-American swimmer at Wisconsin (1956-59). Uncle, John Westphal, played football for the Badgers (1980-81)
- An all-state selection by the *Associated Press* as a senior at Minnetonka HS with a team-best 89 tack-les, seven sacks, three forced fumbles, two blocked field goals and one blocked punt
- Also played hockey, lacrosse and participated in track and field in high school. Was a member of the 2009 Minnesota state champion lacrosse team



ALLEN'S CAREER STATISTICS

			TACKLES			PASS DEFENSE				FUMBLES			DEF SNAPS				
Year	Team	GP/GS	Total	Solo	Asst	TFL	Sacks	Int	Yards	Lg	TD	KD	FF	FR	Yards	Played	Pct
2014	Philadelphia	16/0	15	8	7	0	0.5	0	0		0	0	0	0	0	195	17%
2015	Philadelphia	16/2	31	19	12	1	0.0	0	0		0	1	0	0	0	343	28%
2016	Philadelphia	6/1	10	6	4	1	0.0	0	0		0	0	0	1	0	147	39%
Totals		38/3	56	33	23	2	0.5	0	0		0	1	0	1	0		

- Began playing football in 7th grade as a two-way lineman and tight end for the Minnetonka Skippers
- Was a four-time Outstanding Academic Achievement Award honoree for football
- Grew up a fan of the Green Bay Packers, Brett Favre, Mike Modano, Tiger Woods and Mike Alstott
- Hobbies include fishing, water sports, reading and playing video games
- His first job was at a pizza and pasta restaurant in Minnesota named Detello's. "It was a place right by my house. It's a mom-and-pop shop that we went to all the time growing up, so I worked there. Every time I go home, I go back there"
- Majored in management in college
- Twitter: @Beau_Allen; Instagram: beau_allen

2016 HIGHLIGHTS

- Started in place of Bennie Logan vs. Min. (10/23) and recorded three tackles, two QB pressures, and his first career fumble recovery
- Played 17 snaps as a DT and four as a FB vs. Cle. (9/11) and served as a lead blocker on a 1-yd. TD run by Ryan Mathews

NOSE FOR THE BALL AND A GUITAR

Allen played bass guitar from 7th through 9th grade for a band called THE UNZiPPED. Recalled Allen, "We were the undisputed winners of our 8th grade talent show at Minnetonka Middle School. We played classic rock like Led Zeppelin and Van Halen."



TRADITION ... ALL SEVEN LAYERS OF IT



Allen is really proud of his family tradition of having a seven-layer jello at every holiday meal. "I can't even describe how big a deal this is in our family. My mother makes it and we don't even wait for dessert to eat it. It's an appetizer."

2016 GAME-BY-GAME STATISTICS													
Date	Орр	W/L	GP/GS	S	Α	TT	Sac	Hur	KD	FF	FR	Snaps	Pct
Sep 11	Cle	W	1/0	0	1	1	0.0	0	0	0	0	17	33%
Sep 19	at Chi	W	1/0	2	0	2	0.0	0	0	0	0	11	21%
Sep 25	Pit	W	1/0	0	0	0	0.0	0	0	0	0	17	28%
Oct 9	at Det	L	1/0	0	1	1	0.0	0	0	0	0	8	13%
Oct 16	at Was	L	1/0	2	1	3	0.0	0	0	0	0	43	58%
Oct 23	Min	W	1/1	2	1	3	0.0	3	0	0	1	51	67%
Oct 30	at Dal												
Nov 6	at NYG												
Nov 13	Atl												
Nov 20	at Sea												
Nov 28	GB												
Dec 4	at Cin												
Dec 11	Was												
Dec 18	at Bal												
Dec 22	NYG												
Jan 1	Dal												
Totals			6/1	6	4	10	0.0	3	0	0	1	147	39 %

2015 GAME-BY-GAME STATISTICS

Date	Орр	W/L	GP/GS	S	Α	TT	Sac	Hur	KD	FF	FR	Snaps	Pct
Sep 14	at Atl	L	1/0	2	0	2	0.0	0	0	0	0	12	16%
Sep 20	Dal	L	1/0	0	2	2	0.0	0	0	0	0	19	22%
Sep 27	at NYJ	W	1/0	0	1	1	0.0	0	0	0	0	28	35%
Oct 4	at Was	L	1/0	3	3	6	0.0	0	1	0	0	54	64%
Oct 11	NO	W	1/0	1	0	1	0.0	0	0	0	0	21	30%
Oct 19	NYG	W	1/0	1	0	1	0.0	0	0	0	0	11	16%
Oct 25	at Car	L	1/0	0	0	0	0.0	0	0	0	0	15	25%
Nov 8	at Dal	W	1/0	1	1	2	0.0	0	0	0	0	9	12%
Nov 15	Mia	L	1/0	0	0	0	0.0	0	0	0	0	8	12%
Nov 22	TB	L	1/0	0	0	0	0.0	0	0	0	0	16	21%
Nov 26	at Det	L	1/0	1	1	2	0.0	0	0	0	0	21	29%
Dec 6	at NE	W	1/0	1	0	1	0.0	2	0	0	0	15	17%
Dec 13	Buf	W	1/0	1	0	1	0.0	0	0	0	0	18	24%
Dec 20	Ari	L	1/0	1	1	2	0.0	0	0	0	0	19	25%
Dec 26	Was	L	1/1	3	1	4	0.0	0	0	0	0	38	51%
Jan 3	at NYG	W	1/1	4	2	6	0.0	0	0	0	0	39	46%
Totals			16/2	19	12	31	0.0	2	1	0	0	343	28%

	CARE	ER HIGHS
Tackles	6	(2x - 1/3/16 at NYG)
Sacks	0.5	(11/2/14 at Hou.)

68 G JOSH ANDREWS



Date Of Birth: June 21, 1991 Hometown: Ontario, CA HS: Colony (Fontana, CA) College: Oregon State NFL Experience: 2nd Year Acquired: RFA (2014)

THREE-STEP

DROP

In any other sport, what position would you play and what team: 1st baseman for the San Francisco Giants Three favorite throwback jerseys: Shaquille O'Neal, Magic; Michael Jordan, Bulls; Nick Van Exel, Lakers First job: Host at Denny's Biggest Pet Peeve: Dirty dishes Favorite movies: Life, Ironman 1-3, Friday

Talent he'd most like to have: Play the piano

Favorite TV shows: Breaking Bad, Law & Order

Favorite Halloween costume as a kid: Jason the Red Power Ranger

A three-year starter at Oregon State, Josh Andrews spent his rookie season on the practice squad after being signed as a rookie free agent in 2014. Andrews started 25 consecutive games during his junior and senior campaigns. He earned first-team All-Mt. Baldy League accolades three times at Colony High School.

BIRDSEED

 Would be a parole officer if he were not playing football. Said Andrews, "My friend's father is a cop and my major in college [sociology] really enlightened me on all the different aspects of life. There are so many people that need direction and I would like to be that person to set them on the right path."

PERSONAL

- Enjoys playing video games in his spare time, specifically *Madden*, *NBA 2K*, *NCAA Football* and *Call of Duty*
- Favorite sports moment was winning the Hawai'i Bowl as a senior at Oregon State
- A big fan of RB Ricky Williams growing up, followed the Miami Dolphins and the San Francisco 49ers
- Lists former Oregon State teammate Stephen Paea as the best player he has ever lined up against
- A three-time first-team All-Mt. Baldy League selection at Colony High School, Andrews helped lead the school to a CIF-Central Division title as a senior, playing on both the offensive and defensive lines
- Also played basketball in high school
- Participated in the "Beavers Without Borders" trip to Ethiopia in the summer of 2012, where he helped build two houses for underprivileged families
- Son of Nate and Tanya Smith and has two siblings, Darrell and Devin
- His mother, Tanya, a respiratory therapist, has been the biggest influence on his life. "She was a single parent and had to do a lot of sacrificing for my brothers and I. She had to be both the mother and father in our household. I'm thankful for everything she has done for us."
- Twitter handle: @juiceman621
- His cousin, Daniel Drayton, played safety for Oregon State from 2004-07
- Graduated with a degree in sociology

COLLEGE HIGHLIGHTS

- Started 32 career games, including 30 in a row, for the Beavers
- As a senior in 2013, started all 13 games at left guard and was one of only two Oregon State o-linemen to start every game
- Started all 12 games at left guard as a junior in 2012

ANDREWS' CAREER SERVICE								
Regular Season								
Year	Team	GP/GS						
2015	Philadelphia	13/0						
2016	Philadelphia	0/0						
Totals		13/0						

76 G/T | ALLEN BARBRE

VITALS

Weight: 310 Date Of Birth: June 22, 1984 Hometown: Granby, MO HS: East Newton (Granby, MO) **College: Missouri Southern State NFL Experience: 9th Year** Acquired: FA 2013 Draft Pick: D4-07 (119th overall) by Green Bay

Height: 6-4

MISSOURI SOUTHERN IN THE NFL

Player (1st Year) Last Team Brandon Williams, 2013 Ravens Allen Barbre, 2007 Eagles **Richard Jordan, 1997** Lions James Thrash, 1997 Redskins Rod Smith, 1994 Broncos Mike Loyd, 1979 StL Cardinals Terry Joyce, 1976 StL Cardinals

COLLEGE ACCOLADES

2006: AFCA 1st-team All-American **AP 1st-team All-American** Football Gazette 1st-team All-American **1st-team All-Conference** 1st-team All-District/All-Region 2005: 1st-team All-Conference

THREE-STEP DROP

Talent he'd most like to have: Ability to fly If he could play another sport what team/position: Professional hunter Player he models his game after: "I really look up to and appreciate the opportunity to play with Jason Peters." First jersey: Michael Jordan, Chicago Bulls First job: Hauling hay in the summer at a local farm Hobbies: Spending time with his family, working on old cars, hunting, shed hunting with his dog Remy and Morel mushroom hunting **Favorite Philly restaurant: Del Friscos**

Favorite TV shows: Gold Rush and Street Outlaws

A versatile offensive lineman with eight years of NFL experience. Allen Barbre (pronounced BAR-ber) joined the Eagles in 2013 and emerged as a starter in his third season in Philadelphia, opening all 16 games at left guard in 2015. A former fourth-round draft pick of the Packers in 2007, Barbre was a fouryear starter at Missouri Southern State. Barbre and the Eagles agreed on a three-year contract extension during the 2014 offseason. **2016 HIGHLIGHTS** • Made a touchdown-saving tackle in the team's Week 7 win vs. Min. (10/23). Following a firstquarter interception by Eagles QB Carson Wentz, tackled Vikings S Andrew Sendejo at the Philadelphia 2-yard line to keep Minnesota out of the end zone. Three plays later, Eagles S Rodney McLeod intercepted Vikings QB Sam Bradford in the end zone to keep Minnesota off the board

BIRDSEED

- In September 2016, Barbre was inducted into the Missouri Southern Athletics Hall of Fame. As a senior in 2006, he was named a consensus All-American, All-MIAA and All-Region first-team selection as a senior in 2006.
- Barbre has rarely handled the football during his career, but he fondly remembers the last time he found the end zone. As a junior in 2005 at Missouri Southern, Barbre scored a touchdown on a 4-yard rush in the first quarter of a win vs. Truman State. Although his touchdown was the first of five on the day for the Lions, Barbre's score meant much more than the rest. On the Tuesday prior to the game, Missouri Southern Head Coach John Ware passed away from a heart attack. Ware, who played offensive line for Drake University, had spent 19 years coaching at Truman before taking the head coaching job at Missouri Southern in 2004. "As a tribute to Coach Ware, we lined up in a formation made up only of offensive lineman," recalls Barbre. "I lined up as quarterback, I took the snap from the shotgun and ran it in. It was pretty neat."

	BARBRE'S CAREER SERVICE									
F	Regular Seaso	n	Playoffs							
Year	Team	GP/GS	Year	Team	GP/GS					
2007	Green Bay	7/0	2007	Green Bay	2/0					
2008	Green Bay	8/0	2013	Philadelphia	1/0					
2009	Green Bay	10/7	Totals		3/0					
2010	Seattle	3/0	<u>Starts b</u>	y position: 2009	1: 7 at					
	Miami	0/0	RT; 2014	4: 1 at RT ; 2015 :	16 at					
2011	Seattle	4/0	LG; 2016	5 : 5 at LG						
2013	Philadelphia	15/0	First NF	L game : 9/23/0	7 vs. SD					
2014	Philadelphia	1/1	First NF	-L start: 9/13/09	vs. Chi.					
2015	Philadelphia	16/16								
2016	Philadelphia	6/6								
Totals		70/30								



RB | KENJON BARNER

Height: 5-9 VITAI S Weight: 195

Date Of Birth: April 28, 1990 Hometown: Riverside, CA HS: Notre Dame (Riverside, CA) **College: Oregon NFL Experience: 3rd Year** Acquired: T-Car (2014) Draft Pick: D6-13 (182nd overall) by Carolina

OREGON FFENSIVE RECORDS

SINGLE-GAME RUSHING YAR	DS
<u>Player</u>	Yard:
1. Kenjon Barner (2012)	321
2. LaMichael James (2011)	288
3. Onterrio Smith (2001)	285
CAREER RUSHING YARDS	

Plave

<u>Player</u>	<u>Yards</u>
1. LaMichael James (2009-11)	5,082
2. Kenjon Barner (2009-12)	3,623

2. Kenjon Barner	· (2009-12)
3. Derek Loville	1986-89)

CAREER ALL-PURPOSE YARDS

- Player **Yards** 5,869
- 1. LaMichael James (2009-11)
- 2. Kenjon Barner (2009-12)
- 3. De'Anthony Thomas (2011-13)

THREE-STEP DROP

3,296

5,848

5,345

If he could play another sport, what team/position: PG, LA Lakers Three favorite throwback jerseys: Allen Iverson, Sixers; Garrison Hearst,

49ers; Eric Dickerson, SMU

- **Biggest pet peeve: Liars**
- Hobbies: Bowling (once bowled 265), wakeboarding, water sports, camping and going to the beach
- Favorite teams/athletes growing up: Los Angeles Lakers, San Francisco 49ers, Kobe Bryant
- Favorite movies: Chasing Mavericks, Phantom of the Opera, Something Borrowed

Favorite meal: Eggs, bacon and syrup

Favorite cereal: Cap'N Crunch's Crunch Berries and Fruity Pebbles

Favorite musicians: Miguel (R&B), Cody Allen & Rascall Flatts (Country), Hoobastank and Nickelback (Alternative)

¼ Kenjon is just a hard worker. He wants to know the offense inside and out. He wants to know why the receivers are blocking a certain way, he wants to know everything there is to know about the offensive line and their calls...He's a very intelligent player. Football IQ is very high."

- Eagles WR Josh Huff

A sixth-round selection of Carolina in the 2013 NFL Draft, Kenjon Barner (pronounced Ken-Yon) was originally acquired by the Eagles from the Panthers on Aug. 19, 2014, in exchange for a conditional seventhround draft pick in 2015. Waived-injured following the 2014 training camp, the Eagles signed Barner to their practice squad on Nov. 4, 2014. A collegiate standout at the University of Oregon, Barner appeared in 49 games with 20 starts for the Ducks and finished his collegiate career ranked second in school history with 3,623 rushing yards and tied for second with 41 rushing touchdowns.

BIRDSEED

• As a senior in 2012, Barner only needed to take two electives during the fall semester to finish his degree in criminology and settled on studying yoga and ballet. Barner was interested in the effects that the two activities could have on his on-the-field performance and reaped immediate benefits of the added flexibility and balance from partaking in those classes. "I'm more in tune with the motion of my body, with the movement of it," Barner told The Oregonian in 2012. "You can definitely, definitely benefit from it."

2016 HIGHLIGHTS

- Matched his career high in rushing yards (42) and crossed the goal line for his first-career rushing touchdown in a convincing 34-3 home win vs. Pit. (9/25)
- Ran for a career-high 42 yards on four carries (10.5 avg.) in a season-opening win vs. Cle. (9/11)

2015 HIGHLIGHTS

- Hauled in career highs of five catches for 21 yards in a season-finale victory at NYG (1/3)
- Carried a career-high nine times for 39 yards and added two receptions for seven yards in a win at NE (12/6)

2013 HIGHLIGHTS (W/ CAROLINA)

Appeared in eight games with the Panthers as a rookie, rushing six times for seven yards while adding two receptions for seven yards

COLLEGE HIGHLIGHTS

- Played in 49 games (20 starts) at Oregon and finished his career ranked second in school history with 3,623 rushing yards and tied for second with 41 rushing touchdowns. Also totaled 54 catches for 591 yards and seven touchdowns
- Averaged 22.5 yards on 61 kickoff returns for 1,371 yards and one touchdown and 10.1 yards on 26 punt returns for 263 yards and one touchdown



RB | KENJON BARNER

					B	ARN	ER'	S CA	REER	STA	rist	ICS									
		RUSHING RECEIVING OFF SNAPS KIC										кіск і	RETU		ST						
Year	Team	GP/GS	Att	Yds	Yds Avg Lg TD No Yds Avg Lg TD TYS No Pct No Yds Avg I									Lg	TD	Т					
2013	Carolina	8/0	6	7	1.2	2	0	2	7	3.5	5	0	14	24	2%	2	17	8.5	17	0	0
2015	Philadelphia	10/0	28	124	4.4	19	0	9	22	2.4	12	0	146	79	7%	1	10	10.0	10	0	0
2016	Philadelphia	6/0	16	92	5.8	19	1	0	0	0.0	0	0	92	38	10%	0	0	0.0	0	0	0
Totals		24/0	50	223	4.5	19	1	11	29	2.6	12	0	252			3	27	9.0	17	0	0
								PL	AYOFI	FS											
2013	Carolina	1/0	0	0			0	0	0			0	0	0	0%	1	16	16.0	16	0	0
Totals		1/0	0	0			0	0	0			0	0			1	16	16.0	16	0	0
	ADDITIONAL CAREER STATISTICS																				
Punt Re	Punt Returns: 2015 (1-(-3)-(-3lg))																				

Fumbles/Lost: (2/1) - 2013 (1/0), 2015 (1/1)

				2016	5 GAM	E-BY	′-GA	ME	STA	TISTI	CS					
					RUSHING RECEIVING											APS
Date	Орр	W/L	GP/GS	Att	Yds	Avg	Lg	TD	No	Yds	Avg	Lg	TD	TYS	No	Pct
Sep 11	Cle	W	1/0	4	42	10.5	19	0	0	0	0.0	0	0	42	6	8%
Sep 19	at Chi	W	1/0	2	2	1.0	3	0	0	0	0.0	0	0	2	8	11%
Sep 25	Pit	W	1/0	8	42	5.3	14	1	0	0	0.0	0	0	42	12	18%
Oct 9	at Det	L	1/0	0	0	0.0	0	0	0	0	0.0	0	0	0	1	2%
Oct 16	at Was	L	1/0	2	6	3.0	6	0	0	0	0.0	0	0	6	8	15%
Oct 23	Min	W	1/0	0	0	0.0	0	0	0	0	0.0	0	0	0	3	5%
Oct 30	at Dal															
Nov 6	at NYG															
Nov 13	Atl															
Nov 20	at Sea															
Nov 28	GB															
Dec 4	at Cin															
Dec 11	Was															
Dec 18	at Bal															
Dec 22	NYG															
Jan 1	Dal															
Totals			6/0	16	92	5.8	19	1	0	0	0.0	0	0	92	38	10%

CAREER HIGHS									
Rushes	9	(12/6/15 at NE)							
Rushing Yards	42	(2x - 9/25/16 vs. Pit.)							
Rushing Long	19	(2x - 9/11/16 vs. Cle.)							
Rushing TDs	1	(9/25/16 vs. Pit.)							
Total Touches	11	(12/6/15 at NE)							
Scrim. Yards	46	(12/6/15 at NE)							

COLLEGE HIGHLIGHTS - Cont.

- Finished second in school history with 5,848 all-purpose yards and third with 300 points scored
- Recorded 13 career games with 100+ yards rushing with the Ducks
- Served as a team captain in both his junior and senior seasons
- As a senior in 2012, garnered first-team All-America honors and was a first-team All-Pac-12 Conference choice after compiling 1,767 rushing yards (the second most in school history) on 278 carries with a school-record-tying 21 rushing touchdowns
- Was named a finalist for the Walter Camp Player of the Year and Doak Walker Award, given to the nation's top running back
- Set a school record with 321 rushing yards against Southern California
- In 2011, finished second on the team with 939 rushing yards and 11 touchdowns
- As a sophomore, gained 551 rushing yards and six touchdowns on 91 carries while also returning 10 punts for 132 yards,

including an 80-yard touchdown. Also averaged 18.2 yards on 13 kickoff returns

- Was an All-Pac-10 Conference honorable mention selection as a kick returner during his freshman year after setting a school record with 1,020 yards on 41 returns, including a 100-yard touchdown
- Redshirted as a true freshman in 2008

PERSONAL

- Player he enjoyed watching most growing up: "Barry Sanders was always a guy that I could just sit back and watch all day long."
- Favorite Philadelphia sports moment was when Allen Iverson stepped over Lakers PG Tyronn Lue in Game 1 of the 2001 NBA Finals
- Pre-game ritual consists of taking a bubble bath and listening to country music the night before a game. Prior to each game, he reads The Bible

98 DE | CONNOR BARWIN

Height: 6-4

Weight: 264

VITALS

Date Of Birth: October 15, 1986 Hometown: Detroit, MI HS: University of Detroit College: Cincinnati NFL Experience: 8th Year Acquired: FA (Hou) 2013 Draft Pick: D2-09 (46th overall) by Houston

DISRUPTED Dropbacks

Since 2011

J. Watt, Hou.	121.0
J. Houston, KC	79.0
C. Barwin. Phi.	78.0
V. Miller, Den.	77.5
R. Sherman. Sea.	75.0

Disrupted Dropback = Sacks + Passes Defended + INTs + Battled Balls Source: ESPN Stats and Info

SACK LEADERS SINCE 2014

J.J. Watt, Hou	39.5
Von Miller, Den	32.5
Justin Houston, KC	29.5
Ryan Kerrigan, Was	29.0
Everson Griffen, Min	26.5
Carlos Dunlap, Cin	26.5
Connor Barwin, Phi	23.5
Chandler Jones, Arz	23.5
Elvis Dumervil, Bal	23.0
Aaron Donald, LA	23.0

THREE-STEP DROP

If he could play another sport what team/position: Forward on USA Olympic basketball team

Biggest pet peeve: Littering

First jersey owned: Joe Dumars, Detroit Pistons

Talent he'd most like to have: Be fluent in all languages

- First job: Paper boy at 8-years-old
- Favorite team/athlete growing up: Detroit Lions/Barry Sanders

Best movie seen this past year: Gleason

Funniest Eagle: By far, Troy the custodian at the NovaCare Complex

Pro Bowls: 2015

If you had one word best fit to depict Connor Barwin the football player and Barwin the man, that word would be versatile. On the field, he is best described by his coaches as the "jack of all trades," willing and able to rush the passer, set the edge on run plays or drop into pass coverage. Off the field, Barwin's foundation, Make The World Better (MTWB), exemplifies his upbringing as the son of a city manager and the civic pride he displays since growing up in Detroit, MI. A former tight end and basketball player at the University of Cincinnati, he was a 2nd-round pick of the Texans in 2009 and signed with Philadelphia as a free agent in 2013. He earned his first Pro Bowl bid in 2014 as well as a 2nd-team All-Pro berth.

CAREER HIGHLIGHTS

- Led NFC with career-high 14.5 sacks in 2014 en route to first Pro Bowl berth. Also earned 2nd-team All-Pro honors. His Pro Bowl selection was the first by an Eagles LB since 2005 (Jeremiah Trotter)
- Earned NFC Defensive Player of the Month honors in November 2014 with 6.5 sacks and 24 tackles
- Set Texans single-game record with four sacks at Jax. (11/27/11)
- Named AFC Defensive Player of the Month in November 2011 after recording 6.5 sacks in 3 games

BIRDSEED

- Barwin makes it no secret he fully integrates himself into the city he lives. "You get out of a city what you put into a city," he explained. "It's that simple. Why not take advantage of everything a city has to offer? It just makes sense to me ... My dad was a city manager, so I gained an appreciation for cities from him. He took me around different cities and pointed out all the differences and great places to go. I really got that from him and just try to embrace wherever I am."
- Serves as a spokesman and avid user of Southeastern Pennsylvania Transportation Authority (SEPTA). "I love public transportation and I love using it,"

said Barwin. "It's good for the city and it's great for the environment" ... When not taking public transportation, Barwin drives a Tesla, an electric-powered car, or rides his bicycle



- After being born completely deaf, Barwin underwent multiple surgeries until he was 12 years old to have his hearing restored
- Enjoys an interactive relationship as a spokesman for NRG Energy, a Fortune 500 power generation and retail electricity business. Barwin: "They are a very transforma-

tive company and I really like what they are doing to help our environment" ... In 2014 and 2015, he em-



barked on a multi-day trip to Haiti to help NRG install solar panels on top of an orphanage to give them reliable power ... on behalf of NRG, spoke about sports and sustainability at the 2016 SXSW conference in Austin, TX

98 DE | CONNOR BARWIN

					BAR	WIN'S	CARE	ER S	TATIS	IICS							
				т	ACKLES	;			PASS	DEFE	NSE		F	UMBL	ES	DEF S	NAPS
Year	Team	GP/GS	Total	Solo	Asst	TFL	Sacks	Int	Yards	Lg	TD	KD	FF	FR	Yards	Played	Pct
2009	Houston	16/0	18	13	5	NA	4.5	0	0		0	4	0	1	0	NA	NA
2010	Houston	1/0	0	0	0	NA	0.0	0	0		0	0	0	0	0	NA	NA
2011	Houston	16/16	47	34	13	NA	11.5	0	0		0	7	1	0	0	NA	NA
2012	Houston	16/16	65	39	26	NA	3.0	0	0		0	5	0	1	0	998	94%
2013	Philadelphia	16/16	82	51	31	9.0	5.0	1	-2	-2	0	10	1	1	0	1128	94%
2014	Philadelphia	16/16	83	52	31	17.5	14.5	0	0		0	6	2	0	0	1007	97%
2015	Philadelphia	16/16	79	47	32	8.0	7.0	0	0	0	0	8	1	0	0	1054	87%
2016	Philadelphia	6/6	17	11	6	1.0	2.0	0	0	0	0	0	1	0	0	285	76%
Totals		103/86	391	247	144	35.5	47.5	1	-2	-2	0	40	6	3	0		
							PLAY	OFFS									
2011	Houston	2/2	5	5	0	NA	0.0	0	0	0	0	0	0	0	0	NA	NA
2012	Houston	2/2	9	5	4	NA	0.0	0	0	0	0	1	0	0	0	116	100%
2013	Philadelphia	1/1	6	3	3	0.0	0.0	0	0	0	0	1	0	0	0	72	100%
Totals		5/5	20	13	7	0.0	0.0	0	0	0	0	2	0	0	0		
						CA	REER	HIGH	IS								
Tackles	Fackles: 12 (2 times) last 12/7/14 vs. Sea.							Interceptions: 1 (11/3/13 at Oak.)									
Sacks: 4 (11/27/11 at Jax.)							Force	ed Fumb	les: 1	(6 time	es) las	t 10/2	3/16 v	s. Min.			



M	MULTI-SACK GAMES (7)										
Sacks	Date	Орр									
4.0	11/27/11	at Jacksonville (W)									
3.5	11/10/14	vs. Carolina (W)									
3.0	10/12/14	vs. N.Y. Giants (W)									
2.0	12/6/15	at New England (W)									
2.0	11/23/14	vs. Tennessee (W)									
2.0	10/5/14	vs. St. Louis (W)									
1.5	11/13/11	at Tampa Bay (W)									



			2	016	GAM	E-B)	-GA	MES	TA	rist	ICS					
Date	Орр	W/L	GP/GS	S	Α	TT	Sac	Hur	Int	Yds	Lg	KD	FF	FR	Snaps	Pct
Sep 11	Cle	W	1/1	2	0	2	1.0	1	0	0	0	0	0	0	36	69%
Sep 19	at Chi	W	1/1	0	0	0	0.0	1	0	0	0	0	0	0	41	79%
Sep 25	Pit	W	1/1	1	0	1	0.0	3	0	0	0	0	0	0	47	78%
Oct 9	at Det	L	1/1	2	3	5	0.0	1	0	0	0	0	0	0	52	85%
Oct 16	at Was	L	1/1	1	3	4	0.0	1	0	0	0	0	0	0	60	81%
Oct 23	Min	W	1/1	5	0	5	1.0	1	0	0	0	0	1	0	49	64%
Oct 30	at Dal															
Nov 6	at NYG															
Nov 13	Atl															
Nov 20	at Sea															
Nov 28	GB															
Dec 4	at Cin															
Dec 11	Was															
Dec 18	at Bal															
Dec 22	NYG															
Jan 1	Dal															
Totals			6/6	11	6	17	2.0	8	0	0	0	0	1	0	285	76 %



NFL PLAYER OF THE MONTH HONORS

2014 NFC November Defensive POM	6.5 sacks and 24 tackles
2011 AFC November Defensive POM	6.5 sacks and 16 tackles

MTWBPROJECT.ORG

Barwin takes it to heart when he talks about his goal of making the world a better place. His foundation, MTWB, has hosted three concerts since 2014 that have raised over \$685,000 to revitalize neighborhood parks in the city of Philadelphia -- Ralph Brooks Park in South Philadelphia in 2014, Smith Playground in South Philadelphia in 2015, and Waterloo Play-ground in Northwest Philadelphia in 2016.

53 LB NIGEL BRADHAM

Height: 6-2 Weight: 241

Weight: 241 Date Of Birth: September 4, 1989 Hometown: Crawfordville, FL HS: Wakulla (Crawfordville, FL) College: Florida State NFL Experience: 5th Year Acquired: FA (Buf) 2016 Draft Pick: D4a-12 (105th

overall) by Buffalo

VITALS

BRADHAM'S CAREER YEAR (2014 BILLS)

Total Tackles 102
Solo Tackles65
Tackles for Loss 6.0
Sacks2.5
Interceptions1
Forced Fumbles2

THREE-STEP DROP

First job growing up: Stocked frozen foods in the dairy department at Winn-Dixie. "I quit after three days. It was too cold, man!" NFL players he looked up to growing up: Derrick Brooks and Ray Lewis Why he chose to attend Florida State: Despite having offers from virtually every Division I program, FSU was Bradham's "dream school." Bradham grew up watching Seminoles football.

"Welcome to the NFL" moment: Having to hit former NFL fullback Vonta Leach his rookie year. "I was sore after that one."

Unique offseason training methods: Boxing and yoga

- Three favorite throwback jerseys: Deion Sanders, Atlanta Falcons; Derrick Brooks, Tampa Bay Buccaneers; Dick Butkus, Chicago Bears
- If he could play another sport, what position/team: Either first or third base for the Miami Marlins

He's a physical kid and he's got good size. With the spread formations now, a lot of the linebackers are smaller than we would like. But he's got good size. He's got good straightline speed and is a great special teams player. I think he covers better than any starter I've ever seen on special teams.¹¹

- Former Bills and Current 49ers Scout Darrell Moody

Nigel Bradham signed a two-year contract with the Eagles in the 2016 offseason and comes to Philadelphia after spending the first four years of his NFL career with the Buffalo Bills. Originally a fourth-round selection of the Bills in the 2012 NFL Draft, Bradham (pronounced BRAD-em) has played in 57 career games (38 starts) and has compiled 244 tackles (155 solo) and 3.5 sacks. A four-year letterman at Florida State, Bradham was the Seminoles' leading tackler in three consecutive seasons (2009-11) and earned All-ACC honorable mention honors as a senior team captain in 2011.

2016 HIGHLIGHTS

- Produced 8 tackles (6 solo), 1 sack and 1 pass defensed in the 21-10 victory vs. Min. (10/23)
- Recorded a season-high 9 tackles (2 solo) while adding 1 pass defensed at Was. (10/16)
- Totaled a season-high 6 tackles (5 solo), including 2 TFL, and one fumble recovery at Det. (10/9)
- Registered 4 solo tackles, including 1 TFL, in the 34-3 win vs. Pit. (9/25)
- In the Monday Night Football victory at Chi. (9/19), intercepted Bears QB Jay Cutler in the third quarter and returned it 28 yards to Chicago's 2-yard line to set up a Carson Wentz-to-Trey Burton passing TD
- In his debut game witih the Eagles, produced five tackles (four solo) vs. Cle. (9/11). Has registered five-plus tackles in four of his last five games dating back to 2015

BIRDSEED

• Entered the NFL with Eagles teammate CB Ron Brooks in 2012, when the pair of defenders were drafted by the Buffalo Bills in the fourth round. In the 2016 offseason, Bradham and Brooks signed contracts with the Eagles one day apart

PERSONAL

- Was a consensus five-star prospect and earned Parade All-American honors after finishing his career at Wakulla High School (Crawfordville, FL) with over 430 tackles and 20 sacks
- As a senior in 2007, earned first-team 3A All-State honors and was named the *Tallahassee Democrat* All-Big Bend Defensive Player of the Year after compiling 145 tackles, eight sacks and four interceptions. Was also a finalist for the 2008 U.S. Army Player of the Year Award and earned a spot in the U.S. Army All-American Bowl

53 LB NIGEL BRADHAM

					BR/	ADHA	M'S CA	REEF	R STAT	ISTIC	CS							
				T	ACKLES	;			PASS	DEFE	NSE		F	UMBL	ES	DEF SI	NAPS	ST
Year	Team	GP/GS	Total	Solo	Asst	TFL	Sacks	Int	Yards	Lg	TD	KD	FF	FR	Yards	Played	Pct	Т
2012	Buffalo	16/11	47	27	20	2.0	0.0	0			0	1	0	1	0	395	36%	10
2013	Buffalo	16/2	38	21	17	1.0	0.0	0			0	0	0	0		285	25%	13
2014	Buffalo	14/14	102	65	37	6.0	2.5	1	0	0	0	7	2	0	0	805	74%	1
2015	Buffalo	11/11	57	42	15	4.0	1.0	0			0	4	0	0		728	67%	1
2016	Philadelphia	6/6	33	22	11	3.0	1.0	1	28	28	0	3	0	1		355	95%	1
Totals		63/44	276	176	100	16.0	4.5	2	28	28	0	15	2	2	0			26

			2	016	GAM	E-BY	-GA	ME S	TAT	rist	ICS					
Date	Орр	W/L	GP/GS	S	Α	TT	Sac	Hur	Int	Yds	Lg	KD	FF	FR	Snaps	Pct
Sep 11	Cle	W	1/1	4	1	5	0.0	0	0			0	0	0	51	100%
Sep 19	at Chi	W	1/1	1	0	1	0.0	0	1	28	28	1	0	0	50	96%
Sep 25	Pit	W	1/1	4	0	4	0.0	0	0			0	0	0	56	93%
Oct 9	at Det	L	1/1	5	1	6	0.0	0	0			0	0	1	48	79%
Oct 16	at Was	L	1/1	2	7	9	0.0	0	0			1	0	0	74	100%
Oct 23	Min	W	1/1	6	2	8	1.0	1	0			1	0	0	76	100%
Oct 30	at Dal															
Nov 6	at NYG															
Nov 13	Atl															
Nov 20	at Sea															
Nov 28	GB															
Dec 4	at Cin															
Dec 11	Was															
Dec 18	at Bal															
Dec 22	NYG															
Jan 1	Dal															
Totals			6/6	22	11	33	1.0	1	1	28	28	3	0	1	355	95%

C	AREE	R HIGHS
Tackles	13	9/21/14 vs. SD
Sacks	1.5	9/28/14 at Hou.



PERSONAL - Cont.

- Graduated from Florida State in December 2011 with a degree in social science
- Twitter: @NigelBradham_13

2015 HIGHLIGHTS (WITH BUFFALO)

- Started all 11 games that he played and totaled 57 tackles (42 solo), including four TFLs, one sack and four passes defensed
- His 57 tackles marked the fourth-highest total on the team before he sustained an ankle injury vs. KC (11/29) and missed the remainder of the season
- Tied a season high with eight tackles (seven solo), including two for a loss, and a pass defensed against NYG (10/4)
- Notched a team-high eight tackles (seven solo), one sack and two QB hits in a season-opening victory vs. Ind. (9/13)

2014 HIGHLIGHTS (WITH BUFFALO)

- Had a career year while playing under current Eagles defensive coordinator Jim Schwartz. Started all 14 games in which he played and set career highs in tackles (102), tackles for loss (six), sacks (2.5), QB hits (six), passes defensed (seven) and forced fumbles (two). Also recorded the first INT of his career
- Notched 12 tackles (9 solo), the 2nd-highest single-game total of his career, and added a sack and PBU vs. Cle. (11/30).

- Tallied 11 total takedowns for the second time in three weeks, contributing 10 solo tackles, a pass defensed and a forced fumble in a win at NYJ (10/26).
- Recorded 11 tackles (seven solo) vs. NE (10/12)
- Posted a career-high 1.5 sacks, the first two QB takedowns of his career, when he dropped Texans QB Ryan Fitzpatrick twice at Hou. (9/28). Also snagged the first interception of his career when he picked off Fitzpatrick on the first play of the second half
- Notched a career-high 13 tackles vs. SD (9/21)


2013 HIGHLIGHTS (WITH BUFFALO)

- Played in all 16 games (two starts) and compiled 38 tackles (21 solo). Posted a career-high 13 special teams tackles
- Made his second start of the year in the season finale at NE (12/29) and recorded a season-high nine tackles
- Earned his first start of the season at TB (12/8) and tied for the team lead with six tackles (four solo)
- Led the Bills with three special teams tackles vs. Atl. (12/1) and added two tackles on defense

56 DE | BRYAN BRAMAN

Height: 6-5 Weight: 241

Date Of Birth: May 4, 1987 Hometown: Spokane, WA HS: Shadle Park (Spokane, WA) College: West Texas A&M NFL Experience: 6th Year Acquired: FA (Hou) 2014 Draft Pick: Undrafted



2016 EAGLES SPECIAL TEAMS SNAP LEADERS

- 1. Bryan Braman 127 (79%)
- 2. Chris Maragos 126 (79%)
- 3. Najee Goode 109 (68%)

2015 EAGLES SPECIAL TEAMS SNAP LEADERS

- 1. Bryan Braman..... 428 (86%)
- 2. Trey Burton 420 (84%)
- 3. Chris Maragos..... 387 (77%)
- 4. Najee Goode...... 349 (70%)
- 5. E.J. Biggers 302 (60%)

THREE-STEP DROP

Hobbies: Spending time with his daughter, Blakely Talent he'd like to have: Ability to play the guitar and piano If he could play another sport what team/position: Decathlete, Team USA If he could be any superhero, he would be: Superman His most interesting man in the world: Stephen Hawking Best player he has faced: Jason Peters in practice Three items needed on deserted island: A knife, a pot and flint First jersey: Gary Payton, Seattle Supersonics Funniest Eagle: Jon Dorenbos Favorite athletes growing up: Brett Favre and Reggie White

¹¹He's a war-daddy, man. When I think special teams, I think Bryan Braman. He's all out on every play.¹¹

- Eagles Punter Donnie Jones

Bryan Braman originally signed with the Houston Texans as a rookie free agent in 2011 and has emerged as a proven force on special teams over the course of his career. Braman signed a two-year deal with the Eagles prior to the 2014 season and signed a one-year extension in the 2015 offseason that will keep him in Philadelphia through 2016. Braman has served as a "core four" special teams player with the Eagles, providing leadership on a unit that has accounted for 12 touchdowns from 2014-16.

CAREER HIGHLIGHTS

- Has 50 special teams tackles in 88 career games
- Was named a Pro Bowl alternate and to USA Today's All-Joe Team in 2012 after leading the Texans with 16 special teams tackles and notching a franchise-best two blocked punts
- Blocked a Pat McAfee punt in the second quarter vs. Ind. (12/16/12) and ran it back 8 yards for his first-career touchdown

2016 HIGHLIGHTS

- Tallied his 50th career special teams tackle in a win vs. Min. (10/23) and helped block for WR Josh Huff as he returned a kickoff 98 yards for a touchdown. Huff's return touchdown marked the first time in franchise history that the Eagles returned kickoffs for touchdowns in back-to-back games
- Paved the way for Eagles RB Wendell Smallwood to return a kick for a touchdown at Was. (10/16)
- Recorded his first special teams tackle of the season in a Week 3 win vs. Pit. (9/25)

BIRDSEED

- Prior to landing his first NFL job as a rookie free agent with the Houston Texans in 2011, Braman thought his football career was over. "After I got kicked out of Idaho, I was making concrete railroad ties for a year, just back-breaking work. It was tough." Braman went to West Texas A&M in 2009 after a two-year stint at Long Beach City College. He originally went to Idaho, where he was a redshirt freshman in 2006. "The bottom line is I was just immature and got caught up in bad things. It was an eye-opening experience for me and really forced me to grow up. I think going through that ultimately made me a better person. I'm so much more appreciative of everything I have now."
- Claims to get his size from his late grandfather, Ivan Cecil Braman, a WWII veteran who was a whopping 7-foot-4 and 360 pounds
- Was heavily recruited out of Shadle Park (WA) H.S. as a standout track star. Competed in the 4x100 relay, high jump, long jump and javelin. Has considered training for the javelin following his football career and would love to have the chance to throw in the Olympics for Team USA

56 DE | BRYAN BRAMAN

					BR	AMAN	'S CAF	REER	STAT	STIC	S							
				T	ACKLES	;			PASS	DEFE	NSE		F	UMBL	ES	DEF S	NAPS	ST
Year	Team	GP/GS	Total	Solo	Asst	TFL	Sacks	Int	Yards	Lg	TD	KD	FF	FR	Yards	Played	Pct	Т
2011	Houston	16/0	1	0	1	1.0	0.5	0	0		0	0	0	1	0	NA	NA	7
2012	Houston	14/0	6	4	2	0.0	0.0	0	0		0	0	0	0	0	61	6%	16
2013 Houston 16/0 0 0 0 0 0.0 0.0 0 0 0														0	0	17	2%	8
2014 Philadelphia 16/0 0 0 0 0 0.0 0.0 0 0 0 0													0	0	0	9	1%	8
2015	Philadelphia	16/0	1	1	0	1.0	1.0	0	0		0	0	0	0	0	15	1%	7
2016	Philadelphia	6/0	0	0	0	0.0	0.0	0	0		0	0	0	0	0	1	0%	2
Totals		84/0	8	5	3	2.0	1.5	0	0		0	0	0	1	0			48
							PLA	YOFF	S									
2011	Houston	2/0	0	0	0	0.0	0.0	0	0		0	0	0	0	0	NA	NA	1
2012	Houston	2/0	0	0	0	0.0	0.0	0	0		0	0	0	0	0	0	0%	1
Totals		4/0	0	0	0	0.0	0.0	0	0		0	0	0	0	0			2
					ADI	DITON	AL CA	REEF	R STAT	ISTIC	S							

Touchdowns: (1) - Blocked a Pat McAfee punt and returned it 8 yards vs. Ind. (12/16/12)

Blocked Punts: (3) - 2014 [at GB - 11/16 (Tim Masthay]]; 2012 [vs. GB - 10/14 (T. Masthay]], [vs. Ind. - 12/16 (Pat McAfee]]

Special Teams Fumble Recoveries: (1) - 2015 vs. Buf. (12/13)

		2	016 G	AME	-BY-	GAM	E ST	ATIS	STIC	S			
Date	Орр	W/L	GP/GS	S	Α	TT	Sac	Hur	KD	FF	FR	Snaps	Pct
Sep 11	Cle	W	1/0	0	0	0	0.0	0	0	0	0	1	2%
Sep 19	at Chi	W	1/0	0	0	0	0.0	0	0	0	0	0	0%
Sep 25	Pit	W	1/0	0	0	0	0.0	0	0	0	0	0	0%
Oct 9	at Det	L	1/0	0	0	0	0.0	0	0	0	0	0	0%
Oct 16	at Was	L	1/0	0	0	0	0.0	0	0	0	0	0	0%
Oct 23	Min	W	1/0	0	0	0	0.0	0	0	0	0	0	0%
Oct 30	at Dal												
Nov 6	at NYG												
Nov 13	Atl												
Nov 20	at Sea												
Nov 28	GB												
Dec 4	at Cin												
Dec 11	Was												
Dec 18	at Bal												
Dec 22	NYG												
Jan 1	Dal												
Totals			6/0	0	0	0	0.0	0	0	0	0	1	0%

(CAREE	R HIGHS
Tackles	2	2x - 12/10/12 at NE
Sacks	1.0	10/11/15 vs. NO



BIRDSEED - Cont.

- While at Long Beach City College (2007-08), modeled for *Abercrombie & Fitch* and did casting calls in L.A.
- Is interested in pursuing a degree in business management following his playing career

PERSONAL

- Was a standout defensive end and track athlete at Shadle Park (WA) High School. Was a two-star recruit according to *Rivals.com*
- Began playing football in 7th grade for the Shaw Jaguars
- Has a daughter, Blakely
- Son of Tina Braman-Fields and Robert Dire. Has two sisters, Alyssa and Marissa

2015 HIGHLIGHTS

- Played a team-high 428 snaps on special teams, contributing on 86 percent of special teams plays
- Recovered a muffed punt in the second quarter of a win vs. Buf. (12/13). Following the fumble recovery, QB Sam Bradford connected with WR Nelson Agholor for a 53-yard touchdown to give the Eagles a 14-7 lead. Also tied for the team lead in the contest with two special teams tackles
- Was part of a punt return unit that scored two touchdowns in a 35-28 win at NE (12/6), generating scores off of a blocked punt and a return. Also notched a hit on Patriots QB Tom Brady
- Led the team with three special teams tackles vs. Mia. (11/15)
- Recorded the first full-sack of his career when he dropped Saints QB Drew Brees for an 11-yard loss in a win vs. NO (10/11)

79 G BRANDON BROOKS

Height: 6-5 Weight: 335

Date Of Birth: August 19, 1989 Hometown: Milwaukee, WI HS: Riverside University (Milwaukee, WI) College: Miami (Ohio) NFL Experience: 5th Year Acquired: FA (Hou) 2016 Draft Pick: D3b-12 (76th overall) by Houston

COLLEGE ACCOLADES

2011: 2nd-team All-MAC East-West Shrine Game 2010: 2nd-team All-MAC 2009: 2nd-team All-MAC 2008: RedHawks Freshman of the Year

THREE-STEP DROP

First jersey: Ray Allen (Milwaukee Bucks)

If he could be any superhero: Deadpool, The Flash or Wolverine Player he models his game after: Larry Allen Best players he has faced: Geno Atkins and Ndamukong Suh First job: Worked on the grounds crew at Miami: Landscaped & poured concrete Hobbies: Golfing, reading, continuing his education Biggest pet peeve: When people talk during TV shows Favorite Halloween costume: The Black Ranger from *Power Rangers* Favorite three throwback jerseys: Reggie White (Eagles), Satchel Paige

and George Gervin

Favorite books: Zero to One by Peter Thiel, Outliers by Malcolm Gladwell and The Road to Character by David Brooks

Favorite Philadelphia restaurant: Ralph's Italian Restaurant

¹⁴ Big, strong, athletic, road grater-type, nasty mentality and demeanor. He's a guy that can get out on the perimeter and run. He's smart. He has all the things that you look for in a guard... He's a leader and a guy that has a lot of games under his belt.¹¹

- Eagles Head Coach Doug Pederson

Originally a third-round draft pick of the Houston Texans in 2012, Brandon Brooks signed a five-year contract with the Eagles as a free agent during the 2016 offseason. Brooks spent the first four years of his career with the Texans and appeared in 53 games with 45 starts -- 44 at RG and 1 at LG -- including playoffs. A four-year letterman at Miami University (Ohio), Brooks played in 45 games and made 41 starts for the RedHawks and was a three-time All-Mid Conference second-team selection.

BIRDSEED

- Brandon took up football at the age of 12 when he played tight end and middle linebacker for the Rlverside Tigers. He cites his former neighbor, Jarrod Johnson, as the biggest influence on his football career. Johnson, a former offensive linemen himself, played with the San Diego Chargers, the Pittsburgh Steelers and the Sacramento Surge of the World League. The two still talk to this day
- An avid fan of Wisconsin sports, Brandon's favorite teams growing up were the Green Bay Packers, Milwaukee Brewers and Milwaukee Bucks. His favorite athletes as a kid were Ray Allen, Sam Cassell, Brett Favre, Ahman Green and Glenn Robinson. The first jersey he ever owned was a Ray Allen Bucks jersey. If he could play another professional sport, he would want to be a pitcher for the Brewers

2015 HIGHLIGHTS (WITH HOUSTON)

• Started all 14 games that he played for Houston, opening 13 contests at right guard and making a spot start at left guard in a Week 6 win at Jax. (10/18). Also started at right guard in the Texans' Wild Card game vs. KC (1/9)

	BROOK	S' CAF	REER SERVICE							
F	Regular Seaso	n		Playoffs						
Year	Team	GP/GS	Year	Team	GP/GS					
2012	Houston	6/0	2012	Houston	2/0					
2013	Houston	15/15	2015	Houston	1/1					
2014	Houston	15/15	Totals		3/1					
2015	Houston	14/14	<u>Starts b</u>	y position: 2013	3: 15 at					
2016	Philadelphia	6/6	RG; 201	4: 15 at RG, 201	5: 13 at					
Totals		56/50	RG, 1 at LG (1 at RG in playoffs),							
			2016: 6 at RG							
			First NF	•L game: 11/22/	12 at Det.					
			First NF	L start: 9/9/13	at SD					

33 CB RON BROOKS

VITALS

Height: 5-10 Weight: 190

Date Of Birth: October 16, 1988 Hometown: Irving, TX HS: MacArthur (Irving, TX) College: LSU NFL Experience: 5th Year Acquired: FA (Buf) 2016 Draft Pick: D4b-12 (124th overall) by Buffalo

NOTABLE LSU SECONDARY TEAMMATES IN THE NFL

<u>Player</u>	<u>Team</u>
Morris Claiborne	Cowboys
Jalen Collins	Falcons
Tyrann Mathieu	Cardinals
Patrick Peterson	Cardinals
Eric Reid	49ers
Tharold Simon	Seahawks

THREE-STEP DROP

If he could play another sport, what team/position: Outfield, NY Yankees Three favorite throwback jerseys: Jerry Rice, 49ers; Warren Moon, Oilers; Fred Taylor, Jaguars

Left starstruck: While in attendance for Beyonce's June 2016 concert at Lincoln Financial Field

Biggest pet peeve: Ignorance

Nickname: Hollywood

Pet: A blue nose pitbull named Jaxx

Favorite meal: Tamales

A unique favorite meal: Raw spaghetti

Favorite movies: Paid In Full, Shottas Favorite TV show: Swamp People

Favorite music: Hip-hop, R&B and Gospel

He has great speed and he's violent at the point of attack. He can play inside, can play outside...He's been a gunner and a jammer. He'll be one of your fastest guys down on kickoffs.¹¹ - LSU Head Coach Les Miles

A five-year veteran, Ron Brooks signed a three-year contract with the Eagles in the 2016 offseason after spending the first four years of his career with the Buffalo Bills. Originally a fourth-round pick of the Bills in the 2012 NFL Draft, Brooks appeared in 47 games with three starts for Buffalo, racking up 46 tackles and seven passes defensed. Also a key contributor on special teams, Brooks compiled 29 special teams tackles.

BIRDSEED

- During his tenure in Buffalo, served as the Bills' ambassador during Domestic Violence Awareness Month. Brooks has embraced this designation with great pride and plans on getting involved in similar advocacy efforts with the Eagles
- His father, Anthony Brooks, played college football at Texas A&M Commerce and spent the 1993 season on the active roster for the Chicago Bears
- Entered the NFL in 2012 with Eagles teammate LB Nigel Bradham when the pair of defenders were drafted by the Buffalo Bills in the fourth round. In the 2016 offseason, Brooks and Bradham signed contracts with the Eagles one day apart
- Was roommates with Eagles DT Bennie Logan at LSU

2016 HIGHLIGHTS

• Scooped up his first-career fumble recovery in a road win at Chi. (9/19) after DT Bennie Logan stripped the ball loose from Bears RB Jeremy Langford in the fourth quarter. The forced turnover ignited a 6-play, 46-yard Eagles drive that resulted in a Ryan Mathews rushing TD

INJURY REPORT

• Was placed on Injured Reserve on 10/24 after rupturing his right quad tendon vs. Min. (10/23)

PERSONAL

- Claims that RB Steven Jackson is the best player he has ever lined up against. In fact, his "welcome to the NFL" moment took place late in his rookie season when he had back-to-back matchups with Jackson and RB Marshawn Lynch. "I've never seen guys as big as those two," said Brooks
- In college, worked a side job as an EKG technician at a local hospital
- In his spare time, enjoys being active, spending time with his family and playing Call of Duty on PS4
- Is a devoted family man who has created a tradition of going on annual vacations with his loved ones. They most recently embarked on a getaway to Montego Bay
- Grew up watching the likes of Jerry Rice, Emmitt Smith and Troy Aikman. Is currently a fan of LeBron James and Steph Curry

					B	ROOKS	5' CARI	EER	STATIS	STICS	;							
				T	ACKLES	;			PASS	DEFE	NSE		F	UMBL	ES	DEF SNAPS		ST
Year	Team	GP/GS	Total	Solo	Asst	TFL	Sacks	Int	Yards	Lg	TD	KD	FF	FR	Yards	Played	Pct	Т
2012	Buffalo	9/2	13	12	1	0.0	0.0	0	0		0	4	0	0	0	161	27%	7
2013	Buffalo	11/0	4	3	1	0.0	0.0	0	0		0	0	0	0	0	42	5%	5
2014	Buffalo	14/1	24	22	2	2.0	0.0	0	0		0	1	0	0	0	145	15%	10
2015	Buffalo	13/0	5	5	0	1.0	0.0	0	0		0	2	0	0	0	52	6%	7
2016	Philadelphia	6/5	18	11	7	0.0	0.0	0	0		0	2	0	1	0	235	63%	1
Totals		53/8	64	53	11	3.0	0.0	0	0		0	9	0	1	0			30

2016 GAME-BY-GAME STATISTICS

			_													
Date	Орр	W/L	GP/GS	S	Α	TT	Sac	Hur	Int	Yds	Lg	KD	FF	FR	Snaps	Pct
Sep 11	Cle	W	1/1	0	1	1	0.0	0	0	0		1	0	0	38	73%
Sep 19	at Chi	W	1/1	5	0	5	0.0	0	0	0		1	0	1	42	81%
Sep 25	Pit	W	1/1	0	4	4	0.0	0	0	0		0	0	0	58	97%
Oct 9	at Det	L	1/1	2	1	3	0.0	0	0	0		0	0	0	38	62%
Oct 16	at Was	L	1/0	4	0	4	0.0	0	0	0		0	0	0	52	70%
Oct 23	Min	W	1/1	0	1	1	0.0	0	0	0		0	0	0	7	9%
PLACED ON INJURED RESERVE (RUPTURED RIG									GHT C	UAD) ON	10/2	4/16			
Totals			6/5	11	7	18	0.0	0	0	0		2	0	1	235	63%

PERSONAL - Cont.

- A dual-threat quarterback at MacArthur High School (TX), was named the District 7-5A MVP as a senior in 2006 after rushing for 1,264 yards and 19 touchdowns, while adding 882 yards and nine touchdowns through the air
- Was *Scout.com*'s No. 7-ranked wide receiver and earned a spot in the U.S. Army All-American Bowl following his senior season
- Compiled 43 receptions for 778 yards and 13 touchdowns as a junior wide receiver in 2006
- The son of Anthony and Lolette Brooks and the brother of Jazzmyn and Kaelyn. His mother is an insurance claims adjuster for MetLife
- Has a daughter, Rylan Kaelyn
- Majored in general studies at LSU

2015 HIGHLIGHTS (WITH BUFFALO)

- Played in 13 games, seeing most of his game action on special teams. Tallied five tackles and two pass breakups on defense, while tying for third on the team with seven special teams tackles
- Notched a season-high five tackles and two passes defensed in a 16-6 win vs. Dal. (12/27)

2014 HIGHLIGHTS (WITH BUFFALO)

- Played in 14 games with one start and compiled a career-high 24 tackles and one pass defensed. Also logged a career-high 10 tackles on special teams, marking the second-highest total on the team
- Started the final contest of the year at NE (12/28) and tied his career high with nine tackles in the Bills' 17-9 victory
- Logged seven tackles, marking the third-highest total of his career, at Oak. (12/21)

2013 HIGHLIGHTS (WITH BUFFALO)

- Appeared in 11 games and recorded four tackles on defense and five tackles on special teams
- Recorded three tackles and a quarterback hit in the season opener vs. NE (9/8), but sustained a foot injury that sidelined him for the following five contests

2012 HIGHLIGHTS (WITH BUFFALO)

- Began the season on Injured Reserve Designated for Return with a foot injury, but returned in early November and went on to play in nine games with two starts. Made 13 tackles and four passes defensed in his rookie campaign
- Made the first start of his NFL career vs. Jax. (12/2) and notched a career-high nine tackles and a career-high three passes defensed in the Bills' 34-18 victory over the Jaguars

COLLEGE HIGHLIGHTS

- Played in all 53 games for the LSU Tigers from 2008-11 and made three starts. Finished his collegiate career with 90 tackles, including 12.5 for a loss, 5.5 sacks and three interceptions, all of which he returned for touchdowns. Also notched 10 pass breakups, five forced fumbles and four fumble recoveries
- As a senior in 2011, recorded 30 tackles, including 6.5 for a loss, and set career highs in sacks (3.5), pass breakups (six), interceptions (two) and fumble recoveries (three)
- Was named the SEC Defensive Player of the Week after returning an interception 46 yards for a touchdown and adding four tackles, one sack, a forced fumble and a fumble recovery in a 52-3 win at Ole Miss (11/19/11). The pick-six came on Ole Miss' third play of the game and gave LSU an early 7-0 lead
- Notched an interception return for a touchdown when he picked off a pass vs. Auburn (10/22/11) and returned it 28 yards for a score
- Played in all 13 games as a junior in 2010 and logged a career-high 33 tackles. Also notched two sacks, three pass breakups, a forced fumble and the first interception of his career

29 S | TERRENCE BROOKS

Height: 5-11 Weight: 200 Date Of Birth: March 2, 1992 Hometown: Dunnellon, FL HS: Dunnellon College: Florida State NFL Experience: 3rd Year Acquired: W-Bal-16 Draft Pick: D3a-14 (79th overall) by Baltimore



2013 COLLEGE ACCOLADES

CBSSports.com All-America First Team SI.com All-America Honorable Mention All-ACC First Team (Coaches) All-ACC Second Team (Media) Originally a third-round draft pick of the Baltimore Ravens in 2014, Terrence Brooks was claimed off waivers by the Eagles on Sept. 4, 2016. Brooks appeared in 23 games in his first two seasons with the Ravens and totaled 26 tackles (22 solo) and three passes defensed. Prior to entering the NFL, Brooks played four seasons for the Florida State Seminoles and totaled 127 tackles, 15 passes defensed and five INTs in 48 games. As a senior in 2013, Brooks was a part of the No. 1 pass defense in the nation and helped the Seminoles win the BCS National Championship.

2015 HIGHLIGHTS (WITH BALTIMORE)

- Played in 12 games and totaled seven tackles (six solo) and one pass defensed
- Notched five tackles (all solo) vs. Cle. (10/11)
- Recorded his first two tackles of the season vs. Cin. (9/27)

2014 HIGHLIGHTS (WITH BALTIMORE)

- Finished his rookie campaign with 19 tackles (16 solo), two passes defensed and a fumble recovery. Sustained a season-ending knee injury and was placed on Injured Reserve on 12/17
- Set a single-game career high with six tackles (five solo) vs. Atl. (10/19)
- Logged three tackles, a pass defensed and a fumble recovery at Ind. (10/5)
- Saw his first career action on defense vs. Car. (9/28) and recorded two solo tackles

COLLEGE HIGHLIGHTS

- Appeared in 48 contests (27 starts) at Florida State and finished his four-year career with 127 tackles (89 solo), 15 passes defensed, five INTs, three forced fumbles, one fumble recovery and a sack
- Made the transition from FS to SS as a senior in 2013 and helped lead the Seminoles to a BCS National Championship title. That season, the Florida State pass defense was ranked No. 1 in the nation after surrendering just 156.6 passing yards per game. Garnered first-team All-American honors from *CBSSports.com* after starting all 13 games and totaling 56 tackles (38 solo) and two INTs
- Started all 14 games at FS as a junior in 2012 and finished the season with 52 tackles (38 solo), two INTs and four passes defensed. Also added a forced fumble and a fumble recovery

PERSONAL

- Played CB and WR at Dunnellon (FL) High School and earned All-County first-team honors on defense
- Majored in sports administration at Florida State
- Has a son named Carter

TRANSACTIONS

2014	Drafted by BAL in 3rd round
12/17/14	Placed on Injured Reserve (knee)
9/3/16	Waived by BAL
9/4/16	Acquired off waivers by PHI
., .,	

S TERRENCE BROOKS

		5' CARI	EER	STATIS	STICS	;												
				т	ACKLES	;			PASS	DEFE	NSE		F	UMBL	ES	DEF SI	NAPS	ST
Year	Team	GP/GS	Total	Solo	Asst	TFL	Sacks	Int	Yards	Lg	TD	KD	FF	FR	Yards	Played	Pct	Т
2014	Baltimore	11/0	19	16	3	NA	0.0	0	0		0	2	0	1	0	234	22%	0
2015	Baltimore	12/0	7	6	1	NA	0.0	0	0		0	1	0	0	0	65	6%	1
2016	Philadelphia	3/0	0	0	0	NA	0.0	0	0		0	0	0	0	0	0	0%	0
Totals		26/0	26	22	4	NA	0.0	0	0		0	3	0	1	0			1

2016 GAME-BY-GAME STATISTICS																
Date	Орр	W/L	GP/GS	S	Α	TT	Sac	Hur	Int	Yds	Lg	KD	FF	FR	Snaps	Pct
Sep 11	Cle	W	0/0	INACTIVE												
Sep 19	at Chi	W	1/0	0	0	0	0.0	0	0	0		0	0	0	0	0%
Sep 25	Pit	W	1/0	0	0	0	0.0	0	0	0		0	0	0	0	0%
Oct 9	at Det	L	0/0	INACTIVE												
Oct 16	at Was	L	1/0	0	0	0	0.0	0	0	0		0	0	0	0	0%
Oct 23	Min	W	0/0	INACTIVE												
Oct 30	at Dal															
Nov 6	at NYG															
Nov 13	Atl															
Nov 20	at Sea															
Nov 28	GB															
Dec 4	at Cin															
Dec 11	Was															
Dec 18	at Bal															
Dec 22	NYG															
Jan 1	Dal															
Totals			3/0	0	0	0	0.0	0	0	0		0	0	0	0	0%

CAREER HIGHS									
Tackles	6	10/19/14 vs. Atl.							
PDs	1	3x - 12/13/15 vs. Sea.							

2014 GAME-BY-GAME STATISTICS W/ RAVENS																
Date	Орр	W/L	GP/GS	S	Α	TT	Sac	Hur	Int	Yds	Lg	KD	FF	FR	Snaps	Pct
Sep 7	Cin	L	1/0	0	0	0	0.0	0	0	0		0	0	0	0	0%
Sep 11	Pit	W	1/0	0	0	0	0.0	0	0	0		0	0	0	0	0%
Sep 21	at Cle	W	0/0	INACTIVE												
Sep 28	Car	W	1/0	2	0	2	0.0	0	0	0		0	0	0	32	49%
Oct 5	at Ind	L	1/0	3	0	3	0.0	0	0	0		1	0	1	44	54%
Oct 12	at TB	W	1/0	2	0	2	0.0	0	0	0		0	0	0	49	70%
Oct 19	Atl	W	1/0	5	1	6	0.0	0	0	0		0	0	0	44	67%
Oct 26	at Cin	L	1/0	3	1	4	0.0	0	0	0		0	0	0	33	48%
Nov 2	at Pit	L	0/0	INACTIVE												
Nov 9	Ten	W	1/0	0	1	1	0.0	0	0	0		1	0	0	19	35%
Nov 24	at NO	W	1/0	1	0	1	0.0	0	0	0		0	0	0	13	18%
Nov 30	SD	L	1/0	0	0	0	0.0	0	0	0		0	0	0	0	0%
Dec 7	at Mia	W	0/0	INACTIVE												
Dec 14	Jax	W	1/0	0	0	0	0.0	0	0	0		0	0	0	0	0%
PLACED ON INJURED RESERVE (KNEE) ON 12/17																
Totals			11/0	16	3	19	0.0	0	0	0		2	0	1	234	22%

47 TE TREY BURTON

Height: 6-3

Weight: 235



Date Of Birth: October 29, 1991 Hometown: Venice, FL HS: Venice

College: Florida NFL Experience: 3rd Year Acquired: RFA (2014) Draft Pick: Undrafted

2015 EAGLES SPECIAL TEAMS TACKLES

- 1. Trey Burton 19
- 3. Najee Goode 12

FLORIDA SINGLE-GAME RANKINGS

RUSHING TDS

1t. Trey Burton (vs. Kentucky, 9/25/10)5 Tim Tebow (at S. Carolina, 11/10/07).....5

3t. Four players tied with4

POINTS IN A GAME (NON KICKER)

- 1. Trey Burton (vs. Kentucky, 9/25/10)....36
- 2. Tim Tebow (at S. Carolina, 11/10/07)...30
- 3t. Many others tied with24

THREE-STEP DROP

Desired talent: Being in a church choir

Dinner guest: His grandfather, John McClintock, who passed away when he was in high school

Player he models his game after: James Casey

Best player he has lined up against: Jordan Hicks in practice

First jersey: Dan Marino, Miami Dolphins

What he'd be doing if not in football: Financial advisor

- Funniest Eagle: Jordan Matthews
- Favorite Philly restaurants: Mixto and Prime Stache
- Favorite musicians: Lindsey Seals, Lecrae and Andy Mineo
- Favorite book: Crazy Love by Francis Chan

"Trey brings you the rare combination of a special teams player: He brings you the speed, he has the agility, he plays with the aggressiveness and he has the athletic ability. That's what you want out of your special teams players."

> - Former Eagles LB and Pro Bowl Special Teamer Ike Reese

A versatile threat in the collegiate ranks, Trey Burton originally signed with the Eagles as a rookie free agent during the 2014 offseason. Burton has been a key member of the Eagles special teams units in his first two seasons, as he recorded a blocked punt and a blocked punt touchdown return in 2014, and led the team with 19 special teams tackles in 2015.

BIRDSEED

- Works out during the offseason with teammate Nelson Agholor and his brother, Clay Burton, at the Performance Compound in Tampa, FL
- Went on a mission trip to Africa in summer 2012 and lists future trips as an item on his bucket list
- Has a great appreciation for Philadelphia's history and enjoys exploring the city in his free time. "I was never exposed to anything like this when I was growing up," explains Burton
- Claims the biggest influences on his life were a trio of mentors: his late grandfather, John McClintock, and two of his high school coaches, John Peacock and Larry Shannon. Trey grew up without a father in his life and these three men helped fill that void. "They kept me going in the right direction," said Burton. "I didn't have a father growing up, so they were my father figures through high school. If I ever needed anything or need anything to this day, I can always go to them and ask for anything."
- Burton's athleticism runs in his bloodlines, as his grandfather, Lawrence Burton, was the seventh-overall selection in the 1975 NFL Draft and also sprinted for Team USA in the 1972 Summer Olympics in Munich. Lawrence split time with New Orleans and San Diego during a five-year NFL career, hauling in 44 catches for 804 yards and seven TDs. Additionally, he placed fourth for the United States in Munich in the 200-meter final
- Runs a summer football camp in his hometown of Venice, FL
- As the son of a single mother, Trey hopes to get involved in charities that focus on helping children who grow up without fathers

2016 HIGHLIGHTS

- Made his first-career NFL start at Was. (10/16)
- Hauled in his first-career TD off a 2-yard pass from QB Carson Wentz in the third quarter at Chi. (9/19). Also totaled career highs with five receptions for 49 yards in the Monday night win

47 TE TREY BURTON

BURTON'S CAREER STATISTICS									
			RE	CEIVII		OFF S	ST		
Team	GP/GS	No	Yds	Avg	Lg	TD	No	Pct	Т
Philadelphia	15/0	0	0			0	6	1%	7
Philadelphia	16/0	3	54	18.0	43	0	63	5%	19
Philadelphia	5/1	9	80	8.9	16	1	97	25%	3
	36/1	12	134	11.2	43	1			29
ADDI	TIONAI	L CA	REE	R ST	ATIS	STIC	S		
Punt: (1) - 20	14 (at Sf	= - 9/	28 [Ar	ndy Le	e])				
Touchdowns: (1) - 2014 (27-yd blocked punt ret. at NYG - 12/28)									
: (5-10-4Lg) -	2014 (5-	-10-4	Lg)						
	Team Philadelphia Philadelphia Philadelphia Philadelphia Punt: (1) - 20 wwns: (1) - 201	Team GP/GS Philadelphia 15/0 Philadelphia 16/0 Philadelphia 5/1 Philadelphia 36/1 ADDITTONAL Punt: (1) - 2014 (at SI wms: (1) - 2014 (27-yd)	Image: style	Image: style	GP/GS No Yds Avg Philadelphia 15/0 0 0 Philadelphia 16/0 3 54 18.0 Philadelphia 16/0 3 54 18.0 Philadelphia 5/1 9 80 8.9 ADDITONAL 12 134 11.2 Punt: (1) - 2014 27-yt yt yt	GP/GS No Yds Avg Lg Philadelphia 15/0 A 40 4.0 4.0 Philadelphia 16/0 A 5.4 18.0 4.3 Philadelphia 16/0 A 8.0 8.0 16 Philadelphia 5/1 A 8.0 8.0 16 ADDITONAL CARENT 132 134 11.2 43 Punt: (1) - 2014 (at SF - SF) SF) SF) SF)	Image: Figure	Image: Figure	Image: Problem in the system Image: Problem in the system <t< td=""></t<>

2015 HIGHLIGHTS

- Finished the season with a team-high 19 special teams tackles, which is tied for the highest total by an Eagle in the regular season since 2009
- Notched two special teams tackles at NE (12/6) and was part of a unit that scored touchdowns on a blocked punt and an 83-yard return
- Notched the first two receptions of his career at Det. (11/26), including a 43-yarder in the first quarter that set up a 2-yard TD catch by TE Brent Celek
- Recorded a team-high two special teams tackles at Dal. (11/8), at Car. (10/25) and at Was. (10/4)
- Tied for the team lead with two special teams tackles at Det. (11/26), vs. NO (10/11) and at Atl. (9/14)

2014 HIGHLIGHTS

- Earned a spot on the PFWA All-Rookie team as a special teamer
- Had seven tackles on special teams on the season, including a game-high three vs. Was. (9/21)
- Returned a blocked punt 27 yards for the first touchdown of his career at NYG (12/28). Steve Weatherford's punt was blocked by James Casey
- Filled in at running back for an injured Darren Sproles vs. NYG (10/12) and rushed five times for 10 yards
- Blocked an Andy Lee punt in the end zone at SF (9/28) that was recovered for a touchdown by teammate Brad Smith. It was the first blocked punt for a TD by the Eagles since 1992

PERSONAL

- He and his wife, Yesenia, have a daughter, Ariella, and a son, Jaxon
- Son of Cindy Burton and has two brothers, Clay Burton and Jake MacFarland. Clay also played collegiately at Florida and went to training camp with the Buffalo Bills in 2015
- Passed for 1,876 yards with 18 TDs and only one INT while adding 821 yards and 22 TDs on the ground for Venice (FL) High School in 2009. Earned FSWA 5A All-State First-Team honors
- Named to the 2008 FSWA 5A All-State first team and named Team MVP and All-Area first team as a junior. Completed 80 of 133 passes for 1,399 and 12 TDs along with 919 yards and 24 TDs on the ground
- Also played basketball and ran track in high school
- Began playing football at 5 years old for the Venice Vikings
- Graduated from Florida with a degree in family, youth and community science

2016 GAME-BY-GAME STATISTICS

					RE	CEIVIN	G		SNA	PS
Date	Орр	W/L	GP/GS	No	Yds	Avg	Lg	TD	No	Pct
Sep 11	Cle	W	0/0			INA	ACTIVE	-		
Sep 19	at Chi	W	1/0	5	49	9.8	14	1	31	43%
Sep 25	Pit	W	1/0	2	19	9.5	16	0	33	51%
Oct 9	at Det	L	1/0	1	5	5.0	5	0	11	18%
Oct 16	at Was	L	1/1	1	7	7.0	7	0	9	17%
Oct 23	Min	W	1/0	0	0	0.0	0	0	13	22%
Oct 30	at Dal									
Nov 6	at NYG									
Nov 13	Atl									
Nov 20	at Sea									
Nov 28	GB									
Dec 4	at Cin									
Dec 11	Was									
Dec 18	at Bal									
Dec 22	NYG									
Jan 1	Dal									
Totals			5/1	9	80	8.9	16	1	97	25%

	CAREER HIGHS							
Receptions	5	9/19/16 at Chi.						
Yards	49	2x - 9/19/16 at Chi.						
Long	43	11/26/15 at Det.						
TDs	1	9/19/16 at Chi.						

COLLEGE HIGHLIGHTS

- Appeared in 50 games (29 starts) during his collegiate tenure, finishing his career with 720 rushing yards and 16 touchdowns on 141 carries and 107 catches for 976 yards and four touchdowns
- As a senior captain in 2013, tallied 38 receptions for 445 yards and a touchdown as a full-time wide receiver
- Appeared in 12 games (four starts) as a junior, registering 190 yards and two TDs on 29 carries and 18 catches for 172 yards and a TD
- Joined Chris Rainey as the only Gators to score both a rushing and receiving TD in the same game as a sophomore in 2010. Finished the season with 19 catches for 149 yards and one TD, while adding 125 yards and three touchdowns on 37 carries
- Named to the 2010 SEC All-Freshman Team and was named SEC Freshman Player of the Week twice during the 2010 season. Also earned a place on the 2010 SEC Academic Honor Roll
- Saw action at quarterback, fullback, tight end, wide receiver and on kick coverage while starting 11 games as a freshman in 2010. Recorded a team-high 11 rushing touchdowns on 75 carries and also led the Gators with 12 total touchdowns
- Ranked third among Florida freshmen in school history with 12 total TDs and second with 11 rushing TDs, trailing only Emmitt Smith
- Scored six touchdowns (five rushing, one receiving) in a single game against Kentucky (9/25/10), despite only touching the ball 10 times. Was only the fourth player in SEC history to score 36 or more points in a single game

TRANSACTIONS

2014 Signed by PHI as a rookie free agent

22 CB NOLAN CARROLL

Height: 6-1 VITALS Weight: 205 Date Of Birth: January 18, 1987 Hometown: Green Cove Springs, FL HS: Clay (Green Cove Springs, FL) College: Maryland NFL Experience: 7th Year Acquired: FA (Mia) 2014 Draft Pick: D5a-10 (145th overall) by Miami

2016 EAGLES DEFENSIVE LEADERS PASSES DEFENSED

1t. Nolan Carroll7Malcolm Jenkins73. Jalen Mills5

THREE-STEP DROP

Best player he's ever lined up against: WR Randy Moss Collects: Football cards Nicknames: "Nole" and "Bigs"

If he could play another sport, what team/position: Right forward, Real Madrid Three items desired on deserted island: 10 gallons of water, nice tent, food Favorite musician: Kevin Gates

Favorite personal sports moment: Breaking the high school record in the 4x100 relay and making it to the state tournament

Favorite teams growing up: Miami Dolphins and Jacksonville Jaguars

Favorite meal: Barbeque chicken

Favorite TV show: Dexter

Favorite movie: Big Trouble in Little China

A long and athletic corner, Nolan Carroll re-signed with the Eagles on a one-year deal during the 2016 offseason. Carroll registered career highs in tackles (54) and passes defensed (15) in 2015, but was placed on Injured Reserve on 11/27/15 after suffering a broken right ankle on Thanksgiving Day at Det. (11/26/15). A former fifth-round draft choice of Miami in 2010, Carroll emerged as a starter for the Dolphins in 2012 and set career highs in interceptions (three) and sacks (two) in 2013. A native of Green Cove Springs, FL, Carroll was a four-year letterman and team captain at Maryland.

BIRDSEED

- Claims the biggest influence on his career is his high school coach Ron Riddle. Said Carroll: "He had me in gym class and pretty much convinced my mom to let me play football. I wasn't allowed to play until my sophomore year of high school. I owe so much to Coach Riddle"
- Was originally recruited to Maryland as a receiver. Said Carroll: "I liked receiver, but I've always considered myself a defensive guy. I've always had that mindset. I basically begged to play corner"
- One of Carroll's favorite hobbies is restoring old cars. His most prized possession is a 1972 Cutlass. "I bought it my rookie year and have been working on it ever since," said Carroll. "It's almost where I want it to be"

2016 HIGHLIGHTS

- Compiled a season-high seven tackles (six solo) and led the defense with two passes defensed vs. Min. (10/23). Helped limit the Vikings to just 189 net passing yards
- Recorded four tackles (three solo) at Was. (10/16)
- Tied for the team lead with three passes defensed in a 34-3 win vs. Pit. (9/25)
- After his 2015 campaign was cut short due to a season-ending ankle injury, returned to the field and started at CB in the 2016 season opener vs. Cle. (9/11). Tallied two solo tackles and a team-high two passes defensed in the victory

PERSONAL

- Has a son, Nolan III
- Son of Nolan and Jennifer Carroll. Has a younger brother, Necho, and a younger sister, Nyckie
- Has a pet bulldog named Prime
- During the offseason, works out in Florida with other NFL stars, including Jets WR Brandon Mashall, Vikings QB Teddy Bridgewater, Bills TE Charles Clay, Bears WR Alshon Jeffrey and Buccaneers WR Mike Evans
- Attended Clay High School in Green Cove Springs, FL, where he was a three-year starter at wide receiver and helped his team to district titles in each of his last two seasons
- Prior to entering the NFL, last scored a touchdown as a receiver at Clay High School
- Also lettered in soccer and track
- Graduated from Maryland with a bachelor's degree in family science
- Twitter: @CarrollCity; Instagram: @carrollcity

CB | NOLAN CARROLL

	CARROLL'S CAREER STATISTICS																	
				т	ACKLES	5			PASS	DEFE	NSE		F	UMBL	ES	DEF S	NAPS	ST
Year	Team	GP/GS	Total	Solo	Asst	TFL	Sacks	Int	Yards	Lg	TD	KD	FF	FR	Yards	Played	Pct	Т
2010	Miami	13/1	1	1	0	0.0	0.0	1	1	1	0	2	0	0	0	NA	NA	3
2011	Miami	15/3	26	23	3	0.0	0.0	1	0	0	0	4	0	0	0	NA	NA	6
2012	Miami	14/10	47	41	6	2.0	1.0	0	0		0	5	1	0	0	641	57%	4
2013	Miami	16/12	46	43	3	2.0	2.0	3	24	24	0	11	0	0	0	794	69%	1
2014	Philadelphia	16/1	26	24	2	0.0	0.0	0	0		0	5	0	0	0	369	32%	11
2015	Philadelphia	11/11	54	39	15	1.0	0.0	2	18	17t	1	15	0	0	0	757	62%	2
2016	Philadelphia	6/6	22	18	4	1.0	0.0	0	0		0	7	0	0	0	366	98%	0
Totals		91/44	222	189	33	6.0	3.0	7	43	24	1	49	1	0	0			27
					ADI	DITION	IAL CA	REE	R STAT	ISTI	CS							

ADDITIONAL CAREER STATIST

Kickoff Returns: (29-700) - 2014 (2-45, long of 24); 2010 (27-655, long of 46)

Special Teams Fumble Recoveries: (1) - 2014 (1)

	2016 GAME-BY-GAME STATISTICS															
Date	Орр	W/L	GP/GS	S	Α	TT	Sac	Hur	Int	Yds	Lg	KD	FF	FR	Snaps	Pct
Sep 11	Cle	W	1/1	2	0	2	0.0	0	0	0		2	0	0	51	98%
Sep 19	at Chi	W	1/1	2	1	3	0.0	0	0	0		0	0	0	51	98%
Sep 25	Pit	W	1/1	2	1	3	0.0	0	0	0		3	0	0	60	100%
Oct 9	at Det	L	1/1	3	0	3	0.0	0	0	0		0	0	0	61	100%
Oct 16	at Was	L	1/1	3	1	4	0.0	0	0	0		0	0	0	68	92%
Oct 23	Min	W	1/1	6	1	7	0.0	0	0	0		2	0	0	75	99%
Oct 30	at Dal															
Nov 6	at NYG															
Nov 13	Atl															
Nov 20	at Sea															
Nov 28	GB															
Dec 4	at Cin															
Dec 11	Was															
Dec 18	at Bal															
Dec 22	NYG															
Jan 1	Dal															
Totals			6/6	18	4	22	0.0	0	0	0		7	0	0	366	98 %

CAREER HIGHS								
10	11/4/12 at Ind.							
1.0	3x - 12/22/13 at Buf.							
1	7x - 10/25/15 at Car.							
4	11/24/13 vs. Car.							
1	10/28/12 at NYJ							
	10							

TOUCHDOWNS (5)								
Touchdown Date Opponent								
17-yd Int. ret.	10/19/15	vs. NYG (QB Eli Manning)						



2015 HIGHLIGHTS

- Led the team in pass breakups (15) and ranked second in interceptions (two) before being placed on Injured Reserve (ankle) following Week 12. Despite the shortened season, set single-season career highs in tackles (54) and passes defensed
- Tallied three pass breakups for the second-straight game vs. Mia. (11/15)
- Notched seven tackles and three passes defensed at Dal. (11/8)
- Recorded an interception in his second-straight contest, ripping the ball away from Panthers WR Ted Ginn Jr. in midair at Car. (10/25). Also added eight tackles, including a tackle for loss
- Picked off Giants QB Eli Manning and returned the interception 17 yards for a touchdown in the first quarter vs. NYG (10/19). The touchdown was the Eagles first pick-six since CB Bradley Fletcher accomplished the feat on 11/10/14 vs. Car. and was Carroll's first TD since he was a WR in high school
- Broke up two passes and added five tackles in a win at NYJ (9/27)

2014 HIGHLIGHTS

- Ranked third on the
 - team with a career-high 11 special teams tackles
- Made his first start as an Eagle at NYG (12/28)
- In Week 16 at Was. (12/20), notched his first career fumble recovery when S Malcolm Jenkins stripped Washington WR Andre Roberts on the opening kickoff of the second half
- Matched his season high with four tackles (all solo) vs. Dal (12/14)
- Posted a team-high three special teams tackles vs. Ten. (11/23)
- Recorded a season-high four tackles (all solo) at Ari. (10/26)

2013 HIGHLIGHTS (WITH MIAMI)

- Recorded 46 tackles (43 solo) and established career highs in interceptions (three), passes defensed (11) and sacks (two), after starting a personal-best 12 games
- Picked off Bills QB Thad Lewis and had six tackles at Buf. (12/22)
- Intercepted Panthers QB Cam Newton and returned the ball 24 yards vs. Car. (11/24). The pick led to a Dolphins field goal on the ensuing drive

87 TE | BRENT CELEK

Height: 6-4

Weight: 255

VITALS

Date Of Birth: January 25, 1985 Hometown: Cincinnati, OH HS: LaSalle (Cincinnati, OH) College: Cincinnati NFL Experience: 10th Year Draft Pick: D5b-07 (162nd overall) by Philadelphia

LONGEST CURRENT TENURED ATHLETES IN PHILADELPHIA

Ryan Howard (Phils) Sept 2004 Jon Dorenbos (Eagles) Dec 2006 Brent Celek (Eagles) Sept 2007 Claude Giroux (Flyers) Feb 2008 Jason Peters (Eagles) Sept 2009

EAGLES ALL-TIME LEADERS IN RECEPTIONS

1. Harold Carmichael	589
2. Pete Retzlaff	452
3. Brian Westbrook	426
4. Brent Celek	376
5. Pete Pihos	373
6. Keith Byars	371
7. Mike Quick	363
8. DeSean Jackson	356

THREE-STEP DROP

Favorite businessperson: Elon Musk

Bucket list: Driving in a NASCAR race

First jerseys: Charles Woodson, Michigan and Jerome Bettis, Steelers If he could play another sport, what team/position: Center, Cleveland Cavaliers

First job: A janitor in his uncle's motorcycle shop

Favorite musician: Guordan Banks

Favorite TV show: Nature documentaries narrated by David Attenborough

I love players that sacrifice their personal statistics for the team and Celek leads the Eagles in that category.

- ESPN analyst Jon Gruden

One of the toughest and most reliable players in team history, Brent Celek does it all from the tight end position. He is a big target in the passing game, a relentless blocker and an unquestioned leader on the squad. Despite not being invited to the NFL Scouting Combine, Celek went on to become a 5th round pick in 2007 and developed into one of the most productive Eagle tight ends ever. He has also ingrained himself within the Philadelphia community with his philanthropic work and business acumen. After inking a new deal in 2016, Celek is signed through 2018.

CAREER HIGHLIGHTS

- Produced one of the most prolific seasons by an Eagles tight end in 2009, setting career highs in receptions (76), yards (971) and TDs (eight). These numbers were the second-highest single-season totals in team history in all three categories among tight ends. In addition, his yards and touchdown totals ranked fourth among all NFL tight ends
- Set a franchise playoff record with 10 catches, (83 yards and two TDs) in the NFC Championship game on 1/18/09 at Ari. His two TD receptions tied a team postseason record (Chad Lewis, Fred Barnett, Harold Carmichael)
- With 157 receiving yards vs. the Ravens on 9/16/12, Celek recorded the second-highest yardage output by a tight end in franchise history behind Pete Retzlaff's 204 yards vs. Was. on 11/14/65

BIRDSEED

• Founded in 2010, Celek's Take Flight Foundation has a primary goal of providing seriously ill and physically challenged children throughout Greater Philadelphia with daily support and life-changing experiences. For more information, log on to **brentcelek.org**



- Aimed to help fund the preservation of select National parks REVISIT by donating 25% of profits, Celek's REVISIT partners with local designers and artisans to offer a fine line of goods, accessories and jewelry at revisitproducts.com
- Located on the cobblestone block of Front and Chestnut in Philadelphia, Celek's restaurant, Prime Stache, offers an



extensive American bistro style menu and carefully selected craft beer and cocktails. **primestache.com**

• In 2014, Celek became the first NFL player to ever be named to *Philadelphia Business Journal's* "40 under 40" for his success in his multiple business ventures

TE | BRENT CELEK

	CELEK'S CAREER STATISTICS								
				RECEIVING OFF SNAI					
Year	Team	GP/GS	No	Yds	Avg	Lg	TD	No	Pct
2007	Philadelphia	16/4	16	178	11.1	29	1	NA	NA
2008	Philadelphia	16/7	27	318	11.8	44	1	NA	NA
2009	Philadelphia	16/15	76	971	12.8	47t	8	NA	NA
2010	Philadelphia	16/15	42	511	12.2	65t	4	NA	NA
2011	Philadelphia	16/16	62	811	13.1	73	5	NA	NA
2012	Philadelphia	15/14	57	684	12.0	34	1	862	76%
2013	Philadelphia	16/15	32	502	15.7	42	6	845	77%
2014	Philadelphia	16/15	32	340	10.6	37	1	815	69%
2015	Philadelphia	16/13	27	398	14.7	60	3	603	52%
2016	Philadelphia	6/4	5	79	15.8	24	0	200	52%
Totals		149/118	376	4792	12.7	73	30		
			PLA	YOFFS	;				
2008	Philadelphia	3/3	19	151	7.9	31t	3	NA	NA
2009	Philadelphia	1/1	3	59	19.7	26	0	NA	NA
2010	Philadelphia	1/1	2	25	12.5	16	0	NA	NA
2013	Philadelphia	1/1	2	16	8.0	24	0	41	71%

	100-YARD RECEIVING GAMES (8)										
Yds	Date	Opponent	Rec.	TDs							
157	9/16/12	vs. Baltimore (W)	s. Baltimore (W) 8								
156	12/18/11	vs. N.Y. Jets (W)	1								
134	11/15/15	vs. Miami (L)	4	0							
131	11/2/08	at Seattle (W)	6	0							
121	12/27/09	vs. Denver (W)	4	1							
116	11/10/14	vs. Carolina (W)	5	0							
104	9/27/09	vs. Kansas City (W)	vs. Kansas City (W) 8								
104	9/20/09	vs. New Orleans (L)	vs. New Orleans (L) 8 0								

BIRDSEED - Cont.

- Admits getting snubbed for the combine in 2007 was a huge motivating factor for him. Said Celek: "It ticked me off, to be honest. I thought I would be drafted higher, but it just lit a fire under me that I will always carry."
- A friend of die-hard Eagles fan and CSNBC's Mad Money host Jim Cramer, the two met for the first time for dinner in 2009 and have regularly talked about football and finance ever since
- Acquired his desire to invest and research business ventures during his college classes at Cincinnati. "I would often get bored in class and sometimes just log onto the internet during class to research companies." ... Not much has changed today as Celek uses Flip Board to keep up with all the latest news and trends in business, style, entrepreneurship, architecture and design
- Brent's No. 1 fan is his grandfather, Ed, and vice versa. "We've been very close from when he was little on up," Ed said. Brent gave his grandfather the ball from his first touchdown catch in 2007. In fact, Prime Stache, contains a photo of Ed with a mustache on the menu

2016 GAME-BY-GAME STATISTICS

					RE	CEIVIN	G		SNAPS		
Date	Орр	W/L	GP/GS	No	Yds	Avg	Lg	TD	No	Pct	
Sep 11	Cle	W	1/0	1	11	11.0	11	0	38	49%	
Sep 19	at Chi	W	1/1	0	0	0.0	0	0	53	74%	
Sep 25	Pit	W	1/1	3	61	20.3	24	0	45	69%	
Oct 9	at Det	L	1/0	0	0	0.0	0	0	23	38%	
Oct 16	at Was	L	1/1	0	0	0.0	0	0	13	25%	
Oct 23	Min	W	1/1	1	7	7.0	7	0	28	48%	
Oct 30	at Dal										
Nov 6	at NYG										
Nov 13	Atl										
Nov 20	at Sea										
Nov 28	GB										
Dec 4	at Cin										
Dec 11	Was										
Dec 18	at Bal										
Dec 22	NYG										
Jan 1	Dal										
Totals			6/4	5	79	15.8	24	0	200	52%	

	CAREER HIGHS							
Receptions	10	(12/28/10 vs. Min.)						
	10	(1/18/09 at Ari., NFC-C)						
Yards	157	(9/16/12 vs. Bal.)						
Long	73	(12/18/11 vs. NYJ)						
TDs	2	(1/18/09 at Ari., NFC-C)						
	1	(30x - 11/26/15 at Det)						

PERSONAL

- He and his wife, Celeste, reside in Philadelphia
- His parents, Steve and Debbie, own three hair salons and spas in Cincinnati named Paragon Salon
- Has two younger brothers, Garrett, who is a tight end for the San Francisco 49ers, and Tyler. Also has two younger sisters, Stephanie and Mackenzie.
- Brent and Garrett are one of eight brother combinations to both play in the NFL joining Keith and Kerry Cash, Daniel and Darren Fells, Billy and David Griggs ,Rob and Dan Gronkowski, Darryl and Gary Lewis, Ed and Irv Smith, and John and Mike Tice
- Grew up a fan of the Cincinnati Bengals as his family owned 10 season tickets. His favorite Bengal of all time is Boomer Esiason. Also enjoyed watching Notre Dame football
- Tries to model his game after one of the all-time great running backs. "I grew up watching Jerome Bettis and loved the way he played. He was a beast, the first guy never took him down. When I have the ball in my hands, I try to be like him. That's my mindset."
- Began playing football in the 2nd grade as a fullback for Our Lady of Visitation in Cincinnati
- Hobbies include reading murder mysteries and books regarding the stock market, as well as playing tennis and basketball
- Twitter: @BrentCelek; Instagram: @brentcelek
- A two-time all-district and all-league selection at LaSalle HS. Also lettered in track and field (shotput and discus)

1 DT | FLETCHER COX

Height: 6-4

Weight: 310

VITALS

Date Of Birth: December 13, 1990 Hometown: Yazoo City, MS HS: Yazoo City College: Mississippi State NFL Experience: 5th Year Draft Pick: D1-12 (12th overall) by Philadelphia

MOST SACKS INTERIOR DL EAGLES HISTORY

Andy Harmon	39.5
Ken Clarke	32.5
Corey Simon	32.0
Jerome Brown	29.5
Darwin Walker	27.5
Fletcher Cox	26.0

2016 NFL SACK LEADERS DEFENSIVE TACKLES

Leonard Williams, NYJ	5.0
Fletcher Cox, Phi	4.0
Nick Fairley, NO	3.5
Aaron Donald, LA	3.0
Linval Joseph, Min	3.0
Gerald McCoy, TB	3.0

THREE-STEP DROP

If he could play another sport, what position/team: First baseman for the NY Yankees Three favorite throwback jerseys: Michael Jordan, Bulls; Ronnie Lott, 49ers; Ken Griffey, Jr., Reds Best player ever lined up against: Tyron Smith First jersey owned: LaDanian Tomlinson, Chargers Favorite athlete growing up: Jeremiah Trotter Nickname: Bug Eye Favorite meal: Mom's baked beans, mac and cheese, grilled chicken and pork chops Pro Bowls: 2016

He's a difficult match up one-on-one; he plays the run well and he plays the pass well. You know, there's a reason we gave him all that money and it's not because he fits a certain scheme or anything else. He's just a really good player.¹¹ - Eagles D-coordinator Jim Schwartz

A powerful and disruptive force, Fletcher Cox has established himself as one of the league's best defensive players after the Eagles traded up three spots in the 2012 draft to take him with the 12th overall selection. Cox was named to his first Pro Bowl in 2015 after being named 2nd team All-Pro in 2014. He inked a lucrative, six-year contract extension on June 16, 2016 that will keep him in Philadelphia through 2022.

CAREER HIGHLIGHTS

- Earned his first Pro Bowl berth in 2015 after posting career highs in sacks (9.5) and tackles (104)
- Named second-team All-Pro by The Associated Press in 2014 and 2015
- Voted by his teammates as the team's Ed Block Courage award winner in 2015
- Was named to PFWA's all-rookie team in 2012
- His 5.5 sacks in 2012 tied for team lead and tied for fifth among rookies and all NFL defensive tackles

BIRDSEED

- Claims the biggest influence on his life and career is his late older brother, Shaddrick, who passed away during the 2015 offseason. Said Cox, "He was my father figure. I always looked up to him, especially for decision making. He always taught me about doing the right things and being successful in life. I try to emulate him every day. He taught me my love for cars"
- Also credits his high school guidance counselor, Christie Cater, and his late high school position coach, Kyle Wallace, for his success. "Coach Wallace picked me up every day for summer workouts. He pushed me to my limits"
- Grew up in a small town of Yazoo, MS, which has a population of less than 30,000 people. "It was a big adjustment for me," said Cox, whose graduating class was just 100 people. "When I first got here, I would walk around the city or anywhere and was just amazed at how fast things moved. I ended up loving it. I do like the quiet I get back home"
- Owns two pitbulls named Debow and Nina

2016 HIGHLIGHTS

- Recorded a sack of Matthew Stafford at Det. (10/9)
- Named NFC Defensive Player of the Month in September by registering three sacks in three games as well as a forced fumble
- Sacked Ben Roethlisberger twice and forced him to fumble once (recovered by Brandon Graham) as part of an eight-tackle effort vs. Pit. (9/25)
- Had a sack on opening day for 4th time in his 5 NFL seasons with a sack of Robert Griffin vs. Cle. (9/11)



DT | FLETCHER COX

	COX'S CAREER STATISTICS																
				T	ACKLES	;		PASS DEFENSE					FUMBLES			DEF SNAPS	
Year	Team	GP/GS	Total	Solo	Asst	TFL	Sacks	Int	Yards	Lg	TD	KD	FF	FR	Yards	Played	Pct
2012	Philadelphia	15/9	65	46	19	7.0	5.5	0	0		0	2	0	0	0	509	49%
2013	Philadelphia	16/16	66	44	22	1.0	3.0	0	0		0	3	0	1	3	882	73%
2014	Philadelphia	16/16	70	59	11	7.0	4.0	0	0		0	0	1	3	21	921	80%
2015	Philadelphia	16/16	104	80	24	16.5	9.5	0	0		0	0	3	2	0	983	81%
2016	Philadelphia	6/6	21	16	5	4.0	4.0	0	0		0	0	1	0	0	283	75%
Totals		69/63	326	245	81	35.5	26.0	0	0		0	5	5	6	24		
							PLAY)FFS									
2013	Philadelphia	1/1	3	3	0	0.0	0.0	0	0		0	0	0	0	0	61	85%
Totals		1/1	3	3	0	0.0	0.0	0	0		0	0	0	0	0		

CAREER HIGHS									
Tackles	13	12/7/14 vs. Sea							
Sacks	3	10/11/15 vs. N0							
Forced Fumbles	2	10/11/15 vs. NO							

TOUCHDOWNS								
17-yard fumble return vs. Jax (9/7/14)								
MULTI-SACK GAMES (4)								
Sacks	Date	Орр						
3.0	10/11/15	vs. New Orleans (W)						
2.0	9/25/16	vs. Pittsburgh (W)						
2.0	12/26/15	vs. Washington (L)						
1.5	12/13/12	vs. Cincinnati (L)						



PERSONAL

- Son of Melissa Cox, who works at a Nissan dealership. His older brother, Shaddrick, passed away during the 2015 offseason. Has two sisters, Fantasia and Nakeia
- Played at Yazoo City HS (MS) and recorded 104 total tackles, including 10 sacks, as a senior. Also had one interception and a fumble recovery
- As a junior, notched 103 total tackles, including 11 sacks, and recorded two INTs, one of which he returned for a touchdown
- Also played basketball and participated in track in the second leg of the 4x100 team
- Began playing football at Woolfolk Middle School as a defensive end and guard
- Twitter: @fcoxx_91; Instagram: @fcoxx_91

0.0	0.0	-	•		-	•	-			-			
		2	2016 G/		-BY-	GAM	E ST	ATIS	STIC	S	_		
Date	Орр	W/L	GP/GS	S	Α	TT	Sac	Hur	KD	FF	FR	Snaps	Pct
Sep 11	Cle	W	1/1	4	0	4	1.0	2	0	0	0	38	73%
Sep 19	at Chi	W	1/1	2	0	2	0.0	1	0	0	0	42	81%
Sep 25	Pit	W	1/1	6	2	8	2.0	3	0	1	0	41	68%
Oct 9	at Det	L	1/1	2	0	2	1.0	1	0	0	0	53	87%
Oct 16	at Was	L	1/1	0	0	0	0.0	3	0	0	0	55	74%
Oct 23	Min	W	1/1	2	3	5	0.0	2	0	0	0	54	71%
Oct 30	at Dal												
Nov 6	at NYG												
Nov 13	Atl												
Nov 20	at Sea												
Nov 28	GB												
Dec 4	at Cin												
Dec 11	Was												
Dec 18	at Bal												
Dec 22	NYG												
Jan 1	Dal												
Totals			6/6	16	5	21	4.0	12	0	1	0	283	75%

THE MECHANIC



One of Fletcher's passions off the field is fixing up old cars. In fact, he believes he'd most likely work as a mechanic if he wasn't playing football. "I didn't have a much a choice. It runs in the family,"said Cox, who now has his own drag racing team using a 1991 Ford Mustang drag radial which is driven by Shawn Ayers. The team competes in professional events around the country.

NFL PLAYER OF THE WEEK/MONTH HONORS							
NFC Defensive Player of the Week	10/11/15 vs. New Orleans						
NFC Defensive Player of the Month	September 2016						

91 DT | FLETCHER COX

2015 HIGHLIGHTS

- His 104 tackles, 9.5 sacks and 3 forced fumbles were all career highs en route to his first career Pro Bowl selection. His sack total was the most by an Eagles interior defensive lineman since Corey Simon had 9.5 in 2000
- Posted 2 sacks among his 9 tackles vs. Was (12/26)
- On his 25th birthday vs. Buf. (12/13), had 8 tackles, including a sack of Tyrod Taylor and a 10-yard tackle for a loss vs. LeSean McCoy late in the 4th quarter with the score tied, 20-20
- Was credited with 8 QB pressures at NE (12/6)
- Sacked and forced a fumble of Eli Manning vs. NYG (10/19)
- Earned first-career NFC Defensive player of the week honors vs. NO (10/11) as he became the first Eagle ever and first NFL player since 2007 to record three sacks, two forced fumbles and one fumble recovery in a game. The three sacks were a career high. His two forced fumbles resulted in 9 points
- Recovered a fumble of Tony Romo vs. Dal. (9/20) that was forced by Jordan Hicks
- Sacked QB Matt Ryan at Atl. (9/14)

2014 HIGHLIGHTS

- Earned second-team All-Pro by *The Associated Press* and All-NFC honors from the PFWA
- Tied for 4th on the team with a career-high 70 tackles, including four sacks. He also had 14 quarterback hurries and tied for first with three fumble recoveries
- Dropped Robert Griffin III for a sack at Was. (12/20)
- Recorded a career-high 13 tackles (11 solo) vs. Sea. (12/7)
- Brought down Tony Romo for a sack at Dal. (11/27)
- Sacked Zach Mettenberger vs. Ten. (11/23)
- Notched sack vs. Car. (11/10) when he dropped Cam Newton
- Recovered a fumble vs. StL (10/5) after DE Vinny Curry stripped Rams QB Austin Davis
- Forced the first fumble of his career, which was recovered by LB DeMeco Ryans and led to an Eagles touchdown at Ind. (9/15)
- Scored the first touchdown of his career on a 17-yard fumble return, sealing a victory vs. Jax. (9/7)

2013 HIGHLIGHTS

- Led the team with 21 QB pressures and finished the season with 66 tackles (44 solo)
- According to Pro Football Focus, finished the year ranked second among all 3-4 DEs with 39 QB hurries
- Recovered a fumble of QB Robert Griffin III deep in Philadelphia territory vs. Was. (11/17), which thwarted a Redskins drive and led to an Eagles FG on the ensuing possession
- Recorded a sack of Giants QB Eli Manning vs. NYG (10/27)
- Posted a sack of Chiefs QB Alex Smith and recorded a tackle for a loss vs. KC (9/19)
- Notched a sack of Robert Griffin III at Was. (9/9)

	2012 GAME-BY-GAME STATISTICS												
Date	Орр	W/L	GP/GS	S	Α	TT	Sac	Hur	KD	FF	FR	Snaps	Pct
Sep 9	at Cle	W	1/0	4	1	5	1.0	2	0	0	0	28	46%
Sep 16	Bal	W	1/0	5	1	6	0.0	4	1	0	0	50	72%
Sep 23	at Ari	L	1/0	0	3	3	0.0	1	0	0	0	31	50%
Sep 30	NYG	W	1/0	3	1	4	0.0	5	0	0	0	43	63%
Oct 7	at Pit	L	1/0	3	1	4	0.0	0	0	0	0	45	62%
Oct 14	Det	L	1/0	0	1	1	0.0	2	0	0	0	31	40%
Oct 28	Atl	L	1/1	6	5	11	0.0	0	1	0	0	44	59%
Nov 5	at NO	L	1/1	3	1	4	0.0	0	0	0	0	25	45%
Nov 11	Dal	L	1/1	1	1	2	1.0	6	0	0	0	33	61%
Nov 18	at Was	L	1/1	8	2	10	1.0	0	0	0	0	30	57%
Nov 26	Car	L	1/1	1	0	1	0.0	0	0	0	0	5	7%
Dec 2	at Dal	L	1/1	0	0	0	0.0	0	0	0	0	20	31%
Dec 9	at TB	W	1/1	5	0	5	1.0	1	0	0	0	50	69%
Dec 13	Cin	L	1/1	5	1	6	1.5	2	0	0	0	49	63%
Dec 23	Was	L	1/1	2	1	3	0.0	1	0	0	0	25	47%
Dec 30	at NYG	W	0/0	INACTIVE (CONCUSSION)									
Totals			15/9	46	19	65	5.5	24	2	0	0	509	49 %

2013 GAME-BY-GAME STATISTICS

Date	Орр	W/L	GP/GS	S	Α	TT	Sac	Hur	KD	FF	FR	Snaps	Pct
Sep 9	at Was	W	1/1	3	2	5	1.0	1	0	0	0	54	72%
Sep 15	SD	L	1/1	2	3	5	0.0	2	0	0	0	64	77%
Sep 19	KC	L	1/1	4	1	5	1.0	1	0	0	0	61	74%
Sep 29	at Den	L	1/1	1	2	3	0.0	1	0	0	0	46	63%
Oct 6	at NYG	W	1/1	2	1	3	0.0	1	0	0	0	52	71%
Oct 13	at TB	W	1/1	2	1	3	0.0	5	1	0	0	53	74%
Oct 20	Dal	L	1/1	1	2	3	0.0	2	0	0	0	59	77%
Oct 27	NYG	L	1/1	5	1	6	1.0	2	0	0	0	63	85%
Nov 3	at Oak	W	1/1	2	1	3	0.0	1	0	0	0	55	58%
Nov 10	at GB	W	1/1	5	2	7	0.0	1	0	0	0	62	78%
Nov 17	Was	W	1/1	5	1	6	0.0	2	1	0	1	61	74%
Dec 1	Ari	W	1/1	1	2	3	0.0	1	0	0	0	57	80%
Dec 8	Det	W	1/1	2	2	4	0.0	0	1	0	0	44	76%
Dec 15	at Min	L	1/1	7	1	8	0.0	1	0	0	0	63	84%
Dec 22	Chi	W	1/1	1	0	1	0.0	0	0	0	0	37	57%
Dec 29	at Dal	W	1/1	1	0	1	0.0	0	0	0	0	51	77%
Totals			16/16	44	22	66	3.0	21	3	0	1	882	73%
PLAYO	FFS												
Jan 4	NO	L	1/1	3	0	3	0.0	0	0	0	0	61	85%
Totals			1/1	3	0	3	0.0	0	0	0	0	61	85%

2012 ROOKIE SACK LEADERS

20	12 ROUKIE SACK LEA	AUERS
1	Bruce Irvin (Sea)	8.0
2t	Chandler Jones (NE)	6.0
	Whitney Mercilus (Hou)	6.0
	Derek Wolfe (Den)	6.0
5t	Fletcher Cox, 3 others	5.5
	1 2t	2t Chandler Jones (NE) Whitney Mercilus (Hou) Derek Wolfe (Den)

EAGLES ROOKIE SACKS

1	Corey Simon (2000)	9.5
2	Derrick Burgess (2001)	6.0
3t	Fletcher Cox (2012)	5.5
	Mike Mumula (1995)	5.5
5	Trent Cole (2005)	5.0

DE VINNY CURRY 75

Height: 6-3 Weight: 279

VITALS Date Of Birth: June 30, 1988

Hometown: Neptune, NJ HS: Neptune College: Marshall NFL Experience: 5th Year Draft Pick: D2b-12 (59th overall) by Philadelphia

PLAYERS WITH 9-PLUS SACKS & **4-PLUS FORCED FUMBLES IN 2014**

<u> Player (Team)</u>	<u>Sacks</u>
Justin Houston (KC)	22.0
J.J. Watt (HOU)	20.5
Ryan Kerrigan (WAS)	13.5
Paul Kruger (CLE)	11.0
Robert Quinn (STL)	10.5
Vinny Curry (PHI)	9.0

THREE-STEP DROP

Collects: Jordans (over 600 pairs) **Biggest pet peeve: Clutter** If he could play another sport, what team/position: PG, New York Knicks Three favorite throwback jerseys: Jerome Brown, Eagles; Allen Iverson, Sixers: Michael Jordan. Bulls **Favorite Halloween costume: The Ultimate Warrior** Hobbies: Fashion, bowling, watching movies Person he'd like to have dinner with: His mom First jobs: Stocking milk in a grocery store at 16 and washing dishes at a nursing home at 17 Favorite movie: Fridav Favorite TV show: Martin Favorite quote: "To be the man, you gotta beat the man!" - Ric Flair **Favorite meal: Crab**

FF

4

4 5

4

5

4

A lifelong fan of the Philadelphia Eagles, Vinny Curry has emerged as a valuable pass-rushing threat in the Eagles defensive line rotation, signing a five-year contract in 2016 that will keep him in Philadelphia through 2020. In 2014, Curry provided quality production off the bench as he set career highs in sacks (nine) and forced fumbles (four). Selected in the second round in 2012, Curry was named the 2011 Conference USA Defensive Player of the Year as a senior after posting 11 sacks, seven forced fumbles and 22 tackles for a loss.

BIRDSEED

- Wears No. 75 in remembrance of the 75 lives that were lost in the 1970 Marshall plane crash. "I want to show appreciation for what Marshall meant to me and the great tradition I was part of."
- Grieving the loss of a loved one is a distressing time for anyone and following up a tragic loss with an appearance in an emotionally-charged football game can be overwhelming. As challenging as it was, Vinny Curry did just that. On October 14, 2011, Curry attended his mother's funeral. On October 15, the very next day, he joined his Marshall teammates and defeated conference rival Rice at home, 24-20. Curry had arguably the greatest game of his career as he posted nine tackles, 3.5 sacks and a forced fumble. His performance earned him the FWAA/ Bronko Nagurski National Defensive Player of the Week award
- Has only been left starstruck once in his life. At WrestleMania 32. Curry had the rare opportunity to meet his childhood wrestling idol, Ric Flair



2016 HIGHLIGHTS

- Is tied for third on the team with seven QB hurries
- Brought down Lions QB Matthew Stafford at Det. (10/9) to notch his first sack of the season

PERSONAL

- Grew up as a huge fan of the Eagles. "It all started with Ricky Watters. I originally wanted to play running back and he was my favorite player. After that, I just loved rooting for them, I have pictures and jerseys all over my house. It was such a special moment for me to get drafted by the team I've rooted for all my life.'
- A standout performer at Neptune (NJ) High School who garnered first-team All-State, All-Shore, All-County and All-Conference honors. Was named team MVP and team captain at Neptune
- His pregame ritual consists of watching YouTube clips of great players. "I used to watch Warren Sapp, Jevon Kearse, Hugh Douglas; all those guys."
- Began playing football as a running back when he was 8, but quickly switched to the defensive side of the ball. Says his favorite part about playing the game is the excitement of making a big play in front of the crowd
- In 2013, he and three of his teammates conducted a sports equipment drive to benefit the Neptune Township Recreation sports leagues

75 DE VINNY CURRY

	CURRY'S CAREER STATISTICS																
	TACKLES PASS DEFENSE FUMBLES DEF SNAPS															NAPS	
Year	Team	GP/GS	Total	Solo	Asst	TFL	Sacks	Int	Yards	Lg	TD	KD	FF	FR	Yards	Played	Pct
2012	Philadelphia	6/0	9	7	2	1.0	0.0	0	0		0	0	0	0	0	88	8%
2013	Philadelphia	14/0	21	17	4	1.0	4.0	0	0		0	5	0	0	0	317	26%
2014	Philadelphia	16/0	16	12	4	2.0	9.0	0	0		0	0	4	1	0	371	32%
2015	Philadelphia	16/0	26	16	10	4.5	3.5	0	0		0	0	0	0	0	427	35%
2016	Philadelphia	6/0	8	5	3	1.0	1.0	0	0		0	0	0	0	0	162	43%
Totals		58/0	80	57	23	9.5	17.5	0	0		0	5	4	1	0		
							PLAY	OFFS									
2013	Philadelphia	1/0	3	1	2	0.0	0.0	0	0		0	0	0	0	0	14	19%
Totals		1/0	3	1	2	0.0	0.0	0	0		0	0	0	0	0		

	CAREER HIGHS												
Tackles	5	(11/26/12 vs. Car.)											
Sacks	2.0	(2x - 11/26/15 at Det.)											

PERSONAL - Cont.

- In college, Curry spent much of his time visiting cancer patients at hospitals, particularly kids at children's hospitals. In 2013, he took part in a walk on Marshall's campus that raised awareness for Autism
- Would like to trade places with Diddy for a day and thinks that 50 Cent would be the ideal candidate to play him in a movie
- His Twitter handle is **@MrGetFlee99**, based off of his nickname "FLEE" which stands for "Fly Like Each and Every Day"
- Has several tattoos and regards the body art as a "timeline" of his life
- Son of Vincent Curry and Linda Jackson. His mother passed away during his senior year in college after a battle with liver cancer. His Aunt Ginja has been his guardian ever since. "She has been so supportive of me through all the tough times, and has always been there for me," said Curry of his aunt
- Has five siblings Shawanda Johnson, Thomas Jackson, Amanda Johnson, Jillisa Curry and Renea Unverzaght
- Graduated with a degree in general studies

RIGHT PLACE, RIGHT TIME

Curry grew up as a diehard Eagles fan and just so happened to be drafted the day before one of his favorite players, Brian Dawkins, retired as an Eagle. "I know most people say that the draft is the best day of their life, but growing up an Eagles fan and being blessed with the opportunity to see Dawkins retire and give a speech here, this has to be the best day of my life."



2016 GAME-BY-GAME STATISTICS W/L GP/GS Pct Date S Α TT Sac Hur KD FF FR Snaps Opp Cle W 1/0 0 0 0 0.0 1 0 0 0 24 46% Sep 11 2 2 0 1/0 0 0 0 0 Sep 19 at Chi W 0.0 24 46% 0 0 0 0 0 Sep 25 Pit W 1/0 0.0 2 0 26 43% 4 2 0 Oct 9 at Det L 1/0 2 2 1.0 0 0 16 26% 2 0 0 42% Oct 16 at Was L 1/0 1 1 0 0 1 0 31 1/0 0 0 0 0 0 Oct 23 0.0 1 0 41 54% Min W Oct 30 at Dal Nov 6 at NYG Nov 13 Atl Nov 20 at Sea Nov 28 GB at Cin Dec 4 Dec 11 Was Dec 18 at Bal Dec 22 NYG Jan 1 Dal Totals 7 0 6/0 5 3 8 1.0 0 0 162 43%

STYLIN' AND PROFILIN'

When Curry isn't on the field chasing the quarterback or stuffing the run, he can be found watching his favorite pastime - professional wrestling. In fact, two items on his bucket list include becoming a WWE wrestler and competing at WrestleMania. In college, Curry even dressed up as his favorite all-time wrestler, Ric Flair, during a press conference.



QB CHASE DANIEL 10

Height: 6-0 VITALS Weight: 225

Date Of Birth: October 7, 1986 Hometown: Southlake, TX HS: Carroll Senior (Southlake, TX) College: Missouri NFL Experience: 8th Year Acquired: FA (KC) 2016 **Draft Pick: Undrafted**

COLLEGE AWARD FINALIST

2008: Davey O'Brien Award **Draddy Trophy** Manning Award **Maxwell Award Unitas Golden Arm Award** Wuerffel Trophy 2007: Davey O'Brien Award **Heisman Trophy Manning Award** Walter Camp Award

MISSOURI NO. 1 CAREER BANKINGS Category **Career Total** 13.485

Total Offense Passing Yards Touchdown Passes Completions **Completion Pct.**

MISSOURI SINGLE-SEASON **RECORDS** (2008) Total

4.335

39

385

72.9

Category Passing Yards TD Passes Completions **Completion Pct.** "I see the leadership ability that he has on and off the football field. I see how well he interacts with the football players. I see what he's done, not only in practice, but in limited game situations...His confidence level is extremely high. It's hard to explain unless vou've been around someone for three years like I have, You have that trust and confidence in that individual. That's the level of trust that I have in Chase Daniel and the confidence that I have in him."

-Eagles Head Coach Doug Pederson

An eight-year NFL veteran, Chase Daniel signed with the Philadelphia Eagles as a free agent in the 2016 offseason after spending the previous three seasons with the Kansas City Chiefs. In Kansas City. Daniel worked closely with then-Chiefs offensive coordinator and current Eagles head coach Doug Pederson. A three-year starter at the University of Missouri, Daniel ranks as the school's all-time leader in passing yards (12,515), completions (1,094) and touchdown passes (101) and was named a Heisman Trophy finalist as a junior in 2007.

CAREER HIGHLIGHTS

• Spent his first four years in the NFL with the New Orleans Saints, where he backed up Pro Bowl QB Drew Brees and won a Super Bowl in 2009

BIRDSEED

• In 2014 and 2015, Daniel and his wife, Hillary, partnered with Make A Wish Missouri to host the Kansas City Night of Wishes at Arrowhead Stadium. The

2014 event raised more

MAKE WISH helped grant the wishes of 29 children, while proceeds from the 2015 event helped grant wishes for roughly 40 local children battling life-threatening medical conditions

• A business finance major, Daniel won a postgraduate scholarship after being named a National Football Foundation Scholar-Athlete. Through Missouri's business school, he had the opportunity to meet Warren Buffett in 2008

THREE OF A KIND



During his time in New Orleans, Daniel served as the Saints' primary holder on field goals and extra points. For two seasons, he teamed up with former Southlake (TX) High School teammates LS Justin Drescher and K Garrett Hartley, to form the Saints kicker-holder-long snapper trio.

THREE-STEP DROP

First job: Mowing lawns. "My dad made me mow our neighbors' lawns in order to earn my allowance"

Hobbies: Going to the movies with his wife and golfing

12.515

101

1.094

68.0

If he could play another sport: Center fielder, KC Royals or Texas Rangers Former H.S. teammates in NFL: Saints LS Justin Drescher, K Garrett Hartley Favorite athletes growing up: Brett Favre and Steve Young

Favorite meal: Tex-Mex

Favorite movies: Billy Madison and Happy Gilmore

Favorite TV shows: Homeland and House of Cards

Favorite quote: "Fear not, for I am with you," Since high school, has worn a cross necklace with that Bible verse engraved on its back

10 QB | CHASE DANIEL

	DANIEL'S CAREER STATISTICS																		
							PASSI	NG						R	JSHIN	IG		OFF SNAPS	
Year	Team	GP/GS	Att	Cmp	Pct	Yds	Y/A	TD	Int	Lg	Sk/Yd	Rat	Att	Yds	Avg	Lg	TD	No	Pct
2009	New Orleans	0/0	0	0		0		0	0		0/0		0	0			0	NA	NA
2010	New Orleans	13/0	3	2	66.7	16	5.3	0	0	9	1/10	79.9	2	16	8.0	16	0	NA	NA
2011	New Orleans	16/0	5	4	80.0	29	5.8	0	0	14	0/0	90.8	3	-3	-1.0	-1	0	NA	NA
2012	New Orleans	16/0	1	1	100.0	10	10.0	0	0	10	0/0	108.3	3	17	5.7	19	0	13	1%
2013	Kansas City	5/1	38	25	65.8	248	6.5	1	1	48	2/11	81.9	14	52	3.7	29	0	100	9%
2014	Kansas City	3/1	28	16	57.1	157	5.6	0	0	30	4/17	73.1	4	15	3.8	9	0	67	7%
2015	Kansas City	2/0	2	2	100.0	4	2.0	0	0	6	0/0	79.2	2	-2	-1.0	-1	0	13	1%
2016	Philadelphia	0/0	0	0		0		0	0		0/0		0	0			0	0	0%
Totals		55/2	77	50	64.9	464	6.0	1	1	48	7/38	80.2	28	95	3.4	29	0		
							PL	AYO	FFS	5									
2009	New Orleans	0/0	0	0		0		0	0		0/0		0	0			0	NA	NA
2010	New Orleans	1/0	0	0		0		0	0		0/0		0	0			0	NA	NA
2011	New Orleans	2/0	0	0		0		0	0		0/0		0	0			0	NA	NA
2013	Kansas City	0/0	0	0		0		0	0		0/0		0	0			0	0	0%
2015	Kansas City	1/0	0	0		0		0	0		0/0		2	-2	-1.0	-1	0	5	3%
Totals		4/0	0	0		0		0	0		0/0		2	-2	-1.0	-1	0		
	ADDITIONAL CAREER STATISTICS																		
Fumble	s/Lost: (1/0) - 2	2010 (1/0)																

2016 GAME-BY-GAME STATISTICS PASSING RUSHING SNAPS Lg Sack/Yds Date Opp W/L GP/GS Att Cmp Pct Yds Y/A TD Int Rat Att Yds Avg Lg TD No Pct Sep 11 Cle W 0/0 DID NOT PLAY Sep 19 at Chi W 0/0 DID NOT PLAY Sep 25 Pit W 0/0 DID NOT PLAY Oct 9 at Det L 0/0 DID NOT PLAY 0/0 DID NOT PLAY Oct 16 at Was L Oct 23 DID NOT PLAY Min W 0/0 Oct 30 at Dal Nov 6 at NYG Nov 13 Atl Nov 20 at Sea Nov 28 GB Dec 4 at Cin Was Dec 11 Dec 18 at Bal Dec 22 NYG Jan 1 Dal Totals 0/0 0 0 0 0 0 0/0 0 0 --0 0 0% -----------------

46 LS JON DORENBOS

Height: 6-0 VITALS Weight: 250

Date Of Birth: July 21, 1980 Hometown: Garden Grove, CA HS: Pacifica (Garden Grove, CA) College: UTEP

NFL Experience: 14th Year Acquired: FA 2006 Draft Pick: Undrafted

EAGLES CAREER SERVICE consecutive games played

 1. Harold Carmichael, 1972-83
 162

 2. Randy Logan, 1973-83
 159

 3. Jon Dorenbos, 2006-15
 155

THREE-STEP DROP

Talent He Would Like to Have: Rock star Would Like to Have Dinner With: America's Guest, Ray Pennacchia Bucket List: Cruise the Caribbean in his own 300' yacht Prized Possession: A Ziploc bag full of Jason Kelce's beard hair Guilty pleasure: Chick flicks Meal: Cheese lasagna Book: Leaders Eat Last by Simon Sinek Something People Don't Know About You: Seeks physical, spiritual and emotional counseling from Joe Helder Favorite TV Show: The Good Wife Favorite App: ForeFlight Favorite Philly Restaurant: El Vez

Pro Bowls: 2010, 2015

After battling a tremendous amount of adversity early in life, Jon Dorenbos (pronounced DORN-boss) has carved out a successful career as a two-time Pro Bowl longsnapper. Originally signed by Buffalo as a rookie free agent in 2003, Dorenbos snapped for the Bills and the Titans before signing with Philadelphia in the latter half of the 2006 season. Since then, he has played in every game for the Eagles and was re-signed by the team to a four-year contract in 2013. He also earned Pro Bowl honors following the 2014 season. Dorenbos, who endured the murder of his mother by his father at a young age, took up magic to help ease his mind throughout the tough times. In the offseason, he regularly performs as a motivational speaker and comedy magician.

CAREER HIGHLIGHTS

• Despite never running a 40-yard dash and never being recruited to play college football, has carved out a 14-year NFL career, while earning Pro Bowl selections following the 2009 and 2014 seasons. "On an individual level, it was the coolest thing that ever happened to me," said Dorenbos. "To get that level of respect [from the coaches who voted] is really what it's all about."

BIRDSEED

 Advanced to the Finals on NBC's America's Got Talent in 2016, where he dazzled judges Mel B, Simon Cowell, Heidi Klum and Howie Mandel with a number of enthralling magic performances.



- His love for magic was born while he spent 1992 in foster care after personal tragedy struck his family. He met an older teenager who could do tricks and he fell in love with magic. "It was a time for me to be by myself, a way for me to pass time. I was at peace and I enjoyed it. I loved the coordination, and being obsessed with the fundamentals of what I was doing."
- Hit up his website **JonDorenbos.com** for bookings
- During the 2014 offseason, became a licensed pilot with the simple reasoning of "wanting to be able to fly myself to my shows around the country." He pilots various Cirrus aircrafts
- Served as an executive producer for a 2014 documentary titled *Different Town* alongside one his best friends, Steve Carlson. The musical journey follows the making of an album that spans nine countries. Along the way, Carlson met his eventual wife. The documentary won several awards at film festivals

DORENBOS' CAREER SERVICE												
	Regular Sea	son			Playoffs							
Year	Team	GP/GS	STT	Year	Team	GP/GS	STT					
2003	Buffalo	16/0	0	2006	Philadelphia	2/0	0					
2004	Buffalo	13/0	0	2008	Philadelphia	3/0	0					
2005	Tennessee	9/0	0	2009	Philadelphia	1/0	0					
2006	Tennessee	1/0	0	2010	Philadelphia	1/0	1					
	Philadelphia	5/0	2	2013	Philadelphia	1/0	1					
2007	Philadelphia	16/0	6	Totals		8/0	2					
2008	Philadelphia	16/0	5	First NF	L game: 9/7/03	vs. NE						
2009	Philadelphia	16/0	4									
2010	Philadelphia	16/0	4									
2011	Philadelphia	16/0	4									
2012	Philadelphia	16/0	4									
2013	Philadelphia	16/0	2									
2014	Philadelphia	16/0	2									
2015	Philadelphia	16/0	6	ĺ								
2016	Philadelphia	6/0	0									
Totals		194/0	39									

PERSONAL

- In addition to his careers as an NFL longsnapper and magician, he recently became a calf model contracts still pending
- Has performed magic in front of many famous musicians and athletes including Magic Johnson, Joe Montana, Dan Marino, Jim Kelly, Garth Brooks, Lindsay Lohan, Rascal Flatts and Dierks Bentley. Dorenbos collects their autographs on playing cards which he hangs up in the game room of his California home. "Having the opportunity to meet the people I've met through something I love doing, it's just an indescribable feeling."
- In 2008, captured a Mid-Atlantic Emmy Award for hosting *Inside the Eagles*, which aired on CSN Philadelphia via the Eagles Television Network
- Starred at Pacifica (CA) HS where he also played basketball and baseball. Earned all-league honors in both football and baseball. "Playing baseball and football in high school was literally the time of my life. I've never had more fun."
- Named the team's Ed Block Courage Award recipient in 2008. The award honors those NFL players who exemplify commitment to the principles of sportsmanship and courage and is given by a vote of the team for effort as well as individual performance
- Is proud to work with several charities including Garth Brooks' "Teammates for Kids" and Brian Moorman's "Punt Foundation," which strive to help children with terminal illnesses
- In the offseason, performs as a corporate motivational speaker and performer for companies such as Jackson Financial, ING Financial, Pioneer and the National FFA Organization
- Is good friends with members of the comedy group "Broken Lizard" who wrote and produced the movie *Super Troopers*. Also had a guest appearance in their 2006 movie *Beerfest*
- Went to the Country Music Awards as a guest of the band Rascal Flatts in 2006

WING BOWL MAGIC



From 2013-15, Dorenbos served as "Commissioner" of one of Philadelphia's most popular events, Wing Bowl, which airs on the Eagles flagship radio station - 94WIP. In 2014, his teammate Jason Kelce was a contestant in the annual event that sells out the Wells Fargo Center.

- Taught himself how to play the guitar. "While I was in Tennessee, I took lessons every Tuesday, but that didn't last long. I like to teach myself everything. I would give anything in the world to be a rock star. Even to be up on stage for one song, that would be the ultimate feeling for me."
- A big baseball fan growing up, idolized Ken Griffey, Jr. and Jay Buhner while rooting for the Seattle Mariners
- Was friends with a guy in high school who played third base for the Little League World Champions from Long Beach, CA
- Earned his degree from UTEP in business, with an emphasis in economics, finance and marketing
- Took up agriculture in 2015, turning the guest room of his South Philly condo into a compost heap
- Spent the 2015 offseason in Budapest, mastering his thumb and index finger coordination, hoping to eliminate all wasted motion in his attempt to apply 17 keys to a US standard-issue keychain in less than nine seconds
- Favorite athletes: Synchronized swimmers
- Resides in Huntington Beach, CA, during the offseason
- Has a sister, Kristina, who works in the neurological department at Creighton University in Omaha, NE, and a brother, Randy
- Would like to trade places with: Eagles assistant strength coach Keith "Fifty Shades Of" Gray
- Was a Dean's list and honor roll student in high school
- Full name: Jonathan Paul Dorenbos
- Twitter handle: @JonDorenbos

2014 HIGHLIGHTS

• Earned his second-career Pro Bowl selection after snapping for rookie K Cody Parkey, who set an NFL rookie record with 150 points scored. Parkey's 150 points were also an Eagles' franchise record

2013 HIGHLIGHTS

 Named the special teams captain of USA Football's 2013 All-Fundamental team, which honors 26 NFL players who exhibit exemplary football techniques for youth players to emulate

2011 HIGHLIGHTS

 Ranked third on the team with 123 special teams production points

2009 HIGHLIGHTS

• Played in all 16 games and earned his first Pro Bowl selection

2008 HIGHLIGHTS

 Played in all 16 games as the team's long snapper for the second straight season

86 TE ZACHERTZ

VITALS

Weight: 250 Date Of Birth: November 10, 1990 Hometown: Danville, CA HS: Monte Vista (Danville, CA) College: Stanford NFL Experience: 4th Year Draft Pick: D2-13 (35th overall) by Philadelphia

Height: 6-5

MOST CATCHES IN A SINGLE GAME (EAGLES HISTORY)

 1. Zach Ertz (at Was. 12/20/14)
 15

 2t. Brian Westbrook (vs. Dal. 11/4/07)
 14

- Don Looney (at Was. 12/1/40) 14
- 4t. Zach Ertz (vs. Was. 12/26/15)
 - Jeremy Maclin (at Atl. 9/18/11)

NFL TE SINGLE-GAME RECEPTIONS SINCE 1960

- 1. Jason Witten, DAL (vs. NYG 10/28/12) 18
- 2t. Zach Ertz, PHI (at Was. 12/20/14)

Kellen Winslow, SD (at GB 10/7/84)15Jason Witten, DAL (at Det. 12/9/07)15

IN GREAT COMPANY MULTIPLE GAMES WITH 13+ CATCHES

AND 100+ YARDS BY A TE SINCE 1960

- 1. Jason Witten (4)
- 2. Kellen Winslow, Sr. (3)
- 3t. Zach Ertz (2)

Tony Gonzalez (2)

THREE-STEP DROP Talent he'd most like to have: The ability to read minds Bucket list: Skydiving Favorite musician: Jason Aldean Favorite book: Lone Survivor Favorite TV shows: Game of Thrones and Homeland Favorite throwback jerseys: Randall Cunningham, Eagles; Shaquille O'Neal, Magic; Nolan Ryan, Astros Biggest Pet Peeve: People talking about themselves Welcome to the NFL Moment: Seeing Michael Vick in a meeting ¹⁴He was big and had a lot of athleticism. He thought he was a basketball player. After the first month, I told him, 'You have what the NFL is looking for. If you put in the time and effort you can play at the pro level.'¹¹

- Four-time Pro Bowl TE Brent Jones

Originally selected by the Eagles in the second round of the 2013 NFL Draft, Zach Ertz signed a five-year contract extension during the 2016 offseason that will keep him in Philadelphia through 2021. An athletic and intelligent target, Ertz developed into a reliable weapon in the Eagles offense over the first three years of his career and set career highs in receptions (75) and receiving yards (853) in 2015, finishing second on the team in both categories.

BIRDSEED

13

13

15

 He and his fiancée, Julie Johnston, a star defender on the US Women's National Soccer team, were engaged in 2016 at the Stanford baseball stadium, where they first met



- Played high school basketball with Phillies pitcher Mark Appel on a team that went 32-4 and lost in the NorCal finals. Ertz was a center and Appel was a small forward.
- Began playing football in the 7th grade for the T-Birds, a Pop Warner team in Danville. He played left tackle. "I hated it. I actually didn't play in the 8th grade. But my mom convinced me to play my freshman year of high school and the rest is history"
- Became the highest drafted tight end by the Eagles since Keith Jackson was selected in the first round (13th overall) in 1988
- Partners annually with Bringing Hope Home's Adopt-A-Family program during the holiday season and does all of a family's holiday shopping. He also hosts the family at a home game, where he hands out presents and gives a tour of the locker room



86 TE ZACHERTZ

	ERTZ'S CAREER STATISTICS													
				RE	CEIVIN	G		OFF S	NAPS					
Year	Team	GP/GS	No	Yds	Avg	Lg	TD	No	Pct					
2013	Philadelphia	16/3	36	469	13.0	38	4	450	41%					
2014 Philadelphia 16/5 58 702 12.1 35t 3 587 50%														
2015 Philadelphia 15/7 75 853 11.4 60 2 790 68%														
2016	Philadelphia	4/4	11	131	11.9	22	0	206	54%					
Totals		51/19	180	2155	12.0	60	9							
			PLA	YOFFS	;									
2013	2013 Philadelphia 1/0 3 22 7.3 15 1 23 40%													
Totals	Totals 1/0 3 22 7.3 15 1													
	ADDITIONAL STATS													
Forced	Fumbles: (1) -	2015 vs.	. TB (1	1/22]										

Fumbles/Lost: (2/2) - 2014 (1/1), 2015 (1/1)

I	CAREI	ER HIGHS
Receptions	15	12/20/14 at Was.
Yards	152	1/3/16 at NYG
Long	60	1/3/16 at NYG
TDs	2	12/1/13 vs. Ari.

PERSONAL

- Son of Lisa and Douglas Ertz and is the oldest of four children. Lisa is an office manager and legal assistant, and Doug is a software salesman
- His father, Douglas, played football at Lehigh University from 1981-84 and his uncle, David, played baseball at the University of Vermont from 1970-72
- Has three younger brothers: Shane, Nic, and Jackson
- Has a Bernese Mountain dog named Apollo
- Graduated from Monte Vista High School in Danville, CA, where he was a first-team all-state selection as a senior after catching 56 passes for 756 yards and 14 touchdowns
- Garnered All-Northern California first-team honors from *Nor-CalPreps.com*, first-team All-Metro honors from the *San Francisco Chronicle*, All-East Bay honors from the *Contra Costa Times* and was a first-team All-East Bay Athletic League choice as a senior
- Named the 2008 *Cal-Hi Sports* North Coast Section Scholar Athlete of the Year
- Also lettered in basketball at Monte Vista
- Earned his degree in management science and engineering
- Website: ZachErtz86.com; Twitter: @ZERTZ_86 Instagram: ZACHERTZ

2015 HIGHLIGHTS

- Set career highs in both receptions (75) and receiving yards (853), finishing second on the team in both categories. His 75 catches were the third-highest total ever by an Eagles TE
- Recorded 30 catches over the last three games of season, setting a team record for the most catches over a three-game span
- Posted 450 receiving yards in the final four games of the season, joining Seahawks TE Jimmy Graham as the only NFL tight ends with at least 450 yards over a four-game span since 2013

2016 GAME-BY-GAME STATISTICS

	ZUTO UAME-DI-UAME STATISTICS														
					RE	CEIVIN	G		SNA	PS					
Date	Орр	W/L	GP/GS	No	Yds	Avg	Lg	TD	No	Pct					
Sep 11	Cle	W	1/1	6	58	9.7	15	0	60	78%					
Sep 19	at Chi	W			IN	ACTIV	E/RIB								
Sep 25	Pit	W		INACTIVE/RIB											
Oct 9	at Det	L	1/1	I/1 3 37 12.3 21 0 52 85%											
Oct 16	at Was	L	1/1	1	22	22.0	22	0	46	88%					
Oct 23	Min	W	1/1	1	14	14.0	14	0	48	83%					
Oct 30	at Dal														
Nov 6	at NYG														
Nov 13	Atl														
Nov 20	at Sea														
Nov 28	GB														
Dec 4	at Cin														
Dec 11	Was														
Dec 18	at Bal														
Dec 22	NYG														
Jan 1	Dal														
Totals			4/4	11	131	11.9	22	0	206	54%					

GREEN AND SILVER SLUGGER



Ertz took his skills the baseball field as he captured the Eagles annual batting practice competition title at Citizens Bank Park in 2016. Ertz won a hotly-contested final round over fellow Eagles tight end Trey Burton. Other participants included 2015 champion Jon Dorenbos, head coach Doug Pederson, Bennie Logan, Chris Maragos, Donnie Jones, and Chase Daniel

LEARNING FROM THE BEST

During high school, Ertz was tutored by four-time Pro Bowl tight end Brent Jones. Jones helped coach the team and paid special attention to Ertz. "He was big and had a lot of athleticism," Jones said. "He thought he was a basketball player. After the first month, I told him, 'You have what the NFL is looking for. If you put in the time and effort you can play at the pro level.'" Jones saw Stanford as the best fit for his pupil and contacted then-Cardinal head coach Jim Harbaugh. Although Ertz suffered a broken wrist early in his junior season, Stanford arrived with a scholarship offer, which Ertz accepted.

INJURY REPORT

 Suffered a displaced rib during season opener vs. Cle. (9/11/16) and missed the following two games



52 LB NAJEE GOODE

Height: 6-0 Weight: 244

VITALS

Date Of Birth: June 4, 1989 Hometown: Cleveland, OH HS: Benedictine (Cleveland, OH) College: West Virginia NFL Experience: 5th Year Acquired: Waivers (TB) 2013 Draft Pick: D5-12 (140th overall) by Tampa Bay

2015 EAGLES Special teams Tackles

19

16

12

19

18

17

15

15

- 1. Trey Burton
- 2. Chris Maragos
- 3. Najee Goode

WEST VIRGINIA SINGLE-SEASON RANKINGS TACKLES FOR A LOSS

- 1. Johnny Dingle, 2007
- 2. Kyle Kayden, 2001
- 3. Will Clarke, 2013
- 4t. Najee Goode, 2011
 - Three others with

THREE-STEP DROP

Hobbies: Drawing and working on cars Best player he has faced: Tom Brady Funniest Eagle: Lane Johnson

If he could play another sport, what position/team: Striker, Man. U Bucket list: H.A.L.O. jump -- a 30,000 ft. skydive with a small landing target First job: Worked at a cheese factory, packing and wrapping cheese Three items needed on deserted island: iPod, fishing pole, a pot Strangest food he likes to eat: Sardines with jalapenos and pineapple Pregame ritual: "I call my mom to say a prayer before every game" Welcome to the NFL moment: Recording a pick-6 as a rookie against Was. Favorite teams/athlete growing up: His father, John Goode Favorite athlete to watch right now: Usain Bolt Originally a fifth-round selection of the Tampa Bay Buccaneers in 2012, Najee Goode provides quality depth at the inside linebacker position and is a standout on special teams. In 2015, Goode rebounded from a pectoral injury suffered the previous season and played 349 snaps on special teams (70 percent), finishing third on the team in special teams tackles (12). Goode also scored the second touchdown of his career in 2015 on a blocked punt return.

BIRDSEED

- Serves as an advisor for a new tech company called VeePiO which functions as the world's first realtime monetization platform for interactive social video. VeePiO allows content creators to make interactive videos that reveal pictures, comments, and the ability to purchase anything a viewer sees simply by touching or clicking the screen. For more information on the company visit: **Veep.io**
- Goode's football career was almost over before it even began after he broke his femur as a freshman in high school. "I remember it to this day," said Goode. "It was on a screen play. The doctors told me I would never be able to play football again because the injury was right on my growth plate."After surgery and many months of rehab, Goode overcame the odds and returned to the field for the end of his sophomore season. "That year sitting out was very tough for me. I'm just so happy everything worked out."
- Runs a free football camp at home in Cleveland called the Goode 2 Great Football Skills Camp. He is also involved with The Cleveland Muny Football League, a development organization that focuses on teaching the game of football through teamwork, sportsmanship and fundamentals. Goode helps the league by providing youth football equipment, coaching kids at camps and teaching youth coaches the game. For more info, visit ClevelandMunyFootball.com

2016 HIGHLIGHTS

• Logged one special teams tackle at Chi. (9/19) and at Det. (10/9)

PERSONAL

- Attended Benedictine High School in Cleveland where he was a dual-threat quarterback in addition to playing linebacker
- Was named MVP of the Cuyahoga County East-West High School All-Star Charity game
- Also lettered in track and field, where he won the Division II state title in the discus with a school-record toss of 172'01"
- Son of Fatimah and John Goode
- Has a dog named Titan
- Has a degree in industrial engineering
- His first child, daughter Lillianna, was born in June 2016
- Twitter: @All_Goode53; Instagram: @all_goode52

LB | NAJEE GOODE

	GOODE'S CAREER STATISTICS																	
	TACKLES PASS DEFENSE FUMBLES DEF SNAPS ST															ST		
Year	Team	GP/GS	Total	Solo	Asst	TFL	Sacks	Int	Yards	Lg	TD	KD	FF	FR	Yards	Played	Pct	Т
2012	Tampa Bay	3/0	0	0	0	0.0	0.0	0	0		0	0	0	0	0	3	0.3%	0
2013	Philadelphia	14/1	18	11	7	0.0	1.0	0	0		0	2	0	1	2	190	16%	8
2014	Philadelphia	1/0	0	0	0	0.0	0.0	0	0		0	0	0	0	0	0	0%	0
2015	Philadelphia	14/0	5	5	0	0.0	0.0	0	0		0	1	0	0	0	37	3%	12
2016	Philadelphia	6/0	0	0	0	0.0	0.0	0	0		0	0	0	0	0	2	1%	2
Totals		38/1	23	16	7	0.0	1.0	0	0		0	3	0	1	2			22
							PLA'	YOFF	S									
2013	Philadelphia	1/0	0	0	0	0.0	0.0	0	0	0	0	0	0	0	0	0	0%	0
Totals		1/0	0	0	0	0.0	0.0	0	0	0	0	0	0	0	0	0	0%	0

CAREER HIGHS													
Tackles	6	(11/17/13 vs. Was.)											

52

	TOUCHDOWNS (2)												
Touchdown	Date	Opponent											
24-Yd Blocked Punt Return	12/6/15	at NE (P Ryan Allen blocked by Chris Maragos											
2-Yd Fumble Return	10/27/13	vs. NYG (LS Zak DeOssie)											

	2016 GAME-BY-GAME STATISTICS															
Date	Орр	W/L	GP/GS	S	Α	TT	Sac	Hur	Int	Yds	Lg	KD	FF	FR	Snaps	Pct
Sep 11	Cle	W	1/0	0	0	0	0.0	0	0	0		0	0	0	1	2%
Sep 19	at Chi	W	1/0	0	0	0	0.0	0	0	0		0	0	0	0	0%
Sep 25	Pit	W	1/0	0	0	0	0.0	0	0	0		0	0	0	1	2%
Oct 9	at Det	L	1/0	0	0	0	0.0	0	0	0		0	0	0	0	0%
Oct 16	at Was	L	1/0	0	0	0	0.0	0	0	0		0	0	0	0	0%
Oct 23	Min	W	1/0	0	0	0	0.0	0	0	0		0	0	0	0	0%
Oct 30	at Dal															
Nov 6	at NYG															
Nov 13	Atl															
Nov 20	at Sea															
Nov 28	GB															
Dec 4	at Cin															
Dec 11	Was															
Dec 18	at Bal															
Dec 22	NYG															
Jan 1	Dal															
Totals			6/0	0	0	0	0.0	0	0	0		0	0	0	2	1%

IT'S ALL GOODE

Najee and his father, John Goode, are the first father-son duo to take snaps for the Eagles. John played in 14 games for the Eagles in 1985. Said Najee:



"When I signed with the Eagles my father told me that the fans are extremely passionate about their sports. He said I should enjoy the moment and just make plays ... I was 4 years old and I knew the Eagles chant -

E-A-G-L-E-S, EAGLES! I used to hear my dad do it all the time."

2015 HIGHLIGHTS - Cont.

- Finished the season ranked third on the team with 12 special teams tackles despite signing to the 53-man roster in Week 3
- Tied for the team lead with two ST tackles vs. Ari. (12/20)
- Scored the second touchdown of his career when he scooped up a blocked punt (S Chris Maragos) and returned it for a score at NE (12/6). His touchdown tied the game at 14-14 just before halftime and helped propel the Birds to a 35-28 win over the previously 10-1 Patriots. Also led the team with three special teams tackles and helped block for Darren Sproles' 83-yard punt return for a TD in the third quarter
- Tied for the team lead with two ST tackles vs. NO (10/11)

2013 HIGHLIGHTS

• Recorded his first-career sack, taking down Redskins QB Robert Griffin III in his first-career start vs. Was. (11/17). Also notched six tackles and two passes defensed in the contest

- Entered the game in the first quarter at GB (11/10) in place of an injured Mychal Kendricks and recorded five tackles
- Recovered a mishandled long snap at the Giants 2-yard line and ran it in for his first-career touchdown vs. NYG (10/27)

COLLEGE HIGHLIGHTS

- Appeared in a Mountaineers-record 52 games (25 starts) and finished his career with 157 tackles, 22.5 tackles for loss, eight sacks, two interceptions, two forced fumbles and two fumble recoveries. Served as team captain as a junior and a senior
- Earned first-team All-Big East accolades following his senior season and led the team with 87 tackles and 15 tackles for loss, while finishing third on the team in sacks with five. Also recorded one forced fumble, one fumble recovery and two interceptions
- Played in 12 games (11 starts) as a junior and ranked eighth on the team with 47 tackles, including 8.5 tackles for loss

69 G DILLON GORDON

VITALS

Weight: 322 Date Of Birth: September 2, 1993 Hometown: River Ridge, LA HS: John Curtis (River Ridge, LA) College: LSU NFL Experience: Rookie Acquired: RFA (2016)

Height: 6-4

DID YOU KNOW?

Coming out of high school, Dillon Gordon was named a *New Orleans Times-Picayune* Blue Chip recruit and was rated the No. 23 tight end prospect in the nation by *Rivals.com*.

GORDON'S CAREER SERVICE

	Regular Season											
Year Team GP/GS												
2016	Philadelphia	0/0										
Totals		0/0										

THREE-STEP DROP

Player he models his game after: Former LSU teammate and current Panthers G Trai Turner

If he could play any other sport: Baseball

First job: Working baseball camps in high school

Favorite baseball players growing up: Sammy Sosa, David Ortiz Three favorite throwback jerseys: Dan Marino, Miami Dolphins;

Allen Iverson, Philadelphia 76ers; Shaquille O'Neal, LA Lakers If he could have any talent: Play guitar (or any instrument) Most challenging aspect of his job: "On the offensive line, your

mindset has to change. People rely on you more" Best part of being an O-lineman: "It all starts with you up front. We get the play started" Dillon Gordon, a three-year starter at tight end for the LSU Tigers, signed with the Eagles as a rookie free agent during the 2016 offseason. Known for his blocking abilities, Gordon played in 42 career games (28 starts) during his four-year collegiate career and totaled seven catches for 96 yards (13.7 avg.).

BIRDSEED

- Considers his college tight ends coach, Steve Ensminger, the person who has had the biggest impact on his career. "He taught me how to play nasty and to let my personality shine on the field."
- Nicknamed "Bull" by former LSU teammate and current Panthers G Trai Turner, based on the way he played on the field with the Tigers
- Began playing football at 3 years old against 5- and 6-year olds. Gordon, who started out as a quarterback and later transitioned to running back, tight end and eventually offensive line in the NFL, was always the youngest player on his team

PERSONAL

- Played high school football at John Curtis in River Ridge, LA, and helped lead the squad to a state title as a senior in 2011. Earned Class 2A first-team honors that season after playing a major role in the running game and grabbing seven receptions for 122 yards and two touchdowns. Also logged 12 tackles and three sacks on defense
- Was named a *New Orleans Times-Picayune* Blue Chip recruit and was rated the No. 23 tight end prospect in the nation by *Rivals.com*
- Son of Rita and Bernard Jarrow
- Is the cousin of former LSU and current Falcons DE Tyson Jackson, who was originally selected by the Kansas City Chiefs in the first round (No. 3 overall) of the 2009 NFL Draft. Also cousins with former Tigers FB Quinn Johnson, who played in the NFL for five seasons (2009-2013)
- Majored in sports administration

COLLEGE HIGHLIGHTS

- Played in 42 games (28 starts) during his four-year career at LSU and served predominantly as a block-ing tight end in the Tigers offense
- Appeared in just three games during his final collegiate campaign in 2015 before his career was cut short due to an Achilles injury
- Started all 13 games at tight end as a junior in 2014 and helped LSU rush for 2,919 yards, marking the fifth-highest single-season rushing total in school history. As a part of that effort, helped clear the way for freshman RB Leonard Fournette to rush for 1,034 yards and 10 touchdowns
- Played in 13 games (12 starts) as a sophomore in 2013 and led all LSU tight ends with six catches for 88 yards (14.7 avg.). Snagged a career-long 36-yard reception in a win vs. Texas A&M (11/23/13)
- Saw action on offense and special teams in all 13 games as a true freshman in 2012, but did not record any statistics

55 DE | BRANDON GRAHAM



Cameron Wake (Mia) 8t. Ezekiel Ansah (Det) Julius Peppers (GB) J.J. Watt (Hou) K.J. Wright (Sea)

THREE-STEP DROP

If he could play another sport what team/position: Pitcher, Detroit Tigers

Bucket list: Drive a NASCAR car post-playing career First jersey: Dave Bing, Detroit Pistons First job: Working the grill at McDonalds

7

7

7

Favorite Halloween costume: Batman, when he was 10

Favorite book: New Money: Staying Rich by Phillip Buchanon

Favorite movie: Equalizer

Favorite quote: "Those who stay, will be champions." - Bo Schembechler

"He's always been a good rusher. He's compact; he's strong; he plays with great effort. He's a tough guy and he's one of our tempo setters up front and for our whole team."

-Eagles Defensive Coordinator Jim Schwartz

Originally a first-round draft choice of the Eagles in 2010, Brandon Graham began his career as a defensive end, made the transition to outside linebacker in 2013 and returned to his original position in 2016. Graham signed a four-year deal during the 2015 offseason and set new career highs in 2015 with 6.5 sacks and 63 tackles.

CAREER HIGHLIGHTS

- Has compiled 27.5 sacks in his career, which is tied for the 17th-highest total in Eagles history
- His nine forced fumbles dating back to 2014 mark the third most in the NFL over that span

2016 HIGHLIGHTS

- Through Week 7, is tied for the team lead in sacks (4.0), and leads the Eagles in TFLs (6), QB Hurries (15) and forced fumbles (2)
- Was a disruptive force throughout the team's Week 7 win vs. Min. (10/23), recording three tackles, six QB hurries and a strip-sack of Vikings QB Sam Bradford
- Tallied a season-high six tackles (five solo), including two for a loss, at Det. (10/9)
- Registered a sack for the third-consecutive game when he took down Steelers QB Ben Roethlisberger in the fourth quarter of a 34-3 win vs. Pit. (9/25). With the sack of Roethlisberger, became the first Eagle to record a sack in each of the first three games of a season since Jason Babin, Trent Cole and Cullen Jenkins did so in 2011. Also recorded four tackles in the contest and recovered a Roethlisberger fumble late in the third quarter. Four plays after the turnover, the Eagles offense scored a touchdown to give Philadelphia a 34-3 lead
- Logged his second sack of the season when he took down Bears QB Jay Cutler at Chi. (9/19). Added four solo tackles, including two tackles for loss
- Recorded three tackles and a strip-sack of Browns QB Robert Griffin III in Week 1 vs. Cle. (9/11)

BIRDSEED

- Organized a co-ed, high school football camp in Michigan called the Select 100 that takes 10 students (five boys and five girls) from each of Detroit's 20 public schools. The inaugural camp took place in summer 2015 and will help promote teamwork, confidence through sports and self esteem. At the suggestion of his wife, Carlyne, Graham decided that it was important to incorporate girls into the program, as the couple recognized the void for female football camps
- In the offseason, trains in Detroit with former Michigan LBs Larry Foote and LaMarr Woodley. Works out at a Detroit boxing facility, Barwis Methods, with trainer Mike Barwis

DE | BRANDON GRAHAM

					GR	AHAM	'S CAF	REER	STATI	STIC	S							
				T	ACKLES	;			PASS	DEFE	NSE		F	UMBL	ES	DEF S	NAPS	ST
Year	Team	GP/GS	Total	Solo	Asst	TFL	Sacks	Int	Yards	Lg	TD	KD	FF	FR	Yards	Played	Pct	Т
2010	Philadelphia	13/6	18	12	6	1.0	3.0	0	0		0	0	2	0	0	NA	NA	0
2011	Philadelphia	3/0	4	2	2	1.0	0.0	0	0		0	0	0	0	0	NA	NA	0
2012	Philadelphia	16/6	50	34	16	7.0	5.5	0	0		0	1	2	1	0	420	40%	0
2013	Philadelphia	16/0	21	14	7	2.0	3.0	0	0		0	0	1	0	0	323	27%	7
2014	Philadelphia	16/1	43	29	14	13.5	5.5	0	0		0	0	4	0	0	499	43%	8
2015	Philadelphia	16/10	63	44	19	12.5	6.5	0	0		0	1	3	0	0	858	71%	0
2016	Philadelphia	6/6	23	17	6	6.0	4.0	0	0		0	0	2	1	0	282	75%	0
Totals		86/29	222	152	70	43.0	27.5	0	0		0	2	14	2	0			15
							PLA	YOFF	S									
2010	Philadelphia	0/0				INJ	URED R	ESER	/E (ACL)	1								
2013	Philadelphia	1/0	2	1	1	0.0	1.0	0	0	0	0	0	0	0	0	22	31%	1
Totals		1/0	2	1	1	0.0	1.0	0	0	0	0	0	0	0	0			1

			2	016 (GAM	E-BY	-GA	ME S	TA	rist	ICS					
Date	Орр	W/L	GP/GS	S	Α	TT	Sac	Hur	Int	Yds	Lg	KD	FF	FR	Snaps	Pct
Sep 11	Cle	W	1/1	2	1	3	1.0	2	0	0		0	1	0	36	69%
Sep 19	at Chi	W	1/1	4	0	4	1.0	1	0	0		0	0	0	37	71%
Sep 25	Pit	W	1/1	2	2	4	1.0	2	0	0		0	0	1	42	70%
Oct 9	at Det	L	1/1	5	1	6	0.0	1	0	0		0	0	0	53	87%
Oct 16	at Was	L	1/1	2	1	3	0.0	3	0	0		0	0	0	57	77%
Oct 23	Min	W	1/1	2	1	3	1.0	6	0	0		0	1	0	57	75%
Oct 30	at Dal															
Nov 6	at NYG															
Nov 13	Atl															
Nov 20	at Sea															
Nov 28	GB															
Dec 4	at Cin															
Dec 11	Was															
Dec 18	at Bal															
Dec 22	NYG															
Jan 1	Dal															
Totals			6/6	17	6	23	4.0	15	0	0		0	2	1	282	75%

CAR	EER H	IIGHS
Tackles	10	12/13/12 vs. Cin.
Sacks	2.5	12/13/12 vs. Cin.
Forced Fumbles	2	11/8/15 at Dal.



BIRDSEED - Cont.

55

- Names his mother, Tasha Graham, as being the most influential person in his life. A cancer survivor, Tasha was diagnosed with leukemia at a young age. She spent most of her life working at a Chrysler auto plant to support Brandon and his three sisters. Recalled Tasha, "The doctors told me I would never be able to have kids, so I cherish them because of that. When I was working at Chrysler, working hard, trying to make ends meet, it was for them and Brandon saw that."
- Graham is currently nine credits shy of obtaining a degree in sport management and plans to finish following his football career. He has also taken an interest in sports broadcasting and would like to attend the NFL's Broadcast Boot Camp
- Rod Oden, who was an assistant coach at Crocket while Graham was in high school, is now the head coach there and fondly reflects on Graham's work ethic and the impact he has made on the program. "He was an absolute leader. The entire school would follow Brandon. He's a leader in demonstration. We say,

'Leadership is demonstrated, it's not announced.' He walks in a room and his presence commands respect. People see him put in the extra hours. They see him run the extra sprints, lift the extra weights, and they follow. Now we have kids who want to be the next Brandon. They're still following."

PERSONAL

- Married Carlyne Williams during the 2014 offseason and resides in Philadelphia. The couple gave birth to their first child, daughter Emerson, in the winter of 2016. They also have a cocker spaniel named Midnight
- Parents are Tasha Graham and Derrick Walton. Has three younger sisters, Brittany, Mikayla and Brianna
- Began playing football at the age of seven as a linebacker, center and running back for the Detroit Giants
- Says his greatest love besides football is doing flips in gymnastics. "I started doing it when I was young and I just got better and better. It's really fun. I can do about 10 in a row now."

3 WR | DORIAL GREEN-BECKHAM

Height: 6-5 Weight: 237

Date Of Birth: April 12, 1993 Hometown: Springfield, MO HS: Hillcrest (Springfield, MO) College: Oklahoma

NFL Experience: 2nd Year Acquired: T-Ten-2016 Draft Pick: D2-15 (40th overall) by Tennessee

2015 WR LEADERS YARDS PER RECEPTION (MIN. 32 CATCHES)

Y/R

20.1

18.9

17.8

17.5

17.5

17.2

<u>Name</u>

- 1. Torrey Smith, SF
- 2. Kenny Britt, STL
- 3. James Jones, GB
- 4t. Allen Robinson, JAX
 - Sammy Watkins, BUF
- 6. Dorial Green-Beckham, TEN

Favorite food: Steak

THREE-STEP DROP

Hobbies: Topgolf, Go Karts, spending time outdoors Players he models his game after: Calvin Johnson and Jerry Rice Best player he has faced: Jets CB Darrelle Revis If he could play another sport, what team/position: Guard, Miami Heat Bucket list: Go skydiving and go on a cruise Favorite throwback uniforms: Michael Jordan (Bulls), LeBron James (Rookie Year, Cavaliers), Kobe Bryant (#8, Rookie Year, Lakers)

Favorite Halloween costume growing up: Ninja Favorite teams/athletes: Chicago Bulls, Michael Jordan and LeBron James Favorite movie: Love and Basketball, Remember the Titans Favorite TV show: Power, Prison Break A tall, athletic receiver, Dorial Green-Beckham was acquired by the Eagles in a trade with the Titans on August 16, 2016. Selected by Tennessee in the second round (40th overall) of the 2015 NFL Draft, he tallied 32 catches for 549 receiving yards and four TDs in his rookie campaign. Tabbed as the country's No. 1 overall prospect at any position by *Rivals.com* coming out of high school, the Springfield, MO, native posted 87 receptions for 1,278 receiving yards and 17 TDs in two seasons at the University of Missouri.

2016 HIGHLIGHTS

- Hauled in a 5-yard touchdown reception from QB Carson Wentz, the first of his Eagles career, in the third quarter of a Week 7 win vs. Min. (10/23)
- Started his second game of the season at Det. (10/9) and hauled in three catches for a season-high 43 yards (14.3 avg.). In the third quarter, recorded a season-long, 26-yard reception on a key thirdand-8 to move the Eagles offense to the Lions 3. Two plays later, WR Josh Huff caught a 1-yard touchdown to cut the Lions' lead to 17-21
- Caught three passes for 33 yards vs. Pit. (9/25)
- Made his first start for the Eagles in a win at Chi. (9/19) and caught two passes for 18 yards
- Recorded his first two catches as an Eagle for 14 yards in the season opener vs. Cle. (9/11)

CAREER HIGHLIGHTS

- Ranked sixth in the NFL and first among rookies with a team-leading 17.2 yards per reception average in 2015 (min. 32 rec.). It was the fourthbest single-season mark in Titans history, trailing only WR Justin Gage (2008 - 19.1), WR Kenny Britt (2010 - 18.5) and WR Justin McCareins (2003 - 17.3)
- Led all NFL pass catchers in 2015 with a 93.8% rate of first downs on receptions (min. 32 rec.). Since 1991, only three other players have posted higher single-season percentages: Redskins WR Henry Ellard (1994 - 95.9%; 1996 - 94.2%), Chargers WR Malcom Floyd (2011 - 95.3%) and LA Raiders WR James Jett (1993 - 93.9%)
- His four receiving TDs in 2015 tied WR Justin Hunter (2013) and WR Tyrone Calico (2003) for the most by a Titans rookie in franchise history
- Posted more receptions (32), receiving yards (549) and TDs (four) than six of the seven wide receivers selected before him in the 2015 NFL Draft, trailing only Raiders WR Amari Cooper (72-1,070-6)

BIRDSEED

- After bouncing in-and-out of several foster homes early in life, Dorial and his brother, Darnell, were officially adopted by his high school coach, John Beckham, and his wife, Tracy, on Dec. 30, 2009
- A three-star recruit who signed a national letter of intent at Missouri, Darnell Green-Beckham - the brother of Dorial - was diagnosed and received treatment for acute lymphoblastic leukemia a few years back. While in high school, Darnell wore the number "10" and Dorial wore "5," but when Dorial moved on to the University of Missouri, he changed his number to "15" to show his brother, who is now in remission, that they were linked as one on the football field

WR | DORIAL GREEN-BECKHAM



GREEN-BECKHAM'S CAREER STATISTICS

				- CAR					
				RE	CEIVIN	G		OFF S	SNAPS
Year	Team	GP/GS	No	Yds	Avg	Lg	TD	No	Pct
2015	Tennessee	16/5	32	549	17.2	47t	4	580	56%
2016	Philadelphia	6/2	13	139	10.7	26	1	192	50%
Totals		22/7	45	688	15.3	47t	5		
	ADD	TIONA	LCA	REER	STAT	STIC	5		

Special Teams Tackles: (1) - 2015 (1)

	20	016 0	GAME-I	BY-C	GAME	STAT	ISTI	CS		
					RE	CEIVIN	G		SNA	PS
Date	Орр	W/L	GP/GS	No	Yds	Avg	Lg	TD	No	Pct
Sep 11	Cle	W	1/0	2	14	7.0	9	0	25	32%
Sep 19	at Chi	W	1/1	2	18	9.0	9	0	33	46%
Sep 25	Pit	W	1/0	3	33	11.0	19	0	32	49%
Oct 9	at Det	L	1/1	3	43	14.3	26	0	32	52%
Oct 16	at Was	L	1/0	1	23	23.0	23	0	42	81%
Oct 23	Min	W	1/0	2	8	4.0	5t	1	28	48%
Oct 30	at Dal									
Nov 6	at NYG									
Nov 13	Atl									
Nov 20	at Sea									
Nov 28	GB									
Dec 4	at Cin									
Dec 11	Was									
Dec 18	at Bal									
Dec 22	NYG									
Jan 1	Dal									
Totals			6/2	13	139	10.7	26	1	192	50%

100-YARD RECEIVING GAMES (2)

Yds	Date	Opponent	Rec.	TDs
119	12/6/15	vs. Jacksonville (W)	5	1
113	12/20/15	at New England (L)	6	0

	CAREI	ER HIGHS
Receptions	6	12/20/15 at NE
Rec. Yards	119	12/6/15 vs. Jax.
Rec. Long	47t	12/6/15 vs. Jax.
Rec. TDs	1	5x - 10/23/16 vs. Min.



BIRDSEED - Cont.

 In the summer of 2016, Green-Beckham hosted Camp DGB at Hillcrest High School in his hometown of Springfield, MO. With the assistance of current Missouri State football players, Hillcrest H.S. football coaches and former Eagles and current New England Patriots TE Clay Harbor, Dorial helped provide instruction to 200 2nd-8th graders. He has plans to make Camp DGB an annual event

2015 HIGHLIGHTS (WITH TENNESSEE)

- Hauled in a 5-yard TD pass early in the fourth quarter at Ind. (1/3), while adding two catches for 21 yards
- Snared a career-high six receptions for a team-leading 113 receiving yards in a road contest at NE (12/20)
- In a road win at Jax. (12/6), led the team with 119 receiving yards - his first-career 100-yard receiving game - on five receptions. Punctuated a Titans victory with a 47-yard catch-and-run TD on the first play of the fourth quarter
- Registered two catches for 22 yards and a score vs. Ind. (9/27)
- Jumped up and snagged a catch in the end zone for his firstcareer TD reception at Cle. (9/20)
- Made his NFL debut in the season opener at TB (9/13)

COLLEGE HIGHLIGHTS

- Spent two seasons at the University of Missouri, where he recorded 87 receptions for 1,278 yards and 17 TDs, before transferring to the University of Oklahoma for the 2014 season
- Spent the 2014 season practicing with the University of Oklahoma football team, but did not play due to NCAA transfer rules
- Was named a second-team All-SEC honoree by the *Associated Press* as a sophomore in 2013, after compiling 59 catches for 883 yards and 12 touchdowns in 14 starts for the University of Missouri
- Tabbed as a 2012 honorable mention freshman All-American by *College Football News* in a debut campaign that saw him post 28 catches for 395 yards and a team-high five receiving TDs
- Majored in general studies at Oklahoma

PERSONAL

- Was a two-time first-team USA Today All-American at Hillcrest (MO) High School and was ranked by *Rivals.com* as the No. 1 overall prospect in the nation at any position
- Named the 2011 National Player of the Year by *Sports Illustrated*, *Parade Magazine* and *USA Today* after setting national prep records with 6,353 receiving yards and 75 TDs
- As a senior, totaled 119 receptions for 2,233 receiving yards and 24 TDs, which helped him garner national All-American and Parade All-American honors
- Heralded as the 2009-10 Gatorade Missouri Boys Track & Field Athlete of the Year, capturing the Class 4 state titles in the 100-m and triple jump
- Has 14 siblings (10 brothers and four sisters). Two of his brothers serve in the US Army
- Has a son, Drelyn
- Birth name is Dorial Isaiah Green

TRANSACTIONS

2015Drafted by TEN in 2nd round ... signed 4-year contract8/16/16Traded to PHI by TEN in exchange for G/T Dennis Kelly

54 LB | KAMU GRUGIER-HILL

Height: 6-2 Weight: 220

Date Of Birth: May 16, 1994 Hometown: Honolulu, HI HS: Kamehameha (Honolulu, HI) College: Eastern Illinois NFL Experience: Rookie Acquired: W-NE-16 Draft Pick: D6a-16 (208th overall) by New England

THREE-STEP DROP

Kamu Grugier-Hill (pronounced KAH-moo GREW-jay HILL) was acquired by the Eagles off waivers from the New England Patriots on Sept. 4, 2016, following the 53-man roster cutdown. Originally a sixth-round draft choice of the Patriots in 2016, Grugier-Hill played in 49 games over his four-year career at Eastern Illinois and earned first-team Ohio Valley Conference accolades as a junior and senior. As a senior in 2015, he compiled 70 tackles (16.5 for a loss) and 6.5 sacks.

BIRDSEED

- Pre-game ritual consists of listening to country music until an hour and a half before kickoff and then listening to rap until warmups. Following warmups, he switches to EDM/house music until the team walks out of the tunnel for kickoff
- Became the 15th player in Eastern Illinois history to be selected in the NFL Draft and the first since QB Jimmy Garoppolo was picked by the New England Patriots in 2014. Also became just the third Panthers defender and the first Panthers LB to be drafted by an NFL club

2016 HIGHLIGHTS

- Tallied a special teams tackles at Was. (10/16)
- Recorded the first special teams tackles of his career in a win vs. Pit. (9/25)
- Made his first career tackle in the NFL when he dropped Browns RB Duke Johnson Jr. for a 6-yard loss on a fake punt vs. Cle. (9/11)

INJURY REPORT

 Sustained a hamstring injury in the second quarter vs. Min. (10/23) and did not return to the game

COLLEGE HIGHLIGHTS

- Played in 49 games (27 starts) for the Eastern Illinois Panthers and finished his career with 236 tackles (136 solo), nine sacks, six interceptions, nine passes defensed, four forced fumbles and five fumble recoveries
- Made 10 starts as a senior in 2015 and was named first-team Ohio Valley Conference after compiling 70 tackles (50 solo) and a career-high 6.5 sacks. Also registered an interception and set a singleseason career-high with three fumble recoveries
- Appeared in 12 games (11 starts) as a junior in 2014 and garnered first-team OVC accolades after leading the team with a career-high 97 tackles (47 solo). Also notched 1.5 sacks, two FFs, two FRs recoveries and three INTs. Was named the OVC Defensive Player of the Week after he compiled 19 tackles in a win at Tennessee Tech (11/1/14)
- Saw action in all 14 games as a sophomore in 2013 and made five starts. Compiled 42 tackles (24 solo), the first sack of his career, an interception, three passes defensed and a forced fumble
- Played in all 12 games as a true freshman in 2012 and finished the year with 27 tackles (15 solo), an interception, four passes defensed and a forced fumble. Made the first start of his career at UT Martin (10/6/12)

Best player he has faced: Patriots TE Rob Gronkowski in practice Hobbies: Surfing and going to the beach

If he could be any superhero he would be: The Incredible Hulk

Biggest Pet Peeve: Making plans with someone who doesn't follow through Funniest Eagle: Lane Johnson

Favorite team/athletes growing up: 49ers, Randy Moss and Brian Dawkins Favorite athletes now: Steph Curry, Lionel Messi

Favorite movies: Horrible Bosses 1 and 2, Wedding Crashers Favorite TV show: Shark Tank

Favorite food: Hawaiian foods, especially Laulau [pig wrapped in luau leaf] First jersey owned: Randy Moss (Vikings)

54

LB | KAMU GRUGIER-HILL



					GRUG	IER-H	ILĽS (ARE	ER ST	ATIS'	TICS							
				т	ACKLES	5			PASS	DEFE	NSE		F	UMBL	ES	DEF S	NAPS	ST
Year	Team	GP/GS	Total	Solo	Asst	TFL	Sacks	Int	Yards	Lg	TD	KD	FF	FR	Yards	Played	Pct	Т
2016	Philadelphia	6/0	1	1	0	0.0	0.0	0	0		0	0	0	0	0	1	0%	2
Totals		6/0	1	1	0	0.0	0.0	0	0		0	0	0	0	0			2

			2	016 (GAM	E-BY	-GA	ME S	TA	FIST	ICS					
Date	Орр	W/L	GP/GS	S	Α	TT	Sac	Hur	Int	Yds	Lg	KD	FF	FR	Snaps	Pct
Sep 11	Cle	W	1/0	1	0	1	0.0	0	0	0		0	0	0	1	2%
Sep 19	at Chi	W	1/0	0	0	0	0.0	0	0	0		0	0	0	0	0%
Sep 25	Pit	W	1/0	0	0	0	0.0	0	0	0		0	0	0	0	0%
Oct 9	at Det	L	1/0	0	0	0	0.0	0	0	0		0	0	0	0	0%
Oct 16	at Was	L	1/0	0	0	0	0.0	0	0	0		0	0	0	0	0%
Oct 23	Min	W	1/0	0	0	0	0.0	0	0	0		0	0	0	0	0%
Oct 30	at Dal															
Nov 6	at NYG															
Nov 13	Atl															
Nov 20	at Sea															
Nov 28	GB															
Dec 4	at Cin															
Dec 11	Was															
Dec 18	at Bal															
Dec 22	NYG															
Jan 1	Dal															
Totals			6/0	1	0	1	0.0	0	0	0		0	0	0	1	0%

PERSONAL

- Son of Elina Grugier-Bell. Has three siblings: two older brothers and one older sister
- Earned his degree in kinesiology from Eastern Illinois
- Started playing football as a junior in high school. Began playing because one of his best friends suggested he come out for the team. Before he began playing football, he played soccer and volleyball. Started playing soccer at the age of 4
- Played safety and punter at Kamehameha High School in Honolulu, HI. Totaled 86 tackles and five sacks as a senior in 2011. Was named first-team All-Interscholastic League

INJURY HISTORY

• Sustained a hamstring injury in the second quarter vs. Min. (10/23) and did not return to the game

TRANSACTIONS

- 2016 Drafted by NE in 6th round
- 9/3/16 Waived by NE
- 9/4/16 Acquired off waivers by PHI

77 DT | TAYLOR HART

Height: 6-6 VITALS Weight: 305 Date Of Birth: February 22, 1991 Hometown: Tualatin, OR HS: Tualatin College: Oregon NFL Experience: 3rd Year Draft Pick: D5a-14 (141st overall) by Philadelphia

COLLEGE ACCOLADES

2013: Second-team All-Pac-12 Joe Schaffeld Award winner 2012: Honorable Mention All-Pac-12 Joe Schaffeld Award winner 2011: Honorable Mention All-Pac-12

THREE-STEP DROP

If not playing football, would be: Working in the

lumber industry with his dad

Hobbies: Fishing and hunting

First jobs: Mowing lawns for a landscaping company

Best player he has ever lined up against: Jason Peters in practice

If he could play another sport what team/position: Play on the PGA Tour

Funniest Eagle: Beau Allen. "Just look at him"

Actor that would play him in a movie: Tom Cruise

Favorite quote: "Never forget where you came from and what you represent"

Favorite movie: Remember the Titans

Favorite meal: Street tacos

A former standout at the University of Oregon, Taylor Hart was selected by the Eagles in the fifth round of the 2014 NFL Draft. A second-team All-Pac-12 Conference honoree as a senior, he finished the 2013 season with 64 tackles, six tackles for loss and three sacks. Hart was a first-team all-state selection at both offensive tackle and defensive end as a senior at Tualatin (OR) High School.

2016 HIGHLIGHTS (WITH SF/PHI)

• Appeared in one game with the 49ers, tallying two solo tackles vs. Ari. (10/6)

2015 HIGHLIGHTS

- Started his first-career game and notched four tackles at NE (12/6)
- Notched a career-best five tackles at Car. (10/25)
- Appeared in his first professional game at Atl. (9/14), recording one tackle

COLLEGE HIGHLIGHTS

- Won the Joe Schaffeld Award, given to the team's top DL, in both his junior and senior campaigns
- Earned second-team All-Pac-12 accolades as a senior captain in 2013 after finishing fourth on the team with 64 tackles, six tackles for loss, three sacks and three forced fumbles
- Garnered honorable mention All-Pac-12 Conference acclaim as well as league academic honors as a junior in 2012, collaring 36 tackles, 11 tackles for loss and a team-best eight sacks
- Was one of two 14-game starters on the defensive line as a sophomore and earned All-Pac-12 honorable mention honors, recording 44 tackles, three tackles for loss and 2.5 sacks
- Appeared in 13 games as a redshirt freshman in 2010
- Redshirted as a true freshman in 2009

PERSONAL

- Was a first-team all-state selection at both offensive tackle and defensive end as a senior at Tualatin (OR) High School
- Began playing football in the 3rd grade
- Son of Doug and Kathy Hart and has one younger brother, Connor. Doug works in the lumber industry
- He and his wife, Lauren, have a dog named Zeke. Zeke is a Labrador-Border Collie mix
- Earned his degree from Oregon in sociology with a minor in business
- Twitter: **@TaylorHart66**

INJURY HISTORY

• Was rendered inactive at NYJ (9/27/15) and at Was. (10/4/15) with a shoulder injury sustained vs. Dal. (9/20/15)

TRANSACTIONS

	Actions
2014	Drafted by PHI in the 5th roundsigned
	4-year contract
9/4/16	Waived by PHI
9/5/16	Acquired off waivers by SF
10/22/16	Waived by SF
10/24/16	Acquired off waivers by PHI

77 DT | TAYLOR HART

					HAR	T'S C/	AREER	STA	FISTIC	S							
				т	ACKLES	;			PASS	DEFE	NSE		F	UMBL	ES	DEF SI	NAPS
Year	Team	GP/GS	Total	Solo	Asst	TFL	Sacks	Int	Yards	Lg	TD	KD	FF	FR	Yards	Played	Pct
2014	Philadelphia	0/0	0	0	0	0.0	0.0	0	0		0	0	0	0	0	0	0%
2015	Philadelphia	14/1	30	18	12	0.0	0.0	0	0		0	0	0	0	0	327	27%
2016	San Francisco	1/0	2	2	0	0.0	0.0	0	0		0	0	0	0	0	20	4%
	Philadelphia	0/0	0	0	0	0.0	0.0	0	0		0	0	0	0	0	0	0%
	Totals	1/0	2	2	0	0.0	0.0	0	0		0	0	0	0	0	20	2%
Totals		15/1	32	20	12	0.0	0.0	0	0		0	0	0	0	0		

35

2016 GAME-BY-GAME STATISTICS W/L GP/GS S A TT Sac Hur KD FF FR Snaps Date Орр Pct Sep 12 LA W INACTIVE INACTIVE Sep 18 at Car L Sep 25 at Sea L INACTIVE INACTIVE Oct 2 Dal L Oct 6 L 1/0 2 0 2 0.0 0 0 0 0 20 31% Ari Oct 16 at Buf L INACTIVE Oct 23 TB L INACTIVE WAIVED BY 49ERS ON 10/22; SIGNED TO EAGLES 53-MAN ROSTER ON 10/24 Oct 30 at Dal Nov 6 at NYG Nov 13 Atl Nov 20 at Sea Nov 28 GB Dec 4 at Cin Dec 11 Was Dec 18 at Bal Dec 22 NYG Jan 1 Dal

	CARE	ER HIGHS
Tackles	5	(10/25/15 at Car.)

0 0 0

0

4%

20

0 2 0.0

1/0

Totals

2

LB JORDAN HICKS 58

Height: 6-1 VITALS Weight: 236 Date Of Birth: June 27, 1992 Hometown: Cincinnati, OH HS: Lakota West (West Chester Township, OH) **College: Texas** NFL Experience: 2nd Year Draft Pick: D3-15 (84th overall) by Philadelphia

IMPACT PLAYS BY DEFENSIVE ROOKIES IN 2015

- 1. Preston Smith, Was. 12 (16 gms)
- 2. Hau'oli Kikaha, NO 9 (15 gms)
- Marcus Peters, KC 9 (16 gms) 4. Kwon Alexander. TB 8 (12 qms)
- 5. Jordan Hicks, Phi. 7
- (8 gms) Vic Beasley, Atl 7 (16 qms)

Impact Play = Sacks + Forced Fumbles + INTs + Fumble Recoveries

2015 NFL LEADERS FUMBLE RECOVERIES

- 1. Charles Woodson, Oak 4 **Darrelle Revis. NYJ**
- 3. Jordan Hicks, Phi. 3 Von Miller, Den 3 3 **Jacquies Smith, TB Bobby Wagner, Sea** 3 3 Akeem Ayers, Stl Courtney Upshaw, Bal 3

If he could play another sport, what team/position: Point guard, NY Knicks Three favorite throwback jerseys: Michael Jordan, Bulls; Michael

THREE-STEP

NRNP

Jordan, UNC; Ronaldinho, F.C. Barcelona

First job: Worked for a real estate company during high school, taking

4

- photos of foreclosed homes
- Talent he'd most like to have: To be multilingual
- **Biggest pet peeve: People chewing loudly**
- Favorite book: Quiet Strength by Tony Dungy
- Favorite TV show: The Fresh Prince of Bel-Air
- Favorite Movie: Cool Runnings

"Jordan, he's a guy who is kind of above his years. To me, it's not like he's a rookie ... He's a pretty smart guy. So it wasn't like he has some big learning curve to hurdle. He was ready to go from the start ... He came in calm. For me it was like playing with another veteran player because of how he approaches the game. He really, really impressed me a lot. Kid's gonna be a great player."

- Former Eagles LB DeMeco Ryans

One of the budding, young stars on the Eagles defense, rookie 3rd-round draft pick Jordan Hicks had his stellar rookie season derailed with a torn pectoral tendon suffered in the team's 8th game at Dallas. At the time of his injury, Hicks led the team with 54 tackles, led the NFL with three fumble recoveries, and led all NFL rookies with seven impact plays (2 INTs, 1 sack, 1 FF and 3 FR).

2016 HIGHLIGHTS

- Posted a season-high 12 tackles (6 solo), including 1 tackle for loss, in addition to 1 pass defensed in the 21-10 victory vs. Min. (10/23)
- Registered 8 tackles (6 solo), including 2 tackles for loss, at Was. (10/16)
- Totaled 3 tackles (2 solo), 2 pass break-ups and 1 QB pressure in the 34-3 win vs. Pit. (9/25)
- Notched the 4th fumble recovery of his NFL career following a sack-fumble by Destiny Vaeao in the Monday Night Football victory at Chi. (9/19)
- Logged 6 tackles (5 solo) and 1 pass defensed in the season-opening victory vs. Cle. (9/11)

BIRDSEED

- Credits his high school defensive coordinator, Carlton Gray, a former NFL safety, with "helping lay the foundation of my game. He taught me the game. When anyone says that I'm a smart player, it's becuase of his help"
- Born in Colorado Springs, CO, and lived in Indiana (ages 1-6) and South Carolina (agest 6-11) before moving to Ohio. Also played for two head coaches and four different defensive coordinators at Texas. Reflected Hicks, "Change does not scare me and I don't take anything for granted. I also think I'm able to see the positives of every different situation I'm in whether I'm prepared or not. It's enhanced my confidence and humility all at the same time"

PERSONAL

• Is the son of Scott Hicks and Kelly Justice. Scott is a high school basketball coach in Indianapolis. Has an older sister, Taylor, and three younger brothers, Scotty, Cameron and Ethan

LB JORDAN HICKS

	HICKS' CAREER STATISTICS																	
				Т	ACKLES	;			PASS	DEFEI	NSE		F	JMBL	ES	DEF SI	NAPS	ST
Year	Team	GP/GS	Total	Solo	Asst	TFL	Sacks	Int	Yards	Lg	TD	KD	FF	FR	Yards	Played	Pct	Т
2015	2015 Philadelphia 8/5 54 44 10 2 1.0 2 67 67t 1 0 1 3 11 453 75% 0																	
2016 Philadelphia 6/6 35 23 12 3 0.0 0 0 4 0 1 0 337 9										90%	0							
Totals		14/11	89	67	22	5	1.0	2	67	67t	1	4	1	4	11			0
							CAREE	R HI	GHS									
Tackles: 14 (9/27/15 at NYJ) Interceptions: 1 (2 times) last 11/8/15 at Dal.																		
Sacks: 1 (9/20/15 vs. Dal.) Fumble Recoveries: 1 (4 times) last 9/19/16 at Chi.																		
Touchd	Fouchdowns: 1 (67-yard interception return at Dallas on 11/8/15)																	

PERSONAL - Cont.

58

- Was born in Colorado Springs, CO, and lived in Indiana (ages 1-6) and South Carolina (ages 6-11) before moving to Ohio
- Was a three-year starter at Lakota West HS (OH) and earned numerous accolades including the Butkus Award (2009), given annually to the nation's best linebacker, and Gatorade's Ohio High School Football Player of the Year (2009)
- Also lettered in basketball, serving as a team captain as a senior. Holds the district record for most varsity basketball games played in a career with 87 and set district record for steals in a career with 170
- Graduated from Texas with a degree in sport management in 2013 and is pursuing a master's degree in advertisting
- Lists beating Texas A&M in 2011 in the final meeting between the two rivals as his favorite sports moment. Texas won on a last-second field goal
- Hobbies include playing video games, especially FIFA and NBA2K as his favorite hobbies, as well as playing basketball and hanging out with friends by the lake in Austin, TX
- Twitter: @JordanHicks;

2015 HIGHLIGHTS

• Last NFL player with opponents fumble recovery in 3 consecutive games: Jordan Hill 2014

Last NFL rookie with opponents fumble recovery in 3 consecutive games: Jack Del Rio 1985

Last Eagle with opponents fumble recovery in 3 consecutive games: Byron Evans 1993

Last Eagles rookie with 3 opponents fumble recoveries in a season: Michael Lewis 2002

Last Eagles rookie linebacker with 3

	2016 GAME-BY-GAME STATISTICS															
Date	Орр	W/L	GP/GS	S	Α	TT	Sac	Hur	Int	Yds	Lg	KD	FF	FR	Snaps	Pct
Sep 11	Cle	W	1/1	5	1	6	0.0	0	0			1	0	0	51	100%
Sep 19	at Chi	W	1/1	1	0	1	0.0	0	0			0	0	1	39	75%
Sep 25	Pit	W	1/1	2	1	3	0.0	1	0			2	0	0	49	82%
Oct 9	at Det	L	1/1	3	2	5	0.0	0	0			0	0	0	48	79%
Oct 16	at Was	L	1/1	6	2	8	0.0	0	0			0	0	0	74	100%
Oct 23	Min	W	1/1	6	6	12	0.0	0	0			1	0	0	76	100%
Oct 30	at Dal															
Nov 6	at NYG															
Nov 13	Atl															
Nov 20	at Sea															
Nov 28	GB															
Dec 4	at Cin															
Dec 11	Was															
Dec 18	at Bal															
Dec 22	NYG															
Jan 1	Dal															
Totals			6/6	23	12	35	0.0	1	0			4	0	1	337	90 %

opponents fumble recoveries in a season: Ray Farmer 1996

- At Dal. (11/8), returned an interception of Matt Cassell 67 yards for a touchdown, his first since he played running back as a senior in high school. It was the longest by an Eagles LB since Shawn Barber had an 80-yard return at Dallas in 2002 and was the first by an Eagle rookie since 1969 (Bill Bradley)
- Recovered a fumble by Drew Brees forced by Fletcher Cox vs. NO (10/11). It was the third consecutive game that he recovered a fumble:
- Recovered a fumble at Was. (10/4) that led to a TD and notched 7 tackles
- In his first NFL start at NYJ (9/27), logged a team-high 14 tackles, while also intercepting a Ryan Fitzpatrick pass in the 4th qtr. and scooping up a fumble by Brandon Marshall
- His INT at NYJ (9/27) was the first by an Eagles rookie linebacker since Stewart

Bradley in 2009

 Pressed into his first action on defense for the first time in his NFL career due to injuries to Mychal Kendricks and Kiko Alonso vs. Dal (9/20), played in 54 snaps and sacked and forced a fumble of Tony Romo as part of a 7-tackle performance

COLLEGE HIGHLIGHTS

- As a senior in 2014, earned second-team All-Big 12 honors from the Associated Press and league coaches and was named second-team All-America by the Walter Camp Football Foundation and the Football Writers Association of America
- His 147 tackles as a senior were tied for the seventh-highest total in Texas annals and the most since Winfred Tubbs notched 157 in 1992
- Started first four games at weakside linebacker as a redshirt junior in 2013 and led team with 41 tackles before his season ended due to Achilles injury

WR JOSH HUFF

Height: 5-11

VITALS

Weight: 206 Date Of Birth: October 14, 1991 Hometown: Houston, TX HS: Aldine Nimitz (Houston, TX) **College: Oregon** NFL Experience: 3rd Year Draft Pick: D3-14 (86th overall) by Philadelphia

> **EAGLES ALL-TIME KICKOFF RETURN** AVERAGE LEADERS 27.58

1. Josh Huff (2014-16)

2. Steve Van Buren (1944-51) 26.71 3. Irv Cross (1961-69) 26.61

LONGEST **KICK RETURNS IN** EAGLES HISTORY 107t

1. Josh Huff (11/23/14)

- 105t 2. Timmy Brown (9/17/61)
- 3. Russ Craft (10/7/50)

4. Chris Polk (9/21/14)

103t

102t

One of the most productive receivers in the history of Oregon football, Josh Huff was a third-round draft pick of the Eagles in 2014 and set a franchise record with his 107-yard kickoff return for a score vs. Ten. (11/23/14). Huff established school records in 2013 with 1,140 receiving yards, 12 touchdown grabs and six 100-yard games.

CAREER HIGHLIGHTS

• Has returned 40 kicks for 1,103 yards and two touchdowns for the Eagles, notching a franchise-best 27.58 average. Additionally, his two kickoff return touchdowns tie for the fourth-most in franchise history

BIRDSEED

- Although he began playing organized football at the age of 9, Huff's love for the game was evident at an even earlier age. Starting when he was a 3-yearold, Huff carried a football around wherever he went and even took it to bed. Recalled Huff, "My dad would try to take it away, but I would always cry"
- One of his favorite memories growing up occurred when he was 11 years old. Huff used to play in pick up, 11-on-11 games in his neighborhood with guys that were 18 to 20 years old. Said Huff, "I used to get hit pretty hard, but I loved playing. The one moment I will never forget is returning a kickoff and running down the sideline. A big guy had the perfect angle to get me down, but I dodged the tackle by running in between his legs and scored"
- Lists Darren Sproles as one of his mentors, calling him a "down-to-earth person. He welcomed me and treated me like his son. He taught me to be patient and always be ready to make the most of my opportunities"
- Names his father, Donald Simpson, as the most influential person in his life. Huff admires how humble and hard working Simpson is in his job as a crane operator, working up to 15 hours per day. "He takes so much pride in that job"

2016 HIGHLIGHTS

- Returned a kickoff 98 yards for a touchdown in a Week 7 win vs. Min. (10/23) to put the Eagles up 8-3 in the second quarter. Also led the offense in receptions (four) and receiving yards (39)
- Hauled in his first touchdown reception of the season on the opening possession of the second half at Det. (10/9). The 1-yard touchdown grab pulled the Eagles to within 17-21 of Detroit
- Snagged four passes for 20 yards in a 34-3 win vs. Pit. (9/25). Also returned one kick for 23 yards

PERSONAL

- He and his wife, Jerrica, have a son named Jaxxton
- Owns a Pit Bull Terrier named Zigy
- Played quarterback, wide receiver, running back and cornerback at Nimitz (TX) High School, where he accounted for more than 2,000 yards of total offense as a senior, rushing for 1,147 yards and 11 touchdowns and throwing for 856 more yards

Best players he's ever lined up against: Patrick Peterson and Josh Norman Bucket list: Travel to Africa, skydive

If he could play another sport what team/position: Point guard for Rockets **Biggest Pet Peeve: Lack of loyalty**

Three favorite throwback jerseys: Oregon's Jonathan Stewart and Samie

Parker and USC's Reggie Bush

First job: Cook at Sonic

Favorite movies: The Sandlot, Friday, American Gangster

Favorite teams growing up: Astros, Texans, Rockets

THREE-STEP DROP

	HUFF'S CAREER STATISTICS														
	RECEIVING OFF SNAPS KICK RETURNS ST													ST	
Year	Team	GP/GS	No	Yds	Avg	Lg	TD	No	Pct	No	Yds	Avg	Lg	TD	Т
2014	Philadelphia	12/0	8	98	12.3	44	0	210	18%	14	415	29.6	107t	1	5
2015	2015 Philadelphia 15/4 27 312 11.6 41t 3 536 46% 21 498 23.7 49 0											0			
2016	Philadelphia	6/2	12	63	5.3	14	1	115	30%	5	190	38.0	98t	1	3
Totals		33/6	47	473	10.1	44	4			40	1103	27.6	107t	2	8
	ADDITIONAL CAREER STATISTICS														
Rushing	Rushing: [4-17] - 2014 (1-7), 2016 (3-10)														

Fumbles/Lost: (1/1) - 2014 (1/1)

2016 GAME-BY-GAME STATISTICS

				RECEIVING						APS	KICK RETURNS						
Date	Орр	W/L	GP/GS	No	Yds	Avg	Lg	TD	No	Pct	No	Yds	Avg	Lg	TD		
Sep 11	Cle	W	1/1	0	0			0	28	36%	0	0			0		
Sep 19	at Chi	W	1/0	1	-1	-1.0	-1	0	14	19%	1	27	27.0	27	0		
Sep 25	Pit	W	1/0	4	20	5.0	11	0	26	40%	1	23	23.0	23	0		
Oct 9	at Det	L	1/0	3	5	1.7	2	1	18	30%	1	17	17.0	17	0		
Oct 16	at Was	L	1/1	0	0			0	9	17%	1	25	25.0	25	0		
Oct 23	Min	W	1/0	4	39	9.8	14	0	20	35%	1	98	98.0	98t	1		
Oct 30	at Dal																
Nov 6	at NYG																
Nov 13	Atl																
Nov 20	at Sea																
Nov 28	GB																
Dec 4	at Cin																
Dec 11	Was																
Dec 18	at Bal																
Dec 22	NYG																
Jan 1	Dal																
Totals			6/2	12	63	5.3	14	1	115	30%	5	190	38.0	98t	1		

CAF	REER	HIGHS
Receptions	4	4x - 10/23/16 vs. Min.
Receiving Yds	78	10/11/15 vs. NO
Receiving Long	44	12/14/14 vs. Dal.
Receiving TDs	1	4x - 10/9/16 at Det.
Kick Returns	5	12/20/15 vs. Ari.
Kick Return Yds	118	12/20/15 vs. Ari.
Kick Return Lg	107t	11/23/14 vs. Ten



PERSONAL - Cont.

- Also competed in basketball and track, logging a 10.86 in the 100-meter on his way to a second-place finish at the 19-5A district meet as a junior
- Began playing football at nine years old for the Acres Home Titans in Houston as a running back and wide receiver
- Graduated from Oregon with a degree in sociology

2015 HIGHLIGHTS

- Caught a quick slant from QB Mark Sanchez and took it 39 yards for a touchdown vs. TB (11/22)
- Made an acrobatic catch in the back of the endzone for a 2-yard TD in the first quarter vs. Mia. (11/15)
- Started his first-career NFL game in a win vs. NYG (10/19), recording three catches for 19 yards
- Notched the first receiving touchdown of his career, catching a strike from QB Sam Bradford and taking it 41 yards to the end zone in a win vs. NO (10/11). Also set career highs with four receptions and 78 yards, while returning a kickoff 40 yards

2014 HIGHLIGHTS

- Had a 44-yard catch, the longest of his career, vs. Dal. (12/14)
- Named the Week 12 NFC Special Teams Player of the Week after he scored the first touchdown of his career and set an Eagles record with a 107-yard kickoff return on the opening kickoff vs. Ten. (11/23)
- Notched a career-high three receptions for 26 yards (8.7 avg.) at Hou. (11/2), with all three catches going for first downs
- Recorded one catch for 4 yards in his NFL debut vs. StL (10/5)

COLLEGE HIGHLIGHTS

- Racked up 144 receptions and 2,366 receiving yards (16.4 avg.) in his four-year career and finished his tenure with 24 receiving touchdowns, tying former Eagles teammate Jeff Maehl and two others for the Oregon record
- Also rushed for 242 yards and two touchdowns on 18 carries (13.4 avg.) and returned 43 kickoffs for 988 yards (23.0 avg.)
- Earned All-Pac-12 honorable-mention honors as a senior in 2013, setting single-season school records and career highs with 1,140 yards and 12 touchdowns on 62 receptions (18.4 avg.)

27 S MALCOLM JENKINS

VITALS

Date Of Birth: December 20, 1987 Hometown: Piscataway, NJ HS: Piscataway College: Ohio State NFL Experience: 8th Year Acquired: FA (NO) 2014 Draft Pick: D1-09 (14th overall) by New Orleans

Height: 6-0

Weight: 204



FRANCHISE INT-TD CAREER LEADERS

TD

5

3

3 3

3

<u>Player</u>	
1. Eric Allen	
2t. Malcolm Jenkins	
Sheldon Brown	
Lito Sheppard	
Joe Scarpati	

THREE-STEP DROP

If he could play another sport what team/position: Anchor for the United

States Olympic track team in the 4x4 relay

First jersey: Terrell Davis, Denver Broncos

First job: Working in the township parks department in high school Best player he has lined up against: Calvin Johnson

Three favorite throwback jerseys: Joe Namath, Jets; Sean Taylor,

Redskins; Michael Jordan, UNC

Favorite team/athlete growing up: Denver Broncos/Ray Lewis Pet peeve: Wasting time Favorite movie: School Daze Pro Bowl: 2016

As a true student of the game, a dynamic playmaker from the safety position, and a tireless philanthropist in the community, Malcolm Jenkins is a pillar in the Eagles locker room. He posted career and team highs in tackles (120), passes defensed (15) and forced fumbles (3) in 2015, en route to his first trip to the Pro Bowl. Jenkins signed a three-year contract with the Eagles on the first day of free agency in 2014 and provided instant veteran leadership on the team's defensive unit. Originally a first-round draft pick (14th overall) of the Saints in 2009 out of Ohio State, Jenkins was a two-time defensive team captain during his time in New Orleans. The seven-year veteran launched the Malcolm Jenkins Foundation in 2010 in an effort to enhance the lives of children in under-served communities.

CAREER HIGHLIGHTS

- After picking off Redskins QB Kirk Cousins at Was. (10/16/16) and returning it 64 yards for the TD, became the first player in Eagles history to record an INT-TD in three consecutive seasons
- Earned his first trip to the Pro Bowl in 2015 after registering career and team highs in tackles (120), passes defensed (15) and forced fumbles (3)
- Recorded his 4th career interception for a touchdown and his second as an Eagle when he returned a 99-yard interception to the end zone off of Patriots QB Tom Brady at NE (12/6/15). It tied for the third-longest in team history and was the longest since Lito Sheppard's 102-yarder vs. Dal. (10/8/06). He also became the fourth Eagle and the first safety in team history with a pick-six in back-to-back years (Sheldon Brown, Joe Lavender, Jim Nettles)
- Became the first Eagles safety since Brian Dawkins in 2004 to record an interception in three consecutive games after picking off Colin Kaepernick at SF (9/28/14) and returning it 53 yards for a score
- Voted a two-time defensive team captain by his New Orleans teammates in 2012 and 2013
- Named to the 2011 USA Football All-Fundamentals Team and earned the Saints Man of the Year award
- In 2010, named Associated Press 2nd-team All-Pro
- Became the first Saints defender since 2001 to earn NFC Defensive Player of the Week honors when he did so in Weeks 12 and 14 during the 2010 season
- Picked off Rams QB Sam Bradford twice in Saints territory, one of which he returned for a 96-yard touchdown in a win vs. StL (12/12/10)

BIRDSEED

• Credits many for helping him get to where he is today, but he singled out three people: his father, Lee Jenkins; his high school football and track coach, Larry Lester; and his college coach Jim Tressel. "My father's best advice was 'You don't know what you don't know,' meaning you constantly need to learn more. Larry Lester taught me how to prepare and how to train. We'd sometimes be the only two people on the field on a weekend, just trying to get myself better. And Coach Tressel taught me about integrity and how to be a pro before I even became a pro"

27 S MALCOLM JENKINS

BIRDSEED - Cont.

- After reading *The Zombie Survival Guide* by Max Brooks, Jenkins began collecting an array of different survival tools in what he describes as "a half-hearted attempt at doomsday prepping." Also names AMC's *The Walking Dead* as his favorite TV show
- In 2016, Jenkins participated in a NFL version of Celebrity Family Feud hosted by Steve Harvey, which aired on July 3. Jenkins and the rest of the NFC defense defeated the AFC offense and collected \$25,000 for Got Your 6 charity in the Fast Money round thanks to Jenkins' impressive 152-point effort




- Was a high school teammate of Kyle Wilson and Anthony Davis, all of whom went on to be first-round draft choices
- Active in the New Orleans community, was recognized in 2013 with the John Wooten Professional Leadership Award for devoting his time and serving as a leader on and off the field
- In 2012, earned the Jesse Owens Influential Athlete Award by the Ohio State Alumni Association. This award acknowledges "an African-American alumnus and former student-athlete who exemplifies great character and talent, demonstrates exceptional professional success and continues to reflect the highest qualities of a consummate athlete and humanitarian"
- His wife, Morrisa, recently started a company called Meaux Moisture (**meauxmoisture.com**) which sells all-natural body care products. "I use her products on my beard," says Jenkins. "I give all the credit for my beard to my wife"

2016 HIGHLIGHTS

- Is tied for the team lead in passes defensed (7) and ranks second in total tackles (37)
- Recovered a fumble in the first quarter vs. Min. (10/23) after DE Connor Barwin sacked Vikings QB Sam Bradford and stripped the ball loose in Eagles territory
- In his 100th career start, intercepted a pass from Redskins QB Kirk Cousins, which he returned 64 yards for a TD at Was. (10/16). In doing so, he became the first player in Eagles history to record an INT-TD in three straight seasons
- Sacked Bears QB Jay Cutler for a 10-yard loss on the second play of the game in a 29-14 Monday night victory at Chi. (9/19)

HUMBLE BEGINNINGS

For a player who won a Super Bowl and played in a Pro Bowl, his career did not exactly begin in a blaze of glory. Jenkins was originally a nine-year old, back-up guard for the Piscataway Braves of his Pop Warner squad in New Jersey. Jenkins recalled that he played just seven plays per game that was mandatory for all players in that league. "All I remember is that I got my 7 plays in and from there it was a race to get the free hot dog."



STYLIN' IN THE SECONDARY

Jenkins has fully immersed himself in the world of fashion and, more specifically, the bow tie. At the suggestion from his wife, Morrisa, Jenkins launched his own company, Rock Avenue Bow Ties, which specializes in the design and creation of neck wear and pocket squares and encourages self expression in its customers. For more information on Rock Avenue, visit rockavenuebowties.com.



PERSONAL

- Married to his wife, Morrisa, and has one daughter, Elle. Malcolm and Morrisa met on Facebook while he was a senior at Ohio State. "She was at Southern Miss, so we talked on Facebook for a while and I just happened to get drafted by the Saints. New Orleans was only an hour and ten minutes from where she was in Hattiesburg, so we started hanging out and the rest is history."
- Son of Willie Lee and Gwendolyn V. Jenkins. His dad is a software engineer for Comcast and his mom is the president of The Malcolm Jenkins Foundation
- Attended Piscataway (NJ) High School where he led the team to three-consecutive state titles playing wide receiver and defensive back. Also was an All-State and All-American selection as a senior
- Excelled at track and field, where he won the state title in the 400-meter dash as a junior
- Was a leader in the Omega Psi Phi fraternity at Ohio State, graduating with a bachelor's degree in communications
- Twitter: **@MalcolmJenkins**; Instagram: **malcolmjenkins27**



THEMALCOLMJENKINSFOUNDATION.ORG

Launched in 2010, the Malcolm Jenkins Foundation aims to provide resources, experiences and opportunities for the underserved youth. The organization's goal is to inspire and create positive change in the lives of children. Said Jenkins, "For as much as I have been given in life, I feel obligated to give children the guidance, experience and an opportunity. And then watch them take off." For more info, log onto **TheMalcolmJenkinsFoundation.org**

27 S MALCOLM JENKINS

	2016 GAME-BY-GAME STATISTICS															
Date	Орр	W/L	GP/GS	S	Α	TT	Sac	Hur	Int	Yds	Lg	KD	FF	FR	Snaps	Pct
Sep 11	Cle	W	1/1	2	2	4	0.0	0	0	0		1	0	0	51	98%
Sep 19	at Chi	W	1/1	3	1	4	1.0	0	0	0		1	0	0	52	100%
Sep 25	Pit	W	1/1	4	3	7	0.0	0	0	0		3	0	0	60	100%
Oct 9	at Det	L	1/1	3	4	7	0.0	0	0	0		0	0	0	61	100%
Oct 16	at Was	L	1/1	7	1	8	0.0	0	1	64	64t	1	0	0	74	100%
Oct 23	Min	W	1/1	6	1	7	0.0	2	0	0		1	0	1	76	100%
Oct 30	at Dal															
Nov 6	at NYG															
Nov 13	Atl															
Nov 20	at Sea															
Nov 28	GB															
Dec 4	at Cin															
Dec 11	Was															
Dec 18	at Bal															
Dec 22	NYG															
Jan 1	Dal															
Totals			6/6	25	12	37	1.0	2	1	64	64t	7	0	1	374	100%



JENKINS' CAREER STATISTICS

	JERRING GAREER STATISTICS																	
				Т	ACKLES	;			PASS	DEFE	NSE		F	UMBL	.ES	DEF S	NAPS	ST
Year	Team	GP/GS	Total	Solo	Asst	TFL	Sacks	Int	Yards	Lg	TD	KD	FF	FR	Yards	Played	Pct	Т
2009	New Orleans	14/6	55	49	6	NA	0.0	1	14	14	0	4	0	0	0	NA	NA	9
2010	New Orleans	15/15	64	54	10	NA	1.0	2	105	96t	1	12	1	2	0	NA	NA	4
2011	New Orleans	15/15	77	63	14	NA	1.0	0	0		0	9	1	1	30	NA	NA	0
2012	New Orleans	13/13	94	65	29	NA	0.0	1	55	55t	1	7	0	0	0	873	77%	0
2013	New Orleans	14/14	68	44	24	NA	2.5	2	35	31	0	6	2	0	0	819	84%	1
2014	Philadelphia	16/16	113	68	45	3.0	0.0	3	67	53t	1	14	0	1	0	1153	100%	4
2015	Philadelphia	16/16	120	92	28	13.0	0.0	2	99	99t	1	15	3	1	0	1214	100%	9
2016	Philadelphia	6/6	37	25	12	1.0	1.0	1	64	64t	0	7	0	1	0	374	100%	1
Totals		109/101	628	460	168	17.0	5.5	12	439	99t	4	74	7	6	30			28
							PLAY	/OFF	S									
2009	New Orleans	2/0	5	5	0		0.0	0	0		0	1	0	0	0	NA	NA	0
2010	New Orleans	0/0						NJUR	ED RES	ERVE	(HAMS	TRING	3)					
2011	New Orleans	2/2	13	12	1		1.0	0	0		0	1	0	0	0	NA	NA	0
2013	New Orleans	2/2	8	4	4		0.0	0	0		0	0	0	0	0	118	100%	0
Totals		6/4	26	21	5		1.0	0	0		0	2	0	0	0			0
	ADDITIONAL CAREER STATISTICS																	

Blocked Field Goals: (1) - 2012 (vs. SF - 11/25 [David Akers])

Special Teams Forced Fumbles: (3) - 2014 (1), 2009 (2)

Special Teams Fumble Recoveries: (1) - 2009 (1)

C	CAREER HIGHS									
Tackles	13	(11/5/12 vs. Phi.)								
INTs	2	(12/12/10 vs. StL)								
INT Long	99t	(12/6/15 at NE)								
Sacks	1.5	(10/13/13 at NE)								

тс	TOUCHDOWNS (6)										
Touchdown	Date	Opponent									
64-yd Int. ret.	10/16/16	at Was. (Kirk Cousins)									
99-yd Int. ret.	12/6/15	at NE (QB Tom Brady)									
96-yd Int. ret.	12/12/10	vs. StL (QB S. Bradford)									
55-yd Int. ret.	11/18/12	at Oak. (QB C. Palmer)									
53-yd Int. ret.	9/28/14	at SF (QB C. Kaepernick)									
30-yd Fum. ret.	12/26/11	vs. Atl. (WR J. Jones)									

	MULTI-INT GAMES (1)									
INTs	INTs Date Opponent Quarterback									
2	12/12/10	vs. StL (W)	Sam Bradford							

65 T LANE JOHNSON

VITALS

Weight: 317 Date Of Birth: May 8, 1990 Hometown: Groveton, TX HS: Groveton College: Oklahoma NFL Experience: 4th Year Draft Pick: D1-13 (4th overall) by Philadelphia

Height: 6-6

IN THE TRENCHES

Best part of being an o-lineman: Being physical and the brotherhood that exists among the other lineman Worst part about being 6-6, 310: Not having the beach body you want Most underrated aspect of the position: Athleticism Best player he has lined up against: Dwight Freeney

THREE-STEP DROP

Funniest Eagle: Allen Barbre Favorite movie: Forrest Gump First job: Grave digger in high school Favorite TV show: Impractical Jokers Biggest pet peeve: Drivers that take a long time to make a turn Hobbies: Hunting and fishing Favorite teams/athletes growing up: Green Bay Packers, Houston Rockets and Brett Favre Three favorite throwback jerseys: Hakeem Olajuwon, Rockets; Michael

Vick, Falcons; Bo Jackson, Raiders

If he could play another sport, what position/team: Small forward, Rockets

A physically gifted athlete who played collegiately as a quarterback, tight end and defensive lineman before transitioning to the offensive line in 2011 at Oklahoma, Johnson was drafted by the Eagles with the 4th-overall selection in the 2013 NFL Draft. After starting all 45 games that he has played in his threeyear career (including playoffs), Johnson signed a new six-year contract during the 2016 offseason.

2015 HIGHLIGHTS

• Started all 16 games for the Eagles, opening 14 contests at RT and making his first two career starts at LT at Dal. (11/8) and vs. Mia. (11/15)

BIRDSEED

- Spends part of his offseason working out in Southern California at MMA Athletics, a program founded by MMA legend Randy Couture and FOX NFL insider Jay Glazer. "It helped me become tougher, mentally"
- Credits his mother, Ray Ann, for being where he is today. "She was a single mother and she raised me by herself. She didn't have a lot, but she made sure I was happy." Ray Ann has a degree in criminal justice and works as a social worker with deathrow inmates at a prison in Riverside, TX. Lane was proud to purchase his mother a new home in 2014
- Did not receive a single college football offer out of high school. "That left me with a bitter taste in my mouth and a chip on my shoulder. It motivated me then and still does to this day"
- His graduating class from Groveton (TX) High School consisted of a total of 35 students. In fact, Groveton's listed population in 2010 was just 1,057
- Leans on the advice of his father-in-law, John Goodman, who played defensive line for the Pittsburgh Steelers from 1981-85. "He's been a mentor to me. He's been in my shoes; been there, done that. He's taught me how to best work through adversity and the tough times"
- Before transfering to Oklahoma, played one year for head coach J.J. Eckert at Kilgore (TX) College. Eckert on Johnson's progression: "One day we were in a goal-line drill and we were short a tight end due to injuries and we have this big monster (Lane) sitting right next to us. We said, 'Could you go play tight end on this play? Just run through the C-gap and if you see someone, just hit 'em.' Well, he pancaked a linebacker and Division I college coaches were there and his stock went high basically just on one play in a goal-line drill."

PERSONAL

- He and his wife, Chelsea, reside in Edmond, OK. They have a son, Jace; a daughter, Journey Layne; and a dog, Mox
- Played quarterback and safety at Groveton (TX) HS, where he was an all-region and honorable mention all-state selection. Groveton also produced former Oilers/Titans and Falcons RB Rodney Thomas

65 T | LANE JOHNSON

	JOHNSON'S CAREER SERVICE												
F	Regular Seaso	n	Playoffs										
Year	Team	GP/GS	Year	GP/GS									
2013	Philadelphia	16/16	2013	1/1									
2014	Philadelphia	12/12	Totals	1/1									
2015	Philadelphia	16/16	Starts b	y position: 2013	3: 16 at RT;								
2016	Philadelphia	4/4	2014: 12 at RT; 2015: 14 at RT, 2										
Totals		48/48	at LT; 2016: 4 at RT										

First NFL game/start: 9/9/13 at Was.

PERSONAL - Cont.

- Also lettered in track and field, as he placed fourth in the shot put at the state's track championships; in baseball, as a pitcher and first baseman; and in basketball
- Began playing football in the 7th grade as a quarterback for the Coldspring Trojans
- Majored in human relations
- Twitter: @Lanejohnson65

2014 HIGHLIGHTS

• Started 12 games at right tackle and helped pave the way for the NFL's third-leading rusher, LeSean McCoy, while giving up just one sack

2013 HIGHLIGHTS

- Made his NFL debut at Was. (9/9) and became the first rookie offensive lineman to start at tackle on opening day for the Eagles since John Welbourn in 1999
- Was part of an offensive line that helped block for the NFL's leading rusher, LeSean McCoy, who finished with a franchisebest 1,607 yards
- Helped the Eagles set a then-team record with 442 points scored and 6,676 total net yards

COLLEGE HIGHLIGHTS

- As a senior in 2012, started 11 games at left tackle and garnered third-team All-America accolades from CBSSports.com and second-team All-Big 12 honors from the conference's coaches. Anchored a Sooner offense that ranked 12th in the nation with 497.9 yards per game and registered a team-best 123 knockdowns. Also led the Big 12 with 19 TD-resulting blocks
- Was a two-time Academic All-Big 12 first-team honoree
- Started 12 games at right tackle as a junior in 2011 as the Sooners ranked 10th in the nation in scoring (39.5 ppg), fifth in offense (512.3 ypg) and fifth in passing (349.4 ypg) while allowing the seventh-fewest sacks in the nation (11)

LIFE IN THE FAST LANE

Johnson did not start playing football until the 7th grade when he was a guarterback for his middle school squad in Coldspring, TX. He earned all-state honors as a QB in high school, but did not receive a scholarship offer. He began his college career at Kilgore (TX) College, where, at 202 pounds, he quarterbacked the Rangers in 2008 (pictured). After transferring to Oklahoma as a tight end in 2009, he redshirted for one year before playing tight end and defensive end in 2010. He finally settled in as a right offensive tackle in 2011 before moving to the left side in 2012



- Began his sophomore season of 2010 as a tight end before converting to a defensive lineman
- Redshirted in 2009 after transferring from Kilgore (TX) College
- Appeared in nine games as a reserve quarterback at Kilgore, completing 32 of 61 passes for 510 yards, three touchdowns and seven interceptions, while adding 24 yards and a touchdown on 17 carries

TRANSACTIONS

2013	Drafted by PHI in 1st round (4th overall) signed
	4-year contract
7/23/14	Suspended by NFL for 4 games
9/29/14	Activated from reserve/suspended list
1/29/16	Signed 6-year contract through 2021
10/11/16	Suspended by NFL for 10 games

P DONNIE JONES

Height: 6-2 Weight: 221 Date Of Birth: July 5, 1980 Hometown: Baton Rouge, LA HS: Baton Rouge Catholic College: LSU NFL Experience: 13th year Acquired: FA (Hou) 2013 Draft Pick: D7-04 (224th overall) by Seattle



EAGLES PUNTING RECORDS

GROSS AVERAGE -	CAREER ³
1. Donnie Jones	45.3
2. Joe Muha	43.0
3. Sav Rocca	42.9

NET AVERAGE - CAREER*

1. Donnie Jones	40.2
2. Sav Rocca	37.6
3. Dirk Johnson	36.0

PUNTS INSIDE 20 - CAREER^

1. Jeff Feagles	106
2. Donnie Jones	105
3. Sav Rocca	102
4. Sean Landeta	96

GROSS AVERAGE - SEASON*

 1. Joe Muha, 1948
 47.3

 2. Donnie Jones, 2015
 47.0

 3. Mat McBriar, 2012
 46.6

 4. Donnie Jones, 2013
 44.9

NET AVERAGE - SEASON*

1. Donnie Jones, 2015 41.6

- 2. Donnie Jones, 2013 40.5 3. Say Rocca, 2010 39.0
- 3. Sav Rocca, 201039.04. Donnie Jones, 201438.9

* Min. 100 punts

^ Became official stat in 1976

THREE-STEP DROP

Actor that would play him in a movie: Will Ferrell in a comedy and Robert De Niro in a drama First job: Working in the Chicken Shack at Blue Bayou, a water park in

Baton Rouge Career if not in football: Working at a brokerage firm

Favorite movie: The Shawshank Redemption

Favorite TV show: Shows on HGTV and the *Real Housewives* series Favorite meal: Cajun Creole food, red beans and rice, fried catfish Favorite musician: Kenny Chesney, Eric Church

Favorite place to visit: Cabo San Lucas

A veteran of 13 NFL seasons, Donnie Jones signed a three-year deal with the Eagles following the 2013 season after proving to be a difference maker on special teams. In just three-plus seasons, Jones has solidified himself as the top punter in franchise history in terms of both gross and net punting average. Jones was originally drafted by the Seattle Seahawks in the seventh round of the 2004 NFL Draft and went on to become a two-time All-Pro selection with St. Louis from 2008-09.

CAREER HIGHLIGHTS

- Jones is the top punter in Eagles history in terms of both gross average and net average, while also ranking second in punts inside the 20
- Has played in 182 consecutive games, which stands as the fifth-longest active streak in the NFL. The four players ahead of Jones in that category include Texans P Shane Lechler (228), Cowboys TE Jason Witten (209), Browns P Andy Lee (198) and Giants QB Eli Manning (190)
- One of only seven players in NFL history to record a 50.0 gross avg. in a season, accomplishing the feat in 2008 with St. Louis
- Garnered second-team All-Pro honors in both 2008 and 2009 while with the Rams and was also selected to the 2008 USA Today All-Joe team
- Set Texans' team records with a gross average of 47.2 yards and a net of 40.5 yards during his lone season with Houston in 2012
- Holds Rams' franchise records in punts, gross avg. and net avg.

2016 HIGHLIGHTS

• Booted a 72-yard punt vs. Cle (9/11), the second longest of his career. Also landed three punts inside the 20-yard line, moving into third on the team's all-time list in that category with 99

BIRDSEED

- Enjoys golfing in his spare time and plays four to five times a week during the offseason. If he could have one talent, he would love to be able to play professionally. "I'd like to be a really good golfer and play on the PGA tour," said Jones. "I'm not bad. I have my good days and my bad, but I love it"
- Has had the opportunity to play two of the most prestigious golf courses in the world - Merion and Pine Valley. Says his ideal foursome to play a round with would be himself, Arnold Palmer, Jack Nicklaus and Tiger Woods
- Favorite part of playing football: "The relationships," said Jones. "The people you meet, the guys you play with. Football is such a great team sport and it's about everybody coming together and working towards a common goal of winning"

8

				JO	NES' C	AREER	STATI	STIC	S					
Year	Team	GP	No	Yds	Avg	OppRet Yards		ТВ	NetYds	NetAvg	In20	Lg	Blk	STT
2004	Seattle	6	26	988	38.0	11	79	2	869	32.2	6	51	1	1
2005	Miami	16	88	3,827	43.5	46	227	7	3,460	39.3	31	63	0	3
2006	Miami	16	85	3,640	42.8	49	367	10	3,073	35.7	28	64	1	1
2007	St. Louis	16	78	3,684	47.2	48	437	9	3,067	39.3	18	80	0	0
2008	St. Louis	16	82	4,100	50.0	57	590	7	3,370	41.1	20	68	0	2
2009	St. Louis	16	90	4,212	46.8	41	260	10	3,752	41.7	34	63	0	1
2010	St. Louis	16	94	4,276	45.5	45	435	4	3,761	40.0	32	63	0	1
2011	St. Louis	16	105	4,652	44.3	45	552	9	3,920	37.0	29	65	1	2
2012	Houston	16	88	4,150	47.2	48	483	5	3,567	40.5	28	66	0	2
2013	Philadelphia	16	82	3,681	44.9	28	223	5	3,358	40.5	33	70	1	1
2014	Philadelphia	16	76	3,331	43.8	29	238	7	2,953	38.9	34	68	0	0
2015	Philadelphia	16	86	4,038	47.0	42	215	8	3,663	41.6	29	60	2	0
2016	Philadelphia	6	27	1,222	45.3	7	90	4	1,052	39.0	9	72	0	0
Totals		188	1,007	45,801	45.5	496	4,196	87	39,865	39.6	331	80	6	14
						PLAY0	FFS							
2012	Houston	2	8	308	38.5	4	12	1	276	34.5	3	48	0	0
2013	Philadelphia	1	5	244	48.8	3	31	1	193	38.6	1	55	0	0
Totals		3	13	552	42.5	7	43	2	469	36.1	4	55	0	0

CAREER HIGHS										
Punts	11	1/3/10 vs. SF								
Yards	551	1/3/10 vs. SF								
Long	80	10/21/07 at Sea.								
Inside 20	7	12/1/13 vs. Ari.								
Gross avg.	56.3	11/22/09 vs. Ari.								
Net avg.	52.3	12/14/14 vs. Dal.								

	20'	16 GA	ME	-BY-G	AME	STAT	ISTI	CS		
Date	Орр	W/L	No	Yds	Avg	Net	TB	In20	Lg	Blk
Sep 11	Cle	W	6	295	49.2	39.2	3	3	72	0
Sep 19	at Chi	W	5	218	43.6	30.6	0	1	55	0
Sep 25	Pit	W	4	165	41.3	40.5	0	1	47	0
Oct 9	at Det	L	2	76	38.0	38.0	0	0	42	0
Oct 16	at Was	L	6	266	44.3	42.2	0	3	55	0
Oct 23	Min	W	4	202	50.5	43.3	1	1	60	0
Oct 30	at Dal									
Nov 6	at NYG									
Nov 13	Atl									
Nov 20	at Sea									
Nov 28	GB									
Dec 4	at Cin									
Dec 11	Was									
Dec 18	at Bal									
Dec 22	NYG									
Jan 1	Dal									
Totals			27	1222	45.3	39.0	4	9	72	0

ADDITONAL CAREER STATS

Passing	2008 (1-0-0)
Rushing	3-9; 2005 (1-0), 2006 (1-0), 2011 (1-9)
Fumbles	2006 (1)
Kickoffs	4-230; 2004 (1-54), 2005 (1-55), 2009 (1-63), 2012 (1-58)

PERSONAL

- Greatest love besides football: "Definitely my family," Jones said. "That's something that's very important to me, especially when you have kids. It's so important to be that positive influence for them. I love being able to spend time with them away from football, whether it's going to their games or on vacations with the whole family. It's great to be able to spend quality time with them and help create memories that our kids will have for forever"
- Nickname: Donnie Longball. Was given to him by teammate Connor Barwin
- He and his wife, Aubrie, have a son, Weston, a daughter, Addison, and also have one dog, a poodle named Rilie
- Earned all-state and all-district honors as a senior at Catholic High School in Baton Rouge, LA
- Averaged 43.4 yards per punt on a team that reached the Class 5A semifinals
- Also threw the javelin and participated in the high jump in high school
- Says the last time he scored a touchdown was in 1998
- Favorite restaurant in Philly: Nick's Roast Beef
- Favorite team growing up: LSU Tigers
- Son of Don and Amanda Jones and has a sister, Mandy
- Graduated from LSU with a degree in finance
- Resides in Baton Rouge during the offseason

62 C JASON KELCE

Height: 6-3

VITALS

Weight: 295 Date Of Birth: November 5, 1987 Hometown: Cleveland, OH HS: Cleveland Heights College: Cincinnati NFL Experience: 6th Year Draft Pick: D6a-11 (191st overall) by Philadelphia Pro Bowls: 2015

He's the conductor of the whole band. It's a pleasure to coach him. He does it all for us out there."

- Eagles Offensive Line Coach Jeff Stoutland

Jason Kelce arrived at the University of Cincinnati as a walk-on linebacker in 2006 and is now a Pro Bowl center with the Eagles. Between then and now, Kelce used an incredible amount of athleticism, diligent work ethic, and intelligence to make his present a reality. A 6th-round draft pick of the Eagles in 2012, Kelce made the most of his opportunity as a rookie and became an immediate starter. Following the 2013 season, he was rewarded with a seven-year contract extension through 2020.

CAREER HIGHLIGHTS

• Voted to the Pro Bowl for the first time in 2014, becoming the first Eagles center to gain such recognition since Jim Ringo was named to his 10th Pro Bowl following the 1967 campaign

BIRDSEED

 Serves as a spokesman for Dietz & Watson, a deli foods manufacturer based in Philadelphia. Said Kelce, "It's been a lifelong dream to be



affiliated with the official meat provider of a National Football League team." Kelce also supports the company's military appreciation efforts

- His experience as a linebacker and running back in high school have helped him become the player he is today. "Playing linebacker definitely helped me as an offensive lineman. If you can get in the head of the players you are going up against, that's a huge advantage, like a quarterback who knows what the safeties are thinking."
- Also grew up playing a variety of different sports including hockey, lacrosse, soccer and baseball. "Playing all of those sports has helped me adapt to any circumstance that is thrown my way."
- In 2014, Kelce became the first professional athlete to compete in Wing Bowl, an annual chicken wing eating contest conducted by the Eagles flagship radio station, 94 WIP. He ate 65 wings in 14 minutes

	KELCE'S CAREER SERVICE													
F	legular Seaso	n	Playoffs											
Year	Team	GP/GS	Year	Team	GP/GS									
2011	Philadelphia	16/16	2013	Philadelphia	1/1									
2012	Philadelphia	2/2	Totals		1/1									
2013	Philadelphia	16/16	First NF	L game and sta	<u>irt</u> :									
2014	Philadelphia	12/12	9/11/11	at StL										
2015	Philadelphia	16/16												
2016	Philadelphia	6/6												
Totals		68/68												

IN THE TRENCHES

Favorite O-lineman: Lou Groza Most underrated attribute of playing O-line: Intelligence Most memorable block:

"Snow Bowl vs. Detroit. The entire offensive line pushed the Lions de fense into the end zone on a QB sneak."

> THREE-STEP DROP

In any other sport, what position would you play and what team: Center for the Philadelphia Flyers

Three must-haves on a deserted island: Duct tape, lighter, fishing pole Three favorite throwbacks jerseys: Chuck Bednarik, Eagles; Jim Brown,

Browns; Wayne Gretzky, Oilers

Pregame ritual: Listen to Christmas music and comb my beard

Favorite movies: The Big Lebowski, The Last Gladiators

First job: Working at a youth ice hockey camp at 14 years old

First football team: Roxboro Rockets in the 7th grade. Played LB and FB



PERSONAL

- Attended Cleveland Heights (OH) High School, performing as a linebacker and running back for head coach Mike Jones. Was a two-time All Lake Erie-Lake League selection
- Graduated from Cincinnati with a degree in marketing
- Comes from a football lineage, as his younger brother, Travis, was a teammate at Cincinnati (2008-10) as a tight end and was drafted by Kansas City in 2013. His uncle, Don Blalock, played defensive tackle for Purdue (1976-77) and his grandfather, Don Blalock, played football at Ohio University
- Son of Donna and Ed Kelce. Donna works in banking, while Ed is a sales rep in the steel business. Cites his dad as the biggest influence on his career. "He really pushed me to be the best I could be and was somebody that I've always looked up to."
- Favorite teams/players growing up: "I was a huge fan of all the Cleveland sports teams. I was also a fan of the star players like Michael Jordan, Wayne Gretzky and Jerome Bettis."
- Pundits have compared him to All-Pro Jeff Saturday. Kelce met with Saturday after his rookie season to pick his brain. "One of the things I learned from him is that it's not only a physical battle between you and the defensive linemen, but it's also a mental battle."
- Twitter: **@Jkelce**; Instagram: **@jkelce**

2014 HIGHLIGHTS

- Voted to the Pro Bowl for the first time, becoming the first Eagles center to gain such recognition since Jim Ringo was named to his 10th Pro Bowl following the 1967 campaign
- Helped the Eagles generate 6,348 total yards of offense: the fifth-highest total in the NFL. Also paved the way for LeSean McCoy, who finished third in the NFL with 1,319 yards

2013 HIGHLIGHTS

- Named the team's Ed Block Courage Award recipient in 2013. The award honors those NFL players who exemplify commitment to the principles of sportsmanship and courage and is given by a vote of the team for efforts as well as individual performance
- Garnerned USA Today's 2013 All-Joe team honors, which recognizes the NFL players whose work doesn't necessarily garner headlines, but is integral to the success of their team
- Part of an offensive line that helped block for the NFL's leading rusher, LeSean McCoy, who finished with a franchise-best 1,607 yards
- Helped Eagles set a team record with 6,676 total yards of offense and a then-team record 442 points

2011 HIGHLIGHTS

- Was named to *Dallas Morning News* columnist Rick Gosselin's NFL All-Rookie team after starting all 16 games for an offense that set a team record in first downs (356) and a then-team record in total net yards (6,386)
- Along with Danny Watkins, became the first Eagles rookie linemen duo to start 10-or-more games in the same season
- Became the first Eagles rookie offensive lineman to start all 16 games since Doug Brzezineski did so in 1999 and the first rookie in team history to start every game at center. He is also just the 16th player in NFL history to start every game at center during a rookie campaign

KELCE'S BROTHERLY LOVE



Jason's brother, Travis (shown left on both photos above), is a tight end for the Kansas City Chiefs. The two were teammates at Cincinnati in 2008-10.

• Was part of an offensive line that received the Madden Protector Award at NYG (11/20) and vs. Dal. (10/30). This award is given each week of the regular season to the NFL's top performing offensive line and recognizes the fundamental role offensive linemen play in their teams' success

COLLEGE HIGHLIGHTS

- Kelce started his final 38 games at Cincinnati during a 47-game career 26 at left guard and 12 at center
- Started 12 games at center in 2010, and was an All-American honorable mention and All-Big East Conference first-team selection by *The NFL Draft Report*, adding second-team All-Big East honors from the league's coaches
- Helped an inexperienced unit lead the Big East in passing offense (260.7 yards per game), total offense (417.3 yards per game) and scoring offense (27.1 points per game), despite injuries at the quarterback position
- As a junior in 2009, earned All-Big East Conference secondteam honors while starting all 13 games at left guard
- In 2008, earned Sophomore All-American third-team and All-Big East Conference second-team honors from *The NFL Draft Report* in his first season as a starter. Lined up at left offensive guard for all 13 games and paved the way for an offense that averaged 370.6 yards per game
- In 2007, the former walk-on linebacker added over 40 pounds to his frame during the offseason, shifting to the offensive line, where he competed in nine games as a reserve at center and both offensive guard positions
- Joined the team as a walk-on in 2006, earning Scout Team Defensive Player of the Year honors while lining up as a 240pound linebacker

INJURY HISTORY

- Was inactive at SF (9/28/14), vs. StL (10/5/14), vs. NYG (10/12/14) and at Ari. (10/26/14) due to a sports hernia suffered vs. Was. (9/21/14)
- Placed on season-ending injured reserved after suffering a partially-torn ACL and a torn MCL during the third quarter vs. Bal. (9/16/12)

TRANSACTIONS

- 2011 Drafted by PHI in 6th round ... signed 4-year contract
- 9/18/12 Placed on Injured Reserve (knee)
- 2/27/14 Signed by PHI to a 7-year contract through 2020

95 LB MYCHAL KENDRICKS

Hometown: Fresno, CA HS: Hoover (Fresno, CA) College: California NFL Experience: 5th year Draft Pick: D2a-12 (46th overall) by Philadelphia

Date Of Birth: September 28, 1990

VITALS

Height: 6-0

Weight: 240

4+ SACKS & 3+ INTs IN EAGLES HISTORY (SINCE 1982)

<u> Player (Season)</u>	<u>Sacks</u>	<u>INTs</u>
Seth Joyner (1992)	6.5	4
Seth Joyner (1991)	6.5	3
William Thomas (1996)	5.5	3
Mychal Kendricks (2013) 4.0	3

THREE-STEP DROP

First job: Worked the concession stands for several local semi-pro teams Funniest Eagle: Lane Johnson

If he could play another sport what team/position: Defender for Barcelona Best players he's ever lined up against: Aaron Rodgers and Drew Brees Three favorite throwback jerseys: Kobe Bryant (#8), Lakers; Ricky

Williams, Texas; Willie Mays, San Francisco Giants Can't live without: Oreo cookies Strangest thing he likes to eat: Eggo's with Kraft singles

There's such a drive there with him. You either have it or you don't. He does, and the potential is unlimited for him.¹¹

- Former Eagles Linebacker DeMeco Ryans

A second-round draft choice of the Eagles in 2012, the speedy and instinctive Mychal Kendricks was immediately inserted as a starter on the Eagles defense in his rookie campaign and has since developed into one of the unit's top playmakers, signing a four-year extension in 2015 that will keep him in Philly through the 2019 season. Prior to entering the NFL, he was named the 2011 Pac-12 Defensive Player of the Year at Cal.

BIRDSEED

- Mychal's father, Marvin, was on the Eagles training camp roster in 1972 after playing college football at UCLA, where he led the Bruins in rushing twice in 1970 and 1971. Said Mychal: "He was so happy the day I got drafted here because the Eagles were his team. I remember being so excited, but he may have even been more excited. He followed them all the time when I was growing up. It was a dream come true for the both of us."
- Began playing football in the 8th grade for the Wawona Wildcats as a safety and fullback

CAREER HIGHLIGHTS

- Is one of only three Eagles since 1982 to post at least four sacks and three interceptions in a single season, recording four sacks and three picks in 2013. Joined Williams Thomas (1996) and Seth Joyner (1991 and '92) as the only other Eagles to accomplish the feat
- In 2013, he and DeMeco Ryans became the first pair of linebackers in Eagles history to post 4+ sacks and 2+ interceptions in the same season

KENDRICKS' BROTHERLY LOVE



Mychal's younger brother, Eric, was a secondround draft pick of the Minnesota Vikings in 2015. They grew up playing football, basketball and soccer together and remain very close to this day. The brothers workout, snowboard and skateboard together whenever possible. Their 2015 stats were nearly identical:

> Mychal (91 tackles and 3 sacks) Eric (92 tackles and 4 sacks)

LB MYCHAL KENDRICKS

	KENDRICKS' CAREER STATISTICS																	
				T	ACKLES	;			PASS	DEFE	ISE		F	JMBL	ES	DEF SNAPS		ST
Year	Team	GP/GS	Total	Solo	Asst	TFL	Sacks	Int	Yards	Lg	TD	KD	FF	FR	Yards	Played	Pct	Т
2012	Philadelphia	15/14	88	70	18	8.0	1.0	0	0	0	0	11	0	0	0	927	88%	0
2013	Philadelphia	15/15	137	96	41	3.0	4.0	3	25	18	0	1	1	4	0	991	83%	0
2014	Philadelphia	12/11	108	77	31	4.0	4.0	0	0	0	0	2	3	0	0	761	66%	0
2015	Philadelphia	13/13	91	71	20	8.0	3.0	0	0	0	0	1	1	0	0	628	52%	3
2016	Philadelphia	6/3	12	11	1	2.0	0.0	0	0	0	0	0	0	0	0	120	32%	6
Totals		61/56	436	325	111	25.0	12.0	3	25	18	0	15	5	4	0			9
							PLA	YOFF	S									
2013	Philadelphia	1/1	10	10	0	1.0	0.0	0	0	0	0	0	0	0	0	72	100%	0
Totals		1/1	10	10	0	1.0	0.0	0	0	0	0	0	0	0	0			0

			2	016	GAM	E-BY	-GA	ME S	TAT	rist	ICS					
Date	Орр	W/L	GP/GS	S	Α	TT	Sac	Hur	Int	Yds	Lg	KD	FF	FR	Snaps	Pct
Sep 11	Cle	W	1/0	0	0	0	0.0	0	0	0		0	0	0	19	37%
Sep 19	at Chi	W	1/1	3	0	3	0.0	0	0	0		0	0	0	20	38%
Sep 25	Pit	W	1/1	1	0	1	0.0	0	0	0		0	0	0	9	15%
Oct 9	at Det	L	1/0	2	1	3	0.0	0	0	0		0	0	0	26	43%
Oct 16	at Was	L	1/1	3	0	3	0.0	0	0	0		0	0	0	22	30%
Oct 23	Min	W	1/0	2	0	2	0.0	2	0	0		0	0	0	24	32%
Oct 30	at Dal															
Nov 6	at NYG															
Nov 13	Atl															
Nov 20	at Sea															
Nov 28	GB															
Dec 4	at Cin															
Dec 11	Was															
Dec 18	at Bal															
Dec 22	NYG															
Jan 1	Dal															
Totals			6/3	11	1	12	0.0	2	0	0	0	0	0	0	120	32%

	CAR	EER HIGHS
Tackles	17	10/27/13 vs. NYG
Sacks	2.0	12/22/13 vs. Chi.

3x - 12/29/13 at Dal

PERSONAL

95

- Most underrated attribute of playing linebacker: "You need to be a little crazy. All good linebackers either have a few screws loose or a few screws wound too tight."
- A huge fan of former Broncos running back Terrell Davis growing up, Kendricks donned #30 in college in his honor
- Starred at Hoover HS in Fresno, CA, leading his club with 175 tackles and 4.0 sacks as a senior, while also registering a teambest 742 rushing yards on 103 carries and six touchdowns, as well as 1,035 all purpose yards
- Parents are Yvonne Thagon and Marvin Kendricks. Yvonne is a pharmacist technician and Marvin is a retired social worker. Also has a stepmother, Joanne, who is a medical sales rep for Merck
- His three brothers all played college football: Chad (graduated from Sacramento State), Terence (graduated from Fresno State) and Eric (graduated from UCLA). Eric currently plays for the Minnesota Vikings

2016 HIGHLIGHTS

• Is tied for first on the team with six special teams tackles

INTs

RENAISSANCE MAN

While he was always known for his athletic talents on the field growing up, Kendricks' passion off the field is in the fine arts. Kendricks attended Bullard Talent, a private school that specializes in the fine arts from kindergarten through 8th grade. While there, Kendricks acted in plays such as *Robin Hood, Aladdin* and *The Lion King*. He also learned to dance in hip-hop, urban, tap and jazz styles. Said Kendricks: "I really have an appreciation for all kinds of art and going there really instilled that in me at a young age. I would go there during the day and then play sports for other schools. I remember you'd have to win a raffle to get your kids in, so my mom did that for me and I got lucky."

DT | BENNIE LOGAN 96

VITALS

2015 LEADERS RUN STOP PCT.

- 1. Damon Harrison, NYJ 18.1
- 2. Bennie Logan, PHI

Height: 6-2

Weight: 315

College: LSU

by Philadelphia

Date Of Birth: December 28, 1989

Hometown: Coushatta, LA

NFL Experience: 4th Year

HS: Red River (Coushatta, LA)

Draft Pick: D3-13 (67th overall)

- 3. Geno Atkins, CIN
- 4. Grady Jarrett, ATL
- 12.4 5. Dan Williams, OAK 12.1

14.8

12.8

Run Stop Pct. = percent of a player's run defense snaps where he was responsible for a stop Source: Pro Football Focus

THREE-STEP DROP

In any other sport, what position would you play and what team:

Goaltender for the Los Angeles Kings

Three favorite throwback jerseys: Reggie White, Eagles; Joe Montana,

49ers; William Perry, Bears

Favorite Superhero: Joker

Favorite TV Show: Life Below Zero and The First 48

Nicknames: Mad Dog and Smoke

Favorite recent movie seen: 13 Hours: The Secret Soldiers of Benghazi

That Happened: Once mistaken for James Harden by a fan while

attending a 76ers-Rockets game

A third-round draft choice of the Eagles in 2013, Bennie Logan has been a dependable force and productive member of the Eagles defensive line from the nose tackle position. The Coushatta, LA, native helped anchor LSU's defensive line and wore the famed #18 jersey during his final season in Baton Rouge.

BIRDSEED

- Credits his grandmother, Ella Faye Bonner, and his cousin, Harry Gary, as the two biggest influences in his life. "My grandmother is my hero because when my mother passed away, she took me in and raised me from junior high to high school and even helped me through college," said Logan. "My cousin, Harry, pushed me to work hard and motivated me and stayed on me. He paid for me to go to LSU's camp and that's when I really came onto the scene. Without him helping me by paying for me to go to the camp and by pushing me to work hard, I wouldn't be in the place that I am."
- If Logan could trade places with one person for one day, he would like to experience what it is like to be homeless. "I come from a background that wasn't the best and it would be interesting to see how it is to live without a house and to have to look for food every day. It would make you more appreciative and would make you stop taking things for granted."
- Believes that if he wasn't playing football, he would be in the law enforcement field, either as an FBI agent or a U.S. Marshal. "Growing up as a little kid, I always wanted to be a firefighter or a police officer," Logan stated. "As I got older, I learned more about the expert fields of law enforcement. I started watching more shows about the U.S. Marshals and the FBI and saw all the things that they do. It made me want to travel all over the world and hunt for fugitives like they do."
- Named the "Game of the Century," a 2011 match-up between unbeaten LSU and Alabama as his favorite college game. It was the first time two undefeated SEC teams met as the #1 and #2 ranked teams in the country. LSU won a defensive struggle, 9-6

2016 HIGHLIGHTS

- Posted a sack of Matthew Stafford to go along with two tackles for a loss at Det. (10/9)
- Recorded a sack of Ben Roethlisberger and blocked a 36-yard field goal attempt by Chris Boswell vs. Pit. (9/25)
- Forced a fumble of Bears RB Jeremy Langford that was recovered by fellow LSU alum Ron Brooks at Chi. (9/19). That turnover led to an Eagles TD in the 3rd quarter

PERSONAL

- Son of Bennie Frost and the late Sandra Logan. Has seven siblings: Lacey, Jeremy, Corey, Adrian, Jessica, Carl and Mark
- Has a Bully Pitbull named Zeus
- A four-year starter at Red River HS, earned District 3-2A Defensive MVP and 2A first-team honors as a senior after registering 116 tackles, 30 tackles for loss and 15 sacks. Also earned all-district honors at a right tackle on offense

DT | BENNIE LOGAN

96

	LOGAN'S CAREER STATISTICS																	
TACKLES								PASS DEFENSE					FUMBLES			DEF SNAPS		
Year	Team	GP/GS	Total	Solo	Asst	TFL	Sacks	Int	Yards	Lg	TD	KD	FF	FR	Yards	Played	Pct	
2013	Philadelphia	16/8	43	25	18	5.0	2.0	0	0	0	0	1	0	1	0	476	40%	
2014	Philadelphia	16/16	61	49	12	8.0	0.0	0	0	0	0	1	1	0	0	639	55%	
2015	Philadelphia	14/14	67	53	14	9.0	1.0	0	0	0	0	0	0	0	0	587	52%	
2016	Philadelphia	5/5	10	8	2	2.0	2.0	0	0	0	0	0	1	0	0	159	42%	
Totals		51/43	181	135	46	24.0	5.0	0	0	0	0	2	2	1	0			
	PLAYOFFS																	
2013	Philadelphia	1/0	5	4	1	0.0	0.0	0	0	0	0	0	0	0	0	43	60%	
Totals		1/0	5	4	1	0.0	0.0	0	0	0	0	0	0	0	0			
Blocked	Blocked Field Goal: 1 vs. (9/25/16 vs. Pit.)										Blocked Extra Point: 1 (12/8/13 vs. Det.)							

	2016 GAME-BY-GAME STATISTICS												
Date	Орр	W/L	GP/GS	S	Α	TT	Sac	Hur	KD	FF	FR	Snaps	Pct
Sep 11	Cle	W	1/1	0	1	1	0.0	0	0	0	0	36	69%
Sep 19	at Chi	W	1/1	1	0	1	0.0	0	0	1	0	31	60%
Sep 25	Pit	W	1/1	2	1	3	1.0	3	0	0	0	29	48%
Oct 9	at Det	L	1/1	3	0	3	1.0	2	0	0	0	46	75%
Oct 16	at Was	L	1/1	2	0	2	0.0	1	0	0	0	17	23%
Oct 23	Min	W		INACTIVE/GROIN									
Oct 30	at Dal												
Nov 6	at NYG												
Nov 13	Atl												
Nov 20	at Sea												
Nov 28	GB												
Dec 4	at Cin												
Dec 11	Was												
Dec 18	at Bal												
Dec 22	NYG												
Jan 1	Dal												
Totals			5/5	8	2	10	2.0	6	0	1	0	159	42%

- Selected as District 3-2A Defensive Co-MVP and received 1stteam all-state accolades after his junior season when he posted 93 tackles and 15 for loss
- Last scored a touchdown as a high school junior on a fumble recovery
- Also participated in track and field (discus, shot put and javelin) and basketball
- Began playing football in the 7th grade as a tight end and defensive end at Red River junior HS.
- Logan's hobbies include mud riding in the swamp, horseback riding, four-wheeling, hunting and playing basketball. "I'm a country boy. I just enjoy doing anything outside and being outdoors."
- Majored in general studies
- Twitter: **Gda_king_son18**; Instagram: **da_king_son18**

INJURY REPORT

• Suffered a groin injury in the 2nd quarter at Was. (10/16) and missed the following game

	CAREER HIGHS											
Tackles 8 (3x - 9/21/14 vs. Was												
Sacks	1.0	(5x - 10/9/16 at Det.)										

THE LEGEND OF #18

At LSU, it has become a tradition for a player who possesses a selfless attitude to don the prestigious No. 18 jersey. The tradition of the number, which has become synonymous with success both on and off the field, originated in 2003 when LSU QB Matt Mauck helped guide the school to its first national championship since 1958.

RED RIVER RETIREE

During the Eagles bye week in 2014, Bennie Logan became the first football player at Red River High School to have his jersey number retired (#60) A four-year starter at Red River, he earned District 3-2A Defensive MVP and 2A first-team honors as a senior after registering 116 tackles, 30 tackles for loss and 15 sacks. Also earned all-district honors at a right tackle on offense



42 S CHRIS MARAGOS



VITALS

Born: January 6, 1987 in Racine, WI HS: William Horlick (Racine, WI) College: Wisconsin NFL Experience: 7th Year Acquired: FA (Sea) 2014 Joined NFL: Rookie free agent by San Francisco in 2010

SPECIAL TEAMS DEMON

SPECIAL TEAMS TACKLES 2015 Eagles leaders: Trey Burton (19) Chris Maragos (16) Najee Goode (12) Malcolm Jenkins (9)

2014 Eagles leaders: Chris Maragos (14) James Casey (13) Nolan Carroll (11)

2013 Seahawks leaders: Jeremy Lane (13) Chris Maragos (10) Heath Farwell (10)

CAREER IMPACT PLAYS

- > Blocked punt at NE (12/6/15)*
- Forced fumble at NYG (12/28/14)
- > Deflected punt vs. NYG (10/12/14)
 > Returned blocked punt 10 yards
- for TD vs. Stl (10/5/14)
- > Recovered fumble at Car. (9/8/13)
- * Returned by Najee Goode for a TD

THREE-STEP DROP

In any other sport, what position would you play and what team:

Second baseman for the Milwaukee Brewers

Biggest pet peeve: Sitting in traffic

Favorite TV show: Shark Tank

Three favorite throwback jerseys: Michael Jordan, Bulls; Julius

Erving, 76ers; Magic Johnson, Lakers

- Favorite Quote: From his father "Whatever your mind can conceive and believe, it can achieve"
- Favorite family tradition: Going to every Wisconsin home football game as a kid

One of the top special teams players in the league, Chris Maragos took a long and arduous road to even reach the NFL. He made it despite not receiving any offers to play football coming out of high school or any sort of ranking on Rivals. He walked on at both Western Michigan and Wisconsin as a receiver and received a scholarship offer for only his final season with the Badgers. He joined the 49ers as a rookie free agent in 2010 with a signing bonus of \$4,000 but became a special teams standout during a three-year tenure with Seattle from 2011-13, which included a Super Bowl championship. He joined the Eagles after signing a three-year contract in 2014.

BIRDSEED

- Credits his father, Nick, for instilling the relentless work ethic he possesses. "We never stopped practicing when I was growing up," said Chris, who was coached by his father in little league football. "We'd play catch with the football for hours in our cul-desac and then he'd hit ground ball after ground ball to me on many hot summer days. He taught me all about work ethic, commitment and character"
- When asked who he tries to model his game after in the NFL, Maragos quickly responded with Matthew Slater and Earl Thomas. "Matthew plays the game with so much character, integrity and heart and Earl excels in the mental aspect of the game. He's always pressing the issue on and off the field"
- Played with E.J. Biggers and Louis Delmas while at Western Michigan
- Trains with former Badgers and current NFLers DeAndre Levy, Nick Hayden, J.J. Watt, and Kevin Zeitler at NX Level in Waukesha, WI in the offseason

CAREER HIGHLIGHTS

• Has recorded 71 special teams tackles in 83 regular season games, including an Eagles-high 30 tackles from 2014-15

PERSONAL

- He and his wife, Serah, have two sons, Micah and Mason and reside in Philadelphia and Naples, FL
- Son of Nick and Cindy Maragos. Nick played safety at Northern Iowa
- Brother, Troy, served as Bucky Badger, the Wisconsin mascot. Troy is currently a pastor in Naples, FL.
- Earned many awards during his tenure at Wisconsin: UW Tom Wiesner Award (best Wisconsin-born student-athlete), UW 2009 male student-athlete of the year, and AFCA Good Works team
- As a three-year starter, two-time captain and team MVP at William Horlick (WI) HS, earned all-state, all-southeast conference, all-district and allcounty accolades as a wide receiver. Also named Wisconsin's Gatorade player of the year in 2004
- Also competed in track and field where he finished third in the 100-meter dash and fifth in the 200-meter dash as a senior
- Was a 12-time all-conference recipient between football and track, and also earned letters in basketball and baseball

42 S CHRIS MARAGOS





Maragos used an unlikely source to get his shot at Wisconsin: Facebook. "I was a walk-on receiver at Western Michigan, but it was always a dream of mine to play at Wisconsin," said Maragos. "My brother was the mascot there and he knew some guys on the team. So, I decided to give it a shot."

Maragos looked up Wisconsin's starting WR Luke Swan on Facebook and sent him a message. "I told him my brother was Bucky Badger and wanted a shot to play at Wisconsin. He responded and got my film in front of the coaches. Next thing I knew they were asking me to walk on. It was amazing."

- Favorite teams growing up: Bulls, Packers, Wisconsin football, and Brewers
- Earned degree in life sciences and communication
- Twitter: **@ChrisMaragos**

2015 HIGHLIGHTS

- Blocked a punt by Ryan Allen at NE (12/6) that was returned for a TD by Najee Goode
- Made the first start of his career in a win at NYJ (9/27)

2014 HIGHLIGHTS

- A force on the NFL's top-ranked special teams units, he led the team with 14 special teams tackles, while forcing a fumble, blocking a punt and scoring his first career TD after a blocked punt. He was voted as a 2nd alternate to the Pro Bowl
- Forced a fumble by Preston Parker on the kickoff team at NYG (12/28)
- Deflected a Steve Weatherford punt vs. NYG (10/12)
- Scooped up a Johnny Hekker punt (blocked by James Casey) and returned it 10 yards for his first career NFL touchdown vs. Stl (10/5). The TD was his first since a fake field goal run for a score as a member of the Wisconsin Badgers in 2009

2013 HIGHLIGHTS (WITH SEATTLE)

- Played in all 16 games as a reserve safety and special teams contributor, tallying nine special teams tackles
- Recovered a fumble on punt coverage at Car. (9/8)

2012 HIGHLIGHTS (WITH SEATTLE)

 Saw action in all 16 games and finished third on the team with nine special teams tackles

2011 HIGHLIGHTS (WITH SEATTLE)

• Recorded 11 special teams tackles in 11 games after signing to the active roster on 10/22

2010 HIGHLIGHTS (WITH SAN FRANCISCO)

Registered five special teams tackles in three games

COLLEGE HIGHLIGHTS

- In two seasons at Wisconsin, saw action in all 26 games (19 starts) and recorded 94 tackles, five interceptions, one sack and seven passes defensed
- As a senior team captain in 2009, was an All-Big Ten honorable mention and a Midseason All-Big Ten third-team selection. Led the team with four interceptions, and tied for second with six passes defensed, while notching a sack and 49 tackles
- Earned the University of Wisconsin's Tom Wiesner Award as a senior, which is given to the top Wisconsin-born athlete in the program
- Played in all 13 games (six starts) as a junior in 2008, totaling 45 tackles, one interception and a forced fumble
- Sat out the entire 2007 season after transferring from Western Michigan
- As a redshirt freshman at Western Michigan in 2006, competed in 13 games with six starts as a walk-on receiver

INJURY HISTORY

• Suffered a quad injury at NYJ (9/27/15) and missed one game

TRANSACTIONS

2010	Signed by SF as a rookie free agent
9/3/10	Released by SF
9/5/10	Signed by SF to the practice squad
10/18/10	Signed by SF from practice squad to active roster
10/28/10	Released by SF
10/29/10	Signed by SF to the practice squad
11/30/10	Signed by SF from practice squad to active roster
9/3/11	Released by SF
9/22/11	Signed by SEA to the practice squad
10/22/11	Signed by SEA from practice squad to active roster
4/11/13	Signed by SEA to a 1-year contract
3/12/14	Signed by PHI to a 3-year contract

EARLY MENTORS

Maragos began his football career in 2nd grade for the Buffalo Bills of the Racine Youth Sports league in Wisconsin. He was coached by his father, Nick, as well as Bob Evans and Anthony D'Alie and credits them for helping him become the player he is today. Recalled Maragos, "They were so detailed oriented and were hard nosed coaches. I learned a lot about the game of football from them. Plus we never lost. Ever."



42 S CHRIS MARAGOS

	MARAGOS' CAREER STATISTICS																	
				T	ACKLES	;			PASS DEFENSE					UMBL	ES	DEF SI	NAPS	ST
Year	Team	GP/GS	Total	Solo	Asst	TFL	Sacks	Int	Yards	Lg	TD	KD	FF	FR	Yards	Played	Pct	Т
2010	San Fran.	3/0	0	0	0	0.0	0.0	0	0		0	0	0	0	0	NA	NA	5
2011	Seattle	11/0	1	1	0	0.0	0.0	0	0		0	0	0	0	0	NA	NA	11
2012	Seattle	16/0	3	2	1	NA	0.0	0	0		0	0	0	0	0	NA	NA	9
2013	Seattle	16/0	3	3	0	NA	0.0	0	0		0	0	0	0	0	NA	NA	10
2014	Philadelphia	16/0	0	0	0	0.0	0.0	0	0		0	0	0	0	0	15	1%	14
2015	Philadelphia	15/2	18	10	8	0.0	0.0	0	0		0	1	0	0	0	305	25%	16
2016	Philadelphia	6/0	0	0	0	0.0	0.0	0	0		0	0	0	0	0	1	0%	6
Totals		83/2	25	16	9	0.0	0.0	0	0		0	1	0	0	0			71
							PLA	YOFF	S									
2012	Seattle	2/0	0	0	0	0.0	0.0	0	0		0	0	0	0	0	NA	NA	1
2013	Seattle	3/0	0	0	0	0.0	0.0	0	0		0	0	0	0	0	NA	NA	2
Totals		5/0	0	0	0	0.0	0.0	0	0		0	0	0	0	0			3
	ADDITIONAL CAREER STATISTICS																	
Special	Special Teams Forced Fumbles: (1) - 2014 (1) [at NYG 12/28] Special Teams Fumble Recoveries: (1) - 2013 (1) [at Car 9/8]																	
Touchd	Fouchdowns: (1) - recovered a blocked punt vs. St. Louis and returned it 10 yards vs. StL 10/5/14]																	

	2016 GAME-BY-GAME STATISTICS															
Date	Орр	W/L	GP/GS	S	Α	TT	Sac	Hur	Int	Yds	Lg	KD	FF	FR	Snaps	Pct
Sep 11	Cle	W	1/0	0	0	0	0.0	0	0	0	0	0	0	0	1	2%
Sep 19	at Chi	W	1/0	0	0	0	0.0	0	0	0	0	0	0	0	0	0%
Sep 25	Pit	W	1/0	0	0	0	0.0	0	0	0	0	0	0	0	0	0%
Oct 9	at Det	L	1/0	0	0	0	0.0	0	0	0	0	0	0	0	0	0%
Oct 16	at Was	L	1/0	0	0	0	0.0	0	0	0	0	0	0	0	0	0%
Oct 23	Min	W	1/0	0	0	0	0.0	0	0	0	0	0	0	0	0	0%
Oct 30	at Dal															
Nov 6	at NYG															
Nov 13	Atl															
Nov 20	at Sea															
Nov 28	GB															
Dec 4	at Cin															
Dec 11	Was															
Dec 18	at Bal															
Dec 22	NYG															
Jan 1	Dal															
Totals			6/0	0	0	0	0.0	0	0	0	0	0	0	0	1	0%

24 **RB** | RYAN MATHEWS

Height: 6-0 VITALS Weight: 220 Date Of Birth: October 10, 1987 Hometown: Bakersfield, CA HS: West (Bakersfield, CA) **College:** Fresno State NFL Experience: 7th Year Acquired: FA (SD) 2015 Draft Pick: D1-10 (12th overall) by San Diego

2015 NFL **RUSHING AVERAGE** LEADERS

1. Thomas Rawls (SEA)	5.6
2. Tyrod Taylor (BUF)	5.4
3. Russell Wilson (SEA)	5.3
4. Ryan Mathews (PHI)	5.0
5. Charles Sims (TB)	4.9

CAREER ACCOLADES

2013 **PFWA All-AFC Team Chargers Off. POY** 2011 AFC Pro Bowl

Chargers Off. POY

THREE-STEP DROP

If he could play another sport what team/position: Forward for Real Madrid. "Just play me in Ronaldo's spot"

Favorite movie: Hook

First job: Sweeping floors at a motorcycle shop so he could get a discount Favorite TV shows: The Walking Dead and Game of Thrones Hobbies: Wakeboarding, snowboarding & riding his Harley If he could be a superhero, he would be: The Incredible Hulk Favorite Halloween costume growing up: Dressing up like a rock star Three favorite throwback jerseys: LaDainian Tomlinson, Bo Jackson and Michael Jordan

smiling his butt off. He loves the game. He loves to work. It's a pleasure just being able to coach him." Originally a first-round pick by the San Diego Chargers in 2010, Ryan Mathews signed a three-year deal with the Eagles in 2015. In his first season in Philadelphia, Mathews finished fourth in the NFL in yards per carry (5.08). He played his first five seasons in San Diego, logging two 1,000+ yard rushing campaigns while earning Pro Bowl honors following the 2011 season.

BIRDSEED

 Collaborated with former Fresno State teammates Sevi Ajirotutu and Bobby



- Eagles Running Backs Coach

Duce Staley

Lepori, as well as former Navy officers Drei Carnes and Kareem Smith in developing BodyFly Fitness, a light-weight personal exercise device designed to be carried to any desired workout location. Smith came up with the original concept as he felt he was limited with his workout regimen while on deployment. Website: BodyFlyFitness.com

Pro Bowl: 2012

I love him like a brother. He's big, he's

and then you'll see him smiling - he's

strong, he's fast, he's smart, Every now

CAREER HIGHLIGHTS

- In 2013, was an All-AFC pick by the Professional Football Writers of America and was named the Chargers' Offensive Player of Year after setting career highs in carries (285) and rushing yards (1,255)
- Earned Pro Bowl honors in 2011 when he rushed for 1,091 yards and six TDs on 222 carries (4.9 avg.) and set career highs with 50 catches for 455 yards (9.1 avg.). Was also named the Chargers' Offensive Player of the Year

2016 HIGHLIGHTS

- Scored on a 1-yard TD reception in the first guarter at Det. (10/9), the third of his career
- Recorded his fourth multi-TD rushing game of his career when he scored twice from the red zone in a 29-14 victory at Chi. (9/19) on Monday night. He has reached the end zone four times in as many games dating back to the 2015 season
- Punched in his first rushing TD of the season from the 1-yard line to cap a 29-10 season-opening victory vs. Cle. (9/11). Led the team with 77 rushing yards on 22 carries

PERSONAL

- Son of Tricia Mathews and has one adopted brother, Dante
- Favorite personal moment in sports: Rushing for 235 yards and six touchdowns in the Valley championship game as a junior at West High School

RB RYAN MATHEWS

										-					
		-		RUS	SHING			RECEIVING						OFF S	NAPS
Year	Team	GP/GS	Att	Yds	Avg	Lg	TD	No	Yds	Avg	Lg	TD	TYS	No	Pc
2010	San Diego	12/9	158	678	4.3	31t	7	22	145	6.6	17	0	823	NA	NA
2011	San Diego	14/14	222	1091	4.9	39	6	50	455	9.1	42	0	1546	NA	NA
2012	San Diego	12/9	184	707	3.8	31	1	39	252	6.5	24	0	959	403	39%
2013	San Diego	16/14	285	1255	4.4	51	6	26	189	7.3	17	1	1444	471	42%
2014	San Diego	6/6	74	330	4.5	32t	3	9	69	7.7	16	0	399	165	15%
2015	Philadelphia	13/6	106	539	5.1	63t	6	20	146	7.3	23t	1	685	247	21%
2016	Philadelphia	6/5	67	262	3.9	30	3	7	63	9.0	27	1	325	128	33%
Totals		79/63	1096	4862	4.4	63t	32	173	1319	7.6	42	3	6181		
	PLAYOFFS														
2013	San Diego	2/2	18	78	4.3	16	0	2	12	6.0	9	0	90	23	21%
Totals		2/2	18	78	4.3	16	0	2	12	6.0	9	0	90	23	21%
	ADDITIONAL CAREER STATISTICS														

C	AREE	R HIGHS
Rushes	29	(2x - 12/12/13 at Den.)
Yards	144	(12/29/13 vs. KC)
Long	63t	(10/25/15 at Car.)
TDs	3	(1/2/11 at Den.)
Receptions	7	(9/18/11 at NE)
Yards	73	(9/11/11 vs. Min.)
Long	42	(10/2/11 vs. Mia.)
TDs	1	(3x - 10/9/16 at Det.)
Total Touches	32	(12/8/13 vs. NYG)
Scrim. Yards	155	(12/29/13 vs. KC)
Scrim. TDs	3	(1/2/11 at Den.)

Fumbles/Lost: (18/11) - 2010 (5/3), 2011 (5/2), 2012 (2/2), 2013 (2/1), 2014 (1/0), 2015 (3/3)

				2016	6 GAM	E-BY	'-GA	ME	STATISTICS							
					RU	SHING	;			REC	EIVIN	G			SN	APS
Date	Орр	W/L	GP/GS	Att	Yds	Avg	Lg	TD	No	Yds	Avg	Lg	TD	TYS	No	Pct
Sep 11	Cle	W	1/1	22	77	3.5	7	1	0	0	0.0	0	0	77	37	48%
Sep 19	at Chi	W	1/0	9	32	3.6	30	2	1	3	3.0	3	0	35	21	29%
Sep 25	Pit	W	1/1	2	-5	-2.5	-2	0	0	0	0.0	0	0	-5	8	12%
Oct 9	at Det	L	1/1	11	42	3.8	10	0	5	33	6.6	18	1	75	25	41%
Oct 16	at Was	L	1/1	9	60	6.7	22	0	0	0	0.0	0	0	60	11	21%
Oct 23	Min	W	1/1	14	56	4.0	20	0	1	27	27.0	27	0	83	26	45%
Oct 30	at Dal															
Nov 6	at NYG															
Nov 13	Atl															
Nov 20	at Sea															
Nov 28	GB															
Dec 4	at Cin															
Dec 11	Was															
Dec 18	at Bal								_			_				
Dec 22	NYG															
Jan 1	Dal															
Totals			6/5	67	262	3.9	30	3	7	63	9.0	27	1	325	128	33%

MULTI	TI-TOUCHDOWN GAMES (4)								
Date	Opponent	Rush	Rec.	Total					
1/2/11	at Den. (W)	3	0	3					
9/19/16	at Chi. (W)	2	0	2					
12/18/11	vs. Bal. (W)	2	0	2					
9/25/11	vs. KC (W)	2	0	2					

	100-YARD I	RUSHING GAM	ES (13))
Yds	Date	Opponent	Atts	TDs
144	12/29/13	vs. KC (W)	24	0
137	11/27/11	vs. Den. (L)	22	0
127	12/12/13	at Den. (W)	29	1
127	11/17/13	at Mia. (L)	19	0
125	10/9/11	at Den. (W)	24	0
120	1/2/11	at Den. (W)	26	3
114	12/11/11	vs. Buf. (W)	20	0
112	12/5/11	at Jax. (W)	13	1
110	10/20/13	at Jax. (W)	21	1
108	9/27/15	at NYJ (W)	25	0
105	11/23/14	vs. StL (W)	12	1
103	12/8/13	vs. NYG (W)	29	1
102	10/14/13	vs. Ind. (W)	22	0

PERSONAL - Cont.

24

- Was voted first-team All-State during his senior year (2006-07) at West High (Bakersfield, CA) after leading the nation and the state of California with 3,396 rushing yards. Also led the state that season with 44 TDs. Played both running back and quarterback, adding 851 passing yards and 11 TDs during as a senior
- Notched five 300-yard rushing performances as a senior, including a season-high 415 yards vs. South HS (Bakersfield, CA)
- Helped lead West to a CIF title in 2005, rushing for 1,104 yards and 18 TDs. Also participated in track and field (4X100m, 100m and 110m hurdles) and played baseball
- Began playing football at the age of 7
- Graduated from Fresno State with a degree in communications

2015 HIGHLIGHTS

- Ranked fourth in the NFL in yards per carry (5.08)
- Punched in a one-yard score in the first quarter vs. Was. (12/26), his 6th rushing TD of the season
- Tallied a one-yard rushing score in the first quarter vs. Mia. (11/15) before leaving the game with a concussion in the third quarter
- Recorded his fourth rushing TD of the year and tallied 67 yards on 11 carries at Dal. (11/8)
- Totaled 97 yards on six carries at Car. (10/25), while scoring on a career-long 63-yard touchdown run, the longest rush by an Eagle since RB Bryce Brown (65 yards on 12/22/13 vs. Chi.)
- Carried eight times for 73 yards and a TD while adding three catches for 23 yards vs. NO (10/11)

WR JORDAN MATTHEWS 81

Height: 6-3

VITALS

Weight: 212 Date Of Birth: July 16, 1992 Hometown: Madison, AL **HS: Madison Academy**

College: Vanderbilt NFL Experience: 3rd Year Draft Pick: D2-14 (42nd overall) by Philadelphia

800+ YARDS, 8+ TDs

Since 1990, only five players have posted 800+ receiving vards and 8+ receiving TDs in each of their first two NFL seasons:

Jordan Matthews (2014-15)

Odell Beckham Jr. (2014-15) Julio Jones (2011-12) Margues Colston (2006-07) Randy Moss (1998-99)

THREE-STEP DROP

Funniest Eagle: Lane Johnson

If he could be a superhero, he would be: Spider-Man Talent he'd most like to have: The ability to play piano

Best player he has faced: "Myself. I am constantly competing against myself."

First jersey owned: Jerry Rice, San Francisco 49ers

Favorite three throwback jerseys: Allen Iverson, 76ers; Cris Carter, Eagles; Jerry Rice, 49ers

If he could play another sport what team/position: SF, Philadelphia 76ers Favorite athletes growing up: Jerry Rice and Ray Allen Favorite TV show: NFL Top 100 Favorite movie: Gladiator, Remember the Titans Favorite book: A Man Thinketh by James Allen Favorite meal: Salmon burger w/ coleslaw, jalapenos, ketchup, mustard

One of the most prolific receivers in SEC history, Jordan Matthews was selected by the Eagles in the second round of the 2014 NFL Draft and became the franchise's all-time leader in receptions (152) by a player in his first two NFL seasons. A tireless worker, Matthews led the Eagles in receiving yards (997), receptions (85) and receiving touchdowns (eight) during his sophomore campaign in 2015. The Southeastern Conference's all-time leader in receptions (262) and receiving yards (3,759), Matthews earned All-America honors and first-team All-SEC recognition in both his junior and senior campaigns.

CAREER HIGHLIGHTS

- Since 1990, only five players have posted 800+ receiving yards and 8+ TDs in each of their first two NFL seasons: Matthews (2014-15). Odell Beckham Jr. (2014-15), Julio Jones (2011-12), Margues Colston (2006-07), Randy Moss (1998-99)
- Notched the 10th-most receptions (152) in NFL history through the first two seasons of his career
- Ranks first in team history in receptions (152), second in receiving yards (1,869) and second in touchdowns (16) among Eagles in their first two seasons in the NFL
- Finished his rookie season ranked second alltime among Eagles rookies in receptions (67) and receiving yards (872) and tied for second in receiving touchdowns (eight)

2016 HIGHLIGHTS

- Posted a team-high 75 yards on 3 catches at Was. (10/16). Registered a season-high 54-yard reception in the 4th quarter. Has paced the Eagles in receiving yards in consecutive contests
- Led the Eagles with 65 yards on 4 catches (16.3 avg.) at Det. (10/9), including a 27-yard reception under the two-minute warning in the 2nd quarter
- Totaled 19 yards on two catches, including a 12yard TD reception, in the 34-3 win vs. Pit. (9/25)
- Produced team highs in receptions (six) and receiving yards (71) in the win at Chi. (9/19)
- Caught seven passes for 114 yards and one TD in the season opener vs. Cle. (9/11). Matthews' 114 receiving yards marked his eighth career 100-yard game and his fourth-highest single-game total. Became the first Eagles player since at least 1960 to post 100+ receiving yards in consecutive season openers (102 yards at Atlanta in 2015)

BIRDSEED

• In 2016, Matthews established The Matthews Mission Fund in order to work with communities to FEED: Feed the hungry, Educate the children, Empower the family and Donate to those in need. In June 2016. Matthews and The Matthews Mission

hosted a 7-on-7 Flag Football Challenge in Madison, AL, that helped raise money for the MATTIEWS foundation with all proceed going to New Futures Family Lodging





81 WR | JORDAN MATTHEWS

	MATTHEWS' CAREER STATISTICS										
	RECEIVING OFF SNAPS										
Year	Team	GP/GS	No	Yds	Avg	Lg	TD	No	Pct		
2014	Philadelphia	16/10	67	872	13.0	44t	8	764	65%		
2015	Philadelphia	16/12	85	997	11.7	78t	8	920	79%		
2016	2016 Philadelphia 6/5 25 354 14.2 54 2 346 90%										
Totals		38/27	177	2223	12.6	78t	18				
	ADDITIONAL CAREER STATISTICS										

Fumbles/Lost: (3/1) - 2015 (2/1), 2016 (1/0)

	CAREER HIGHS									
Receptions	10	(9/14/15 at Atl.)								
Rec. Yards	159	(12/20/15 vs. Ari.)								
Rec. Long	78t	(12/20/15 vs. Ari.)								
Rec. TDs	2	(3x - 1/3/16 at NYG)								

MULI	MULTI-TOUCHDOWN GAMES (3)									
Date	Opponent	TDs								
1/3/16	at New York Giants (W)	2								
11/10/14	vs. Carolina (W)	2								
9/21/14	vs. Washington (W)	2								

	100-YARD RECEIVING GAMES (8)									
Yds	Date	Opponent	Rec.	TDs						
159	12/20/15	vs. Arizona (L)	8	1						
138	11/10/14	vs. Carolina (W)	7	2						
133	11/8/15	at Dallas (W)	9	1						
114	9/11/16	vs. Cleveland (W)	7	1						
107	11/16/14	at Green Bay (L)	5	1						
105	12/28/14	at New York Giants (W)	8	1						
104	12/26/15	vs. Washington (L)	6	1						
102	9/14/15	at Atlanta (L)	10	0						

BIRDSEED - Cont.

- New Future, Inc. is a nonprofit agency that serves homeless families with a focus on the complete family and a goal of financial and family stability. For more information on The Matthews Mission please visit: JordanMatthewsMission.org
- Matthews is a cousin of Hall of Fame wide receiver Jerry Rice, the NFL's all-time leader in receptions (1,549), receiving yardage (22,895) and touchdown receptions (197). The Vanderbilt product fondly remembers his pre-draft conversation with the Hall of Famer.
- "The conversation that sticks out most with me was the one that we had before the whole draft process," said Matthews. "[Rice] told me that every checkpoint that you go to, go into it like you're the best one there. Not to use a cliché, but own the moment. Really feel that there's no one there that can mess with me"
- Matthews didn't start playing football until he became the subject of some playful ribbing from his classmates in grade school. "I was getting made fun of by my friends because I played soc-

2016 GAME-BY-GAME STATISTICS

						•				
					RE	CEIVIN	G		SNA	PS
Date	Орр	W/L	GP/GS	No	Yds	Avg	Lg	TD	No	Pct
Sep 11	Cle	W	1/1	7	114	16.3	28	1	71	92%
Sep 19	at Chi	W	1/1	6	71	11.8	32	0	71	99%
Sep 25	Pit	W	1/1	2	19	9.5	12t	1	55	85%
Oct 9	at Det	L	1/1	4	65	16.3	27	0	57	93%
Oct 16	at Was	L	1/0	3	75	25.0	54	0	47	90%
Oct 23	Min	W	1/1	3	10	3.3	10	0	45	78%
Oct 30	at Dal									
Nov 6	at NYG									
Nov 13	Atl									
Nov 20	at Sea									
Nov 28	GB									
Dec 4	at Cin									
Dec 11	Was									
Dec 18	at Bal									
Dec 22	NYG									
Jan 1	Dal									
Totals			6/5	25	354	14.2	54	2	346	90 %



cer," he said. "I was really good at soccer and had really good feet. I was asked to join a couple of travel teams, but I was getting made fun of by some of my best friends. So, it was time to go play football"

His "Welcome to the NFL" moment came during the team's 33-10 victory over the Dallas Cowboys on Thanksgiving Day in 2014. "It was crazy knowing that everybody in the country was sitting down to watch the game that we were playing in. That was when I first realized how big of a stage we are truly on"

PERSONAL

 Was a three-year starter at wide receiver and earned team MVP honors as a senior captain at Madison Academy in Madison, AL, recording 61 catches for 1,061 yards and 13 touchdowns as a wideout in 2009. Also notched 50 tackles and eight interceptions as a defensive back

21 CB | LEODIS McKELVIN

Height: 5-10 Weight: 185

VITALS

Date Of Birth: September 1, 1985 Hometown: Waycross, GA HS: Ware County (Waycross, GA) College: Troy NFL Experience: 9th Year Acquired: FA 2016 Draft Pick: D1-08 (11th overall) by Buffalo

BILLS RECORDS

Leodis McKelvin placed among the Bills' all-time great special teams players during his time in Buffalo (2008-15). He ranks tied-first in career punt return TDs (three), second in career kick return yards (2,471) and third in career punt return yards (1,021). He also set the Bills' single-season marks for punt return TDs (two in 2012) and kick return yards (1,468 in 2008), while his 431 punt return yards in 2012 were the second most in Buffalo single-season history.

THREE-STEP DROP

Player he models his game after: Champ Bailey Best player he's lined up against: Calvin Johnson

- If he could own three throwback jerseys: No. 12 jersey Michael Jordan wore for one night with the Chicago Bulls in 1990 (Jordan's No. 23 jersey was believed to be stolen before the game); Randall Cunningham, Philadelphia Eagles; Barry Sanders, Oklahoma State
- What he'd be doing if not in football: Would want to be a member of the Professional Bowling Association (PBA)

Nickname: His mother called him "Ant" when he was growing up because he was always so small

"The way he practices; the way he thinks the game; he's smart. He brings an edge to that position. Brings an aggression to that position. The availability of a guy like Leodis with his experience really intrigued not only [defensive coordinator Jim Schwartz], but myself, to go ahead and get another veteran guy in here with a group that's fairly young. So, it was a win-win for us to go get a guy of his caliber at corner."

- Philadelphia Eagles Head Coach Doug Pederson

A nine-year veteran, Leodis McKelvin signed a twoyear contract with the Eagles in the 2016 offseason after spending his entire pro career with the Buffalo Bills. McKelvin was originally selected by the Bills with the 11th-overall pick in the 2008 NFL Draft, becoming the highest-drafted cornerback in team history. A defensive standout and dangerous returner in college, McKelvin set a school record at Troy University with 3,909 all-purpose yards during his career and tied the NCAA Division 1-A career record for kick return touchdowns (eight).

CAREER HIGHLIGHTS

- Set a Buffalo Bills franchise record with 1,468 kickoff return yards as a rookie in 2008. Also tallied the second-most career kickoff return yards in Bills history (2,471)
- Returned three kickoffs for 185 yards vs. Cle. (11/17/08), tallying the highest single-game kickoff return average in Buffalo annals (61.67 avg.)
- Was named the NFL Defensive Rookie of the Month in November 2008
- Earned AFC Special Teams Player of the Week honors following a Week 11 performance vs. Mia. (11/15/12) in which he returned a punt 79 yards for a score and also brought back three kickoffs for 75 yards (25.0 avg.) in Buffalo's 19-14 victory

2016 HIGHLIGHTS

- Recorded a season-high 6 tackles (4 solo) and 1 pass defensed in the 21-10 victory vs. Min. (10/23)
- Notched his 1st pass breakup as an Eagle at Det. (10/9), after missing the previous two games with a hamstring injury
- Posted 3 solo tackles in his debut with the Eagles vs. Cle. (9/11)

INJURY REPORT

• Was rendered inactive at Was. (10/16) with a hamstring injury ... Also missed back-to-back games at Chi. (9/19) and vs. Pit. (9/25) with the same injury

CB | LEODIS McKELVIN

	McKELVIN'S CAREER STATISTICS																												
				T	ACK	LES		I	PASS	DEFI	ENSI	E	FU	MBL	ES	DEF S	SNAPS	ST		PU	NT RI	ETURI	NS			KICK F	RETU	RNS	
Year	Team	GP/GS	Т	S	Α	TFL	Sacks	Int	Yds	Lg	TD	KD	FF	FR	Yds	No	Pct	Т	No	FC	Yds	Avg	Lg	TD	No	Yds	Avg	Lg	TD
2008	Buffalo	16/6	29	23	6	NA	0.0	2	64	64t	1	6	1	1	0	NA	NA	2	2	0	26	13.0	14	0	52	1468	28.2	98t	1
2009	Buffalo	3/3	11	8	3	0.0	0.0	0	0		0	1	0	0	0	NA	NA	0	0	0	0			0	5	121	24.2	33	0
2010	Buffalo	16/14	58	49	9	1.0	0.0	2	10	10	0	11	1	0	0	NA	NA	4	6	3	24	4.0	25	0	14	265	18.9	49	0
2011	Buffalo	16/6	35	27	8	0.0	0.0	1	21	21	0	8	0	1	0	NA	NA	4	8	11	156	19.5	80t	1	2	43	21.5	22	0
2012	Buffalo	13/4	20	19	1	0.0	0.0	1	9	9	0	3	0	0	0	347	32%	1	23	14	431	18.7	88t	2	18	510	28.3	59	0
2013	Buffalo	15/13	71	59	12	1.0	0.0	1	0	0	0	20	1	0	0	928	81%	1	32	13	180	5.6	21	0	0	0			0
2014	Buffalo	10/9	48	45	3	0.0	0.0	4	10	9	0	8	1	0	0	534	49%	0	21	8	183	8.7	24	0	4	64	16.0	30	0
2015	Buffalo	9/5	32	25	7	1.0	0.0	2	0	0	0	7	0	0	0	388	36%	0	7	4	21	3.0	12	0	0	0			0
2016	Phila.	3/3	9	7	2	0.0	0.0	0			0	2	0	0		114	30%	0	0	0	0		0	0	0	0			0
Totals		101/63	313	262	51	3.0	0.0	13	114	64t	1	66	4	2	0			12	99	53	1021	10.3	88t	3	95	2471	26.0	98t	1

ADDITIONAL CAREER STATISTICS

Special Teams Fumbles/Lost: (17/5) - 2008 (1/0), 2009 (2/1), 2010 (3/1), 2011 (1/0), 2013 (7/1), 2014 (1/1), 2015 (2/1)

Special Teams Fumble Recoveries: (1) - 1 in 2011

			2	016 (GAM	E-B)	-GA	ME S	TAT	ſIST	ICS					
Date	Орр	W/L	GP/GS	S	Α	TT	Sac	Hur	Int	Yds	Lg	KD	FF	FR	Snaps	Pct
Sep 11	Cle	W	1/1	3	0	3	0	0	0			0	0	0	36	71%
Sep 19	at Chi	W	0/0					INAC	TIVE	(HAN	ISTR	ING)				
Sep 25	Pit	W	0/0					INAC	TIVE	(HAN	ISTR	ING)				
Oct 9	at Det	L	1/1	0	0	0	0	0	0			1	0	0	34	56%
Oct 16	at Was	L	0/0					INAC	TIVE	(HAN	I STR	ING)				
Oct 23	Min	W	1/1	4	2	6	0	0	0			1	0	0	44	58%
Oct 30	at Dal															
Nov 6	at NYG															
Nov 13	Atl															
Nov 20	at Sea															
Nov 28	GB															
Dec 4	at Cin															
Dec 11	Was															
Dec 18	at Bal															
Dec 22	NYG															
Jan 1	Dal															
Totals			3/3	7	2	9	0	0	0			2	0	0	114	30%

TO	TOUCHDOWNS (5)								
Touchdown	Date	Opponent (Result)							
98-yd Kick Ret.	11/17/08	vs. Cleveland (L)							
88-yd Punt Ret.	9/16/12	vs. Kansas City (W)							
80-yd Punt Ret.	12/24/11	vs. Denver (W)							
79-yd Punt Ret.	11/15/12	vs. Miami (W)							
64-yd INT Ret.	11/23/08	at Kansas City (W)							

	MULTI-INT GAMES (2)									
INTs	Date	Opponent	Quarterback							
2	10/19/14	vs. Min. (W)	Teddy Bridgewater							
2	11/23/08	at KC (W)	Tyler Thigpen							

C	CAREER HIGHS											
Tackles	13	9/7/14 at Chi.										
INTs	2	2x - 10/9/14 vs. Min.										
INT Long	64t	11/23/08 at KC										
PD	4	2x - 12/22/13 vs. Mia.										

PERSONAL

- Played corner at Ware County H.S. in Waycross, GA, where he was honored by the *Atlanta Journal-Constitution* and Georgia Sportswriters Association as a first-team AAAA All-State player
- As a senior in 2003, was named the area Defensive Player of the Year and earned a spot on the *Georgia Times Union* Super 11 team after recording 51 tackles, six interceptions, six pass breakups and three fumble recoveries. That season, led Ware to a 9-2 record, a regional title and a second-round AAAA playoff appearance
- Participated in the Georgia Athletic Coaches Association North-South All-Star Game
- Recorded 60 tackles and six interceptions as a junior in 2002, while adding eight receptions for over 300 yards on offense
- Also played basketball at Ware County

- Son of Lydia Brown. Has two older brothers, Dexter and Walter
- Majored in sports management at Troy University

2015 HIGHLIGHTS (WITH BUFFALO)

- Began the season on the reserve/non-football injury list, returned to the field in Week 9 and went on to play in nine games with five starts (one at safety and four at corner). Finished the season with 32 tackles (25 solo), two interceptions and seven passes defensed
- Intercepted Jets QB Ryan Fitzpatrick in the fourth quarter of the regular-season finale vs. NYJ (1/3). The pick helped preserve the Bills' lead and secured a victory that eliminated New York from playoff contention
- Notched a season-high three passes defensed in a win vs. Dal. (12/27)

23 S RODNEY McLEOD



2016 EAGLES DEFENSIVE LEADERS INTERCEPTIONS

- 1. Rodney McLeod 55
- 2. Malcolm Jenkins 37
- 3. Jordan Hicks 27

SINGLE-GAME

- 1. 10/16/16 at Was. 17 (12 solo)

2016 NFL SAFETY INTERCEPTION LEADERS

THREE-STEP DROP

Best player he has faced: Aaron Rodgers Player he models his game after: Earl Thomas Hobbies: Puzzles and video games Bucket list: Ride in a helicopter, skydive and travel to Paris If he could be an superhero he would be: Batman H.S. teammates in NFL: Browns DL Cam Johnson, Lions CB Johnson Bademosi Funniest Eagle: Leodis McKelvin Favorite teams/athletes growing up: Lakers, Kobe Bryant, Deion Sanders Favorite athletes now: Steph Curry, LeBron James Favorite movies: Any Given Sunday, The Dark Knight, Friday Favorite TV shows: Power, Quantico, The Walking Dead Favorite musicians: Drake, Fabolous, Future Favorite three throwback jerseys: Walter Payton, Jerry Rice, Deion Sanders

¹¹ He plays with a lot of energy and flies around. He's one of those safeties that I think Philadelphia will like. He has that attitude; he's not afraid to stick his nose in the fan.¹¹

- Eagles Pro Bowl Safety Malcolm Jenkins

Originally an undrafted free agent signee of the St. Louis Rams in 2012, Rodney McLeod (pronounced mick-CLOUD) signed a five-year contract with the Philadelphia Eagles in the 2016 offseason. After seeing most of his action on special teams as a rookie in 2012, McLeod won a starting job at the beginning of the 2013 season and has started all 48 games since. In his four-year career, he has compiled 289 tackles (205 solo), five interceptions, 16 passes defensed, six forced fumbles and five fumble recoveries on defense. A four-year letterman at the University of Virginia, McLeod started 33 of the final 34 games he played for the Cavaliers and earned honorable mention All-ACC honors as a senior in 2011.

BIRDSEED

- Hosts an annual football camp at his high school alma mater, DeMatha Catholic, in Hyattsville, MD. The free camp focuses on improving football fundamentals for kids between the ages of 9-14. The camp features motivational speakers who guide campers through a variety of topics including perseverance, dedication to academics and healthy living
- During his time in St. Louis, became heavily involved with the Shriners Hospital for Children and hosted an annual event called Halloween Huddle. During the event, McLeod spent time with hospital patients playing arcade games and rice



playing arcade games and riding go-karts

2016 HIGHLIGHTS

- Through Week 7, leads the Eagles in tackles (55) and interceptions (three). His three interceptions lead all NFL safeties in 2016
- Logged double-digit tackles for the third straight game (11) in a Week 7 win vs. Min. (10/23). Made a game-changing interception in the first quarter when he picked off Vikings QB Sam Bradford in the end zone to counter an Eagles turnover which gave Minnesota the ball at the Philadelphia 2. Put an end to another Vikings' possession later in the first half when he recorded a strip-sack of Bradford -- the first sack of his career -- and teammate Beau Allen recovered the loose ball at the Philadelphia 38
- Set a new single-game career high with 17 tackles (12 solo) at Was. (10/16), leading the defense in tackles for the second straight week
- Compiled a team-high 13 tackles (nine solo), marking the second-highest single-game total of his career, at Det. (10/9). The 13 tackles are the most by an Eagle in a single-game in 2016

S RODNEY McLEOD

	McLEOD'S CAREER STATISTICS																	
	TACKLES PASS DEFENSE FUMBLES DEF SNAPS													ST				
Year	Team	GP/GS	Total	Solo	Asst	TFL	Sacks	Int	Yards	Lg	TD	KD	FF	FR	Yards	Played	Pct	Т
2012	St. Louis	16/0	0	0	0	NA	0.0	0	0		0	0	0	0	0	4	0%	16
2013	St. Louis	16/16	87	68	19	NA	0.0	2	2	2	0	6	2	2	7	1060	100%	3
2014	St. Louis	16/16	96	64	32	NA	0.0	2	1	1	0	5	2	2	9	1025	100%	1
2015	St. Louis	16/16	106	73	33	NA	0.0	1	4	4	0	5	3	1	20	1153	100%	0
2016	016 Philadelphia 6/6 55 39 16 1.0 1.0 3 5 5 0 4 1 0 0 369 98% 3																	
Totals	tals 70/54 344 244 100 NA 1.0 8 12 5 0 20 8 5 36 23																	
	ADDITIONAL STATISTICS																	

Special Teams Forced Fumbles: (1) - 1 in 2013 [at Hou. 10/13]

Receptions: (1-21) - 1-21 in 2012

	2016 GAME-BY-GAME STATISTICS															
Date	Орр	W/L	GP/GS	S	Α	TT	Sac	Hur	Int	Yds	Lg	KD	FF	FR	Snaps	Pct
Sep 11	Cle	W	1/1	3	0	3	0.0	0	1	5	5	0	0	0	50	96%
Sep 19	at Chi	W	1/1	4	0	4	0.0	0	0	0		0	0	0	50	96%
Sep 25	Pit	W	1/1	6	1	7	0.0	0	1	0	0	2	0	0	60	100%
Oct 9	at Det	L	1/1	9	4	13	0.0	0	0	0		0	0	0	61	100%
Oct 16	at Was	L	1/1	12	5	17	0.0	0	0	0		1	0	0	73	99%
Oct 23	Min	W	1/1	5	6	11	1.0	0	1	0		1	1	0	75	99%
Oct 30	at Dal															
Nov 6	at NYG															
Nov 13	Atl															
Nov 20	at Sea															
Nov 28	GB															
Dec 4	at Cin															
Dec 11	Was															
Dec 18	at Bal															
Dec 22	NYG															
Jan 1	Dal															
Totals			6/6	39	16	55	1.0	0	3	5	5	14	1	0	369	98 %

CAREER HIGHS												
Tackles	17	10/16/16 at Was.										
INTs	1	8x - 10/23/16 vs. Min.										
KDs	2	3x - 9/25/16 vs. Pit.										

TOUCHDOWNS (1)										
Touchdown	Date	Opponent (Result)								
20-yd Fum. Ret. 10/25/15 vs. Cleveland (W)										



2016 HIGHLIGHTS - Cont.

- Tallied seven tackles (six solo) and his second interception of the season in a 34-3 win vs. Pit. (9/25). Picked off Steelers QB Ben Roethlisberger when he wrestled a deep end zone pass away from WR Darrius Heyward-Bey
- Recorded an interception of Browns QB Robert Griffin III in his Eagles debut vs. Cle. (9/11). Picked off Griffin at the Eagles 16yard line to hault a potential scoring drive. Also added three solo tackles, including one for a loss

PERSONAL

- Played defensive back, wide receiver and kick returner in high school at DeMatha Catholic in Hyattsville, MD, for coach Bill McGregor
- Earned second-team all-state and first-team all-conference honors as a senior defensive back in 2007 after intercepting three passes. Also hauled in 24 receptions for 521 yards (21.7 avg.) and eight TDs while returning three kicks for scores
- As a junior in 2006, helped lead DeMatha to its fourth straight conference title, intercepting two passes and earning secondteam all-conference recognition. On offense, snagged 20 passes for 400 yards (20.0 avg.) and seven touchdowns

- Was also a member of the school's 400-meter relay team
- Graduated from UVA with a degree in sociology
- The son of Kimberly Holloman and Rodney McLeod. Has five younger siblings
- Has an English Bulldog named Caesar
- Says that his 'Welcome to the NFL' moment occured as a rookie against the Arizona Cardinals. "We ran gunner motion when I was on punt coverage and their safety, Rashad Johnson, started into the box, peeled back and perfectly timed a hit on me. He squared me up good, but I didn't fall down. I remember thinking, 'This is a grown man's league.'
- For more information on McLeod, visit his personal website: www.rodneymcleod23.com
- Twitter: @Rodney_McLeod4; Instagram: @rodmcleod4

2015 HIGHLIGHTS (WITH ST. LOUIS)

- Started all 16 games at free safety and finished third on the defense with a career-high 106 tackles (73 solo). Also added one INT, five passes defensed, a career-high three forced fumbles and a fumble recovery which he returned for a touchdown
- Registered a career-high 5 tackles in a win vs. TB (12/17)

51 DE | STEVEN MEANS

Height: 6-3 Weight: 263

Date Of Birth: September 16, 1990 Hometown: Buffalo, NY HS: Grover Cleveland (Buffalo, NY) College: Buffalo NFL Experience: 2nd Year Acquired: PS-Hou-15 Draft Pick: D5-13 (147th overall) by Tampa Bay Originally a fifth-round draft choice of the Tampa Bay Buccaneers in 2013, Steven Means was signed by the Eagles off of the Houston Texans practice squad following Week 13 of the 2015 season. Means appeared in 11 games over his first two seasons with Tampa Bay, recording five tackles as a defensive end in addition to contributing on special teams. A native of Buffalo, NY, Means was a four-year letterman at the University at Buffalo, where he finished his career ranked fourth in school history in sacks with 18.5.

BIRDSEED

 According to Means, the best player he has ever lined up against is current teammate and Eagles LT Jason Peters. In fact, Peters was part of his "welcome to the NFL" moment. As a rookie for the Buccaneers in 2013, Means' performance in a Week 4 matchup against the Cardinals led to increased snaps the following game. It just so happened that the next contest would be against the Eagles and o-line anchor, Peters. Said Means, "I just remember this one play where Jason literally lifted me up in the air and slammed me to the ground. It didn't stop there. He rested his hands on my chest and made sure that my back remained on the grass until the play was over. I was in total shock at the time and just kept thinking that you have to come ready to play on every single down at this level."

2016 HIGHLIGHTS

• Logged his first-career sack and forced fumble in a win vs. Min. (10/24)

PERSONAL

24.0

24.0

19.0

18.5

- Most memorable college moment took place in a game against Miami (OH) when he found out that an NFL rep was in attendance to scout him. It was the first time that he realized his NFL dream could come to fruition
- Enjoyed watching some of the game's elite pass rushers including Bruce Smith, Michael Strahan and Lawrence Taylor. Growing up, was a huge fan of his hometown team the Buffalo Bills and QB Doug Flutie
- Currently follows the careers of JJ Watt, Pernell McPhee, Elvis Dumervil, Cliff Avril and college teammate Kahlil Mack
- If he could be one superhero, it would be The Incredible Hulk
- Favorite musical artists include Lil Wayne, T-Pain and Meek Mill
- His all-time favorite meal is chicken and shrimp alfredo. However, fried gator, which some would consider to be a rather unique delicacy, is one of his go-to snacks
- Was an active member in the Tampa Bay community during his two years as a Buccaneer, participating in several team initiatives, including visiting patients at St. Joseph's Children's Hospital and All Children's Hospital, working with local YMCAs and visiting local servicemen and servicewomen at MacDill Air Force Base
- Played high school football at Grover Cleveland (NY) High School, where he was a two-time All-Western New York selection

UNIVERSITY AT BUFFALO CAREER SACK LEADERBOARD

THREE-STEP

NRNP

- 1. Khalil Mack (2010-13) 28.5
- 2t. Rich Dadabo (1989-92)
- Vince Canosa (1992-95)
- 4. Trevor Scott (2004-07)

5. Steven Means (2009-12)

Three favorite throwback jerseys: Michael Jordan, Bulls; Barry Sanders, Lions; Lawrence Taylor, NY Giants

Biggest pet peeve: Liars

First job: Burger flipper at McDonald's

Favorite Halloween costume: Dressed up as a cheerleader in college Bucket list: Establish an enterprise that creates jobs for his family Nickname: Reese

Person that has left him starstruck: Getting a head nod from Marshawn

Lynch during pregame warmups as a rookie with Tampa Bay Three items needs on deserted island: Water, matches and The Bible Favorite movie: *God's Not Dead*

Favorite TV shows: The Walking Dead, The Wire

Favorite meal: Cereal - Frosted Flakes and Cinnamon Toast Crunch

					ME	ANS' (CAREE	R ST	ATISTI	CS							
TACKLES PASS DEFENSE FUMBLES I													DEF SI	DEF SNAPS			
Year	Team	GP/GS	Total	Solo	Asst	TFL	Sacks	Int	Yards	Lg	TD	KD	FF	FR	Yards	Played	Pct
2013	Tampa Bay	10/0	5	3	2	0	0.0	0	0	0	0	0	0	0	0	77	12%
2014	Tampa Bay	1/0	1	1	0	0	0.0	0	0	0	0	0	0	0	0	4	6%
2014	Baltimore	0/0	0	0	0	0	0.0	0	0	0	0	0	0	0	0		
	2014 Totals	1/0	1	1	0	0	0.0	0	0	0	0	0	0	0	0	4	6%
2015	Philadelphia	0/0	0	0	0	0	0.0	0	0	0	0	0	0	0	0	0	0%
2016	Philadelphia	4/0	2	2	0	0	1.0	0	0	0	0	0	1	0	0	18	5%
Totals		15/0	8	6	2	0	1.0	0	0	0	0	0	1	0	0		
PLAYOFFS																	
2014	Baltimore	0/0	0	0	0	0	0	0	0	0	0	0	0	0	0	0	0%
Totals		0/0	0	0	0	0	0	0	0	0	0	0	0	0	0	0	0%

	2016 GAME-BY-GAME STATISTICS														
Date	Орр	W/L	GP/GS	S	Α	TT	Sac	Hur	KD	FF	FR	Snaps	Pct		
Sep 11	Cle	W	1/0	0	0	0	0.0	0	0	0	0	0	0%		
Sep 19	at Chi	W	1/0	0	0	0	0.0	0	0	0	0	7	13%		
Sep 25	Pit	W	1/0	1	0	1	0.0	0	0	0	0	6	10%		
Oct 9	at Det	L	0/0		INACTIVE										
Oct 16	at Was	L	0/0		INACTIVE										
Oct 23	Min	W	1/0	1	0	1	1.0	0	0	1	0	5	7%		
Oct 30	at Dal														
Nov 6	at NYG														
Nov 13	Atl														
Nov 20	at Sea														
Nov 28	GB														
Dec 4	at Cin														
Dec 11	Was														
Dec 18	at Bal														
Dec 22	NYG														
Jan 1	Dal														
Totals			4/0	2	0	2	1.0	0	0	1	0	18	5%		

PERSONAL - Cont.

51

- Notched 108 tackles, 20 sacks, five forced fumbles and one interception as a senior in 2007, leading his team to an appearance in the Western New York Harvard Cup
- Son of Steven, Sr. and Gwen Means. Has two younger brothers, Brandon and Cameron
- Earned his degree in sociology

COLLEGE HIGHLIGHTS

- Appeared in 48 games (42 starts) at Buffalo, posting 185 tackles, 29.5 tackles for loss, 18.5 sacks, three forced fumbles, three fumble recoveries and two interceptions, while also blocking five kicks
- Finished his career ranked fourth in Buffalo annals in sacks with 18.5 and tied for 10th in tackles for loss with 29.5
- As a senior in 2012, earned All-MAC second-team honors after posting career highs in tackles (77), tackles for loss (11) and sacks (6.5)

- Notched 33 tackles and 2.5 sacks as a junior in 2011. Also returned an interception for a touchdown
- Collared 50 tackles, a team-leading 4.5 sacks and two forced fumbles as a redshirt sophomore in 2010
- Led the Bulls in sacks (five) as a redshirt freshman in 2009, earning first-team All-Freshman honors from *Phil Steele*
- Redshirted in 2008

TRANSACTIONS

- 2013 Drafted by TB in 5th round ... signed 4-year contract 9/9/14 Waived by TB
- 10/7/14 Signed by BAL to the practice squad
- 12/23/14 Signed by BAL to the active roster
- 3/9/15 Re-signed by BAL
- 9/2/15 Waived by BAL
- 10/21/15 Signed by HOU to the practice squad
- 12/8/15 Signed by PHI from the HOU practice squad

31 CB JALEN MILLS

FAULES

Height: 6-0 VITALS Weight: 196

Date Of Birth: April 6, 1994 Hometown: DeSoto, TX HS: DeSoto College: LSU NFL Experience: Rookie Draft Pick: D7a-16 (233rd overall) by Philadelphia

2016 EAGLES DEFENSIVE LEADERS PASSES DEFENSED

1t. Malcolm Jenkins	
Nolan Carroll	
3 Jalen Mills	

COLLEGIATE ACCOLADES

2015: CBS Sports' 1st-Team All-American 2012: Freshman 1st-Team All-American

THREE-STEP DROP

Favorite meal: Shrimp and rice

First jersey: Allen Iverson black Philadelphia 76ers Biggest pet peeve: When people tap you in order to get your attention Players he models his game after: Cardinals S Tyrann Mathieu First job: Sold a local newspaper door-to-door when he was 14 Former high school teammates: Chicago Bears DB Demontre Hurst Bucket list: Go on a safari, scuba dive with sharks, travel to Australia, Dubai, Paris

Desired talent: Be a genius. "I would want to be the next Albert Einstein" Favorite athletes growing up: Allen Iverson, Tracy McGrady, Roy Jones Jr. Favorite athletes to watch now: Lebron James, Derrick Rose, Usain Bolt and Serena Williams

Favorite book: The One Year Uncommon Life Daily Challenge by Tony Dungy Favorite movies: Belly, Finding Nemo, Paid in Full, Scarface Favorite music: Future, Kodak Black, Lil Uzi Vert, Young Thug ¹¹ One thing he showed up with and nobody had to coach him on was confidence and the ability to bounce back. He's got really thick skin. He's a perfectionist when it comes to his technique and wanting to compete.¹¹ -Eagles Safety Malcolm Jenkins

An experienced defensive back who was a four-year starter at LSU, Jalen Mills was selected by the Eagles in the seventh round of the 2016 NFL Draft. The 2015 first-team All-America honoree finished his Tigers career with 216 tackles, eight tackles for loss, six interceptions and four sacks in 46 games (45 starts).

BIRDSEED

- Roomed with Tampa Bay Buccaneers LB Kwon Alexander all throughout college and considers him one of his closest friends to this day. Helped Alexander with his football camp in Anniston, AL, during the 2016 offseason
- Volunteered with the Big Buddy Program while in college at LSU. As a part of the program, went to local elementary schools, gave kids a tour of the LSU athletic facility and took them to a water park
- Uses yoga as a training tool for football. "You have to balance the highs and lows and be able to control different parts of your body when you are in certain situations. It translates to game situations"
- A big soccer fan to this day, Mills played left midfield and left forward in high school. Attended the COPA America Centenario games at Lincoln Financial Field in the 2016 offseason and says if he could play any other sport he would be a forward for the U.S. national team. His favorite soccer players are Cristiano Ronaldo and Lionel Messi

2016 HIGHLIGHTS

- Through Week 7, ranks third on the Eagles defense with five passes defensed
- Logged four solo tackles and a pass defensed in a win vs. Min. (10/23). Helped limit the Vikings to just 189 net passing yards
- Made the first start of his career at Was. (10/16) and recorded seven tackles (five solo) and a pass defensed
- Tied for the team lead with a career-high eight tackles (seven solo) in a 34-3 win vs. Pit. (9/25)
- Received increased playing time on defense at Chi. (9/19) with CB Leodis McKelvin inactive. Led the defense with six tackles (all solo) and logged a pass defensed
- Played in the first game of his NFL career vs. Cle. (9/11) and recorded two tackles and a pass defensed

PERSONAL

• Spent one season at DeSoto (TX) High School and helped lead his team to a 10-2 record as a senior, after transferring from Lancaster High School

31

CB | JALEN MILLS

	MILLS' CAREER STATISTICS																	
			TACKLES					PASS DEFENSE					F	UMBL	ES	DEF SNAPS		ST
Year	Team	GP/GS	Total	Solo	Asst	TFL	Sacks	Int	Yards	Lg	TD	KD	FF	FR	Yards	Played	Pct	Т
2016	Philadelphia	6/1	31	28	3	0	0.0	0	0		0	5	0	0	0	232	62%	0
Totals		6/1	31	28	3	0	0.0	0	0		0	5	0	0	0			0

	2016 GAME-BY-GAME STATISTICS															
Date	Орр	W/L	GP/GS	S	Α	TT	Sac	Hur	Int	Yds	Lg	KD	FF	FR	Snaps	Pct
Sep 11	Cle	W	1/0	2	0	2	0.0	0	0	0		1	0	0	12	23%
Sep 19	at Chi	W	1/0	6	0	6	0.0	0	0	0		1	0	0	43	83%
Sep 25	Pit	W	1/0	7	1	8	0.0	0	0	0		0	0	0	53	88%
Oct 9	at Det	L	1/0	4	0	4	0.0	0	0	0		1	0	0	24	39%
Oct 16	at Was	L	1/1	5	2	7	0.0	0	0	0		1	0	0	73	99%
Oct 23	Min	W	1/0	4	0	4	0.0	0	0	0		1	0	0	27	36%
Oct 30	at Dal															
Nov 6	at NYG															
Nov 13	Atl															
Nov 20	at Sea															
Nov 28	GB															
Dec 4	at Cin															
Dec 11	Was															
Dec 18	at Bal															
Dec 22	NYG															
Jan 1	Dal															
Totals			6/1	28	3	31	0.0	0	0	0		5	0	0	232	62%

CAREER HIGHS Tackles 8 9/25/16 vs. Pit. KDs 1 5x - 10/23/16 vs. Min.

PERSONAL - Cont.

- Began playing football when he was 12 as a defensive end for the Oak Cliff Titans. Moved to WR and QB before switching to the secondary as a junior in high school
- Mother is Kisa Mills. Has an older brother, Jaquan
- Has one dog: a Morkie named Baby
- Majored in sports administration at LSU. Has one semester left and plans on completing his degree following his rookie year
- Twitter: **@Mills_Island**; Instagram: **@thereal_jmills**

COLLEGE HIGHLIGHTS

- Played in seven games as a senior in 2015 after breaking his ankle in the preseason. Was a first-team All-America selection by *CBS Sports* after finishing the season with 30 tackles, one sack and three pass breakups
- Started 12 games at safety and one at nickelback as a junior in 2014, and tallied 62 tackles, three tackles for loss, one interception and five pass breakups
- Picked up 67 tackles, three sacks and three interceptions over his 13 starts as a sophomore in 2013. His interception total tied for the team lead
- Earned 2012 Freshman first-team All-America honors after starting all 13 games at CB and finishing fourth on the team with 57 total tackles, while adding two interceptions and five pass breakups

TRANSACTIONS

2016 Drafted by PHI in 7th round ... signed 4-year contract

71 T JASON PETERS

Height: 6-4 VITALS Weight: 328 Date Of Birth: January 22, 1982 Hometown: Queen City, TX HS: Queen City College: Arkansas NFL Experience: 13th Year

Acquired: Trade-Buffalo (2009) Draft Pick: Undrafted

PRO BOWLS BY EAGLES TACKLES

6

3

3

3

Jason Peters Bob Brown Frank Kilroy Tra Thomas

MOST PRO BOWLS EAGLES HISTORY

Chuck Bednarik	8
Reggie White	7
Brian Dawkins	7
Donovan McNabb	6
Jason Peters	6
Pete Pihos	6

THREE-STEP DROP

First jersey owned: Shaquille O'Neal, Orlando Magic Funniest Eagles: Donnie Jones and Jon Dorenbos First job: Working the grill at Wendy's in Atlanta, TX. "After practice, I would ride three miles on my bike to work and made \$140/week" If he could play another sport, what postion/team: Pitcher, N.Y. Yankees

Best player ever lined up against: Dwight Freeney. "He'll change the whole game around if you can't block him"

Talent he'd like to have: To be an engineer for Microsoft and invent something as impactful as the Internet

Pro Bowls: 2008, 2009, 2010, 2011, 2012, 2014, 2015, 2016

To get a big guy playing tackle that can pass protect like he does and work his way down the field, God didn't create many people like him.¹¹

- NBC Sunday Night Football analyst Cris Collinsworth

In 2000, he was a redshirt defensive lineman in college, laboring on Arkansas' scout team. In 2004, he was a rookie free agent tight end just looking for playing time in Buffalo. Now, he is a eight-time Pro Bowl and six-time All-Pro offensive tackle who is building his resume for a spot in the Pro Football Hall of Fame. In between is the remarkable story of Jason Peters, who is regarded by many experts as the best left tackle in the game, and who has anchored the Eagles offensive line since being acquired in a trade from Buffalo in 2009. Peters was rewarded with a five-year contract following the 2013 season that will keep the tackle in Philadelphia through 2018.

CAREER HIGHLIGHTS

- With his eighth Pro Bowl selection and sixth as an Eagle in 2015, Peters has garnered the secondmost Pro Bowl nods by an offensive lineman in team history behind Chuck Bednarik (eight), who did so as a two-way player at center and linebacker
- Earned Pro Bowl honors in five consecutive seasons (2007-11) and All-Pro honors following the 2007, '08, '10, '11, '13 and '14 campaigns
- Joined Frank "Bucko" Kilroy (1953-55) as the only two offensive linemen in franchise history to earn a Pro Bowl berth in three consecutive years
- Since Peters' first Pro Bowl selection in 2007, only Cleveland's Joe Thomas (eight) has been selected to as many Pro Bowls as a tackle
- Has two career touchdowns: Blocked a punt and recovered it in the end zone (12/19/04 at Cin.) and caught J.P. Losman's first career TD pass (9/11/05 vs. Hou.)

	PETERS CAREER SERVICE												
F	Regular Seaso	n		Playoffs									
Year	Team	GP/GS	Year	Team	GP/GS								
2004	Buffalo	5/1	2009	Philadelphia	1/1								
2005	Buffalo	16/10	2010	Philadelphia	1/1								
2006	Buffalo	16/16	2013	Philadelphia	1/1								
2007	Buffalo	15/15	Totals		3/3								
2008	Buffalo	13/13	<u>Starts b</u>	y position: 2004	4: 1 at TE,								
2009	Philadelphia	15/15		at TE, 9 at RT, 2									
2010	Philadelphia	13/13	, i	LT, 2007: 15 at , 2009: 15 at LT	'								
2011	Philadelphia	14/14), 2010: 13 at LT									
2012	Philadelphia	0/0	in playo	ffs), 2011: 14 at	LT, 2013:								
2013	Philadelphia	16/16		(1 at LT in playo	-								
2014	Philadelphia	16/16		6 at LT; 2015: 14									
2015	Philadelphia	14/14	First NFL game: 11/14/04 at NE										
2016	Philadelphia	6/6	First NF	• L start : 12/19/0)4 at Cin.								
Totals		159/149											

PETERS' CAREER SERVICE

71 T JASON PETERS



Peters started a collection of Jordans in 2006 and now has a collection of over 2,500 that he neatly displays in one closet in his home. His personal favorites are the "black and red 13's"

BIRDSEED

- Originally signed with the Buffalo Bills in 2004 as a rookie free agent tight end with a signing bonus of \$5,000. Peters went undrafted despite an impressive workout at the NFL Scouting Combine, including a 4.8 time in the 40-yard dash. Credits the draft-day snub with giving him extra motivation
- Credits former Bills coach Mike Mularkey for his career-changing switch from tight end to tackle in 2005. "Offensive line was one of our weak points and I remember wanting to get on the field any way I could. Coach Mularkey told me about it and Mouse (O-line coach Jim McNally) and I got to work."
- Was once taken out of a baseball game as a 9-year old after the umpire and opposing coach were convinced he was too old to play. "I struck out 9 batters in the first three innings. My mother had to go home and get my birth certificate before I was allowed back in the game. After I did, I hit a home run."

PERSONAL

- Single and resides in South Jersey and in Atlanta, TX. Has a son, Jayshaun, who plays football, baseball, and basketball. "He's 12 years old and he made the all-star team in all three sports," said his proud father
- Mother Teledeo (pronounced Toledo) Simington and stepfather lvory Simington. Has two sisters, Ivy and Chrissy
- Jason is quick to name his mother as the hero in his life, "My mom means everything to me. I definitely wouldn't be where I am today without her. She worked multiple jobs so she could provide for us. In the last year or so she lost over 100 pounds before undergoing two knee replacement surgeries. Now she's doing so much better. She continues to be such a big inspiration to me"
- Attended Queen City (TX) High School, earning All-District and All-Area honors as a defensive end. Also lettered in basketball, averaging 18.4 points per game to garner All-District and All-Area honors
- Owns anywhere from 10-15 cars and loves taking the time to get dirty under the hood to fix them up. His prized possession, though, is a PS Freightliner. "I use it to tow my camper and my other cars. I taught myself how to drive it."
- Lists dominoes, fishing, camping in Texas and DJing as hobbies. Also took up golf a few offseasons ago
- Favorite teams/athletes growing up: Buffalo Bills, Texas Rangers and Bruce Smith
- Began playing football as a 10-year-old offensive and defensive lineman for the Queen City Bulldogs

CUSTOM WHEELS



Peters owns a business in Shreveport, LA, named Greedy Boy Customs. "We do custom car work or on really anything with wheels," said Peters. "We've actually done work on a few golf carts." ... Thanks to his grandfather, Dallas Wiggins, buying and restoring cars has been a passion in Jason's life. "He used to take all these old cars and fix them up. When I was little, I was always hanging around watching him and my uncle, and I got hooked."

- An avid fisherman, Peters' most memorable catch was a 14pound bass from a boat on a lake in Arkansas. "Me and about eight of my teammates would fish all the time in college. As soon as we got done with practice, we would go."
- Majored in vocational education
- Full name: Jason Raynard Peters

2014 HIGHLIGHTS

- Named second-team All-Pro by The Associated Press
- Garnered All-NFC honors from the Pro Football Writers of America
- Earned his seventh trip to the Pro Bowl and is the first offensive tackle in team history to earn five-plus Pro Bowl selections. Since earning his first bid in 2007, the only offensive tackle with more Pro Bowl selections is Cleveland's Joe Thomas (eight)
- Named to the USA Football All-Fundamentals team, an annual team comprised of 26 NFL players who exhibit exemplary football techniques for young players to emulate
- Helped the Eagles generate 6,348 total yards of offense: the fifth-most in the NFL. Also paved the way for LeSean McCoy, who ranked third in the NFL with 1,319 rushing yards

2013 HIGHLIGHTS

- Earned first-team All-Pro honors for the second time and garnered his sixth Pro Bowl selection after starting all 16 games
- Was part of an offensive line that helped block for the NFL's leading rusher, LeSean McCoy, who finished with a franchise-best 1,607 rushing yards
- Helped the Eagles set a team record with 442 points scored (broken in 2014) and 6,676 total net yards

2011 HIGHLIGHTS

- Earned first-team All-Pro honors for the first time in his career. Also earned his fifth straight Pro Bowl selection after starting 14 games at left tackle
- Tabbed as a Pro Football Weekly/PFWA All-NFL performer
- Was part of an offensive line that received the Madden Protector Award at NYG (11/20) and vs. Dal. (10/30). This award is given each week of the regular season to the NFL's top performing offensive line and recognizes the fundamental role offensive linemen play in their teams' success

73 G ISAAC SEUMALO

Height: 6-4 VITALS Weight: 303 Date Of Birth: October 29, 1993 Hometown: Corvallis, OR HS: Corvallis College: Oregon State NFL Experience: Rookie Draft Pick: D3-16 (79th overall) by Philadelphia

DID YOU KNOW?

Isaac's father, Joe Seumalo, was teammates with Eagles Head Coach Doug Pederson when the two played for the Rhein Fire of NFL Europe in 1995.

COLLEGE ACCOLADES

2015: All-Pac-12 Honorable Mention Pac-12 All-Academic First Team 2013: All-Pac-12 Second Team Pac-12 All-Academic First Team Capital One Academic All-District 2012: All-Pac-12 Honorable Mention Phil Steele Freshman All-America

SEUMALO'S CAREER SERVICE

Regular Season								
Year	Team	GP/GS						
2016	Philadelphia	0/0						
Totals		0/0						

THREE-STEP DROP

Family ties: Is the son of Joe Seumalo, who played

college football at Hawaii and is now the D-line coach at Arizona State. Joe played professionaly in NFL Europe and the CFL Players he models his game after: Falcons C Alex Mack, G Andy Levitre Favorite moment as a sports fan: Hawaii's run to the 2008 Sugar Bowl If he could play another sport: Ping pong

First job growing up: Would get up at 3 a.m. to deliver newspapers in the neighborhood

Favorite meal: Any Hawaiian dish

Favorite TV show: Big fan of *It's Always Sunny in Philadelphia*. "If I could meet those guys, that'd be crazy."

He's a guy who can play all five positions...He's incredibly smart, the son of a coach, and someone we had targeted all along...The tape separated him for us. When you watch the tape, [he has the] ability to play at the point of attack and to play in space. [He's an] intelligent guy.¹¹

-Eagles Executive V.P. of Football Operations Howie Roseman

A versatile offensive lineman out of Oregon State, Isaac Seumalo was drafted by the Philadelphia Eagles in the third round of the 2016 NFL Draft. Seumalo (pronounced Say-u-mah-low), made 37 starts for the Beavers during his career, opening 23 contests at center, nine at right guard, three at left tackle and two at right tackle. A standout at Corvallis (OR) High School, Seumalo was rated as the No. 2 offensive lineman in the nation by *SuperPrep*.

BIRDSEED

- Numerous members of the Seumalo family have ties to Oregon State athletics. Isaac's brother, Andrew, is currently a grad assistant for the Beavers and played defensive tackle for OSU from 2009-2012. Isaac and Andrew teamed up for one season when Isaac was a freshman and Andrew was a senior. The lone daughter in the family, Isaac's sister Jessi plays volleyball for the Beavers. The family tree ties to OSU start with Isaac's father, Joe, who coached football at OSU and is currently the defensive line coach at Arizona State
- A former defensive lineman at Hawai'i, Joe Seumalo enjoyed a professional playing career for the Calgary Stampeders, Ottawa Roughriders and the Edmonton Eskimos of the CFL, and the Rhein Fire of NFL Europe

COLLEGE HIGHLIGHTS

- Made 37 career starts at Oregon State, opening contests at every position on the offensive line except for left guard
- Sat out the 2014 season while recovering from a foot injury, but returned to the field as a redshirt junior in 2015 and went on to start all 12 games for the Beavers (nine at RG, three at LT). Prior to the season, was named to the Outland Trophy and Rotary Lombardi Award watch lists and finished the year with All-Pac-12 Honorable Mention and Pac-12 All-Academic First team honors
- Started 10 games at center and two games at RT as a sophomore in 2013, earning Pac-12 All-Conference Second Team honors, while also being named to the Capital One Academic All-District team and the Pac-12 All-Academic First Team
- In 2012, became the first freshman starting center for Oregon State since Roger Levasa in 1978. Was just one of two true freshmen in the country to start their team's season opener at center. Earned All-Pac-12 honorable mention and was named Freshman All-America by *Phil Steele* and *CBSSports.com*

28 RB | WENDELL SMALLWOOD



THREE-STEP DROP

In any other sport, what position would you play and what team:

Shooting guard for the Philadelphia 76ers

Player he tries to model his game after: Marshall Faulk

Pre-game ritual: Make myself throw up. "I don't like anything in me"

Three favorite throwback jerseys: Brian Westbrook, Eagles; Michael Vick,

Falcons; Michael Jordan, North Carolina

Biggest Pet Peeve: The sound of a chalkboard

Favorite TV show: Martin

First Job: Counselor at the YMCA

Favorite quote: "Do you not know that in a race all the runners run, but

only one gets the prize? Run in such a way as to get the prize"

- Corinthians 9:24

Here is a guy I think can be explosive; has shown some explosiveness. I really like the fact how he catches the football out of the backfield. I think that is something that is just a gift that he has. He's a natural; a natural pass catcher.¹⁹

-Eagles head coach Doug Pederson

A native of nearby Wilmington, DE, and a fan of the Eagles during his childhood, Wendell Smallwood joined his hometown team after being selected in the 5th round of the 2016 draft from West Virginia. In 2015, Smallwood was named WVU's offensive player of the year and earned All-Big 12 second-team honors after setting career highs with 1,519 yards and 12 touchdowns on 238 carries (6.4 avg.).

2016 HIGHLIGHTS

- Registered an 86-yard kickoff return TD at Was. (10/16). Was the Eagles' first kickoff return TD since Josh Huff on 11/23/14 vs. Ten. (107 yards). In 2016, Smallwood and Huff (98-yard kickoff return TD vs. Min. on 10/23) became the first duo in Eagles history and the fifth in the NFL since the 1970 merger to produce kickoff return TDs in consecutive weeks
- Led the team with 17 carries for 79 yards (4.6 avg.), including a 1-yard TD, the first of his NFL career. His 79 yards were the most by an Eagles rookie since Bryce Brown on 12/2/12 at Dal. (169 yards)
- Combined for 16 yards on two carries and returned a kickoff for a career-high 30 yards in the *Monday Night Football* victory at Chi. (9/19)
- Appeared in his first NFL game in the season debut vs. Cle. (9/11). Returned a kickoff for a team-high 23 yards and had one carry on offense

BIRDSEED

- Grew up a fan of the Eagles in nearby Wilmington. One of his favorite games he attended was the Eagles-Packers playoff game on January 11, 2004 when he witnessed the Eagles' 4th and 26 conversion that led to a comeback win in overtime.
- His favorite Eagle all-time was Duce Staley, who now serves as his position coach. "I was star-struck at the combine after meeting him. I even asked for a picture with him"

PERSONAL

- Son of Nichelle Barber and Wendell Smallwood. He has a pit bull named Prince
- Played his first three high school seasons at Red Lion Christian Academy in Bear, DE, before finishing high school at Eastern Christian Academy in Elkton, MD
- Began playing football as a fullback and guard for the Claymont (DE) Falcons as a seven-year old
- Names fishing as his primary hobby
- Grew up a fan of all the Philadelphia pro teams as well as Floyd Mayweather
- Majored in criminology at West Virginia with a minor in communications
- Twitter: **@WSmallwood28**

28 RB | WENDELL SMALLWOOD

	SMALLWOOD'S CAREER STATISTICS														
RUSHING RECEIVING								OFF SNAPS							
Year Team GP/GS Att Yds Avg Lg TD No Yds Avg Lg TD								TYS	No	Pct					
2016	Philadelphia	6/0	28	115	4.1	14	1	1	14	14.0	14	0	129	47	12%
Totals		6/0	28	115	4.1	14	1	1	14	14.0	14	0	129	47	12%
	ADDITIONAL CAREER STATISTICS														
Kick Re	Kick Returns: 3-139 (46.3 avg.), TD														

2016 GAME-BY-GAME STATISTICS RUSHING RECEIVING **SNAPS** Date Орр W/L GP/GS Att Yds Avg Lg TD No Yds Avg Lg TD TYS No Pct Sep 11 Cle W 1/0 1 1.0 1 0 0 0 0 2 3% 1 1 ------W 1/0 2 16 8.0 11 0 0 0 16 5 7% Sep 19 at Chi 0 _ _ _ _ ---17 37% Sep 25 Pit W 1/0 79 4.6 14 1 0 0 ___ ---0 79 24 Oct 9 at Det 1/0 0 0 0 0 0 ___ ---0 0 1 2% L ---Oct 16 at Was L 1/0 4 6 1.5 7 0 1 14 14.0 14 0 20 10 19% Oct 23 W 1/04 13 33 4 ۵ 0 0 0 13 5 9% Min ___ ---Oct 30 at Dal at NYG Nov 6 Nov 13 Atl Nov 20 at Sea Nov 28 GB Dec 4 at Cin Dec 11 Was Dec 18 at Bal Dec 22 NYG Dal Jan 1 Totals 6/0 28 115 4.1 14 1 1 14 14.0 14 0 129 47 12%

COLLEGE HIGHLIGHTS

- Appeared in 38 games with 22 starts for the West Virginia Mountaineers and finished his three-year college career with 425 carries for 2,462 yards (5.8) and 12 touchdowns. Despite playing just three seasons, finished his career ranked ninth all time on the school's rushing list
- Compiled 68 career receptions for 618 yards (9.1 avg.), finishing fifth all-time among running backs in school history in both receptions and yards
- Enjoyed a breakout year as a junior in 2015 and was named West Virginia's offensive player of the year after leading the Big 12 in rushing yards with the fourth-highest single-season rushing total in school history (1,519). Was also named second-team All-Big 12 by the Associated Press
- Played in 13 games with nine starts as a sophomore in 2014 and finished the season with 722 yards and two scores on 148 carries (4.9 avg.). His 31 receptions tied for the fifth-most in a single season by a running back in West Virginia annals
- As a freshman in 2013, played in 12 games and rushed 39 times for 221 yards (5.7 avg.) and one score. As a kick returner, racked up 541 yards on 30 returns (18.3 avg.)

TRANSACTIONS

2016 Drafted by PHI in 5th round ... signed 4-year contract

37 CB C.J. SMITH

VITALS

Height: 5-11 Weight: 189 Date Of Birth: May 10, 1993 Hometown: Burnsville, MN HS: Burnsville College: North Dakota State NFL Experience: Rookie Acquired: RFA (2016)



THREE-STEP Drop

If he could play another sport, what team/position: SG, Timberwolves Three favorite throwback jerseys: Randy Moss, Vikings; Tom Brady, Patriots; Lionel Messi, Argentina Biggest pet peeve: People who tap their feet Hobbies: Video games (*Call of Duty*), going out on the lake, movies Bucket list: Attending the World Cup First job: Employee at McDonald's If he could be any superhero, he would be: The Flash Favorite meal: Seafood, especially shrimp Favorite athletes/teams: Marshall Faulk, LeBron James, Minnesota Vikings Favorite movie: *The Incredibles* Favorite TV show: *Game of Thrones* After originally signing with the Eagles as a rookie free agent following the 2016 NFL Draft, C.J. Smith was signed to the Eagles 53-man roster on October 13, 2016. Smith led the Missouri Valley Football Conference (MVFC) in pass breakups in back-toback seasons (2013-14), finishing his career ranked fourth in FCS history with 57 passes defensed. The senior team captain played in 58 games (44 starts) for the Bison and recorded 139 tackles and eight interceptions.

BIRDSEED

• While his parents played an influential role in his life growing up, C.J. had another mentor along the

way who helped him develop as a football player. Chris Rogers, an undrafted rookie from Howard University who signed with the Vikings in 1999, met C.J. in middle school and they have kept in touch ever since



COLLEGE HIGHLIGHTS

- A three-year starter for North Dakota State, rounded out his career ranked second in school annals and fourth in FCS history with 57 passes defensed. Tallied career numbers of 139 tackles and eight interceptions in 58 total games (44 starts)
- A senior team captain in 2015, earned All-MVFC first-team honors after leading the conference and ranking eighth in the FCS with 1.54 passes defended per game. His 20 passes defended (16 pass breakups, four interceptions) ranked fourth in NDSU single-season school history. Started all 13 games and totaled 38 tackles and one sack
- Started 15 games as a junior in 2014, ranking first in the conference with 18 pass breakups, while contributing a career-best 47 tackles
- Earned All-MVFC honorable mention accolades in 2013, as he led the conference with 15 pass breakups and compiled 42 tackles and three INTs
- As a redshirt freshman in 2012, contributed on special teams and racked up 12 tackles on defense

PERSONAL

- Started out playing soccer and did not begin playing football until the fifth grade
- Always wanted to have the ability to draw
- A three-year starter at Burnsville (MN) HS, was recognized as the South Suburban Conference Offensive POY. Also picked up all-conference honors after rushing for 1,700 yards and adding 16 TDs
- Was also a member of the basketball team
- Earned his degree from NDSU in sports management with a minor in business administration
- Hopes to pursue a graduate degree in education
- Son of Charles Smith and Jackie McQuerry. Has two sisters, Jasmine and Chasity

TRANSACTIONS

2016	Signed by PHI as a rookie free agent
9/4/16	Waived by PHI
9/5/16	Signed by PHI to the practice squad
10/13/16	Signed by PHI to 53-man roster

Favorite musical artist: J. Cole Favorite Halloween costume from his childhood: The red Power Ranger



CB C.J. SMITH

	SMITH'S CAREER STATISTICS																	
	TACKLES PASS DEFENSE FUMBLES DEF SNAPS S									ST								
Year	Team	GP/GS	Total	Solo	Asst	TFL	Sacks	Int	Yards	Lg	TD	KD	FF	FR	Yards	Played	Pct	Т
2016	Philadelphia	0/0	0	0	0	0	0.0	0			0	0	0	0	0	0	0%	0
Totals		0/0	0	0	0	0	0.0	0			0	0	0	0	0			0

			2	016 (GAMI	E-BY	-GA	ME S	TAT	ſIST	ICS					
Date	Орр	W/L	GP/GS	S	Α	TT	Sac	Hur	Int	Yds	Lg	KD	FF	FR	Snaps	Pct
	SIGNED TO EAGLES 53-MAN ROSTER FROM THE PRACTICE SQUAD (10/13/16)															
Oct 16	Oct 16 at Was L 0/0 INACTIVE															
Oct 23	Min	W	0/0						IN	ACTI	/E					
Oct 30	at Dal															
Nov 6	at NYG															
Nov 13	Atl															
Nov 20	at Sea															
Nov 28	GB															
Dec 4	at Cin															
Dec 11	Was															
Dec 18	at Bal															
Dec 22	NYG															
Jan 1	Dal															
Totals			0/0	0	0	0	0.0	0	0	0		0	0	0	0	0%

DE | MARCUS SMITH 90

Height: 6-3 VITALS Weight: 251

Date Of Birth: March 31, 1992 Hometown: Columbus, GA HS: Hardaway (Columbus, GA) **College:** Louisville NFL Experience: 3rd Year Draft Pick: D1-14 (26th overall) by Philadelphia

LOUISVILLE RANKINGS

SINGLE-SEASON SAC	KS
1. Elvis Dumervil (2005)	20.5
2. Joe Johnson (1993)	17

- 3. Dewayne White (2001) 14.5
- 4. Marcus Smith (2013)

CAREER SACKS

- 5. Mike Flores (1987-90)
- 6. Joe Johnson (1991-93)
- 7. Marcus Smith (2010-13)

HONORS AND **AWARDS COLLEGIATE**

1st-team All-American 2013 2013 AAC Def. POY **1st-team All-AAC** 2013

> THREE-STEP DROP

If he could play another sport, what team/position: SG, Atlanta Hawks Three favorite throwback jerseys: Michael Vick, red Falcons jersey;

Michael Jordan, red Bulls #45 jersey; Michael Jordan, Wizards **Biggest pet peeve: Being ignored**

Left starstruck: After meeting Jay-Z at the 2014 Made In America Festival Three items needed on deserted island: Bible, food and water If he could be any superhero, he would be: The Flash Nicknames: Duce, Big Marcus and Money Marc

A unique favorite meal: An egg and bacon breakfast sandwich with mavonnaise

Favorite movie: Bad Boys II

Favorite TV shows: Fresh Prince of Bel Air and Martin Favorite musical artists: LeCrae, J. Cole, Jay-Z, Kanye West Favorite Philly restaurants: Prime Stache and Marathon Favorite hometown restaurants: J.R. Crickets and Zaxby's

He's an outstanding person with great character and an unbelievable voung man, and that's why I feel like he's only going to get better and better, because he's going to be willing to learn, and he's one of those guys who will put the time in."

- Former Louisville Head Coach Charlie Strong

The Eagles first-round draft choice in 2014, Marcus Smith transformed himself from a dual-threat high school quarterback to the AAC Defensive Player of the Year as a senior linebacker at Louisville. A native of Columbus, GA, the long-armed and athletic Smith garnered USA Today second-team All-America honors in 2013 after amassing 14.5 sacks. Originally recruited to Louisville as a guarterback, Smith made the switch to the defensive side of the ball as a freshman and went on to finish seventh in school history with 24 career sacks.

BIRDSEED

15

27

25

24

- Volunteers his time to the M2 Foundation, a charity organization that supports the sustainable transformation of individuals and the community through the advocacy of mindful-living. Smith specifically focuses his efforts on single mothers, as his sister is a single mom of three children. Follows in the footsteps of former NFL RB Warrick Dunn who also assists single-parent families through his Warrick Dunn Charities organization
- While attending a T.I. performance in Atlanta, Smith ran into a casting director who initiatied an unprompted conversation about movie auditions. After getting some information on the process, Smith inquired about a role in the 2016 film, Barbershop 3. Smith auditioned for the part and ultimately landed it, but later declined the offer so that he could stay in Philly for the weeks leading up to OTAs. Would like to pursue another movie role at some point given his positive experience during the audition period

2015 HIGHLIGHTS

- Sacked Giants QB Eli Manning for a 5-yard loss at NYG (1/3), giving him his second sack in three games
- Registered a half sack of Cardinals QB Carson Palmer vs. Ari. (12/20), notching his first-career QB takedown

PERSONAL

- Has spent some of his offseasons working out with Aaron Donald, Colin Kaepernick, Martellus Bennett and Bud Dupree
- Favorite personal sports moment was when he threw a game-winning, 65-yard TD at the buzzer on a trick play against Jones County High School
- Fondly looks back on a number of Philadelphia sports memories while growing up in Columbus, GA. The two that he particularly remembers are the Sixers NBA Finals run in 2000-01 and the Eagles Super Bowl XXXIX appearance

DE | MARCUS SMITH

	SMITH'S CAREER STATISTICS																	
	TACKLES PASS DEFENSE FUMBLES DEF SNAPS									ST								
Year	Team	GP/GS	Total	Solo	Asst	TFL	Sacks	Int	Yards	Lg	TD	KD	FF	FR	Yards	Played	Pct	Т
2014	Philadelphia	8/0	1	0	1	0.0	0.0	0	0	0	0	0	0	0	0	68	6%	0
2015	Philadelphia	13/0	7	2	5	1.5	1.5	0	0	0	0	0	0	0	0	126	10%	3
2016	Philadelphia	6/0	4	3	1	2.0	0.0	0	0	0	0	0	0	0	0	68	18%	0
Totals		27/0	12	5	7	3.5	1.5	0	0	0	0	0	0	0	0			3

	2016 GAME-BY-GAME STATISTICS												
Date	Орр	W/L	GP/GS	S	Α	TT	Sac	Hur	KD	FF	FR	Snaps	Pct
Sep 11	Cle	W	1/0	0	0	0	0.0	0	0	0	0	6	12%
Sep 19	at Chi	W	1/0	0	0	0	0.0	0	0	0	0	12	23%
Sep 25	Pit	W	1/0	0	1	1	0.0	0	0	0	0	13	22%
Oct 9	at Det	L	1/0	1	0	1	0.0	0	0	0	0	8	13%
Oct 16	at Was	L	1/0	0	0	0	0.0	1	0	0	0	11	15%
Oct 23	Min	W	1/0	2	0	2	0.0	0	0	0	0	18	24%
Oct 30	at Dal												
Nov 6	at NYG												
Nov 13	Atl												
Nov 20	at Sea												
Nov 28	GB												
Dec 4	at Cin												
Dec 11	Was												
Dec 18	at Bal												
Dec 22	NYG												
Jan 1	Dal												
Totals			6/0	3	1	4	0	1	0	0	0	68	18%

PERSONAL - Cont.

90

- Chose to attend Louisville because of then-head coach Charlie Strong. After leaving his post at Florida in 2009 as the program's defensive coordinator, Strong made it a point to recruit Smith after accepting the head coaching position at Louisville
- Claims that O-linemen Trent Williams and Jonathan Cooper have been the best players he has lined up against
- Follows some of the game's top pass rushers, including Connor Barwin, Von Miller, Kahlil Mack, DeMarcus Ware, Clay Matthews, Bruce Irvin, Michael Bennett and Cliff Avril. Grew up watching the likes of Michael Jordan, Michael Vick and Vince Young
- As a standout basketball player, was on the same AAU team as Steelers LB Jarvis Jones. In fact, all five starters on the squad went on to play football for Divison-I schools
- Played quarterback at Hardaway (GA) High School where he was selected to the 2009 AAA All-Region second team as a quarterback, throwing for more than 1,800 yards and 14 touchdowns. Added 227 yards and four touchdowns on the ground
- Son of Marcus Smith, Sr. and Elba Wilson. Marcus works in the maintenence department at Kodak and Elba works in customer service for both Kudzu and The Game. His mother was a student-athlete at Walter State College, who played point guard for the school's basketball team

THE RIGHT SWITCH



Since he was five years old, Marcus Smith played one position - quarterback. "I was a dual threat growing up," said Marcus. "I never played anything else." Shortly after going to Louisville, the coaches approached him about switching over to defense. In just the fourth year of his life playing defense, Marcus erupted his senior season as he racked up 14.5 sacks en route to being named the AAC Defensive Player of the Year. "I've always been a team guy, do whatever the team needs me to do. It was the best decision I ever made."

- Earned his degree in communications
- Follow Marcus on Twitter: @MoneyMarcc91

2014 HIGHLIGHTS

 Saw his first action as a pro vs. Was. (9/21), appearing on special teams and at inside linebacker

• Has an older sister, Jasmine

43 RB DARREN SPROLES

Height: 5-6 Weight: 190 Date Of Birth: June 20, 1983 Hometown: Olathe, KS HS: Olathe North College: Kansas State NFL Experience: 12th Year Acquired: T-NO-2014 Draft Pick: D4-05 (130th overall) by San Diego



RECEIVING STATS SINCE 2007

Receiving Touchdowns: 29 (1st among NFL RBs) Receiving Yards: 4,356 (1st among NFL RBs) Receptions: 487 (2nd among NFL RBs)

NFL CAREER ALL-PURPOSE YARDAGE LEADERS

6. Marshall Faulk (1994-2005)19,1907. Steve Smith Sr. (2001-present)18,6918. LaDainian Tomlinson (2001-11)18,4569. Darren Sproles (2005-present)18,386

WEEKLY NFL ACCOLADES

NFC Special Teams POW (9/27/15 at NYJ) NFC Special Teams POW (11/10/14 vs. Car.) NFC Special Teams POW (9/28/14 at SF) NFC Offensive POW (9/15/14 at Ind.) AFC Special Teams POW (11/11/07 vs. Ind.)

THREE-STEP DROP

If he could play another sport, what team/position: PG, Chicago Bulls Three favorite throwback jerseys: LaDainian Tomlinson, Chargers; Steve Atwater, Broncos; Marshall Faulk, Rams Left starstruck: Meeting Michael Jordan at NBA All-Star Weekend in Houston

Biggest pet peeve: Liars Talent he'd most like to have: Ability to play drums Actor that would play him in a movie: Omar Epps If he could be any superhero, he would be: Batman First job: Working on the assembly line at Culligan Water Hobby: Golfing Favorite team growing up: Kansas City Chiefs Favorite meal: Grandma's fried chicken Favorite TV show: *The Wire*

Pro Bowl: 2015, 2016

One of the most versatile weapons in the NFL, the Eagles acquired Darren Sproles in a trade with the New Orleans Saints and signed the back to a twoyear extension during the 2014 offseason. In July 2016, Sproles signed his second Eagles contract: a one-year extension that will keep him in Philadelphia through 2017. The multi-dimensional threat at running back, receiver and returner has led the NFL in all-purpose yards since 2007 and all running backs in receiving touchdowns and receiving yards during that span. One of the league's premier return men since entering the league as a fourth-round pick of the Chargers in 2005, Sproles has nine career return touchdowns on both punts (seven) and kickoffs (two).

CAREER HIGHLIGHTS

- Leads the NFL with 16,690 all-purpose yards since 2007 and is 2nd among all active players in the category with 18,386 all-purpose yards, trailing only Steve Smith, Sr. (18,691)
- Ranks 7th in NFL history in combined kick and punt return yards (11,020) and 8th in kick return yards (8,350)
- Boasts 9 career return TDs (7 punts and 2 kickoffs), which ranks tied for 6th all-time and tied for 2nd among active players with Jacoby Jones, while trailing only Devin Hester (19). His 7 career punt return scores are tied for 7th in NFL history
- Ranks 12th in NFL history among running backs with 29 career receiving touchdowns
- One of the NFL's premiere threats catching the ball out of the backfield, leads all NFL RBs since 2007 in receiving touchdowns (29) and receiving yards (4,356), while ranking 2nd in receptions (487)
- Is one of just four players in NFL history with at least two games with both a punt return touchdown and rushing touchdown in the same contest, joining Gale Sayers, Ockie Anderson and Curly Oden
- Is the only player in NFL history to record 15plus rushing touchdowns (19), 25-plus receiving touchdowns (29) and 5+ punt return touchdowns (7) over the span of his career
- Ranks tied for 1st in Eagles history in punt return touchdowns with 4, along with WR DeSean Jackson. Is the only player in team history to have multiple seasons with at least 2 punt return scores
- Earned second-team AP All-Pro and Pro Bowl honors as a punt returner in 2014 after leading the NFL in punt return average (13.0), punt return yards (506) and tying for the lead in TDs (two)
- Set an NFL postseason record with 15 catches for 118 yards in a NFC Divisional game at SF (1/14)

2016 HIGHLIGHTS

- Combined for a team-high 74 all-purpose yards at Det. (10/9) and led the Eagles with 45 rushing yards on 5 carries (9.0 avg.)
- Totaled 128 yards and one TD on six receptions, including a 73-yard TD, in the 34-3 win vs. Pit. (9/25). Was the 2nd-longest catch of his NFL career and longest by an Eagles RB since Herschel Walker on 9/4/94 (93 yards)

RB | DARREN SPROLES

2016 HIGHLIGHTS - Cont.

- Led the team in rushing yards (40) and rush attempts (12) and added eight yards on two receptions in the win at Chi. (9/19)
- Totaled 59 yards on four punt returns vs. Cle. (9/11), including a 40-yard punt return in the first quarter. Surpassed Bosh Pritchard (975) for the fifth-most punt return yards (1,011) in Eagles history

PERSONAL

43

- A two-time all-state, all-metro and all-Sunflower league selection at Olathe (KS) HS, where he finished his career with 79 touchdowns and 5,230 rushing yards
- As a senior, helped lead the school to its fourth state championship in five years
- Named Kansas Player of the Year by USA Today and earned a spot in the Kansas Hall of Fame as a senior
- He and his wife, Michel, have two daughters, Devyn and Rhyan
- Son of Annette and Larry Sproles. Larry was a running back at MidAmerica Nazarene University. Said Darren: "My dad definitely was the one who got me into football. He had the same type of build as me, same type of player. He was shifty, quick and did a lot of things coming out of the backfield, just like me."
- Has a younger brother, Terrance
- Earned his degree in criminal justice

2015 HIGHLIGHTS

- Earned Pro Bowl honors as a return specialist for the secondconsecutive season after leading the league in punt return yards (446) and punt return touchdowns (two) and ranking second in punt return average (11.7)
- Became the only player in Eagles history to have multiple seasons with at least two punt returns for touchdowns, and is one of only three players in team history to have notched multiple punt return TDs in the same season (DeSean Jackson & Brian Westbrook)

	MULTI-TOUCHDOW	N GAN	1ES (1	4)	
Date	Opponent	Rush	Rec.	Return	Total
12/25/09	at Tennessee (W)	2	1	0	3
9/27/15	at New York Jets (W)	1	0	1	2
11/10/14	vs. Carolina (W)	1	0	1	2
11/10/13	vs. Dallas (W)	1	1	0	2
9/30/13	vs. Miami (W)	1	1	0	2
12/9/12	at New York Giants (L)	1	1	0	2
1/7/12	vs. Detroit - NFC WC (W)	2	0	0	2
10/23/11	vs. Indianapolis (W)	1	1	0	2
1/3/09	vs. Ind AFC WC (W)	2	0	0	2
12/28/08	vs. Denver (W)	1	1	0	2
12/4/08	vs. Oakland (W)	0	2	0	2
9/14/08	at Denver (L)	0	1	1	2
12/16/07	vs. Detroit (W)	2	0	0	2
11/11/07	vs. Indianapolis (W)	0	0	2	2

	CAREE	R HIGHS		
Rushes	25	12/16/07 vs. Det.		
Rushing Yds	122	12/16/07 vs. Det.		
Rushing Long	9/7/14 vs. Jax.			
Rushing TDs	2	2x - 1/7/12 vs. Det NFC WC		
	2	2x - 12/25/09 at Ten.		
Receptions 15 1/14/12 at SF - NFC Div.				
Receiving Yds	152	9/15/14 at Ind.		
Receiving Long	81t	9/20/09 vs. Bal.		
Receiving TDs	2	12/4/08 vs. Oak.		
Punt Returns	7	11/15/15 vs. Mia.		
Punt Return Yds	115	12/6/15 at NE		
Punt Return Lg	89t	9/27/15 at NYJ		
Kick Returns	8	10/26/08 at NO		
Kick Return Yds	201	10/26/08 at NO		
Kick Return Lg103t9/14/08 at Den.				

	RETURN TOUCHDOWNS (9)									
Yds	Date	Opponent								
103 (KR)	9/14/08	at Denver (L)								
89 (KR)	11/11/07	vs. Indianapolis (W)								
89 (PR)	9/27/15	at New York Jets (W)								
83 (PR)	12/6/15	at New England (W)								
82 (PR)	9/28/14	at San Francisco (L)								
77 (PR)	10/19/09	vs. Denver (L)								
72 (PR)	9/8/11	at Green Bay (L)								
65 (PR)	11/10/14	vs. Carolina (W)								
45 (PR)	11/11/07	vs. Indianapolis (W)								

	100-YARD RECEIVING GAMES (6)									
Yds	Date	Opponent	Rec	TD						
152	9/15/14	at Indianapolis (W)	7	0						
128	9/16/12	at Carolina (L)	13	0						
124	9/20/09	vs. Baltimore (L)	7	1						
118	1/14/12	at SF - NFC Div. (L)	15	1						
114	9/30/13	vs. Miami (W)	7	1						
104	12/23/12	at Dallas (W)	7	0						

100-YARD RUSHING GAMES (3)												
Yds	Date	Орр	Rushes	TD								
122	12/16/07	vs. Detroit (W)	25	2								
115	12/28/08	vs. Denver (W)	14	1								
105	1/3/09	vs. Ind AFC WC (W)	22	2								

43 RB DARREN SPROLES

								SP	ROLES	5' CAI	REE	R S 1	TATIS	TIC	5											
			RUSHING						REC		PUNT RETURNS							KICK RETURNS								
Year	Team	GP/GS	Att	Yds	Avg	Lg	TD	No	Yds	Avg	Lg	TD	TYS	No	Pct	No	FC	Yds	Avg	Lg	TD	No	Yds	Avg	Lg	TD
2005	San Diego	15/0	8	50	6.3	21	0	3	10	3.3	6	0	60	NA	NA	18	5	108	6.0	23	0	63	1528	24.3	58	0
2006	San Diego	0/0	INJURED RESERVE (ANKLE)																							
2007	San Diego	15/0	37	164	4.4	34	2	10	31	3.1	14	0	195	NA	NA	24	2	229	9.5	45t	1	37	1008	27.2	89t	1
2008	San Diego	16/0	61	330	5.4	37	1	29	342	11.8	66t	5	672	NA	NA	22	12	249	11.3	43	0	53	1376	26.0	103t	1
2009	San Diego	16/2	93	343	3.7	21	3	45	497	11.0	81t	4	840	NA	NA	26	12	183	7.0	77t	1	54	1300	24.1	66	0
2010	San Diego	16/3	50	267	5.3	34	0	59	520	8.8	57t	2	787	NA	NA	24	11	166	6.9	16	0	51	1257	24.6	45	0
2011	New Orleans	16/4	87	603	6.9	36	2	86	710	8.3	39	7	1313	NA	NA	29	19	294	10.1	72t	1	40	1089	27.2	92	0
2012	New Orleans	13/6	48	244	5.1	47	1	75	667	8.9	44	7	911	444	40%	23	14	183	8.0	37	0	18	483	26.8	48	0
2013	New Orleans	15/4	53	220	4.2	38	2	71	604	8.5	48	2	824	357	32%	29	21	194	6.7	28	0	12	225	21.3	32	0
2014	Philadelphia	15/0	57	329	5.8	49t	6	40	387	9.7	57	0	716	337	29%	39	16	506	13.0	82t	2	1	15	15.0	15	0
2015	Philadelphia	16/4	83	317	3.8	27	3	55	388	7.1	35t	1	705	394	34%	38	18	446	11.7	89t	2	1	20	20.0	20	0
2016	Philadelphia	6/2	31	142	4.6	17	0	17	210	12.4	73t	1	352	186	48%	10	5	112	11.2	40	0	1	19	19.0	19	0
Totals		159/25	608	3009	4.9	49t	20	490	4366	8.9	81t	29	7375			282	135	2670	9.5	89t	7	331	8350	25.2	103t	2
										PLA	YOF	FS														
2006	San Diego	0/0										NJUF	RED RE	SERV	/E (AN	KLE)										
2007	San Diego	3/0	4	35	8.8	26	0	3	61	20.3	56t	1	96	NA	NA	5	2	28	5.6	13	0	10	223	22.3	30	0
2008	San Diego	2/1	33	120	3.6	22t	2	10	136	13.6	62t	1	256	NA	NA	5	0	76	15.2	28	0	9	270	30.0	63	0
2009	San Diego	1/0	3	33	11.0	22	0	3	30	10.0	19	0	63	NA	NA	2	1	3	1.5	3	0	2	44	22.0	27	0
2011	New Orleans	2/2	13	54	4.2	17t	2	19	152	8.0	44t	1	206	NA	NA	5	2	33	6.6	13	0	4	92	23.0	28	0
2013	New Orleans	2/0	7	31	4.4	13	0	9	63	7.0	14	0	94	62	42%	3	2	31	10.3	14	0	6	141	23.5	39	0
Totals		10/3	60	273	4.6	26	4	44	442	10.0	62t	3	715			20	7	171	8.6	28	0	31	770	24.8	63	0
		1						ADD	ITION	AL C/	ARE	ER S	TAT	STI	CS _											

Fumbles/Lost: (19/11) - 2005 (3/2), 2007 (1/0), 2008 (3/2), 2009 (3/1), 2010 (3/3), 2013 (2/2), 2014 (2/1), 2015 (2/0)

								2	2016	GAM	E-BY	-GAI	MES	STAT	ISTI	CS											
		RUSHING					RECEIVING					SN	APS	PUNT RETURNS						KICK RETURNS							
Date	Орр	W/L	GP/GS	Att	Yds	Avg	Lg	TD	No	Yds	Avg	Lg	TD	TYS	No	Pct	No	FC	Yds	Avg	Lg	TD	No	Yds	Avg	Lg	TD
Sep 11	Cle	W	1/1	5	12	2.4	6	0	2	24	12.0	15	0	36	38	49%	4	1	59	14.8	40	0	1	19	19.0	19	0
Sep 19	at Chi	W	1/1	12	40	3.3	14	0	2	8	4.0	6	0	48	41	57%	0	3				0	0				0
Sep 25	Pit	W	1/0	2	-1	-0.5	0	0	6	128	21.3	73t	1	127	24	48%	2	0	16	8.0	14	0	0				0
Oct 9	at Det	L	1/0	5	45	9.0	15	0	4	23	5.8	11	0	68	34	56%	1	0	6	6.0	6	0	0				0
Oct 16	at Was	L	1/0	4	20	5.0	11	0	1	4	4.0	4	0	24	23	44%	3	0	31	10.3	14	0	0				0
Oct 23	Min	W	1/0	3	26	8.7	17	0	2	23	11.5	19	0	49	26	45%	0	1				0	0				0
Oct 30	at Dal																										
Nov 6	at NYG																										
Nov 13	Atl																										
Nov 20	at Sea																										
Nov 28	GB																										
Dec 4	at Cin																										
Dec 11	Was																										
Dec 18	at Bal																										
Dec 22	NYG																										
Jan 1	Dal																										
Totals			6/2	31	142	4.6	17	0	17	210	12.4	73t	1	352	186	48%	10	5	112	11.2	40	0	1	19	19.0	19	0

6 K CALEB STURGIS

17

17

17

17

15

15

14

Height: 5-9 VITALS Weight: 192 Date Of Birth: August 9, 1989 Hometown: St. Augustine, FL HS: St. Augustine College: Florida NFL Experience: 4th Year Acquired: FA-15 Draft Pick: D5-13 (166th overall) by Miami



LONGEST FIELD GOAL STREAKS IN EAGLES HISTORY

<u> Player (Year)</u>

Alex Henery (2012)
 Cody Parkey (2014)
 Alex Henery (2011-12)
 David Akers (2009)
 David Akers (2001)
 David Akers (2008)
 David Akers (2004)
 Caleb Sturgis (2016)

LONGEST FIELD GOALS IN EAGLES HISTORY

- 1. Tony Franklin (11/12/79 at Dal.)
- 2. David Akers (9/14/03 vs. NE)
- 3t. Cody Parkey (10/26/14 at Ari.) Tom Dempsey (12/12/71)
- 5t. Caleb Sturgis (9/19/16 at Chi) Caleb Sturgis (11/8/15 at Dal.)

THREE-STEP DROP

Favorite meal: Burrito bowl Favorite TV show: Vikings

If he could play another sport, what position/team: Center mid, Barcelona

59

57

54

54

53

53

Bucket list: Watching the US Men's National Team win a World Cup, and

attending a World Cup match

Pet peeve: Slow golfers

First jobs: Helped a family friend build remote control helicopters for \$10 an hour when he was 16

Favorite team growing up: Jacksonville Jaguars

Favorite TV show: Vikings

Favorite book: Bible

Favorite part about Philly: Great food; enjoys being able to walk everywhere Favorite restaurants in Philly: Saloon, El Camino Originally a fifth-round draft choice of the Miami Dolphins in 2013, Caleb Sturgis was signed by the Eagles following Week 3 of the 2015 regular season and connected on 18-of-22 field goal attempts (81.8%), including two 50-plus yarders in his first seson with the team. A four-year letterman at the University of Florida, Sturgis converted 70-of-88 attempts (79.5%) in his career and was a two-time finalist for the coveted Lou Groza Award (2011, '12).

2016 HIGHLIGHTS

- Has connected on 14 consecutive field goal attempts which ranks as the eighth-longest streak in team history
- Nailed all three of his field goal attempts at Det. (10/9), including his 10th-career 50-plus yarder, and his fourth as an Eagle
- Connected on all three of his attempts, including a 53-yarder at Chi. (9/19), tying for the second-longest field goal of his career and the fifth-longest in team history. It was his 12th career three-FG game

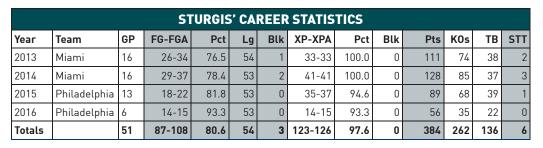
BIRDSEED

- Grew up in a family with six children (two girls, four boys), who were all homeschooled by his mom, Karen. His dad, Smiley, is a pastor at Good News Church in St. Augustine
- Caleb's brother, Nathan, is a professional soccer player who currently plays for the Seattle Sounders
- Growing up in St. Augustine, FL, Sturgis was a big fan of the Jacksonville Jaguars as a kid and even went to their training camp practices when he was eight years old. His first jerseys were Mark Brunell and Natrone Means
- Always seems to enjoy his most successful games in his home state of Florida. As a sophomore in high school, he hit a 49-yarder in Sun Life Stadium. He later hit a career-long 56 yarder as a sophomore at Florida against Georgia at EverBank Field. Two of his 50-plus yarders in the NFL have come in the state of Florida as well

PERSONAL

- Sturgis met his wife, Kimberly, at the University of Florida, where she was a cheerleader. She is currently a fitness instructor in Gainesville, FL
- Attended St. Augustine (FL) High School where he earned first-team Class 3A All-State honors as a senior placekicker
- Did not start playing football until his sophomore year in high school when his high school coach approached him about it. He went on to hit a 49yard field goal that year in Sun Life Stadium, which is when he realized he had a potential future as a kicker
- Also competed as a forward on St.Augustine's soccer team and for the Julington Creek club
- Says the biggest influence on his career has been his older brother, Nathan. "It's been great to be able to learn from somebody who is also playing a professional sport"

K | CALEB STURGIS



CAREER HIGHS									
FGs	4	2x - 10/11/15 vs N0							
FG Atts.	4	9x - 10/25/15 at Car.							
Long	54	9/15/13 at Ind.							
Long Att.	57	10/6/13 vs. Bal.							
PATs	5	4x - 1/3/16 at NYG							
Points	15	2x - 10/11/15 vs N0							

6

vs. NFC	FG-FGA 38-45 49-63	Pct 84.4	Lg
		84.4	
vs. AFC	49-63		53
		77.8	54
Home	47-57	82.5	51
Away	40-51	78.4	54
Turf	20-26	76.9	54
Grass	67-82	81.7	53
Indoors	9-9	100.0	53
Outdoors	78-99	78.8	54
September	22-24	91.7	54
October	27-36	75.0	52
November	19-23	82.6	53
December	19-25	76.0	53
When Tied	15-20	75.0	53

	2016 GAME-BY-GAME STATISTICS												
Date	Орр	W/L	FG-FGA	Pct	Lg	Blk	XP-XPA	Pct	Blk	Pts	Kick By Kick		
Sep 11	Cle	W	2-3	66.7	38	0	3-3	100.0	0	9	46N, 22, 38		
Sep 19	at Chi	W	3-3	100.0	53	0	2-3	66.7	0	11	25, 29, 53		
Sep 25	Pit	W	2-2	100.0	38	0	4-4	100.0	0	10	29, 38		
Oct 9	at Det	L	3-3	100.0	50	0	2-2	100.0	0	11	50, 33, 49		
Oct 16	at Was	L	2-2	100.0	38	0	2-2	100.0	0	8	38, 28		
Oct 23	Min	W	2-2	100.0	35	0	1-1	100.0	0	7	35, 21		
Oct 30	at Dal												
Nov 6	at NYG												
Nov 13	Atl												
Nov 20	at Sea												
Nov 28	GB												
Dec 4	at Cin												
Dec 11	Was												
Dec 18	at Bal												
Dec 22	NYG												
Jan 1	Dal												
Totals			14-15	93.3	53	0	14-15	93.3	0	49			

PERSONAL (Continued)

- Enjoys golf and other leisure sports. "Whether it's golf or cornhole, I'm very competitive"
- During the offseason, Sturgis spends some of his free time helping his dad, who is a pastor at Good News Church and works to start other churches around the country

2015 HIGHLIGHTS

- Recorded his 11th-career game with three or more field goals after making all three of his attempts vs. Buf. (12/13)
- Booted two field goals in a win at Dal. (11/8), including a 53-yarder which tied the second-longest kick of his career. He became just the second Eagle ever with a 50-plus yard field goal in back-to-back games and the first since Tom Dempsey in 1971. His go-ahead 53-yarder late in the fourth quarter tied for the fifth-longest in team history
- Converted 3-of-4 field goals at Car. (10/25), including a 52-yarder which marked his seventh 50-plus-yard field goal of his career and tied for the eighth longest kick in team history
- Connected on all four of his field goal attempts vs. NO (10/11) to tie a career high. Became the 12th Eagles kicker to have four field goals in a game, but just the second to do so by his second game with the team (Paul McFadden in 1984)

2014 HIGHLIGHTS (WITH MIAMI)

- Finished second in Dolphins single-season history with 128 points, while connecting on 29-of-37 field goals (78.4%) and 41- of-41 extra point attempts
- Booted a game-winning 26-yard field goal with 1:57 left in the fourth quarter at NYJ (12/1), the first game-winning kick in the fourth quarter or overtime of his career
- Made 3-of-3 field goals at Det. (11/9), including a 50-yarder
- Hit a 51-yard field goal vs. KC (9/21)
- Connected on a career-high 4-of-4 field goals vs. NE (9/7)

2013 HIGHLIGHTS (WITH MIAMI)

- As a rookie, led the Dolphins in scoring with 111 points and earned *Pro Football Weekly*/Pro Football Writers of America All-Rookie Team honors after connecting on 26-of-34 field goals and all 33 extra point attempts
- Hit three field goals of 50-plus yards, including a 54 yarder at Ind. (9/15/13), becoming the only Dolphins rookie to connect on three 50-yard field goals in team history
- Kicked a 44-yard field goal to tie the game with 16 seconds remaining in regulation vs. Cin. (10/31). The Dolphins went on to win the game, 22-20, in overtime

64 G/T | MATT TOBIN

Height: 6-6

VITALS

Weight: 290 Date Of Birth: June 5, 1990 Hometown: Dyersville, IA HS: Beckman Catholic (Dyersville, IA) College: Iowa NFL Experience: 4th Year Acquired: RFA (2013)

CAREER TIMELINE

2008: Walked on at Iowa 2010: Saw first action as sophomore 2011: Made first collegiate start 2012: Honorable Mention All-Big Ten 2013: Signed with Philadelphia Eagles 2014: Made first NFL start

THREE-STEP DROP

Trade places with for a day: Wild Bill Hickok, a folk hero from the American Old West Hobbies: Hunting and fishing If not playing football, he would be: A farmer First job: Cleaning out livestock trailers Bucket list: Travel to Alaska Funniest Eagle: "Big Al" Barbre Favorite Philadelphia resturant: Fogo de Chao Favorite meal: Steak Favorite movie: Shooter Favorite TV show: Fast and Loud Favorite music: Country music, especially Gary Allan and Justin Moore Favorite quote: "I want to be remembered as the guy who gave his all whenever he was on the field." - Walter Payton

¹⁴The thing that stood out about Matt most during the early years was he was a tough, competitive guy. He worked really hard. He had some work to do, but he was a tough competitive guy. He showed that all the time at practice.¹¹ - Iowa Head Coach Kirk Ferentz

A three-year letterman at Iowa, Matt Tobin signed with the Eagles as a rookie free agent during the 2013 offseason and has provided quality depth on the offensive line since joing the team. Tobin started the final 22 games of his Iowa career, seeing time at both left tackle and left guard. He earned honorable mention All-Big 10 accolades as a senior in 2012 and was named the recipient of the Brett Greenwood Award following the season, which is given annually to the best walk-on student-athlete.

BIRDSEED

- As a walk-on at lowa, it was Tobin's responsibility to pay for his own college tuition. To do so, he had to take advantage of his free time and that's exactly what he did. "I was a concrete construction worker during the summer and worked 35 hours a week," said Tobin. "I got burnt out, but it helped pay the bills which was the most important thing."
- Cuts firewood with his father every offseason and sells it on *Craigslist*. "During my first offseason, the weather was especially cold," says Tobin. "I think I made more than \$2,000 that year."
- Recently purchased 120 acres of land near his hometown in Worthington, IA. Half of the land is tillable ground and the other half is timber. During the 2015 offseason, he planted corn as his first crop on the land. Although he is the new owner, Tobin has been hunting on the property since he was 8 years old. "I used to chop wood for the woman that owned the property and in exchange she let me hunt on it."
- Was an honorary chair member in 2015 for the Leukemia and Lymphoma Society in Iowa City, IA
- Each year, participates in the celebrity hunting and trap shooting charity event "Aiming for the Cure." The event benefits children and families undergoing cancer treatment at the University of Iowa Children's Hospital in Iowa City, IA

2016 HIGHLIGHTS

• Has served as a tackle eligible in 2016 and relieved Jason Peters at LT late in the game vs. Min. (10/23)

	TOBIN'S CAREER SERVICE												
I	Regular Seaso	on	Playoffs										
Year	Team	GP/GS	Year	Team	GP/GS								
2013	Philadelphia	1/0	2013	Philadelphia	1/0								
2014	Philadelphia	13/7	Totals		1/0								
2015	Philadelphia	16/13	<u>Starts b</u>	y position: 2014	:: 5 at LG,								
2016	Philadelphia	6/0	2 at RG,	2015: 13 at RG									
Totals		36/20											
<u>First NF</u>	•L game: 12/29/	13 at Dal.											
First NF	L start : 9/28/14	at SF											

16 WR | BRYCE TREGGS

VITALS

Weight: 185 Date Of Birth: April 30, 1994 Hometown: Bellflower, CA HS: St. John Bosco (Bellflower, CA) College: California NFL Experience: Rookie Acquired: W-SF-16

Height: 6-0

CALIFORNIA CAREER RECEIVING LEADERS

RECEPTIONS

- 1. Keenan Allen (2010-12)205
- 2. Geoff McArthur (2000-04)......202

RECEIVING YARDS

- 1. Geoff McArthur (2000-04)......3,188
- 2. Bobby Shaw (1994-97)2,731
- 3. Keenan Allen (2010-12)......2,570

Bryce Treggs joined the Eagles after being acquired off waivers from the San Francisco 49ers on Sept. 4, 2016, following the 53-man roster cutdown. Treggs originally signed with the 49ers as a rookie free agent following the 2016 NFL Draft. Treggs played collegiately at California where he finished his career ranked third in school history with 195 career receptions and fourth with 2,506 receiving yards.

BIRDSEED

• Treggs' father, Brian, was inducted into the Cal Athletic Hall of Fame in 2015. A four-year wideout for the Golden Bears, Brian hauled in 167 career receptions for 2,335 yards and 15 touchdowns. Bryce surpassed his father's reception and receiving yardage totals during his senior campaign and scored his 15th-career touchdown in his final collegiate contest, the Armed Forces Bowl at Air Force (12/29/15), to tie Brian's 15 career receiving touchdowns. Following his college career, Brian went on to play one season in the NFL for the Seattle Seahawks (1992). During his high school years at St. John Bosco, Bryce was coached by his father, who served as the team's receivers coach

INJURY REPORT

• Was rendered inactive in the season opener vs. Cle. (9/11) with a knee injury

PERSONAL

- Was a first-team All-American selection by *Prepstar* and *SuperPrep* as a senior in 2011 at St. John Bosco in Bellflower, CA. Registered 70 catches for 1,377 yards and 11 TDs. Also ran track and was clocked at 10.8 in the 100 meters and 22.2 in the 200 meters
- Named first-team Division 1 All-State as a junior in 2010 after catching 56 passes for 1,010 yards and 12 touchdowns
- Graduated from California with a bachelor's degree in legal studies
- The son of Brian Treggs and Keisha Blanks

COLLEGE HIGHLIGHTS

- Played in 45 games (33 starts) in his four seasons at California and finished his career ranked third and fourth in school history, respectively, with 195 receptions and 2,506 receiving yards
- Appeared in all 13 games (six starts) as a senior in 2015 and earned Honorable Mention All-Pac-12 honors from the league's coaches after hauling in 45 catches for 956 yards and seven TDs. The 956 receiving yards marked the eighth-highest single-season total in Cal history
- Played in 12 games (10 starts) as a junior in 2014 and finished second on the team in receptions (52) and touchdown catches (six), while finishing fourth in receiving yards (583)



COLLEGE HIGHLIGHTS - Cont.

- Garnered a spot on the Biletnikoff Award Watch List as a sophmore in 2013 and was named Honorable Mention All-Pac-12 after leading the Golden Bears with 77 receptions for 751 yards and a touchdown. His 77 catches marked the fourth-highest singleseason total in school history. Also earned Honorable Mention Pac-12 All-Academic honors
- Contributed immediately as a true freshman in 2012, playing in nine games (eight starts) and snagging 21 receptions for 216 yards and a score

TREGGS' CAREER STATISTICS

				RE	OFF SNAPS				
Year	Team	GP/GS	No	Yds	Avg	Lg	TD	No	Pct
2016	Philadelphia	0/0	0	0			0		
Totals		0/0	0	0			0		

2016 GAME-BY-GAME STATISTICS

					RECEIVING				SNAPS		
Date	Орр	W/L	GP/GS	No	Yds	Avg	Lg	TD	No	Pct	
Sep 11	Cle	W	0/0			INACT	IVE (KI	NEE)			
Sep 19	at Chi	W	0/0			IN	ACTIVE	Ξ			
Sep 25	Pit	W	0/0			IN	ACTIVE	Ξ			
Oct 9	at Det	L	0/0			IN	ACTIVE	Ξ			
Oct 16	at Was	L	0/0			IN	ACTIVE	-			
Oct 23	Min	W	0/0			IN	ACTIVE	Ξ			
Oct 30	at Dal										
Nov 6	at NYG										
Nov 13	Atl										
Nov 20	at Sea										
Nov 28	GB										
Dec 4	at Cin										
Dec 11	Was										
Dec 18	at Bal										
Dec 22	NYG										
Jan 1	Dal										
Totals			0/0	0	0			0			

50 LB | STEPHEN TULLOCH

Samast

Height: 5-11 Weight: 245 Date Of Birth: January 1, 1985 Hometown: Miami, FL HS: Miami Killian (Miami, FL) College: N.C. State NFL Experience: 11th Year Acquired: FA 2016 Draft Pick: D4b-06 (116th overall) by Tennessee

TEAM'S LEADING TACKLER

2009 - Tennessee Titans	132
2010 - Tennessee Titans	169
2011 - Detroit Lions	111
2012 - Detroit Lions	112
2013 - Detroit Lions	135
2015 - Detroit Lions	107

THREE-STEP DROP

If he could play another sport what team/position: Shooting guard for the Miami Heat Biggest pet peeve: A person with no ambition First jersey owned: Ray Lewis, Ravens Favorite TV show: Breaking Bad First job: At a jet ski rental company in Key Biscayne, FL Favorite meal: Oxtail Favorite cereal: Cinnamon Toast Crunch Three favorite throwback jerseys: Mike Singletary, Bears; Walter Payton, Bears; Reggie White, Eagles

Nickname: Tully

Stephen Tulloch signed a one-year contract with the Eagles on August 23, 2016, after spending the previous five seasons with the Detroit Lions. Tulloch was originally drafted by Tennessee in the fourth round in 2006 and has played under Eagles defensive coordinator Jim Schwartz both in Tennessee and Detroit. The 11-year veteran has played in every game of his NFL career with the exception of his 2014 season, which was cut short due to a knee injury.

CAREER HIGHLIGHTS


- Finished as Detroit's leading tackler in four of his five seasons with the club (2011-13, 2015), recording at least 100 tackles in each of those campaigns
- Led the Titans defense in tackles in 2009 and 2010. His career-high 169 tackles in 2010 is still the highest total for the Titans since Keith Bulluck recorded 171 in 2004

BIRDSEED

- Inspired by his mother, Mercedes, a single mother who raised Stephen and his seven older brothers and sisters while working as a nurse. "She always found ways to help others despite all that she was going through. That carried with me as I began my NFL career." As a result, he began the The Stephen Tulloch Foundation in 2009. The foundation helps underprivileged youth with opportunities to be successful and works to provide them with the same opportunities as other children. His goal is to supply youth with the essentials to build self-esteem, establish their goals, and help unlock their potential. For more info: Tulloch55.com
- His support of cancer initiatives through his foundation is inspired in part by his high school teammate, John Jerret, who passed away from cancer when Tulluch was just 18. "It really woke me up and I knew from that moment on that I wanted to pay it forward in honor of him."
- Attended N.C. State with four of his high school teammates three of which who went on to be drafted in the NFL (he, Andre Maddox, Pat Thomas)
- Grew up admiring many undersized linebackers such as Mike Singletary, London Fletcher, Zach Thomas and Dexter Coakley. "I would watch highlights and would Google them every week to see how they played"
- Began playing football at the age of 5 for the Kendall Hammocks Warriors as a running back

THE LITTLE LINEBACKER

Tulloch launched a children's book that he wrote with Maria Dismondy in 2015. "Growing up I was always told I was too small or too slow to make it to the next level of football and I thought that sharing my story through a children's book would be a great way to inspire young children"



LB STEPHEN TULLOCH

					TU	LLOCH	I'S CAI	REER	STAT	ISTIC	S							
				Т	ACKLES	;			PASS DEFENSE			FUMBLES			DEF SNAPS		ST	
Year	Team	GP/GS	Total	Solo	Asst	TFL	Sacks	Int	Yards	Lg	TD	KD	FF	FR	Yards	Played	Pct	Т
2006	Tennessee	16/3	37	23	14	2	0.5	1	0	0	0	2	0	0	0	NA	NA	17
2007	Tennessee	16/1	36	28	8	1	0.0	0	0		0	0	0	0	0	NA	NA	11
2008	Tennessee	16/12	98	62	36	4	1.0	0	0		0	2	0	2	0	NA	NA	8
2009	Tennessee	16/13	132	95	37	7	2.0	0	0		0	1	0	1	0	NA	NA	1
2010	Tennessee	16/16	169	121	48	NA	1.0	1	18	18	0	7	0	1	0	NA	NA	0
2011	Detroit	16/16	111	84	27	NA	3.0	2	9	9	0	5	0	3	0	NA	NA	0
2012	Detroit	16/16	112	74	38	NA	0.5	0	0		0	6	1	2	0	1023	99%	0
2013	Detroit	16/16	135	93	42	NA	3.5	1	0	0	0	3	0	0	0	1028	100%	0
2014	Detroit	3/3	20	15	5	NA	2.0	0	0		0	0	0	0	0	138	13%	0
2015	Detroit	16/16	107	74	33	NA	1.0	0	0		0	1	1	2	0	723	69%	0
2016	Philadelphia	6/0	7	5	2	0	0.0	0	0		0	0	0	0	0	45	12%	0
Totals		153/112	964	674	290		14.5	5	27	18	0	27	2	11	0			37
							PLA	YOFF	S									
2007	Tennessee	1/1	9	7	2	2	0.0	0	0	0	0	0	0	0	0	NA	NA	0
2008	Tennessee	1/1	3	0	3	NA	0.0	0	0	0	0	0	0	0	0	NA	NA	0
2011	Detroit	1/1	15	8	7	NA	0.0	0	0	0	0	2	1	0	0	NA	NA	0
Totals		3/3	25	14	11		0.0	0	0	0	0	2	1	0	0			0

	2016 GAME-BY-GAME STATISTICS															
Date	Орр	W/L	GP/GS	S	Α	TT	Sac	Hur	Int	Yds	Lg	KD	FF	FR	Snaps	Pct
Sep 11	Cle	W	1/0	0	0	0	0.0	0	0	0	0	0	0	0	1	2%
Sep 19	at Chi	W	1/0	3	0	3	0.0	0	0	0	0	0	0	0	12	23%
Sep 25	Pit	W	1/0	1	1	2	0.0	0	0	0	0	0	0	0	11	18%
Oct 9	at Det	L	1/0	0	0	0	0.0	0	0	0	0	0	0	0	15	25%
Oct 16	at Was	L	1/0	0	0	0	0.0	0	0	0	0	0	0	0	1	1%
Oct 23	Min	W	1/0	1	1	2	0.0	0	0	0	0	0	0	0	5	7%
Oct 30	at Dal															
Nov 6	at NYG															
Nov 13	Atl															
Nov 20	at Sea															
Nov 28	GB															
Dec 4	at Cin															
Dec 11	Was															
Dec 18	at Bal															
Dec 22	NYG															
Jan 1	Dal															
Totals			6/0	5	2	7	0.0	0	0	0	0	0	0	0	45	12%

CAREER HIGHS									
Tackles	17	12/5/10 vs. Jax.							
Sacks	1.0	12x - 9/21/14 vs. GB							
INTs	1	5x - 9/8/13 vs. Min.							
Passes Def.	2	3x - 9/16/12 at SF							



PERSONAL

50

- Single and resides in Miami with his two boxers, Nash and Mia
- His parents, Neville and Mercedes, are natives of Jamaica
- Surprised his mother, Mercedes, with a brand new Mercedes for Christmas in 2010. The video can be found on YouTube
- His older brother, David, played defensive tackle at Florida State under Chuck Amato, who recruited Stephen to NC State
- Grew up a fan of the Miami Dolphins, Heat and Marlins
- Named Lions' Robert Porcher Man of the Year for his community service work in 2012, 2013 and 2014

- In 2012, earned the Good Guy Award by the Detroit media
- Most memorable college football game came in his last game, as he was named the MVP of the Meineke Car Care Bowl with 15 tackles, 2 sacks, 3 TFLs and 1 FR
- Hobbies: traveling, jet skiing, scuba diving and food
- Bikram yoga, spin classes, fascia stretching and chiropractic care are just a few of the ways he takes care of his body
- On Twitter: **Gstephentulloch** ... On Instagram: **stephentulloch**

97 DT | DESTINY VAEAO

Height: 6-4

VITALS

Weight: 299 Date Of Birth: January 15, 1994 Hometown: Pago Pago, American Samoa HS: Tafuna (American Samoa) **College: Washington State NFL Experience: Rookie** Acquired: RFA (2016)

2015 WASHINGTON **STATE LEADERS**

TACKLES	FOR	LOSS

1.	Darry Paulo	13.0
2.	Destiny Vaeao	12.0
3t.	Hercules Mata'afa	11.0
	Peyton Pelluer	11.0

Kache Palacio 10.0

THREE-STEP DROP

5.

In any other sport, what position would you play and what team:

- Forward for the Manu Somoa rugby squad
- Favorite Family Tradition: Tonai (A big, traditional family dinner on Sundays in Somoa)
- **Favorite Meal: Taro and Palusami**
- Favorite Movie: Lord of the Rings
- If he could be a superhero: Superman

Favorite Hobby: Swimming

Favorite quote: "When you have confidence, you can have a lot of fun. And when you have fun, you can do amazing things" - Joe Namath

A native of American Somoa who never set foot in the United States until he enrolled at Washington State in 2012, Destiny Vaeao (VIE-ow) was signed by the Eagles as an undrafted free agent in 2016. At Washington State, he combined for 84 tackles, including 19 for a loss, seven sacks, two forced fumbles and two fumble recoveries in 44 career games.

BIRDSEED

- Was a high school teammate of Lene Maiava, who was signed as a rookie free agent by the Seahawks from the University of Arizona in 2016
- An accomplished high school tight end, he was recruited mostly at that position by colleges. He opted to play at Washington State so he could play on the defensive line
- His favorite football memory was beating Stanford guard Joshua Garnett (2016 first round pick of the 49ers) for a sack and forced fumble of Kevin Hogan

COLLEGE HIGHLIGHTS

- Named to the All-Pac-12 Second Team after registering 41 tackles (20 solo), 12 TFLs, 4.5 sacks, one forced fumble, one fumble recovery and one blocked kick in 13 starts as a senior in 2015. Ranked tied for 10th in the Pac-12 in tackles for loss
- Started all 10 games he appeared in as a junior in 2014, posting 14 tackles (nine solo), 3.5 sacks, two sacks and one fumble recovery
- Appeared in 11 games (10 starts) as a sophomore in 2013, producing 24 tackles (16 solo) and 3.5 TFL
- Totaled five tackles (two solo) as a true freshman in 2012, making two starts in his 10 appearances

PERSONAL

- Son of Naomi Vaeao and the late Tepatasi Vaeao and has three brothers and one sister. His older sister also attended Washington State
- Reached the Island Championship game with Tafuna High School in each of his last two seasons, winning the title his junior year. As a senior, produced 500 receiving yards and eight TDs as a TE
- Selected to play in the International Bowl all-star game for high school seniors from Samoa and Canada against seniors from other states. Participated in the 2011 Samoa Bowl, 2012 IFAF World Game and 2012 IFAF Soma vs. Australia game
- Also played soccer, rugby and volleyball at Tafuna
- Earned a degree in criminal justice from Washington State in May, 2015

2016 HIGHLIGHTS

 Notched his first career sack and forced fumble as he chased down Jay Cutler at Chi. (9/19). The fumble was recovered by Jordan Hicks





	VAEAO'S CAREER STATISTICS																
	TACKLES PASS DEFENSE FUMBLES DEF SNAPS																
Year	Team	GP/GS	Total	Solo	Asst	TFL	Sacks	Int	Yards	Lg	TD	KD	FF	FR	Yards	Played	Pct
2016	Philadelphia	6/0	5	4	1	0	1.0	0	0		0	0	1	0	0	104	28%
Totals		6/0	5	4	1	0	1.0	0	0		0	0	1	0	0		

		2	2016 G	AME	-BY-	GAM	IE ST	ATIS	STIC	S			
Date	Орр	W/L	GP/GS	S	Α	TT	Sac	Hur	KD	FF	FR	Snaps	Pct
Sep 11	Cle	W	1/0	0	0	0	0.0	0	0	0	0	12	23%
Sep 19	at Chi	W	1/0	1	0	1	1.0	1	0	1	0	7	13%
Sep 25	Pit	W	1/0	1	0	1	0.0	0	0	0	0	19	32%
Oct 9	at Det	L	1/0	0	0	0	0.0	0	0	0	0	8	13%
Oct 16	at Was	L	1/0	1	0	1	0.0	0	0	0	0	28	38%
Oct 23	Min	W	1/0	1	1	2	0.0	0	0	0	0	30	39%
Oct 30	at Dal												
Nov 6	at NYG												
Nov 13	Atl												
Nov 20	at Sea												
Nov 28	GB												
Dec 4	at Cin												
Dec 11	Was												
Dec 18	at Bal												
Dec 22	NYG												
Jan 1	Dal												
Totals			6/0	4	1	5	1.0	1	0	1	0	104	28%

72 T | HALAPOULIVAATI VAITAI

Height: 6-6 Weight: 315 Date Of Birth: June 16, 1993 Hometown: Haltom, TX HS: Haltom College: TCU NFL Experience: Rookie Draft Pick: D5b-16 (164th overall) by Philadelphia

COLLEGE Accolades

2015: All-Big 12 Second Team 2014: All-Big 12 Second Team

VAITAI'S CAREER SERVICE

	Regular Season	
Year	Team	GP/GS
2016	Philadelphia	2/2
Totals		2/2
First NF	L game: 10/16/16 at Wa	5.
First NF	E <u>L start</u> : 10/16/16 at Was	

THREE-STEP DROP

Best player he has faced: DeForest Buckner If he could play another sport, what position/team: WWE wrestler If he could be any superhero he would be: Batman Family traditions: "We eat a lot of traditional Polynesian foods. Roasted pig is a staple. Spinach is a main ingredient in every dish"

Strangest thing he likes to eat: Octopus

Favorite athlete growing up: Yao Ming

Favorite athletes to watch now: Jason Peters

Favorite meal: Hamburger and french fries

Favorite movies: Enjoys action, comedies and thrillers

Favorite TV shows: The Fresh Prince of Bel-Air, Friends

Favorite music: All music, but really enjoys country and island reggae Favorite quote: "I don't have to do this, I get to do this" ¹⁴ 'Big V' has tremendous size and length. He's got all the tools. He's a guy that when you talk to our coaching staff, they would take him anywhere in the draft because of the rare tools that he possesses. He's got all the tools in his body to be a good player.¹¹

-Eagles Executive V.P. of Football Operations Howie Roseman

A versatile offensive lineman who has experience playing both tackle positions, Halapoulivaati Vaitai (pronounced hal-lah-poo-lee-VAH-tee VIE-tie) was selected by the Philadelphia Eagles in the fifth round (164th overall) of the 2016 NFL Draft. A two-time All-Big 12 honoree, Vaitai was a key anchor on the Horned Frogs' offensive line in 2015 that helped pave the way for both a 1,000-yard rusher and receiver in the same season for just the second time in school history.

2016 HIGHLIGHTS

• Started and played in his first-career NFL game, lining up at RT in a Week 6 divisional matchup at Was. (10/16)

BIRDSEED

- In fall 2015, interned with Youth Advocate Programs, Inc., an agency that provides direct service to vulnerable and high-need youth and families. As a part of his internship, 'Big V' was paired with a sixth grader who suffered from severe ADHD. "My job was to mentor him and take him out after school. It was a very eye-opening experience. The hardest part of the job is having to shut down your feelings and emotions. You get exposed to serious and dire living conditions, but our only job is to be a big brother to the kids. We can't try to fix everything"
- Learned to play the guitar at a young age when his cousin taught him three chords. He plays by ear and does not read music. "Polynesians are very musically talented and they always play by ear. I also know how to play the ukulele, but prefer the guitar because it's bigger"
- After his playing career is over, wants to use his criminal justice degree to work for the Department of Homeland Security

BAND OF BROTHERS

Halapoulivaati is the oldest of three Vaitai brothers. Twins Kevin and Will are just 11 months younger than 'Big V' and the three played on the offensive



line together at Haltom (TX) HS. After playing TE as a freshman, 'Big V' moved to RT as a sophomore and immediately earned a starting job. That season, he was

joined on the o-line by Kevin (LG) and Will (RG). Big V stayed at RT for his final two years at Haltom, while Kevin moved to C and Will moved to LG.

26 S JAYLEN WATKINS



EAGLES WITH BROTHERS IN NFL

Jaylen and Sammy Watkins (BUF) Brent and Garrett Celek (SF) Jason and Travis Kelce (KC) Mychal and Eric Kendricks (MIN)

THREE-STEP DROP

If he could play another sport, what position/team: Outfielder,Miami Marlins Three favorite throwback jerseys: Donovan McNabb, Eagles; Deion Sanders, Falcons: Charles Woodson. Michigan

What he'd be doing if not playing football: Going to graduate school Best player he has lined up against: Odell Beckham, Jr.

If he could be one superhero, he would be: Thor

First job: Working at the Boys & Girls Club as a sophomore in high school

Favorite athlete growing up: Donovan McNabb

Favorite movie: Warrior

Biggest pet peeve: People chewing loudly

A versatile defensive back out of the University of Florida, Jaylen Watkins was signed to the Eagles 53-man roster off of the Buffalo Bills practice squad following Week 12 of the 2015 season. Watkins was originally selected by the Eagles in the fourth round of the 2014 NFL Draft. A four-year letterman with the Gators, Watkins appeared in 48 games with 28 starts during his collegiate tenure, recording 133 tackles, three interceptions and 21 passes defensed. A native of Cape Coral, FL, Watkins is the brother of Buffalo 2014 first-round selection WR Sammy Watkins, with the two pros separated by less than a year in age.

2016 HIGHLIGHTS

- Saw extended defensive action in a Week 7 win vs. Min. (10/23) and logged a career-high seven tackles (five solo). Added a pass defensed and a quarterback pressure in a defensive effort that held the Vikings to just 189 net passing yards
- Tied for the team lead with two special teams tackles at Det. (10/9). Also added his first defensive tackle of the season
- Recorded his first pass defensed of the season in a Week 3 vs. Pit. (9/25)

BIRDSEED

- Watkins' younger brother, Sammy, was a firstround draft pick of the Buffalo Bills in the 2014 draft after a stellar career as a receiver at Clemson. Prior to their college games, the two brothers would send each other words of encouragement. Sammy will never leave his room to head to the stadium until he texts Jaylen, "Play today like it's your last game." Jaylen responds with a phrase Sammy had become accustomed to in his three-year collegiate career, "Play hard and be safe."
- Lee County, FL (which houses Cape Coral and Fort Myers) has turned out a plethora of NFL talent, including Deion Sanders, Jevon Kearse and the Watkins brothers. "It was crazy for our hometown when Sammy and I got selected. We've had a lot of guys get drafted recently, but obviously not two brothers. Fort Myers isn't the biggest town, but it's put together a nice little bit of history on the football field. We had a few other guys selected [in 2015] with Tre Boston going to Carolina and Aaron Lynch heading to San Francisco."
- Considers himself a film junkie and tries to learn as much as he can from game footage. "I just like to watch film. Any kind of film, whether it's watching another team or receivers, other DBs. In college, I used to watch a lot of NFL DBs and try to gain as much knowledge as I could from them. When you watch all of the NFL corners, they're all so different. I like things that all of them do, so I just try to take little things from them and mold them all together. I don't want to model myself after just one guy."

PERSONAL

• Attended Cape Coral (FL) High School, where he played quarterback, wide receiver and defensive back. As a senior in 2009, passed for 1,230 yards and 13 touchdowns and rushed for 928 yards with 10 touchdowns, while also racking up 29 receptions for 461 yards and five touchdowns

26 S JAYLEN WATKINS

	WATKINS' CAREER STATISTICS																	
TACKLES									PASS DEFENSE					UMBL	ES	DEF SI	ST	
Year	Team	GP/GS	Total	Solo	Asst	TFL	Sacks	Int	Yards	Lg	TD	KD	FF	FR	Yards	Played	Pct	Т
2014	Philadelphia	4/0	3	3	0	0	0.0	0			0	1	0	0	0	30	3%	1
2015	Philadelphia	4/0	3	2	1	0	0.0	0			0	3	0	0	0	83	7%	3
2016	Philadelphia	6/0	8	5	3	0	0.0	0			0	2	0	0	0	62	17%	2
Totals		14/0	14	10	4	0	0.0	0			0	6	0	0	0			6

CAREER HIGHS

Tackles 7 10/23/16 vs. Min.

PERSONAL - Cont.

- In addition to starring on the football field, he also ran track at Cape Coral and advanced to the Class-4A Track Championships in the 4x100 relay
- Earned his degree from Florida in family, youth and community science
- Began playing football as a 5-year old for the Ft. Myers Firecats. He played wide receiver
- Son of Brandy Green and Samuel Watkins III. Brandy is a second-grade teacher and Samuel is a truck driver
- His brother, Sammy, plays for the Buffalo Bills. His cousin, Jeremy Ware, was selected by the Oakland Raiders in the seventh round of the 2010 NFL Draft
- Hobbies include reading, fishing and bowling
- Has a girlfriend, Gerraka Lewis. The two ret when Jaylen was playing Pop Warner football and they both attended Cape Coral High School and the University of Florida
- Twitter: **@jwat14**

2015 HIGHLIGHTS

• Recorded a single-game, career-high two passes defensed along with one tackle over a career-high 49 defensive snaps vs. Ari. (12/20)

2014 HIGHLIGHTS

 Made his defensive debut in the season finale at NYG (12/28), recording three tackles and one pass defensed in the win

COLLEGE HIGHLIGHTS

- Started 28 of 48 games at Florida (20 at cornerback, two at slot corner and his final six appearances at free safety)
- Recorded 133 tackles (four for a loss) and three interceptions, one of which he returned for a touchdown, during his collegiate tenure. Also finished his career ranked 11th in school history with 21 pass deflections
- Played both right cornerback and safety as a senior in 2013, recording a career-high 52 tackles, two tackles for loss and seven passes defensed. Was also the recipient of the Gators' Gene Elleson Community Service Award
- Started 11 games at left cornerback as a junior in 2012, notching 39 tackles, one tackle for loss, three interceptions and 11 passes deflected. Also scored a touchdown on a 26-yard interception return

	2016 GAME-BY-GAME STATISTICS															
Date	Орр	W/L	GP/GS	S	A	TT	Sac	Hur	Int	Yds	Lg	KD	FF	FR	Snaps	Pct
Sep 11	Cle	W	1/0	0	0	0	0.0	0	0	0		0	0	0	1	2%
Sep 19	at Chi	W	1/0	0	0	0	0.0	0	0	0		0	0	0	0	0%
Sep 25	Pit	W	1/0	0	0	0	0.0	0	0	0		1	0	0	3	5%
Oct 9	at Det	L	1/0	0	1	1	0.0	0	0	0		0	0	0	11	18%
Oct 16	at Was	L	1/0	0	0	0	0.0	1	0	0		0	0	0	1	1%
Oct 23	Min	W	1/0	5	2	7	0.0	1	0	0		1	0	0	46	61%
Oct 30	at Dal															
Nov 6	at NYG															
Nov 13	Atl															
Nov 20	at Sea															
Nov 28	GB															
Dec 4	at Cin															
Dec 11	Was															
Dec 18	at Bal															
Dec 22	NYG															
Jan 1	Dal															
Totals			6/0	5	3	8	0.0	2	0	0		2	0	0	62	17%

- Appeared in all 13 games as a sophomore in 2011, starting six contests at left cornerback and two at slot corner, and registered 34 tackles and five pass deflections
- Saw action in 10 games as a freshman in 2010 as a gunner on the punt return unit and finished with eight tackles

INJURY HISTORY

- Missed the season finale at NYG (1/3/16) with a shin injury
- Was rendered inactive in the 2014 opener vs. Jax. (9/7/14) with a hamstring injury

Before moving on to play at the University of Florida, Jaylen Watkins was a standout guaterback and wide receiver at Cape Coral (FL) High School. A 2010 graduate, Watkins returned to Florida during the Eagles' 2016 bye week to be inducted into the CCHS hall of fame and have his No. 7 jersey retired during a Seahawks' home game. During the contest, Watkins helped out on the sidelines. as his alma mater defeated Ida Baker 46-36.

CAPE CORAL HALL OF FAMER



11 QB | CARSON WENTZ

VITALS

Weight: 237 Date Of Birth: December 30, 1992 Hometown: Bismarck, ND HS: Bismarck Century College: North Dakota State NFL Experience: Rookie Draft Pick: D1-16 (2nd overall) by Philadelphia

Height: 6-5

EAGLES ROOKIE

Wentz is tied with Donovan McNabb (1999) for the most passing TDs ever recorded by an Eagles rookie:

- <u>Rk.</u> Player (Year)
- 1t. Carson Wentz (2016)8 Donovan McNabb (1999)8
- 3. John Reaves (1972)7
- 4. Nick Foles (2012)......6 Davey O'Brien (1939)......6

TOP PERFORMANCES

Wentz has already produced two of the top three passer ratings by a rookie in Eagles history (min. 20 attempts).

 Player (Date)
 Rating

 Carson Wentz (9/25/16 vs. Pit.) 125.9
 John Reaves (12/17/72 at StL)...... 104.4

 Carson Wentz (10/9/16 at Det.)...... 102.8

THREE-STEP DROP

Hobbies: Hunting, going to lakes, relaxing with friends and spending time with his dog, Henley (golden retriever) Bucket list: Hunting in Alaska, traveling to Europe First job: Umpired youth baseball games

TDs

- If he could play another sport, what position: Baseball, either as a closing pitcher or third baseman
- If he could do anything other than football: High school teacher while coaching football and baseball, or athletic director
- Three favorite throwback jerseys: Walter Payton, Chicago Bears; Brett Favre, Minnesota Vikings (favorite team growing up); Roger Maris, New York Yankees (North Dakota native)
- Favorite TV show: Friday Night Lights
- Favorite movie: The Dark Knight Rises
- Favorite music: Country (Jason Aldean)
- Favorite meal: Steak and potatoes

When you talk about Carson, you're talking about a blue-collar quarterback. This guy has incredible work ethic. He's got incredible passion. He fits into this city, into the personality of this city, and you see that when he plays.¹¹

- Eagles Executive V.P. of Football Operations Howie Roseman

Carson Wentz was selected by the Philadelphia Eagles with the No. 2-overall pick in the 2016 NFL Draft, becoming the franchise's highest-drafted player since Donovan McNabb (also 2nd overall) in 1999. A two-year captain at North Dakota State, Wentz led the Bison to back-to-back NCAA Division I FCS national championships in 2014 and 2015. In his two seasons as a starter, Wentz compiled an impressive 20-3 overall record (.870 winning percentage) while logging 4,762 passing yards and 42 passing TDs, along with 936 rushing yards and 12 rushing TDs.

CAREER HIGHLIGHTS

- According to ESPN Stats & Info, became the fourth rookie starting QB since the 1970 NFL merger to beat a team that was 5-0 or better (W, 21-10 vs. Min. on 10/23), joining Mark Sanchez (2009), Ben Roethlisberger (2004) and Phil Simms (1979)
- Earned NFL Rookie of the Week honors after posting career highs in completions (25) and completion percentage (75.8%) on 33 attempts and finished with 238 yards and a 102.8 passer rating at Det. (10/9). Is the first player to be voted NFL Rookie of the Week 3+ times since Mark Sanchez (3) in 2009
- Attempted 134 consecutive passes without an interception from 9/11-10/9/16, which is the 3rd-longest streak to begin a career in NFL history, trailing only Dak Prescott (176, 9/11-10/16/16) and Tom Brady (162, 11/23/00-10/28/01)
- Is the only rookie QB to start and win his team's first three regular-season games without throwing an interception since the 1970 NFL merger. Became just the second rookie QB to start the season 3-0 in that span (Mark Sanchez with NYJ in 2009)
- Was named NFL Offensive Rookie of the Month for September after completing 66-of-102 (64.7%) passes for 769 yards (256.3 ypg), 5 TDs, 0 INTs and a 103.8 passer rating and helping guide the Eagles to an undefeated 3-0 record. Is the only player in franchise history to earn the award
- Garnered NFC Offensive Player of the Week and NFL Rookie of the Week honors for Week 3 after going 23-of-31 (72.4%) for 301 yards, 2 TDs and a 125.9 passer rating in the 34-3 win vs. Pit. (9/25). Became the first Eagles rookie to be named NFC Offensive Player of the Week since Charlie Garner in 1994 (111 rushing yards, 2 TDs at SF on 10/2/94)
- Is the only Eagles rookie QB to be named NFC Offensive Player of the Week. Became the first Eagles player to win multiple Rookie of the Week accolades since Hank Baskett in 2006



11 QB | CARSON WENTZ

	WENTZ'S CAREER STATISTICS																		
PASSING RUSHING												OFF SNAPS							
Year	Team	GP/GS	Att	Cmp	Pct	Yds	Y/A	TD	Int	Lg	Sk/Yd	Rat	Att	Yds	Avg	Lg	TD	No	Pct
2016	Philadelphia	6/6	185	118	63.8	1324	7.2	8	3	73t	12/60	92.7	18	43	2.4	10	0	385	100%
Totals		6/6	185	118	63.8	1324	7.2	8	3	73t	12/60	92.7	18	43	2.4	10	0	385	100%
	ADDITIONAL CAREER STATISTICS																		
Fumble	s/Lost: 4/1																		

						2	016	GAMI	E-BY	-GAM	IE ST	ATISTI	CS							
								PAS	SING						R	USHIN	G		SN	APS
Date	Орр	W/L	GP/GS	Att	Cmp	Pct	Yds	Y/A	TD	Int	Lg	Sk/Yd	Rat	Att	Yds	Avg	Lg	TD	No	Pct
Sep 11	Cle	W	1/1	37	22	59.5	278	7.5	2	0	35t	2/8	101.0	2	1	0.5	1	0	77	100%
Sep 19	at Chi	W	1/1	34	21	61.8	190	5.6	1	0	32	2/10	86.6	6	10	1.7	7	0	72	100%
Sep 25	Pit	W	1/1	31	23	74.2	301	9.7	2	0	73t	0/0	125.9	1	10	10.0	10	0	65	100%
Oct 9	at Det	L	1/1	33	25	75.8	238	7.2	2	1	27	3/8	102.8	2	14	7.0	10	0	61	100%
Oct 16	at Was	L	1/1	22	11	50.0	179	8.1	0	0	54	5/34	77.7	2	2	1.0	3	0	52	100%
Oct 23	Min	W	1/1	28	16	57.1	138	4.9	1	2	27	0/0	52.4	5	6	1.2	6	0	58	100%
Oct 30	at Dal																			
Nov 6	at NYG																			
Nov 13	Atl																			
Nov 20	at Sea																			
Nov 28	GB																			
Dec 4	at Cin																			
Dec 11	Was																			
Dec 18	at Bal																			
Dec 22	NYG																			
Jan 1	Dal																			
Totals			6/6	185	118	63.8	1324	7.2	8	3	73t	12/60	92.7	18	43	2.4	10	0	385	100%



C A R E E R A C C O L A D E S NFL Rookie of the Week (10/9 at Det., L, 23-24) • 25-of-33 (75.8%), 238 yards, 2 TDs, 1 INT, 102.8 rating

NFL Rookie of the Month (September, 3-0) • 66-of-102 (64.7%), 769 yards, 5 TDs, 0 INTs, 103.8 rating

• 00-01-102 (04.7%), 707 yarus, 5 1DS, 0 1115, 105.0 rating

NFC Offensive Player of the Week *and* NFL Rookie of the Week (9/25 vs. Pit., W, 34-3)

• 23-of-31 (74.2%), 301 yards, 2 TDs, 0 INTs, 125.9 rating

NFL Rookie of the Week (9/11 vs. Cle., W, 29-10) • 22-of-37 (59.5%), 278 yards, 2 TDs, 0 INTs, 101.0 rating

CAREER HIGHLIGHTS - Cont.

- Selected as NFL Rookie of the Week for Week 1 after throwing for 278 yards, 2 TDs, 0 INTs and a 101.0 passer rating in his NFL debut vs. Cle. (9/11)
- Became the first Eagles rookie QB to *start* in a season opener since Davey O'Brien in 1939 and the first to *play* on opening day since Randall Cunningham in 1985
- Selected by the Eagles with the No. 2-overall pick in the 2016 NFL Draft, becoming the franchise's highest-drafted player since Donovan McNabb (also 2nd overall) in 1999. Only five quarterbacks have been chosen by Philadelphia in the first round: Wentz, McNabb, John Reaves (1972), Frank Tripucka (1949) and Davey O'Brien (1939)
- Since 1971, only seven non-FBS QBs have been first-round draft choices: Wentz (North Dakota State, 2nd, 2016), Joe Flacco (Delaware, 18th, 2008), Steve McNair (Alcorn State, 3rd, 1995), Ken O'Brien (UC Davis, 24th, 1983), Phil Simms (Morehead State, 7th, 1979), Doug Williams (Grambling State, 17th, 1978) and Dan Pastorini (Santa Clara, 3rd, 1971)

11 QB | CARSON WENTZ

2016 HIGHLIGHTS

- Needs just 1 passing TD to claim sole possession of the Eagles' rookie record (8, currently tied with Donovan McNabb in 1999)
- According to Stats LLC, leads the NFL with a 78.7% (37-of-47) completion percentage against the blitz this season
- According to *ESPN Stats & Info*, became the fourth rookie starting QB since the 1970 NFL merger to beat a team that was 5-0 or better (W, 21-10 vs. Min. on 10/23), joining Mark Sanchez (2009), Ben Roethlisberger (2004) and Phil Simms (1979)
- Earned NFL Rookie of the Week honors after posting career highs in completions (25) and completion percentage (75.8%) on 33 attempts and finished with 238 yards and a 102.8 passer rating at Det. (10/9). Is the first player to be voted NFL Rookie of the Week 3+ times since Mark Sanchez (3) in 2009
- Was named NFL Offensive Rookie of the Month for September after completing 66-of-102 (64.7%) passes for 769 yards (256.3 ypg), 5 TDs, 0 INTs and a 103.8 passer rating and helping guide the Eagles to an undefeated 3-0 record. Is the only player in franchise history to earn the award
- Garnered NFC Offensive Player of the Week and NFL Rookie of the Week honors for Week 3 after going 23-of-31 (72.4%) for 301 yards, 2 TDs and a 125.9 passer rating in the 34-3 win vs. Pit. (9/25). Became the first Eagles rookie to be named NFC Offensive Player of the Week since Charlie Garner in 1994 (111 rushing yards, 2 TDs in 40-8 victory at SF on 10/2/94). Is the only Eagles rookie QB to be named NFC Offensive Player of the Week. Became the first Eagles player to win multiple NFL Rookie of the Week accolades since Hank Baskett in 2006
- With his 301-yard performance against the Steelers, joined Nick Foles (twice, 2012) as the only rookie QBs in franchise history to post 300+ passing yards in a single game. His 125.9 passer rating vs. Pit. was the highest single-game mark ever recorded by an Eagles rookie (min. 20 attempts). Became the first NFL rookie QB to win a game by 31+ points since Cam Newton with the Panthers on 12/24/11 vs. TB (W, 48-16)
- Totaled 190 yards and one TD on 21-of-34 (61.8%) passing in the *Monday Night Football* victory at Chi. (9/19). Became just the second rookie QB since 1988 to win a *MNF* game on the road (also NYJ's Geno Smith on 10/7/13 at Atl.)
- Named NFL Rookie of the Week after completing 22-of-37 (59.5%) passes for 278 yards, two TDs and a 101.0 rating in his NFL debut vs. Cle. (9/11). His 278 yards were the most by a rookie in his first career start in franchise history

BIRDSEED

- Despite growing up an avid Minnesota Vikings fan, Wentz idolized former Green Bay Packers legend and 2016 Pro Football Hall of Fame inductee Brett Favre. "I loved watching Favre play. I loved his gunslinger mentality and just the way he had fun. He was fun to watch and he played the game and enjoyed it. I think he played it the right way"
- Wentz's body frame changed dramatically during his time at Bismarck Century (ND) High School. He measured at 5-foot-8, 125 pounds as a freshman; 5-foot-10, 150 pounds as a sophomore; 6-foot-3, 170 pounds as a junior; 6-foot-5, 200 pounds as a senior
- As a sophomore, an undersized Wentz was told by Bismarck Century QBs coach Nick Walker, "You have the ability to be great," which was crucial in shaping his drive for the game. "Just to hear that when you're a kid, you're smaller than

300+ YARD PERFORMANCES (1)

Date	Opponent	Yards
9/25/16	vs. Pittsburgh Steelers (W, 34-3)	301

	CAREER	HIGHS
Pass Attempts	37	9/11/16 vs. Cle.
Completions	25	10/9/16 at Det.
Passing Yards	301	9/25/16 vs. Pit.
Passing Long	73t	9/25/16 vs. Pit.
Passing TDs	2	3x, last: 10/9/16 at Det.
Completion %	75.8	10/9/16 at Det.
Passer Rating	125.9	9/25/16 vs. Pit.
Rush Attempts	6	9/19/16 at Chi.
Rushing Yards	14	10/9/16 at Det.
Rushing Long	10	9/25/16 vs. Pit.
Rushing TDs		

everyone out there and this and that, for someone to come tell you that, it was pretty special. He really believed in me and he expected to get the best out of me"

- Outside of his faith, Wentz's brother, Zach, has been the biggest influence on his life and career. "My older brother has always been a role model. He played baseball at NDSU; he was really good in school and everything. I wanted to do better than him. I just wanted to always follow in his footsteps"
- Tattoo on Wentz's wrist reads, "Audience of One," which is a motto that helps shape his life. "It just means living for the Lord as my audience, trying to glorify everything. It's a good reminder for me every day"

COLLEGE HIGHLIGHTS

- Was a member of five straight NCAA Division I FCS national championship teams (2011-15), including two as a starter in 2014 and 2015. Finished his NDSU career ranked 3rd in school history in career passing yards (5,115), passing TDs (45), completions (392), completion percentage (64.1%) and passer efficiency rating (153.9)
- Captained the Bison to a 20-3 overall record in games that he started, leading his team to back-to-back NCAA Division I FCS national titles as a junior and senior. Recognized as the most outstanding player in both championship victories
- Started the first six games of his senior season in 2015, but sustained a wrist injury and missed the following eight contests. Returned to practice in December and was cleared to play the week of the national championship game, when he led North Dakota State to a 37-10 victory over Jacksonville State. Despite the missed time, finished the year with 1,651 yards, 17 passing TDs and 4 INTs on 130-of-208 (63.0%) passing. Added 63 carries for 294 yards (4.7 avg.) and 6 TDs
- Earned the starting job as a junior in 2014 and opened all 16 games under center for the Bison. Led North Dakota State to a 15-1 season that culminated with a 29-27 defeat of Illinois State in the national championship game. Produced three fourth-quarter comebacks in the playoffs.



61 C/G STEFEN WISNIEWSKI

Height: 6-3 Weight: 305

VITALS

Date Of Birth: March 22, 1989 Hometown: Pittsburgh, PA HS: Central Catholic (Pittsburgh, PA) College: Penn State NFL Experience: 6th Year Acquired: FA (Jax) 2016 Draft Pick: D2-11 (48th overall) by Oakland Originally a second-round draft pick of the Oakland Raiders in 2011, Stefen Wisniewski (pronounced STEF-in wiz-NEW-skee) signed with the Eagles as a free agent during the 2016 offseason after spending the 2015 season with the Jacksonville Jaguars. A versatile lineman out of Penn State, Wisniewski has started all 77 games that he has played in the NFL, opening 15 contests at LG and 62 games at C.

2015 HIGHLIGHTS (WITH JACKSONVILLE)

• Started all 16 games at center for the Jaguars and helped protect second-year QB Blake Bortles, who set career highs in completions (355), passing yards (4,428) and TD passes (35)

BIRDSEED

- His father, Leo Wisniewski, was selected by the Baltimore Colts with the first pick in the second round of the 1982 NFL Draft (28th overall) and played NT in the league for three seasons (1982-1984). Leo played in 36 games for the Colts and compiled 14.5 sacks, including a career-high seven in 1984, the first year the Colts played in Indianapolis. Like Stefen, Leo played collegiately at Penn State where he earned three letters for the Nittany Lions and served as a team captain as a senior in 1981
- The NFL ties do not stop with Stefen's father, as his uncle, Steve Wisniewski, was an eight-time Pro Bowler and two-time first-team all-pro as a guard for the Raiders from 1989-1991. Seven years after his older brother Leo was selected with the first pick of the second round. Steve Wisniewski also became the first pick of the second round (29th overall) when he was selected by the Dallas Cowboys in the 1989 NFL Draft. Cowboys rookie head coach Jimmy Johnson immediately traded Steve to the Raiders in exchange for second-round, third-round and fifth-round selections, one of which (second round, 39th overall) he used to select current FOX analyst and former FB Daryl Johnston. Like brother Leo and nephew Stefen, Steve Wisniewski played collegiately at Penn State prior to entering the NFL

WISNIEWSKI'S CAREER SERVICE

	Regular Season	
Year	Team	GP/GS
2011	Oakland	16/16
2012	Oakland	15/15
2013	Oakland	14/14
2014	Oakland	16/16
2015	Jacksonville	16/16
2016	Philadelphia	6/0
Totals		83/77
<u>Starts b</u>	y position: 2011: 15 at LG, 1 at (C; 2012: 15
at C; 20 ′	13: 14 at C; 2014: 16 at C; 2015:	16 at C
First NF	L game : 9/12/11 at Den.	
First NF	L start : 9/12/11 at Den.	

DID YOU KNOW?

After signing with the Eagles in the 2016 offseason, Wisniewski returns to his home state of Pennsylvania, where he spent the majority of his early football career. A native of Pittsburgh, PA, he was a two-time 1st-team all-state selection at Central Catholic (PA) High School. Wisniewski went on to play collegiately at Penn State, where he earned four letters for the Nittany Lions and was named first-team All-American as a senior in 2010.

THREE-STEP DROP

Biggest influence on his life/career: His father, Leo, who also played at Penn State and was selected by the Baltimore Colts in 1982 NFL Draft Favorite all-time offensive lineman: His uncle, Steve, who was an eighttime Pro Bowler and two-time All-Pro selection at guard with the Los Angeles/Oakland Raiders from 1989-2001

Best player he's lined up against: Chiefs NT Dontari Poe

Best part of being an offensive lineman: "It's the strongest community – genuinely a unit. There's a real camaraderie on the O-line"

Most challenging aspect of the offensive line: "It's an unnatural position. When you pass block, you're moving backward trying to stop someone coming at you at full force. It takes a lot of training to overcome that"

Position he'd play other than offensive line: Defensive end

PHILADELPHIA 29, CLEVELAND 10 SUNDAY, SEPTEMBER 11, 2016 - LINCOLN FINANCIAL FIELD

The Philadelphia Eagles began a new chapter in their storied history on Sunday, September 11, 2016, with **Eagles Head Coach**



Doug Pederson taking over the sidelines for his first regularseason game and rookie **QB Carson Wentz** stepping into the spotlight as the team's starter under center.

It didn't take long for Wentz to win over the home crowd at Lincoln Financial Field, as the rookie quarterback jumped out of the gates and led a nine-play, 75yard touchdown drive on the team's opening possession of the 2016 season. During the march, Wentz completed 4-of-5 passes for 57 yards and capped the drive with a

perfectly lofted, 19-yard pass to **WR Jordan Matthews** in the left corner of the end zone for the first touchdown of his career.

The Eagles new-look, 4-3 defense stifled **Browns QB Robert Griffin III** and the Cleveland offense for the remainder of the first quarter. After the Birds forced three-straight three-and-outs, Eagles **K Caleb Sturgis** connected on a 22-yard field goal to put Philadelphia up 10-0.

The Browns managed to get their offense in gear on its first possession of the second quarter, as Griffin hit **WR Terrelle Pryor Sr.** for a 44-yard gain to move Cleveland inside the Eagles 10. A pass interference penalty in the end zone on Eagles **S Malcolm Jenkins** allowed Browns **RB Isaiah Crowell** to punch the ball in from the 2-yard line and cut the Eagles' lead to 10-7.

Despite giving up a score, the Eagles defense responded on Cleveland's next possession as **S Rodney McLeod**, who was signed as a free agent in

the 2016 offseason, picked off Griffin and returned the ball to Wentz and the Eagles offense with just under four minutes remaining in the half.

Following the pick, Sturgis connected on a 38-yard field goal to give the Eagles a 13-7 lead.



Cleveland added a field goal on their first drive of the second half, but an errant snap out of the end zone on their next possession resulted in an Eagles safety and made the score 15-10 Philly.

Wentz took advantage of the momentum generated from the safety and threw a 35-yard touchdown to **WR Nelson Agholor** on the Eagles' next drive.

The defense closed out the win by keeping Cleveland off the board for the remainder of the game and <u>Eagles **RB Ryan Mathews**</u>

EAGLES INDIVIDUAL STATISTICS
RUSHING: R. Mathews 22-77-1TD, K. Barner 4-42, D. Sproles 5-12, C. Wentz 2-1, W. Smallwood 1-1
RECEIVING: J. Matthews 7-114-1TD, Z. Ertz 6-58, N. Agholor 4-57-1TD, D. Sproles 2-24, D. Green-Beckham 2-14, B. Celek 1-11
PASSING: C. Wentz 22-37-278-2TDs-0
INTERCEPTIONS: R. McLeod 1-5
SACKS: C. Barwin 1.0, F. Cox 1.0, B. Graham 1.0
FIELD GOALS: C. Sturgis (46WR, 22G, 38G)



SCORING RECAP														
	1st 2nd 3rd 4th Pts													
Cleveland 0 7 3 0 10														
Philadelphia 7 6 9 7 29														
Phi - J. Matthews, 19	bass fro	m Wentz	z (Sturgi	s) (9-75,	5:10)									
Phi - C. Sturgis, 22 FG	Phi - C. Sturgis, 22 FG (5-31, 2:14)													
Cle - I. Crowell, 2 run	(Murray)(7-75,3	3:19)											
Phi - C. Sturgis, 38 FG	(11-60,	3:16)												
Cle - P. Murray, 35 FG	(5-58, 1	:03)												
Phi - C. Erving fumble	out of bo	unds in (end zone	e for a Sa	afety									
Phi - N. Agholor, 35 pa	ass from	Wentz	[Sturgis]	(9-73, 4	4:32)									
Phi - R. Mathews, 1 ru	n (Sturg	is) (5-15	5, 2:24)											

TEAM STATISTICS						
	CLEVELAND	PHILADELPHIA				
First Downs	14	23				
Net Yards Gained	288	403				
Rushes/Yards	21/120	34/133				
Net Yards Passing	168	270				
Att/Comp/INT	26/12/1	37/22/0				
Sacked/Yards Lost	3/22	2/8				
Punts/Average	5/50.2	6/49.2				
Fumbles/Lost	2/0	2/0				
Penalties/Yards	5/15	7/46				
Time of Possession	20:40	39:20				
3rd-Down Efficiency	2/10	5/15				
Turnover Ratio	-1	+1				

<u>punctuated the victory with a 1-yard touchdown at the end of the</u> <u>fourth quarter</u> to bring the final score to 29-10.

Notes: Wentz's 278 passing yards were the most by an Eagles rookie QB in his first career start since at least 1960...Pederson became the first Eagles head coach to win his first home game with the team since Dick Vermeil on 9/19/76 vs. N.Y. Giants at Veterans Stadium (W, 20-7).

Weather: Partly Cloudy, 85 Wind: WNW 14 mph Surface: Grass Time: 2:59

BROWNS INDIVIDUAL STATISTICS
RUSHING: I. Crowell 12-62-1TD, R. Griffin 5-37, D. Johnson 3-22, A. Hawkins 11
RECEIVING: T. Pryor 3-68, D. Johnson 3-28, C. Coleman 2-69, I. Crowell 2-16, M. Johnson 2-9
PASSING: R. Griffin 12-26-190-0TDs-1
INTERCEPTIONS: None
SACKS: C. Kirksey 1.0, C. Nassib 1.0
FIELD GOALS: P. Murray (35G)



PHILADELPHIA 29, CHICAGO 14 MONDAY, SEPTEMBER 19, 2016 - SOLDIER FIELD

The Eagles kicked off their 2016 road schedule when they traveled to Chicago to face the Bears on *Monday Night Football*.



Philadelphia's defense set the tone early when Eagles **S Malcolm Jenkins** sacked Bears QB Jay Cutler on the second play from scrimmage, setting up a third-and-20 and an eventual fourth-down punt. Appearing in the second

game of his career, rookie **QB Carson Wentz** came out of the gates strong on the Birds' first possession, completing 8-of-9 attempts to set up a 25-yard field goal by **K Caleb Sturgis**.

On Chicago's next drive, Cutler completed passes of 31 yards (**WR Eddie Royal**) and 22 yards (**WR Alshon Jeffery**) to

move the Bears into the red zone, but the Birds defensed tightened up and forced a field goal attempt which Chicago **K Connor Barth** clanked off the left upright.

Despite the missed field goal, the Bears were able to take a 7-3 lead on their next possession, as **RB Jeremy Langford** capped a six-play, 65-yard drive with a 1-yard touchdown.

Langford's touchdown proved to be the last offensive score for the home team, as the Eagles defense put a stranglehold on the Bears offense for the remainder of the game.

Following Chicago's touchdown, Sturgis hit two field goals to close out the first half (29 and 53 yards), propelling the visitors to a 9-7 halftime lead.

After the teams traded numerous possessions to start the second half, Philadelphia broke the game wide open at the end of the third quarter. Taking over at his own 32, Wentz completed

a 22-yard pass to **WR Jordan Matthews** to spark an eightplay, 68-yard drive, which was punctuated by a <u>3-yard rushing</u> touchdown by **RB Ryan Mathews**.

Moments after Mathews' touchdown gave Philly a 16-7 lead, the Eagles offense received



another scoring opportunity courtesy of Eagles LB Nigel Bradham.

On Chicago's next play from scrimmage, Bradham picked off a Cutler pass and returned the interception to the Bears 2-yard line. Wentz immediately hit **TE Trey Burton** for a touchdown and although Sturgis missed the ensuing extra point, the Eagles found themselves with a comfortable 22-7 advantage.

The Bears fumbled on their next possession, setting up the Eagles' third touchdown of the night: a 1-yard run by Mathews.

EAGLES INDIVIDUAL STATISTICS

RUSHING: D. Sproles 12-40, R. Mathews 9-32-2TDs, W. Smallwood 2-16, C. Wentz 6-10, K. Barner 2-2, J. Huff 1-0

RECEIVING: J. Matthews 6-71, T. Burton 5-49-1TD, N. Agholor 4-42, D. Green-Beckham 2-18, D. Sproles 2-8, R. Mathews 1-3, J. Huff 1--1

PASSING: C. Wentz 21-34-190-1TD-0

INTERCEPTIONS: N. Bradham 1-28

SACKS: B. Graham 1.0, M. Jenkins 1.0, D. Vaeao 1.0

FIELD GOALS: C. Sturgis (25G, 29G, 53G)



SCORING RECAP						
	1st 2nd 3rd 4th Pts					
Philadelphia	3	6	13	7	29	
Chicago	0	7	0	7	14	
Phi - C. Sturgis, 25 FG (13-47, 7:26)						
Chi - J. Langford, 1 run (Barth) (6-65, 3:44)						
Phi - C. Sturgis, 29 FG (11-77, 5:11)						
Phi - C. Sturgis, 53 FG (8-38, 1:35)						
Phi - R. Mathews, 3 run (Sturgis) (8-68, 4:31)						
Phi - T. Burton, 2 pass from Wentz (kick failed, hlu) (1-2, 0:04)						
Phi - R. Mathews, 1 run (Sturgis) (6-46, 3:05)						
Chi - E. Royal, 65 punt return (Barth)						

TEAM STATISTICS					
	PHILADELPHIA	CHICAGO			
First Downs	21	16			
Net Yards Gained	280	284			
Rushes/Yards	32/100	18/64			
Net Yards Passing	180	220			
Att/Comp/INT	34/21/0	29/21/1			
Sacked/Yards Lost	2/10	3/15			
Punts/Average	5/43.6	4/37.8			
Fumbles/Lost	0/0	2/2			
Penalties/Yards	5/34	7/60			
Time of Possession	36:05	23:55			
3rd-Down Efficiency	3/15	4/10			
Turnover Ratio	+3	-3			

Chicago managed to score its second touchdown of the night on a 65-yard punt return by Royal, but the Eagles' lead proved to be too much for the home team.

Notes: Doug Pederson became the first Eagles head coach in the Super Bowl Era to win his first two games with the team. The last Philadelphia head coach to accomplish the feat was Nick Skorich in 1961.

Weather: Mostly Cloudy, 84 Wind: SW 5 mph Surface: Grass Time: 3:02

BEARS INDIVIDUAL STATISTICS
RUSHING: J. Langford 11-28-1TD, J. Howard 3-22, K. White 1-9, K. Carey 2-3, P. Lasike 1-2
RECEIVING: A. Jeffery 5-96, E. Royal 4-52, K. White 4-36, Z. Miller 4-33, J. Howard 2-9, J. Langford 1-6, K. Carey 1-3
PASSING: J. Cutler 12-17-157-0TDs-0, B. Hoyer 9-12-78-0TDs-0
INTERCEPTIONS: None
SACKS: S. Acho 1.0, W. Young 1.0
FIELD GOALS: C. Barth (31LU)

PHILADELPHIA 34, PITTSBURGH 3 SUNDAY, SEPTEMBER 25, 2016 - LINCOLN FINANCIAL FIELD

Following a *Monday Night Football* road win in Week 2 at Chicago, the Eagles returned to Lincoln Financial Field to face the



Pittsburgh Steelers in Week 3. Despite the quick turnaround that comes from playing on a Monday night, the Birds got off to a fast start against their Western Pennsylvania counterparts.

Steelers **QB Ben Roethlisberger** led Pittsburgh into the red zone on the game's opening possession; however, the Eagles were able to keep Pittsburgh off the board when **DT Bennie Logan** burst through the Steelers line to block a 36-yard field goal attempt by **K Chris Boswell**.

Following the block, Eagles QB Carson Wentz hit TE Brent Celek for 22 yards and RB Darren Sproles for 40 yards on back-to-back plays to move the Eagles inside the Pittsburgh 15-yard line and set up a 29-yard field goal by K Caleb Sturgis.

The Eagles defense forced a quick punt on the Steelers' ensuing possession to return the ball to the Philadelphia offense and help set up the Birds' longest touchdown drive of the season.

Taking over at his own 18, Wentz directed a 12-play, 82-yard drive and gave Philadelphia a 10-0 lead when he <u>connected with</u> **WR Jordan Matthews** for a 12-yard touchdown.

Both teams traded field goals to close out the second quarter, with Boswell connecting from 40 yards and Sturgis hitting his second kick of the contest (38 yards) to make the score 13-3 at halftime.

The Eagles received the ball to start the second half and needed just three plays to add to their lead. Facing a thirdand-8 on his own 27. Wentz stepped up in the pocket, scrambled to his right and lofted a perfect pass down the right sideline to Sproles. The



veteran running back adjusted his route, hauled in the pass and weaved his way to the end zone for a 73-yard score.

Sproles' touchdown gave the home team a 20-3 lead and allowed the Birds' defense to help close out the game.

Down by 17 points, Pittsburgh elected to go for it on fourthand-5 from the Philadelphia 33 and Eagles **S Malcolm Jenkins** broke up a pass intended for Steelers **WR Antonio Brown**. The stop led to yet another Eagles' scoring drive, as rookie <u>RB Wendell</u> <u>Smallwood scored the first touchdown of his career to give the</u> <u>Eagles a 27-3 lead</u>.

EAGLES INDIVIDUAL STATISTICS RUSHING: W. Smallwood 17-79-1TD, K. Barner 8-42-1TD, C. Wentz 1-10, D. Sproles 2--1, R. Mathews 2--5 RECEIVING: D. Sproles 6-128-1TD, J. Huff 4-20, B. Celek 3-61,

D. Green-Beckham 3-33, N. Agholor 3-21, T. Burton 2-19, J. Matthews 2-19-1TD

PASSING: C. Wentz 23-31-301-2TDs-0

INTERCEPTIONS: R. McLeod 1-0

SACKS: F. Cox 2.0, B. Graham 1.0, B. Logan 1.0

FIELD GOALS: C. Sturgis (29G, 38G)



SCORING RECAP							
	1st 2nd 3rd 4th Pts						
Pittsburgh	0	3	0	0	3		
Philadelphia 3 10 21 0 34							
Phi - C. Sturgis, 29 FG	(7-63, 3	3:20)					
Phi - J. Matthews, 12 pass from Wentz (Sturgis) (12-82, 6:06)							
Pit - C. Boswell, 40 FG (8-61, 4:24)							
Phi - C. Sturgis, 38 FG (10-58, 5:15)							
Phi - D. Sproles, 73 pass from Wentz (Sturgis) (3-75, 2:06)							
Phi - W. Smallwood, 1 run (Sturgis) (7-67, 4:58)							
Phi - K. Barner, 8 run (Sturgis) (3-41, 1:24)							

TEAM STATISTICS					
	PITTSBURGH	PHILADELPHIA			
First Downs	15	25			
Net Yards Gained	251	426			
Rushes/Yards	10/29	30/125			
Net Yards Passing	222	301			
Att/Comp/INT	44/24/1	31/23/0			
Sacked/Yards Lost	4/35	0/0			
Punts/Average	3/55.0	4/41.3			
Fumbles/Lost	2/1	1/0			
Penalties/Yards	7/77	10/99			
Time of Possession	25:04	34:56			
3rd-Down Efficiency	4/11	4/10			
Turnover Ratio	-2	+2			

The Birds' defense continued its dominating performance on Pittsburgh's next drive, as <u>DT Fletcher Cox recorded his second</u> sack of Roethlisberger and forced a fumble that was picked up by <u>DE Brandon Graham</u> and returned to the Steelers 41.

The Eagles offense capitalized on the turnover when **RB** Kenjon Barner scored his first career touchdown on an 8-yard run to make the final score 34-3.

The win improved the Eagles' record to 3-0 heading into the bye week.

Weather: Sunny, 73 Wind: NNE 7 mph Surface: Grass Time: 2:56

STEELERS INDIVIDUAL STATISTICS
RUSHING: D. Williams 8-21, B. Roethlisberger 1-7, D. Richardson 1-1
RECEIVING: A. Brown 12-140, D. Williams 4-23, S. Coates 3-50, E. Rogers 2-32, J. James 2-10, M. Wheaton 1-2
PASSING: B. Roethlisberger 24-44-257-0TDs-1
INTERCEPTIONS: None
SACKS: None
FIELD GOALS: C. Boswell (36B, 40G)



PHILADELPHIA 23, DETROIT 24

SUNDAY, OCTOBER 9, 2016 - FORD FIELD

The Birds got off to a slow start in their first game back from

the bye, as Lions **QB Matthew Stafford** guided the home team down the field on the game's opening possession and gave Detroit a 7-0 lead when he connected with **RB Theo Riddick** on a 1-yard touchdown pass.

After a quick stop by the Lions defense, Stafford went back to work and engineered a nine-play, 80-yard drive, which was capped yet again by a receiving touchdown from Riddick (17 yards).

With Philadelphia in need of a spark to stop the Lions' offensive surge, Eagles

rookie **QB Carson Wentz** put together a nine-play, 75-yard drive that featured five Philadelphia first downs and five plays of 10-plus yards. The Birds cut their deficit to 14-7 when **RB Ryan Mathews** caught a 1-yard touchdown from Wentz.

Despite the brief swing in momentum, the Lions offense continued to roll on its next possession, as Stafford drove the home team deep into Eagles territory once again and **WR Marvin Jones** gave Detroit a 21-7 lead on a 1-yard touchdown catch with 3:08 left in the first half.

Eagles **K Caleb Sturgis** hit a 50-yard field goal as time expired in the half to make the score 21-10 at the break.



The Eagles jumped out to a fast start in the third quarter, as Wentz hit WR Nelson Agholor for 18 yards, Mathews for 17 yards and WR Dorial Green-Beckham for 26 yards to move the Eagles down to the Lions 3. Two plays later, Wentz found WR

Josh Huff over the middle for a 1-yard touchdown to make the score 21-17.

The Eagles defense returned to its dominant form in the second half and on Detroit's first drive of the half, <u>Eagles LB Nigel</u> <u>Bradham scooped up a Stafford fumble at the Lions 16</u> and Sturgis hit another field goal to make the score 21-20.

After the Birds forced Detroit to punt on back-to-back possessions, Sturgis finished a fourth-quarter drive with a 49yard field goal to give the Eagles a 23-21 lead with less than seven minutes remaining in regulation.

The Philly defense forced another three-and-out on Detroit's next possession, but the Birds offense was unable to seal the game when Mathews fumbled on third-and-2 and the Lions

EAGLES INDIVIDUAL STATISTICS
RUSHING: D. Sproles 5-45, R. Mathews 11-42, C. Wentz 2-14, J. Huff 2-10, N. Agholor 1-5
RECEIVING: R. Mathews 5-33-1TD, J. Matthews 4-65, D. Sproles 4-23, D. Green-Beckham 3-43, Z. Ertz 3-37, J. Huff 3-5-1TD, N. Agholor 2-27, T. Burton 1-5
PASSING: C. Wentz 25-33-238-2TDs-1
INTERCEPTIONS: None
SACKS: F. Cox 1.0, V. Curry 1.0, B. Logan 1.0, TEAM 1.0
FIELD GOALS: C. Sturgis (50G, 33G, 49G)





SCORING RECAP							
	1st 2nd 3rd 4th Pts						
Philadelphia	0	10	10	3	23		
Detroit	14	7	0	3	24		
Det - T. Riddick, 1 pas	s from S	Stafford	(Prater)	(11-75,	5:23)		
Det - T. Riddick, 17 pa	Det - T. Riddick, 17 pass from Stafford (Prater) (9-80, 5:09)						
Phi - R. Mathews, 1 pass from Wentz (Sturgis) (9-75, 5:32)							
Det - M. Jones, 1 pass from Stafford (Prater) (12-75, 7:13)							
Phi - C. Sturgis, 50 FG (11-43, 3:08)							
Phi - J. Huff, 1 pass from Wentz (Sturgis) (9-75, 5:42)							
Phi - C. Sturgis, 33 FG (4-2, 1:00)							
Phi - C. Sturgis, 49 FG (11-49, 5:21)							
Det - M. Prater, 29 FG (7-34, 1:06)							

TEAM STATISTICS					
	PHILADELPHIA	DETROIT			
First Downs	18	21			
Net Yards Gained	346	244			
Rushes/Yards	21/116	27/80			
Net Yards Passing	230	164			
Att/Comp/INT	33/25/1	25/19/0			
Sacked/Yards Lost	3/8	4/16			
Punts/Average	2/38.0	3/53.0			
Fumbles/Lost	2/1	1/1			
Penalties/Yards	14/111	2/18			
Time of Possession	29:36	30:24			
3rd-Down Efficiency	5/11	3/9			
Turnover Ratio	-1	+1			

recovered the loose ball at the Eagles 45. A few plays later, Lions **K Matt Prater** hit a 29-yard field goal to give Detroit a 24-23 lead with 1:28 left in the game.

The Eagles attempted to put together a game-winning drive, but Wentz was intercepted by Lions **CB Darius Slay** on the drive's opening play.

Weather: Indoors	Wind: None	Surface: Field Turf	Time: 3:04
------------------	------------	---------------------	-------------------

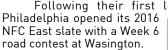
LIONS INDIVIDUAL STATISTICS
RUSHING: T. Riddick 11-49, M. Stafford 6-16, Z. Zenner 7-9, G. Tate 3-6
RECEIVING: T. Riddick 6-33-2TDs, A. Boldin 4-48, M. Jones 4-37-1TD, G. Tate 3-39, Z. Zenner 2-23
PASSING: M. Stafford 19-25-180-3TDs-0
INTERCEPTIONS: D. Slay 1-11
SACKS: A. Bryant 1.0, A. Robinson 1.0, D. Taylor 1.0
FIELD GOALS: M. Prater (29G)

PHILADELPHIA 20, WASHINGTON 27

SUNDAY, OCTOBER 16, 2016 - FEDEXFIELD



Following their first loss of the season at Detroit,



For the second straight week, the Eagles fell behind 14-0 and were forced to dig themselves out of an early hole.

The scoring began when Redskins QB Kirk Cousins directed touchdown drives on back-to-back possessions to end the first quarter and start the second quarter. Cousins capped both of those drives with touchdown passes, first to WR Jamison Crowder and then to TE Vernon Davis.



Once again faced with the task of playing from behind, the Birds received two second-quarter scores from their defense and special teams to put them back in the game.

Following Davis' touchdown, which gave Washington its 14-0 lead, Eagles rookie **RB Wendell Smallwood** took the ensuing kickoff to the house for an 86-yard touchdown.

Feeding off the energy provided by the special teams unit, the Eagles defense provided another spark on the Redskins' next possession. On first-and-10 from the Philadelphia 38, Cousins targeted Davis over the middle, but Eagles S Malcolm Jenkins

undercut the route, picked off Cousins and dashed down the sideline for a 64yard touchdown.

With the game knotted at 14-14, Washington restored its lead just before halftime when **RB Matt Jones** plunged into the end zone from 1 yard out to give

the Redskins a 21-14 advantage.

Washington reached the red zone on the opening drive of the second half, but was forced to settle for a 32-yard field goal by K Dustin Hopkins.

With the Eagles trailing 24-14 entering the fourth quarter, Eagles **QB Carson Wentz** moved Philadelphia into scoring position when he connected with WR Jordan Matthews on a 54-yard pass. Three plays later, K Caleb Sturgis hit a 38-yard field goal to cut Washington's lead to 24-17.

Both teams traded field goals on their next possessions, with Sturgis connecting on a 28-yard kick to make it a one-score game with just over five minutes remaining in regulation.

The Birds defense immediately forced a three-and-out and returned the ball to its offense with four minutes left in the contest.

RUSHING: R. K. Barner 2-

RECEIVING: 1-23, Z. Ertz

PASSING: C.

INTERCEPTIC

SACKS: None

FIELD GOALS



9	5CORIN	G RECA	\P							
	1st 2nd 3rd 4th									
Philadelphia	0	14	0	6	20					
Washington	7	14	3	3	27					
Was - J. Crowder, 16 pass from Cousins (Hopkins) (3-71, 1:31)										
Was - V. Davis, 13 pass from Cousins (Hopkins) (9-90, 5:51)										
Phi - W. Smallwood, 86 kickoff return (Sturgis)										
Phi - M. Jenkins, 64 in	tercepti	on retur	n (Sturg	is)						
Was - M. Jones, 1 run	(Hopkin	s) (13-7	5, 3:49)							
Was - D. Hopkins, 32 F	-G (12-6	5, 6:20)								
Phi - C. Sturgis, 38 FG	(9-70, 3	3:50)								
Was - D. Hopkins, 50 f	-G (7-58	, 3:13)								
Phi - C. Sturgis, 28 FG	(8-69, 4	:23)								

TEAM STATISTICSPHILADELPHIAWASHINGTONFirst Downs1226Net Yards Gained239493Rushes/Yards21/9433/230Net Yards Passing145263Att/Comp/INT22/11/034/18/1Sacked/Yards Lost5/340/0										
	PHILADELPHIA	WASHINGTON								
First Downs	12	26								
Net Yards Gained	239	493								
Rushes/Yards	21/94	33/230								
Net Yards Passing	145	263								
Att/Comp/INT	22/11/0	34/18/1								
Sacked/Yards Lost	5/34	0/0								
Punts/Average	6/44.3	4/52.8								
Fumbles/Lost	0/0	0/0								
Penalties/Yards	13/114	9/75								
Time of Possession	25:47	34:13								
3rd-Down Efficiency	4/12	7/13								
Turnover Ratio	+1	-1								

Taking over at his own 30, Wentz drove the Eagles as far as the Redskins 42-yard line, but back-to-back sacks on second and third down forced the Eagles to punt the ball away.

From there, Washington's offense was able to gain one final first down and run out the clock to secure a 27-20 victory.

Weather: Sunny, 69 Wind: SSW 13 mph Surface: Grass **Time:** 3:09

EAGLES INDIVIDUAL STATISTICS	REDSKINS INDIVIDUAL STATISTICS				
. Mathews 9-60, D. Sproles 4-20, W. Smallwood 4-6, -6, C. Wentz 2-2	RUSHING: M. Jones 16-135-1TD, R. Kelley 5-59, C. Thompson 9-37, K. Cousins 2-8, J. Crowder 19				
J. Matthews 3-75, N. Agholor 3-34, D. Green-Beckham 1-22, W. Smallwood 1-14, T. Burton 1-7, D. Sproles 1-4	RECEIVING: P. Garcon 6-77, D. Jackson 4-55, J. Crowder 3-52- 1TD, C. Thompson 3-29, V. Davis 2-50				
. Wentz 11-22-179-0TDs-0	PASSING: K. Cousins 18-34-263-2TDs-1				
ONS: M. Jenkins 1-64-1TD	INTERCEPTIONS: None				
e	SACKS: R. Kerrigan 2.5, R. Jean Francois 1.0, W. Blackmon 0.5,				
S: C. Sturgis (38G, 28G)	T. Murphy 0.5, P. Smith 0.5				
, , , , , , , , , , , , , , , ,	FIELD GOALS: D. Hopkins (32G, 50G))				

Jenkins

PHILADELPHIA 21, MINNESOTA 10 SUNDAY, OCTOBER 23, 2016 - LINCOLN FINANCIAL FIELD

After nearly a month since their last home game, the Eagles returned to Lincoln Financial Field to host the 5-0 Minnesota



Vikings in Week 7. In need of a victory following back-to-back road losses, the Eagles were faced with a tough task, but proved up to the challenge.

The first quarter got off to an unorthodox start, as the two teams combined for five turnovers: three by the home team and two by the visitors.

Backed up inside his own 10, Eagles **QB Carson Wentz** was intercepted by Vikings **S Andrew Sendejo**, and while it initially appeared that Sendejo was headed for the end zone, Eagles **LG Allen** down at the 2 word line

Barbre brought the Vikings safety down at the 2-yard line. Although it may have been overlooked at the time, Barbre's

touchdown-saving tackle proved to be a significant play for the Birds, as <u>Eagles S Rodney McLeod</u> picked off Vikings QB Sam Bradford three plays later to keep Minnesota off the board.

The two teams exchanged fumble recoveries on their next possesions and Wentz threw his second interception of the day to close out the quarter.

Minnesota got the scoring started in the second quarter when **K Blair Walsh** connected on a 48-yard field goal to give the Vikings a 3-0 lead. However, the Vikings' lead was short lived, as <u>Eagles WR Josh Huff</u> returned the ensuing kickoff 98 yards for a touchdown and Wentz ran the ball in for a 2-point conversion to give the Eagles a 8-3 advantage.

Later in the second quarter, Bradford committed his third

turnover of the game when McLeod sacked the former Eagles quarterback and forced a fumble that was recovered by teammate DT Beau Allen.

Following the fumble recovery, Eagles **K Caleb Sturgis** hit a 35 yard field goal to extend



Philadelphia's lead to 11-3 at the half.

The Eagles defense continued to apply pressure to Bradford and the Minnesota offense in the second half, as **LBs Jordan Hicks** and **Nigel Bradham** notched sacks on back-to-back plays of the Vikings' opening possesion to forced a punt.

Following the punt, Wentz and the offense put together their first touchdown drive of the game: a nine-play, 77-yard drive that

EAGLES INDIVIDUAL STATISTICS

RUSHING: R. Mathews 14-56, D. Spro 4-13, C. Wentz 5-6	oles 3-26, W. Smallwood
---	-------------------------

RECEIVING: J. Huff 4-39, J. Matthews 3-10, D. Sproles 2-23, N. Agholor 2-10, D. Green-Beckham 2-8-1TD, R. Mathews 1-27, Z. Ertz 1-14, B. Celek 1-7

PASSING: C. Wentz 16-28-138-1TD-2

INTERCEPTIONS: R. McLeod 1-0

SACKS: C. Barwin 1.0, N. Bradham 1.0, B. Graham 1.0, J. Hicks 1.0, R. McLeod 1.0, S. Means 1.0

FIELD GOALS: C. Sturgis (35G, 21G)



SCORING RECAP											
	1st	2nd	3rd	4th	Pts						
Minnesota	0	3	0	7	10						
Philadelphia 0 11 7 3 2											
Min - B. Walsh, 48 FG (12-50, 4:57)											
Phi - J. Huff, 98 kickof	f return	(C. Wen	tz run)								
Phi - C. Sturgis, 35 FG	(10-35,	2:35)									
Phi - D. Green-Beckhar	n, 5 pass	from We	entz (Stu	rgis) (9-7	77, 5:51)						
Phi - C. Sturgis, 21 FG	(9-47, 5	:32)									
Min - C. Patterson, 14	pass fro	m Bradf	ord (Wal	sh) (11-	56, 3:56)						

1	EAM STATISTICS	
	MINNESOTA	PHILADELPHIA
First Downs	18	15
Net Yards Gained	282	239
Rushes/Yards	27/93	26/101
Net Yards Passing	189	138
Att/Comp/INT	41/24/1	28/16/2
Sacked/Yards Lost	6/35	0/0
Punts/Average	4/45.3	4/50.5
Fumbles/Lost	5/3	4/2
Penalties/Yards	7/56	7/53
Time of Possession	32:08	27:52
3rd-Down Efficiency	9/19	4/11
Turnover Ratio	Even	Even

was capped <u>WR Dorial Green-Beckham's first touchdown grab as</u> an Eagle.

In full control of the contest with an 18-3 lead, the Birds' defense stifled Minnesota on its next two possessions, stoning the Vikings on fourth-and-1 from the Eagles 6 and fourth-and-three on the Vikings 47.

Sturgis added a fourth-quarter field goal and Bradford threw his first touchdown pass of the game with 37 seconds remaining to bring the final score to 21-10.

Weather: Clear, 62 Wind: W 20 mph Surface: Grass Time: 3:09

VIKINGS INDIVIDUAL STATISTICS

RUSHING: M. Asiata 12-55, J. McKinnon 11-43, Z. Line 2-2, S. Bradford 1--1, R. Hillman 1--6

RECEIVING: C. Patterson 7-67-1TD, M. Asiata 6-25, K. Rudolph 5-55, A. Thielen 2-52, S. Diggs 2-18, J. McKinnon 1-5, R. Hillman 1-2

PASSING: S. Bradford 24-41-224-1TD-1

INTERCEPTIONS: A. Sendejo 1-16, X. Rhodes 1-0

SACKS: None

FIELD GOALS: B. Walsh (48G)



2016 UNOFFICIAL DEPTH CHART

Compiled by the Eagles public relations staff

OFFE	NSE			
WR	17 Nelson Agholor	16 Bryce Treggs		
LT	71 Jason Peters	64 Matt Tobin	69 Dillon Gordon	
LG	76 Allen Barbre	73 Isaac Seumalo		
С	62 Jason Kelce	61 Stefen Wisniewski	68 Josh Andrews	
RG	79 Brandon Brooks	61 Stefen Wisniewski		
RT	72 Halapoulivaati Vaitai	76 Allen Barbre		
TE	86 Zach Ertz	87 Brent Celek	47 Trey Burton	
WR	81 Jordan Matthews			
WR	18 Dorial Green-Beckham	13 Josh Huff		
RB	24 Ryan Mathews	43 Darren Sproles	34 Kenjon Barner	28 Wendell Smallwood
QB	11 Carson Wentz	10 Chase Daniel		
DEFE	NSE			
DE	55 Brandon Graham	75 Vinny Curry	56 Bryan Braman	
DT	91 Fletcher Cox	97 Destiny Vaeao	77 Taylor Hart	
DT	96 Bennie Logan	94 Beau Allen		
DE	98 Connor Barwin	90 Marcus Smith	51 Steven Means	
OLB	53 Nigel Bradham	52 Najee Goode		
MLB	58 Jordan Hicks	50 Stephen Tulloch		
OLB	95 Mychal Kendricks	54 Kamu Grugier-Hill		
CB	21 Leodis McKelvin	31 Jalen Mills		
CB	22 Nolan Carroll	37 C.J. Smith		
S	23 Rodney McLeod	42 Chris Maragos		
S	27 Malcolm Jenkins	26 Jaylen Watkins	29 Terrence Brooks	
SPECI	AL TEAMS			
Ρ	8 Donnie Jones			
Κ	6 Caleb Sturgis			
Н	8 Donnie Jones	10 Chase Daniel		
PR	43 Darren Sproles	34 Kenjon Barner		
KOR	13 Josh Huff	28 Wendell Smallwood	34 Kenjon Barner	
LS	46 Jon Dorenbos			

PRONUN	CIATION GUIDE	PRACTICE SQUAD						
Nelson Agholor	AGG-uh-lore	NO	NAME	POS	HT	WT	COLLEGE	
Allen Barbre	BAR-ber	2	Aaron Murray	QB	6-1	207	Georgia	
Kenjon Barner	ken-YON	14	David Watford	WR	6-2	212	Hampton	
Jon Dorenbos	DORN-boss	38	Aaron Grymes	СВ	5-11	185	Idaho	
Najee Goode	NAH-jee GOOD	39	Byron Marshall	RB	5-9	201	Oregon	
Dorial Green-Beckham	dore-ee-ELL	48	Don Cherry	LB	6-2	240	Villanova	
Kamu Grugier-Hill	KAH-moo GREW-jay HILL	74	Aaron Neary	С	6-4	301	Eastern Washington	
Jason Kelce	KELL-see	78	Darrell Greene	G	6-3	321	San Diego State	
Chris Maragos	MARE-uh-gose	80	Paul Turner	WR	5-10	193	Louisiana Tech	
Isaac Seumalo	say-uh-MAH-low	82		TE	6-4	235	Utah	
Wendell Smallwood	when-DELL		Anthony Denham					
Destiny Vaeao	VIE-ow	93	Aziz Shittu	DT	6-2	288	Stanford	
Halapoulivaati Vaitai	hal-lah-POO-lee-VAH-tee VIE-tie							
Stefen Wisniewski	STEFF-in wiz-NEW-ski							

ALPHABETICAL ROSTER

NO		DOC	117	W/T	DOD					
NU 17	NAME Agholor, Nelson	POS WR	HT 6-0	WT 198	5/24/93	23	EXF 2		HOMETOWN Tampa, FL	HOW ACQ D1-15
94	Allen, Beau	DT	6-3	327	5/24/93 11/14/91	23 24	2	Wisconsin	Minnetonka, MN	D7-14
68	Andrews, Josh	C/G	6-2	311	6/21/91	25	2	Oregon State	Ontario, CA	FA-14
76	Barbre, Allen	G/T	6-4	310	6/22/84	32	9	Missouri Southern State	Granby, MO	FA-13
34		RB	5-9	195	4/28/90	26	3	Oregon	Riverside, CA	T-Car-14
98	Barwin, Connor	DE	6-4	264	10/15/86	30	8	Cincinnati	Detroit, MI	FA-Hou-13
53	Bradham, Nigel	LB	6-2	241	9/04/89	27	5	Florida State	Crawfordville, FL	FA-Buf-16
	Braman, Bryan	DE	6-5	241	5/04/87	29	6	West Texas A&M	Spokane, WA	FA-Hou-14
79	Brooks, Brandon	G	6-5	335	8/19/89	27	5	Miami (OH)	Milwaukee, WI	FA-Hou-16
29	Brooks, Terrence	S	5-11	200	3/02/92	24	3	Florida State	Dunnellon, FL	W-Bal-16
47	Burton, Trey	TE	6-3	235	10/29/91	25	3	Florida	Venice, FL	FA-14
22	Carroll, Nolan	СВ	6-1	205	1/18/87	29	7	Maryland	Green Cove Springs, FL	FA-Mia-14
87	Celek, Brent	TE	6-4	255	1/25/85	31	10	Cincinnati	Cincinnati, OH	D5b-07
91	Cox, Fletcher	DT	6-4	310	12/13/90	25	5	Mississippi State	Yazoo City, MS	D1-12
75	Curry, Vinny	DE	6-3	279	6/30/88	28	5	Marshall	Neptune, NJ	D2b-12
10	Daniel, Chase	QB	6-0	225	10/07/86	30	8	Missouri	Southlake, TX	FA-KC-16
46	Dorenbos, Jon	LS	6-0	250	7/21/80	36	14	Texas-El Paso	Garden Grove, CA	FA-06
86	Ertz, Zach	TE	6-5	250	11/10/90	25	4	Stanford	Danville, CA	D2-13
52	Goode, Najee	LB	6-0	244	6/04/89	27	5	West Virginia	Cleveland, OH	W-TB-13
69	Gordon, Dillon	G	6-4	322	9/02/93	23	R	LSU	River Ridge, LA	FA-16
55	Graham, Brandon	DE	6-2	265	4/03/88	28	7	Michigan	Detroit, MI	D1-10
18	Green-Beckham, Dorial	WR	6-5	237	4/12/93	23	2	Oklahoma	Springfield, MO	T-Ten-16
	Grugier-Hill, Kamu	LB	6-2	220	5/16/94	22	R	Eastern Illinois	Honolulu, HI	W-NE-16
77	Hart, Taylor	DT	6-6	305	2/22/91	25	3	Oregon	Tualatin, OR	W-SF-16
	Hicks, Jordan	LB	6-1	236	6/27/92	24	2	Texas	Cincinnati, OH	D3-15
13	Huff, Josh	WR	5-11	206	10/14/91	25	3	Oregon	Houston, TX	D3-14
27	Jenkins, Malcolm	S	6-0	204	12/20/87	28	8	Ohio State	Piscataway, NJ	FA-N0-14
8	Jones, Donnie	Ρ	6-2	221	7/05/80	36	13	LSU	Baton Rouge, LA	FA-Hou-13
62	Kelce, Jason	C	6-3	295	11/05/87	28	6	Cincinnati	Cleveland, OH	D6a-11
95	Kendricks, Mychal	LB	6-0	240	9/28/90	26	5	California	Fresno, CA	D2a-12
96	Logan, Bennie	DT	6-2	315	12/28/89	26	4	LSU	Coushatta, LA	D3-13
42	Maragos, Chris	S	5-10	200	1/06/87	29	7	Wisconsin	Racine, WI	FA-Sea-14
24	Mathews, Ryan	RB	6-0	220	10/10/87	29	7	Fresno St.	Bakersfield, CA	FA-SD-15
81	Matthews, Jordan	WR	6-3	212	7/16/92	24	3	Vanderbilt Trave	Madison, AL	D2-14
21	McKelvin, Leodis	CB S	5-10 5-10	185	9/01/85	31	9 5	Troy	Waycross, GA	FA-16
23 51	McLeod, Rodney	DE	5-10 6-3	195 263	6/23/90 9/16/90	26 26	5 2	Virginia Buffalo	Hyattsville, MD	FA-LA-16 PS-Hou-15
31	Means, Steven Mills, Jalen	CB	6-0	191	4/06/94	20	R	LSU	Buffalo, NY DeSoto, TX	D7a-16
71	Peters, Jason	T	6-4	328	1/22/82	34		Arkansas	Queen City, TX	T-Buf-09
73	Seumalo, Isaac	G	6-4	303	10/29/93	23	R	Oregon State	Corvallis, OR	D3-16
	Smallwood, Wendell	RB	0-4 5-10	208	1/20/94			West Virginia	Elkton, MD	D5a-16
	Smith, C.J.	CB	5-11	189	5/10/93	23	R	North Dakota State	Burnsville, MN	FA-16
	Smith, Marcus	DE	6-3	251	3/31/92	24	3	Louisville	Columbus, GA	D1-14
	Sproles, Darren	RB	5-6	190	6/20/83	33		Kansas State	Olathe, KS	T-N0-14
6	Sturgis, Caleb	K	5-9	192	8/09/89	27	4	Florida	St. Augustine, FL	FA-15
	Tobin, Matt	G/T	6-6	290	6/05/90	26	4	lowa	Dyersville, IA	FA-13
	Treggs, Bryce	WR	6-0	185	4/30/94	22	R	California	Bellflower, CA	W-SF-16
	Tulloch, Stephen	LB	5-11	245	1/01/85		11	North Carolina State	Miami, FL	FA-16
	Vaeao, Destiny	DT	6-4	299	1/15/94	22	R	Washington State	Pago Pago, AS	FA-16
	Vaitai, Halapoulivaati	Т	6-6	320	6/16/93	23		-	Haltom, TX	D5b-16
26	Watkins, Jaylen	S	5-11	194	11/27/91	24	2	Florida	Cape Coral, FL	D4-14
11	Wentz, Carson	QB	6-5	237	12/30/92	23	R	North Dakota State	Bismarck, ND	D1-16
61	Wisniewski, Stefen	C/G	6-3	305	3/22/89	27	6	Penn State	Pittsburgh, PA	FA-Jax-16
INJU	JRED RESERVE									
33	Brooks, Ron	СВ	5-10	190	10/16/88	28		LSU	Irving, TX	FA-Buf-16
	McCalister, Alex	DE	6-6	239	10/17/93	23		Florida	Winston-Salem, NC	D7b-16
59	Walker, Joe	LB	6-2	236	12/11/92	23	R	Oregon	Palos Verdes, CA	D7c-16
	PENDED	_								
65	Johnson, Lane	Т	6-6	317	5/08/90	26	4	Oklahoma	Groveton, TX	D1-13

NUMERICAL ROSTER

		-			202						
	NAME	POS	HT	WT				COLLEGE	HOMETOWN	HOW ACQ	'16 GP/S/IA
6	Caleb Sturgis	κ	5-9	192	8/09/89	27	4	Florida	St. Augustine, FL	FA-15	6/0
8	Donnie Jones	Ρ	6-2	221	7/05/80	36		LSU	Baton Rouge, LA	FA-Hou-13	6/0
10	Chase Daniel	QB	6-0	225	10/07/86	30	8	Missouri	Southlake, TX	FA-KC-16	0/0
11	Carson Wentz	QB		237	12/30/92	23	R	North Dakota State	Bismarck, ND	D1-16	6/6
13	Josh Huff	WR	5-11	206	10/14/91	25	3	Oregon	Houston, TX	D3-14	6/2
16	Bryce Treggs	WR	6-0	185	4/30/94	22	R	California	Bellflower, CA	W-SF-16	0/0/6
17	Nelson Agholor	WR	6-0	198	5/24/93	23	2	USC	Tampa, FL	D1-15	6/5
18	Dorial Green-Beckham	WR	6-5	237	4/12/93	23	2	Oklahoma	Springfield, MO	T-Ten-16	6/2
21	Leodis McKelvin	СВ	5-10	185	9/01/85	31	9	Troy	Waycross, GA	FA-16	3/3/3
22	Nolan Carroll	СВ	6-1	205	1/18/87	29	7	Maryland	Green Cove Springs, FL	FA-Mia-14	6/6
23	Rodney McLeod	S	5-10	195	6/23/90	26	5	Virginia	Hyattsville, MD	FA-LA-16	6/6
24	Ryan Mathews	RB	6-0	220	10/10/87	29	7	Fresno State	Bakersfield, CA	FA-SD-15	6/5
26	Jaylen Watkins	S	5-11	194	11/27/91	24	2	Florida	Cape Coral, FL	D4-14	6/0
27	Malcolm Jenkins	S	6-0	204	12/20/87	28	8	Ohio State	Piscataway, NJ	FA-N0-14	6/6
28	Wendell Smallwood	RB	5-10	208	1/20/94	22	R	West Virginia	Elkton, MD	D5a-16	6/0
29	Terrence Brooks	S	5-11	200	3/02/92	24	3	Florida State	Dunnellon, FL	W-Bal-16	3/0/3
31	Jalen Mills	СВ	6-0	191	4/06/94	22	R	LSU	DeSoto, TX	D7a-16	6/1
33	Ron Brooks	СВ	5-10		10/16/88	28	5	LSU	Irving, TX	FA-Buf-16	6/5
34	Kenion Barner	RB	5-9	195	4/28/90	26	3	Oregon	Riverside, CA	T-Car-14	6/0
37	C.J. Smith	CB	5-11		5/10/93	23	R	North Dakota State	Burnsville, MN	FA-16	0/0/2
42	Chris Maragos	S	5-10		1/06/87	29	7	Wisconsin	Racine, WI	FA-Sea-14	6/0
43	Darren Sproles	RB	5-6	190	6/20/83	33	, 12	Kansas State	Olathe, KS	T-N0-14	6/1
43	Jon Dorenbos	LS	6-0	250	7/21/80			Texas-El Paso	,	FA-06	6/0
		TE		230		30 25	3	Florida	Garden Grove, CA	FA-00 FA-14	
47	Trey Burton				10/29/91				Venice, FL		5/1/1
50	Stephen Tulloch	LB DE	5-11		1/01/85		11		Miami, FL	FA-16	6/0
51	Steven Means		6-3	263	9/16/90	26	2	Buffalo	Buffalo, NY	PS-Hou-15	4/0/2
52	Najee Goode	LB	6-0	244	6/04/89	27	5	West Virginia	Cleveland, OH	W-TB-13	6/0
53	Nigel Bradham	LB	6-2	241	9/04/89	27	5	Florida State	Crawfordville, FL	FA-Buf-16	6/6
54	Kamu Grugier-Hill	LB	6-2	220	5/16/94	22	R	Eastern Illinois	Honolulu, HI	W-NE-16	6/0
55	Brandon Graham	DE	6-2	265	4/03/88	28	7	Michigan	Detroit, MI	D1-10	6/6
56	Bryan Braman	DE	6-5	241	5/04/87	29	6	West Texas A&M	Spokane, WA	FA-Hou-14	6/0
58	Jordan Hicks	LB	6-1	236	6/27/92	24	2	Texas	Cincinnati, OH	D3-15	6/6
61	Stefen Wisniewski	C/G	6-3	305	3/22/89	27	6	Penn State	Pittsburgh, PA	FA-Jax-16	6/0
62	Jason Kelce	С	6-3	295	11/05/87	28	6	Cincinnati	Cleveland, OH	D6a-11	6/6
64	Matt Tobin	G/T	6-6	290	6/05/90	26	4	lowa	Dyersville, IA	FA-13	6/1
68	Josh Andrews	C/G	6-2	311	6/21/91	25	2	Oregon State	Ontario, CA	FA-14	0/0/6
69	Dillon Gordon	G	6-4	322	9/02/93	23	R	LSU	River Ridge, LA	FA-16	0/0/6
71	Jason Peters	Т	6-4	328	1/22/82	34	13	Arkansas	Queen City, TX	T-Buf-09	6/6
72	Halapoulivaati Vaitai	Т	6-6	320	6/16/93	23	R	TCU	Haltom, TX	D5b-16	2/2/4
73	Isaac Seumalo	G	6-4	303	10/29/93	23	R	Oregon State	Corvallis, OR	D3-16	0/0/6
	Vinny Curry	DE		279	6/30/88	28	5	Marshall	Neptune, NJ	D2b-12	6/0
	Allen Barbre	G/T		310	6/22/84	32	9	Missouri Southern St.	Granby, MO	FA-13	6/6
79	Brandon Brooks	G	6-5	335	8/19/89	27	5	Miami (OH)	Milwaukee, WI	FA-Hou-16	6/6
81	Jordan Matthews	WR		212	7/16/92	24	3	Vanderbilt	Madison, AL	D2-14	6/5
86	Zach Ertz	TE	6-5	250	11/10/90	25	4	Stanford	Danville, CA	D2-13	4/4/3
87		TE		255	1/25/85				Cincinnati, OH	D5b-07	6/4
	Marcus Smith	DE	6-3	251	3/31/92	24	3	Louisville	Columbus, GA	D1-14	6/0
	Fletcher Cox	DT		310	12/13/90	25	5	Mississippi State	Yazoo City, MS	D1-12	6/6
	Beau Allen	DT	6-3	327	11/14/91	24	3	Wisconsin	Minnetonka, MN	D7-14	6/1
	Mychal Kendricks	LB		240	9/28/90	26		California	Fresno, CA	D2a-12	6/3
	Bennie Logan	DT		315	12/28/89	26	4	LSU	Coushatta, LA	D3-13	5/5/1
97	-	DT		299	1/15/94	22		Washington State	Pago Pago, AS	FA-16	6/0
	Connor Barwin	DE		264	10/15/86	30	8	Cincinnati	Detroit, MI	FA-Hou-13	6/6
70		DL	0-4	204	10/13/00	50	0	Cinclinati	Detion, Mi	1 A-1100-13	0/0
151.11											
	JRED RESERVE	CD	F 10	100	10/1//00	20	F			EA D. 6 1/	//=
	Ron Brooks	CB	5-10		10/16/88	28		LSU	Irving, TX	FA-Buf-16	6/5
	Alex McCalister	DE	6-6		10/17/93	23		Florida	Winston-Salem, NC	D7b-16	
59	Joe Walker	LB	6-2	236	12/11/92	23	к	Oregon	Palos Verdes, CA	D7c-16	
											
	PENDED	_			- /				• • •		
65	Lane Johnson	Т	6-6	317	5/08/90	26	4	Oklahoma	Groveton, TX	D1-13	4/4

POSITIONAL ROSTER

	NO	NAME	POS	HT	WT	DOB	AGE	EXP	COLLEGE	HOMETOWN	HOW ACQ
m	10	Chase Daniel	QB	6-0	225	10/07/86	30	8	Missouri	Southlake, TX	FA-KC-16
QB	11	Carson Wentz	QB	6-5	237	12/30/92	23	R	North Dakota State	Bismarck, ND	D1-16
	24	Ryan Mathews	RB	6-0	220	10/10/87	29	7	Fresno St.	Bakersfield, CA	FA-SD-15
~		Wendell Smallwood	RB	5-10	208	1/20/94	22	-	West Virginia	Elkton, MD	D5a-16
RB		Kenjon Barner	RB	5-9	195	4/28/90	26	3	Oregon	Riverside, CA	T-Car-14
		Darren Sproles	RB	5-6	190	6/20/83	33		Kansas State	Olathe, KS	T-N0-14
		Josh Huff	WR	5-0	206	10/14/91	25			•	
	13							3	Oregon	Houston, TX	D3-14
~	16	Bryce Treggs	WR	6-0	185	4/30/94	22		California	Bellflower, CA	W-SF-16
WR	17	Nelson Agholor	WR	6-0	198	5/24/93	23	2	USC	Tampa, FL	D1-15
	18	Dorial Green-Beckham		6-5	237	4/12/93	23	2	Oklahoma	Springfield, MO	T-Ten-16
	81	Jordan Matthews	WR	6-3	212	7/16/92	24	3	Vanderbilt	Madison, AL	D2-14
	47		TE	6-3	235	10/29/91	25	3	Florida	Venice, FL	FA-14
Ë	86	Zach Ertz	TE	6-5	250	11/10/90	25	4	Stanford	Danville, CA	D2-13
	87	Brent Celek	TE	6-4	255	1/25/85	31	10	Cincinnati	Cincinnati, OH	D5b-07
	61	Stefen Wisniewski	C/G	6-3	305	3/22/89	27	6	Penn State	Pittsburgh, PA	FA-Jax-16
	62	Jason Kelce	С	6-3	295	11/05/87	28	6	Cincinnati	Cleveland, OH	D6a-11
<u> </u>	64	Matt Tobin	G/T	6-6	290	6/05/90	26	4	lowa	Dyersville, IA	FA-13
LINE	65	Lane Johnson (SUSP)	T	6-6	317	5/08/90	26	4	Oklahoma	Groveton, TX	D1-13
ш		Josh Andrews	C/G	6-2	311	6/21/91	25	2	Oregon State	Ontario, CA	FA-14
2	69	Dillon Gordon	G	6-4	322	9/02/93	23	R	LSU	River Ridge, LA	FA-16
OFFENSIVE		Jason Peters	T	6-4	328	1/22/82	34		Arkansas	Queen City, TX	T-Buf-09
<u> </u>	72		Ť	6-6	320	6/16/93	23	R	TCU	Haltom, TX	D5b-16
L H		Isaac Seumalo	G	6-4	303		23	R	Oregon State		
•	73		-			10/29/93				Corvallis, OR	D3-16
		Allen Barbre	G/T	6-4	310	6/22/84	32	9	Missouri Southern State		FA-13
	79	Brandon Brooks	G	6-5	335	8/19/89	27	5	Miami (OH)	Milwaukee, WI	FA-Hou-16
	51	Steven Means	DE	6-3	263	9/16/90	26	2	Buffalo	Buffalo, NY	PS-Hou-15
		Brandon Graham	DE	6-2	265	4/03/88	28	7	Michigan	Detroit, MI	D1-10
ш	56	Bryan Braman	DE	6-5	241	5/04/87	29	6	West Texas A&M	Spokane, WA	FA-Hou-14
DEFENSIVE LINE		Alex McCalister (IR)	DE	6-6	239	10/17/93	23	R	Florida	Winston-Salem, NC	D7b-16
	75	Vinny Curry	DE	6-3	279	6/30/88	28	5	Marshall	Neptune, NJ	D2b-12
Σ	77	Taylor Hart	DT	6-6	305	2/22/91	25	3	Oregon	Tualatin, OR	W-SF-16
ls I	90	Marcus Smith	DE	6-3	251	3/31/92	24	3	Louisville	Columbus, GA	D1-14
Ē	91	Fletcher Cox	DT	6-4	310	12/13/90	25	5	Mississippi State	Yazoo City, MS	D1-12
L.	94	Beau Allen	DT	6-3	327	11/14/91	24	3	Wisconsin	Minnetonka, MN	D7-14
ā	96	Bennie Logan	DT	6-2	315	12/28/89	26	4	LSU	Coushatta, LA	D3-13
	97	Destiny Vaeao	DT	6-4	299	1/15/94	22		Washington State	Pago Pago, AS	FA-16
		Connor Barwin	DE	6-4	264	10/15/86	30	8	Cincinnati	Detroit, MI	FA-Hou-13
	50		LB		245	1/01/85	31		North Carolina State	Miami, FL	FA-16
		Najee Goode	LB	6-0	244	6/04/89	27	5	West Virginia	Cleveland, OH	W-TB-13
			LB	6-2	244	9/04/89		-	Florida State	Crawfordville, FL	FA-Buf-16
ГB	54		LB	6-2	220	5/16/94	22	R	Eastern Illinois	Honolulu, HI	
	54 58	Jordan Hicks	LB	6-2 6-1	236	6/27/92	24	к 2	Texas	·	W-NE-16 D3-15
										Cincinnati, OH	
		Joe Walker (IR)	LB	6-2	236	12/11/92	23	R	Oregon	Palos Verdes, CA	D7c-16
	95	Mychal Kendricks	LB	6-0	240	9/28/90	26	5	California	Fresno, CA	D2a-12
	21	Leodis McKelvin	CB	5-10		9/01/85	31	9	Troy	Waycross, GA	FA-16
		Nolan Carroll	CB	6-1	205	1/18/87	29		Maryland	Green Cove Springs, FL	FA-Mia-14
S	23	Rodney McLeod	S	5-10		6/23/90	26	5	Virginia	Hyattsville, MD	FA-LA-16
C	26		S	5-11		11/27/91	24	2	Florida	Cape Coral, FL	D4-14
DEF. BACKS	27	Malcolm Jenkins	S	6-0	204	12/20/87	28	8	Ohio State	Piscataway, NJ	FA-N0-14
	29	Terrence Brooks	S	5-11	200	3/02/92	24	3	Florida State	Dunnellon, FL	W-Bal-16
Ë	31	Jalen Mills	СВ	6-0	191	4/06/94	22	R	LSU	DeSoto, TX	D7a-16
0	33	Ron Brooks (IR)	СВ	5-10	190	10/16/88	28	5	LSU	Irving, TX	FA-Buf-16
	37	C.J. Smith	СВ	5-11		5/10/93	23	R	North Dakota State	Burnsville, MN	FA-16
		Chris Maragos	S	5-10		1/06/87	29		Wisconsin	Racine, WI	FA-Sea-14
	6	Caleb Sturgis	K	5-9	192	8/09/89	27	4	Florida	St. Augustine, FL	FA-15
ST	8	Donnie Jones	P	6-2	221	7/05/80	36	13	LSU	Baton Rouge, LA	FA-Hou-13
5		Jon Dorenbos	LS	6-0	250	7/21/80	36		Texas-El Paso	Garden Grove, CA	FA-06
						.,, 00					

ROSTER BREAKDOWN

2006 Jon Dorenbos FA 2007 Brent Celek Bbb 2007 Jason Peters T-Buff 2011 Jason Reice Das Metws 2012 Fletcher Cox D1 Mychal Kendricks D2a Vimy Curry D2b Connor Barvin FA-Hou Donnie Jones FA-Hou Donnie Jones FA-Hou Lane Johnson (SUSP) D1 Zach Ertz D2 Vinny Curry D2b Jordan Matthews D21 Jordan Matthews D21<		HOW THEY WERE ACQUIR	ED		BY DRAFT ROU	JND		BY EXPERIEN		ND G	AMES	
2007 Brent Celek DBio Matcolm Jenkins NO 2007 Jaon Dorenbos 14 194 0 157 2009 Jason Retez Das Parandan Oraham D11 Jason Retez Das Darren Sproles 13 168 24 37 2011 Jason Retez Das Darren Sproles 13 11 53 169 94 2012 Jaten Barbre Texth Das Darren Sproles 13 169 11 153 115 164 24 37 2013 Allen Barbre FA-Hou Carson Merrix Phi 2012 Brandon Graham 7 16 43 2014 Jane Johnson (SUSP) D1 Mychal Kendricks Phi 2012 Brandon Graham 7 16 43 22 ch Ertz D10 Cornor Barwin R 101 43 37 63 17 23 differ Winsiewski Dak 2011 Matotan Barbre 7 64				1st			2008					
2009 Jason Peters T-Burl Ryan Mathews SD 2010 Donnie Jones 13 188 0 5.4.2 3.7.3 2010 Brandon Graham Dini Jason Peters 12 164 2.4.2 3.7.3 2011 Fletcher Cox Dini Jason Peters 11 153 154 9.4.2 3.7.3 2012 Fletcher Cox Dini Jason Peters 11 153 154 9.4.2 3.7.3 156 16.4 15.7.3 157 164 16.4 16.3 3.7.7 16.4 16.4 3.7.7 16.4 3.7.7 16.4 3.7.7 16.4 3.7.7 16.4 3.7.7 16.4 3.7.7 16.4 3.7.7 16.4 3.7.7 16.4 3.7.7 16.4 3.7.7 16.4 3.7.7 16.4 3.7.7 16.4 3.7.7 16.4 3.7.7 16.4 3.7.7 16.4 3.7.7 16.4 3.7.7 16.4 3.7.7 16.4 3.7.7 16.5				151								155/0
2010 Brandon Graham D11 Jason Ketze Daren Sprotes 12 16 24 37.7 2011 Jason Ketze Dason Sprotes 13 15 16 94.9 2012 Jason Metze Dason Sprotes 13 15 16 94.9 2013 Jason Ketze Dason Sprotes 16 11 153 112 46 94.9 2013 Alten Bartine FA Canson Wentz Phi 2016 Connor Barvin 16 18 33 Donnie Jones FA-Hou Connor Barvin Hou Connor Graham 7 81 44 37.1 Jasch Ertz D2 Vinny Curry Phi 2012 Brandon Graham 7 83 7.7 6. 16.7 17.4 44 37.1 6. 17.6 17.6 17.6 17.6 17.6 17.6 17.6 17.6 17.6 17.6 17.6 17.6 17.6 17.6 18.7 16.6 18.7								Donnie Jones			-	54/0
2011 Jason Keice Dea Fletcher fox Phi 2012 Jason Peters 13 15 169 94/2 2012 Fletcher fox Da Jason Keice Da Jason Keice Jason Keice Jason Kaingason Jason Kaingason Jason Kaingason Jason Kaingason Jason Kaingason Jason Jason Kaingason Jason Kaingason					•						-	37/5
2012 Fletcher Cox D1 Lane Johnson (SUSP) Phi 2013 Stephen Tulloch 11 153 112 6.4 2013 Alten Barbre FA FA Carson Wentz Phi 2015 Connor Barwin 8 109 101 36.5 2013 Alten Barbre FA Carson Wentz Phi 2016 Connor Barwin 8 109 10 8 5.6 5.7 5.6 5.6 5.6 5.6 5.7 5.6 <td></td> <td>94/94</td>												94/94
Wychal Kendricks D2a Marcus Smith Phi 2015 Brant Color 10 149 119 2013 Atten Barbre FA Natson Apholor Phi 2015 Carson Wentz Phi 2015 Carson Wentz Phi 2015 Cannor Barwin FA 10 16 6 3 3 Jack Ertz D2 Canor Barwin Hou 2005 EventWiniewski 64 0 34 0 3 2 3 10 4 32 10 10 64 3 3 2 3 17 64 32 10 10 64 0 38 2 3 17 64 30 10 <td></td> <td>6/0</td>												6/0
Vinny Curry D2a Netson Agholor Phi 2015 Matcolm Jenkins 8 109 101 36/2 2013 Allen Barbre FA Connor Barwin Hu 2005 Connor Barwin B 10 10 36/2 2014 Connor Barwin Hou 2007 Leedis McKelvin 7 11 43 36/4 Lane Johnson (SUSP) Di Mychal Kendricks Phi 2012 Brandon Braham 6 8 0 38/2 Bennie Logan D3 Zach Ertz Phi 2013 Stefen Wisniewski 0 8 37 6. 8 77 6. 9 2014 Matcom Jenkins FA-No J. Green-Beckham Pui 2013 Allen Barbre 9 70 30 38/2 2014 Fletcher Sox Matcus Phi 2013 Allen Barbre 9 70 30 38/2 2014 Matcus Farmadon Broaks FA-Hou Jordan Mathews												0,0
2013 Atten Barbre FA-Hou 2nd Connor Barwin Pat-Hou 2nd Connor Barwin 8 fa/L5 2ach Ertz Donnie Jones FA-Hou 2nd Connor Barwin Nolan Carroll 7 91 44 33/1 Zach Ertz D2 Dy Mychal Kendricks Phi 2012 Brandon Graham 7 84 29 Bannie Logan D3 Zach Ertz Dy Winny Curry Phi 2014 Stefen Wisniewski 6 83 7 6 3 23 3 2 3 7 6 3 3 2 3 10 3 3 2 3 10 3 3 3 2 3 10 3 3 3 3 3 3 10 3 3 3 10 3 3 3 10 3 3 3 3 3 3 3 3 3 3 3 3 3 3 3 3 3 3		-										38/38
Connor Barwin FA-Hou 2nd Connor Barwin Hou 2007 Leadis McReivin 9 10 43 33 Domino Jones FA-Hou Stefon Wisniewski GAk 2011 Brandon Graham 7 84 29 Zach Ertz D2 Vinny Curry Phi 2012 Brandon Graham 7 86 29 Mati Tobin RFA Jordan Matthews Phi 2014 Chris Maragos 7 83 2 37 6 19/1 2014 Marcus Smith FA-Sea Bennie Logan Phi 2014 Alten Barbre 7 7 6 6 6 8 6 8 7 6 6 6 8 6 8 7 6 <t< td=""><td>2013</td><td></td><td></td><td></td><td></td><td></td><td></td><td></td><td>-</td><td></td><td></td><td>54/54</td></t<>	2013								-			54/54
Donnie Jones FA-Hou Lane Johnson (SUSP) Stefen Wisniewski Oak 2011 Nelan Carroll 7 91 44 32/T Zach Ertz D2 Vinny Curry Phi 2012 Brandon Graham 7 86 29 Matt Tobin RFA D. Graen Backham Phi 2012 Stefen Wisnewski 6 83 77 6. 87 23 37 Najee Goode W-TB D. Green-Beckham Ten 2015 Ryan Matnews 7 7 6.3 37 2014 Matcoin Jenkins Terrene Brooks Bal 2014 Fletcher Cox 5 70 5.4 6.6 8 8 4.4 6 6.8 8 4.6 6.8 8 4.4 6.6 8 6.8 <t< td=""><td></td><td></td><td></td><td>2nd</td><td></td><td></td><td></td><td></td><td>-</td><td></td><td></td><td>3/3</td></t<>				2nd					-			3/3
Lane Johnson (SUSP) D1 Mychal Kendricks Phi 2012 Brandon Graham 7 8 2 2 Zach Ertz Phi 2013 Stefen Wisniewski 6 83 77 6/ Matt Tobin RFA Jordan Matthews Phi 2014 Chris Maragos 7 8.3 2 3.77 6/ 2014 Malcoim Jenkins FA-Sea Bennie Logan Phi 2014 Chris Maragos 7 8.3 1 3.6 Darren Sproles T-MO Fardion Brooks Hou 2014 Fletcher Cox 5 6 0 3 4.4 6 4.4 6 4.4 6 4.4 6 4.4 6 4.4 4.4 1 3 4.4 6 4.4 4.4 1 3 4.4 5 5 5 6 6 6 6 6 6 6 6 6 6 6 6 6 6 6 6 </td <td></td> <td></td> <td></td> <td>Lina</td> <td></td> <td></td> <td></td> <td></td> <td>-</td> <td></td> <td></td> <td>33/18</td>				Lina					-			33/18
Zach Ertz D2 Viny Curry Phi 2012 Byan Branan 6 84 0 38 Bennie Logan D3 Zach Ertz Phi 2014 Stefen Wisniewski 6 84 0 38 2 37 60 Matt Tobin RrA Dordan Matthews Phi 2014 Macolin Jenkins FA-NO Disreen-Beckham Ten 2015 Ryan Mathews 7 70 0 36 7 63 16 64 64 68 68 7 63 16 66 7 7 70 </td <td></td> <td></td> <td></td> <td></td> <td></td> <td></td> <td></td> <td></td> <td>-</td> <td></td> <td></td> <td>00,10</td>									-			00,10
Bennie Logan D3 Zach Ertz Phi 2013 Stefen Wisniewski 6 83 77 6,0 2014 Maice Goode W-TB Jordan Matthews Phi 2014 Chris Maragos 7 83 2 37 2014 Matcours Jenkins FA-Sea 3rd Brandon Brooks Hou 2012 Rodney McLeod 5 70 5.4 6 0 3/3 3/3 3/3 3/3 3/3 3/3 3/3 3/3 3/3 4/4 6/1 3/3 4/4 6/1 3/3 4/4 6/1 3/3 4/4 6/1 3/3 4/4 6/1 3/3 4/4 6/1 3/3 4/4 6/1 3/3 4/4 6/1 3/3		• •							-			38/0
Matt Tobin RFA Jordan Matthews Phi 2014 Chris Maragos 7 83 2 37 2014 Matcom Jankins FA-N0 3rd Baryan Brooks Phi 2013 Radneys McLeod 5 70 63 19/1 2014 Matcom Jankins FA-N0 3rd Baryan Phi 2013 Alten Barbre 9 70 30 30/2 Bryan Braman FA-Mia Josh Huff Phi 2014 Jasch Huff Fletcher Cox 5 6 </td <td></td> <td></td> <td></td> <td></td> <td></td> <td></td> <td></td> <td>-</td> <td>-</td> <td></td> <td>-</td> <td>6/0</td>								-	-		-	6/0
Najee Goode W-TB Matchmis D. Green-Beckham Ten 2015 Ryan Mathews 7 7 6.3 19/1 2014 Matcolm Jenkins FA-Sea Bennie Logan Phi 2012 Rodney McLeod 5 70 5.6 6.3 38/2 Darren Sproles T-NO Josh Huff Phi 2014 Fletcher Cox 5 6.3 4.4 6.4 8 9.7 5.6 6.4 8 8 7.4 6.4 8 7.5 6.4 6.4 8 7.5 6.4 6.4 8 7.5 6.4 6.5 7.5 6.5 6.0 7.5 6.5 7.5 6.5 7.5		-							-			37/2
2014 Malcolm Jenkins FA-N0 3rd Brandon Brooks Hou 2012 Rondery McLeod 5 70 54 64 Bryan Braman FA-Sea Bennie Logan Phi 2014 Allen Barbre 9 70 30 38/2 Darren Sproles T-N0 Terrence Brooks Bal 2014 Jason Kelce 6 6 8 6 Marcus Smith D1 Jordan Matthews D2 4th Darren Sproles SD 2006 Hung Curry 5 5 0 5 5 5 6 0 70 30 38/2 Josh Huff D0 Terrens Sproles SD 2007 Chase Daniel 8 55 2 0 Josh Andrews RFA Stephen Tulloch Buf 2017 Cales Daniel 8 55 2 0 Noian Carroll Mai 2010 Randon Brooks 15 1 1 5 3 8 1 2								-	-		_	19/11
Chris MaragosFA-SeaBennie LoganPhi2013Allen Barbre9703038/2Bryan BramanFA-HouJosh HuffPhi2014Jason Kelce66868Marcus SmithD1Terrence BrooksBal2014Jason Kelce66868Marcus SmithD1Isaac SeumaloPhi2015Nigel Bradham56.34.46.6Jordan MatthewsD24thBarren SprolesSD2005Vinny Curry5580Josh HuffD3Stephen TullochTen2006Brandon Brooks55.6506.6Jaylen WatkinsD4Allen Barbre682007Chase Daniel85.520Josh AndrewsRFARon Brooks (IR)Buf2012Ron Brooks (IR)55.386.7Kenjon BarnerT-Car5th Brent CelekPhi2014Lael bhrong ISUP144.84.8Nolan CarrotlMajee GoodeTB2012Jordan Mathews33827Steven MeansPS-HouNajee GoodeTB2014Hathowin33.61Steven MeansPS-HouTaylor HartPhi2016Jash Huff33.61Ron Brooks (IR)FA-HouKenjon Barner3813.514.51Ron Brooks (IR)FA-HouKenjon BarnerCareon Wentz1Jalen Milts<	2014	•		3rd	Brandon Brooks							6/6
Bryan BramanFA-HouJosh HuffPhi2014Fletcher Cox56.96.3Darren SprolesT-NOTerrence BrooksBal2014Jackan Kelce6.686.86.8Marcus SmithD1Jordan HicksD2Migel Bradham5.6.34.46.66.86.86.8Jordan MatthewsD2AthDarren SprolesD.7Migel Bradham5.6.34.46.66.86.86.8Josh HuffD3Stephen TullochTen2006Brandon Brooks5.5.45.06.06.36.66.86.86.86.86.86.86.86.86.86.86.86.86.86.86.86.86.87.8<				or u	2			-	-			38/23
Darren SprolesT-NO Nolan CarrollTerrence BrooksBat2014 Jordan HicksJason Kelce66.868Molan CarrollFA-Mia Jordan MathewsD24Lance SeumaloPhi2015 Mychal KendricksS6.34.46.6Jordan MathewsD24Darren SprolesSD2005 Stephen TullochTen2006 Brandon Brooks55.65.06.0Josh AufrewsRADarba BarbreGB2007 		•			•				-			00,20
Notan CarrollFA-Mia Marcus SmithJordan HicksPhi2015Nigel Bradham56.34.46.6Jordan MatthewsD2HuBrandon MatthewsD2FA		•							-			
Marcus Smith Jordan MathewsD1Isaac SeumaloPhi2016Mychal Kendricks5655Josh HuffD3Stephen TullcohTen2006Brandon Brooks5560Jaylen WatkinsD4Allen BarbreGB2007Chase Daniel85520/0Josh AndrewsRFARon Brooks (IR)Buf2012Bennie Logan45386Kenjon BarnerT-CarlTithBrindon Brooks11911111112015Ryan MathewsFA-SDNajee GoodeTB2012Caleb Sturgis4511 <t< td=""><td></td><td>•</td><td></td><td></td><td></td><td></td><td></td><td></td><td></td><td></td><td></td><td>6/6</td></t<>		•										6/6
Jordan MatthewsD2 Josh Huff4th Darren SprolesSD2005 Stephen TullochVinny Curry5580Jaylen WatkinsD4 Beau AllenD7 Josh AndrewsStephen TullochTen2006 Chase Daniel55520 Chase DanielJosh AndrewsRFA Trey BurtonRFA Kenjon BarnerT-CarRon Brooks (IR)Buf2012 Bennie Logan4514.3Z015Ryan MathewsFA-SD Nolan CarroltNolan CarroltMia2010Caleb Sturgis451019/Z016Ron BrooksFA-SD Steven MeansPS-Hou Taylor HartBeau Allen338333<								-	-			5, 5
Josh HuffD3 Jaylen WatkinsStephen TullochTen2006 Allen BarbreBrandon Brooks556506/Beau AllenD7 Josh AndrewsRFA Kenjon BarnerTrey BurtonRFA Allen BarbreBoau AllenBuf2012 Bennie LoganRon Brooks (IR)55386/Jordan MathewsRFA Kenjon BarnerJaylen WatkinsPhi2016Ron Brooks (IR)5514.32015Ryan MathewsFA-SD Nolan CarroltMia2010 Najee GoodeCaleb Sturgis53832016Rodis McKelvinFA Steven MeansTB2011 Tey Burton38332016Brandon BrooksFA-Hou Rodney McLeodFA-Hou Rodney McLeodFA-Hou Kanu Grugier-HillNajee Goode53813/5/2016Brandon BrooksFA-Hou Rodney McLeodFA-Hou Rodney McLeodFA-Hou Kanu Grugier-HillNajee Goode53813/5Stefen WisniewskiFA-Buf Stefen WisniewskiFA-Buf Jalen MillsTh2016 Dorial Green-Beckham215016/ 4Jalen MillsD7a Jalen MillsD7a Lason Refer (IR)D7a Droine Jalen Mills114/ 43/6114/ 4Jalen MillsD7a Jalen MillsD7a Droine Grason RefA Dosita Green-BeckhamD7a 4111/4/ 411Jalen MillsD7a Doe Malker (IR)D7a Droine Gras				4th								
Jaylen WatkinsD4 Beau AllenAllen BarbreGB2007 Nigel BradhamChase Daniel85520Josh AndrewsRFA Trey BurtonRFA Kenjon BarnerTrey BurtonRFA Steven MeansBurf2012 Steven MeansBennie Logan4514.32015Ryan MathewsFA-SD Jordan HicksDitNajee GoodeTB2012 Steven MeansJordan Mathews3.382.72016Leodis KckelvinFA Steven MeansPS-Hou Taylor HartPhi2011 PhiMajee GoodeTB2013 Steven MeansBeau Allen338332016Leodis KckelvinFA Haapoulivaati VaitaiFA PS-Hou Ron Brooks (IR)FA-Hou FA-Hou Ron Brooks (IR)FA-Hou FA-HouWendell SmallwoodPhi2011 PhiMarcus Smith32.702016Leodis KckelvinFA FA Ron Brooks (IR)FA-Hou FA-HouFA-Hou Kamu Grugier-HillNajee Goode53813362016Leodis KckelvinFA Ron Brooks (IR)FA-Lad FA-Houfdth Jason KelcePhi 20112016 Marcus Smith32.702016Leodis KckelvinFA-Jax Ron Brooks (IR)FA-Lad FA-Butfdth Jason KelcePhi 20112011 Marcus Smith32.603.92016Leodis KckelvinFA-Jax Ron Brooks (IR)FA-Jax FA-Jaxfdth FA-Jaxfdth FA-Jaxfdth FA-Jaxfdth FA-Jax					•				-		-	6/6
Beau AllenD7 Josh AndrewsNigel BradhamBuf Ron Brooks (IR)Solar<					•				-			0/0
Josh AndrewsRFA Trey BurtonRon Brooks (IR) Agen WatkinsBuf2012 PhiBennie Logan4514.32015Ryan MathewsFA-SD Nelson AgholorThBrent CelekPhi2007 PhiCaleb Sturgis451019/2015Ryan MathewsFA-SD Nelson AgholorDiNajae GoodeTB2012 PhiLane Johnson (SUSP)44848482016Steven MeansTB2012 PhiJordan Mathews33837383Caleb SturgisFA Steven MeansPS-HouSteven MeansTB2013 PhiNajee Goode5381352016Leodis McKelvinFA Ron BrooksFA-Hou Rodney McLeodFA-HouWendell SmallwoodPhi2016 PhiJordan Hithews33602016Leodis McKelvinFA Ron BrooksFA-Hou Rodney McLeodFA-HouWendell SmallwoodPhi2016 PhiJosh Huff3370Chase DanielFA-Buf Mendell SmallwoodDi Jalen MillsPhi2016 PhiDordan Hicks216016/ PhiJalen MillsD7a Jalen MillsD7a Jason PetersBurf2003 PhiJordan Hicks2141114/ PhiJalen MillsD7a Jason PetersFA Jason PetersDorial Green-Beckham2276/ PhiJordan HicksD7a Jason PetersGordonRFA <td></td> <td>•</td> <td></td> <td></td> <td></td> <td></td> <td></td> <td></td> <td>-</td> <td></td> <td>_</td> <td>6/5</td>		•							-		_	6/5
Trey BurtonRFA Kenjon BarnerJaylen WatkinsPhi2014Zach Ertz451192015Ryan MathewsFA-SDNolan CarrollMia2007Caleb Sturgis451019/2015Ryan MathewsFA-SDNolan CarrollMia2010Lane Johnson (SUSP)448482016Leodis McKelvinFASteven MeansTB2013Najee GoodeTB2013Jordan Mathews33832016Leodis McKelvinFAFACaleb SturgisMia2013Najee Goode538135/2016Leodis McKelvinFAFAHalapoulivaati VaitaiPhi2014Trey Burton3361Rodney McLeodFA-HouHalapoulivaati VaitaiPhi2016Trey Burton3326336Kenjon BarnerCarson WentzD1Josh Huff333632003Stefen WisniewskiFA-JaxKenjon BarnerCar2011Marcus Smith32700Kamu Grugier-HillNE2016Josh Huff3336336336Niget BradhamFA-JaxFAJashMillsPhi2016Josh Huff315114/Jalen MillsPhi2016Jordan Hicks21504/4Jalen MillsPhi2016Josh Andrew					•				-		-	0,0
Kenjon BarnerT-CarSthBrent CelekPhi2007Caleb Sturgis451019/2015Ryan MathewsFA-SDNajee GoodeTB2010Lane Johnson (SUSP)44.84.84.82016Jordan HicksD3Steven MeansTB2013Beau Allen338272016Leodis McKelvinFAGaleb SturgisMia2013Najee Goode538135/2016Leodis McKelvinFAWendell SmallwoodPhi2016Hatapoulivaati VaitaiPhi2016Hatapoulivaati Vaitai70702016Leodis McKelvinFA-HouKenjon BarnerCar2013Terrence Brooks32603/Ron Brooks (IR)FA-BufKamu Grugier-HillNeisen Agholor219177070Carson WentzD1Stefen WisniewskiFA-JaxKamu Grugier-HillNeisen Agholor21917Jalen MillsD7aAlex McCalister (IR)Phi2016Jordan Hicks21411Jason SelerSteven MeansSF2004Jordan Hicks21410Jason KelcePhi2016Jordan Hicks2141114/Steren WisniewskiFA-JayPhi2016Jordan Hicks21514/Jason PetersBuf2004Jordan Hicks2141111141414 </td <td></td> <td></td> <td></td> <td></td> <td>•••</td> <td></td> <td></td> <td>-</td> <td>-</td> <td></td> <td></td> <td></td>					•••			-	-			
2015Ryan MathewsFA-SD Nelson AgholorNolan CarrollMia2010Lane Johnson (SUSP)4484.8Nelson AgholorD1Najee GoodeTB2012Jordan Matthews33827Jordan HicksD3Steven MeansTB2013Beau Allen3383Caleb SturgisFACaleb SturgisMia2013Najee Goode53812016Leodis McKelvinFAMatthews72016Trey Burton3361Brandon BrooksFA-HouHalapoulivaati VaitaiPhi2016Trey Burton3361Rodney McLeodFA-LAMatthewsFA-BufKenjon BarnerCar2013Terrence Brooks32603/Chase DanielFA-BufKamu Grugier-HillNE2016Kenjon Barner335114/Jalen MiltsPhi2016Steven Means21504/Jalen MiltsD7aJalen MiltsPhi2016Steven Means21504/Jalen MiltsD7aJason PetersBuf2004Jordan Hicks21411Jalen MiltsD7aChase DanielWas2010Jalen MiltsR61Jalen MiltsD7aJason PetersBuf2004Jordan Hicks2130Jalen MiltsD7aChase DanielWas2010Jalen M				5th	•				-			19/0
Netson AgholorD1Najee GoodeTB2012Jordan Matthews33827Jordan HicksD3Steven MeansTB2013Beau Allen3383Caleb SturgisFACaleb SturgisMia2013Najee Goode538135/Steven MeansPS-HouTaylor HartPhi2014Matt Tobin436212016Leodis McKelvinFAWendell SmallwoodPhi2016Trey Burton3361Brandon BrooksFA-HouHalapoulivaati VaitaiPhi2016Josh Huff3336Ron Brooks (IR)FA-ButKenjon BarnerCar 2013Terrence Brooks32603/Chase DanielFA-JaxKamu Grugier-HillNE2016Loren-Beckham2276/Stefen WisniewskiFA-JaxThDonnie JonesSea2004D. Green-Beckham2276/Jalen MiltsD7aJalen MiltsPhi2016Taylor Hart3114/Jalen MiltsD7aJason PetersBuf2003Jaylen Hart301Jalen MiltsD7aJason PetersBuf2004Josh Andrews2130Jalen MiltsD7aJason PetersBuf2004Josh Andrews2130Joe Walker (IR)D7aJason PetersBuf2004Josh Andrews2 <t< td=""><td>2015</td><td>•</td><td></td><td>• m</td><td></td><td></td><td></td><td></td><td></td><td></td><td>-</td><td>,.</td></t<>	2015	•		• m							-	,.
Jordan HicksD3 Caleb SturgisSteven MeansTB2013 (Caleb Sturgis)Beau Allen3383Caleb SturgisFA Steven MeansPS-HouTaylor HartPhi2014 (Matt Tobin)Najee Goode538135/2016Leodis McKelvinFA Brandon BrooksFA-Hou Halapoulivaati VaitaiPhi2016 (PhiTrey Burton33612016Leodis McKelvinFA Ron BrooksFA-Hou (FA-HA)Halapoulivaati VaitaiPhi2016 (PhiTrey Burton3361Ron Brooks (IR)FA-Hou (FA-KC)6th Jason KelcePhi2011 (Kenjon BarnerCare 2013 (Kenjon BarnerTerrence Brooks32603/Carson WentzD1 (Sace Seumalo)Jalen MillsPhi2016 (Date Markis)Steven Means215016/Vendell SmallwoodD5a (Jalen Mills)Jalen MillsPhi2016 (Date Markis)Steven Means21504/Jalen MillsD7a (Jalen Mills)Jason PetersBuf2003 (Date Markis)Jaylen Watkins2140Jalen MillsD7a (Lase Daniel)Jason PetersBuf2012 (Date Markis)Jash Adrews2130Alex McCalister (IR)D7b (Chris Maragos)SF2010 (Lase Daniel)Jalen MillsR61Dillon GordonRFA (Lase Markis)Bryan BramanHou2011 (Matt Tobin)Matt		-										
Caleb Sturgis Steven MeansFA PS-HouCaleb Sturgis Taylor HartMia2013 PhiNajee Goode538135/ Matt Tobin436212016Leodis MCKelvinFAFAWendell SmallwoodPhi2016Trey Burton33612016Leodis MCKelvinFAFAHalapoulivaati VaitaiPhi2016Trey Burton33612016Brandon BrooksFA-Hou6th Jason KelcePhi2011Marcus Smith3270Chase DanietFA-KCKamu Grugier-HillNE2016Kenjon Barner325016/Nigel BradhamFA-Buf7th Donnie JonesSea2004D. Green-Beckham22276/Stefen WisniewskiFA-JaxBeau AllenPhi2016Taylor Hart31511//Jalen MillsD3Alex McCalister (IR)Phi2016Steven Means21504//Jalen MillsD7aJason PetersBuf2003Jaylen Watkins214111Jalen MillsD7aJason PetersBuf2012Jalen MillsR611Joe Walker (IR)D7cChris MaragosSF2010Jalen MillsR611Joe Walker (IR)D7cChris MaragosSF2010Jalen MillsR601Joe Walker (IR)D7c		-			•							
Steven MeansPS-HouTaylor HartPhi2014Matt Tobin436212016Leodis McKetvinFABrandon BrooksFA-HouRodney McLeodFA-LARon Brooks (IR)FA-BufChase DanielFA-KCNigel BradhamFA-BufStefen WisniewskiFA-JaxCarson WentzD1Jalen MillsPhiQuitaga (IR)Halapoulivaati VaitaiD3Alex McCalister (IR)D7Jalen MillsD7aJalen MillsP1iDorial Green-BeckhamT-renJoei MaragosSFDillon GordonRFARodrey McLeodSti<									-		-	35/1
2016Leodis McKelvinFABrandon BrooksFA-HouRodney McLeodFA-LARon Brooks (IR)FA-BuiChase DanielFA-KCNigel BradhamFA-JaxCarson WentzD1Stefen WisniewskiFA-JaxCarson WentzD1Jalen MillsD3Wendell SmallwoodD5aHalapoulivaati VaitaiPhiJalen MillsD3Jalen MillsD7aJalen MillsD7aJosh AndrewsPhiJosh AndrewsPhi		2			-							,
Brandon BrooksFA-HouHalapoulivaati VaitaiPhi2016Josh Huff3336Rodney McLeodFA-LA6thJason KelcePhi2011Marcus Smith3270Ron Brooks (IR)FA-BufKenjon BarnerCar2013Terrence Brooks32603/Chase DanielFA-KCKamu Grugier-HillNE2016Kenjon Barner325016/Nigel BradhamFA-Buf7thDonnie JonesSea2004D. Green-Beckham22276/Stefen WisniewskiFA-JaxD1Jalen MillsPhi2016Taylor Hart315114/Isaac SeumaloD3Alex McCalister (IR)Phi2016Steven Means21504/Wendell SmallwoodD5aJason PetersBuf2004Josh Andrews2130Jalen MillsD7aJason PetersBuf2004Josh Andrews2130Joe Walker (IR)D7cChris MaragosSF2010Jalen MillsR61Dillon GordonRFABryan BramanHou2011Wendell SmallwoodR60Destiny VaeaoRFARodney McLeodStl2012Destiny VaeaoR60Josh AndrewsPhi2014Halapoulivaati VaitaiR2222Joe Walker (IR)D7cChris MaragosS	2016							Trev Burton		36		
Rodney McLeodFA-LA6thJason KelcePhi2011Marcus Smith3270Ron Brooks (IR)FA-BufKenjon BarnerCar2013Terrence Brooks32603/Chase DanielFA-KCKamu Grugier-HillNE2016Kenjon Barner325016/Nigel BradhamFA-Buf7thDonnie JonesSea2004D. Green-Beckham22276/Stefen WisniewskiFA-JaxD1Jalen MillsPhi2016Taylor Hart31511/4/Isaac SeumaloD3Alex McCalister (IR)Phi2016Taylor Hart31511/4/Wendell SmallwoodD5aJaeo Walker (IR)Phi2016Jordan Hicks2141Jalen MillsD7aJason PetersBuf2004Josh Andrews2130Joe Walker (IR)D7cChris MaragosSF2010Jalen MillsR61Jollon GordonRFABryan BramanHou2011Wendell SmallwoodR60Dillon GordonRFARFAMatt TobinPhi2013Kamu Grugier-HillR60Dorial Green-BeckhamT-TenJosh AndrewsPhi2014Halapoulivaati VaitaiR222Stephen TullochFATrey BurtonPhi2014Halapoulivaati VaitaiR222 <td< td=""><td></td><td>Brandon Brooks</td><td></td><td></td><td></td><td></td><td></td><td></td><td></td><td></td><td></td><td></td></td<>		Brandon Brooks										
Ron Brooks (IR)FA-Buf Chase DanielKenjon Barner Kamu Grugier-HillCar2013 NETerrence Brooks32603/Chase DanielFA-KC Nigel BradhamFA-Buf Stefen WisniewskiFA-Jax Carson WentzThDonnie Jones Beau AllenSea2004Nelson Agholor21917Carson WentzD1 Jalen MillsJalen MillsPhi2016Steven Means215114/Isaac SeumaloD3 Wendell SmallwoodD5a Jalen MillsAlex McCalister (IR)Phi2016Steven Means21504/Jalen MillsD7a Jason PetersJason PetersBuf2003Jaylen Watkins2140Joe Walker (IR)D7c Dillon GordonRFA RCL, JsmithRFA Rodney McLeodSt2012Destiny VaeaoR60C.J. SmithRFA Terrence BrooksW-Bal W-Bal Dorial Green-BeckhamT-Ten Josh AndrewsPhi2014Halapoulivaati VaitaiR22Stephen TullochFA FATrey BurtonPhi2014Halapoulivaati VaitaiR22Stephen TullochFA FATrey BurtonPhi2014Halapoulivaati VaitaiR22Stephen TullochFA FATrey BurtonPhi2014Halapoulivaati VaitaiR22Stephen TullochFA FATrey BurtonPhi2014Jaex SeumaloR00 <tr< td=""><td></td><td>Rodnev McLeod</td><td></td><td>6th</td><td></td><td></td><td></td><td></td><td></td><td></td><td></td><td></td></tr<>		Rodnev McLeod		6th								
Chase DanielFA-KCKamu Grugier-HillNE2016Kenjon Barner325016/Nigel BradhamFA-BufTthDonnie JonesSea2004D. Green-Beckham22276/Stefen WisniewskiFA-JaxBeau AllenPhi2014Nelson Agholor21917Carson WentzD1Jalen MillsPhi2016Taylor Hart315114/Isaac SeumaloD3Alex McCalister (IR)Phi2016Steven Means21504/Jalen MillsD7aJoe Walker (IR)Phi2016Jordan Hicks21411Halapoulivaati VaitaiD5aJoe Walker (IR)Phi2003Jaylen Watkins2130Jalen MillsD7aJason PetersBuf2004Josh Andrews2130Joe Walker (IR)D7cChris MaragosSF2010Jalen MillsR60Joe Walker (IR)D7cChris MaragosSF2010Jalen MillsR60Dillon GordonRFARodney McLeodStl2012Destiny VaeaoR60C.J. SmithRFAMatt TobinPhi2014Isaac SeumaloR00Dorial Green-BeckhamT-TenJosh AndrewsPhi2014Isaac SeumaloR00Terrence BrooksW-BalDillon GordonPhi2016Alex McCalis		-	FA-Buf		Kenion Barner	Car		Terrence Brooks	3	26	0	3/0
Nigel BradhamFA-Buf Stefen WisniewskiFA-Jax FA-Jax Carson Wentz7thDonnie JonesSea2004 PhiD. Green-Beckham22276/Stefen WisniewskiFA-Jax Carson WentzD1 Isaac SeumaloD3 Mendell SmallwoodD3 D3 Halapoulivaati VaitaiD3 D6Alex McCalister (IR)Phi2016 PhiTaylor Hart315114/Jalen MillsD7a Jalen MillsD7a Jason PetersJoe Walker (IR)Phi2016 PhiJordan Hicks2140Joe Walker (IR)D7b Joe Walker (IR)Chase DanielWas2009 Valker (IR)Josh Andrews2130Joe Walker (IR)D7c Chris MaragosChase DanielWas2009 Valker (IR)Carson WentzR66Joe Walker (IR)D7c Chris MaragosChris MaragosSF2010Jalen MillsR61Dillon GordonRFA C.J. SmithRFA Matt TobinPhi2013 PhiDestiny VaeaoR60Dorial Green-BeckhamT-Ten Stephen TullochFA FA Dillon GordonTrey BurtonPhi2016 PhiJoe Walker (IR)R00Terrence BrooksW-Bal MaltDillon GordonPhi2016 PhiJoe Walker (IR)R00Kamu Grugier-HillW-NE FA Taylor HartW-SFDestiny VaeaoPhi2016 PhiJoe Walker (IR)R00Bryce Treggs<					•				3	25	0	16/0
Stefen WisniewskiFA-Jax Carson WentzBeau AllenPhi2014 2016Nelson Agholor21917Carson WentzD1 Isaac SeumaloD3 Wendell SmallwoodD3 Alex McCalister (IR)Alex McCalister (IR)Phi2016 2003Steven Means21504/Halapoulivaati VaitaiD5b Jalen MillsD7a Jason PetersJordan Hicks2140Jalen MillsD7a Jason PetersJason PetersBuf2004 Josh AndrewsJosh Andrews2130Joe Walker (IR)D7b Joe Walker (IR)Chase DanielWas2009 Carson WentzCarson WentzR66Joe Walker (IR)D7c DrotChris MaragosSF2010Jalen MillsR61Dillon GordonRFA C.J. SmithBryan BramanHou2011 Halapoulivaati VaitaiR60Dorial Green-BeckhamT-Ten Josh AndrewsPhi2014 Losh AndrewsHalapoulivaati VaitaiR22Stephen TullochFA FADillon GordonPhi2014 Losa CseumaloR00Terrence BrooksW-Bal Kamu Grugier-HillW-NE W-NEC.J. SmithPhi2016 Los CJ. SmithAlex McCalisterR00Faylor HartW-NE Bryce TreggsW-SFDestiny VaeaoPhi2016 Los CJ. SmithAlex McCalisterR00Faylor HartW-SFBryce TreggsSF2016 Lo		Nigel Bradham		7th	-	Sea			2			6/2
Carson WentzD1Jalen MillsPhi2016Taylor Hart315114/Isaac SeumaloD3Alex McCalister (IR)Phi2016Steven Means21504/Wendell SmallwoodD5aJoe Walker (IR)Phi2016Jordan Hicks21411Halapoulivaati VaitaiD5bJalen MillsD7aJason PetersBuf2003Jaylen Watkins2130Joe Walker (IR)D7bChase DanielWas2009Carson WentzR660Joe Walker (IR)D7cChris MaragosSF2010Jalen MillsR61Dillon GordonRFABryan BramanHou2011Wendell SmallwoodR60Dorial Green-BeckhamT-TenJosh AndrewsPhi2014Isaac SeumaloR60Stephen TullochFATrey BurtonPhi2016Joe Walker (IR)R00Kamu Grugier-HillW-NEC.J. SmithPhi2016Joe Walker (IR)R00Bryce TreggsW-SFDestiny VaeaoPhi2016Dillon GordonR00HangoulivaatiW-NEC.J. SmithPhi2016Joe Walker (IR)R00Kamu Grugier-HillW-NEDestiny VaeaoPhi2016Joe Walker (IR)R00Kamu Grugier-HillW-NEDestiny VaeaoPhi2016 <td></td> <td>-</td> <td></td> <td></td> <td></td> <td></td> <td></td> <td></td> <td>2</td> <td></td> <td></td> <td>-, -</td>		-							2			-, -
Isaac SeumaloD3Alex McCalister (IR)Phi2016Steven Means21504/Wendell SmallwoodD5aJoe Walker (IR)Phi2016Jordan Hicks21411Halapoulivaati VaitaiD5bD7aJason PetersBuf2003Jaylen Watkins2140Jalen MillsD7aJason PetersBuf2004Josh Andrews2130Joe Walker (IR)D7cChris MaragosSF2010Jalen MillsR61Dillon GordonRFABryan BramanHou2011Wendell SmallwoodR60Destiny VaeaoRFARodney McLeodStl2012Destiny VaeaoR60C.J. SmithRFAMatt TobinPhi2014Isaac SeumaloR00Terrence BrooksW-BalDillon GordonPhi2016Alex McCalisterR00Kamu Grugier-HillW-NEC.J. SmithPhi2016Joe Walker (IR)R00Kamu Grugier-HillW-NEC.J. SmithPhi2016Joe Walker (IR)R00Kamu Grugier-HillW-NEC.J. SmithPhi2016Joe Walker (IR)R00Bryce TreggsW-SFDestiny VaeaoPhi2016Bryce TreggsR00HaloroulivaatiW-SFBryce TreggsSF2016Bryce TreggsR00<		Carson Wentz	D1		Jalen Mills			-	3	15		14/1
Wendell SmallwoodD5a Halapoulivaati VaitaiJoe Walker (IR)Phi2016Jordan Hicks21411Halapoulivaati VaitaiD5bFAJon DorenbosBuf2003Jaylen Watkins2140Jalen MillsD7aJason PetersBuf2004Josh Andrews2130Alex McCalister (IR)D7bChase DanielWas2009Carson WentzR66Joe Walker (IR)D7cChris MaragosSF2010Jalen MillsR61Dillon GordonRFABryan BramanHou2011Wendell SmallwoodR60Destiny VaeaoRFARodney McLeodStl2012Destiny VaeaoR60C.J. SmithRFAMatt TobinPhi2014Halapoulivaati VaitaiR22Stephen TullochFATrey BurtonPhi2014Isaac SeumaloR00Terrence BrooksW-BalDillon GordonPhi2016Joe Walker (IR)R00Bryce TreggsW-SFDestiny VaeaoPhi2016Dillon GordonR00Harpor HartW-SFBryce TreggsSF2016Bryce TreggsR00		Isaac Seumalo	D3		Alex McCalister (IR)	Phi			2	15	0	4/0
Halapoulivaati VaitaiD5bFAJon DorenbosBuf2003Jaylen Watkins2140Jalen MillsD7aJason PetersBuf2004Josh Andrews2130Alex McCalister (IR)D7bChase DanielWas2009Carson WentzR66Joe Walker (IR)D7cChris MaragosSF2010Jalen MillsR61Dillon GordonRFABryan BramanHou2011Wendell SmallwoodR60Destiny VaeaoRFARodney McLeodStl2012Destiny VaeaoR60C.J. SmithRFAMatt TobinPhi2013Kamu Grugier-HillR60Dorial Green-BeckhamT-TenJosh AndrewsPhi2014Halapoulivaati VaitaiR22Stephen TullochFATrey BurtonPhi2016Alex McCalisterR00Kamu Grugier-HillW-NEC.J. SmithPhi2016Joe Walker (IR)R00Bryce TreggsW-SFDestiny VaeaoPhi2016Dillon GordonR00Halpor HartW-SFBryce TreggsSF2016Bryce TreggsR00		Wendell Smallwood	D5a		Joe Walker (IR)	Phi		Jordan Hicks	2	14	11	-
Jalen MillsD7aJason PetersBuf2004Josh Andrews2130Alex McCalister (IR)D7bChase DanielWas2009Carson WentzR66Joe Walker (IR)D7cChris MaragosSF2010Jalen MillsR61Dillon GordonRFABryan BramanHou2011Wendell SmallwoodR60Destiny VaeaoRFARodney McLeodStl2012Destiny VaeaoR60C.J. SmithRFAMatt TobinPhi2013Kamu Grugier-HillR60Dorial Green-BeckhamT-TenJosh AndrewsPhi2014Halapoulivaati VaitaiR22Stephen TullochFATrey BurtonPhi2016Alex McCalisterR00Terrence BrooksW-BalDillon GordonPhi2016Alex McCalisterR00Kamu Grugier-HillW-NEC.J. SmithPhi2016Joe Walker (IR)R00Bryce TreggsW-SFDestiny VaeaoPhi2016Dillon GordonR00Hayor HartW-SFBryce TreggsSF2016Bryce TreggsR00				FA		Buf			2	14	0	
Alex McCalister (IR)D7bChase DanielWas2009Carson WentzR66Joe Walker (IR)D7cChris MaragosSF2010Jalen MillsR61Dillon GordonRFABryan BramanHou2011Wendell SmallwoodR60Destiny VaeaoRFARodney McLeodStl2012Destiny VaeaoR60C.J. SmithRFAMatt TobinPhi2013Kamu Grugier-HillR60Dorial Green-BeckhamT-TenJosh AndrewsPhi2014Halapoulivaati VaitaiR22Stephen TullochFATrey BurtonPhi2014Isaac SeumaloR00Kamu Grugier-HillW-NEC.J. SmithPhi2016Alex McCalisterR00Kamu Grugier-HillW-NEC.J. SmithPhi2016Joe Walker (IR)R00Bryce TreggsW-SFDestiny VaeaoPhi2016Dillon GordonR00Taylor HartW-SFBryce TreggsSF2016Bryce TreggsR00												
Joe Walker (IR)D7cChris MaragosSF2010Jalen MillsR61Dillon GordonRFABryan BramanHou2011Wendell SmallwoodR60Destiny VaeaoRFARodney McLeodStl2012Destiny VaeaoR60C.J. SmithRFAMatt TobinPhi2013Kamu Grugier-HillR60Dorial Green-BeckhamT-TenJosh AndrewsPhi2014Halapoulivaati VaitaiR22Stephen TullochFATrey BurtonPhi2014Isaac SeumaloR00Terrence BrooksW-BalDillon GordonPhi2016Alex McCalisterR00Kamu Grugier-HillW-NEC.J. SmithPhi2016Joe Walker (IR)R00Bryce TreggsW-SFDestiny VaeaoPhi2016Dillon GordonR00Taylor HartW-SFBryce TreggsSF2016Bryce TreggsR00		Alex McCalister (IR)										
Dillon GordonRFABryan BramanHou2011Wendell SmallwoodR60Destiny VaeaoRFARodney McLeodStl2012Destiny VaeaoR60C.J. SmithRFAMatt TobinPhi2013Kamu Grugier-HillR60Dorial Green-BeckhamT-TenJosh AndrewsPhi2014Halapoulivaati VaitaiR22Stephen TullochFATrey BurtonPhi2014Isaac SeumaloR00Terrence BrooksW-BalDillon GordonPhi2016Alex McCalisterR00Kamu Grugier-HillW-NEC.J. SmithPhi2016Joe Walker (IR)R00Bryce TreggsW-SFDestiny VaeaoPhi2016Dillon GordonR00Taylor HartW-SFBryce TreggsSF2016Bryce TreggsR00		•••										
Destiny VaeaoRFARodney McLeodStl2012Destiny VaeaoR60C.J. SmithRFAMatt TobinPhi2013Kamu Grugier-HillR60Dorial Green-BeckhamT-TenJosh AndrewsPhi2014Halapoulivaati VaitaiR22Stephen TullochFATrey BurtonPhi2014Isaac SeumaloR00Terrence BrooksW-BalDillon GordonPhi2016Alex McCalisterR00Kamu Grugier-HillW-NEC.J. SmithPhi2016Joe Walker (IR)R00Bryce TreggsW-SFDestiny VaeaoPhi2016Dillon GordonR00Taylor HartW-SFBryce TreggsSF2016Bryce TreggsR00					-				R	6	0	
C.J. SmithRFAMatt TobinPhi2013Kamu Grugier-HillR60Dorial Green-BeckhamT-TenJosh AndrewsPhi2014Halapoulivaati VaitaiR22Stephen TullochFATrey BurtonPhi2014Isaac SeumaloR00Terrence BrooksW-BalDillon GordonPhi2016Alex McCalisterR00Kamu Grugier-HillW-NEC.J. SmithPhi2016Joe Walker (IR)R00Bryce TreggsW-SFDestiny VaeaoPhi2016Dillon GordonR00Taylor HartW-SFBryce TreggsSF2016Bryce TreggsR00		Destiny Vaeao			-			Destiny Vaeao	R	6	0	
Dorial Green-BeckhamT-TenJosh AndrewsPhi2014Halapoulivaati VaitaiR22Stephen TullochFATrey BurtonPhi2014Isaac SeumaloR00Terrence BrooksW-BalDillon GordonPhi2016Alex McCalisterR00Kamu Grugier-HillW-NEC.J. SmithPhi2016Joe Walker (IR)R00Bryce TreggsW-SFDestiny VaeaoPhi2016Dillon GordonR00Taylor HartW-SFBryce TreggsSF2016Bryce TreggsR00									R	6	0	
Stephen TullochFATrey BurtonPhi2014Isaac SeumaloR00Terrence BrooksW-BalDillon GordonPhi2016Alex McCalisterR00Kamu Grugier-HillW-NEC.J. SmithPhi2016Joe Walker (IR)R00Bryce TreggsW-SFDestiny VaeaoPhi2016Dillon GordonR00Taylor HartW-SFBryce TreggsSF2016Bryce TreggsR00		Dorial Green-Beckham								2		
Terrence BrooksW-BalDillon GordonPhi2016Alex McCalisterR00Kamu Grugier-HillW-NEC.J. SmithPhi2016Joe Walker (IR)R00Bryce TreggsW-SFDestiny VaeaoPhi2016Dillon GordonR00Taylor HartW-SFBryce TreggsSF2016Bryce TreggsR00		Stephen Tulloch			Trey Burton					0	0	
Kamu Grugier-HillW-NEC.J. SmithPhi2016Joe Walker (IR)R00Bryce TreggsW-SFDestiny VaeaoPhi2016Dillon GordonR00Taylor HartW-SFBryce TreggsSF2016Bryce TreggsR00		•			•					0	0	
Bryce TreggsW-SFDestiny VaeaoPhi2016Dillon GordonR00Taylor HartW-SFBryce TreggsSF2016Bryce TreggsR0										-		
Taylor Hart W-SF Bryce Treggs SF 2016 Bryce Treggs R 0 0										0		
										0	0	
							-			-		

HOMETOWN BREAKDOWN



CALIFORNIA (8) Josh Andrews Kenjon Barner Jon Dorenbos Zach Ertz Mychal Kendricks Ryan Mathews Bryce Treggs Joe Walker (IR)	Ontario Riverside Garden Grove Danville Fresno Bakersfield Bellflower Palos Verdes	LOUISIA Dillon Gor Donnie Jo Bennie Lo GEORG Leodis Ma Marcus St
FLORIDA (8) Nelson Agholor Nigel Bradham Terrence Brooks Trey Burton Nolan Carroll Caleb Sturgis Stephen Tulloch Jaylen Watkins	Tampa Crawfordville Dunnellon Venice Green Cove Springs St. Augustine Miami Cape Coral	Rodney M Rodney M Wendell S Connor B Brandon (MINNES Beau Alle C.J. Smith
TEXAS (7) Ron Brooks (IR) Chase Daniel Josh Huff Lane Johnson (SUSP) Jalen Mills Jason Peters Halapoulivaati Vaitai	Irving Southlake Houston Groveton DeSoto Queen City Haltom	MISSOL Allen Barl Dorial Gre NEW JE Vinny Cur Malcolm
OHIO (4) Brent Celek Najee Goode Jordan Hicks Jason Kelce	Cincinnati Cleveland Cincinnati Cleveland	OREGO Taylor Ha Isaac Seu WISCO Brandon B

LOUISIANA (3)		OTHER STAT
Dillon Gordon	River Ridge	Jordan Matthev
Donnie Jones	Baton Rouge	Kamu Grugier-
Bennie Logan	Coushatta	Matt Tobin
GEORGIA (2)		Darren Sproles Fletcher Cox
Leodis McKelvin	Waycross	Alex McCaliste
Marcus Smith	Columbus	Carson Wentz
		Steven Means
MARYLAND (2)		Stefen Wisniew
Rodney McLeod	Hyattsville	Bryan Braman
Wendell Smallwood	Elkton	
MICHIGAN (2)		OTHER TER
Connor Barwin	Detroit	Destiny Vaeao
Brandon Graham	Detroit	
	Detroit	
MINNESOTA (2)		
Beau Allen	Minnetonka	
C.J. Smith	Burnsville	
MISSOURI (2)	2 1	
Allen Barbre	Granby Graning field	
Dorial Green-Beckham	Springfield	
NEW JERSEY (2)		
Vinny Curry	Neptune	
Malcolm Jenkins	Piscataway	
OREGON (2)		
Taylor Hart	Tualatin	
Isaac Seumalo	Corvallis	
WISCONSIN (2)		
Brandon Brooks	Milwaukee	
Chris Maragos	Racine	

ER STATES (1 each)

n Matthews Grugier-Hill obin n Sproles ier Cox 1cCalister (IR) n Wentz Means Wisniewski Braman

Madison, AL Honolulu, HI Dyersville, IA Olathe, KS Yazoo City, MS Winston Salem, NC Bismarck, ND Buffalo, NY Pittsburgh, PA Spokane, WA

ER TERRITORIES Pago Pago, American

Samoa

CONTRACT STATUS

	NAME	2016	2017	2018	2019	2020	2021	2022	CONTRACT DETAILS
m	Chase Daniel				UFA				Signed 3-year contract as UFA in 2016
QB	Carson Wentz					5Y OPT			Signed 4-year rookie contract in 2016
	Kenjon Barner		RFA						Signed 2-year reserve/future contract in 2015
~	Ryan Mathews			UFA					Signed 3-year contract as UFA in 2015
RB	Wendell Smallwood					UFA			Signed 4-year rookie contract in 2016
	Darren Sproles			UFA					Signed 1-year contract extension in 2016
_	Nelson Agholor				5Y OPT				Signed 4-year rookie contract in 2015
	Dorial Green-Beckham				UFA				Signed 4-year rookie contract with TEN in 2015
W R	Josh Huff			UFA					Signed 4-year rookie contract in 2014
>	Jordan Matthews			UFA					Signed 4-year rookie contract in 2014
	Bryce Treggs				RFA				Signed 3-year contract as rookie FA w/SF in 2016
	Trey Burton		RFA		NI A				Signed 3-year contract as rookie FA in 2014
Ë	Brent Celek				UFA				Signed 3-year contract in 2016
-	Zach Ertz							UFA	Signed 5-year contract extension in 2016
	Josh Andrews			RFA					Signed 3-year reserve/future contract in 2015
	Allen Barbre			UFA					Signed 3-year contract extension in 2014
ш	Brandon Brooks						UFA		Signed 5-year contract as UFA in 2016
LIN	Dillon Gordon				RFA				Signed 3-year contract as rookie FA in 2016
	Lane Johnson (Susp)							UFA	Signed 6-year contract in 2016
Ž	Jason Kelce						UFA	UFA	Signed 6-year contract extension in 2014
FFENSIVE	Jason Peters				UFA				Signed 4-year contract extension in 2014
	Isaac Seumalo				UFA	UFA			Signed 4-year rookie contract in 2016
0	Matt Tobin			UFA		UFA			
	Halapoulivaati Vaitai			UFA		UFA			Signed 2-year contract in 2016
			UFA			UFA			Signed 4-year rookie contract in 2016
	Stefen Wisniewski Beau Allen		UFA	UFA					Signed 1-year contract as UFA in 2016 Signed 4-year rookie contract in 2014
	Conner Barwin			UFA	UFA				Signed 4-year contract as UFA in 2013
	Bryan Braman		UFA		UFA				Signed 1-year contract extension in 2015
ш	Fletcher Cox		UFA						Signed 6-year contract extension in 2016
Ľ	Vinny Curry						UFA		Signed 5-year contract in 2016
<u> </u>	Brandon Graham				UFA		UFA		Signed 4-year contract in 2015
SI	Taylor Hart			UFA	UTA				Signed 4-year contract in 2014
DEFENSIVE LINE	Bennie Logan		UFA	UIA					Signed 4-year rookie contract in 2013
	Steven Means			UFA					Signed 3-year contract in 2015
D	Alex McCalister (IR)					UFA			Signed 4-year rookie contract in 2016
	Marcus Smith			5Y OPT					Signed 4-year rookie contract in 2010
	Destiny Vaeao			JIOPI	RFA				Signed 3-year contract as rookie FA in 2016
	Nigel Bradham			UFA					Signed 2-year contract as I Conte I A III 2010
	Najee Goode		UFA						Signed 1-year contract in 2016
	Kamu Grugier-Hill		UFA			UFA			Signed 4-year contract m 2018
LBs	Jordan Hicks				UFA				Signed 4-year rookie contract with NE in 2015
	Mychal Kendricks				UIA	UFA			Signed 4-year contract extension in 2015
	Stephen Tulloch		UFA						Signed 1-year contract in 2016
	Joe Walker (IR)					UFA			Signed 4-year rookie contract in 2016
	Ron Brooks (IR)				UFA	UFA			Signed 3-year contract as UFA in 2016
	Terrence Brooks			UFA					Signed 4-year rookie contract with Bal in 2014
KS	Nolan Carroll		UFA						Signed 1-year contract in 2016
BACKS	Malcolm Jenkins						UFA		Signed 5-year contract in 2016
			UFA						Signed 3-year contract as UFA in 2014
DEFENSIVE	Chris Maragos Leodis McKelvin		UTA	UFA					Signed 2-year contract in 2016
NS	Rodney McLeod						UFA		Signed 5-year contract as UFA in 2016
H	Jalen Mills					UFA	- OFA		Signed 4-year rookie contract in 2016
DE	C.J. Smith			ERFA		- OFA			Signed 2-year contract in 2016
	Jaylen Watkins		ERFA	EKFA					Signed 2-year contract in 2016 Signed 2-year contract in 2015
	Jon Dorenbos		UFA						Signed 2-year contract in 2015
SТ	Donnie Jones		UFA						Signed 3-year contract in 2013
S	Caleb Sturgis			UFA					Signed 1-year contract in 2014
	Cateb Stul gis			- OFA					Signed T-year contract extension in 2010

2016 PERSONNEL MOVES

- January 4 Re-signed the following players to reserve/future contracts: T Brett Boyko, G Malcolm Bunche, LB Brandon Hepburn, WR Freddie Martino, RB Kevin Monangai, NT Travis Raciti and LB Deontae Skinner
- January 14 Re-signed TE Chris Pantale to a reserve/future contract
- January 18 Named Doug Pederson as head coach
- January 20 Agreed to terms with the following 15 assistant coaches: Jim Schwartz (defensive coordinator), Frank Reich (offensive coordinator), Dave Fipp (special teams), Eugene Chung (assistant offensive line/tight ends/run game), Phillip Daniels (defensive quality control/assistant defensive line), Ken Flajole (linebackers), Matthew Harper (assistant special teams), Tim Hauck (safeties), Greg Lewis (wide receivers), Justin Peelle (tight ends), Duce Staley (running backs), Jeff Stoutland (offensive line), Press Taylor (offensive quality control/assistant quarterbacks), Cory Undlin (defensive backs), Dino Vasso (defensive quality control/assistant secondary)
- January 21 Agreed to terms with John DeFilippo (quarterbacks coach) ... Signed RB Ross Scheuerman to a reserve/future contract
- January 25 Signed TE Zach Ertz to a five-year contract extension through 2021
- January 26 Agreed to terms with TE Brent Celek on a threeyear contract through 2018
- January 27 Agreed to terms with Chris Wilson (defensive line coach) and Joe D'Orazio (offensive quality control/assistant wide receivers)
- January 29 Agreed to terms with T Lane Johnson on a six-year contract through 2021
- February 2 Agreed to terms with DE Vinny Curry on a five-year contract through 2020
- February 8 Released WR Riley Cooper
- February 10 Re-signed LB Najee Goode to a one-year contract
- February 18 Signed QB McLeod Bethel-Thompson, CB Aaron Grymes, WR Seantavius Jones and WR Xavier Rush
- February 22 Agreed to terms with S Malcolm Jenkins on a five-year contract through 2020
- February 24 Released LB DeMeco Ryans
- March 1 Agreed to terms with QB Sam Bradford on a two-year contract through 2017
- March 4 Tendered one-year contract to G/T Matt Tobin ... RFA C David Molk retired from the NFL
- March 8 Signed CB Leodis McKelvin to a two-year contract
- March 9 Acquired a 2016 1st-round pick (8th overall) from Miami in exchange for LB Kiko Alonso, CB Byron Maxwell and a 2016 1st-round pick (13th overall) ... Acquired a 4th-round pick in 2016 from Tennessee in exchange for RB DeMarco Murray and a 4th-round pick in 2016 ... Agreed to terms with G Brandon Brooks on a five-year contract ... Agreed to terms with S Rodney McLeod on a five-year contract ... Agreed to terms with CB Ron Brooks on a three-year contract
- March 10 Signed QB Chase Daniel to a three-year contract through 2018 ... Agreed to terms with LB Nigel Bradham on a two-year contract
- March 11 Agreed to terms on a trade with Denver to send QB Mark Sanchez to the Broncos for a conditional pick in 2017 ... Released DL Brandon Bair

- March 15 Agreed to terms with CB Nolan Carroll on a oneyear contract
- March 16 Agreed to terms with WR Chris Givens on a one-year contract
- March 23 Agreed to terms with WR Rueben Randle on a oneyear contract
- April 1 Signed FB Ryan Mueller to a two-year contract ... Waived G/T Tanner Hawkinson
- April 4 Signed G/T Matt Tobin to a one-year contract ... Signed C/G Stefen Wisniewski to a one-year contract ... Released WR Seantavius Jones (non-football injury)
- April 18 Signed P Ryan Quigley to a one-year contract
- April 20 Acquired 1st-round draft pick (2nd overall) in 2016 and a 4th-round pick in 2017 from Cleveland for a 1st-round draft pick (8th overall), a 3rd-round pick (77th overall) and a 4th-round pick (100th overall) in 2016, a 1st-round pick in 2017 and a 2nd-round pick in 2018
- April 22 Signed WR T.J. Graham to a one-year contract
- April 26 Signed DT Mike Martin to a one-year contract
- April 28 Selected QB Carson Wentz (North Dakota State) in the 1st round (2nd overall)
- April 29 Selected G Isaac Seumalo (Oregon State) in the 3rd round (79th overall)
- April 30 Selected RB Wendell Smallwood (West Virginia) in the 5th round (153rd overall) ... Selected T Halapoulivaati Vaitai (TCU) in the 5th round (164th overall) ... Traded a 6th-round draft pick (188th overall) to Minnesota for a 6th-round pick (196th overall) and a 7th-round pick (240th overall) ... Selected S Blake Countess (Auburn) in the 6th round (196th overall) ... Selected CB Jalen Mills (LSU) in the 7th round (233rd overall) ... Selected DE Alex McCalister (Florida) in the 7th round (240th overall) ... Selected LB Joe Walker (Oregon) in the 7th round (251st overall)
- May 2 Released S Jerome Couplin and WR Freddie Martino
- May 3 Released LB Brandon Hepburn, FB Ryan Mueller and RB Ross Scheuerman
- May 4 Agreed to terms on a four-year contract with the following five draft picks: RB Wendell Smallwood (D5a), S Blake Countess (D6), CB Jalen Mills (D7a), DE Alex McCalister (D7b) and LB Joe Walker (D7c)
- May 5 Released RB Kevin Monangai and DT Travis Raciti ... Agreed to terms with the following 16 rookie free agents: LS John DePalma (West Virginia), LB Quentin Gause (Rutgers), G Dillon Gordon (LSU), G Darrell Greene (San Diego State), C Bruce Johnson (Maine), WR Marcus Johnson (Texas), WR Cayleb Jones (Arizona), RB Byron Marshall (Oregon), RB Cedric O'Neal (Valdosta State), WR Hunter Sharp (Utah State), DT Aziz Shittu (Stanford), CB C.J. Smith (North Dakota State), LB Myke Tavarres (Incarnate Word), WR Paul Turner (Louisiana Tech), DT Destiny Vaeao (Washington State) and DT Connor Wujciak (Boston College)
- May 6 Agreed to terms on a four-year contract with the following two draft picks: G Isaac Seumalo (D3) and T Halapoulivaati Vaitai (D5b)

2016 PERSONNEL MOVES

- May 11 Named Joe Douglas as vice president of player personnel, Andy Weidl as assistant director of player personnel, Alec Halaby as vice president, football operations and strategy, Tom Donahoe as senior football advisor, Anthony Patch as senior director of college scouting, Trey Brown as director of college scouting, Mike Bradway as assistant director of college scouting and Rick Mueller as player personnel executive
- May 12 Agreed to terms on a four-year contract with QB Carson Wentz (D1)
- May 17 Agreed to terms with TE M.J. McFarland and LB Ty Powell ... Released OL Brett Boyko and QB McLeod Bethel-Thompson
- May 23 Agreed to terms with DT Derrick Lott ... Released P Ryan Quigley
- June 9 Placed LB Ty Powell on the reserve/retired list
- June 16 Signed DT Fletcher Cox to a six-year contract extension through 2022
- July 14 Waived DT Derrick Lott
- July 22 Released WR Jonathan Krause
- July 24 Signed QB McLeod Bethel-Thompson, LB Don Cherry and S Nick Perry
- July 27 Released LB Travis Long ... Signed WR David Watford ... Placed RB Ryan Mathews on the Active/Non-Football Injury List
- July 29 Signed RB Darren Sproles to a one-year contract extension
- August 4 DT Connor Wujciak was waived/injured
- August 5 Signed WR Deon Long
- August 14 Released WR Deon Long and OL Malcolm Bunche
- August 16 Acquired WR Dorial Green-Beckham from the Tennessee Titans in exchange for OL Dennis Kelly
- August 21 Released WR T.J. Graham, C Bruce Johnson, RB Cedric O'Neal, and WR Xavier Rush
- August 22 Released LB Deontae Skinner

• August 23 - Signed LB Stephen Tulloch to a one-year contract

- August 24 Waived WR Hunter Sharp with an injury settlement
- August 28 Released LS John DePalma, CB Randall Evans, OL Andrew Gardner, WR Chris Givens, DT Mike Martin, S Nick Perry, WR Rueben Randle, and CB Denzel Rice ... Placed LB Joe Walker and DE Alex McCalister on Injured Reserve
- August 29 Signed RB Cedric O'Neal ... CB Aaron Grymes was waived/injured
- August 30 Signed DE Jake Metz ... Claimed DT Bruce Gaston off waivers from San Diego
- September 3 Traded QB Sam Bradford to Minnesota for a 1st round draft choice in 2017 and a 4th round draft choice in 2018
 … Released QB McLeod Bethel-Thompson, LB Don Cherry, S Blake Countess, DT Bruce Gaston, LB Quentin Gause, LB Najee Goode, G Darrell Greene, WR Marcus Johnson, C Barrett Jones, WR Cayleb Jones, RB Byron Marshall, TE M.J. McFarland, DE Jake Metz, RB Cedric O'Neal, TE Chris Pantale, K Cody Parkey, S Ed Reynolds, CB JaCorey Shepherd, DT Aziz Shittu, LB Myke Tavarres, WR David Watford

- September 4 Claimed three players off waivers: S Terrence Brooks (Baltimore), LB Kamu Grugier-Hill (New England), and WR Bryce Treggs (San Francisco) ... Released DT Taylor Hart, CB C.J. Smith, and WR Paul Turner ... Signed G Darrell Greene, WR Marcus Johnson, RB Byron Marshall, DT Aziz Shittu, and WR David Watford to the practice squad
- September 5 Signed FB Andrew Bonnet, LB Don Cherry, LB Quentin Gause, and C Aaron Neary to the practice squad ... Signed CB C.J. Smith and WR Paul Turner to the practice squad and released LB Quentin Gause from the practice squad
- September 7 Signed K Caleb Sturgis to a one-year contract extension through 2017 ... Traded CB Eric Rowe to New England for a 4th round draft choice in 2018
- September 10 Signed LB Najee Goode to a one-year contract
- September 13 Signed QB Aaron Murray to the practice squad and released WR Marcus Johnson from the practice squad
- September 21 Signed CB JaCorey Shepherd to the practice squad and released G Darrell Greene from the practice squad
- September 27 Signed G Darrell Greene to the practice squad and released CB JaCorey Shepherd from the practice squad
- October 3 Signed CB JaCorey Shepherd to the practice squad and released G Darrell Greene from the practice squad
- October 7 Signed G Darrell Greene and G Matt Rotheram to the practice squad. Released LB Don Cherry and CB JaCorey Shepherd from the practice squad
- October 11 Signed LB Don Cherry and CB Duke Thomas to the practice squad. Released FB Andrew Bonnet and G Darrell Greene from the practice squad ... NFL suspended T Lane Johnson for 10 games for violating the NFL policy on performance enhancing substances
- October 13 Signed CB C.J. Smith from the practice squad to the 53-man roster ... Signed TE Anthony Denham to the practice squad
- October 14 Signed G Darrell Greene to the practice squad ... Released LB Don Cherry from the practice squad
- October 18 Signed LB Don Cherry to the practice squad ... Released G Darrell Greene from the practice squad
- October 21 Signed G Darrell Greene to the practice squad ... Released CB Duke Thomas from the practice squad
- October 24 Claimed DT Taylor Hart off waivers from San Francisco ... Placed CB Ron Brooks (quad) on Injured Reserve ... Signed CB Aaron Grymes to the practice squad ... Released G Matt Rotheram from the practice squad

2016 PARTICIPATION CHART

GAME	1	2	3	4	5	6	7	8	9	10	11	12	13	14	15	16				
DATE	S11	S19	S25	09	016	023	030	N6	N13	N20	N28	D4	D11	D18	D22	J1				
OPPONENT	CLE	CHI	PIT	DET	WAS	MIN	DAL	NYG	ATL	SEA	GB	CIN	WAS	BAL	NYG	DAL	GP	GS	A	DNP
Agholor, Nelson	WR	WR	WR	WR	Р	WR											6	5	0	0
Allen, Beau	Ρ	Ρ	Ρ	Ρ	Ρ	DT											6	1	0	0
Andrews, Josh	IA	IA	IA	IA	IA	IA											0	0	6	0
Barbre, Allen	LG	LG	LG	LG	LG	LG											6	6	0	0
Barner, Kenjon	Р	Р	P	Р	Р	Р											6	0	0	0
Barwin, Connor	DE	DE	DE	DE	DE	DE											6	6	0	0
Bonnet, Andrew	PS OLB	PS OLB	PS OLB	PS OLB	X OLB	X OLB											0 6	0 6	0 0	0 0
Bradham, Nigel Braman, Bryan	P	P	P	P	Р	P											6	0	0	0
Brooks, Brandon	RG	RG	RG	RG	RG	RG											6	6	0	0
Brooks, Brandon Brooks, Ron	CB	CB	CB	CB	P	CB											6	5	0	0
Brooks, Terrence	IA	P	P	IA	P	IA											3	0	3	0
, Burton, Trey	IA	Р	Р	Ρ	TE	TE											5	2	1	0
Carroll, Nolan	СВ	СВ	СВ	СВ	СВ	СВ											6	6	0	0
Celek, Brent	Ρ	TE	TE	Ρ	TE	ΤE											6	4	0	0
Cherry, Don	PS	PS	PS	Х	Х	PS											0	0	0	0
Cox, Fletcher	DT	DT	DT	DT	DT	DT											6	6	0	0
Curry, Vinny	Р	Р	Ρ	Ρ	Ρ	Ρ											6	0	0	0
Daniel, Chase	DNP	DNP	DNP	DNP	DNP	DNP											0	0	0	6
Denham, Anthony	Х	Х	X	X	PS	PS											0	0	0	0
Dorenbos, Jon	P	P	Р	P	P	P											6	0	0	0
Ertz, Zach	TE	IA	IA	TE	TE	TE											4	4	2	0
Goode, Najee	P	P	Р	P	P	Р											6 0	0 0	0	0
Gordon, Dillon Graham, Brandon	IA DE	IA DE	IA DE	IA DE	IA DE	IA DE											6	6	6 0	0 0
Green-Beckham, D.	P	WR	P	WR	P	P											6	2	0	0
Greene, Darrell	PS	PS	X	PS	PS	PS											0	0	0	0
Grugier-Hill, Kamu	P	P	P	P	P	P											6	0	0	0
Grymes, Aaron	X	X	X	X	X	X											0	0	0	0
Hart, Taylor	X	X	X	X	X	X											0	0	0	0
Hicks, Jordan	MLB	MLB	MLB	MLB	MLB	MLB											6	6	0	0
Huff, Josh	WR	Ρ	Ρ	Ρ	WR	Ρ											6	2	0	0
Jenkins, Malcolm	S	S	S	S	S	S											6	6	0	0
Johnson, Lane	RT	RT	RT	RT	SUS	SUS											4	4	0	0
Johnson, Marcus	PS	Х	Х	Х	Х	Х											0	0	0	0
Jones, Donnie	P	P	P	P	P	P											6	0	0	0
Kelce, Jason Kandricka, Myshal	C	C	C	C	C	C											6	6	0	0
Kendricks, Mychal	Р	OLB	OLB	Р	OLB	P											6 E	3 5	0	U
Logan, Bennie Maragos, Chris	DT P	DT P	DT P	DT P	DT P	IA P											5 6	5 0	1 0	0 0
Marshall, Byron	PS	PS	PS	PS	PS	PS											0	0	0	0
Mathews, Ryan	RB	P	RB	RB	RB	RB											6	5	0	0
Matthews, Jordan	WR	WR	WR	WR	P	WR											6	5	0	0
McCalister, Alex	IR	IR	IR	IR	IR	IR											0	0	0	0
McKelvin, Leodis	СВ	IA	IA	СВ	IA	СВ											3	3	3	0
McLeod, Rodney	S	S	S	S	S	S											6	6	0	0
Means, Steven	Р	Р	Р	IA	IA	Р											4	0	2	0
Mills, Jalen	Р	Р	Ρ	Ρ	СВ	Ρ											6	1	0	0
Murray, Aaron	Х	PS	PS	PS	PS	PS											0	0	0	0
Neary, Aaron	PS	PS	PS	PS	PS	PS											0	0	0	0
Peters, Jason	LT	LT	LT	LT	LT	LT											6	6	0	0
Rotheram, Matt	Х	Х	Х	PS	PS	PS											0	0	0	0
Seumalo, Isaac	IA	IA		IA	IA	IA											0	0	6	0
Shepherd, JaCorey	Х	Х	PS	Х	Х	Х											0	0	0	0
Shittu, Aziz Smallwood, Wendell	PS P	PS P	PS P	PS P	PS P	PS P											0	0	0	0
Smallwood, wendell Smith, CJ	PS	PS	PS	PS	IA	IA											0	0	2	0
Smith, Marcus	PS	PS	PS	PS	P	P											6	0	2	0
Sproles, Darren	P	RB	P	P	P	P											6	1	0	0
Sturgis, Caleb	P	P	P	P	P	P											6	0	0	0
<u> </u>																				

2016 PARTICIPATION CHART & STARTERS

GAME	1	2	3	4	5	6	7	8	9	10	11	12	13	14	15	16				
DATE	S11	S19	S25	09	016	023	030	N6	N13	N20	N28	D4	D11	D18	D22	J1				
OPPONENT	CLE	CHI	PIT	DET	WAS	MIN	DAL	NYG	ATL	SEA	GB	CIN	WAS	BAL	NYG	DAL	GP	GS	A	DNP
Tobin, Matt	Р	Ρ	TE	Р	Р	Р											6	1	0	0
Thomas, Duke	Х	Х	Х	Х	PS	Х											0	0	0	0
Treggs, Bryce	IA	IA	IA	IA	IA	IA											0	0	6	0
Tulloch, Stephen	Ρ	Ρ	Ρ	Ρ	Ρ	Ρ											6	0	0	0
Turner, Paul	PS	PS	PS	PS	PS	PS											0	0	0	0
Vaeao, Destiny	Ρ	Ρ	Ρ	Ρ	Ρ	Р											6	0	0	0
Vaitai, Halapoulivaati	IA	IA	IA	IA	RT	RT											2	2	4	0
Walker, Joe	IR	IR	IR	IR	IR	IR											0	0	0	0
Watford, David	PS	PS	PS	PS	PS	PS											0	0	0	0
Watkins, Jaylen	Р	Ρ	Ρ	Ρ	Ρ	Ρ											6	0	0	0
Wentz, Carson	QB	QB	QB	QB	QB	QB											6	6	0	0
Wisniewski, Stefen	Ρ	Ρ	Ρ	Ρ	Ρ	Ρ											6	0	0	0

						OFFEN	SE					
OPP	WR	LT	LG	С	RG	RT	TE	WR	WR	QB	RB	OTHER
CLE	Agholor	Peters	Barbre	Kelce	B.Brooks	Johnson	Ertz	Matthews	Huff	Wentz	Mathews	
at Chi	Agholor	Peters	Barbre	Kelce	B.Brooks	Johnson	Celek	Matthews	DGB	Wentz	Sproles	
PIT	Agholor	Peters	Barbre	Kelce	B.Brooks	Johnson	Celek	Matthews		Wentz	Mathews	Tobin (TE)
at Det	Agholor	Peters	Barbre	Kelce	B.Brooks	Johnson	Ertz	Matthews	DGB	Wentz	Mathews	
at Was	Huff	Peters	Barbre	Kelce	B.Brooks	Vaitai	Ertz	Celek (TE)	Burton (TE)	Wentz	Mathews	
MIN	Agholor	Peters	Barbre	Kelce	B.Brooks	Vaitai	Ertz	Matthews	Celek (TE)	Wentz	Mathews	
at Dal												

at Wa
MIN
at Dal
at NY(
ATL
at Sea
GB
at Cin
WAS
at Bal
NYG

						DEFENS	E					
OPP	DE	DT	DT	DE	OLB	ILB	OLB	СВ	СВ	S	S	OTHER
CLE	Graham	Cox	Logan	Barwin	Bradham	Hicks		McKelvin	Carroll	Jenkins	McLeod	R.Brooks (CB)
at Chi	Graham	Cox	Logan	Barwin	Bradham	Hicks	Kendricks	R.Brooks	Carroll	Jenkins	McLeod	
PIT	Graham	Cox	Logan	Barwin	Bradham	Hicks	Kendricks	R.Brooks	Carroll	Jenkins	McLeod	
at Det	Graham	Cox	Logan	Barwin	Bradham	Hicks		McKelvin	Carroll	Jenkins	McLeod	R.Brooks (CB)
at Was	Graham	Cox	Logan	Barwin	Bradham	Hicks	Kendricks	Mills	Carroll	Jenkins	McLeod	
MIN	Graham	Cox	Allen	Barwin	Bradham	Hicks		McKelvin	Carroll	Jenkins	McLeod	R.Brooks (CB)
at Dal												
at NYG												
ATL												
at Sea												
GB												
at Cin												
WAS												
at Bal												
NYG												
DAL												

2016 SNAP COUNTS

	OFFENSE	CLE	CHI	PIT	DET	WAS	MIN	DAL	NYG	ATL	SEA	GB	CIN	WAS	BAL	NYG	DAL	SNAPS	РСТ
	TOTAL PLAYS	77	72	65	61	52	58											385	
0B	Carson Wentz	77	72	65	61	52	58											385	100%
G	Chase Daniel	0	0	0	0	0	0											0	0%
	Darren Sproles	38	41	24	34	23	26											186	48%
8	Ryan Mathews	37	21	8	25	11	26											128	33%
2	Wendell Smallwood	2	5	24	1	10	5											47	12%
	Kenjon Barner	6	8	12	1	8	3											38	10%
	Jordan Matthews	71	71	55	57	47	45											346	90 %
~	Nelson Agholor	67	56	52	48	42	43											308	80%
N R	D. Green-Beckham	25	33	32	32	42	28											192	50%
	Josh Huff	28	14	26	18	9	20											115	30%
	Bryce Treggs	IA	IA	IA	IA	IA	IA											0	0%
	Zach Ertz	60	IA	IA	52	46	48											206	54%
Ë	Brent Celek	38	53	45	23	13	28											200	52%
-	Trey Burton	IA	31	33	11	9	13											97	25%
	Jason Kelce	77	72	65	61	52	58											385	100%
	Allen Barbre	77	71	65	61	52	58											384	100%
	Brandon Brooks	77	72	65	61	52	53											380	99 %
	Jason Peters	77	72	65	61	52	43											370	96 %
۳	Lane Johnson	77	72	65	61	SUSP	SUSP											275	71%
	Halapoulivaati Vaitai	IA	IA	IA	IA	52	58											110	29 %
4	Matt Tobin	9	16	12	3	0	20											60	16%
	Stefen Wisniewski	0	12	1	0	0	5											18	5%
	Isaac Seumalo	IA	IA	IA	IA	IA	IA											0	0%
	Josh Andrews	IA	IA	IA	IA	IA	IA											0	0%
	Dillon Gordon	IA	IA	IA	IA	AI	IA											0	0%

	DEFENSE	CLE	CHI	PIT	DET	WAS	MIN	DAL	NYG	ATL	SEA	GB	CIN	WAS	BAL	NYG	DAL	SNAPS	РСТ
	TOTAL PLAYS	52	52	60	61	74	76											375	
	Connor Barwin	36	41	47	52	60	49											285	76%
	Fletcher Cox	38	42	41	53	55	54											283	75%
	Brandon Graham	36	37	42	53	57	57											282	75%
ш	Vinny Curry	24	24	26	16	31	41											162	43%
Z	Bennie Logan	36	31	29	46	17	IA											159	42%
Ę	Beau Allen	17	11	17	8	43	51											147	39 %
Ó	Destiny Vaeao	12	7	19	8	28	30											104	28%
	Marcus Smith	6	12	13	8	11	18											68	18%
	Steven Means	0	7	6	IA	IA	5											18	5%
	Bryan Braman	1	0	0	0	0	0											1	0%
	Nigel Bradham	51	50	56	48	74	76											355	95 %
	Jordan Hicks	51	39	49	48	74	76											337	90%
•	Mychal Kendricks	19	20	9	26	22	24											120	32%
	Stephen Tulloch	1	12	11	15	1	5											45	12%
	Najee Goode	1	0	1	0	0	0											2	1%
	Kamu Grugier-Hill	1	0	0	0	0	0											1	0%
	Malcolm Jenkins	51	52	60	61	74	76											374	100%
	Rodney McLeod	50	50	60	61	73	75											369	98 %
CKS	Nolan Carroll	51	51	60	61	68	75											366	98%
Ċ	Ron Brooks	38	42	58	38	52	7											235	63%
BA	Jalen Mills	12	43	53	24	73	27											232	62%
	Leodis McKelvin	36	IA	IA	34	IA	44											114	30%
H	Jaylen Watkins	1	0	3	11	1	46											62	17%
Ö	Chris Maragos	1	0	0	0	0	0											1	0%
	Terrence Brooks	IA	0	0	IA	0	IA											0	0%
	C.J. Smith	PS	PS	PS	PS	IA	IA											0	0%

2016 REGULAR SEASON STATISTICS

Reco	rd	4-2									
Head	l Co	ach: l	D	oug Pede	rso	n					
9/11	W	29-10	С	Cleveland		69,596					
9/19	W	29-14	a	t Chicago		62,268					
9/25	W	34-3	P	vittsburgh		69,596					
10/9	L	23-24	а	t Detroit		58,047					
10/16	L	20-27	а	t Washington		78,934					
10/23	W	21-10		linnesota		69,596					
10/30		21 10		t Dallas		07,070					
				t N.Y. Giants							
11/06											
11/13				tlanta							
11/20				t Seattle							
11/28			G	Green Bay							
12/4			at Cincinnati								
12/11			۷								
12/18			а	t Baltimore							
12/22			Ν	I.Y. Giants							
1/1			C)allas							
		I	1			I					
<u>TEAM S</u>	TATS			EAGLES	<u>0</u>	<u>PP</u>					
Total Fi	rst D	owns		114	1	10					
Rushir	ng			40		35					
Passin	g			63	í	59					
Penalt	у			11		16					
3rd Do	wn: I	Made/Att		25/74	29	/72					
3rd Do	wn P	ct.		33.8%	40	.3%					
4th Do	wn: N	/ade/Att		5/5	/10						
4th Do				100.0%	.0%						
Possess				32:16	:44						
Total Ne				1933		342					
Avg. P		me		322.2		17.0 55					
Total F Avg. P		21/		361 5.4		55 i.2					
Net Yar				669		16					
Avg. P				111.5		2.7					
Total F				164		36					
Net Yar				1264		226					
Avg. P				210.7		4.3					
Sacke	d/Yar	ds Lost		12/60	20,	/123					
Gross	Yards	5		1324	13	349					
Attemp	ots/Co	ompletion	s	185/118		/118					
Compl				63.8%		.3%					
Had In				3		5					
Punts/A				27/45.3		48.6					
Net Pun			_	39.0		2.0					
Penaltie Fumble			_	56/457 9/3		/301 2/7					
Touchdo		LUS(9/3 16		2// 10					
Rushir				5		3					
Nuonin	<u> </u>			8		6					
Passin	q					0					

Score By Period	<u>Q1</u>	<u>Q2</u>	<u>Q3</u>	<u>Q4</u>	<u>0T</u>	<u>Pts.</u>
Team	13	57	60	26	0	156
Opponents	21	41	6	20	0	88

<u>Rushing</u>	<u>No.</u>	<u>Yds</u>	<u>Avg.</u>	<u>Lg.</u>	<u>TD</u>
R.Mathews	67	262	3.9	30	3
D.Sproles	31	142	4.6	17	0
W.Smallwood	28	115	4.1	14	1
K.Barner	16	92	5.8	19	1
C.Wentz	18	43	2.4	10	0
J.Huff	3	10	3.3	10	0
N.Agholor	1	5	5.0	5	0
Team	164	669	4.1	30	5
Opponents	136	616	4.5	57	3

Receiving	<u>No.</u>	<u>Yds</u>	<u>Avg.</u>	<u>Lg.</u>	<u>TD</u>
J.Matthews	25	354	14.2	54	2
N.Agholor	18	191	10.6	35t	1
D.Sproles	17	210	12.4	73t	1
D.Green-Beckham	13	139	10.7	26	1
J.Huff	12	63	5.3	14	1
Z.Ertz	11	131	11.9	22	0
T.Burton	9	80	8.9	16	1
R.Mathews	7	63	9.0	27	1
B.Celek	5	79	15.8	24	0
W.Smallwood	1	14	14.0	14	0
Team	118	1324	11.2	73t	8
Opponents	118	1349	11.4	58	6

Interceptions	<u>No.</u>	<u>Yds</u>	<u>Avg.</u>	<u>Lg.</u>	<u>TD</u>
R.McLeod	3	5	1.7	5	0
M.Jenkins	1	64	64.0	64t	1
N.Bradham	1	28	28.0	28	0
Team	5	97	19.4	64t	1
Opponents	3	27	9.0	16	0

<u>Sacks</u> F. Cox 4.0, B.Graham 3.0, B. Logan 2.0, C.Barwin 1.0, V. Curry 1.0, M. Jenkins 1.0, D. Vaeao 1.0, Team Sacks 1.0, **Team: 14, Opponents: 12**

<u>Fumbles</u>
Lost: R. Mathews 2, C. Wentz 1, Total: 3
Opponent Recoveries: B. Allen 1, N. Bradham 1, R. Brooks 1, T. Burton 1, B. Graham 1, J. Hicks 1, M. Jenkins 1, Total: 7

<u>Scoring</u>	<u>TD</u>	<u>Ru.</u>	<u>Rec.</u>	<u>Ret.</u>	<u>PAT</u>	<u>FG</u>	<u>2pt.</u>	<u>Saf.</u>	<u>Pts.</u>
C.Sturgis	0	0	0	0	14/15	14/15	0	0	56
R.Mathews	4	3	1	0			0	0	24
J.Huff	2	0	1	1			0	0	12
J.Matthews	2	0	2	0			0	0	12
W.Smallwood	2	1	0	1			0	0	12
N.Agholor	1	0	1	0			0	0	6
K.Barner	1	1	0	0			0	0	6
T.Burton	1	0	1	0			0	0	6
D.Green-Beckham	1	0	1	0			0	0	6
M.Jenkins	1	0	0	1			0	0	6
D.Sproles	1	0	1	0			0	0	6
C.Wentz	0	0	0	0			1	0	6
Team	16	5	8	3	14/15	14/15	1	1	156
Opponents	10	3	6	1	10/10	6/8	0	0	88
2-Pt. Conversi	ons:	Tear	m 1/1	Opp	onents	: 0/0			

Field Goals (Game-by-Game)
Sturgis: (46WR, 22G, 38G) (25G, 29G, 53G) (29G, 38G) (50G, 33G, 49G) (38G, 28G)
Opps: (35G) (31LU) (36B, 40G) (29G) (32G, 50G)

Field Goals	<u>1-19</u>	<u>20-29</u>	<u>30-39</u>	<u>40-49</u>	<u>50+</u>
C.Sturgis	0/0	6/6	5/5	1/2	2/2
Team	0/0	6/6	5/5	1/2	2/2
Opponents	0/0	1/1	2/4	2/2	1/1

Punting	<u>No.</u>	<u>Yds.</u>	<u>Avg.</u>	<u>Net</u>	<u>TB</u>	<u>In20</u>	<u>Lg.</u>	<u>Blk.</u>
D.Jones	27	1222	45.3	39.0	4	9	72	0
Team	27	1222	45.3	39.0	4	9	72	0
Opponents	23	1118	48.6	42.0	2	6	63	0

Punt Returns	<u>Ret.</u>	<u>FC</u>	<u>Yds.</u>	<u>Avg.</u>	<u>Lg.</u>	<u>TD</u>
D.Sproles	10	5	112	11.2	40	0
Team	10	5	112	11.2	40	0
Opponents	7	10	90	12.9	65t	1

Kick Returns	<u>No.</u>	<u>Yds.</u>	<u>Avg.</u>	<u>Lg.</u>	<u>TD</u>
J.Huff	5	190	38.0	98t	1
W.Smallwood	3	139	46.3	86t	1
D.Sproles	1	19	19.0	19	0
Team	9	348	38.7	98t	2
Opponents	13	233	17.9	23	0

Passing	<u>Att.</u>	<u>Cmp.</u>	<u>Yds.</u>	<u>Cmp.%</u>	Yds./Att.	<u>TD</u>	<u>TD%</u>	<u>Int.</u>	<u>Int.%</u>	Lg	<u>Sack</u>	Lost	Rat.
C.Wentz	185	118	1324	63.8%	7.2	8	4.3%	3	1.6%	73t	12	60	92.7
Team	185	118	1324	63.8%	7.2	8	4.3%	3	1.6%	73t	12	60	92.7
Opponents	199	118	1349	59.3 %	6.8	6	3.0%	5	2.5%	58	20	123	79.3

2016 REG. SEASON DEFENSIVE STATS

		DEF	ENS	VE S	TAT	STIC	S			
Player	<u>Total</u>	<u>Solo</u>	<u>Asst.</u>	<u>TFL</u>	<u>Sacks</u>	<u>Hur.</u>	<u>INT</u>	<u>KD</u>	FF	FR
McLeod	55	39	16	1	1.0	0	3	4	1	0
Jenkins	37	25	12	1	1.0	3	1	7	0	1
Hicks	35	23	12	3	1.0	1	0	4	0	1
Bradham	33	22	11	3	1.0	1	1	3	0	1
Mills	31	28	3	0	0.0	0	0	5	0	0
Graham	23	17	6	6	4.0	16	0	0	2	1
Carroll	22	18	4	0	0.0	0	0	7	0	0
Cox	21	16	5	4	4.0	9	0	0	1	0
R. Brooks	18	11	7	0	0.0	0	0	2	0	1
Barwin	17	11	6	1	2.0	8	0	0	1	0
Kendricks	12	11	1	2	0.0	2	0	0	0	0
Logan	10	8	2	3	2.0	6	0	0	1	0
Allen	10	6	4	1	0.0	3	0	0	0	1
McKelvin	9	7	2	0	0.0	0	0	2	0	0
Curry	8	5	3	1	1.0	7	0	0	0	0
Watkins	8	5	3	0	0.0	2	0	2	0	0
Tulloch	7	5	2	0	0.0	0	0	0	0	0
Vaeao	5	4	1	0	1.0	3	0	0	1	0
Smith	4	3	1	2	0.0	1	0	0	0	0
Means	2	2	0	0	1.0	0	0	0	1	0
Grugier-Hill	1	1	0	0	0.0	0	0	0	0	0
TEAM					1.0					
Totals	368	267	101	28	20.0	62	5	36	8	6

*Tackle totals already factor in sacks and TFLs

SACKS (20))	
Fletcher Cox	4.0	F
Brandon Graham	4.0	1
Bennie Logan	2.0	١
Connor Barwin	2.0	
Nigel Bradham	1.0	
Vinny Curry	1.0	E
Jordan Hicks	1.0	(
Malcolm Jenkins	1.0	F
Rodney McLeod	1.0	E
Steven Means	1.0	F
Destiny Vaeao	1.0	\$
Team Sacks	1.0	

INTERCEPTIONS (5)					
Rodney McLeod	3				
Nigel Bradham	1				
Malcolm Jenkins	1				
FORCED FUMBLES (8)					
Brandon Graham	2				
Connor Barwin	1				
Fletcher Cox	1				
Bennie Logan	1				
Rodney McLeod	1				
Steven Means	1				
Destiny Vaeao	1				

FUMBLE RECOVERIES (6)				
Beau Allen	1			
Nigel Bradham	1			
Ron Brooks	1			
Brandon Graham	1			
Jordan Hicks	1			
Malcolm Jenkins	1			

SPECIAL TEAMS
TACKLES (32)
TACKLES (32)

E

Mychal Kendricks	6
Chris Maragos	6
Trey Burton	3
Josh Huff	3
Rodney McLeod	3
Bryan Braman	2
Najee Goode	2
Kamu Grugier-Hill	2
Jaylen Watkins	2
Nigel Bradham	1
Ron Brooks	1
Malcolm Jenkins	1

ST FUMBLE RECOVERIES (1) Trey Burton

1

INDIVIDUAL SI	NGLE-GAME BESTS		
TACKLES	17 by McLeod at Was. (10/16)		
TACKLES FOR LOSS	2.0 by Bradham at Det. (10/9)		
	2 by Graham at Chi. (9/19) and at Det. (10/9)		
	2 by Hicks at Was. (10/16)		
	2 by Logan at Det. (10/9)		
SACKS	2.0 by Cox vs. Pit. (9/25)		
PASSES DEFENSED	3 by Carroll vs. Pit. (9/25)		
	3 by Jenkins vs. Pit. (9/25)		
INTERCEPTIONS	1 by Bradham at Chi. (9/19)		
	1 by Jenkins at Was. (10/16)		
	1 by McLeod vs. Cle. (9/11), vs. Pit. (9/25) and vs. Min. (10/23)		
FORCED FUMBLES	1 by Barwin vs. Min. (10/23)		
	1 by Cox vs. Pit. (9/25)		
	1 by Graham vs. Cle. (9/11) and vs. Min. (10/23)		
	1 by Logan at Chi. (9/19)		
	1 by McLeod vs. Min. (10/23)		
	1 by Means vs. Min. (10/23)		
	1 by Vaeao at Chi. (9/19)		
FUMBLE RECOVERIES	1 by Allen vs. Min. (10/23)		
	1 by Bradham at Det. (10/9)		
	1 by R. Brooks at Chi. (9/19)		
	1 by Burton vs. Min (10/23)		
	1 by Graham vs. Pit. (9/29)		
	1 by Hicks at Chi. (9/19)		
	1 by Jenkins vs. Min. (10/23)		

SPECIAL TEAMS TACKLES 3 by Maragos at Was. (10/16)

SPECIAL TEAMS SNAPS						
Braman	127	79%	B. Brooks	31	19%	
Maragos	126	79%	Barbre	31	19%	
Goode	109	68%	Tobin	31	19%	
Watkins	97	61%	Wisniewski	31	19%	
Burton	85	53%	Sproles	28	18%	
Grugier-Hill	80	50%	T. Brooks	26	16%	
Smith	73	46%	Graham	24	15%	
Celek	66	41%	Johnson	23	14%	
Sturgis	66	41%	Hicks	22	14%	
Dorenbos	59	37%	Bradham	21	13%	
Jones	59	37%	Curry	19	12%	
Smallwood	52	33%	Logan	14	9%	
Allen	50	31%	Barwin	13	8%	
Huff	49	31%	Means	11	7%	
Jenkins	47	29%	Vaitai	8	5%	
Kendricks	46	29%	Cox	4	3%	
Mills	43	27%	McKelvin	4	3%	
Carroll	40	25%	Vaeao	3	2%	
Barner	36	23%	Matthews	2	1%	
Ertz	36	23%	Agholor	1	1%	
McLeod	34	21%				
R. Brooks	33	21%				

2016 GAME-BY-GAME STATISTICS

9/11 Cle 9/19 at Chi	First IDWDs	3rd Down	/+h Dn		Time	Total Nat Vde	Vdc	ā	Buching	╞			Daccing	, a			┢		Dunting		Danaltv	Eumble		Dad Zono		τDε	ų
	letoT	vnoJ #A free free free free free free free free				Yards	gvA.	ħΑ	sbreY	وνΑ	teN Sacks	Yards	seorð	n ₩A	dwoე	Pct		•N		19N Vo	Serds				, 9J	4sn y	Pass 7 f9A
	7 14							34				2 8			22	.595	0				7 46	2	0	4 2		-	2
		15		3 36	36:05 68			32				-			21	.618	0						0			2	-
	10 11	10						30							23	.742	0								2	2	2
	6 12			0 29				21							25	.758	-							3 2	-	0	2
10/16 at Was	12 5 5 2	4 12 .333	0			48 239	5.0	21			145 5	5 34	179		1	.500	0		44.3 42.2	2.2 13	-	0			-	0	0
10/23 Min		4 11 .364		1 27	27:52 5.	4 239	9.4	26	101	3.9	138 (0 0	138	3 28	16	.571	2	4 50	50.5 43	43.3	7 53		2	3 1	2	0	-
10/30 at Dal																											
11/6 at NYG																											
11/13 Atl										\vdash							┢			┞			\vdash				
~																											
				╡			Τ			┥							╉			+			+		1		
12/11 Was																											
12/18 at Bal																											
Totals	114 40 63 11	25 74 .338	9	5 32	32:16 361	1 1,933	3 5.4	164	699	4.1 1,2	1,264 12	2 60	1,324	185	118	.638	ŝ	27 45	45.3 39	39.0 56	6 457	6	3 2	22 11	10	2	∞
-						322.2			111.5				210.7	7.7													
DEFENSE	First Downs	3rd Down	4th Dn.		Time Tot	Total Net Yds	Yds	Ru	Rushing				Passing	ing			-	Pun	Punting	å	Penalty	Fumble		Red Zone	ne	TDs	s
	JetoT AsuA n9q	vnoJ #A Pct	лиоე	њА	s s o d	Yards	б∨А	ĦА	sbras	ęνΑ	teN Sacks	sbreY	ssorð	ĦА	ძლიე	Pct		٥N	evA tol	j∍N ₀N	sbreY	٥N	120J 120J	at at	Ð٦	ysny	sse9 J9A
9/11 Cle	14 6 7 1	2 10 .200		2 20	20:40 5		3 5.8	21		5.7	168 3	3 22	-) 26	12	.462	-	5 5(50.2 38.4		4 15		0	2 1	-	-	0
9/19 at Chi	16 6 9 1	4 10 .400		1 23	23:55 51	0 284	5.7	18		3.6	220	3 15	235	5 29	21	.724	-		37.8 37	37.8	7 60		2	3	0		0
9/25 Pit	15 2 11 2	4 11 .364	4	2 25	25:04 5	8 251	4.3	10	29	2.9	222 4	4 35	257	7 44	24	.545	-	3 55	55.0 49.7		TT T	2	-	2 0	~	0	0
10/9 at Det	21 6 10 5	3 9 .333	3 2	2 30	30:24 5	56 244	4.4	27		3.0	164 4	4 16	180) 25	19	.760	0	3 53	53.0 44.3		2 18	-	-	4 3	-	0	ŝ
10/16 at Was	26 10 11 5	7 13 .540		0 34	34:13 6	7 493	3 7.4	33	230	7.0	263 (000	263	3 34	18	.529	-	4 52	52.8 40.0				0	5 3	-	-	2
10/23 Min	18 5 11 2	9 19 .474	1	3 32	32:08 7.	4 282	2 3.8	27	93	3.4	189 6	6 35	224	4 41	24	.585	-	4	45.3 45.3		7 56	2	č	4	0	0	, -
10/30 at Dal																											
11/6 at NYG																											
11/13 Atl																	-										
11/20 at Sea																											
11/28 GB																											
12/4 at Cin																	_						_				
12/11 Was																											
12/18 at Bal																											
22																											
1/1 Dal	:	ł	4					į							5												
lotals	110 35 59 16	29 72 .403	m	10 27	27:44 35	5 1,842	2 5.2	136	616	4.5 1,2	1,226 20	0 123	1,349	9 199	118	.593	ы	23 48	48.6 42.0	2.0 36	6 301	12	7	20 9	4	m	9

GAME-BY-GAME TEAM STATS

2016 REGULAR SEASON STATISTICS

				R	ED Z(ONE					
<u>Team</u>	<u>Total</u>	<u>TD</u>	<u>FG</u>	<u>MFG</u>	<u>Dwn.</u>	<u>Fbl.</u>	<u>INT</u>	<u>Clk.</u>	<u>Pnt.</u>	<u>TD%</u>	<u>Score%</u>
EAGLES	22	11	10	0	0	0	0	1	106	50.0	95.5
Opponents	20	9	4	2	2	1	1	1	75	45.0	65.0
				GO,	AL-T	0-G	0				
<u>Team</u>	<u>Total</u>	<u>TD</u>	<u>FG</u>	<u>MFG</u>	<u>Dwn.</u>	<u>Fbl.</u>	INT	<u>Clk.</u>	Pnt.	<u>TD%</u>	<u>Score%</u>
EAGLES	11	9	2	0	0	0	0	0	68	81.8	100.0
Opponents	8	6	1	0	0	0	1	0	45	75.0	87.5

EAGL	ES W	EEKLY	NFL	RAN	(INGS	5
	<u>0</u>	FFENSI	Ξ	<u>D</u>	EFENS	<u>E</u>
Week	<u>Rush</u>	<u>Pass</u>	<u>Total</u>	<u>Rush</u>	Pass	<u>Total</u>
Week 1	8th	12th	7th	23rd	5th	5th
Week 2	10th	24th	21st	10th	5th	4th
Week 3	10th	17th	13th	2nd	8th	4th
Week 4	9th	18th	13th	3rd	6th	3rd
Week 5	10th	20th	12th	3rd	6th	2nd
Week 6	8th	26th	21st	18th	4th	6th
Week 7	17th	29th	28th	14th	5th	5th

MOST FIRST DOWNS EARNED

1.03111.311			
<u>Player</u>	<u>Rush</u>	<u>Rec.</u>	<u>Total</u>
Ryan Mathews	13	4	17
Jordan Matthews	-	16	16
Darren Sproles	7	7	14
Nelson Agholor	-	8	8
Wendell Smallwood	8	-	8
Zach Ertz	-	7	7
D. Green-Beckham	-	7	7
Kenjon Barner	6	-	6
Trey Burton	-	6	6
Josh Huff	1	4	5
Carson Wentz	5	-	5
Brent Celek	-	4	4

LONGEST DRIVES

	UNGEST DRIV	LJ
	EAGLES	OPPONENTS
MOST PLAYS:	13 at Chi. (9/19) 13-47-7:26 Field Goal	14 vs. Min. (10/23) 14-69-7:24 Downs
MOST YARDS:	82 vs. Pit. (9/25) 12-82-6:06 Touchdown	90 at Was. (10/16) 9-90-5:31 Touchdown
MOST TIME:	7:26 at Chi. (9/19) 13-47-7:26 Field Goal	7:24 vs. Min. (10/23) 14-69-7:24 Downs
LONGEST	TOUCHDOW	'N DRIVES
LONGEST	TOUCHDOW	N DRIVES
LONGEST		
	EAGLES 12 vs. Pit. (9/25)	OPPONENTS 13 at Was. (10/16)

REPL	AY CHALLI	ENGES
	<u>Challenges</u>	No. Overturned
EAGLES	2	1
Opponents	0	0

PENALTY BREA	KDOWN	
Type of Penalty (Yards Lost)	<u>Phi.</u>	<u> Opp.</u>
Total Penalties	56 (457)	36 (301)
Offensive	30 (238)	17 (153)
Defensive	22 (184)	15 (119)
Special Teams	4 (35)	4 (29)
First Downs Given Up by Penalty	16	11

2016 THIRD-DOWN & DRIVE EFFICIENCY

					EAGLE	S THIRI	D-AND	-				
<u>Date</u>	<u>Opponent</u>	<u>1</u>	<u>2</u>	<u>3</u>	<u>4</u>	<u>5</u>	<u>6</u>	<u>7</u>	<u>8</u>	<u>9</u>	<u>10+</u>	<u>Total</u>
9/11	Cle	2-2	0-0	0-0	1-4	1-2	0-0	0-0	0-0	1-1	0-6	5-15
9/19	at Chi	0-0	0-0	0-1	0-2	1-1	0-1	1-2	0-0	1-2	0-6	3-15
9/25	Pit	0-0	0-0	0-0	0-2	0-0	0-0	1-1	1-2	0-1	2-4	4-10
10/9	at Det	0-0	2-3	0-0	1-1	0-2	1-1	0-0	1-2	0-0	0-2	5-11
10/16	at Was	0-0	1-1	0-0	1-2	0-0	0-1	0-0	0-0	1-3	1-5	4-12
10/23	Min	0-0	0-1	0-0	2-2	1-2	0-0	0-0	0-0	1-3	0-3	4-11
Totals:		2-2	3-5	0-1	5-13	3-7	1-3	2-3	2-4	4-10	3-26	25-74
		100.0	60.0	0.0	38.5	42.9	33.3	66.7	50.0	40.0	11.5	33.8

				0	PPONE	NTS THI	RD-ANI)				
<u>Date</u>	<u>Opponent</u>	<u>1</u>	<u>2</u>	<u>3</u>	<u>4</u>	<u>5</u>	<u>6</u>	<u>7</u>	<u>8</u>	<u>9</u>	<u>10+</u>	<u>Total</u>
9/11	Cle	0-0	0-0	0-0	0-0	0-1	0-0	0-2	2-2	0-1	0-4	2-10
9/19	at Chi	3-4	0-1	0-0	0-0	1-2	0-1	0-0	0-1	0-0	0-1	4-10
9/25	Pit	0-0	1-1	0-0	1-2	0-1	2-2	0-1	0-0	0-0	0-4	4-11
10/9	at Det	0-0	0-0	0-0	2-2	0-1	0-0	0-1	0-0	0-0	1-5	3-9
10/16	at Was	1-1	0-2	0-0	0-0	2-2	0-0	2-2	1-2	1-1	0-3	7-13
10/23	Min	1-2	3-3	1-2	0-1	0-0	0-1	0-0	0-0	2-3	2-7	9-19
Totals:		5-7	4-7	1-2	3-5	3-7	2-4	2-6	3-5	3-5	3-24	29-72
		71.4	57.1	50.0	60.0	42.9	50.0	33.3	60.0	60.0	12.5	40.3

EAGLES GAME-BY-GAME DRIVES

							<u>Dri</u>	ves Ende	ed By	<u>.</u>			Points	Points	Drive
<u>Date</u>	Opponent	<u>Quarterback</u>	<u>Drives</u>	<u>TD</u>	<u>FG</u>	<u>MFG</u>	Punt	<u>Down</u>	<u>INT</u>	<u>FUM</u>	<u>Safety</u>	<u>Clock</u>	Yielded	Per Drive	Efficiency
9/11	Cle	Wentz	12	3	2	1	6	0	0	0	0	0	27	2.25	41.7
9/19	at Chi	Wentz	12	3	3	0	5	0	0	0	0	1	29	2.42	50.0
9/25	Pit	Wentz	10	4	2	0	4	0	0	0	0	0	34	3.40	60.0
10/9	at Det	Wentz	9	2	3	0	2	0	1	1	0	0	23	2.56	55.6
10/16	at Was	Wentz	9	0	2	0	6	0	0	0	0	1	6	0.67	22.2
10/23	Min	Wentz	12	1	2	0	4	0	2	2	0	1	13	1.08	25.0
Totals:		Wentz	64	13	14	1	27	0	3	3	0	3	132	2.06	42.2
		TEAM	64	13	14	1	27	0	3	3	0	3	132	2.06	42.2

			0	PP	ONI	ENTS	GAM	E-BY-0	AMI	E DR	VES				
							<u>Dri</u>	ves Ende	ed By	<u>.</u>			Points	Points	Drive
Date	Opponent	<u>Quarterback</u>	<u>Drives</u>	<u>TD</u>	<u>FG</u>	<u>MFG</u>	Punt	<u>Down</u>	<u>INT</u>	<u>FUM</u>	<u>Safety</u>	<u>Clock</u>	Yielded	Per Drive	Efficiency
9/11	Cle	Griffin III	13	1	1	0	5	2	1	0	1	2	10	0.77	15.4
9/19	at Chi	Cutler	9	1	0	1	4	0	1	1	0	1	7	0.77	11.1
		Hoyer	2	0	0	0	0	1	0	1	0	0	0	0.00	0.0
9/25	Pit	Roethlisberger	11	0	1	1	3	2	1	1	0	2	3	0.27	9.1
10/9	at Det	Stafford	9	3	1	0	3	0	0	1	0	1	24	2.67	44.4
10/16	at Was	Cousins	11	3	2	0	4	0	1	0	0	1	27	2.45	45.5
10/23	Min	Bradford	12	1	1	0	4	2	1	2	0	1	10	0.83	16.7
Totals:		TEAM	67	9	6	2	23	7	5	6	1	8	81	1.21	22.4

2016 TURNOVER BREAKDOWN

		TAKEAV	VAYS				
<u>Date</u>	<u>Opponent</u>	Turnover	<u>Starting</u> <u>L.O.S.</u>	<u>Point of</u> <u>Turnover</u>	<u>Resulting</u> <u>L.O.S</u>	<u>Quarter</u>	<u>Result (Points)</u>
9/11	Cle	R.McLeod INT (R.Griffin III)	PHI 28	PHI 16	PHI 21	2	Field Goal (3)
9/19	at Chi	J.Hicks FR (D.Vaeao FF of J.Cutler)	PHI 43	PHI 48	PHI 47	3	Punt (0)
		N.Bradham INT (J.Cutler)	CHI 24	CHI 30	CHI 2	3	Touchdown (7)
		R.Brooks FR (B.Logan FF of J.Langford)	CHI 47	CHI 47	CHI 46	4	Touchdown (7)
9/25	Pit	B.Graham FR (F.Cox FF of B.Roethlisberger)	PHI 46	PIT 47	PIT 41	3	Touchdown (7)
		R.McLeod INT (B.Roethlisberger)	50	End Zone	PHI 20 (TB)	4	Punt (0)
10/9	at Det	N.Bradham FR (M.Stafford fumble)	DET 12	DET 7	DET 16	3	Field Goal (3)
10/16	at Was	+M.Jenkins INT (K.Cousins)	PHI 38	PHI 36		2	Touchdown (7)
10/23	Min	*R.McLeod INT (S.Bradford)	PHI 6	End Zone	PHI 20 (TB)	1	Fumble (0)
		*M.Jenkins FR (C.Barwin FF of S.Bradford)	PHI 17	PHI 25	PHI 39	1	Interception (0)
		B.Allen FR (R.McLeod FF of S.Bradford)	PHI 31	PHI 41	PHI 48	2	Field Goal (3)
		ST-T.Burton FR (M.Sherels fumble on PR)	PHI 9	50	MIN 49	4	Field Goal (3)

Totals: 12 takeaways resulting in 40 points

- **L.O.S.** Line of scrimmage
- * Red zone play
- + Touchdown return
- **ST** Special teams play
- (TB) Touchback

GIVEAWAYS							
<u>Date</u>	<u>Opponent</u>	Turnover	<u>Starting</u> L.O.S.	<u>Point of</u> <u>Turnover</u>	<u>Resulting</u> <u>L.O.S</u>	Quarter	<u>Result (Points)</u>
9/11	Cle	None					
9/19	at Chi	None					
9/25 Pit None							
10/9	at Det	R.Mathews FUM (D.Slay FF, T.Walker FR)	PHI 45	PHI 41	PHI 45	4	Field Goal (3)
		C.Wentz INT (D.Slay)	PHI 25	DET 23	DET 34	4	Clock (0)
10/16	0/16 at Was None						
10/23	Min	C.Wentz INT (A.Sendejo)	PHI 9	PHI 18	PHI 2	1	Interception (0)
		C.Wentz FUM (A.Barr FR)	PHI 39	PHI 34	PHI 17	1	Fumble (0)
		C.Wentz INT (X.Rhodes)	PHI 38	MIN 39	MIN 39	1	Punt (0)
		R.Mathews FUM (X.Rhodes FF, H.Smith FR)	MIN 47	MIN 46	MIN 44	4	Touchdown (7)

Totals: 6 giveaways resulting in 10 points

L.O.S. - Line of scrimmage

- * Red zone play
- + Touchdown return
- **ST** Special teams play

(TB) - Touchback

2016 PLAYS OF 20+ YARDS

WEEK 1 - EAGLES vs. BROWNS (9/11)

EAGLES: 3 pass, 0 rush					
Description	<u>Run</u>	Pass			
Carson Wentz to Nelson Agholor		35T			
Carson Wentz to Jordan Matthews		28			
Carson Wentz to Jordan Matthews		22			
BROWNS: 2 pass, 2 rush					
Description	<u>Run</u>	Pass			
Robert Griffin III to Corey Coleman		58			
Robert Griffin III to Terrelle Pryor Sr.		44			
Robert Griffin III run	20				
Isaiah Crowell run	20				

WEEK 2 - EAGLES at BEARS (9/19)

EAGLES: 2 pass, 1 rush						
Description	Run	Pass				
Carson Wentz to Jordan Matthews		32				
Ryan Mathews run	30					
Carson Wentz to Jordan Matthews		22				
BEARS: 3 pass, 0 rush						
Description	<u>Run</u>	Pass				
Jay Cutler to Alshon Jeffery		49				
Jay Cutler to Eddie Royal		31				
Jay Cutler to Alshon Jeffery		22				

WEEK 3 - EAGLES vs. STEELERS (9/25)

EAGLES: 4 pass, 0 rush						
Description	<u>Run</u>	Pass				
Carson Wentz to Darren Sproles		73T				
Carson Wentz to Darren Sproles		40				
Carson Wentz to Brent Celek		24				
Carson Wentz to Brent Celek		22				
STEELERS: 4 pass, 0 rush						
Description	<u>Run</u>	Pass				
Ben Roethlisberger to Sammie Coates		41				
Ben Roethlisberger to Eli Rogers		32				
Ben noethisberger to Et nogers						
Ben Roethlisberger to Antonio Brown		20				

WEEK 5 - EAGLES at LIONS (10/9)						
EAGLES: 4 pass, 0 rush						
Description	<u>Run</u>	Pass				
Carson Wentz to Jordan Matthews		27				
Carson Wentz to Dorial Green-Beckham		26				
Carson Wentz to Zach Ertz		21				
Carson Wentz to Jordan Matthews		20				
LIONS: 2 pass, 0 rush						
Description	<u>Run</u>	Pass				
Matthew Stafford to Golden Tate		33				
Matthew Stafford to Anquan Boldin		20				

WEEK 6 - EAGLES at REDSKINS (10/16)

EAGLES: 3 pass, 1 rush						
Description	<u>Run</u>	Pass				
Carson Wentz to Jordan Matthews		54				
Carson Wentz to Dorial Green-Beckham		23				
Ryan Mathews run	22					
Carson Wentz to Zach Ertz		22				
REDSKINS: 5 pass, 3 rush						
Description	<u>Run</u>	Pass				
Matt Jones run	57					
Robert Kelley run	45					
Kirk Cousins to Vernon Davis		37				
Kirk Cousins to DeSean Jackson		35				
Matt Jones run	22					
Kirk Cousins to Pierre Garcon		22				
Kirk Cousins to Jamison Crowder		21				
Kirk Cousins to Pierre Garcon		20				

WEEK 7 - EAGLES vs. VIKINGS (10/23)

EAGLES: 1 pass, 1 rush					
Description	<u>Run</u>	Pass			
Carson Wentz to Ryan Mathews		27			
Ryan Mathews run	20				
VIKINGS: 3 pass, 1 rush					
Description	<u>Run</u>	Pass			
Matt Asiata run	29				
Sam Bradford to Adam Thielen		27			
Sam Bradford to Adam Thielen		25			
Sam Bradford to Kyle Rudolph		22			

THE LAST TIME

TEAM

Won in Overtime Eagles: 11/8/15 - at Dal., 33-27 Opponent:10/14/12 - vs. Det., 23-26

Won by Scoring in Last Two Minutes of Regulation Eagles: 9/15/14 - at Ind., 30-27 (last score at 0:00) Opponent: 10/9/16- at Det., 23-24 (last score at 1:28)

Tied Game by Scoring in the Last Two Minutes

Eagles: 9/15/13 - loss vs. SD (tied game at 1:51) **Opponent:** 11/8/15 - win at Dal., 33-27 ot (tied game at 0:02)

Won in Prime Time

Eagles: 9/19/16 - at Chi., 29-14 **Opponent:** 12/26/15 - vs. Was., 38-24

Shutout Eagles: 10/12/14 - vs. NYG, 27-0 Opponent: 1/3/10 - at Dal., 24-0

Won by 20-or-more Points

Eagles: 9/25/16 - vs. Pit., 34-3 **Opponent:** 12/20/15 - vs. Ari., 40-17

Won After Trailing by 20-or-More Points

Eagles: 12/19/10 - at NYG, 38-31 (NYG ahead 31-10 in 4th quarter) **Opponent:** 10/2/11 - vs. SF, 24-23 (PHI ahead 23-3 in 3rd quarter)

Held a 28-or-More Point Lead

Eagles: 9/25/16 - win vs. Pit., 34-3 **Opponent:** 11/26/15 - loss at Det., 45-14

Held a 21-or-More Point Lead

Eagles: 9/25/16 - win vs. Pit., 34-3 **Opponent:** 12/26/15 - loss vs. Was., 38-24

Held a 17-or-More Point Lead

Eagles: 10/23/16 - win vs. Min., 21-3 **Opponent:** 12/26/15 - loss vs. Was., 38-24

Scored 20-or-More Points in a Quarter Eagles: 9/25/16 - win vs. Pit., 34-3 (21, 3rd Q) Opponent: 11/22/15 - loss vs. TB, 45-17 (21, 2nd Q)

Scored 20-or-More Points in a Half Eagles: 9/25/16 - win vs. Pit., 34-3 (21, 2nd half) Opponent: 10/16/16 - loss at Was., 20-27 (21, 1st half)

Held Opponent without a Touchdown Eagles: 9/25/16 - win vs. Pit., 34-3 Opponent: 10/20/13 - loss vs. Dal., 17-3

Touchdowns Scored by Offense and Defense Eagles: 1/3/16 - win at NYG, 35-30 (4 offense, 1 defense) Opponent: 12/26/15 - loss vs. Was., 38-24 (4 offense, 1 defense)

Touchdowns by Offense, Defense and Special Teams Eagles: 12/6/15 - win at NE, 35-28 (2 offense, 1 defense, 2 ST) Opponent: 11/16/14 - loss at GB, 53-20 (4 offense, 2 defense, 1 ST)

TEAM - Cont.

No Turnovers

Eagles: 10/16/16 - loss at Was., 20-27 **Opponent:** 12/26/15 - loss vs. Was., 38-24

Touchdown Scored on First Drive

Eagles: 9/11/16 - win vs. Cle., 29-10 **Opponent:** 10/9/16 - loss at Det., 23-24

Successful Two-Point Conversion

Eagles: 10/23/16 - C.Wentz run vs. Min. **Opponent:** 12/26/15 - J.Crowder pass from K.Cousins vs. Was.

Failed Two-Point Conversion Attempt

Eagles: 12/15/13 - Pass failed from N.Foles to R.Cooper at Min. **Opponent:** 12/29/13 - Pass failed from K.Orton to D.Bryant at Dal.

TOTAL OFFENSE

500-or-More Total Net Yards of Offense Eagles: 10/11/15 - vs. NO (519; 186 rushing, 333 passing) **Opponent:** 1/3/16 - at NYG (502; 208 rushing, 294 passing)

400-or-More Total Net Yards of Offense

Eagles: 9/25/16 - vs. Pit. (426; 125 rushing, 201 passing) **Opponent:** 10/16/16 - at Was. (493; 230 rushing, 263 passing)

RUSHING

300-or More Net Yards Rushing by Team Eagles: 9/3/00 - at Dal. (306) **Opponent:** 9/25/60 - vs. Cle. (329)

200-or-More Net Yards Rushing by Team

Eagles: 11/27/14 - at Dal. (256) **Opponent:** 10/16/16 - at Was. (230)

Individual 200-Yard Rushing Game

Eagles: 12/8/13 - LeSean McCoy (29-217-2TDs) vs. Det. **Opponent:** 11/22/15 - Doug Martin (27-235-0TDs) vs. TB

Individual 150-Yard Rushing Game

Eagles: 11/27/14 - LeSean McCoy (25-159-1TD) at Dal. Opponent: 1/3/16 - Rashad Jennings (27-170-1TD) at NYG

Individual 100-Yard Rushing Game

Eagles: 10/19/15 - DeMarco Murray (21-112-1TD) vs. NYG **Opponent:** 10/16/16 - Matt Jones (16-135-1TD) at Was.

Two 100-Yard Rushers in the Same Game

Eagles: 12/22/13 - L.McCoy (18-133-2TDs) & B.Brown (9-115-1TD) vs. Det. **Opponent:** 10/30/05 - M.Anderson (21-126-1TD) and T.Bell (14-107-2TDs) at Den.

Consecutive 100-Yard Rushing Games

Eagles: 11/23/14-11/27/14 - L.McCoy [21-130-1TD] vs. Ten. & (25-159-1TD) at Dal. **Opponent:** 10/25/15-11/8/15 - J.Stewart (24-125-0TDs) at Car.; D.McFadden (27-117-0TDs) at Dal.



THE LAST TIME

RUSHING - Cont.

Combined 200-Yards Rushing by Two Players

Eagles: 12/22/13 - 248 by L.McCoy (18-133-2TDs) & B.Brown (9-115-1TD) vs. Det. **Opponent:** 11/20/15 - 187 by D.Johnson (29-187-3TDs) & K.Williams (6-34-0TDs) vs. Ari.

Individual with 30-or-More Carries

Eagles: 9/9/13 - LeSean McCoy (31-184-1TD) at Was. **Opponent:** 12/14/14 - DeMarco Murray (31-81-2TD) vs. Dal.

Individual with 25-or-More Carries Eagles: 11/27/14 - LeSean McCoy (25-159-1TD) at Dal. Opponent: 1/3/16 - Rashad Jennings (27-170-1TD) at NYG

Rushing Play of 80-or-More Yards

Eagles: 10/1/00 - 85t by Brian Mitchell vs. Atl. **Opponent:** 11/22/15 - 84 by Doug Martin vs. TB

Rushing Play of 60-or-More Yards

Eagles: 10/25/15 - 63t by Ryan Mathews at Car. **Opponent:** 11/22/15 - 84 by Doug Martin vs. TB

Rushing Play of 40-or-More Yards

Eagles: 1/3/16 - 54t by DeMarco Murray at NYG **Opponent:** 10/16/16 - 57 by Matt Jones and 45 by Robert Kelley at Was.

Individual with Three-or-More Rushing Touchdowns

Eagles: 12/18/11 - LeSean McCoy (18-102-3TDs) vs. NYJ **Opponent:** 12/20/15 - David Johnson (29-187-3TDs) vs. Ari.

Individual with Two-or-More Rushing Touchdowns

Eagles: 9/19/16 - Ryan Mathews (9-32-2TDs) at Chi. **Opponent:** 12/20/15 - David Johnson (29-187-3TDs) vs. Ari.

PASSING

400 Net Yards Passing by Team Eagles: 10/26/14 - at Ari. (411) **Opponent:** 12/28/14 - at NYG (429)

300 Net Yards Passing by Team Eagles: 9/25/16 - vs. Pit. (301) **Opponent:** 12/26/15 - vs. Was. (351)

Individual with 50-or-More Pass Attempts Eagles: 12/26/15 - Sam Bradford (56-37-380-0-1TD) vs. Was. Opponent: 12/6/15 - Tom Brady (56-29-312-2-3TDs) at NE

Individual with 40-or-More Pass Attempts Eagles: 12/26/15 - Sam Bradford (56-37-380-0-1TD) vs. Was. Opponent: 10/23/16 - Sam Bradford (41-24-224-1-1TD) vs. Min.

Individual with 30-or-More Pass Completions Eagles: 1/3/16 - Sam Bradford (38-30-320-1-2TDs) at NYG Opponent: 12/26/15 - Kirk Cousins (46-31-365-0-4TDs) vs.Was.

Individual with 25-or-More Pass Completions Eagles: 10/9/16 - Carson Wentz (33-25-238-1-2TDs) at Det. Opponent: 12/26/15 - Kirk Cousins (46-31-365-0-4TDs) vs.Was.

PASSING - Cont.

Individual 300-Yard Passing Game Eagles: 9/25/16 - Carson Wentz (31-23-301-0-2TDs) vs. Pit. Opponent: 1/3/16 - Eli Manning (43-24-302-0-2TDs) at NYG

Consecutive 300-Yard Passing Games

Eagles: 12/20/15 - 1/3/16 - Sam Bradford (41-28-361-2-2TDs) vs. Ari., (56-37-380-0-1TD) vs. Was. & (38-30-320-1-2TDs) at NYG **Opponent:** 12/26/15 - 1/3/16 - Kirk Cousins (46-31-365-0-4TDs) vs. Was. & Eli Manning (43-24-302-0-2TDs) at NYG

Individual with Four-or-More Touchdown Passes

Eagles: 11/3/13 - Nick Foles (28-22-406-0-7TDs) at Oak. **Opponent:** 12/26/15 - Kirk Cousins (46-31-365-0-4TDs) vs. Was.

Individual with Three-or-More Touchdown Passes

Eagles: 10/4/15 - Sam Bradford (28-15-270-0-3TDs) at Was. **Opponent:** 10/9/16 - Matthew Stafford (25-19-180-0-3TDs) at Det.

No Sacks Allowed

Eagles: 10/23/16 - vs. Min. (28 attempts - Carson Wentz) **Opponent:** 10/16/16 - at Was. (34 attempts - Kirk Cousins)

RECEIVING

Individual with 10-or-more Receptions Eagles: 12/26/15 - Zach Ertz (13-122) vs. Was. Opponent: 9/25/16 - Antonio Brown (12-140) vs. Pit.

Individual with 150-Yard Receiving Game

Eagles: 1/3/16 - Zach Ertz (9-152) at NYG **Opponent:** 12/28/14 - Odell Beckham Jr (12-185-1TD) & Rueben Randle (6-158-0TDs) at NYG

Individual with 100-Yard Receiving Game

Eagles: 9/25/16 - Darren Sproles (6-128-1TD) vs. Pit. **Opponent:** 9/25/16 - Antonio Brown (12-140) vs. Pit.

Two 100-Yard Receivers in the Same Game

Eagles: 12/26/15 - Zach Ertz (13-122) & Jordan Matthews (6-104-1TD) vs. Was. **Opponent:** 11/8/15 - Cole Beasley (9-112-2TDs) & Dez Bryant (5-104-1TD) at Dal.

Consecutive 100-Yard Receiving Games

Eagles: 12/26/15-1/3/16 - Zach Ertz (13-122) vs. Was. & (9-152) at NYG **Opponent:** 12/6/15-12/13/15 - James White (10-115-1TD) at NE & Robert Woods (5-106) vs. Buf.

Individual with Three-or-More TD Receptions

Eagles: 11/3/13 - Riley Cooper (5-139-3TDs) at Oak. **Opponent:** 11/26/15 - Calvin Johnson (8-93-3TDs) at Det.

Individual with Two-or-More TD Receptions

Eagles: 1/3/16 - Jordan Matthews (7-54-2TDs) at NYG **Opponent:** 10/9/16 - Theo Riddick (6-33-2TDs) at Det.

Pass Play of 80-or-More Yards

Eagles: 12/12/10 - 91t, Michael Vick to DeSean Jackson at Dal. **Opponent:** 10/26/14 - 80t, Carson Palmer to Larry Fitzgerald at Ari.

THE LAST TIME

RECEIVING - Cont.

Pass Play of 60-or-More Yards

Eagles: 9/25/16 - 73t, Carson Wentz to Darren Sproles vs. Pit. **Opponent:** 12/28/14 - 63t, Eli Manning to Odell Beckham Jr. at NYG

Pass Play of 40-or-More Yards

Eagles: 10/16/16 - 54, Carson Wentz to Jordan Matthews at Was. **Opponent:** 9/25/16 - 41, Ben Roethlisberger to Sammie Coates vs. Pit.

NOTABLE OFFENSIVE COMBINATIONS

Led Team in Rushing & Receiving Yds. in Same Game Eagles: 12/30/12 - LeSean McCoy (10-45-0TD rushing, 5-61-0TD receiving) at NYG

Opponent: 12/8/13 - Joique Bell (23-69-1TDs rushing, 4-58-0TDs receiving) vs. Det.

100-Yard Rusher & Receiver in the Same Game

Eagles: 11/27/14 - LeSean McCoy (25-159-1TD rus.) & Jeremy Maclin (8-108-0TD rec.) at Dal. **Opponent:** 11/8/15 - Darren McFadden (27-117-0TDs rus.) & Cole Beasley (9-112-2TDs rec.), Dez Bryant (5-104-1TD rec.) at Dal.

100-Yard Rusher, 100-Yard Receiver & 300-Yard Passer in the Same Game

Eagles: 9/23/07 - Brian Westbrook (14-110-2TDs rush. & 5-111-1TD rec.), Kevin Curtis (11-221-3TDs rec.) & Donovan McNabb (26-21-381-0-4TDs) vs. Det. **Opponent:** 12/11/05 - Tiki Barber (32-124-0TDs), Jeremy Shockey (10-107-0TDs) & Eli Manning (44-28-312-3-1TD) vs. NYG

Individual with at Least One Rushing and Receiving Touchdown in the Same Game

Eagles: 9/14/15 - DeMarco Murray (8-9-1TD rushing, 4-11-1TD receiving) at Atl. **Opponent:** 10/25/15 - Mike Tolbert (3-16-1TD rushing, 1-2-1TD receiving) at Car.

Individual with at Least One Rushing Touchdown and One Touchdown Pass in the Same Game

Eagles: 11/27/14 - Mark Sanchez (29-20-217-0-1TD passing, 7-28-1TD rushing) at Dal. **Opponent:** 12/6/15 - Tom Brady (56-29-312-2-3TDs passing, 6-17-1TD rushing) at NE

DEFENSE

Held Opponent Under 200 Yards Total Offense Eagles: 9/26/10 - at Jax. (191; 139 rushing, 52 passing) Opponent: 12/7/14 - vs. Sea. (139; 57 rushing, 82 passing)

Held Opponent Under 300 Yards Total Offense Eagles: 10/23/16 - vs. Min. (282; 93 rushing, 189 passing) Opponent: 10/23/16 - vs. Min. (239; 101 rushing, 138 passing)

Held Opponent Under 50 Yards Rushing

Eagles: 9/25/16 - vs. Pit. (29) Opponent: 12/26/15 - vs. Was. (45)

Held Opponent Under 75 Yards Rushing

Eagles: 9/25/16 - vs. Pit. (29) **Opponent:** 12/26/15 - vs. Was. (45)

DEFENSE - Cont.

Held Opponent Under 100 Yards Rushing Eagles: 10/23/16 - vs. Min. (93) **Opponent:** 10/16/16 - at Was. (94)

Held Opponent Under 100 Net Yards Passing

Eagles: 12/13/12 - vs. Cin. (92) **Opponent:** 12/7/14 - vs. Sea. (82)

Held Opponent Under 150 Net Yards Passing

Eagles: 12/13/12 - vs. Cin. (92) Opponent: 10/23/16 - vs. Min. (138)

Interception Return for a Touchdown

Eagles: 10/16/16 - M.Jenkins, 64 yards (QB K.Cousins) at Was. **Opponent:** 12/20/15 - D.Bucannon, 39 yards (QB S.Bradford) vs. Ari.

Individual with Three-or-More Interceptions

Eagles: 10/16/11 - K.Coleman (3 - R.Grossman) at Was. **Opponent:** 12/2/07 - L.Tatupu (3 - A.J. Feeley) vs. Sea.

Individual with Two-or-More Interceptions

Eagles: 9/9/12 - K.Coleman (2) & D.Rodgers-Čromartie (2) at Cle. (QB B.Weeden) **Opponent:** 11/22/15 - L.David (2) vs. TB (QB M.Sanchez)

Fumble Recovered for Touchdown

Eagles: 1/3/16 - W.Thurmond recovered E.Manning fumble forced by C.Barwin and returned it 83 yards for a touchdown at NYG **Opponent:** 12/26/15 - D.Hall recovered S.Bradford fumble and returned it 17 yards for a touchdown vs. Was.

Safety Scored

Eagles: 9/11/16 - R.Griffin III aborted snap. Cameron Erving credited with fumble on high snap, ball out of bounds in end zone **Opponent:** 11/23/08 - S.Rocca punt blocked by J.McClain out of bounds in end zone at Bal.

1/11/09 - Intentional grounding penalty enforced on D.McNabb in end zone (NFC-D) at NYG

Seven-or-More Sacks by Team

Eagles: 11/10/14 - vs. Car. (9) Opponent: 11/5/12 - at NO (7)

Six-or-More Sacks by Team

Eagles: 10/23/16 - vs. Min. (6) **Opponent:** 11/26/15 - at Det. (6)

Five-or-More Sacks by Team

Eagles: 10/11/15 - vs. NO (5) Opponent: 10/16/16 - at Was. (5)

Individual with Three-or More Sacks

Eagles: 10/11/15 - F.Cox (3.0 sacks of D.Brees) vs. NO **Opponent:** 12/26/15 - P.Smith (3.0 sacks of S.Bradford) vs. Was.

Individual with Two-or More Sacks

Eagles: 9/25/16 - F.Cox (2.0 sacks of B.Roethlisberger) vs. Pit. **Opponent:** 10/16/16 - R.Kerrigan (2.5 sacks of C.Wentz) at Was.



THE LAST TIME ...

SPECIAL TEAMS

Kickoff Return for a Touchdown Eagles: 10/23/16 - Josh Huff, 98 yards vs. Min. Opponent: 12/8/13 - Jeremy Ross, 98 yards vs. Det.

Kickoff Return for a Touchdown to Start a Game Eagles: 11/23/14 - Josh Huff, 107 yards vs. Ten. Opponent: 10/12/03 - Randal Williams, 37 yards at Dal.

Punt Return for a Touchdown

Eagles: 12/6/15 - Darren Sproles, 83 yards at NE **Opponent:** 9/19/16 - Eddie Royal, 65 yards at Chi.

Blocked Punt Recovered for Touchdown

Eagles: 12/6/15 - N.Goode returned R.Allen's blocked punt (blocked by C.Maragos) 24 yards at NE **Opponent:** 9/20/15 - K.Wilber returned D.Jones' blocked punt (blocked by D.McCray) 26 yards vs. Dal.

Blocked Punt

Eagles: 12/6/15 - C.Maragos blocked R.Allen's punt at NE **Opponent:** 11/15/15 - Z.Vigil blocked D.Jones' punt vs. Mia.

Blocked PAT

Eagles: 11/16/14 - B.Bair, PAT attempt by M.Crosby at GB **Opponent:** 12/13/09 - F.Robbins, PAT attempt by D.Akers vs. NYG

Missed (not blocked) PAT

Eagles: 9/19/16 - Caleb Sturgis at Chi. **Opponent:** 12/26/15 - Dustin Hopkins vs. Was.

Blocked Field Goal

Eagles: 9/25/16 - B.Logan, 36-yard attempt by C.Boswell vs. Pit. **Opponent:** 11/21/10 - T.Thomas, 42-yard attempt by D.Akers vs. NYG

SPECIAL TEAMS - Cont.

Blocked Field Goal returned for a TD

Eagles: 10/23/05 - Matt Ware, 65-yd. return after Quintin Mikell blocked a 40-yd. att. by Nate Kaeding vs. SD **Opponent:** 12/7/08 - Kevin Dockery, 71-yd. return after Justin Tuck blocked a 32-yd. att. by D.Akers at NYG

Individual with Five-or More Field Goals

Eagles: 11/23/14 - Cody Parkey (5-6) vs. Ten. **Opponent:** 10/27/13 - Josh Brown (5-5) vs. NYG

Individual with Four-or More Field Goals

Eagles: 10/11/15 - Caleb Sturgis (4-4) vs. NO **Opponent:** 9/14/15 - Matt Bryant (4-4) at Atl.

Successful Onsides Kick

Eagles: 12/30/12 - A.Henery kick recovered by B.Hughes at NYG (1st Q) **Opponent:** 12/6/15 - S.Gostkowski kick recovered by R.Melvin at NE (4th Q)

Failed Onsides Kick Attempt

Eagles: 12/26/15 - C.Sturgis kick recovered by P.Garcon vs. Was. (4th Q) **Opponent:** 10/23/16 - B.Walsh kick out of bounds vs. Min. (4th Q)

Touchdown off of Fake Field Goal

Eagles: 12/24/1989 - C.Carter 22-yard pass from R.Ruzek vs. Pho. **Opponent:** 12/20/1998 - Holder E.Bjornson 7-yard run at Dal.

Touchdown off of Fake Punt

Eagles: 9/29/02 - B.Dawkins 57 yard pass from B.Mitchell vs. Hou. **Opponent:** N/A



ALL-TIME REGULAR SEASON SERVICE

MOST SEASONS PLAYED

	Name	<u>Seasons</u>
1.	Chuck Bednarik (1949-1962)	14
2.	Brian Dawkins (1996-2008)	13
	Harold Carmichael (1971-1983)	13
	Frank (Bucko) Kilroy (1943-1955)	13
	Vic Sears (1941-1953)	13
6.	David Akers (1999-2010)	12
	Jerry Sisemore (1973-1984)	12
	Bobby Walston (1951-1962)	12

MOST CONSECUTIVE GAMES PLAYED

	<u>Name</u>	<u>Games</u>
1.	Harold Carmichael (1972-1983)	162
2.	Randy Logan (1973-1983)	159
3.	Jon Dorenbos (2006-2016)	155
4.	Bobby Walston (1951-1962)	148
5.	Jon Runyan (2000-2008)	144
6.	Ken Clarke (1977-1987)	139
7.	Herman Edwards (1977-1985)	135
8.	Frank LeMaster (1974-1982)	129
9.	Sheldon Brown (2002-2009)	128
10.	Jerry Sisemore (1974-1982)	127

MOST REGULAR SEASON GAMES PLAYED

	JJI NEOULAN 3	LAJUI	VANLU		
	<u>Name</u>	Pos	<u>Years</u>	<u>Seasons</u>	<u>GP</u>
1.	David Akers	K	1999-2010	12	188
2.	Brian Dawkins	FS	1996-2008	13	183
3.	Harold Carmichael	WR	1971-1983	13	180
4.	Chuck Bednarik	C/LB	1949-1962	14	169
5.	Tra Thomas	Т	1998-2008	11	166
6.	Randy Logan	S	1973-1983	11	159
7.	Guy Morriss	С	1973-1983	11	158
8.	Jerry Sisemore	Т	1973-1984	12	156
9.	Jon Dorenbos	LS	2006-2016	11	155
	Trent Cole	DE/LB	2005-2014	10	155
11.	Brent Celek	TE	2007-2016	10	149
12.	Donovan McNabb	QB	1999-2009	11	148
	Ken Clarke	DT	1978-1987	10	148
	Bobby Walston	K/WR	1951-1962	12	148
15.	Jon Runyan	Т	2000-2008	9	144
16.	Ron Jaworski	QB	1977-1986	10	142
17.	William Thomas	LB	1991-1999	9	140
18.	Andre Waters	SS	1984-1993	10	137
	Wes Hopkins	FS	1983-1993	10	137
20.	Herman Edwards	DB	1977-1985	9	135

MOST GAMES PLAYED BY POSITION

HOST CARES I EATED DIT OSTHON							
Qu	<u>arterbacks</u>	Pos	<u>Years</u>	<u>Seasons</u>	GP		
1.	Donovan McNabb	QB	1999-2009	11	148		
2.	Ron Jaworski	QB	1977-1986	10	142		
3.	Randall Cunningham	QB	1985-1995	11	122		
4.	Norm Snead	QB	1964-1970	7	85		
5.	Sonny Jurgensen	QB	1957-1963	7	83		
<u>Of</u>	fensive Linemen	Pos	<u>Years</u>	<u>Seasons</u>	<u>GP</u>		
<u>Of</u> 1.	f ensive Linemen Chuck Bednarik	<u>Pos</u> C/LB	<u>Years</u> 1949-1962	<u>Seasons</u> 14	<u>GР</u> 169		
1.							
1.	Chuck Bednarik	C/LB	1949-1962	14	169		
1. 2.	Chuck Bednarik Tra Thomas	C/LB T	1949-1962 1998-2008	14 11	169 166		
1. 2. 3.	Chuck Bednarik Tra Thomas Guy Morriss Jerry Sisemore	C/LB T C	1949-1962 1998-2008 1973-1983	14 11 11	169 166 158		

<u>WRs/TEs</u> 1. Harold Carmichael	<u>Pos</u> WR	<u>Years</u> 1971-1983	<u>Seasons</u> 13	<u>GP</u> 180
2. Brent Celek	TE	2007-2016	10	149
3. Bobby Walston	K/WR	1951-1962	12	148
4. Pete Retzlaff	E	1956-1966	11	132
5. Charles Smith	WR	1974-1981	8	118
<u>Running Backs</u>	Pos	<u>Years</u>	<u>Seasons</u>	<u>GP</u>
1. Tom Woodeshick	В	1963-1971	9	111
2. Brian Westbrook	RB	2002-2009	8	107
3. Keith Byars	RB	1986-1992	7	105
4. Wilbert Montgomery		1977-1984	8	100
5. Duce Staley	RB	1997-2003	7	98
Defensive Linemen	Pos	Years	Seasons	GP
1. Trent Cole	DE/LB	2005-2014	10	155
2. Ken Clarke	DT	1978-1987	10	148
3. Vic Sears	DT	1941-1953	12	131
4. Hollis Thomas	DT	1996-2005	10	126
5. Clyde Simmons	DE	1986-1993	8	124
Linebackers	Pos	<u>Years</u>	<u>Seasons</u>	<u>GP</u>
1. Chuck Bednarik	C/LB	1949-1962	14	169
2. William Thomas	LB	1991-1999	9	140
3. John Bunting	LB	1972-1982	11	132
4. Frank LeMaster	LB	1974-1982	9	129
5. Seth Joyner	LB	1986-1993	8	120
<u>Secondary</u>	Pos	Years	<u>Seasons</u>	<u>GP</u>
1. Brian Dawkins	FS	1996-2008	13	183
2. Randy Logan	S	1973-1983	11	159
3. Andre Waters	SS	1984-1993	10	137
Wes Hopkins	FS	1983-1993	10	137
5. Herman Edwards	DB	1977-1985	9	135
6. Nate Ramsey	DB	1963-1972	10	134
7. Sheldon Brown	CB	2002-2009	8	128
8. Quintin Mikell	S	2003-2010	8	123
9. Bobby Taylor	CB	1995-2003	9	119
10. Troy Vincent	CB	1996-2003	8	118
Brenard Wilson	S	1979-1986	8	118
Kickers	Pos	Years	Seasons	GP
1. David Akers	K	1999-2010	12	188
2. Bobby Walston	K/WR	1951-1962	12	148
3. Sam Baker	K	1964-1969	6	82
4. Tony Franklin	K	1979-1983	5	73
5. Paul McFadden	Κ	1984-1987	4	60
Buntors	Dec	Voore	Saacano	CD
Punters 1. Max Runager	Pos P	<u>Years</u> 1979-83, 1989	<u>Seasons</u> 6	<u>GP</u> 72
2. Sean Landeta		1999-02, 2005	5	65
3. Sav Rocca	P	2007-2010	4	64
Jeff Feagles	P	1990-1993	4	64
Tom Hutton	P	1995-1998	4	64
	-		-	

ALL-TIME REGULAR SEASON SCORING

ALL-TIME LEADING SCORERS

	<u>Player</u>	Years	<u>Games</u>	TDs	<u>XPM</u>	<u>XPA</u>	FGM	FGA	<u>2pt</u>	<u>Pts</u>
1.	David Akers	1999-2010 (12)	188	0	441	447	294	357	0	1323
2.	Bobby Walston (WR/K)	1951-1962 (12)	148	46	365	383	80	157	0	881
3.	Sam Baker	1964-1969 (6)	82	0	205	213	90	153	0	475
4.	Harold Carmichael (WR)	1971-1983 (13)	180	79	0	0	0	0	0	474
5.	Steve Van Buren (B)	1944-1951 (8)	83	77	2	2	0	0	0	464
6.	Tony Franklin	1979-1983 (5)	73	0	172	182	80	128	0	412
7.	Brian Westbrook (RB)	2002-2009 (8)	107	68	0	0	0	0	1	410
8.	Tommy McDonald (FL)	1957-1963 (7)	88	67	0	0	0	0	0	402
9.	Paul McFadden	1984-1987 (4)	60	0	117	119	91	124	0	390
10.	Roger Ruzek	1989-1993 (5)	58	0	139	151	81	108	0	382
11.	Pete Pihos (E)	1947-1955 (9)	107	63	0	0	0	0	0	378
12.	Timmy Brown (B)	1960-1967 (8)	96	62	0	0	0	0	0	372
13.	Mike Quick (WR)	1982-1990 (9)	101	61	0	0	0	0	0	366
14.	Wilbert Montgomery (RB)	1977-1984 (8)	100	58	0	0	0	0	0	348
15.	Alex Henery	2011-2013 (3)	48	0	116	117	74	86	0	338
16.	LeSean McCoy (RB)	2009-2014 (6)	90	54	0	0	0	0	1	326
17.	Tom Dempsey	1971-1974 (4)	47	0	84	90	66	108	0	282
	Pete Retzlaff (E)	1956-1966 (11)	132	47	0	0	0	0	0	282
19.	Cliff Patton	1946-1950 (5)	52	0	160	166	28	61	0	244
20.	DeSean Jackson (WR)	2008-2013 (6)	87	39	0	0	0	0	0	234

MOST POINTS, SEASON

	<u>Player</u>	Year	TDs	<u>XPM</u>	<u>XPA</u>	FGM	FGA	<u>2pt</u>	<u>Pts</u>
1.	Cody Parkey	2014	0	54	54	32	36	0	150
2.	David Akers	2008	0	45	45	33	(40)	0	144
3.	David Akers	2010	0	47	47	32	38	0	143
4.	David Akers	2009	0	43	45	32	37)	0	139
5.	David Akers	2002	0	43	43	30	34	0	133
6.	David Akers	2004	0	41	42	27	32	0	122
7.	David Akers	2000	0	34	36	29	33	0	121
8.	LeSean McCoy (RB)	2011	20) 0	0	0	0	0	120
9.	Alex Henery	2011	0	46	46	24	27	0	118
10.	Paul McFadden	1984	0	26	27	30	37	0	116
	_								
	Led NFL Led Conferen	ice							

(Led NFL)

LONGEST FIELD GOALS

PLAYER	GAME	LG
1. Tony Franklin	11/12/79 at Cowboys	59
2. David Akers	9/14/03 vs. Patriots	57
3. Cody Parkey	10/26/14 at Cardinals	54
Tom Dempsey	12/12/71 vs. StL Cardinals	54
5. Caleb Sturgis	9/19/16 at Bears	53
Caleb Sturgis	11/8/15 at Cowboys	53
David Akers	9/30/07 at Giants	53
David Akers	10/24/99 at Dolphins	53
Roger Ruzek	12/9/90 at Dolphins	53
10. (9 times) last by	C.Sturgis, 10/25/15 at Panthers	52

L	ALL-TIME SCORING
	TDs by rushing 1,003
	TDs by reception1,560
	TDs by INT return 97
	TDs by kickoff return 29
	TDs by punt return 32
	TDs by fumble return 75
	TDs by blocked punt 11
	FGs made 1,257

MOST TOUCHDOWNS, Career

	PLATER	105
1.	Harold Carmichael (WR)	79
2.	Steve Van Buren (B)	77
3.	Brian Westbrook (RB)	68
4.	Tommy McDonald (FL)	67
5.	Pete Pihos (E)	63
6.	Timmy Brown (B)	62
7.	Mike Quick (WR)	61
8.	Wilbert Montgomery (RB).	58
9.	LeSean McCoy (RB)	54
10.	Pete Retzlaff (E)	47
M0	ST FGs MADE, Career	
	PLAYER	FGM

	<u>PLAYER</u>	FGM
1.	David Akers	. 294
2.	Paul McFadden	91
3.	Sam Baker	90
4.	Roger Ruzek	81
5.	Tony Franklin	
	Bobby Walston (WR/K)	
7.	Alex Henery	74
8.	Tom Dempsey	66
9.	Gary Anderson	47
10.	Chris Boniol	

MOST FGAs, Career

	PLAYER	FGA
1.	David Akers	. 357
2.	Bobby Walston (WR/K)	
3.	Sam Baker	. 153
4.	Tony Franklin	. 128
5.	Paul McFadden	. 124
6.	Roger Ruzek	. 108
	Tom Dempsey	
8.	Alex Henery	86
9.	Cliff Patton	
10.	Gary Anderson	59

MOST PATs MADE, Career

1.David Akers42.Bobby Walston (WR/K)33.Sam Baker24.Tony Franklin15.Cliff Patton16.Roger Ruzek17.Paul McFadden18.Alex Henery19.Roy Zimmerman110.Tom Dempsey1		<u>PLAYER</u>	<u>XPM</u>
3. Sam Baker 2 4. Tony Franklin	1.	David Akers	441
 4. Tony Franklin	2.	Bobby Walston (WR/K)	365
 Cliff Patton	3.	Sam Baker	205
 Roger Ruzek		Tony Franklin	172
7. Paul McFadden	5.	Cliff Patton	160
 Alex Henery	6.	Roger Ruzek	139
9. Roy Zimmerman	7.	Paul McFadden	117
	8.	Alex Henery	116
10. Tom Dempsey	9.	Roy Zimmerman	89
1 5	10.		

MOST PATs ATT., Career

	PLAYER	<u>XPA</u>
1.	David Akers	447
2.	Bobby Walston (WR/K)	383
3.	Sam Baker	213
4.	Tony Franklin	182
5.	Cliff Patton	
6.	Roger Ruzek	151
7.	Paul McFadden	
8.	Alex Henery	117
9	Roy Zimmerman	
10.	Tom Dempsey	90

ALL-TIME REGULAR SEASON SCORING



MOST POINTS, Game PLAYER

- 1. Bobby Walston (WR/K)
- 2. Brian Westbrook (RB) Irving Fryar (WR) Wilbert Montgomery (RB) Wilbert Montgomery (RB) Ben Hawkins (FL) Tommy McDonald (FL) Clarence Peaks (B)

GAME	<u>PTS</u>
10/17/1954 at Redskins	25
11/27/2008 vs. Cardinals	24
10/20/1996 vs. Dolphins	24
10/7/1979 vs. Redskins	24
9/10/1978 at Redskins	24
9/28/1969 vs. Steelers	24
10/4/1959 vs. Giants	24
11/16/1958 vs. Chi. Cardinals	24

MOST TOUCHDOWNS, Game

	PLAYER	GAME	<u>TDS</u>
1.	Brian Westbrook (RB)	11/27/2008 vs. Cardinals	4
	Irving Fryar (WR)	10/20/1996 vs. Dolphins	4
	Wilbert Montgomery (RB)	10/7/1979 vs. Redskins	4
	Wilbert Montgomery (RB)	9/10/1978 at Redskins	4
	Ben Hawkins (FL)	9/28/1969 vs. Steelers	4
	Tommy McDonald (FL)	10/4/1959 vs. Giants	4
	Clarence Peaks (B)	11/16/1958 vs. Chi. Cardinals	4

MOST FIELD GOALS MADE, Game

	<u>PLAYER</u>	GAME	FGM
1.	Tom Dempsey	11/12/1972 at Houston Oilers	6
2.	Cody Parkey	11/23/2014 vs. Titans	5
	Alex Henery	10/6/2013 at Giants	5
	David Akers	11/18/2001 at Cowboys	5
	Gary Anderson	12/22/1996 vs. Ari. Cardinals	5
	Gary Anderson	10/1/1995 at Saints	5

MOST FIELD GOALS ATTEMPTED, Game

	<u>PLAYER</u>	GAME	FGA
1.	Tom Dempsey	11/12/1972 at Houston Oilers	7
	Sam Baker	12/5/1965 vs. Cowboys	7
3.	Cody Parkey	11/23/2014 vs. Titans	6
	David Akers	10/3/2004 at Bears	6
	Tom Dempsey	10/7/1973 at Bills	6

MOST CONSECUTIVE FIELD GOALS MADE

	PLAYER (YEARS) FGs
1.	Alex Henery (2012)
2.	Cody Parkey (2014) 17
	Alex Henery (2011-12) (16 in 2011, 1 in 2012)
	David Akers (2009)
	David Akers (2001)
6.	David Akers (2008)
	David Akers (2004)
8.	Caleb Sturgis (2016) 14
9.	David Akers (2003)
	David Akers (1999-2000) (1 in 1999, 12 in 2000) 13

MOST TOUCHDOWNS, Season

PLAYER (YEAR) TDS 1. LeSean McCoy (2011) 20 2. Steve Van Buren (1945) 18 3. Brian Westbrook (2008) 14 Terrell Owens (2004) 14 Steve Van Buren (1947) 14

MOST FGs MADE, Season PLAYER (YEAR)

1.	David Akers (2008) 33
2.	Cody Parkey (2014) 32
	David Akers (2010) 32
	David Akers (2009) 32
5.	David Akers (2002) 30
	Paul McFadden (1984) 30

FGM

XPA

XPM

MOST FGA, Season

	<u>PLAYER (YEAR)</u>	<u>FGA</u>
1.	David Akers (2008)	40
	Tom Dempsey (1973)	40
3.	David Akers (2010)	
4.	David Akers (2009)	37
	Paul McFadden (1984)	37

MOST PATs ATTEMPTED, Season PLAYER (YEAR)

1.	Cody Parkey (2014)	54
2.	Cliff Patton (1948)	50

MOST PATs MADE. Season PLAYER (YEAR)

1.	Cody Parkey (2014) 54
2.	Cliff Patton (1948) 50
3.	David Akers (2006) 48
	Tony Franklin (1980)
5.	David Akers (2010) 47

MOST CONSECUTIVE GAMES WITH A TD

	PLAYER (YEAR)	GAMES
1.	LeSean McCoy (2011)	9
2.	Steve Van Buren (1947)	8

3. (5 times) last by Ricky Watters (1995).....6

MOST CONSECUTIVE PATs MADE

	PLAYER (YEARS)	<u>XPM</u>
1.	David Akers (2004-2009)	. 173
2.	David Akers (2001-04)	. 153
~		~ (

ALL-TIME REGULAR SEASON PASSING

ALL-TIME LEADING PASSERS

											QB	INT
	<u>Player</u>	Years	<u>Gm</u>	<u>Att</u>	<u>Cmp</u>	Pct	Yds	<u>TD</u>	<u>INT</u>	Lg	<u>Rat</u>	Pct
1.	Donovan McNabb	1999-2009 (11)	148	4,746	2,801	59.0	32,873	216	100	91t	86.5	2.1
2.	Ron Jaworski	1977-86 (10)	142	3,918	2,088	53.3	26,963	175	151	99t	74.0	3.9
3.	Randall Cunningham	1985-95 (11)	122	3,362	1,874	55.7	22,877	150	105	95t	78.7	3.1
4.	Norm Snead	1964-70 (7)	85	2,236	1,154	51.6	15,672	111	124	87t	67.7	5.5
5.	Tommy Thompson	1941-50 (8)	88	1,396	723	51.8	10,240	90	100	75t	67.4	7.2
6.	Michael Vick	2009-13 (5)	54	1,300	773	59.5	9,984	57	33	91t	87.7	2.5
7.	Sonny Jurgensen	1957-63 (7)	83	1,107	602	54.4	9,639	76	73	84	79.1	6.6
8.	Bobby Thomason	1952-57 (6)	68	1,113	556	50.0	8,124	57	80	67t	61.2	7.2
9.	Norm Van Brocklin	1958-60 (3)	36	998	542	54.3	7,497	55	51	91t	75.7	5.1
10	. Roman Gabriel	1973-77 (5)	53	1,185	661	55.8	7,221	47	37	80t	74.2	3.1
11	. Nick Foles	2012-14 (3)	28	893	550	61.6	6,753	46	17	68t	94.2	1.9
12	. Adrian Burk	1951-56 (6)	70	960	457	47.6	6,203	55	77	84t	54.4	8.0
13	. Rodney Peete	1995-98 (4)	30	756	434	57.4	4,945	17	27	62	69.8	3.6
14	. Ty Detmer	1996-97 (2)	21	645	372	57.7	4,478	22	19	57	78.2	2.9
15	. King Hill	1961-68 (8)	71	635	325	51.2	4,308	29	51	92t	54.8	8.0
16	. Sam Bradford	2015 (1)	14	532	346	65.0	3,725	19	14	78t	86.4	2.6
17	. Roy Zimmerman	1943-46 (4)	41	435	190	43.7	3,219	30	43	75t	52.7	9.9
18	. Mark Sanchez	2014-15 (2)	13	400	257	64.3	3,034	18	15	72	86.6	3.8
19	. Pete Liske	1971-72 (2)	28	407	214	52.6	2,930	14	22	69t	64.8	5.4
20	. Mike Boryla	1974-76 (3)	22	514	270	52.5	2,823	20	29	48t	58.2	5.6

MOST TD PASSES, Career

	PLAYER	<u>TDs</u>
1.	Donovan McNabb	. 216
2.	Ron Jaworski	. 175
3.	Randall Cunningham	. 150
4.	Norm Snead	. 111
5.	Tommy Thompson	90
6.	Sonny Jurgensen	76
7.	Michael Vick	57
	Bobby Thomason	57
9.	Norm Van Brocklin	55
	Adrian Burk	55

MOST ATTEMPTS, Career

	PLAYER ATTS
1.	Donovan McNabb4,746
2.	Ron Jaworski
3.	Randall Cunningham3,362
4.	Norm Snead2,236
5.	Tommy Thompson 1,396
6.	Michael Vick1,300
7.	Roman Gabriel 1,185
8.	Bobby Thomason1,113
9.	Sonny Jurgensen1,107
10.	Norm Van Brocklin 998

MOST COMPLETIONS, CareerPLAYERCOMPs1.Donovan McNabb2,8012.Ron Jaworski2,0883.Randall Cunningham1,8744.Norm Snead1,1545.Michael Vick7736.Tommy Thompson7237.Roman Gabriel6618.Sonny Jurgensen6029.Bobby Thomason55610.Nick Foles550

BEST COMP. PCT., Career

	PLAYER	<u>COMP%</u>
1.	Sam Bradford	65.0
2.	Nick Foles	61.6
3.	Michael Vick	59.5
4.	Donovan McNabb	59.0
5.	Ty Detmer	57.7
6.	Rodney Peete	57.4
7.	Roman Gabriel	55.8
8.	Randall Cunningham	55.7
9.	Sonny Jurgensen	54.4
10.	Norm Van Brocklin	54.3
	(min. 500 attempts	;]

BEST QB RATING, Career

<u>PLAYER</u>	QB RATING
··· · — ·	

INT

1.	Nick Foles94.2
2.	Michael Vick
3.	Donovan McNabb
4.	Sam Bradford
5.	Sonny Jurgensen
6.	Randall Cunningham78.7
7.	Ty Detmer
8.	Norm Van Brocklin
9.	Roman Gabriel74.2
10.	Ron Jaworski74.0
	(min. 500 attempts)

MOST INTs, Career

	PLAYER	<u>INTs</u>
1.	Ron Jaworski	. 151
2.	Norm Snead	. 124
3.	Randall Cunningham	. 105
4.	Donovan McNabb	. 100
	Tommy Thompson	. 100
6.	Bobby Thomason	80
7.	Adrian Burk	77
8.	Sonny Jurgensen	73
9.	King Hill	51
	Norm Van Brocklin	51

ALL-TIME REGULAR SEASON PASSING

MOST PASSING YARDS, SEASON

									QB	INT
<u>Player</u>	Year	<u>Att</u>	<u>Cmp</u>	Pct	Yds	<u>TD</u>	INT	Lg	<u>Rat</u>	Pct
1. Donovan McNabb	2008	571	345	60.4	3,916	23	11	90t	86.4	1.9
2. Donovan McNabb	2004	469	300	64.0	3,875	31	8	80	104.7	1.7
3. Randall Cunningham	1988	560	301	53.8	3,808	24	16	80t	77.6	2.9
4. Sam Bradford	2015	532	346	65.0	3,725	19	14	78t	86.4	2.6
5. Sonny Jurgensen	1961	416	235	56.5	3,723	32	24	69	88.1	5.8
6. Donovan McNabb	2009	443	267	60.3	3,553	22	10	60t	92.9	2.3
7. Ron Jaworski	1980	451	257	57.0	3,529	27	12	56t	91.0	2.7
8. Randall Cunningham	1990	465	271	58.3	3,466	30	13	95t	91.6	2.8
9. Ron Jaworski	1985	484	255	52.7	3,450	17	20	99t	70.2	4.1
10. Randall Cunningham	1989	532	290	54.5	3,400	21	15	66t	75.5	2.8
Lod NEL	foronco									

TDs

(Led NFL)

Led Conference

MOST ATTEMPTS, Season

	<u>PLAYER (YEAR)</u>	<u>AII</u>
1.	Donovan McNabb (2008)	571
2.	Donovan McNabb (2000)	569
3.	Randall Cunningham (1988)	560
4.	Sam Bradford (2015)	532
	Randall Cunningham (1989)	532
1. 2. 3. 4.	DST COMPLETIONS, Season PLAYER (YEAR) Sam Bradford (2015). Donovan McNabb (2008). Donovan McNabb (2000). Randall Cunningham (1988). Donovan McNabb (2004).	345 330 301

MOST TD PASSES, Season PLAYER (YEAR)

1.	Sonny Jurgensen (1961)
2.	Donovan McNabb (2004)
3.	Randall Cunningham (1990)
4.	Norm Snead (1967)
5.	Nick Foles (2013)
	Ron Jaworski (1980)

BEST COMPLETION PERCENTAGE, Season PLAYER (YEAR) COMP% 1. Sam Bradford (2015). 65.03

••	
2.	Mark Sanchez (2014) 64.08
3.	Nick Foles (2013) 64.04
4.	Donovan McNabb (2004) 63.97
5.	Michael Vick (2010)
	(min. 250 attempts)

BEST QB RATING, Season

PLAYER (YEAR) **QB RATING** 1. Nick Foles (2013) 119.2 2. Donovan McNabb (2004)..... 104.7 3. Michael Vick (2010) 100.2 (min. 250 attempts)

	WEST INTERCEPTIONS, Season PLAYER (YEAR) INTs					
1.	Nick Foles (2013, 317)					
2.	Nick Foles (2012, 265)5					
	Bubby Brister (1993, 309)5					
4.	Michael Vick (2010, 372)					
	Donovan McNabb (2002, 361)6					
	Donovan McNabb (2006, 316)6					
	(min. 250 attempts)					
L0	LOWEST INT PERCENTAGE, Season					

	PLAYER (YEAR)	<u>PCT</u>
1.	Nick Foles (2013, 2-317)	0.6
2.	Donovan McNabb (2007, 7-473)	1.5
3.	Michael Vick (2010, 6-372)	1.6
4.	Bubby Brister (1993, 5-309)	1.6
5.	Donovan McNabb (2002, 6-361)	1.7
	(min. 250 attempts)	

MOST INTERCEPTIONS, Season PLAYER (YEAR)

1.	Sonny Jurgensen (1962)	26
2.	Norm Snead (1967)	24
	Sonny Jurgenson (1961)	24
4.	Norm Snead (1969)	23
	Adrian Burk (1951)	23

INTs

ALL-TIME REGULAR SEASON PASSING



TOP SINGLE-GAME PASSING PERFORMANCES

MOST YARDS, Game

MOST TARDS, Game						
	<u>PLAYER</u>	GAME	YARDS			
1.	Donovan McNabb	12/5/2004 vs. Packers	464			
2.	Donovan McNabb	11/15/2009 at Chargers	450			
3.	Randall Cunningham	9/17/1989 vs. at Redskins	447			
4.	Bobby Thomason	11/8/1953 vs. Giants	437			
5.	Sonny Jurgensen	10/29/1961 at Redskins	436			
6.	Nick Foles	12/15/2013 at Vikings	428			
	Michael Vick	9/15/2013 vs. Chargers	428			
8.	Sonny Jurgensen	12/16/1962 at StL Cardina	ls 419			
9.	Michael Vick	10/2/2011 vs. 49ers	416			
10.	Nick Foles	10/26/2014 at Cardinals	411			

MOST TD PASSES, Game

Host ib i Asses, sume					
	PLAYER	GAME	<u>TDs</u>		
1.	Nick Foles	11/3/2013 at Raiders	*7		
	Adrian Burk	10/17/1954 at Redskins	*7		
3.	Donovan McNabb	9/18/2005 vs. 49ers	5		
	Donovan McNabb	12/5/2004 vs. Packers	5		
	Randall Cunningham	9/17/1989 vs. at Redskins	5		
	Norm Snead	9/28/1969 vs. Steelers	5		
	Sonny Jurgensen	12/16/1962 at StL Cardinals	5		
	Sonny Jurgensen	11/26/1961 vs. Cowboys	5		
	Adrian Burk	11/28/1954 vs. Redskins	5		
* NF	- Record				

* NFL Record

MOST ATTEMPTS, Game

	<u>PLAYER</u>	<u>GAME</u>	ATT
1.	Nick Foles	10/26/2014 at Cardinals	62
	Randall Cunningham	10/2/1989 at Bears	62
3.	Davey O'Brien	12/1/1940 at Redskins	60
4.	Donovan McNabb	11/16/2008 at Bengals	58
5.	Sonny Jurgensen	9/23/1962 vs. Giants	57

MOST COMPLETIONS, Game

<u>PLAYER</u>	GAME	<u>COMP</u>
Sam Bradford	12/26/2015 vs Redskins	37
Mark Sanchez	12/20/2014 at Redskins	37
Sam Bradford	9/14/2015 at Falcons	36
Nick Foles	10/26/2014 at Cardinals	36
Donovan McNabb	11/15/2009 at Chargers	35
Donovan McNabb	10/23/2005 vs. Chargers	35
	Sam Bradford Mark Sanchez Sam Bradford Nick Foles Donovan McNabb	Sam Bradford12/26/2015 vs RedskinsMark Sanchez12/20/2014 at RedskinsSam Bradford9/14/2015 at FalconsNick Foles10/26/2014 at CardinalsDonovan McNabb11/15/2009 at Chargers

BEST COMPLETION PERCENTAGE, Game

	PLAYER	GAME	COMP-ATT	PCT
1.	Nick Foles	12/22/2013 vs. Bears	21-25	84.0
2.	Rodney Peete	9/15/1996 vs. Lions	25-30	83.3
3.	Jeff Garcia	11/26/2006 at Colts	19-23	82.6
4.	Donovan McNabb	9/23/2007 vs. Lions	21-26	80.8
5.	Donovan McNabb	11/16/2003 vs. Giants	24-30	80.0
	Donovan McNabb	11/17/2002 vs. Cardinals	20-25	80.0

MOST INTERCEPTIONS, Game

	PLAYER	<u>GAME</u>	<u>INTs</u>
1.	Pete Liske	9/26/1971 vs. Cowboys	6
	Bobby Thomason	10/21/1956 vs. Chi. Cardinals	6

L0	NGEST PASSING PLAYS	MOST CONSECUTIVE COMPLETIONS
	PLAYER (GAME) YARDS	PLAYER GAME(S) COMP
1.	Ron Jaworski to Mike Quick (11/10/1985 vs. Falcons) 99t*	1. Donovan McNabb last 10, 11/28/2004 at NYG 24
2.	Randall Cunningham to Fred Barnett (12/2/1990 at Bills)95t	& first 14, 12/5/2004 vs. Packers
3.	Randall Cunningham to Herschel Walker (9/4/1994 at Giants) 93	2. Donovan McNabb 9/23/2007 vs. Lions 18
4.	King Hill to Ben Hawkins (9/22/1968 vs. Giants)92t	3. Donovan McNabb 9/21/2008 vs. Steelers **15
5.	Michael Vick to DeSean Jackson (12/12/2010 at Cowboys) 91t	4. Donovan McNabb 10/23/2005 vs. Chargers 14
	Donovan McNabb to Terrell Owens (10/30/2005 at Broncos) 91t	5. Donovan McNabb 11/2/2008 at Seahawks 13
	Norm Van Brocklin to T. McDonald (10/5/1958 vs. Giants)91t	last 12, 11/16/2003 vs. Giants 13
8.	Donovan McNabb to Hank Baskett (9/7/2008 vs. Rams)90t	& first 1, 11/23/2003 vs. Saints
	Ron Jaworski to Mike Quick (10/28/1984 vs. StL Cardinals) 90t	Bobby Hoying 11/16/1997 at Ravens 13
	A.J. Feeley to Hank Baskett (12/31/2006 vs. Falcons)	*Most consecutive pass completions to start a game
INFI		

ALL-TIME REGULAR SEASON RUSHING

ALL-TIME LEADING RUSHERS

	PLAYER	YEARS	<u>GM</u>	ATT	YARDS	<u>AVG</u>	LG	<u>TDs</u>
1.	LeSean McCoy	2009-2014 (6)	90	1,461	6,792	4.6	66t	44
2.	Wilbert Montgomery	1977-1984 (8)	100	1,465	6,538	4.5	90t	45
3.	Brian Westbrook	2002-2009 (8)	107	1,308	5,995	4.6	71t	37
4.	Steve Van Buren	1944-1951 (8)	83	1,320	5,860	4.4	70t	69
5.	Duce Staley	1997-2003 (7)	98	1,200	4,807	4.0	64t	22
6.	Randall Cunningham (QB)	1985-1995 (11)	122	677	4,482	6.6	52t	32
7.	Ricky Watters	1995-1997 (3)	48	975	3,794	3.9	57	31
8.	Timmy Brown	1960-1967 (8)	96	850	3,703	4.4	61t	29
9.	Tom Woodeshick	1963-1971 (9)	111	831	3,563	4.3	57t	21
10.	Donovan McNabb (QB)	1999-2009 (11)	148	573	3,249	5.7	54	28
11.	Tom Sullivan	1972-1977 (6)	80	871	3,135	3.6	37	17
12.	Clarence Peaks	1957-1963 (7)	83	786	2,927	3.7	57	19
13.	Keith Byars	1986-1992 (7)	105	750	2,672	3.6	52	17
14.	Billy Barnes	1957-1961 (5)	60	689	2,391	3.5	70t	20
15.	Herschel Walker	1992-1994 (3)	48	554	2,344	4.2	91t	14
16.	Anthony Toney (FB)	1986-1990 (5)	67	639	2,294	3.6	44	14
17.	Charlie Garner	1994-1998 (5)	66	495	2,261	4.6	55t	17
18.	Correll Buckhalter	2001-2008 (8)	74	476	2,155	4.5	64t	18
19.	Heath Sherman	1989-1993 (5)	76	537	2,130	4.0	37	10
20.	Michael Vick	2009-2013 (5)	54	298	1,998	6.7	61	15

MOST RUSHING YARDS, SEASON

	<u>PLAYER</u>	YEAR	ATT	<u>YARDS</u>	<u>AVG</u>	LG	<u>TDs</u>
1.	LeSean McCoy	2013	(314)	1,607	5.1	57t	9
2.	Wilbert Montgomery	1979	338	1,512	4.5	62t	9
3.	Ricky Watters	1996	(353)	1,411	4.0	56t	13
4.	Wilbert Montgomery	1981	286	1,402	4.9	41	8
5.	Brian Westbrook	2007	278	1,333	4.8	36	7
6.	LeSean McCoy	2014	312	1,319	4.2	53	5
7.	LeSean McCoy	2011	273	1,309	4.8	60	(17)
8.	Duce Staley	1999	325	1,273	3.9	29	4
	Ricky Watters	1995	337	1,273	3.8	57	11
10.	. Wilbert Montgomery	1978	259	1,220	4.7	47	9
11.	Brian Westbrook	2006	240	1,217	5.1	71t	7
12.	. Steve Van Buren	1949	(263)	(1,146)	4.4	41	(11)
13.	Ricky Watters	1997	285	1,110	3.9	28	7
14.	LeSean McCoy	2010	207	1,080	5.2	62	7
15.	. Herschel Walker	1992	267	1,070	4.0	38	8
16.	Duce Staley	1998	258	1,065	4.1	64t	5
17.	Duce Staley	2002	269	1,029	3.8	57	5
18.	Earnest Jackson	1985	282	1,028	3.6	59	5
19.	. Steve Van Buren	1947	(217)	(1,008)	4.6	45	(13)

Led NFL

Led Conference

MOST ATTEMPTS, Career

	PLAYER ATT	
1.	Wilbert Montgomery 1,465	
2.	LeSean McCoy1,461	
3.	Steve Van Buren1,320	
4.	Brian Westbrook 1,308	
5.	Duce Staley1,200	
6.	Ricky Watters	
7.	Tom Sullivan 871	
8.	Timmy Brown 850	
9.	Tom Woodeshick 831	
10.	Clarence Peaks	

MOST TOUCHDOWNS, Career

	<u>PLAYER</u>	<u>TDs</u>
1.	Steve Van Buren	69
2.	Wilbert Montgomery	45
3.	LeSean McCoy	44
4.	Brian Westbrook	37
5.	Randall Cunningham (QB)	32
6.	Ricky Watters	31
7.	Timmy Brown	29
8.	Donovan McNabb (QB)	28
9.	Duce Staley	22
10.	Tom Woodeshick	21

BEST RUSHING AVG, Career

	PLAYER AVG
1.	Randall Cunningham (QB)6.62
2.	Donovan McNabb (QB)5.67
3.	LeSean McCoy4.65
4.	Brian Westbrook 4.58
5.	Charlie Garner4.57
6.	Correll Buckhalter4.53
7.	Wilbert Montgomery 4.46
8.	Steve Van Buren4.44
9.	Timmy Brown
10.	Tom Woodeshick 4.29
	(min. 400 attempts)

LONGEST RUSHING PLAYS

	PLAYER (GAME)	YARDS	
1.	Herschel Walker (11/27/94 at Falcons)	91t	
2.	Wilbert Montgomery (12/19/82 vs. Oilers).	90t	
3.	Brian Mitchell (10/1/00 vs. Falcons)	85t	
4.	Swede Hanson (9/16/34 at Packers)	81t	
5.	Leroy Harris (11/25/79 at Packers)	80	
6.	Bosh Pritchard (10/23/49 vs. Redskins)	77t	
7.	Herman Hunter (11/24/85 at Cowboys)	74t	
8.	Wilbert Montgomery (9/14/80 at Vikings) .	72t	
9.	Brian Westbrook (9/24/06 at 49ers)	71t	
	John Brewer (10/4/52 vs. Giants)	71t	

ALL-TIME REGULAR SEASON RUSHING



MOST YARDS, Game DI AVED

MO	PLAYER	<u>GAME</u>	YARDS				
1.	LeSean McCoy	12/8/2013 vs. Lions	217				
2.	Steve Van Buren	11/27/1949 vs. Steelers	205				
3.	Duce Staley	9/3/2000 at Cowboys	201				
4.	Wilbert Montgomery	11/4/1979 vs. Browns	197				
5.	Steve Van Buren	12/18/1949 at Rams	196				
6.	Wilbert Montgomery	1/11/1981 vs. Cowboys	194				
7.	Swede Hanson	11/6/1934 vs. Cin. Reds	190				
8.	Timmy Brown	11/7/1965 at Browns	186				
9.	LeSean McCoy	10/30/2011 vs. Cowboys	185				
10.	LeSean McCoy	9/9/2013 at Redskins	184				
мо	ST ATTEMPTS, Game						
110	PLAYER	GAME	ATT				
1.	Heath Sherman	10/6/1991 at Buccaneers	35				
	Heath Sherman	11/12/1990 vs. Redskins	35				
	Steve Van Buren	11/20/1949 vs. NY Bulldogs	35				
4.	Earnest Jackson	11/17/1985 at StL Cardinals	34				
5.	Brian Westbrook	12/7/2008 at Giants	33				
	Ricky Watters	12/10/1995 vs. Cowboys	33				
	Steve Van Buren	10/3/1949 at Lions	33				
мо	MOST TOUCHDOWNS, Game						
		CAME	TDe				

PLAYER

1.	LeSean McCoy					
	LeSean McCoy					
	Charlie Garner					
	Wilbert Montgomery					
	Wilbert Montgomery					
	Wilbert Montgomery					
	Tom Sullivan					
	Clarence Peaks					
	Steve Van Buren					
	Steve Van Buren					
	Steve Van Buren					

GAME TDs 12/18/2011 vs. Jets 9/19/2010 at Lions 10/8/1995 vs. Redskins 12/19/1982 vs. Houston Oilers 10/7/1979 vs. Redskins 9/10/1978 at Redskins 10/13/1974 vs. Giants 11/16/1958 vs. Chi. Cardinals 10/17/1948 at Redskins 12/14/1947 vs. Packers 12/9/1945 vs. Boston Yanks

3

3

3

3

3

3

3

3

3

3

3

MOST ATTEMPTS, Season

	<u>PLAYER (YEAR)</u> <u>AII</u>	
1.	Ricky Watters (1996) 353	
2.	Wilbert Montgomery (1979) 338	
3.	Ricky Watters (1995) 337	
4.	Duce Staley (1999) 325	
5.	LeSean McCoy (2013) 314	

MOST TOUCHDOWNS, Season PLAYER (YEAR)

- TDs 1. LeSean McCoy (2011) 17 2. Steve Van Buren (1945) 15 3. Ricky Watters (1996)..... 13 Steve Van Buren (1947) 13
- 5. (three times) last by Ricky Watters (1995) 11

CONSECUTIVE GAMES WITH RUSHING TD TDs PLAYER (YEAR)

1. Steve Van Buren (1947) 8 3. Steve Van Buren (1948) 5 LeSean McCoy (2011) 5 5. (many times) last by Michael Vick (2010) 4

CAMES

MOST 100-YARD GAMES, Season

	<u>FLATER (TEAR)</u>	UAMES
1.	Wilbert Montgomery (1981)	8
2.	LeSean McCoy (2013)	7
	Wilbert Montgomery (1979)	7
4.	LeSean McCoy (2011)	6
	Brian Westbrook (2007)	6
	Brian Westbrook (2006)	6
	Ricky Watters (1996)	6
	Wilbert Montgomery (1978)	6
	(regular season only)	

CONSECUTIVE 100-YARD RUSHING GAMES PLAYER (YEAR) GAMES

1.	Steve Van Buren (1948)	4
2.	Brian Westbrook (2006)	3
	Wilbert Montgomery (1981)	3
	Wilbert Montgomery (1979)	3
	Wilbert Montgomery (1978)	3

ALL-TIME REGULAR SEASON RECEIVING

Δ	ALL-TIME LEADING RECEIVERS								
	PLAYER	YEARS	GM	REC Y	YARDS	AVG	LG	<u>TDs</u>	
1.	Harold Carmichael	1971-1983 (13)	180	589	8,978	15.2	85t	79	1
2.	Pete Retzlaff (TE)	1956-1966 (11)	132	452	7,412	16.4	84	47	2
3.	Brian Westbrook (RB)	2002-2009 (8)	107	426	3,790	8.9	62	29	3
4.	Brent Celek (TE)	2007-2016 (10)	149	376	4,792	12.7	73	30	45
5.	Pete Pihos (E)	1947-1955 (9)	107	373	5,619	15.1	66t	61	6
6.	Keith Byars (RB)	1986-1992 (7)	105	371	3,532	9.5	60	13	7
7.	Mike Quick	1982-1990 (9)	101	363	6,464	17.8	99t	61	8
8.	DeSean Jackson	2008-2013 (6)	87	356	6,117	17.2	91t	32	9
9.	Jeremy Maclin	2009-2014 (6)	75	343	4,771	13.9	83t	36	1
10	. Bobby Walston (WR/K)	1951-1962 (12)	148	311	5,363	17.2	75t	46	1
11	. Fred Barnett	1990-1995 (6)	81	308	4,634	15.0	95t	28	1
12	. LeSean McCoy (RB)	2009-2014 (6)	90	300	2,282	7.6	70	10	1
13	. Jason Avant	2006-2013 (8)	116	297	3,646	12.3	58	12	1
14	. Calvin Williams	1990-1996 (7)	93	295	3,840	13.0	80t	34	1
15	. Tommy McDonald (FL)	1957-1963 (7)	88	287	5,499	19.2	91t	66	1
16	. Duce Staley (RB)	1997-2003 (7)	98	275	2,498	9.1	52t	10	1
17	. Wilbert Montgomery (RB)	1977-1984 (8)	100	266	2,447	9.2	53t	12	2
18	. Ben Hawkins (FL)	1966-1973 (8)	102	261	4,764	18.3	92t	32	
19	. John Spagnola (TE)	1979-1987 (8)	111	256	2,833	11.1	57	14	N
20	. Keith Jackson (TE)	1988-1991 (4)	60	242	2,756	11.4	73t	20	
									1

MOST RECEIVING YARDS, Career

PIC	JI NECLIVINO TANDO,	Career
	PLAYER	YARDS
1.	Harold Carmichael	8,978
2.	Pete Retzlaff (E)	7,412
3.	Mike Quick	
4.	DeSean Jackson	6,117
5.	Pete Pihos (E)	5,619
6.	Tommy McDonald (FL)	5,499
7.	Bobby Walston (WR/K)	
8.	Brent Celek	4,792
9.	Jeremy Maclin	4,771
10.	Ben Hawkins (FL)	4,764
11.	Fred Barnett	4,634
12.	Calvin Williams	3,840
13.	Brian Westbrook	3,790
14.	Jason Avant	3,646
15.	Keith Byars	3,532
16.	Harold Jackson	3,493
17.	Charlie Smith	3,349
18.	Timmy Brown	3,346
19.	Irving Fryar	
20.	Jack Ferrante	

MOST TOUCHDOWNS, Career

	PLATER	IDS
1.	Harold Carmichael	79
2.	Tommy McDonald (FL)	. 66
3.	Mike Quick	61
	Pete Pihos (E)	61
5.	Pete Retzlaff (E)	47
6.	Bobby Walston (WR/K)	
7.	Jeremy Maclin	36
8.	Calvin Williams	34
9.	DeSean Jackson	32
	Ben Hawkins (FL)	32

MOST RECEPTIONS, SEASON

	PLAYER	<u>YEAR</u>	<u>REC</u>	<u>YDS</u>	AVG	LG	<u>TDs</u>
1.	Brian Westbrook (RB)	2007	90	771	8.6	57t	5
2.	Irving Fryar	1996	88	1,195	13.6	42	11
3.	Irving Fryar	1997	86	1,316	15.3	72t	6
4.	Jordan Matthews	2015	85	997	11.7	78t	8
	Jeremy Maclin	2014	85	1,318	15.5	72	10
6.	DeSean Jackson	2013	82	1,332	16.2	61t	9
7.	Keith Byars (RB)	1990	81	819	10.1	54	3
	Keith Jackson (TE)	1988	81	869	10.7	41	6
9.	LeSean McCoy (RB)	2010	78	592	7.6	40	2
	Fred Barnett	1994	78	1,127	14.4	54	5

(1)	
Lea	INFL)

Led Conference

MOST RECEIVING YARDS, Season

<u>PLAYER (YEAR)</u>	<u>YARDS</u>		
1. Mike Quick (1983)			
2. DeSean Jackson (2013)			
3. Jeremy Maclin (2014)			
4. Irving Fryar (1997)			
5. Ben Hawkins (1967)			
6. Mike Quick (1985)			
7. Terrell Owens (2004)	. 1,200		
8. Irving Fryar (1996)			
9. Pete Retzlaff (1965)	. 1,190		
10. DeSean Jackson (2009)			
11. Tommy McDonald (1962)			
12. Tommy McDonald (1961)	. 1,144		
13. Fred Barnett (1994)	. 1,127		
14. Harold Carmichael (1973)			
Harold Jackson (1969)	. 1,116		
16. Kevin Curtis (2007)	. 1,110		
17. Fred Barnett (1992)	. 1,083		
18. Harold Carmichael (1978)			
19. DeSean Jackson (2010)	. 1,056		
20. Mike Quick (1984)	. 1,052		
21. Pete Pihos (1953)	. 1,049		
22. Harold Jackson (1972)	. 1,048		
23. Harold Carmichael (1981)	. 1,028		

ALL-TIME REGULAR SEASON RECEIVING

12

12 12

12

12

12

12

12

<u>TDS</u>

4 4 3

TOP SINGLE-GAME RECEIVING PERFORMANCES

MOST YARDS, Game

	PLAYER	GAME	YARDS
1.	Tommy McDonald (FL)	12/10/1961 vs. Giants	237
2.	Kevin Curtis (WR)	9/23/2007 vs. Lions	221
3.	DeSean Jackson (WR)	12/12/2010 at Cowboys	210
4.	Pete Retzlaff (E)	11/14/1965 vs. Redskins	204
5.	Bud Grant (E)	12/7/1952 vs. Dallas Texans	203
6.	Timmy Brown (B)	12/16/1962 at StL Cardinals	199
7.	Ben Hawkins (FL)	10/22/1967 at StL Cardinals	197
8.	DeSean Jackson (WR)	12/15/2013 at Vikings	195
9.	Harold Jackson (WR)	10/11/1970 at Giants	194
10.	DeSean Jackson (WR)	9/15/2013 vs. Chargers	193
	Fred Barnett (WR)	9/13/1992 at Pho. Cardinals	193
MO	ST RECEPTIONS, Game		
	PLAYER	GAME	REC
1.	Zach Ertz (TE)	12/20/2014 at Redskins	15
2.	Brian Westbrook (RB)	11/4/2007 vs. Cowboys	14
	Don Looney (E)	12/1/1940 at Redskins	14
4.	Zach Ertz (TE)	12/26/2015 vs. Redskins	13
	Jeremy Maclin (WR)	9/18/2011 at Falcons	13

	Jeremy Maclin (WR)	9/18/2011 at Falcons
6.	Jeremy Maclin (WR)	10/26/2014 at Cardinals
	LeSean McCoy (RB)	10/3/2010 vs. Redskins
	Brian Westbrook (RB)	11/19/2006 vs. Titans
	Keith Byars (RB)	9/30/1990 vs. Colts
	Keith Jackson (TE)	11/19/1989 vs. Vikings
	Keith Jackson (TE)	9/17/1989 at Redkins
	John Spagnola (TE)	10/6/1985 at Saints
	Harold Carmichael (WR)	10/14/1973 at StL. Cardinals

MOST TOUCHDOWNS, Game **PLAYER**

1.	Irving Fryar	10/20/1996 vs. Dolphins
	Ben Hawkins (FL)	9/28/1969 vs. Steelers
3.	(23 times) last by Riley Coo	oper on 11/3/2013 at Raiders

GAME

MOST TOUCHDOWNS Season

	MUST TUUCHDUWNS, Season			
	PLAYER (YEAR)	<u>TDs</u>		
1.	Terrell Owens (2004)	14		
2.	Mike Quick (1983)	13		
3.	Tommy McDonald (1961)	13		
4.	Tommy McDonald (1960)	13		
5.	(seven times) last by Irving Fryar (1996)	11		
С	ONSECUTIVE GAMES WITH REC. T	D		
	PLAYER (YEAR) GA	MES		
1.	Mike Quick (1985)	6		
	Pete Pihos (1947-48)	6		
3.	(five times) last by DeSean Jackson (2009)	5		
M	OST 100-YD RECEIVING GAMES, Sea			
M	OST 100-YD RECEIVING GAMES, Sea			
	OST 100-YD RECEIVING GAMES, Sea	SON MES		
1.	OST 100-YD RECEIVING GAMES, Sea PLAYER (YEAR) Terrell Owens (2004)	SON MES		
1.	OST 100-YD RECEIVING GAMES, Sea	SON MES 7 6		
1.	OST 100-YD RECEIVING GAMES, Sea <u>PLAYER (YEAR)</u> <u>GA</u> Terrell Owens (2004) Irving Fryar (1997).	SON MES 7 6 6		
1. 2. 4.	OST 100-YD RECEIVING GAMES, Sea PLAYER (YEAR) GA Terrell Owens (2004) Irving Fryar (1997) Mike Quick (1983) (nine times) last by DeSean Jackson (2013) DNSECUTIVE 100-YD RECEIVING GAN	SON MES 7 6 5 MES		
1. 2. 4. CC	OST 100-YD RECEIVING GAMES, Sea PLAYER (YEAR) GA Terrell Owens (2004) Irving Fryar (1997) Mike Quick (1983) (nine times) last by DeSean Jackson (2013) ONSECUTIVE 100-YD RECEIVING GAN PLAYER (YEAR) GA	SON MES 7 6 5 MES MES		
1. 2. 4. CC	OST 100-YD RECEIVING GAMES, Sea PLAYER (YEAR) GA Terrell Owens (2004) Irving Fryar (1997). Mike Quick (1983) (nine times) last by DeSean Jackson (2013). ONSECUTIVE 100-YD RECEIVING GAN PLAYER (YEAR) GA Terrell Owens (2004)	SON MES 7 6 5 MES 5		
1. 2. 4. CC	OST 100-YD RECEIVING GAMES, Sea PLAYER (YEAR) GA Terrell Owens (2004) Irving Fryar (1997) Mike Quick (1983) (nine times) last by DeSean Jackson (2013) ONSECUTIVE 100-YD RECEIVING GAN PLAYER (YEAR) GA	SON MES 7 6 5 MES 5		
1. 2. 4. CC 1.	OST 100-YD RECEIVING GAMES, Sea PLAYER (YEAR) GA Terrell Owens (2004) Irving Fryar (1997). Mike Quick (1983) (nine times) last by DeSean Jackson (2013). ONSECUTIVE 100-YD RECEIVING GAN PLAYER (YEAR) GA Terrell Owens (2004)	son <u>MES</u> 7 6 5 MES 5]5		

4. (seven times) last by Irving Fryar (1996).....3

ALL-TIME REGULAR SEASON SCRIMMAGE YARDS

ALL-TIME LEADERS IN TOTAL YARDS FROM SCRIMMAGE								
	<u>PLAYER</u>	<u>YEARS</u>	<u>GM</u>	TOUCHES	YARDS	AVG	<u>YDS/G</u>	<u>TDs</u>
1.	Brian Westbrook (RB)	2002-2009 (8)	107	1,734	9,785	5.6	91.4	66
2.	LeSean McCoy (RB)	2009-2014 (6)	90	1,761	9,074	5.2	100.8	54
3.	Harold Carmichael (WR)	1971-1983 (13)	180	598	9,042	15.1	50.2	79
4.	Wilbert Montgomery (RB)	1977-1984 (8)	100	1,731	8,985	5.2	89.9	57
5.	Pete Retzlaff (E)	1956-1966 (11)	132	458	7,408	16.2	56.1	47
6.	Duce Staley (RB)	1997-2003 (7)	98	1,475	7,305	5.0	74.5	32
7.	Timmy Brown (RB)	1960-1967 (8)	96	1,081	7,049	6.5	73.4	55
8.	DeSean Jackson (WR)	2008-2013 (6)	87	413	6,490	15.7	74.6	35
9.	Mike Quick (WR)	1982-1990 (9)	101	364	6,459	17.7	64.0	61
10.	Steve Van Buren (B)	1944-1951 (8)	83	1,365	6,383	4.7	76.9	72
11.	Keith Byars (RB)	1986-1992 (7)	105	1,121	6,204	5.5	59.1	30
12.	Pete Pihos (E)	1947-1955 (9)	107	382	5,615	14.7	52.5	61
13.	Tommy McDonald (FL)	1957-1963 (7)	88	304	5,521	18.2	62.7	66
14.	Bobby Walston (WR/K)	1951-1962 (12)	148	315	5,375	17.1	36.3	46
15.	Ricky Watters (RB)	1995-1997 (3)	48	1,136	5,112	4.5	106.5	32
16.	Jeremy Maclin (WR)	2009-2014 (6)	75	349	4,801	13.8	64.0	36
17.	Brent Celek (TE)	2007-2016 (10)	149	376	4,792	12.7	32.2	30
18.	Ben Hawkins (FL)	1966-1973 (8)	102	271	4,772	17.6	46.8	32
19.	Tom Woodeshick (B)	1963-1971 (9)	111	956	4,736	5.0	42.7	27
20.	Fred Barnett (WR)	1990-1995 (6)	81	312	4,632	14.8	57.2	28

MOST TOTAL YARDS FROM SCRIMMAGE, SEASON

	PLAYER	YEAR	TOUCHES	YARDS	AVG	YDS/GM	TDs
1.	LeSean McCoy	2013	366	2,146	5.9	134.1	11
2.	Brian Westbrook	2007	368	2,104	5.7	140.3	12
3.	Wilbert Montgomery	1979	379	2,006	5.3	125.4	14
4.	Wilbert Montgomery	1981	335	1,923	5.7	128.2	10
5.	Brian Westbrook	2006	317	1,916	6.0	127.7	11
6.	Ricky Watters	1996	404	1,855	4.6	115.9	13
7.	Ricky Watters	1995	399	1,707	4.3	106.7	12
8.	LeSean McCoy	2010	285	1,672	5.9	111.5	9
9.	LeSean McCoy	2011	321	1,624	5.1	108.3	20
10.	Duce Staley	2002	320	1,570	4.9	98.1	8

MOST TOUCHES, Career

	<u>PLAYER</u>	TOUCHES
1.	LeSean McCoy	1,761
2.	Brian Westbrook	1,734
3.	Wilbert Montgomery	1,731
4.	Duce Staley	1,475
5.	Steve Van Buren	1,365
6.	Ricky Watters	1,136
7.	Keith Byars	1,121
8.	Timmy Brown	1,081
9.	Tom Sullivan	1,032
10.	Clarence Peaks	961

BEST YARDS/TOUCH, Career

	<u>PLAYER</u> <u>AVG</u>
1.	Timmy Brown 6.52
2.	Brian Westbrook 5.64
3.	Keith Byars 5.53
4.	Wilbert Montgomery 5.19
5.	LeSean McCoy5.15
6.	Tom Woodeshick 4.95
7.	Duce Staley 4.95
8.	Clarence Peaks 4.77
9.	Steve Van Buren 4.68
10.	Billy Barnes 4.53
	(min. 750 touches)

MOST TOUCHES, Season

	PLAYER (YEAR)	TOUCHES
1.	Ricky Watters (1996)	404
2.	Ricky Watters (1995)	399
3.	Wilbert Montgomery (1979	
4.	Brian Westbrook (2007) .	368
5.	LeSean McCoy (2013)	
	Duce Staley (1999)	366
BE	ST YARDS/TOUCH,	Season
	PLAYER (YEAR)	AVG
1.	Timmy Brown (1965)	7.42
2.	Timmy Brown (1962)	7.38
3.	Herschel Walker (1994) .	6.31
4.	Steve Van Buren (1945)	6.24
5.	Brian Westbrook (2003) .	616

6. Keith Byars (1991).....6.07 (min. 150 touches)

TOP SINGLE-GAME SCRIMMAGE YARD TOTALS

MOST	YARDS,	Game
DI	AVED	

1.	Duce Staley	
2.	Timmy Brown	
3.	Wilbert Montgomery	
	Tommy McDonald	
_		

5. Duce Staley

GAME	YARDS
9/3/2000 at Cowboys	262
12/16/1962 at Cardinals	249
11/4/1979 vs. Browns	237
12/10/1961 vs. Giants	237
11/11/2001 vs. Vikings	231

MOST TOUCHES, Game

DS		PLAYER	<u>0</u>
262	1.	Brian Westbrook	1
249		Ricky Watters	1
237		Heath Sherman	1
237	4.	Heath Sherman	1

231 5. Ricky Watters

GAME TOUCHES 12/7/2008 at Giants 39 12/10/1995 vs. Cowboys 39 11/12/1990 vs. Redskins 39 10/6/1991 at Buccaneers 37

10,0,1,,140	Jaccuncero	0,
10/8/1995 vs.	Redskins (ot)	36

ALL-TIME REGULAR SEASON INTERCEPTIONS

Al	ALL-TIME INTERCEPTION LEADERS							
PLAYER YEARS INTS YARDS AVG LG T								
1.	Brian Dawkins	1996-2008 (13)	34	515	15.1	67t	2	
	Eric Allen	1988-94 (7)	34	482	14.2	94t	5	
	Bill Bradley	1969-76 (8)	34	536	15.8	56t	1	
4.	Herman Edwards	1977-85 (9)	33	98	3.0	25	1	
5.	Wes Hopkins	1983-93 (10)	30	241	8.0	33	1	
6.	Don Burroughs	1960-64 (5)	29	351	12.1	46	0	
7.	Troy Vincent	1996-2003 (8)	28	341	12.2	90t	1	
8.	Joe Scarpati	1964-69 (6)	24	402	16.8	67t	3	
	Ernie Steele	1942-48 (6)	24	404	16.8	62	0	
10.	Asante Samuel	2008-11 (4)	23	304	13.2	50t	2	
	Roynell Young	1980-88 (9)	23	106	4.6	33	0	
	Randy Logan	1973-83 (11)	23	293	12.7	45	0	

MOST INTERCEPTIONS, SEASON

	HOST INTERCET HORS, SEASON								
	<u>PLAYER</u>	YEAR	<u>INTs</u>	YARDS	AVG	LG	<u>TDs</u>		
1.	Bill Bradley	1971	11	248	22.5	51	0		
2.	Asante Samuel	2009	9	117	13.0	37	0		
	Bill Bradley	1972	9	73	8.1	21	0		
	Don Burroughs	1960	9	124	13.8	46	0		
	Ed "Bibbles" Bawel	1955	9	168	18.7	42t	2		
6.	Eric Allen	1989	8	38	4.8	18	0		
	Terry Hoage	1988	8	116	14.5	38	0		
	Joe Scarpati	1966	8	182	22.8	32	0		
	Bob Hudson	1954	8	89	11.1	32	0		
	Tom Brookshier	1953	8	41	5.1	22	0		
	Ed "Bibbles" Bawel	1952	8	121	15.1	35	0		
	Joe Sutton	1950	8	67	8.4	32	0		

TOP SINGLE-GAME INT PERFORMANCES

MOST INTERCEPTIONS, Game

	<u>PLAYER</u>	GAME	INTS
1.	Russ Craft	9/24/1950 at Chi. Cardinals	*4
2.	Kurt Coleman	10/16/2011 at Redskins	3
	Joe Scarpati	10/23/1966 at Giants	3
	Jim Nettles	12/12/1965 at Steelers	3
	Nate Ramsey	11/28/1965 at StL Cardinals	3
	Don Burroughs	12/3/1961 at Steelers	3
	Chuck Weber	9/30/1960 at Cowboys	3
	Joe Sutton	9/24/1950 at Chi. Cardinals	3
	Gil Steinke	11/10/1946 at Giants	3
	Roy Zimmerman	12/9/1945 vs. Boston Yanks	3
	Roy Zimmerman * NFL record	12/10/1944 vs. Cleveland Rams	5 3

MOST INTERCEPTION RETURN YARDS, Game <u>PLAYER</u> <u>GAME</u>

1.	Frank LeMaster	12/21/1975 at Redskins
2.	Lito Sheppard	10/8/2006 vs. Cowboys
3.	Lito Sheppard	11/15/2004 at Cowboys
1	Malaalua lankina	12///2015 at Dataiata

YDS

114

102 101

99

99

4. Malcolm Jenkins12/6/2015 at PatriotsJerry Norton10/5/1957 vs. Giants

MOST INTERCEPTIONS RETURNED FOR TD, Game

	PLAYER	GAME	<u>TDS</u>
1.	Eric Allen	12/26/1993 vs. Saints	2

MOST INT RETURN YDS, Career

	PLAYER	YARDS
1.	Bill Bradley	536
2.	Brian Dawkins	515
3.	Eric Allen	482
4.	Lito Sheppard	460
5.	Ernie Steele	404
6.	Joe Scarpati	402

MOST INTS RETURNED FOR TD, Career

۱.	Eric Allen
2.	Malcolm Jenkins
	Sheldon Brown
	Lito Sheppard3
	Joe Scarpati

MOST INT RETURN YDS, Season

	PLAYER (INTS, YEAR)	YARDS
1.	Bill Bradley (11, 1971)	248
2.	Eric Allen (6, 1993)	201
3.	Joe Scarpati (8, 1966)	182
4.	Lito Sheppard (5, 2004)	172
5.	Ed "Bibbles" Bawel (9, 1955)	168
M	OST INTS RETURNED FOR TD, S	eason

PLAYER (YEAR) TDs 1. Eric Allen (1993) *4 2. Lito Sheppard (2004) 2 Seth Joyner (1992) 2 Ed Bawel (1955) 2 * NFL record *

MOST INTS BY A NON-DB, Season PLAYER (YEAR)

1.	William Thomas, LB (1995)
2.	Chuck Weber, LB (1960)6
	Chuck Bednarik, LB (1953)6
4.	Bill Bergey, LB (1974)5
5.	Seth Joyner, LB & Byron Evans, LB (1992) 4
	Many others with4

LONGEST INTERCEPTION RETURNS PLAYER (GAME)

YARDS

INTs

- 3. Lito Sheppard (11/15/2004 at Cowboys QB V. Testaverde) . . . 101t

ALL-TIME REGULAR SEASON SACKS



ALL-TIME LEADERS IN SACKS

	<u>PLAYER</u>	YEARS	<u>SACKS</u>		
1.	Reggie White (DE)	1985-92	124.0		
2.	Trent Cole (DE/LB)		85.5		
3.	Clyde Simmons (DE)	1986-93	76.0		
4.	Hugh Douglas (DE)	1998-2002, 2004 .	54.5		
5.	Greg Brown (DE)	1982-86	50.5		
6.	Andy Harmon (DT)		39.5		
7.	Seth Joyner (LB)		37.0		
8.	Wiliam Fuller (DE)		35.5		
9.	Dennis Harrison (DE)	1978-84			
10.	William Thomas (LB)		33.0		
11.	Ken Clarke (DT)		32.5		
12.	Corey Simon (DT)		32.0		
13.	Juqua Parker (DE)	2005-11	31.5		
	Mike Mamula (DE)		31.5		
15.	Jerome Brown (DT)		29.5		
16.	Connor Barwin (LB)	2013-16	28.5		
17.	Brandon Graham (DE/LB)2010-16	27.5		
	Darwin Walker (DT)		27.5		
19.	Fletcher Cox (DT)	20012-16	26.0		
	Jason Babin (DE)		26.0		

Note: includes only figures since 1982, when sacks first became an official NFL statistic

MOST SACKS, SEASON

	PLAYER	YEAR	SACKS
1.	Reggie White (DE)	.1987	21.0
2.	Clyde Simmons (DE)	.1992	19.0
3.	Jason Babin (DE)	.2011	18.0
	Reggie White (DE)	.1988	18.0
	Reggie White (DE)	.1986	18.0
6.	Greg Brown (DE)	.1984	16.0
7.	Clyde Simmons (DE)	.1989	15.5
8.	Hugh Douglas (DE)	.2000	15.0
	Reggie White (DE)	.1991	15.0
10.	Connor Barwin (LB)	.2014	14.5

MOST SACKS, GAME

	PLAYER	GAME	SACKS
1.	Hugh Douglas (DE)	.10/18/1998 at Chargers	54.5
	Clyde Simmons (DE)	.9/15/1991 at Cowboys	4.5
3.	Reggie White (DE)	.9/25/1988 at Vikings	4.0
	Reggie White (DE)	.11/30/1986 at LA Raide	rs4.0
	Reggie White (DE)	.11/2/1986 at StL Cardir	nals .4.0
	Garry Cobb (LB)		
	Greg Brown (DE)	.12/16/1984 at Falcons	4.0

MOST CONSECUTIVE GAMES WITH A SACK

	PLAYER	<u>YEAR</u>	GAMES
1.	Reggie White (last 4	4 games in 1986 and f	first 4 in '87) 8
	Reggie White (last 7	7 games in 1987 and f	first in '88)8
3.	William Fuller		7
	Dennis Harrison		7
5	Clyde Simmons	1992	6

LONGEST FUMBLE RETURN FOR A TD GAME

	<u>PLAYER</u>	GAME	YARDS
1.	Mike Patterson	9/24/2006 at 49ers	98t
2.	Joselio Hanson	12/28/2008 vs. Cowboys	96t
	Joe Lavender	9/23/1974 vs. Cowboys	96t
4.	Joe Carter	9/25/1938 vs. NY Giants	92t
5.	Bob Pylman	9/25/1938 vs. NY Giants	88t
6.	Will Wynn	12/1/1974 vs. Packers	87t
7.	Walter Thurmond	1/3/2016 at Giants	83t
8.	Sheldon Brown	10/9/2005 at Cowboys	80t
9.	Chris Clemons	12/28/2008 vs. Cowboys	73t
10.	. Reggie White	9/13/1987 at Redskins	70t

MOST FUMBLE RETURNS FOR TD, CAREER

	<u>PLAYER</u>	YEARS	<u>TDs</u>
1.	Seth Joyner	1986-93	3
2.	Juqua Parker	2005-11	2
	Sheldon Brown	2002-09	2
	Kevin Curtis	2007-09	2
	William Thomas	1991-97	2
	Reggie White	1985-92	2
	Clyde Simmons	1986-90	2
	Greg Brown	1981-84	2
	Will Wynn	1973-76	2

MOST BLOCKED PUNTS RETURNED FOR TD

T<u>Ds</u> **PLAYER** 1. (11 times) last Najee Goode (12/6/15 at Patriots) (24 yards) 1

MOST BLOCKED FGs RETURNED FOR TD PLAYER

1. (2 times) last Matt Ware (10/23/05 vs. Chargers) (65 yards) 1

LONGEST RETURN AFTER MISSED FIELD GOAL G

- PLAYER 80t 1. Al Nelson
 - 2. Al Nelson

 - 3. Timmy Brown

GAME	<u>YARDS</u>
9/26/1971 vs. Cowboys	101t
12/11/1966 vs. Browns	100t
9/16/1962 vs. StL Cardinals	99

TDs

ALL-TIME REGULAR SEASON PUNTING

ALL-TIME LEADING PUNTERS, GROSS AVERAGE (min. 100 punts) MOST PUNTS, Career

	<u>Player</u>	Years	Punts	<u>Yards</u>	<u>Gross</u>	<u>Net</u>	<u>In20</u>	Lg	Blk
1.	Donnie Jones	2013-2016 (4)	271	12,272	45.28	40.2	105	72	3
2.	Joe Muha	1946-1950(5)	179	7,688	42.95	NA	NA	82	2
3.	Sav Rocca	2007-2010 (4)	299	12,817	42.87	37.6	102	65	1
4.	Sean Landeta	1999-2002, 2005 (5)	376	16,092	42.80	35.9	96	64	1
5.	King Hill	1961-1968(8)	254	10,765	42.38	NA	NA	80	0

BEST GROSS PUNTING AVERAGE, SEASON (min. 40 punts)

	<u>Name</u>	<u>Year</u>	Punts	<u>Yards</u>	<u>Gross</u>	<u>Net</u>	<u>In20</u>	<u>Lg</u>	<u>Blk</u>
1.	Joe Muha	1948	57	2,694	(47.26)	NA	NA	82	0
2.	Donnie Jones	2015	86	4,038	46.95	41.6	29	64	2
3.	Mat McBriar	2012	55	2,560	46.55	36.5	13	66	1
4.	Donnie Jones	2013	82	3,681	44.89	40.5	33	70	1
5.	Donnie Jones	2014	76	3,331	43.83	38.9	(34)	68	0

ALL-TIME LEADING PUNTERS, NET AVERAGE (min. 100 punts)

	<u>Player</u>	Years	Punts	<u>Yards</u>	Gross	<u>Net</u>	<u>In20</u>	<u>Lg</u>	Blk
1.	Donnie Jones	2013-2016 (4)	271	12,272	45.28	40.2	105	72	3
2.	Sav Rocca	2007-2010 (4)	299	12,817	42.87	37.6	102	65	1
3.	Dirk Johnson	2003-2006(4)	268	11,180	41.72	36.0	79	62	0
4.	Sean Landeta	1999-2002, 2005 (5)	376	16,092	42.80	35.9	96	64	1
5.	Jeff Feagles	1990-1993(3)	324	13,448	41.51	35.4	106	77	3

BEST NET PUNTING AVERAGE, SEASON (min. 40 punts)

	Name	Year	<u>Punts</u>	<u>Yards</u>	<u>Gross</u>	Net	<u>In20</u>	<u>Lg</u>	<u>Blk</u>
1.	Donnie Jones	2015	86	4,038	47.0	41.6	29	64	2
2.	Donnie Jones	2013	82	3,681	44.9	40.5	33	70	1
3.	Sav Rocca	2010	73	3,195	43.8	39.0	28	63	0
4.	Donnie Jones	2014	76	3,331	43.8	38.9	(34)	68	0
5.	Sav Rocca	2009	76	3,222	42.4	38.3	26	61	0

Note: net average became an official stat in 1976

Led NFL

Led Conference

PUNIS, Career PLAYER PUNTS 1. Adrian Burk 393 2. Sean Landeta 376

3 4 5

1. 2. 3. 4. 5.

•	
	Tom Hutton
	John Teltschik
	Max Runager

MOST PUNTS INSIDE 20, Career

	PLAYER IN20
1.	Jeff Feagles106
2.	Donnie Jones 105
3.	Sav Rocca
4.	Sean Landeta
5.	Dirk Johnson
In	side-the-20 became official stat in 1976

MOST PUNTS, Season

LAYER (YEAR)	<u>PUNTS</u>
ohn Teltschik (1986)	108
ean Landeta (1999)	107
om Hutton (1998)	104
ohn Teltschik (1988)	98
ean Landeta (2001)	97
	LAYER [YEAR] ohn Teltschik (1986) ean Landeta (1999) om Hutton (1998) ohn Teltschik (1988) ean Landeta (2001)

MOST PUNTS INSIDE 20, Season

	PLATER (TEAR) INZU
1.	Donnie Jones (2014)
2.	Donnie Jones (2013)
3.	Jeff Feagles (1993)
4.	Donnie Jones (2015)
	Jeff Feagles (1991)
In	side-the-20 became official stat in 1976

TOP SINGLE-GAME PUNTING PERFORMANCES

LONGEST PUNT			BEST GROSS	PUNTING AVERAGE,	Game (min. 4 punts)	
<u>PLAYER</u>	GAME	YARDS	<u>PLAYER</u>	GAM	<u>E</u>	AVG.
1. Randall Cunningham	12/3/1989 at Giants	91	1. Mat McBr	ar 10/1	4/2012 vs. Lions	56.6
2. Joe Muha	10/10/1948 vs. Giants	82	2. Chas Heni	ry 9/9/2	2012 at Browns	55.0
3. Randall Cunningham	10/16/1994 at Cowboys	80	3. Donnie Jo	nes 10/1	9/2015 vs. Giants	54.3
King Hill	11/11/1962 vs. Packers	80	4. Donnie Jo	nes 9/15	/2014 at Colts	53.8
5. Jeff Feagles	9/15/1991 at Cowboys	77	5. Len Barnu	ım 9/13,	/1942 at Steelers	53.5
			Len Barnı	ım 9/20,	/1942 at Cleveland Ram	ns 53.5
MOST PUNTS, Game						
<u>PLAYER</u>	GAME	<u>PUNTS</u>	BEST NET PU	NTING AVERAGE, Ga	me (min. 4 punts, since	e 1976)
1. John Teltschik	12/6/1987 at NY Giants	15	PLAYER	GAM	<u>E</u>	AVG.
2. Adrian Burk	12/12/1954 vs. Giants	12	1. Donnie Jo	nes 11/1	7/2013 vs. Redskins	50.7
Adrian Burk	11/2/1952 at Packers	12	2. Donnie Jo	nes 10/1	9/2015 vs. Giants	49.0
Len Barnum	10/4/1942 vs. Redskins	12	Sean Land	leta 9/23,	/2001 at Seahawks	49.0
Emmett Mortell	10/10/1937 at Redskins	12	4. Jeff Feagl	es 10/5,	/1992 vs. Cowboys	48.8
			5. Sav Rocca	9/12	/2010 vs. Packers	47.8

ALL-TIME REGULAR SEASON PUNT RETURNS

ALL-TIME LEADING PUNT RETURNERS (min. 20 returns)

	<u>Player</u>	Years	PR	FC	<u>Yds</u>	Avg	Lg	<u>TDs</u>
1.	Ernie Steele	1942-48 (6)	44	NA	737	16.75	80t	1
2.	Steve Van Buren	1944-51 (8)	34	NA	473	13.91	55t	2
3.	Pat McHugh	1947-51 (5)	31	NA	402	12.97	69t	1
4.	Brian Westbrook	2002-09 (8)	39	21	498	12.77	84t	2
5.	Darren Sproles	2014-16 (3)	87	39	1,064	12.23	89t	4
6.	Brian Mitchell	2000-02 (3)	117	66	1,369	11.70	76t	2
7.	Frank Reagan	1949-51 (3)	27	NA	304	11.26	42	1
8.	Bosh Pritchard	1942, 1947-51 (6)	91	NA	975	10.71	55t	1
9.	Vai Sikahema	1992-93 (2)	73	30	778	10.66	87t	1
10.	Larry Marshall	1974-77 (4)	104	16	1,086	10.44	48	0
11.	Damaris Johnson	2012-13 (2)	38	35	391	10.29	98t	1

BEST PUNT RETURN AVERAGE, SEASON (min. 15 returns)

	<u>Player</u>	Year	PR	FC	<u>Yds</u>	Avg	Lg	<u>TDs</u>
1.	Steve Van Buren	1944	15	NA	230	(15.33)	55	\bigcirc
2.	Brian Westbook	2003	20	16	306	15.30	84t	2
3.	DeSean Jackson	2009	29	15	441	(15.21)	(85t)	2
4.	Alvin Haymond	1968	15	6	201	13.40	54t	1
5.	Darren Sproles	2014	39	16	506	12.97	82t	2
6.	Reno Mahe	2005	21	9	269	(12.81)	44	0
7.	Frank Reagan	1949	21	NA	266	12.67	42	1
8.	Kelvin Martin	1995	17	10	214	12.59	38	0
9.	Vai Sikahema	1992	40	10	503	12.58	87t	1
10	. Brian Mitchell	2002	46	11	567	12.32	76t	1

(Led NFL)

Led Conference

TOP SINGLE-GAME PUNT RETURN PERFORMANCES

MOST PUNT RETURN YARDS, Game

PIC	PLAYER		YARDS			
1.	Alvin Haymond	10/6/1968 at Redskins	140			
2.	Darren Sproles	12/6/2015 at Patriots	115			
3.	Vai Sikahema	11/22/1992 at NY Giants	111			
4.	Reno Mahe	12/5/2005 vs. Seahawks	108			
5.	DeSean Jackson	9/13/2009 at Panthers	106			
	Ernie Steele	10/25/1942 at Bears	106			
м	ST PUNT RETURN	5, Game				
	PLAYER	GAME	<u>PR</u>			
1.	Larry Marshall	9/18/1977 vs Buccaneers	9			
2.	DeSean Jackson	9/7/2008 vs. Rams	8			
	Evan Cooper	10/26/1986 vs. Chargers	8			
	Vai Sikahema	12/13/1992 at Seahawks	8			
5.	(7 times) last by Re	eno Mahe 12/5/2005 vs. Seahawk	s 7			
BE	BEST PUNT RETURN AVERAGE, Game (min. 3 punt returns)					

BEST PUNT RETURN AVERAGE, Game (min. 3 punt returns)

	<u>PLAYER</u>	GAME	<u>AVG.</u>
1.	Brian Mitchell	11/25/2002 at 49ers	33.0
2.	Darren Sproles	9/27/2015 at NY Jets	29.7
3.	Darren Sproles	9/18/2014 at 49ers	28.7
4.	Darren Sproles	11/10/2014 vs. Panthers	28.3
	Clyde Scott	10/30/1949 at Steelers	28.3

MOST PUNT RETURNS, Career

	PLAYER	RETURNS
1.	Wally Henry	148
2.	DeSean Jackson	131
3.	Brian Mitchell	117
	John Sciarra	117
5.	Bill Bradley	111

MOST PUNT RETURN YARDS, Career

	PLAYER	YARDS
1.	Brian Mitchell	1,369
2.	DeSean Jackson	1,294
3.	Wally Henry	1,231
4.	Larry Marshall	1,086
_		4

5. Darren Sproles......1,064

MOST PUNT RETURN TDs, Career

	<u>PLAYER</u> <u>T</u>	<u>'DS</u>
1.	Darren Sproles	4
	DeSean Jackson	4
3.	Brian Westbrook	2
	Brian Mitchell	2
	Steve Van Buren	2

MOST PUNT RETURNS, Season

	<u>PLAYER (YEAR)</u>	<u>RETURNS</u>
1.	Wally Henry (1981)	54
2.	Rod Harris (1991)	53
	DeSean Jackson (2008)	
4.	Brian Mitchell (2002)	
	Larry Marshall (1977)	

MOST PUNT RETURN YARDS, Season PLAYER (YEAR) YARDS

1.	Brian Mitchell (2002)	
2.	Darren Sproles (2014)506	
3.	Vai Sikahema (1992)	
4.	Larry Marshall (1977)	

MOST PUNT RETURN TDs, Season

	PLAYER (YEAR)	<u>TDS</u>
1.	Darren Sproles (2015)	2
	Darren Sproles (2014)	2
	DeSean Jackson (2009)	2
	Brian Westbrook (2003)	2

LONGEST PUNT RETURNS

PLAYER (GAME)	YARDS
1. Damaris Johnson (12/2/2012 at Cowboys)	98t
2. Darren Sproles (9/27/2015 at Jets)	89t
3. Vai Sikahema (11/22/1992 at Giants)	87t
4. DeSean Jackson (9/13/2009 at Panthers)	85t
5. Brian Westbrook (10/19/2003 at Giants)	84t
6. Darren Sproles (12/6/2015 at Patriots	83t
7. Darren Sproles (9/28/2014 at 49ers)	82t
8. Brian Westbrook (12/21/2003 vs. 49ers)	81t
Tommy McDonald (10/4/1959 vs. Giants)	81t
10. Ernie Steele (10/25/1942 at Bears) (la	iteral) 80t

ALL-TIME REGULAR SEASON KICKOFF RETURNS

ALL-TIME LEADING KICKOFF RETURNERS (min. 25 returns)

	<u>Player</u>	<u>Years</u>	<u>KOR</u>	Yds	<u>Avg</u>	Lg	<u>TDs</u>
1.	Josh Huff	2014-16 (3)	40	1,103	27.58	107t	2
2.	Steve Van Buren	1944-51 (8)	76	2,030	26.71	98t	3
3.	Irv Cross	1961-69 (6)	28	745	26.61	74	0
4.	Timmy Brown	1960-67 (8)	169	4,483	26.53	105t	5
5.	Al Nelson	1965-73 (9)	101	2,625	25.99	78	0
6.	Wilbert Montgomery	1977-84 (8)	32	814	25.44	99t	1
7.	Quintin Demps	2008-09 (2)	58	1,469	25.33	100t	1
8.	Brian Mitchell	2000-02 (3)	131	3,311	25.27	94t	2
9.	Allen Rossum	1998-99 (2)	98	2,427	24.77	89t	1
10.	. Billy Walik	1970-72 (3)	67	1,640	24.48	82	0
11.	Alvin Haymond	1968 (1)	28	677	24.18	98t	1

BEST KICKOFF RETURN AVERAGE, SEASON (min. 1.25 ret/gm)

	<u>Player</u>	<u>Years</u>	KOR	Yds	Avg	Lg	TDs
1.	Al Nelson	1972	25	728	29.12	78	0
2.	Steve Van Buren	1945	13	373	28.69	(98t)	(1)
3.	Timmy Brown	1963	33	945	28.64	100t	1
4.	Timmy Brown	1966	20	562	28.10	93t	(2)
5.	Timmy Brown	1961	(29)	(811)	27.97	(105t)	1
6.	Timmy Brown	1962	30	831	27.70	99t	(1)
7.	Hershel Walker	1994	21	581	27.67	94t	1
8.	Don Stevens	1952	16	433	27.06	51	0
9.	Brian Mitchell	2002	43	1,162	27.02	57	0
10.	Wilbert Montgomery	1977	23	619	26.91	99t	1

Led NFL

Led Conference

TOP SINGLE-GAME KICKOFF RETURN PERFORMANCES

......

8

8

7

MOST KICKOFF RETURN YARDS, Game

	<u>PLAYER</u>	GAME	<u>YARDS</u>	
1.	Derrick Witherspoon	11/24/1996 at Ari. Cardinals	253	
2.	Timmy Brown	11/6/1966 vs. Cowboys	247	
3.	Allen Rossum	11/14/1999 vs. Redskins	222	
4.	Quintin Demps	11/9/2008 vs. Giants	220	
5.	Duce Staley	11/30/1997 vs. Bengals	195	
MOST KICKOFF RETURNS, Game				
	PLAYER	GAME	KOR	
1.	Quintin Demps	11/9/2008 vs. Giants	8	

Allen Rossum	11/21/1999 vs. Colts
Derrick Witherspoon	11/24/1996 at Ari. Cardinals

4.	(5 times)	last by Ellis	Hobbs	9/20/2009 v	s. Saints
----	-----------	---------------	-------	-------------	-----------

BEST KICKOFF RETURN AVERAGE, Game (min. 3 kickoff returns)

		UANE	<u>A10</u>
1.	Timmy Brown	9/22/1963 vs. Cardinals	59.0
2.	Alvin Haymond	9/22/1968 vs. NY Giants	51.0
3.	Timmy Brown	11/6/1966 vs. Cowboys	49.4
4.	Derrick Witherspoon	9/22/1996 at Falcons	48.0
5.	Allen Rossum	11/14/1999 vs. Redskins	44.4

MOST KICKOFF RETURNS FOR A TD, Game

	PLAYER		<u>TDs</u>
1.	Timmy Brown	11/6/1966, 93 & 90 yards vs. Cowboys	2*
	* NFL Record		

MOST KICKOFF RETURNS, Career

	<u>PLAYER</u>	<u>RETURNS</u>
1.	Timmy Brown	169
2.	Brian Mitchell	131
3.	Al Nelson	101
4.	Allen Rossum	
5.	Larry Marshall	

MOST KICKOFF RETURN YARDS, Career

	<u>FLAILN</u>	TANDS
1.	Timmy Brown	4.483

- 2. Brian Mitchell 3,311
- 3. Al Nelson 2,625

MOST KICKOFF RETURN TDs, Career

	<u>FLATER</u> IDS	
1.	Timmy Brown5	
2.	Derrick Witherspoon3	
	Steve Van Buren	
4.	Josh Huff2	
	Brian Mitchell	

MOST KICKOFF RETURNS, Season PLAYER (YEAR) RETURNS

Allen Rossum (1999)54	
Derrick Witherspoon (1996)53	
Quintin Demps (2008)	
Herman Hunter (1985)	
	Derrick Witherspoon (1996)53 Quintin Demps (2008)52

MOST KICKOFF RETURN YARDS, Season PLAYER (YEAR) YARDS

	PLAYER (YEAR)	<u>TDS</u>		
MOST KICKOFF RETURN TDs, Season				
5.	Duce Staley (1997)	1,139		
4.	Brian Mitchell (2002)	1,162		
3.	Derrick Witherspoon (1996)	1,271		
2.	Quintin Demps (2008)	1,314		
1.	Allen Rossum (1999)	1,347		

1. Derrick Witherspoon (1996).....2

YARDS

LONGEST KICKOFF RETURNS PLAYER (GAME)

STARTING QB RECORDS / NFL RECORDS



STARTING QUARTERBACK RECORDS

SIA	RTING QUARTERBACK RECORDS	
Year	<u>Quarterbacks (Record as a starter)</u>	
1956	Bobby Thomason (3-5-1), Adrian Burk (0-3)	20
1957	Thomason (2-5), Sonny Jurgensen (2-3)	20
1958	Norm Van Brocklin (2-9-1)	20
1959	Van Brocklin (7-5)	20
1960	Van Brocklin (10-2)	20
1961	Jurgensen (10-4)	20
1962	Jurgensen (3-9-1), King Hill (0-1)	20
1963	Jurgensen (2-6-1), Hill (0-4-1)	20
1964	Norm Snead (4-6), Hill (1-1), Jack Concannon (1-1)	20
1965	Snead (4-5), Hill (1-4)	20
1966	Snead (5-5), Hill (2-0), Concannon (2-0)	20
1967	Snead (6-7-1)	20
1968	Snead (2-9), Hill (0-2), John Huarte (0-1)	20
1969	Snead (4-8-1), George Mira (0-1)	20
1970	Snead (3-9-1), Rick Arrington (0-1)	20
1971	Pete Liske (5-5), Arrington (1-2-1)	20
1972	John Reaves (0-7), Liske (2-4-1)	
1973	Roman Gabriel (5-8-1)	
1974	Gabriel (4-7), Mike Boryla (3-0)	N
1975	Gabriel (2-7), Boryla (2-3)	Μ
1976	Boryla (3-7), Gabriel (1-3)	7
1977	Ron Jaworski (5-9)	
1978	Jaworski (9-7)	
1979	Jaworski (11-5)	
1980		
1981	Jaworski (10-6)	Lo
1982	Jaworski (3-6)	99
1983	Jaworski (5-11)	' '
1984	Jaworski (5-7-1), Joe Pisarcik (1-2)	
1985	Jaworski (6-6), Randall Cunningham (1-3)	Μ
1986	Jaworski (3-6), Cunningham (1-3-1), Matt Cavanaugh (1-1)	4
1987	Cunningham (7-5), Scott Tinsley (0-3)	
1988	Cunningham (10-6)	
1989	Cunningham (11-5)	M
1990	Cunningham (10-6)	4
1991	Jim McMahon (8-3), Cunningham (1-0), Jeff Kemp (1-1),	
1000	Brad Goebel (0-2)	M
1992 1993	Cunningham (10-5), McMahon (1-0)	2
	Bubby Brister (4-4), Cunningham (4-0), Ken O'Brien (0-4)	
1994 1995	Cunningham (7-7), Brister (0-2) Redney Reste (9-2), Cunningham (1-2)	
1995	Rodney Peete (9-3), Cunningham (1-3)	
1996 1997	Ty Detmer (7-4), Peete (3-2) T. Detmer (2-5), Bobby Hoying (2-3-1), Peete (2-1)	
1997 1998	Hoying (1-6), Koy Detmer (1-4), Peete (1-3)	Μ
1998	$\frac{1}{2} \sum_{i=1}^{n} \frac{1}{2} \sum_{i=1}^{n} \frac{1}$	8

- 1999 Doug Pederson (2-7), Donovan McNabb (2-4), K.Detmer (1-0)
- 2000 McNabb (11-5)

- 001 McNabb (11-5)
- 002 McNabb (7-3), A.J. Feeley (4-1), K.Detmer (1-0)
- 003 McNabb (12-4)
- 004 McNabb (13-2), K.Detmer (0-1)
- 005 McNabb (4-5), Mike McMahon (2-5)
- 006 McNabb (5-5), Jeff Garcia (5-1)
- 007 McNabb (8-6), Feeley (0-2)
- 008 McNabb (9-6-1)
- 009 McNabb (10-4), Kevin Kolb (1-1)
- 010 Vick (8-3), Kolb (2-3)
- 011 Vick (7-6), Vince Young (1-2)
- 012 Vick (3-7), Nick Foles (1-5)
- 013 Vick (2-4), Foles (8-2)
- 014 Foles (6-2), Mark Sanchez (4-4)
- 015 Sam Bradford (7-7), Sanchez (0-2)
- 016 Carson Wentz (4-2)

NFL RECORDS HELD BY AN EAGLE

lost Touchdown Passes, Game

Nick Foles (11/3/2013 at Raiders) and Adrian Burk (10/17/1954 at Redskins); tied with Sid Luckman, Bears (1943); George Blanda, Hou. Oilers (1961); Y.A. Tittle, Giants (1962); Joe Kapp, Vikings (1969); Peyton Manning, Broncos (2013) and Drew Brees, Saints (2015)

ongest Touchdown Pass

9 Ron Jaworski to Mike Quick, (11/10/1985 vs. Falcons) (OT); tied with nine others

lost Interception Returns for TDs, Season

Eric Allen, 1993; tied with Jim Kearney, Chiefs (1972) and Ken Houston, Oilers (1971)

lost Interceptions, Game

Russ Craft (9/24/1950 at Cardinals); tied with 17 others

lost Kickoff Return TDs, Game

Timmy Brown (11/6/1966 vs. Cowboys), 93 and 90 yards; tied with Travis Williams, Packers (1967); Ron Brown, LA Rams (1985); Tyrone Hughes, Saints (1994); Chad Morton, Jets (2002); Devin Hester, Bears (2006); Andre Davis, Texans (2007); and Josh Cribbs, Browns (2009)

lost 50-Plus-Yard Touchdowns, Season

DeSean Jackson (2009); tied with Elroy "Crazy Legs" Hirsch, 8 LA Rams (1951) and Devin Hester, Bears (2007)

ALL-TIME REGULAR SEASON ROOKIE RECORDS

PASSING

MOST ATTEMPTS, Season

1.	Nick Foles, 2012	265
2.	John Reaves, 1972	224
3.		216
4.	-	201
5.	Carson Wentz, 2016	185
6.	Mike Boryla, 1974	102
7.	Foster Watkins, 1940	85
8.	Randall Cunningham, 1985	81
9.	Rick Arrington, 1970	73
	Red Kirkman, 1933	73
МО	IST COMPLETIONS, Season	
1.	Nick Foles, 2012	161
2.		118
3.	John Reaves, 1972	108
4.	Donovan McNabb, 1999	106
5.	Davey O'Brien, 1939	99
6.	Mike Boryla, 1974	60
7.		37
8.	o	34
9.	, ,	33
10.	Matt Barkley, 2013	30
	Brad Goebel, 1991	30
МО	IST YARDS, Season	
1.		1,699
2.	John Reaves, 1972	1,508
3.	Carson Wentz, 2016	1,324
	Davey O'Brien, 1939	1,324
5.	Donovan McNabb, 1999	948
6.	,	580
7.	Foster Watkins, 1940	565
8.	3	548
9.	Sonny Jurgensen, 1957	470
10.	Red Kirkman, 1933	354
МС	IST TD PASSES, Season	
1.		8
	Donovan McNabb, 1999	8
3.	John Reaves, 1972	7
4.	Nick Foles, 2012	6
	Davey O'Brien, 1939	6
6.	Boryla, 1974; Jurgensen, 1957	5
BE	ST COMP. PCT., SEASON (min.)	75 atts.]
1.	Carson Wentz, 2016	63.8
2.	Nick Foles, 2012	60.8
3.	Mike Boryla, 1974	58.8
4.	Davey O'Brien, 1939	49.3
5.	Donovan McNabb, 1999	49.1
Dr		۲ <u>۲</u> -++- ۱
ве 1.	ST QB RATING, SEASON (min. 7 Carson Wentz, 2016	
1. 2.	Nick Foles, 2012	92.7 79.1
z. 3.	Mike Boryla, 1974	78.9
3. 4.	Donovan McNabb, 1999	60.1
4. 5.	John Reaves, 1972	58.4
J.		00.4

atts.)

RUSHING			
MC 1. 2. 3. 4. 5. 6. 7. 8. 9. 10. MC 1. 2.	ST ATTEMPTS, Season Po James (FB), 1972 Keith Byars (FB), 1978 Lee Bouggess (FB), 1970 LeSean McCoy, 2009 Billy Barnes, 1957 James Joseph, 1991 Correll Buckhalter, 2001 Clarence Peaks, 1957 Mike Hogan, 1976 Leroy Keys, 1969 ST YARDS, Season LeSean McCoy, 2009 Correll Buckhalter, 2001 Keith Byars (FB) 1986	182 177 159 155 143 135 129 125 123 121 637 586 577	
4. 5. 6. 7. 8. 9.	Po James (FB), 1972 Bryce Brown, 2012 Mike Hogan (FB), 1976 Billy Barnes, 1957 Clarence Peaks, 1957 Steve Van Buren, 1944 James Joseph, 1991	565 564 561 529 495 444 440	
	ST TOUCHDOWNS, Season	_	
1. 3. 8.	Don Johnson, 1953	5 5 4 4 4 4 4 3 3 3 3 3 3	
	IST RECEPTIONS, Season		
	Keith Jackson (TE), 1988 Jordan Matthews, 2014 DeSean Jackson, 2008 Don Looney (E), 1940 Jeremy Maclin, 2009 Charle Young (TE), 1973 Lee Bouggess (RB), 1970 Reggie Brown, 2005 Victor Bailey, 1993	81 67 62 58 56 55 50 43 41	
	Junior Tautalasati (RB), 1986	41	

Junior Tautalasati (RB), 1986 11. LeSean McCoy (RB), 2009

_ |

M	DST YARDS, Season	
1.	DeSean Jackson, 2008	912
2.	Jordan Matthews, 2014	872
3.	Keith Jackson (TE), 1988	869
4.	Charle Young (TE), 1973	854
5.	Jeremy Maclin, 2009	773
6.	Fred Barnett, 1990	721
7.	Don Looney (E), 1940	707
8.	Calvin Williams, 1990	602
9.	, Reggie Brown, 2005	571
	. Victor Bailey, 1993	545
м	OST TOUCHDOWNS, Season	
1.	Calvin Williams, 1990	9
2.		8
	Fred Barnett, 1990	8
	Bobby Walston (E), 1951	8
5.	Pete Pihos (E), 1947	7
6.		6
	Charle Young (TE), 1973	6
8.		5
9.		4
	Jeremy Maclin (WR), 2009	4
	Many others	4
т	DTAL OFFENSE	
	OST SCRIMMAGE YARDS, Seaso	on
1.	DeSean Jackson (WR), 2008	1,008
2.	LeSean McCoy (RB), 2009	945
3.		878
4.	Jordan Matthews (WR), 2014	872
5.	Keith Jackson (TE), 1988	869
6.	Lee Bouggess (RB), 1970	802
7.		766
8.	Billy Barnes (RB), 1957	741
9.		734
10	. Po James (FB), 1972	721
м	ST TOUCHDOWNS, Season	
	Calvin Williams (WR), 1990	9
2.	Jordan Matthews (WR), 2014	8
	Fred Barnett (WR), 1990	8
	Bobby Walston (E), 1951	8
	Pete Pihos (E), 1947	8
	Mel Bleeker (RB), 1944	8
7.	Charle Young (TE), 1973	7
	Don Johnson (RB), 1953	7
	Steve Van Buren (RB), 1944	7

10. Keith Jackson (TE), 1988

Hal Giancanelli (B), 1953

ALL-TIME REGULAR SEASON ROOKIE RECORDS



	BEST PUNT RETURN AVERAGE, Se	eason
	1. Pat McHugh, 1947, 10 returns	15.69
9.5	2. Steve Van Buren, 1944, 15	15.33
6.0	3. Damaris Johnson, 2012, 22	11.19
5.5	4. Dexter Wynn, 2004, 18	10.78
5.5	5. Don Stevens, 1952, 16	10.75
5.0	6. Jorrick Calvin, 2010, 12	10.42
4.0	7. Ken Keller, 1956, 15	9.73
3.5	8. Bosh Pritchard, 1942, 11	9.73
3.0	9. DeSean Jackson, 2008, 50	8.80
2.0	10. Allen Rossum, 1998, 22	8.50
2.0	11. Art Powell, 1959, 15	8.27
.01	minimum 10 returns, since 19	41
40)	KICKOFF RETURNS	
Q		
		52
		48
		40
	, .	45
	-	44
	· · ·	33
		32
-		32
-	-	32
3		26
		26
		eason
50		1,314
40		1,139
34		1,080
28		1,047
26	5. Brandon Boykin, 2012	1,037
26	-	805
22	-	761
21		692
20		683
20	10. Dion Lewis, 2011	669
on	BEST KICKOFF RETURN AVG, Seas	son
440	1. Josh Huff, 2014, 14 returns	29.64
291	2. Tommy McDonald, 1957, 11	27.64
261	3. Israel Lang, 1964, 13	27.08
250	4. Art Powell, 1959, 14	27.07
230	5. Don Stevens, 1952, 16	27.06
194	6. Wilbert Montgomery, 1977, 23	26.91
187	7. Al Nelson, 1965, 26	26.27
184	8. Quintin Demps, 2008, 52	25.27
181	9. Billy Walik, 1970, 32	25.16
172	10. Allen Rossum, 1998, 44	24.55
	6.0 5.5 5.0 4.0 3.5 3.0 2.0 40) 40) 8 8 8 6 5 5 5 4 4 3 5 5 5 4 4 3 5 5 5 4 4 3 5 5 5 5 4 4 3 5 5 5 5 5 5 5 5 5 5 5 5 5	9.5 2. Steve Van Buren, 1944, 15 6.0 3. Damaris Johnson, 2012, 22 5.5 4. Dexter Wynn, 2004, 18 5.5 5. Don Stevens, 1952, 16 5.0 6. Jorrick Calvin, 2010, 12 4.0 7. Ken Keller, 1956, 15 3.5 8. Bosh Pritchard, 1942, 11 9.0 DeSean Jackson, 2008, 50 2.0 10. Allen Rossum, 1998, 22 2.0 11. Art Powell, 1959, 15 minimum 10 returns, since 19 KICKOFF RETURNS, Season 8 MOST KICKOFF RETURNS, Season 8 1. Quintin Demps, 2008 6 2. Herman Hunter, 1985 5 3. Duce Staley, 1997 5 4. Brandon Boykin, 2012 5 5. Allen Rossum, 1998 6 J.R. Reed, 2004 7 Jorrick Calvin, 2010 8 Billy Walik, 1970 9 Dion Lewis, 2011 10. Ted Dean, 1960 Al Nelson, 1965 MOST KICKOFF RETURN YARDS, S 50 1. Quintin Demps, 2008 20 Duce Staley, 1997 34 Allen Rossum, 1998

24.55 172 10. Allen Rossum, 1998, 44 minimum 10 returns, since 1941

KICKING

MOST FIELD GOALS MADE, Season			
1. Cody Parkey, 2014	32		
2. Paul McFadden, 1984	30		
3. Alex Henery, 2011	24		
4. Tony Franklin, 1979	23		
5. Mark Moseley, 1970	14		
MOST FIELD GOAL ATTEMPTS, Se	eason		
1. Paul McFadden, 1984	37		
2. Cody Parkey, 2014	36		
3. Tony Franklin, 1979	31		
4. Alex Henery, 2011	27		
5. Mark Moseley, 1970	25		
BEST FIELD GOAL PERCENTAGE,	Season		
1. Cody Parkey, 2014, 32-36	88.9		
Alex Henery, 2011, 24-27	88.9		
3. Paul McFadden, 1984, 30-37	81.1		
4. Tony Franklin, 1979, 23-31	74.2		
5. Mark Moseley, 1970, 14-25	56.0		
MOST KICKING POINTS, Season			
1. Cody Parkey, 2014	150		
2. Alex Henery, 2011	118		
3. Paul McFadden, 1984	116		
4. Tony Franklin, 1979	105		
5. Mark Moseley, 1970	67		
PUNTING			
MOST PUNTS, Season			
1. John Teltschik, 1986	108		
2. Tom Hutton, 1995	85		
3. Merritt Kersey, 1974	82		
4. Max Runager, 1979	74		
Bill Bradley, 1969	74		
MOST PUNTING YARDS, Season 1. John Teltschik, 1986	4,493		
 Tom Hutton, 1995 Sav Rocca, 2007 	3,682 3,066		
4. Merritt Kersey, 1974			
-	2,959		
5. Bill Bradley, 1969	2,942		
BEST GROSS PUNTING AVERAGE	, Season		
1. Tom Hutton, 1995, 85	43.32		
2. Chas Henry, 2011, 66	42.88		
3. Sav Rocca, 2007, 73	42.00		
4. John Teltschik, 1986, 108	41.60		
5. Bill Bradley, 1969, 74	39.76		

SUPERLATIVE PERFORMANCES BY ROOKIES

100-YARD RUSHING PERFORMANCES, ROOKIES					
	PLAYER (GAME)	DATE	YDS (ATT-LG-TD)		
1.	Bryce Brown vs. Panthers (L)	11/26/2012	178 (19-65t-2)		
2.	Bryce Brown at Cowboys (L)	12/2/2012	169 (24-39-2)		
3.	Correll Buckhalter vs. Cardinals (L)	10/7/2001	134 (21-37-0)		
4.	Steve Van Buren at Bk. Tigers (W)	11/5/1944	129 (12-70t-2)		
5.	Keith Byars vs. StL. Cardinals (T) OT	12/7/1986	127 (24-32-0)		
6.	Charlie Garner vs. Redskins (W)	10/9/1994	122 (28-12-0)		
7.	Don Johnson at Giants (L)	11/29/1953	121 (13-63t-1)		
8.	Ryan Moats vs. Giants (L) OT	12/11/2005	114 (11-40t-2)		
9.	Charlie Garner at 49ers (W)	10/2/1994	111 (16-28t-2)		
10.	Toy Ledbetter at Bal. Colts (W)	10/15/1950	107 (23-14-1)		
11.	Mike Hogan vs. Seahawks (W)	12/12/1976	104 (19-18-0)		
	Bosh Pritchard at Bk. Dodgers (W)	11/15/1942	104 (14-26-0)		
13.	Wilbert Montgomery vs. Jets (W)	12/18/1977	103 (22-27-2)		
14.	Mike Hogan vs. Redskins (L) OT	9/27/1976	100 (22-32-0)		
	Don Johnson vs. Bal.Colts (W)	11/15/1953	100 (11-66t-2)		

100-YARD RECEIVING PERFORMANCES, ROOKIES

	PLAYER (GAME)		(REC, TD)
1.	Don Looney at Redskins (L)	12/1/1940	180 (14, 0)
2.	Hank Baskett vs. Falcons (W)	12/31/2006	177 (7, 1)
3.	Jeremy Maclin at Cowboys (L)	1/9/2010 - NFC-WC	146 (7,1)
4.	Jeremy Maclin vs. Buccaneers (W)	10/11/2009	142 (6,2)
	Keith Jackson at Bears (L)	12/31/1988 - NFC-D	142 (7,0)
6.	Jordan Matthews vs. Panthers (W)	11/10/2014	138 (7, 2)
7.	Don Looney at Cle. Rams (L)	9/22/1940	129 (8, 2)
8.	Clyde Scott at Redskins (W)	11/13/1949	127 (4,1)
9.	Herman Hunter vs. LA Rams (W)	10/13/1985	120 (6,1)
10.	Fred Meyer at Redskins (L)	11/1/1942	119 (4, 0)
11.	,	10/21/1951	118 (6, 2)
	Don Looney at Packers (L)	9/15/1940	115 (8, 1)
	Fred Barnett vs. Vikings (W)	10/15/1990	114 (4, 1)
	Charle Young (TE) at Cowboys (L)	11/18/1973	113 (4, 1)
15.	Hank Baskett vs. Cowboys (W)	10/8/2006	112 (3, 1)
	Fred Barnett at Bills (L)	12/2/1990	112 (2, 1)
	Charle Young (TE) at 49ers (L)	12/2/1973	112 (6, 1)
	DeSean Jackson at Cowboys (L)	9/15/2008	110 (6, 0)
19.	Fred Barnett vs. Packers (W)	12/16/1990	108 (5, 0)
	Charle Young (TE) vs. Patriots (W)	11/4/1973	108 (8, 2)
	Pete Pihos vs. Packers (W)	12/14/1947	108 (4, 1)
	Jordan Matthews at Packers (L)	11/16/2014	107 (5, 1)
	DeSean Jackson vs. Rams (W)	9/7/2008	106 (6, 0)
	Jordan Matthews at Giants (W)	12/28/2014	105 (8, 1)
25.	Charle Young (TE) at Redskins (L)	12/16/1973	104 (5, 1)

LONGEST RUSHING TDs, ROOKIES PLAYER (GAME) 1 Herman Hunter (11/24/1985 at Cowboys)

1.	Herman Hunter (11/24/1985 at Cowboys)
2.	John Brewer (10/4/1952 vs. Giants)
3.	Steve Van Buren (11/5/1944 at Brooklyn Tigers) 70t
	John Kusko (11/22/1936 vs. Bears)70t
5.	LeSean McCoy (11/1/2009 vs. Giants)66t
	Don Johnson (11/15/1953 vs. Baltimore Colts)66t
	Bryce Brown (12/26/2012 vs. Panthers)65t
	Don Johnson (11/29/1953 at Giants)63t
9.	Ryan Moats (12/18/2005 at Rams)59t
10.	Ken Keller (10/14/1956 at Steelers)51t

YARDS

7/+

LONGEST KICKOFF RETURNS, ROOKIES

	PLAYER	DATE	YARDS	
1.	Josh Huff vs. Titans (W)	11/23/2014	107t	
2.	Quintin Demps at Ravens (L)	11/23/2008	100t	
3.	Wilbert Montgomery vs. Giants (W)	12/11/1977	99t	
4.	Steve Van Buren vs. Giants (T)	11/12/1944	97t	
	Bosh Pritchard at Redskins (L)	11/1/1942	97t	
6.	Art Powell vs. Giants (W)	10/4/1959	95	
7.	Andre Waters vs. Redskins (W)	11/18/1984	89t	
8.	Wendell Smallwood at Redskins (L)	10/16/2016	86t	
9.	Billy Walik at Packers (L)	10/25/1970	82	
10.	Jim Castiglia vs. Redskins (L)	10/19/1941	72	
LONGEST PUNT RETURNS, ROOKIES				

_					
	PLAYER	DATE	YARDS		
1.	Damaris Johnson at Cowboys (L)	12/2/2012	98t		
2.	Clyde Scott at Steelers (W)	10/30/1949	70t		
3.	Pat McHugh at Boston Yanks (L)	11/23/1947	69t		
4.	DeSean Jackson vs. Redskins (L)	10/5/2008	68t		
5.	Bob Shann vs. Lions (L)	12/19/1965	63t		
6.	Ernie Steele at NY Giants (L)	10/11/1942	62		
7.	DeSean Jackson vs. Rams (W)	9/7/2008	60		
8.	Art Powell vs. Steelers (W)	10/11/1959	58t		
9.	Don Stevens vs. Redskins (W)	11/9/1952	56t		
10.	Steve Van Buren vs. Boston Yanks	(W)10/22/1944	55t		

TOP PASSING PERFORMANCES, ROO	OKIES
PLAYER (GAME)	<u>YARDS</u>

1.	Nick Foles (12/9/2012 at Buccaneers)
2.	Nick Foles (12/23/2012 vs. Redskins)
3.	Carson Wentz (9/25/2016 vs. Steelers)
4.	Davey O'Brien (11/12/1939 vs. Packers)
5.	Carson Wentz (9/11/2016 vs. Browns) - first start 278
	PLAYER (GAME) COMPLETIONS
1.	Nick Foles (12/23/2012 vs. Redskins)
	Nick Foles (12/9/2012 at Buccaneers)
3.	Carson Wentz (9/25/2016 vs. Steelers)23
	Mike Boryla (12/8/1974 at NY Giants)
5.	Carson Wentz (9/11/2016 vs. Browns) - first start22
	Nick Foles (12/2/2012 at Cowboys)
	Nick Foles (11/11/2012 vs. Cowboys) 22
	PLAYER (GAME) TOUCHDOWNS
1.	Donovan McNabb (1/2/2000 vs. StL. Rams)
	Sonny Jurgensen (11/24/1957 vs. Redskins)
3.	many times

LONGEST RECEIVING TDs, ROOKIES PLAYER (GAME)

1.	Fred Barnett (12/2/1990 at Bills)	ot
2.	Hank Baskett (12/31/2006 vs. Falcons)	't
3.	Hank Baskett (10/8/2006 vs. Cowboys)	ťt
4.	Kenny Jackson (10/21/1984 vs. NY Giants)	t
5.0	Charle Young (11/18/1973 at Cowboys)	It
6. I	1el Bleeker (10/22/1944 vs. Boston Yanks)	it
7. (Glen Young (11/6/1983 vs. Cowboys)	t
8. (Clyde Scott (11/13/1949 at Redskins)	lt

YARDS

ALL-TIME 300-YARD PASSING PERFORMANCES

Data			10/0//0/		(2.20.27/ / 1
<u>Date</u> 9/25/16	<u>Player/Opponent/Result</u> Carson Wentz* vs. Steelers (W)	<u>Att-Cmp-Yd-TD-INT</u> 31-23-301-2-0	10/24/04 9/26/04	Donovan McNabb at Browns (W) OT Donovan McNabb at Lions (W)	43-28-376-4-1 42-29-356-2-0
1/3/16	Sam Bradford at Giants (W)	38-30-320-2-1	9/12/04	Donovan McNabb vs. Giants (W)	36-26-330-4-0
12/26/15	Sam Bradford vs. Redskins (L)	56-37-380-1-0	11/16/03	Donovan McNabb vs. Giants (W)	30-24-314-2-0
12/20/15	Sam Bradford vs. Cardinals (L)	41-28-361-2-2	11/2/03	Donovan McNabb at Falcons (W)	33-21-312-1-0
10/11/15	Sam Bradford vs. Saints (W)	45-32-333-2-2	9/9/01	Donovan McNabb vs. Rams (L)	48-32-312-2-1
9/14/15	Sam Bradford at Falcons (L)	52-36-336-1-2	12/10/00	Donovan McNabb at Browns (W)	36-23-390-4-0
12/20/14	Mark Sanchez at Redskins (L)	50-37-374-2-1	10/1/00	Donovan McNabb vs. Falcons (W)	44-30-311-2-1
11/23/14	Mark Sanchez vs. Titans (W)	43-30-307-1-2	11/30/97	Bobby Hoying vs. Bengals (W)	42-26-313-4-1
11/16/14	Mark Sanchez at Packers (L)	44-26-346-2-2	11/24/96	Ty Detmer at Cardinals (L)	38-21-322-0-1
11/10/14	Mark Sanchez vs. Panthers (W)	37-20-332-2-0	11/10/96	Ty Detmer vs. Bills (L)	44-26-315-2-1
10/26/14	Nick Foles at Cardinals (L)	62-36-411-2-2	10/27/96	Ty Detmer vs. Panthers (W)	38-23-342-1-1
9/21/14	Nick Foles vs. Redskins (W)	41-27-325-3-0	12/24/94	Bubby Brister at Bengals (L)	37-26-325-1-0
9/15/14	Nick Foles at Colts (W)	37-21-331-1-1	12/4/94	R. Cunningham vs. Cowboys (L)	46-29-327-2-1
9/7/14	Nick Foles vs. Jaguars (W)	45-27-322-2-1	10/24/94	R. Cunningham vs. Oilers (W)	24-13-310-2-1
12/15/13	Nick Foles at Vikings (L)	48-30-428-3-1	9/12/94	R. Cunningham vs. Bears (W)	36-24-311-3-0
11/3/13	Nick Foles at Raiders (W)	28-22-406-7-0	9/4/94	R. Cunningham at Giants (L)	39-20-344-2-0
9/15/13	Michael Vick vs. Chargers (L)	36-23-428-2-0	1/3/94	Bubby Brister at 49ers (W) OT	43-26-350-3-1
12/23/12	Nick Foles* vs. Redskins (L)	48-32-345-1-1	9/19/93	R. Cunningham vs. Redskins (W)	39-25-360-3-2
12/9/12	Nick Foles* at Buccaneers (W)	51-32-381-2-0	12/13/92	R. Cunningham at Seahawks (W) OT	44-27-365-0-1
10/14/12	Michael Vick vs. Lions (L)	46-28-311-2-2	11/10/91	Jim McMahon at Browns (W)	43-26-341-3-1
9/16/12	Michael Vick vs. Ravens (W)	32-23-371-1-2	12/18/89	R. Cunningham at Saints (L)	39-19-306-2-2
9/9/12	Michael Vick at Browns (W)	56-29-317-2-4	10/2/89	R. Cunningham at Bears (L)	62-32-401-1-4
1/1/12	Michael Vick vs. Redskins (W)	39-24-335-3-1	9/17/89	R. Cunningham at Redskins (W)	46-34-447-5-1
11/27/11	Vince Young vs. Patriots (L)	48-26-400-1-1	12/31/88	<u>R. Cunningham at Bears (L)</u>	54-27-407-0-3
10/9/11	Michael Vick at Bills (L)	40-26-315-2-4	11/6/88	R. Cunningham vs. Rams (W)	39-22-323-3-0
10/2/11	Michael Vick vs. 49ers (L)	46-30-416-2-1	10/10/88	R. Cunningham vs. Giants (W)	41-31-369-3-0
12/2/10	Michael Vick vs. Texans (W)	33-22-302-2-1	11/29/87	R. Cunningham at Patriots (W) OT	31-18-314-2-1
11/28/10	Michael Vick at Bears (L)	44-29-333-2-1	10/11/87	Scott Tinsley at Cowboys (L)	34-24-338-3-0
11/15/10	Michael Vick at Redskins (W)	28-20-333-4-0	12/15/85	Ron Jaworski at Chargers (L)	48-29-334-1-3
10/17/10	Kevin Kolb vs. Falcons (W)	29-23-326-3-1	12/1/85	Ron Jaworski vs. Vikings (L)	42-23-320-2-1
12/27/09	Donovan McNabb vs. Broncos (W)	35-20-322-3-1	11/3/85	Ron Jaworski at 49ers (L)	48-24-394-1-3
12/20/09	Donovan McNabb vs. 49ers (W)	36-21-306-1-2	10/20/85	Ron Jaworski vs. Cowboys (W)	35-22-380-1-0
11/15/09	Donovan McNabb at Chargers (L)	55-35-450-2-1	12/16/84	Joe Pisarcik at Falcons (L)	46-24-334-1-0
9/27/09	Kevin Kolb vs. Chiefs (W)	34-24-327-2-0	10/28/84	Ron Jaworski vs. Cardinals (L)	38-22-340-2-3
9/20/09	Kevin Kolb vs. Saints (L)	51-31-391-2-3	11/27/83	Ron Jaworski at Redskins (L)	36-19-333-3-1
1/18/09	Donovan McNabb at Cardinals (L)	47-28-375-3-1	9/11/83	Ron Jaworski vs. Redskins (L)	37-24-326-1-2
1/4/09	<u>Donovan McNabb at Vikings (W)</u> Donovan NcNabb at Bengals (T) O	34-23-300-1-1	9/19/82 9/12/82	Ron Jaworski at Browns (W) Ron Jaworski vs. Redskins (L) OT	41-25-334-2-1
11/16/08 11/2/08	Donovan McNabb at Seahawks (W		10/18/81		38-27-371-2-0
9/7/08	Donovan McNabb vs. Rams (W)) 43-28-349-2-1 33-21-361-3-0	12/21/80	Ron Jaworski at Vikings (L) Ron Jaworski at Cowboys (L)	44-29-330-2-2 30-18-331-1-0
12/30/07	Donovan McNabb vs. Railis (W) Donovan McNabb vs. Bills (W)	41-29-345-1-1	11/9/80	Ron Jaworski at Saints (W)	32-21-323-3-0
11/25/07	A.J. Feeley at Patriots (L)	42-27-345-3-3	12/16/73	Roman Gabriel at Redskins (L)	39-22-302-1-1
10/28/07	Donovan McNabb at Vikings (W)	36-23-333-1-0	12/2/73	Roman Gabriel at 49ers (L)	55-28-322-2-1
9/23/07	Donovan McNabb vs. Lions (W)	26-21-381-4-0	10/14/73	Roman Gabriel at Cardinals (W)	45-29-379-3-0
12/31/06	A.J. Feeley vs. Falcons (W)	33-22-321-3-0	9/19/71	Pete Liske at Bengals (L)	40-20-301-2-3
12/4/06	Jeff Garcia vs. Panthers (W)	39-21-312-3-0	9/28/69	Norm Snead vs. Steelers (W)	30-22-335-5-1
10/22/06	Donovan McNabb at Buccaneers (11/19/67	Norm Snead vs. Saints (W)	27-19-309-4-2
10/8/06	Donovan McNabb vs. Cowboys (W		10/22/67	Norm Snead at Cardinals (L)	32-16-321-2-2
9/17/06	Donovan McNabb vs. Giants (L) 01		9/17/67	Norm Snead vs. Redskins (W)	27-18-301-2-0
9/10/06	Donovan McNabb at Texans (W)	35-24-314-3-1	12/5/65	Norm Snead vs. Cowboys (L)	43-20-320-0-1
11/6/05	Donovan McNabb at Redskins (L)	35-22-304-1-1	11/14/65	Norm Snead vs. Redskins (W)	28-21-311-0-1
10/2/05	Donovan McNabb at Chiefs (W)	48-33-369-3-1	11/7/65	Norm Snead at Browns (L)	36-18-362-3-2
9/25/05	Donovan McNabb vs. Raiders (W)	52-30-365-2-1	10/17/65	King Hill at Giants (L)	41-23-321-3-4
9/18/05	Donovan McNabb vs. 49ers (W)	29-23-342-5-0	12/13/64	Norm Snead at Cardinals (L)	31-15-301-3-2
2/6/05	<u>Donovan McNabb vs. Patriots (L)</u>	51-30-357-3-3	10/13/63	Sonny Jurgensen at Redskins (W)	29-17-315-4-2
12/5/04	Donovan McNabb vs. Packers (W)	43-32-464-5-0	9/15/63	Sonny Jurgensen vs. Steelers (T)	26-16-322-3-2
11/15/04	Donovan McNabb at Cowboys (W)	27-15-345-4-0	12/16/62	Sonny Jurgensen at Cardinals (L)	34-15-419-5-3
			•		

* - denotes rookie

ALL-TIME 300-YARD PASSING PERFORMANCES

Date	Player/Opponent/Result	Att-Cmp-Yd-TD-INT
10/1/61	Sonny Jurgensen vs. Cardinals (L)	36-24-399-3-2
11/16/58	Norm Van Brocklin vs. Cardinals(W	/) 29-19-318-2-1
10/1/55	Bobby Thomason vs. Redskins (L)	37-25-349-4-0
11/28/54	Adrian Burk vs. Redskins (W)	28-17-345-5-1
12/13/53	Bobby Thomason vs. Browns (W)	35-23-331-3-0
11/15/53	Bobby Thomason vs. Colts (W)	37-18-329-3-5
11/8/53	Bobby Thomason vs. Giants (W)	44-22-437-4-1
12/1/40	Davey O'Brien at Redskins (L)	60-33-316-1-0

* - denotes rookie <u>Underline</u> - denotes playoff game

M	OST 300-YARD PASSING GAMES, Career
1.	Donovan McNabb
2.	Randall Cunningham 13
3.	Ron Jaworski
4.	Michael Vick
	Sonny Jurgensen
	includes playon games
M	OST 300-YARD PASSING GAMES, Season
1.	Sam Bradford (2015) 5
	Donovan McNabb (2004)5
	Sonny Jurgensen (1961)
4.	Mark Sanchez (2014)
	Nick Foles (2014)
	Randall Cunningham (1994)
	Ron Jaworski (1985)
	*regular season only
	regular season only
CC	DNSECUTIVE 300-YARD PASSING GAMES
1.	Sam Bradford (2015)
	Mark Sanchez (2014) 3
	Nick Foles (2014)
	Michael Vick (2011-12)
	Donovan McNabb (2005)
M	OST 400-YARD PASSING GAMES, Career
1.	Nick Foles
	Michael Vick
	Randall Cunningham 3
	Sonny Jurgensen 3
5.	Donovan McNabb 2
	*includes playoff games
м	OST 400-YARD PASSING GAMES, Season
1.	Nick Foles (2013)
	Randall Cunningham (1989)
	Sonny Jurgensen (1961)
	*regular season only

100-100-300 PERFORMANCES IN SAME GAME 100-vd. Rusher (vards)

100-yd. Receiver (yards)

<u>Date</u>	<u>100-yd. Rusher (yards)</u>	<u>100-yd.</u>
9/23/07 vs. Det.	Brian Westbrook (110)	Kevin C
10/22/06 at TB	Brian Westbrook (101)	Brian W
10/1/00 vs. Atl.	Brian Mitchell (105)	Torrand
12/13/92 at Sea.	Herschel Walker (111)	Fred Ba
11/29/87 at NE	Anthony Toney (123)	Mike Qu
11/7/65 at Cle.	Timmy Brown (186)	Pete Re
11/25/62 vs. Dal.	Timmy Brown (107)	Pete Re
11/15/53 vs. Bal.	Don Johnson (100)	Pete Pił

Curtis (221), Brian Westbrook (111) Vestbrook (113) ce Small (122) arnett (161) uick (121) etzlaff (151) etzlaff (113), Tommy McDonald (108) ihos (118), Bobby Walston (110)

300-yd. Passer (yards)

Donovan McNabb (381) Donovan McNabb (302) Donovan McNabb (311) Randall Cunningham (365) Randall Cunningham (314) Norm Snead (362) Sonny Jurgensen (342) Bobby Thomason (329)

ALL-TIME 100-YARD RUSHING PERFORMANCES



* - denotes rookie

ALL-TIME 100-YARD RUSHING PERFORMANCES

Date	Player/Opponent/Result	<u>Att-Yds-LG-TD</u>	11/27/49 Steve Van Buren vs. Steelers (W) 27-205-41-0
10/25/81	Wilbert Montgomery vs. Buccaneers (W)	22-119-12-1	11/20/49 Steve Van Buren vs. NY Bulldogs (W) 35-174-38-2
9/17/81	Wilbert Montgomery at Bills (W)	27-125-15-0	10/30/49 Steve Van Buren at Steelers (W) 17-103-31-2
9/13/81	Wilbert Montgomery vs. Patriots (W)	18-137-41-0	10/23/49 Bosh Pritchard vs. Redskins (W) 11-128-77-1
1/11/81	<u>Wilbert Montgomery vs. Cowboys (W)</u>	26-194-55-1	10/3/49 Steve Van Buren at Lions (W) 33-135-12-2
9/14/80	Wilbert Montgomery at Vikings (W)	20-169-72t-2	11/21/48 Steve Van Buren vs. Redskins (W) 29-171-21-1
12/2/79	Wilbert Montgomery vs. Lions (W)	22-108-20-1	11/14/48 Steve Van Buren vs. Boston Yanks (W) 16-137-28-0
11/25/79	Leroy Harris at Packers (W)	9-137-80-0	11/7/48 Steve Van Buren at Giants (W) 25-143-20-2
11/18/79	Wilbert Montgomery vs. Cardinals (W)	26-118-52-0	10/31/48 Steve Van Buren at Steelers (W) 22-109-21-1
11/12/79	Wilbert Montgomery at Cowboys (W)	25-127-37t-1	11/2/47 Steve Van Buren at Redskins (W) 17-138-37-2
11/4/79	Wilbert Montgomery vs. Browns (L)	30-197-62t-1	10/19/47 Steve Van Buren at Steelers (L) 21-133-45-0
10/14/79	Wilbert Montgomery at Cardinals (W)	25-117-13-1	10/5/47 Steve Van Buren vs. Giants (W) 16-105-28-0
10/7/79	Wilbert Montgomery vs. Redskins (W)	22-127-24-3	11/24/46 Steve Van Buren vs. Redskins (L) 25-130-58-0
9/23/79	Wilbert Montgomery at Giants (W)	29-126-12-0	12/9/45 Steve Van Buren vs. Boston Yanks (W) 22-100-29-3
12/17/78	Wilbert Montgomery vs. Giants (W)	25-130-47-2	12/2/45 Steve Van Buren at Giants (L) 19-100-32-2
12/17/78	Mike Hogan vs. Giants (W)	22-100-18-0	11/18/45 Steve Van Buren vs. Steelers (W) 19-107-24-2
12/3/78	Wilbert Montgomery at Vikings (L)	24-115-36-1	11/11/45 Steve Van Buren vs. Giants (W) 19-129-28-2
10/15/78	Wilbert Montgomery vs. Redskins (W)	25-125-24-1	11/5/44 Steve Van Buren* at Tigers (W) 12-129-70-2
10/1/78	Wilbert Montgomery at Colts (W)	25-144-14-1	11/28/43 Jack Hinkle at Redskins (W) 26-117-14-1
9/24/78	Wilbert Montgomery vs. Dolphins (W)	25-111-12-0	11/21/43 Jack Hinkle vs. Lions (W) 13-132-56-1
9/17/78	Wilbert Montgomery at Saints (W)	18-104-19-0	11/15/42 Bosh Pritchard* at Dodgers (W) 14-104-26-0
12/18/77	Wilbert Montgomery* vs. Jets (W)	22-103-27-2	9/13/36 Swede Hanson vs. Giants (W) 15-107-NA-0
10/9/77	Herb Lusk at Giants (W)	17-117-70-2	11/11/34 Swede Hanson vs. Dodgers (L) 17-118-NA-0
12/12/76	Tom Sullivan vs. Seahawks (W)	23-121-26-2	11/6/34 Swede Hanson vs. Reds (W) 18-190-NA-2
12/12/76	Mike Hogan* vs. Seahawks (W)	19-104-18-0	9/16/34 Swede Hanson at Packers (L) 13-116-NA-1
9/27/76	Mike Hogan* vs. Redskins (L) OT	22-100-32-0	
11/25/73	Tom Sullivan vs. Giants (W)	32-156-27-1	* - denotes rookie
10/7/73	Tom Sullivan at Bills (L)	26-155-30-0	<u>Underline</u> - denotes playoff game
10/7/73	Norm Bulaich at Bills (L)	13-104-20-0	
9/23/73	Tom Sullivan at Giants (T)	18-100-14-1	
12/21/69	Cyril Pinder at 49ers (L)	25-128-29-1	
12/7/69	Tom Woodeshick vs. Redskins (L)	20-102-21-0	MOST 100-YARD RUSHING GAMES, Career
11/16/69	Tom Woodeshick vs. Rams (L)	25-130-21-1	1. Wilbert Montgomery
12/8/68	Tom Woodeshick vs. Saints (W)	18-122-30-1	2. LeSean McCoy
9/22/68	Tom Woodeshick vs. Giants (L)	15-129-54-1	3. Brian Westbrook
10/29/67	Tom Woodeshick vs. Cowboys (W)	20-101-26-1	4. Steve Van Buren 19
10/8/67	Tom Woodeshick at Falcons (W)	20-129-41-1	5. Duce Staley
12/18/66	Tom Woodeshick at Redskins (W)	27-105-21-2	*includes playoff games
12/4/66 10/23/66	Jack Concannon vs. Steelers (W) Timmy Brown at Giants (W)	15-129-29-1 21-100-24-0	
9/18/66	Izzy Lang vs. Falcons (W)	16-114-39-1	MOST 200-YARD RUSHING GAMES, Career
11/28/65	Timmy Brown at Cardinals (W)	18-180-43-1	1t. LeSean McCoy, Duce Staley and Steve Van Buren 1
11/7/65	Timmy Brown at Browns (L)	16-186-54-1	
11/22/64	Earl Gros vs. Cardinals (L)	21-103-22-0	MOST 100-YARD RUSHING GAMES, Season
11/15/64	Earl Gros at Cowboys (W)	16-118-47-0	1. Wilbert Montgomery (1981)
10/18/64	Ollie Matson at Giants (W)	19-100-54-2	2. LeSean McCoy (2013)
10/11/64	Timmy Brown at Redskins (L)	14-101-36-2	Wilbert Montgomery (1979)
10/4/64	Timmy Brown vs. Steelers (W)	16-116-33-0	4. LeSean McCoy (2011)
10/4/64	Earl Gros vs. Steelers (W)	19-129-47-0	Brian Westbrook (2007)
11/25/62	Timmy Brown vs. Cowboys (W)	17-107-22-2	Brian Westbrook (2006)
10/23/60	Clarence Peaks at Browns (W)	13-102-57-0	Ricky Watters (1996)
11/1/59	Bill Barnes vs. Redskins (W)	13-163-61-1	Wilbert Montgomery (1978)
10/25/59	Bill Barnes at Cardinals (W)	23-111-22-2	*regular season only
11/29/53	Don Johnson* at Giants (L)	13-121-63-1	
11/15/53	Don Johnson* vs. Colts (W)	11-100-66-2	
12/2/51	Frank Ziegler at Redskins (W)	20-136-28-0	
11/19/50	Frank Ziegler vs. Cardinals (L)	18-113-52-0	
11/12/50	Steve Van Buren at Redskins (W)	23-108-23-1	
10/15/50	Toy Ledbetter* at Colts (W)	23-107-14-1	
10/7/50	Frank Ziegler vs. Rams (W)	17-106-38-1	
12/18/49	<u>Steve Van Buren at Rams (W)</u>	31-196-49-0	

ALL-TIME 100-YARD RECEIVING PERFORMANCES

Date	Player/Opponent/Result	<u>Yds (Rec, TD)</u>	9/27/09	DeSean Jackson vs. Chiefs (W)	149 (6, 1)
9/25/16	Darren Sproles (RB) vs. Steelers (W)	128 (6, 1)	9/27/09	Brent Celek (TE) vs. Chiefs (W)	104 (8, 1)
9/11/16	Jordan Matthews vs. Browns (W)	114 (7, 1)	9/20/09	Brent Celek (TE) vs. Saints (L)	104 (8, 0)
1/3/16	Zach Ertz (TE) at Giants (W)	152 (9, 0)	9/20/09	DeSean Jackson vs. Saints (L)	101 (4, 1)
	Zach Ertz (TE) vs. Redskins (L)	122 (13, 0)	1/18/09	Kevin Curtis at Cardinals (L)	122 (4, 0)
	Jordan Matthews vs. Redskins (L)	104 (6, 1)	12/15/08	Jason Avant vs. Browns (W)	101 (5, 0)
12/20/15	Jordan Matthews vs. Cardinals (L)	159 (8, 1)	11/2/08	Brent Celek (TE) at Seahawks (W)	131 (6, 0)
11/15/15	Brent Celek (TE) vs. Dolphins (L)	134 (4, 0)	9/15/08	DeSean Jackson* at Cowboys (L)	110 (6, 0)
11/8/15	Jordan Matthews at Cowboys (W)	133 (9, 1)	9/7/08	Hank Baskett vs. Rams (W)	102 (2, 1)
9/14/15	Jordan Matthews at Falcons (L)	102 (10, 0)	9/7/08	DeSean Jackson* vs. Rams (W) - first start	106 (6, 0)
	Jordan Matthews* at Giants (W)	105 (8, 1)	9/7/08	Greg Lewis vs. Rams (W)	104 (5, 0)
	Zach Ertz (TE) at Redskins (L)	115 (15, 0)	12/2/07	Kevin Curtis vs. Seahawks (L)	111 (6, 1)
	Jeremy Maclin at Cowboys (W)	108 (8, 0)	10/28/07	Reggie Brown at Vikings (W)	105 (8, 0)
	Jordan Matthews* at Packers (L)	107 (5, 1)	10/14/07	Kevin Curtis at Jets (W)	121 (5, 1)
	Jordan Matthews* vs. Panthers (W)	138 (7, 2)	9/23/07	Kevin Curtis vs. Lions (W)	221 (11, 3)
	Brent Celek (TE) vs. Panthers (W)	116 (5, 0)	9/23/07	Brian Westbrook (RB) vs. Lions (W)	111 (5, 1)
11/2/14 10/26/14	Jeremy Maclin at Texans (W)	158 (6, 2)	1/13/07	Westbrook also 14-110-2TDs rushing Donté Stallworth at Saints (L)	100 (2-1)
9/21/14	Jeremy Maclin at Cardinals (L) Jeremy Maclin vs. Redskins (W)	187 (12, 2) 154 (8, 1)	12/31/06	Hank Baskett* vs. Falcons (W)	100 (3, 1) 177 (7, 1)
9/15/14	Darren Sproles (RB) at Colts (W)	152 (7, 0)	12/4/06	Donté Stallworth vs. Panthers (W)	111 (4, 1)
12/15/13	DeSean Jackson at Vikings (L)	195 (10, 1)	11/12/06	Donté Stallworth vs. Redskins (W)	139 (6, 1)
11/10/13	Riley Cooper at Packers (W)	102 (3, 2)	10/22/06	Brian Westbrook (RB) at Bucs (L)	113 (7, 1)
11/3/13	DeSean Jackson at Raiders (W)	150 (5, 1)	,,	Westbrook also 13-101-0TDs rushing	
11/3/13	Riley Cooper at Raiders (W)	139 (5, 3)	10/15/06	Reggie Brown at Saints (W)	121 (6, 1)
10/13/13	Riley Cooper at Buccaneers (W)	120 (4, 1)	10/8/06	Hank Baskett* vs. Cowboys (W)	112 (3, 1)
10/6/13	DeSean Jackson at Giants (W)	132 (7, 1)	9/24/06	Reggie Brown at 49ers (Ŵ)	106 (5, 0)
9/15/13	DeSean Jackson vs. Chargers (L)	193 (9, 1)	9/17/06	L.J. Smith (TE) vs. Giants (L) OT	111 (7, 0)
9/15/13	LeSean McCoy (RB) vs. Chargers (L)	114 (5, 0)	9/10/06	Donté Stallworth at Texans (W)	141 (6, 1)
9/9/13	DeSean Jackson at Redskins (W)	104 (7, 1)	10/30/05	Terrell Owens at Broncos (L)	154 (3, 1)
12/23/12	Jeremy Maclin vs. Redskins (L)	116 (8, 1)	10/2/05	Terrell Owens at Chiefs (W)	171 (11, 1)
12/9/12	Jason Avant at Buccaneers (W)	133 (7, 0)	9/25/05	Brian Westbrook (RB) vs. Raiders (W)	140 (6, 1)
12/9/12	Jeremy Maclin at Buccaneers (W)	104 (9, 1)	9/18/05	L.J. Smith (TE) vs. 49ers (W)	119 (9, 1)
11/5/12	DeSean Jackson at Saints (L)	100 (3, 1)	9/18/05	Terrell Owens vs. 49ers (W)	143 (5, 2)
10/14/12	Jeremy Maclin vs. Lions (L)	130 (6, 1)	9/12/05	Terrell Owens at Falcons (L)	112 (7, 0)
9/16/12	Brent Celek (TE) vs. Ravens (W) DeSean Jackson vs. Ravens (W)	157 (8, 0)	2/6/05	Terrell Owens vs. Patriots (L)	122 (9, 0)
9/16/12 1/1/12	Jeremy Maclin vs. Redskins (W)	114 (7, 0) 105 (8, 0)	12/5/04 12/5/04	Terrell Owens vs. Packers (W) Brian Westbrook (RB) vs. Packers (W)	161 (8, 1) 156 (11, 3)
	Brent Celek (TE) vs. Jets (W)	156 (5, 1)	12/3/04	Todd Pinkston vs. Redskins (W)	106 (5, 0)
11/27/11	Jason Avant vs. Patriots (L)	110 (8, 1)	11/15/04	Terrell Owens at Cowboys (W)	134 (6, 3)
10/16/11	Jeremy Maclin at Redskins (W)	101 (5, 0)		Terrell Owens vs. Ravens (W)	101 (8, 1)
10/9/11	Jason Avant at Bills (L)	139 (9, 0)		Terrell Owens at Browns (W) OT	109 (4, 2)
10/2/11	DeSean Jackson vs. 49ers (L)	171 (6, 0)	10/24/04	Todd Pinkston at Browns (W) OT	100 (6, 0)
9/18/11	Jeremy Maclin at Falcons (L)	171 (13, 2)	10/17/04	Terrell Owens vs. Panthers (W)	123 (4, 0)
9/11/11	DeSean Jackson at Rams (W)	102 (6, 1)	10/3/04	Terrell Owens at Bears (W)	110 (8, 1)
12/12/10	DeSean Jackson at Cowboys (W)	210 (4, 1)	9/26/04	Terrell Owens at Lions (W)	107 (6, 1)
11/21/10	Jeremy Maclin vs. Giants (W)	120 (9, 0)	12/21/03	Todd Pinkston vs. 49ers (L) OT	121 (5, 1)
11/7/10	DeSean Jackson vs. Colts (W)	109 (7, 1)	9/22/02	Antonio Freeman vs. Cowboys (W)	118 (6, 1)
10/17/10	Jeremy Maclin vs. Falcons (W)	159 (7, 2)	9/16/02	James Thrash at Redskins (W)	107 (6, 1)
10/3/10	LeSean McCoy (RB) vs. Redskins (L)	110 (12, 0)	12/30/01	James Thrash vs. Giants (W)	143 (7, 1)
9/26/10	DeSean Jackson at Jaguars (W)	153 (5, 1)	12/22/01	Duce Staley (RB) at 49ers (L)	103 (9, 0)
9/19/10	DeSean Jackson at Lions (W)	135 (4, 1)	9/23/01	James Thrash at Seahawks (W)	165 (10, 2)
1/9/10	Jeremy Maclin* at Cowboys (L)	146 (7, 1)	12/10/00	Chad Lewis (TE) at Browns (W)	100 (5, 0)
12/27/09	Brent Celek (TE) vs. Broncos (W)	121 (4, 1)	10/1/00	Torrance Small vs. Falcons (W)	122 (4, 1)
12/20/09	DeSean Jackson vs. 49ers (W)	140 (6, 1) 178 (6, 1)	10/31/99	Torrance Small vs. Giants (L) OT	119 (4, 1) 122 (7, 0)
12/13/09 11/22/09	DeSean Jackson at Giants (W) DeSean Jackson at Bears (W)	178 (6, 1) 107 (8, 1)	11/30/97 11/23/97	Irving Fryar vs. Bengals (W)	122 (7, 0) 116 (7, 1)
11/22/09	Jason Avant at Chargers (L)	156 (8, 0)	11/23/97	Irving Fryar vs. Steelers (W) Irving Fryar vs. 49ers (L)	138 (9, 0)
10/11/09	Jeremy Maclin* vs. Buccaneers (W)	142 (6, 2)	10/12/97	Irving Fryar at Jaguars (L)	124 (10, 3)
10/11/0/	serency machine vo. Duccuncero (W)	·+2 (0, 2)	10,12,77		124 (10, 0)

* - denotes rookie

ALL-TIME 100-YARD RECEIVING PERFORMANCES

Date Place Doponent Result Tab. Rec., LD 97.49 Mike Guick a Boards L.C. 101 11 102 101 101 101 102 <t< th=""><th>Data</th><th></th><th></th><th></th><th>Miles Quiele et Ciente (L)</th><th>1/7(0,1)</th></t<>	Data				Miles Quiele et Ciente (L)	1/7(0,1)
12/17/95 Calvin Williams vs. Cardinals (W) 105 (7, 1) 11/2/98 Heide Nucley & Redskins (L) 128 (4,0) 11/2/95 Fred Barnett vs. Concos (W) 105 (7, 0) 11/2/78 Mike Quick R Schedskins (L) 120 (7, 1) 11/2/46 Fred Barnett vs. Contrainals (W) 173 (11, 2) 10/2/24 Kalve Quick Ns. Convboys (L) 123 (13, 2) 10/2/47 Fred Barnett vs. Contrainals (W) 122 (4, 0) Y11/84 Mike Quick Vs. Cardinals (L) 133 (4, 0) 10/2/47 Fred Barnett vs. Dears (W) 102 (4, 0) Y11/84 Mike Quick vs. Redskins (L) 106 (4, 1) 11/2/93 Fred Barnett vs. Bears (W) 102 (4, 0) Y11/84 Harold Carrnichael at Browns (W) 100 (6, 0) 11/2/93 Fred Barnett vs. Broncos (W) 103 (1, 0) 11/9/81 Harold Carrnichael at Porkins (L) 106 (8, 1) 11/2/93 Herschel Walker (RB) at Redskins (W) 183 (10, 0) 11/9/81 Harold Carrnichael at Porkins (W) 103 (1, 0) 11/2/92 Fred Barnett vs. Senoncos (W) 102 (2, 1) 10/1/81 Harold Carrnichael at Vikings (W) 13 (1, 0) 11/2/92 Fred Barnett	<u>Date</u> 12/20/05	Player/Opponent/Result	Yds (Rec, TD)	9/2/84	Mike Quick at Giants (L)	147 (8, 1) 102 (5, 0)
11/12/95 Fred Barnett vs. Bronces (W) 105 [7, 0) 11/2/83 Mike Quick xs. Cowbeys (L) 120 [7, 1] 11/2/47 Fred Barnett vs. Cardinals (W) 172 [11, 2] 10/2/83 Mike Quick xs. Cardinals (L) 133 [4, 0) 10/2/47 Fred Barnett vs. Dirus (W) 187 [5] 192 [7] 192 [7] 133 [4, 0) 10/2/47 Cardin Williams at 47ers (W) 122 [7, 0) 91/183 Mike Quick xs. Bronces [W] 152 [4] 11/2/197 Barnett vs. Berser (W) 102 [4, 0) 91/183 Mike Quick at Bronces [W] 109 [4, 1) 12/12/97 Harschel Walker [RB] vs. Bits [L] 109 [1, 1) 91/193 Haroid Carrnichael at Revens IM 100 [4, 0) 12/12/97 Herschel Walker [RB] vs. Bits [L] 109 [1, 1) 91/193 Haroid Carrnichael vs. Cowbrys [L] 151 [5] 12/13/92 Fred Barnett at Senabawks [W] 0T 161 [6] 10/1/81 Wither Junck at Parket Vs. Bronces [W] 102 [5] 11/1/81 Haroid Carrnichael at Vikings [L] 132 [7] 12/13/92 Fred Barnett at Senabawks [W] 0T 161 [6] 12/14/80 Charles Smith 4 seastat Vikings (L] 133 [8], 0						
12/2/4/4 Cakim Williams at Bengals [L] 12/2 (a) 11/4/83 Mike Quick vs. Corwbays [L] 12/2 (a) 10/2/4/4 Fred Barnett vs. Corinals [W] 173 (1) 12/2 (a) 11/2 (a) 10/2/4/4 Fred Barnett vs. Corinals [W] 187 (5) 19/2 (a) 11/2 (a) 10/2/4/4 Fred Barnett vs. Bears [W] 102 (a) 9/11/83 Mike Quick vs. Cardinals [L] 106 (a) 12/19/92 Cakim Williams at Cotts [W] 109 (a) 9/11/83 Mike Quick vs. Redskins [L] 106 (b) 12/2/93 Herschel Walker [RB] vs. Bills [L] 109 (1) 9/17/82 Handd Carmichael at Enrawns [W] 101 (b) 12/2/93 Herschel Walker [RB] vs. Bills [L] 109 (1) 9/17/82 Handd Carmichael vs. Coroboys [L] 151 [S) 12/3/92 Fred Barnett at Seathwalks [W] 161 (a) 10/17/841 Handd Carmichael vs. Coroboys [L] 151 [S) 12/3/92 Fred Barnett vs. Bronce [W] 108 (2 11/17/80 Charles Smith vs. Cardinals [W] 133 (b) 11/1/179 Fred Barnett vs. Bronce [W] 108 (2 11/17/80 Charles Smith vs. Cardinals [W] 134 (b						
11/4/94 Fred Barnett vs. Cardinals (W) 173 (11, 2) 10/2/49 Nike Quick xs. Cardinals (L) 133 (6, 0) 10/2/44 Catvin Williams at 49ers (W) 122 (9, 0) 9/18/83 Mike Quick xs. Cardinals (L) 106 (A, 1) 17/2/44 Fred Barnett vs. Bears (W) 102 (A) 9/11/83 Mike Quick xs. Redskins (L) 106 (A, 1) 17/2/93 Herschel Walker (RB) vs. Bills (L) 109 (A) 11/17/181 Harold Carmichael at Redskins (W) 100 (A) 17/2/93 Herschel Walker (RB) vs. Bills (L) 109 (11, 0) 11/17/181 Harold Carmichael at Acdinals (W) 103 (A) 17/2/93 Catvin Williams vs. Redskins (W) 101 (1/17/181 Harold Carmichael at Acdinals (W) 103 (A) 17/2/92 Fred Barnett at Sainta (M) 102 (S, 1) 12/1/490 Charles Smith at Saints (W) 134 (7, 0) 17/2/97 Fred Barnett at Sainta (W) 102 (S, 1) 12/1/490 Charles Smith at Saints (W) 134 (7, 0) 17/2/97 Fred Barnett at Sainta (W) 102 (S, 1) 12/1/490 Charles Smith at Saints (W) 134 (7, 0) 17/2/97 Fred Barnett at Saints (W) 102 (S,						
10/24/94 Fred Barnett vs. Dilers [W] 187 [5, 11 9/25/83 Mike Quick ks. Cardinals [L] 133 [6, 0] 9/12/94 Fred Barnett vs. Bears [W] 102 [8, 0] 9/11/83 Mike Quick ks. Redskins [L] 106 [4, 1] 12/19/93 Catvin Williams at Cotts [W] 107 [6, 0] 9/11/83 Mike Quick ks. Redskins [L] 108 [9, 0] 12/19/93 Catvin Williams at Cotts [W] 108 [6, 1] 11/28/82 Harald Carmichael at Barows [W] 100 [6, 0] 11/28/93 Herschel Walker [RB] at Redskins [W] 103 [10, 0] 11/9/84 Harald Carmichael at Cardinals [W] 101 [5, 1] 12/13/92 Fred Barnett at Seahnskins [W] 102 [2, 1] 11/1/148 Harald Carmichael Vs. Coroboys [L] 107 [8, 1] 12/13/92 Fred Barnett at Seahnskins [W] 102 [5, 1] 12/1/460 Charles Smith at Saints [W] 133 [7, 0] 11/10/91 Fred Barnett at Seanns [W] 108 [1, 8] 19/12/10 Parald Sarmichael at Cardinals [W] 133 [7, 0] 11/10/91 Fred Barnett at Seanns [W] 108 [1, 1] 12/2/10 Parald Sarmichael at Saints [W] 133 [1, 0] 11/10/197 Fred						
10/274 Catvin Williams at 49ers (W) 122 (9, 0) 9/18/33 Mike Duick xer, Redskins (L) 106 (4, 1) 1/3/4 James Joseph (RB) at 49ers (W) 0T 109 (6, 0) 9/11/43 Harold Carmichael xer, Redskins (L) 108 (9, 0) 1/2/19/93 Acriw Williams at Cotts (W) 109 (1, 1) 109 (1, 1) 109 (1, 1) 109 (1, 1) 109 (1, 1) 109 (1, 1) 109 (1, 1) 109 (1, 1) 101 (1, 1) 100 (1, 0) 103 (1, 1) 100 (1, 0) 103 (1, 1) 100 (1, 0) 103 (1, 1) 100 (1, 0) 103 (1, 1) 100 (1, 0) 103 (1, 1) 100 (1, 0) 103 (1, 1) 100 (1, 0) 103 (1, 1) 100 (1, 0) 103 (1, 1) 100 (1, 0) 103 (1, 1) 100 (1, 0) 103 (1, 1) 100 (1, 0) 103 (1, 1) 100 (1, 1) 103 (1, 1)						
9/12/9 Fred Barnett vs. Bears [W] 102 (9, 0) 9/11/83 Hirke Quick vs. Redskins [L] 106 (4, 1) 12/19/93 Cakim Williams at Colts [W] 105 (6, 1) 11/28/92 Harold Carmichael at Redskins [L] 109 (6, 1) 12/19/93 Herschel Walker [RB] vs. Bills [L] 109 (11) 9/19/93 Cakim Williams vs. Redskins [W] 103 (10, 0) 11/28/92 Harold Carmichael at Carlinals [W] 103 (5, 1) 11/28/93 Herschel Walker [RB] vs. Bills [W] 102 (4, 2) 10/18/81 Harold Carmichael at Vikings [L] 143 (10, 1) 12/13/93 Fred Barnett at Saints [W] 102 (4, 2) 10/18/81 Harold Carmichael at Vikings [L] 143 (10, 1) 12/13/92 Fred Barnett at Carlinals [W] 102 (4, 2) 10/18/81 Hint Simit M 133 (10, 0) 12/17/94 Fred Barnett at Carlinals [W] 103 (5, 2) 11/2/480 Charles Smith at Seahawks [W] 107 (13, 1) 11/10/191 Fred Barnett at Carlinals [W] 108 (5, 2) 11/2/800 Charles Smith at Seahawks [W] 103 (5, 2) 11/10/191 Fred Barnett at Carlinals [W] 108 (5, 0) 11/2/7/80 Harold Carmichael at Vik						
1/2/92 James Joseph (RB) at Øers (W) OT 109 (6, 0) 9/11/83 Harold Carmichael at Redskins (L) 108 (9, 0) 1/2/1/293 Herschet Walker (RB) vs. Bills (L) 109 (11) 9/19/82 Harold Carmichael at Redskins (L) 100 (6, 0) 1/2/2/93 Herschet Walker (RB) vs. Bills (L) 109 (11) 109 (11) 107 (11) 107 (11) 107 (11) 100 (11) 107 (11) 117 (11)					Mike Quick vs. Redskins (L)	
12/12/93 Herschel Walker (RB) at Reskins (M) 109 (11,0) 9/19/94 Harold Carmichael at Browns (M) 100 (6, 0) 11/28/93 Ered Barnett at Seahawks (W) 181 (8, 3) 11/1/81 Harold Carmichael at Vikings (L) 151 (5, 1) 12/13/92 Fred Barnett at Seahawks (W) OT 161 (9, 0) 10/18/81 Harold Carmichael at Vikings (L) 143 (10, 1) 9/20/92 Fred Barnett at Seahawks (W) OT 161 (9, 0) 10/18/81 Wilbert Montgomery (RB) at Vikings (L) 133 (10, 1) 9/20/92 Cardinals (W) 102 (5, 1) 12/14/80 Charles Smith At Saints (W) 197 (5, 1) 9/17/92 Fred Barnett at Seahawks (W) 197 (8, 0) Charles Smith At Saints (W) 197 (5, 1) 11/17/91 Fred Barnett at Gardinals (W) 198 (5, 0) 9/27/80 Raoid Carmichael at Cardinals (L) 198 (5, 0) 11/17/91 Fred Barnett at Cowboys (W) 111 (6, 1) 9/17/780 Haroid Carmichael at, Factons (L) 127 (9, 0) 9/17/91 Keith bayrs (RB) at Packers (W) 111 (1, 1) 9/17/78 Haroid Carmichael at Vikings (L) 116 (5, 2) 12/16/90 Fred Barnett 'w, Nikings (W) 114 (1, 1) 10/27/78 Haroid Carmichael at Vikings (1/3/94			9/11/83	Harold Carmichael vs. Redskins (L)	
11/28/93 Herschel Walker (RB) at Redskins (W) 103 (10, 0) 11/4/21 Harold Carmichael at Cardinals (W) 103 (10, 0) 9/19/93 Cadvin Williams vs. Redskins (W) 101 [19, 0) 10/18/81 Harold Carmichael at Cardinals (W) 101 [19, 0) 12/13/92 Fred Barnett at Seahawks (W) OT 161 [19, 0) 10/18/81 Harold Carmichael at Cardinals (W) 134 [17, 0) 9/20/92 Calvin Williams vs. Broncos (W) 102 [1, 1) 12/14/80 Charles Smith at Seahawks (M) 109 [5, 0) 9/13/92 Fred Barnett at Cardinals (W) 138 [2, 1] 1/2/100 Charles Smith at Seahawks (M) 109 [5, 0) 11/10/91 Fred Barnett at Cardinals (W) 108 [6, 0) 9/22/90 Harold Carmichael vs. Bencos [W] 116 [1, 0) 9/15/91 Fred Barnett at Ownboy (W) 111 [1, 1) 9/10/74 Harold Carmichael vs. Bencos [W] 116 [5, 0) 12/16/90 Fred Barnett vs. Packers (W) 108 [5, 0) 11/19/74 Harold Carmichael vs. Bencos [L] 128 [2, 1] 12/16/90 Fred Barnett vs. Packers (W) 111 [1, 1] 12/24/78 Charlie Smith at Scions [L] 127 [2, 0] 9/15/91 Fred Barnett vs. Packers (W) 108 [5, 0] 12/14/78 <td>12/19/93</td> <td>Calvin Williams at Colts (W)</td> <td>105 (6, 1)</td> <td>11/28/82</td> <td>Harold Carmichael at Redskins (L)</td> <td>109 (6, 1)</td>	12/19/93	Calvin Williams at Colts (W)	105 (6, 1)	11/28/82	Harold Carmichael at Redskins (L)	109 (6, 1)
9/19/93 Calvin Williams vs. Redskins (W) 181 (8, 3) 11/1/181 Harold Carmichael at Vikings (L) 197 (8, 1) 12/13/92 Fred Barnett at Seahawks (W) OT 161 (9, 0) 10/18/81 Wilbert Montgomery (RB) at Vikings (L) 143 (10, 1) 9/20/92 Fred Barnett at Seahawks (W) OT 161 (9, 0) 10/18/81 Wilbert Montgomery (RB) at Vikings (L) 143 (10, 1) 9/20/92 Fred Barnett at Cardinals (W) 108 (5, 2) 11/7/80 Charles Smith at Saints (W) 109 (5, 1) 11/10/91 Fred Barnett at Browns (W) 164 (8, 0) 9/27/97 Harold Carmichael vs. Broncos (W) 108 (5, 0) 9/15/91 Fred Barnett at Cowboys (W) 111 (1, 1) 9/17/91 Harold Carmichael vs. Factons (L) 127 (9, 0) 9/17/91 Keith Byars (RB) at Packers (W) 111 (8, 1) 12/27/80 Freid Barnett at Cowboys (W) 111 (1, 1) 12/16/79 Harold Carmichael vs. Factons (L) 126 (7, 1) 12/16/90 Freed Barnett at Browns (W) 108 (5, 0) 11/17/78 Harold Carmichael vs. Factons (L) 108 (5, 0) 12/21/90 Freed Barnett ws. Vikings (W) 114 (1, 1) 10/27/78 <	12/12/93	Herschel Walker (RB) vs. Bills (L)		9/19/82	Harold Carmichael at Browns (W)	100 (6, 0)
1/2/93 Ered Barnett 2 Seahavks (W) OT 102 [4, 2] 10/18/81 Harold Carmichael 4 Vikings [L] 109 [1, 11/17/92] 1/2/39/2 Fred Barnett 2 Seahavks (W) OT 161 [9, 0] 10/18/81 Miber Montgomery (RB) at Vikings (L) 134 [7, 0] 9/20/92 Cakim SWilliams vs. Broncos (W) 109 [5, 1] 12/14/80 Charles Smith at Seahavks (W) 109 [5, 1] 11/17/91 Fred Barnett 4. Cardinats (W) 198 [2, 0] 9/22/97 Charles Smith at Seahavks (W) 109 [5, 0] 11/17/91 Fred Barnett 4. Drowns (W) 164 [8, 1] 9/72/90 Harold Carmichael vs. Bears (W) 111 [6, 2] 9/15/91 Fred Barnett 4. Drowhs (W) 111 [6, 1] 12/2/78 Harold Carmichael vs. Bears (W) 111 [6, 2] 12/15/90 Fred Barnett * Bills [L] 112 [2, 1] 10/27/78 Harold Carmichael at Giants (W) 105 [5, 0] 12/21/90 Fred Barnett * Bills [L] 122 [2, 1] 10/27/78 Harold Carmichael at Redskins [L] 106 [4, 1] 10/25/90 Keith Byars (RB) vs. Gotts [L] 131 [2, 0] 11/97/78 Harold Carmichael at Redskins [L] 106 [4, 1] 10/26/90						
12/13/92 Fred Barnett at Seahawks (W) 0T 161 [9.0] 10/18/81 Wilbert Montgomery (RB) at Vikings (L) 143 [10, 1] 9/20/92 Calvin Williams vs. Broncos (W) 102 [5, 1] 12/14/80 Charles Smith at Seahawks (W) 109 [5, 1] 9/13/92 Fred Barnett at Cardinals (W) 108 [6, 0] 22/810 Harcud Carmichael ta Seahawks (W) 109 [5, 1] 11/17/91 Fred Barnett as Bengals (W) 108 [6, 0] 22/810 Harcud Carmichael vs. Broncos (W) 135 [3, 1] 9/12/91 Fred Barnett as Browns (W) 146 [8, 1] 9/7/80 Harcud Carmichael vs. Broncos (W) 135 [3, 1] 9/12/91 Kred Barnett vs. Bealers (W) 111 [7, 1] 9/10/91 Harcud Carmichael vs. Bears (M) 111 [6, 1] 12/2/90 Fred Barnett vs. Packers (W) 111 [8, 1] 12/2/78 Harcud Carmichael vs. Falcons (L) 127 [6, 0] 12/2/90 Fred Barnett vs. Packers (W) 108 [5, 0] 11/19/78 Harcud Carmichael vs. Cardinals [L] 106 [7, 1] 12/2/90 Fred Barnett vs. Wikings (W) 128 [8, 0] 10/22/78 Harcud Carmichael vs. Cardinals [L] 106 [7, 1] 12/2/90 Keith Byrs (RB) vs. Coits (L) 133 [12, 0] 11/19/78						
9/20/92 Fred Barnett vs. Broncos [W) 102 [5, 1] 12/14/80 Charles Smith vs. Cardinals [W] 132 [7, 0] 9/20/92 Cavin Williams vs. Broncos [W] 108 [5, 2] 11/9/80 Charles Smith at Seahawks [W] 109 [5, 1] 11/11/91 Fred Barnett vs. Bengals [W] 108 [6, 0] 9/28/80 Hardd Carmichel vs. Bengals [L] 108 [5, 0] 11/10/91 Fred Barnett at Cavboys [W] 114 [6, 0] 9/2/87 Hardd Carmichel vs. Bears [W] 115 [5, 1] 9/15/91 Fred Barnett Cowboys [W] 111 [7, 1] 9/10/79 Hardd Carmichel vs. Bears [W] 108 [5, 0] 17/5/91 Fred Barnett vs. Packers [W] 116 [5, 0] 12/3/78 Hardd Carmichel vs. Cardinals [L] 106 [7, 0] 12/21/690 Fred Barnett vs. Packers [W] 108 [5, 0] 12/3/78 Hardd Carmichel vs. Cardinals [L] 106 [7, 0] 12/25/90 Keith Byars [RB] vs. Giats [W] 128 [8, 0] 10/22/78 Kith Krepfe [TE] at Cowboys [L] 100 [4, 1] 10/25/90 Keith Byars [RB] vs. Giats [W] 131 [2, 0] 11/17/74 Charle Somith vs. Cardinals [L] 106 [7, 0] 12/218/8 Keith Byar						
9/20/92 Calvin Williams vs. Broncos (W) 108 [5, 2] 11/9/80 Charles Smith at Saints (M) 109 [5, 1] 9/13/92 Fred Barnett at Cardinals (W) 193 [8, 2] 11/2/80 Charles Smith at Saints (M) 109 [5, 1] 11/11/91 Fred Barnett at Browns (W) 166 [6, 0] 9/28/80 Harold Carmichael at Cardinals (L) 108 [5, 0] 9/15/91 Fred Barnett at Cowboys (W) 111 [7, 1] 9/16/91 Harold Carmichael vs. Bears (W) 111 [6, 1] 9/15/91 Keith Byars (RB) at Packers (W) 111 [7, 1] 9/10/79 Harold Carmichael vs. Falcons (L) 115 [4, 2] 12/21/90 Fred Barnett *0: Nkings (L) 116 [5, 0] 11/19/78 Harold Carmichael at Vikings (L) 115 [4, 2] 12/21/90 Fred Barnett *0: Nkings (W) 118 [8, 0] 10/22/78 Harold Carmichael at Giants (W) 105 [5, 0] 10/15/90 Keith Byars (RB) vs. Colts [L] 133 [12, 0] 11/9/75 Harold Carmichael at Redskins (L) 110 [4, 1] 10/2/89 Keith Byars (RB) at Saints (W) 108 [8, 0] 12/8/74 Harold Carmichael at Redskins (L) 100 [4, 1] 10/17/76 Ke						
9/13/92 Fred Barnett at Cardinals [W] 193 [8, 2] 11/2/80 Charles Smith at Seahawks [W] 109 [5, 1] 11/10/91 Fred Barnett vs. Bengals (W] 108 [6, 0] 9/28/80 Harold Carmichael vs. Broncos [W] 135 [3, 1] 9/22/91 Roy Green vs. Steelers (W] 114 [6, 0] 12/23/79 Harold Carmichael vs. Facons [L] 127 [7, 0] 9/15/91 Fred Barnett at Cowboys (W] 111 [8, 1] 12/24/78 Charles Smith at Falcons [L] 108 [7, 0] 9/15/91 Fred Barnett* vs. Packers (W) 118 [8, 0] 12/37/8 Harold Carmichael vs. Falcons [L] 108 [7, 0] 12/16/90 Fred Barnett* vs. Packers (W) 108 [5, 0] 11/19/78 Harold Carmichael at Vikings [L] 116 [5, 0] 12/27/90 Fred Barnett* vs. Sings (W) 114 [4, 1] 10/22778 Keith Kreen [El vs. Casking [L] 126 [7, 1] 10/15/90 Fred Barnett* vs. Vikings (W) 114 [4, 1] 10/22778 Keith Kreen [El vs. Casking [L] 136 [2, 0] 12/47/8 Harold Carmichael at Redskins [L] 106 [4, 1] 10/21/99 Keith Byars [RB] at Saints (L] 109 [6, 0] 12/87/4 Charles Smith vs. Cardinals [L] 103 [8, 0] 10/27/98 Keith By						
11/17/91 Fred Barnett vs. Bengals (W) 108 (6, 0) 9/28/80 Harold Carmichael at Cardinals (L) 108 (5, 0) 11/10/91 Fred Barnett at Browns (W) 146 (8, 1) 9/7/80 Harold Carmichael vs. Broncos (W) 135 (3, 1) 9/12/91 Roy Green vs. Steelers (W) 111 (7, 1) 9/10/77 Harold Carmichael vs. Factons (L) 127 (9, 0) 11/16/11 Keith Pars (RB) at Packers (W) 111 (8, 1) 12/24/78 Harold Carmichael vs. Factons (L) 126 (7, 1) 12/16/90 Fred Barnett* at Bills (L) 112 (2, 1) 10/29/78 Harold Carmichael at Wings (L) 115 (4, 2) 12/2/90 Fred Barnett* at Bills (L) 112 (2, 1) 10/29/78 Harold Carmichael at Redskins (L) 106 (4, 1) 11/2/90 Fred Barnett* at Bills (L) 108 (5, 0) 10/29/78 Harold Carmichael at Redskins (L) 106 (4, 1) 10/29/70 Keith Byars (RB) vs. Cotts (L) 133 (12, 0) 10/29/74 Charle Somith vs. Cardinals (L) 100 (4, 1) 10/21/89 Keith Byars (RB) at Redskins (W) 130 (8, 0) 12/16/73 Charle Somith vs. Cardinals (L) 101 (7, 0) 10/21/89 Keith Byars (RB) at Redskins (W) 130 (8, 0) 12/16/73 <td< td=""><td></td><td></td><td></td><td></td><td></td><td></td></td<>						
11/10/91 Fred Barnett at Browns (W) 146 (8, 1) 9/7/80 Harold Carmichael vs. Broncos (W) 135 (3, 1) 9/22/91 Roy Green vs. Stelers (W) 114 (6, 0) 12/23/79 Harold Carmichael vs. Falcons (L) 111 (6, 2) 9/15/91 Fred Barnett at Cowboys (W) 111 (7, 1) 9/10/79 Harold Carmichael vs. Falcons (L) 108 (7, 0) 12/16/90 Fred Barnett* vs. Packers (W) 108 (5, 0) 11/19/78 Harold Carmichael at Vikings (L) 105 (5, 0) 12/2/90 Fred Barnett* vs. Dackers (W) 108 (5, 0) 11/19/78 Harold Carmichael at Giants (W) 105 (5, 0) 12/2/90 Fred Barnett* vs. Kikings (W) 128 (8, 0) 10/22/78 Keith Mars (RB) vs. Goats (L) 133 (12, 0) 11/9/75 Charles Smith vs. Cardinals (L) 100 (4, 1) 9/30/90 Keith Byars (RB) at Saints (L) 109 (6, 0) 12/8/74 Charle Young (TE) at Comboys (L) 103 (8, 1) 10/2/89 Keith Byars (RB) at Saints (W) 126 (12, 3) 12/16/73 Harold Carmichael at Redskins (L) 100 (4, 5) 10/2/89 Keith Byars (RB) at Redskins (W) 126 (1, 2) 12/16/73 Harold Carmicha						
9/12/91 Roy Green vs. Steelers (M) 114 (6, 0) 12/22/79 Harold Carmichael vs. Bears (M) 111 (6, 2) 9/15/91 Fred Barnett at Cowboys (M) 111 (7, 1) 9/10/71 Keith Byars (RB) at Packers (W) 111 (8, 1) 12/24/79 Harold Carmichael vs. Falcons (L) 108 (7, 0) 1/5/91 Keith Jackson (TE) vs. Redskins (L) 116 (5, 0) 12/2/78 Harold Carmichael at Giants (W) 105 (5, 0) 12/2/40 Fred Barnett' vs. Packers (W) 108 (5, 0) 11/19/78 Harold Carmichael at Giants (W) 106 (7, 0) 12/2/90 Fred Barnett' vs. Vikings (W) 114 (4, 1) 10/20/78 Keith Krepfle (TE) at Cowboys (L) 100 (4, 1) 10/15/90 Keith Byars (RB) us. Cotts (L) 133 (12, 0) 11/97/75 Charle Young (TE) at Gants (L) 103 (9, 1) 10/2/89 Cris Carter at Bears (L) 113 (8, 0) 11/17/74 Charle Young (TE) at Gadskins (L) 101 (7, 0) 9/17/89 Keith Byars (RB) at Redskins (W) 120 (1, 1) 12/16/73 Harold Carmichael at Redskins (L) 101 (4, 0) 9/17/89 Keith Byars (RB) at Redskins (W) 120 (6, 1) 12/16/73 Harold Carmichael at Gadskins (L) 101 (4, 0) 9/17/89						
9/15/91 Fred Barnett at Cowboys (W) 111 [7, 1] 9/10/79 Harold Carmichael vs. Falcons [L] 127 [9, 0] 9/1/91 Keith Byars (RB] at Packers (W) 111 [8, 1] 12/24/78 Chartie Smith at Falcons [L] 108 [7, 0] 12/1/90 Fred Barnett* vs. Packers (W) 108 [5, 0] 12/378 Harold Carmichael at Vikings (L) 115 [4, 2] 12/2/90 Fred Barnett* at Bills [L] 112 [2, 1] 10/22/78 Keith Krepfle [TE] at Cowboys (L) 100 [4, 1] 10/15/90 Fred Barnett* at Bills [L] 112 [2, 1] 10/22/78 Keith Krepfle [TE] at Cowboys [L] 100 [4, 1] 10/15/90 Fred Barnett* vs. Vikings (W) 114 [4, 1] 10/30/77 Harold Carmichael vs. Cardinals [L] 102 [7, 0] 9/30/90 Keith Byars [RB] at Saints [L] 109 [6, 0] 12/8/74 Charle Young [TE] at Giants [W) 103 [8, 0] 10/2/89 Keith Byars [RB] at Redskins [W] 130 [8, 0] 11/17/74 Charle Young [TE] at Redskins [L] 101 [7, 0] 9/17/89 Keith Byars [RB] at Redskins [W] 130 [8, 0] 12/16/73 Charle Young* [TE] at Redskins [L] 104 [5, 1] 12/23/88						
9/1/19 Keith Byars (RB) at Packers (W) 111 (B, 1) 12/2/178 Chartie Smith at Falcons (L) 108 (7, 0) 1/5/91 Keith Jackson (TE) vs. Redskins (L) 116 (5, 0) 11/19/78 Harold Carmichael at Giants (W) 105 (5, 0) 12/2/00 Fred Barnett* at Bills (L) 112 (2, 1) 10/29/78 Harold Carmichael at Solves (L) 100 (4, 1) 11/15/90 Keith Byars (RB) vs. Giants (W) 128 (8, 0) 10/22/78 Keith Carmichael at Redskins (L) 116 (4, 1) 10/15/90 Keith Byars (RB) vs. Colts (L) 133 (12, 0) 11/9775 Charles Smith vs. Cardinals (L) 102 (7, 0) 12/18/98 Keith Byars (RB) at Saints (L) 109 (6, 0) 12/8/74 Charle Young (TE) at Giants (W) 103 (9, 1) 10/2/89 Cris Carter at Bears (L) 113 (8, 0) 11/1774 Charle Young (TE) at Giants (W) 103 (9, 0) 9/17/89 Keith Jackson (TE) at Redskins (W) 120 (12, 3) 12/16/73 Harold Carmichael at Redskins (L) 111 (4, 0) 11/17/18 Mike Quick vs. Seahawks (W) 140 (6, 1) 12/16/73 Harold Carmichael at Redskins (L) 104 (7, 0) 11/18/18						
1/5/91 Keith Jackson (TE) vs. Redskins [L] 116 [5, 0] 12/3/78 Harold Carmichael at Vikings [L] 115 [4, 2] 12/16/90 Fred Barnett* vs. Packers (M) 108 [5, 0] 11/19/78 Harold Carmichael vs. Cardinals [L] 112 [2, 7] 12/2/90 Fred Barnett* vs. Vikings (M) 128 [8, 0] 10/22/78 Keith Krepfle [TE] at Cowboys [L] 100 [4, 1] 10/15/90 Keith Byars (RB) vs. Giants (W) 128 [8, 0] 10/22/78 Keith Krepfle [TE] at Cowboys [L] 100 [4, 1] 9/30/90 Keith Byars (RB) at Saints [L] 103 [8, 0] 11/9775 Charle Somith vs. Cardinals [L] 102 [7, 0] 10/2/89 Keith Byars (RB) at Saints [L] 109 [6, 0] 12/18/74 Charle Young (TE] vs. Cardinals [L] 101 [7, 0] 9/17/89 Keith Jackson (TE] at Redskins (W] 130 [8, 0] 12/16/73 Harold Carmichael vs. Jets [W] 146 [5, 1] 12/31/88 Keith Jackson (TE] at Redskins (W] 130 [8, 0] 12/2/16/73 Harold Carmichael vs. Falcons [L] 101 [4, 0] 10/10/88 Keith Jackson (TE] at Redskins [L] 103 [8, 0] 12/2/16/73 Harold Carmichael vs. Falcons [L] 112 [6, 1]						
12/16/90 Fred Barnett* vs. Packers (W) 108 (5, 0) 11/19/78 Harold Carmichael at Giants (W) 105 (5, 0) 12/2/90 Fred Barnett* at Bills (L) 112 (2, 1) 10/29/78 Harold Carmichael vs. Cardinals (L) 126 (7, 1) 11/15/90 Fred Barnett* at Bills (L) 133 (12, 0) 11/9/78 Keith Kyars (RB) vs. Giants (W) 114 (4, 1) 10/30/77 Harold Carmichael at Redskins (L) 116 (4, 1) 9/30/90 Keith Byars (RB) at Scints (L) 133 (12, 0) 11/9/75 Charle Smith vs. Cardinals (L) 102 (7, 0) 12/18/8 Keith Byars (RB) at Scints (L) 109 (6, 0) 12/8/74 Charle Soung (TE) vs. Cardinals (L) 101 (7, 0) 9/17/89 Keith Byars (RB) at Redskins (W) 126 (12, 3) 12/16/73 Harold Carmichael at Redskins (L) 101 (7, 0) 9/17/89 Keith Byars (RB) at Bears (L) 103 (9, 0) 12/2/16/73 Charle Young (TE) at Redskins (L) 104 (5, 1) 12/31/88 Keith Byars (RB) at Bears (L) 103 (9, 0) 12/2/73 Charle Young* (TE) at Aredskins (L) 104 (5, 1) 12/20/87 Mike Quick at Redskins (L) 103 (9, 0) 12/2/73 Charle Young* (TE) at Aredskins (L) 105 (6, 1) 12/20/8						
12/2/90 Fred Barnett* at Bills [L] 112 [2, 1] 10/27/78 Harold Carmichael vs. Cardinals [L] 126 [7, 1] 111/25/90 Keith Byars [RB] vs. Giants [W] 128 [8, 0] 10/22/78 Keith Krepfle [TE] at Cowboys [L] 100 [4, 1] 9/30/90 Keith Byars [RB] at Saints [L] 109 [6, 0] 12/8/74 Charles Smith vs. Cardinals [L] 102 [7, 0] 12/18/9 Keith Byars [RB] at Saints [L] 109 [6, 0] 12/8/74 Charles Smith vs. Cardinals [L] 101 [7, 0] 10/2/89 Keith Byars [RB] at Redskins [W] 130 [8, 0] 12/16/73 Harold Carmichael at Redskins [L] 101 [7, 0] 9/17/89 Keith Jackson [TE] at Redskins [W] 130 [8, 0] 12/16/73 Harold Carmichael vs. Jets [W] 146 (5, 1] 12/31/88 Keith Byars [RB] at Bears [L] 103 [9, 0] 12/2/73 Charle Young* [TE] at Cabvisos [L] 112 [6, 1] 11/31/88 Keith Jackson* [TE] at Bears [L] 103 [9, 0] 12/2/73 Charle Young* [TE] at Cabvisos [L] 105 [6, 1] 10/10/86 Cric Carter vs. Giants [W] 162 [5, 1] 11/17/3 Harold Carmichael at Cardinals [W] 106 [6, 1] 10/18/87 Otis Grant at Packers [L] OT 105 [4, 1] 11/4/7						
11/25/90 Keith Byars (RB) vs. Giants (W) 128 (8, 0) 10/22/78 Keith Krepfle (TE) at Cowboys (L) 100 (4, 1) 10/15/90 Fred Barnett* vs. Vikings (W) 114 (4, 1) 10/30/77 Harold Carmichael at Redskins (L) 102 (7, 0) 9/30/90 Keith Byars (RB) vs. Cotts (L) 133 (12, 0) 11/17/75 Charles Smith vs. Cardinals (L) 102 (7, 0) 12/18/89 Keith Byars (RB) at Saints (L) 109 (6, 0) 12/8/74 Charle Young (TE) vs. Cardinals (L) 101 (7, 0) 9/17/89 Keith Byars (RB) at Redskins (W) 130 (8, 0) 12/16/73 Charle Young* (TE) at Redskins (L) 104 (6, 1) 9/10/89 Mike Quick vs. Seahawks (W) 140 (6, 1) 12/9/73 Harold Carmichael vs. Jets (W) 146 (5, 1) 12/31/88 Keith Jackson* (TE] at Bears (L) 103 (9, 0) 12/2/73 Charle Young* (TE) at Cawboys (L) 113 (4, 1) 10/10/80 Cris Carter vs. Giants (W) 162 (5, 1) 11/11/73 Harold Carmichael vs. Falcons (L) 105 (6, 1) 9/18/80 Mike Quick at Redskins (L) 105 [4, 1) 11/4/73 Harold Carmichael at Cardinals (W) 187 (12, 2) 11/						
10/15/90 Fred Barnett* vs. Vikings (W) 114 (4, 1) 10/30/77 Harold Carmichael at Redskins (L) 116 (4, 1) 9/30/90 Keith Byars (RB) vs. Colts (L) 103 (12, 0) 11/9/75 Charles Smith vs. Cardinals (L) 103 (9, 1) 12/18/89 Keith Byars (RB) at Saints (L) 109 (6, 0) 12/8/74 Charle Young (TE) at Giants (W) 103 (9, 1) 10/2/89 Cris Carter at Bears (L) 113 (8, 0) 11/17/74 Charle Young (TE) at Redskins (L) 111 (4, 0) 9/17/89 Keith Jackson (TE) at Redskins (W) 126 (12, 3) 12/16/73 Charle Young (TE) at Redskins (L) 114 (4, 1) 9/10/89 Mike Quick vs. Seahawks (W) 140 (6, 1) 12/16/73 Charle Young * (TE) at Redskins (L) 112 (6, 1) 11/11/2/31/88 Keith Jackson* (TE) at Bears (L) 103 (9, 0) 12/2/73 Charle Young * (TE) at Cowboys (L) 113 (4, 1) 10/10/80 Cris Carter vs. Giants (W) 162 (5, 1) 11/11/73 Charle Young * (TE) at Cowboys (L) 113 (4, 1) 10/10/80 Cris Carter vs. Giants (W) 162 (5, 1) 11/11/173 Harold Carmichael vs. Falcons (L) 105 (6, 1) 11/2/2/87 Mike Quick at Patriots (W) OT 121 (5, 2) 9/30						
9/30/90 Keith Byars (RB) vs. Colts (L) 133 (12, 0) 11/9/75 Charles Smith vs. Cardinals (L) 102 (7, 0) 12/18/87 Keith Byars (RB) at Saints (L) 109 (6, 0) 12/8/74 Charle Young (TE) at Giants (W) 103 (9, 1) 10/2/89 Keith Byars (RB) at Redskins (W) 130 (8, 0) 12/16/73 Harold Carmichael at Redskins (L) 101 (7, 0) 9/17/89 Keith Jackson (TE) at Redskins (W) 126 (12, 3) 12/16/73 Harold Carmichael at Redskins (L) 104 (5, 1) 9/10/89 Mike Quick vs. Seahawks (W) 140 (6, 1) 12/2/73 Charle Young* (TE) at Redskins (L) 104 (5, 1) 12/31/88 Keith Jackson* (TE) at Bears (L) 103 (9, 0) 12/2/73 Charle Young* (TE) at Cowboys (L) 113 (4, 1) 10/10/80 Cris Carter vs. Giants (W) 162 (5, 1) 11/14/73 Charle Young* (TE) at Cowboys (L) 113 (4, 1) 10/10/80 Cris Carter vs. Giants (W) 164 (5, 1) 11/4/73 Charle Young* (TE) at Cowboys (L) 113 (4, 1) 10/10/80 Mike Quick at Redskins (L) 105 (4, 1) 11/14/73 Charle Young* (TE) at Cowboys (L) 108 (8, 2) 12/20/87 Mike Quick at Redskins (L) 100 (5, 1) 10/14/73						
12/18/89 Keith Byars (RB) at Saints (L) 109 (6, 0) 12/8/74 Charle Young (TE) at Giants (W) 103 (9, 1) 10/2/87 Cris Carter at Bears (L) 113 (8, 0) 11/17/74 Charle Young (TE) at Scartinals (L) 101 (7, 0) 9/17/89 Keith Byars (RB) at Redskins (W) 126 (12, 3) 12/16/73 Harold Carmichael at Redskins (L) 104 (5, 1) 9/17/89 Keith Jackson (TE) at Redskins (W) 126 (12, 3) 12/16/73 Charle Young* (TE) at Redskins (L) 104 (5, 1) 12/31/88 Keith Jackson* (TE) at Bears (L) 103 (9, 0) 12/2/73 Charle Young* (TE) at Adskins (L) 114 (4, 0) 12/16/78 Mike Quick at Redskins (L) 103 (9, 0) 12/2/2/73 Charle Young* (TE) at Adskins (L) 114 (4, 0) 12/18/88 Keith Jackson* (TE) at Bears (L) 103 (9, 0) 12/2/2/73 Charle Young* (TE) at Cowboys (L) 113 (4, 1) 10/10/88 Cris Carter vs. Giants (W) 162 (5, 1) 11/14/73 Harold Carmichael at Cardinals (W) 108 (8, 2) 12/2/0/87 Mike Quick at Patriots (W) OT 121 (5, 2) 9/30/73 Norm Bulaich vs. Redskins (L) 109 (6, 1) 10/18/87 Ckeinnay Ackers (L) OT 123 (5, 1) 12/17/72<						
10/2/89 Cris Carter at Bears (L) 113 (8, 0) 11/17/74 Charle Young (TE) vs. Cardinals (L) 101 (7, 0) 9/17/89 Keith Byars (RB) at Redskins (W) 130 (8, 0) 12/16/73 Harold Carmichael at Redskins (L) 111 (4, 0) 9/17/89 Keith Byars (RB) at Redskins (W) 126 (12, 3) 12/16/73 Charle Young* (TE) at Redskins (L) 104 (5, 1) 9/17/89 Mike Quick vs. Seahawks (W) 140 (6, 1) 12/9/73 Harold Carmichael vs. Jets (W) 146 (5, 1) 12/31/88 Keith Jackson* (TE) at Bears (L) 103 (9, 0) 12/2/73 Charle Young* (TE) at Acosyos (L) 112 (6, 1) 10/10/88 Keith Jackson* (TE) at Bears (L) 105 (4, 1) 11/11/73 Harold Carmichael vs. Falcons (L) 105 (6, 1) 9/18/88 Mike Quick at Redskins (L) 105 (4, 1) 11/1/173 Harold Carmichael vs. Falcons (L) 105 (6, 1) 10/18/87 Otis Grant at Packers (L) OT 123 (5, 1) 10/1/173 Harold Carmichael at Cardinals (W) 187 (12, 2) 11/29/87 Mike Quick vs. Cardinals (T) OT 121 (5, 2) 9/30/73 Norm Bulaich vs. Redskins (L) 109 (6, 1) 10/1/87 Kevin Bowman at Cowboys (L) 123 (5, 1) 12/17/72 <td></td> <td></td> <td></td> <td></td> <td></td> <td></td>						
9/17/89 Keith Byars (RB) at Redskins (W) 130 (8, 0) 12/16/73 Harold Carmichael at Redskins (L) 111 (4, 0) 9/17/89 Keith Jackson (TE) at Redskins (W) 126 (12, 3) 12/16/73 Charle Young* (TE) at Redskins (L) 104 (5, 1) 9/10/89 Mike Quick vs. Seahawks (W) 140 (6, 1) 12/9/73 Harold Carmichael vs. Jets (W) 146 (5, 1) 12/13/188 Keith Jackson* (TE) at Bears (L) 103 (9, 0) 12/2/73 Charle Young* (TE) at Agers (L) 112 (6, 1) 12/13/188 Keith Jackson* (TE) at Bears (L) 142 (7, 0) 11/18/73 Charle Young* (TE) at Cowboys (L) 113 (4, 1) 10/10/88 Cris Carter vs. Giants (W) 162 (5, 1) 11/11/73 Harold Carmichael vs. Falcons (L) 105 (6, 1) 9/18/88 Mike Quick at Jets (W) 148 (6, 2) 10/14/73 Harold Carmichael to Cardinals (W) 108 (8, 2) 12/20/87 Mike Quick at Patriots (W) OT 121 (5, 2) 9/30/73 Norm Bulaich vs. Redskins (L) 109 (6, 1) 10/18/87 Otis Grant at Packers (L) OT 123 (5, 1) 12/17/72 Harold Carmichael at Giants (T) 103 (5, 1) 10/17/87 Kevin Bowman at Cowboys (L) 123 (5, 1) 12/2/17/72						
9/17/89 Keith Jackson (TE) at Redskins (W) 126 [12, 3] 12/16/73 Charle Young* (TE) at Redskins (L) 104 [5, 1] 9/10/89 Mike Quick vs. Seahawks (W) 140 [6, 1] 12/9/73 Harold Carmichael vs. Jets (W) 146 [5, 1] 12/31/88 Keith Byars (RB) at Bears (L) 103 (9, 0) 12/2/73 Charle Young* (TE) at Qers (L) 112 [6, 1] 12/31/88 Keith Jackson* (TE) at Bears (L) 103 (9, 0) 12/2/73 Charle Young* (TE) at Cowboys (L) 113 [4, 1] 10/10/88 Cris Carter vs. Giants (W) 162 [5, 1] 11/1/73 Charle Young* (TE) at Cowboys (L) 105 [6, 1] 9/18/88 Mike Quick at Redskins (L) 105 [4, 1] 11/4/73 Charle Young* (TE) at Cowboys (L) 108 [8, 2] 12/2087 Mike Quick at Patriots (W) OT 121 [5, 2] 9/30/73 Norm Bulaich vs. Redskins (L) 109 [6, 1] 10/18/87 Otis Grant at Packers (L) OT 123 [5, 1] 11/2/7/72 Harold Carmichael at Gaints (T) 103 [5, 1] 10/11/87 Kevin Bowman at Cowboys (L) 123 [5, 1] 11/2/7/72 Harold Carmichael at Cardinals (L) 100 [5, 1] 11/2/7/86 Mike Quick vs. Rencos (L) 123 [5, 1] 11/2/7/72 H						
9/10/89 Mike Quick vs. Seahawks (W) 140 (6, 1) 12/9/73 Harold Carmichael vs. Jets (W) 146 (5, 1) 12/31/88 Keith Byars (RB) at Bears (L) 103 (9, 0) 12/2/73 Charle Young* (TE) at Opymore (L) 112 (6, 1) 12/31/88 Keith Jackson* (TE) at Bears (L) 142 (7, 0) 11/18/73 Charle Young* (TE) at Cowboys (L) 113 (4, 1) 10/10/88 Cris Carter vs. Giants (W) 162 (5, 1) 11/11/73 Harold Carmichael vs. Falcons (L) 105 (6, 1) 9/18/88 Mike Quick at Redskins (L) 105 (4, 1) 11/4/73 Harold Carmichael at Cardinals (W) 108 (8, 2) 12/20/87 Mike Quick at Patriots (W) OT 121 (5, 2) 9/30/73 Norm Bulaich vs. Redskins (L) 109 (6, 1) 10/18/87 Otis Grant at Packers (L) OT 123 (5, 1) 12/17/72 Harold Carmichael at Cardinals (L) 100 (5, 1) 10/11/87 Kein Bowman at Cowboys (L) 123 (5, 1) 12/17/72 Harold Jackson vs. Giants (L) 100 (5, 1) 11/2/786 Mike Quick vs. Cardinals (T) OT 127 (5, 0) 11/26/72 Harold Jackson vs. Giants (L) 103 (5, 1) 12/1/86 Kenny Jackson vs. Broncos (L) 127 (8, 1) 10/2/72 Harold						
12/31/88 Keith Byars [RB] at Bears [L] 103 (9, 0) 12/2/73 Charle Young* (TE) at 49ers [L) 112 (6, 1) 12/31/88 Keith Jackson* [TE] at Bears [L] 142 (7, 0) 11/18/73 Charle Young* (TE) at Cowboys [L) 113 (4, 1) 10/10/88 Cris Carter vs. Giants (W) 162 (5, 1) 11/11/73 Harold Carmichael vs. Falcons (L) 105 (6, 1) 9/18/88 Mike Quick at Redskins (L) 105 (4, 1) 11/4/73 Charle Young* (TE) at Cowboys (L) 108 (8, 2) 12/20/87 Mike Quick at Patriots (W) OT 121 (5, 2) 9/30/73 Norm Bulaich vs. Redskins (L) 109 (6, 1) 10/18/87 Otis Grant at Packers (L) OT 135 (7, 0) 9/23/73 Harold Carmichael at Cardinals (L) 100 (5, 1) 10/18/87 Otis Grant at Packers (W) OT 127 (5, 0) 11/26/72 Harold Jackson at Giants (L) 100 (5, 1) 11/30/86 Mike Quick at Raiders (W) OT 127 (5, 0) 11/26/72 Harold Jackson vs. Browns (L) 131 (7, 1) 11/20/86 Mike Quick at Aiders (W) 145 (3, 1) 12/17/2 Harold Jackson vs. Browns (L) 131 (7, 1) 11/20/86 Kenny Jackson vs. Broncos (L) 127 (5, 1) 9/24/72 Harold Jackson						
12/31/88 Keith Jackson* (TE) at Bears [L) 142 (7, 0) 11/18/73 Charle Young* (TE) at Cowboys (L) 113 (4, 1) 10/10/88 Cris Carter vs. Giants (W) 162 (5, 1) 11/11/173 Harold Carmichael vs. Falcons (L) 105 (6, 1) 9/18/88 Mike Quick at Redskins (L) 105 (4, 1) 11/4/73 Charle Young* (TE) vs. Patriots (W) 108 (8, 2) 12/20/87 Mike Quick at Petriots (W) OT 121 (5, 2) 9/30/73 Norm Bulaich vs. Redskins (L) 109 (6, 1) 10/18/87 Otis Grant at Packers (L) OT 135 (7, 0) 9/23/73 Harold Carmichael at Cardinals (L) 100 (5, 1) 10/11/87 Kevin Bowman at Cowboys (L) 123 (5, 1) 12/17/2 Harold Carmichael at Cardinals (L) 100 (5, 1) 11/30/86 Mike Quick at Raiders (W) OT 145 (8, 3) 10/2/72 Harold Jackson vs. Giants (L) 138 (9, 0) 9/21/86 Kenny Jackson vs. Broncos (L) 127 (8, 1) 9/17/72 Harold Jackson vs. Grants (W) 145 (7, 0) 11/10/85 Mike Quick vs. Falcons (W) 145 (3, 1) 12/19/71 Harold Jackson vs. Cardinals (W) 109 (4, 1) 10/27/85 Mike Quick vs. Bills (W) 117 (8, 1) 11/2/87/1 Harold Ja						
10/10/88Cris Carter vs. Giants (W)162 (5, 1)11/11/73Harold Carmichael vs. Falcons (L)105 (6, 1)9/18/88Mike Quick at Redskins (L)105 (4, 1)11/4/73Charle Young* (TE) vs. Patriots (W)108 (8, 2)11/20/87Mike Quick at Jets (W)148 (6, 2)10/14/73Harold Carmichael at Cardinals (W)187 (12, 2)11/29/87Mike Quick at Patriots (W) OT121 (5, 2)9/30/73Norm Bulaich vs. Redskins (L)109 (6, 1)10/18/87Otis Grant at Packers (L) OT135 (7, 0)9/23/73Harold Carmichael at Giants (T)103 (5, 1)10/11/87Kevin Bowman at Cowboys (L)123 (5, 1)12/17/72Harold Jackson at Giants (L)100 (5, 1)11/20/86Mike Quick vs. Cardinals (T) OT127 (5, 0)11/26/72Harold Jackson vs. Giants (L)100 (5, 1)11/30/86Mike Quick vs. Cardinals (W) OT145 (8, 3)10/2/72Harold Jackson vs. Giants (L)138 (9, 0)9/21/86Kenny Jackson vs. Broncos (L)127 (5, 1)9/24/72Harold Jackson vs. Giants (L)131 (7, 1)11/10/85Mike Quick vs. Vikings (L)127 (8, 1)9/17/72Harold Jackson vs. Cardinals (W)145 (7, 1)11/3/85Mike Quick vs. Bills (W)117 (8, 1)11/21/71Harold Jackson at Cardinals (W)145 (7, 0)10/27/85Mike Quick vs. Bills (W)117 (8, 1)11/28/71Ben Hawkins vs. Redskins (L)126 (7, 0)10/20/85Kenny Jackson vs. Cowboys (W)134 (6, 1)11/21/71Harold Jackson at Cardinals (W)117 (8, 1)					5	
9/18/88 Mike Quick at Redskins (L) 105 (4, 1) 11/4/73 Charle Young* (TE) vs. Patriots (W) 108 (8, 2) 12/20/87 Mike Quick at Jets (W) 148 (6, 2) 10/14/73 Harold Carmichael at Cardinals (W) 187 (12, 2) 11/29/87 Mike Quick at Patriots (W) OT 121 (5, 2) 9/30/73 Norm Bulaich vs. Redskins (L) 109 (6, 1) 10/18/87 Otis Grant at Packers (L) OT 135 (7, 0) 9/23/73 Harold Carmichael at Giants (T) 103 (5, 1) 10/11/87 Kevin Bowman at Cowboys (L) 123 (5, 1) 12/17/72 Harold Jackson at Giants (L) 100 (5, 1) 11/20/86 Mike Quick vs. Cardinals (T) OT 127 (5, 0) 11/26/72 Harold Jackson at Giants (L) 138 (9, 0) 9/21/86 Kenny Jackson vs. Broncos (L) 127 (5, 1) 9/24/72 Harold Jackson vs. Browns (L) 131 (7, 1) 11/10/85 Mike Quick vs. Vikings (L) 127 (8, 1) 9/17/72 Harold Jackson vs. Browns (L) 131 (7, 1) 11/3/85 Mike Quick vs. Falcons (W) 145 (3, 1) 12/19/71 Harold Jackson vs. Cardinals (W) 109 (4, 1) 10/27/85 Mike Quick at 49ers (L) 146 (6, 1) 12/12/71 Harold Jackson at Giants (L) <td></td> <td></td> <td></td> <td></td> <td></td> <td></td>						
12/20/87Mike Quick at Jets (W)148 (6, 2)10/14/73Harold Carmichael at Cardinals (W)187 (12, 2)11/29/87Mike Quick at Patriots (W) OT121 (5, 2)9/30/73Norm Bulaich vs. Redskins (L)109 (6, 1)10/18/87Otis Grant at Packers (L) OT135 (7, 0)9/23/73Harold Carmichael at Giants (T)103 (5, 1)10/11/87Kevin Bowman at Cowboys (L)123 (5, 1)12/17/72Harold Carmichael at Cardinals (L)100 (5, 1)12/7/86Mike Quick vs. Cardinals (T) OT127 (5, 0)11/26/72Harold Jackson at Giants (L)152 (5, 1)11/30/86Mike Quick at Raiders (W) OT145 (8, 3)10/27/2Harold Jackson vs. Giants (L)131 (7, 1)12/186Kenny Jackson vs. Broncos (L)127 (5, 1)9/24/72Harold Jackson vs. Browns (L)131 (7, 1)12/185Mike Quick vs. Falcons (W)145 (3, 1)12/19/71Harold Jackson vs. Cardinals (W)145 (7, 1)11/3/85Mike Quick vs. Bills (W)117 (8, 1)11/28/71Ben Hawkins vs. Redskins (L)126 (7, 0)10/20/85Kenny Jackson vs. Cowboys (W)134 (6, 1)11/21/71Harold Jackson at Cardinals (W)117 (8, 1)10/6/85John Spagnola (TE) at Saints (L)124 (12, 2)11/1/70Ben Hawkins at Bengals (L)118 (7, 2)10/6/84Mike Quick at Falcons (L)135 (7, 1)10/11/70Harold Jackson at Giants (L)105 (2, 1)10/27/84Mike Quick at Falcons (L)135 (7, 1)11/21/71Ben Hawkins at Bengals (L)118 (7, 2)10/6/85 <t< td=""><td></td><td>Mike Quick at Redskins (L)</td><td></td><td></td><td>Charle Young* (TE) vs. Patriots (W)</td><td></td></t<>		Mike Quick at Redskins (L)			Charle Young* (TE) vs. Patriots (W)	
11/29/87Mike Quick at Patriots (W) OT121 (5, 2)9/30/73Norm Bulaich vs. Redskins (L)109 (6, 1)10/18/87Otis Grant at Packers (L) OT135 (7, 0)9/23/73Harold Carmichael at Giants (T)103 (5, 1)10/11/87Kevin Bowman at Cowboys (L)123 (5, 1)12/17/72Harold Carmichael at Cardinals (L)100 (5, 1)12/7/86Mike Quick vs. Cardinals (T) OT127 (5, 0)11/26/72Harold Jackson at Giants (L)152 (5, 1)11/30/86Mike Quick at Raiders (W) OT145 (8, 3)10/2/72Harold Jackson vs. Giants (L)138 (9, 0)9/21/86Kenny Jackson vs. Broncos (L)127 (5, 1)9/24/72Harold Jackson vs. Browns (L)131 (7, 1)12/185Mike Quick vs. Vikings (L)127 (8, 1)9/17/72Harold Jackson vs. Browns (L)161 (9, 0)11/10/85Mike Quick vs. Falcons (W)145 (3, 1)12/19/71Harold Jackson vs. Cardinals (W)145 (7, 1)10/27/85Mike Quick vs. Bills (W)117 (8, 1)11/28/71Ben Hawkins vs. Redskins (L)109 (4, 1)10/27/85Kenny Jackson vs. Cowboys (W)134 (6, 1)11/21/71Harold Jackson at Cardinals (W)109 (4, 1)10/285Kenny Harker (RB) vs. Cardinals (W)120 (6, 1)9/19/71Ben Hawkins at Bengals (L)118 (7, 2)10/685John Spagnola (TE) at Saints (L)124 (12, 2)111/17/0Harold Jackson at Giants (L)194 (7, 2)12/16/84Mike Quick at Falcons (L)135 (7, 1)10/11/70Harold Jackson at Giants (L)194 (7, 2)12/2/						
10/18/87Otis Grant at Packers (L) OT135 (7, 0)9/23/73Harold Carmichael at Giants (T)103 (5, 1)10/11/87Kevin Bowman at Cowboys (L)123 (5, 1)12/17/72Harold Carmichael at Cardinals (L)100 (5, 1)12/7/86Mike Quick vs. Cardinals (T) OT127 (5, 0)11/26/72Harold Jackson at Giants (L)152 (5, 1)11/30/86Mike Quick at Raiders (W) OT145 (8, 3)10/2/72Harold Jackson vs. Giants (L)138 (9, 0)9/21/86Kenny Jackson vs. Broncos (L)127 (5, 1)9/24/72Harold Jackson vs. Browns (L)131 (7, 1)12/1/85Mike Quick vs. Vikings (L)127 (8, 1)9/17/72Harold Jackson at Gowboys (L)161 (9, 0)11/10/85Mike Quick vs. Falcons (W)145 (3, 1)12/19/71Harold Jackson vs. Cardinals (W)145 (7, 1)10/27/85Mike Quick at 49ers (L)146 (6, 1)12/12/71Harold Jackson vs. Cardinals (W)109 (4, 1)10/27/85Mike Quick vs. Bills (W)117 (8, 1)11/28/71Ben Hawkins vs. Redskins (L)126 (7, 0)10/20/85Kenny Jackson vs. Cowboys (W)134 (6, 1)11/21/71Harold Jackson at Giants (W)117 (8, 1)10/6/85John Spagnola (TE) at Saints (L)124 (12, 2)11/1/70Ben Hawkins at Bengals (L)118 (7, 2)10/6/84Mike Quick at Falcons (L)135 (7, 1)10/11/70Harold Jackson at Giants (L)194 (7, 2)12/2/84John Spagnola (TE) vs. Cowboys (L)114 (11, 0)12/7/69Ben Hawkins vs. Redskins (L)112 (4, 0)11/25/84<	11/29/87	Mike Quick at Patriots (W) OT		9/30/73		109 (6, 1)
12/7/86Mike Quick vs. Cardinals (T) OT127 (5, 0)11/26/72Harold Jackson at Giants (L)152 (5, 1)11/30/86Mike Quick at Raiders (W) OT145 (8, 3)10/2/72Harold Jackson vs. Giants (L)138 (9, 0)9/21/86Kenny Jackson vs. Broncos (L)127 (5, 1)9/24/72Harold Jackson vs. Browns (L)131 (7, 1)12/1/85Mike Quick vs. Vikings (L)127 (8, 1)9/17/72Harold Jackson at Cowboys (L)161 (9, 0)11/10/85Mike Quick vs. Falcons (W)145 (3, 1)12/19/71Harold Jackson at Giants (W)145 (7, 1)11/3/85Mike Quick at 49ers (L)146 (6, 1)12/12/71Harold Jackson vs. Cardinals (W)109 (4, 1)10/27/85Mike Quick vs. Bills (W)117 (8, 1)11/28/71Ben Hawkins vs. Redskins (L)126 (7, 0)10/20/85Kenny Jackson vs. Cowboys (W)134 (6, 1)11/21/71Harold Jackson at Cardinals (W)117 (8, 1)10/13/85Herman Hunter* (RB) vs. Cardinals (W)120 (6, 1)9/19/71Ben Hawkins at Bengals (L)118 (7, 2)10/6/85John Spagnola (TE) at Saints (L)124 (12, 2)11/1/70Ben Hawkins at Cowboys (L)105 (2, 1)12/2/84John Spagnola (TE) vs. Cowboys (L)114 (11, 0)12/7/69Ben Hawkins vs. Redskins (L)194 (7, 2)12/2/84Mike Quick at Cardinals (L)107 (8, 1)11/30/69Gary Ballman at Saints (L)119 (4, 1)11/25/84Mike Quick at Lions (T) OT110 (5, 1)11/23/69Harold Jackson at Cardinals (W)127 (8, 0)	10/18/87	Otis Grant at Packers (L) OT		9/23/73	Harold Carmichael at Giants (T)	
11/30/86Mike Quick at Raiders (W) OT145 (8, 3)10/2/72Harold Jackson vs. Giants (L)138 (9, 0)9/21/86Kenny Jackson vs. Broncos (L)127 (5, 1)9/24/72Harold Jackson vs. Browns (L)131 (7, 1)12/1/85Mike Quick vs. Vikings (L)127 (8, 1)9/17/72Harold Jackson at Cowboys (L)161 (9, 0)11/10/85Mike Quick vs. Falcons (W)145 (3, 1)12/19/71Harold Jackson at Giants (W)145 (7, 1)11/3/85Mike Quick at 49ers (L)146 (6, 1)12/12/71Harold Jackson vs. Cardinals (W)109 (4, 1)10/27/85Mike Quick vs. Bills (W)117 (8, 1)11/28/71Ben Hawkins vs. Redskins (L)126 (7, 0)10/20/85Kenny Jackson vs. Cowboys (W)134 (6, 1)11/21/71Harold Jackson at Cardinals (W)117 (8, 1)10/13/85Herman Hunter* (RB) vs. Cardinals (W)120 (6, 1)9/19/71Ben Hawkins at Bengals (L)118 (7, 2)10/6/85John Spagnola (TE) at Saints (L)124 (12, 2)11/1/70Ben Hawkins at Cowboys (L)105 (2, 1)12/16/84Mike Quick at Falcons (L)135 (7, 1)10/11/70Harold Jackson at Giants (L)194 (7, 2)12/2/84John Spagnola (TE) vs. Cowboys (L)114 (11, 0)12/7/69Ben Hawkins vs. Redskins (L)112 (4, 0)11/25/84Mike Quick at Cardinals (L)107 (8, 1)11/30/69Gary Ballman at Saints (L)119 (4, 1)11/4/84Mike Quick at Lions (T) OT110 (5, 1)11/23/69Harold Jackson at Cardinals (W)127 (8, 0)	10/11/87	Kevin Bowman at Cowboys (L)	123 (5, 1)	12/17/72	Harold Carmichael at Cardinals (L)	100 (5, 1)
9/21/86Kenny Jackson vs. Broncos (L)127 (5, 1)9/24/72Harold Jackson vs. Browns (L)131 (7, 1)12/1/85Mike Quick vs. Vikings (L)127 (8, 1)9/17/72Harold Jackson at Cowboys (L)161 (9, 0)11/10/85Mike Quick vs. Falcons (W)145 (3, 1)12/19/71Harold Jackson at Giants (W)145 (7, 1)11/3/85Mike Quick at 49ers (L)146 (6, 1)12/12/71Harold Jackson vs. Cardinals (W)109 (4, 1)10/27/85Mike Quick vs. Bills (W)117 (8, 1)11/28/71Ben Hawkins vs. Redskins (L)126 (7, 0)10/20/85Kenny Jackson vs. Cowboys (W)134 (6, 1)11/21/71Harold Jackson at Cardinals (W)117 (8, 1)10/13/85Herman Hunter* (RB) vs. Cardinals (W)120 (6, 1)9/19/71Ben Hawkins at Bengals (L)118 (7, 2)10/6/85John Spagnola (TE) at Saints (L)124 (12, 2)11/1/70Ben Hawkins at Cowboys (L)105 (2, 1)12/16/84Mike Quick at Falcons (L)135 (7, 1)10/11/70Harold Jackson at Giants (L)194 (7, 2)12/2/84John Spagnola (TE) vs. Cowboys (L)114 (11, 0)12/7/69Ben Hawkins vs. Redskins (L)112 (4, 0)11/25/84Mike Quick at Cardinals (L)107 (8, 1)11/30/69Gary Ballman at Saints (L)119 (4, 1)11/4/84Mike Quick at Lions (T) OT110 (5, 1)11/23/69Harold Jackson at Cardinals (W)127 (8, 0)	12/7/86	Mike Quick vs. Cardinals (T) OT	127 (5, 0)	11/26/72	Harold Jackson at Giants (L)	152 (5, 1)
12/1/85Mike Quick vs. Vikings (L)127 (8, 1)9/17/72Harold Jackson at Cowboys (L)161 (9, 0)11/10/85Mike Quick vs. Falcons (W)145 (3, 1)12/19/71Harold Jackson at Giants (W)145 (7, 1)11/3/85Mike Quick at 49ers (L)146 (6, 1)12/12/71Harold Jackson vs. Cardinals (W)109 (4, 1)10/27/85Mike Quick vs. Bills (W)117 (8, 1)11/28/71Ben Hawkins vs. Redskins (L)126 (7, 0)10/20/85Kenny Jackson vs. Cowboys (W)134 (6, 1)11/21/71Harold Jackson at Cardinals (W)117 (8, 1)10/13/85Herman Hunter* (RB) vs. Cardinals (W)120 (6, 1)9/19/71Ben Hawkins at Bengals (L)118 (7, 2)10/6/85John Spagnola (TE) at Saints (L)124 (12, 2)11/1/70Ben Hawkins at Cowboys (L)105 (2, 1)12/16/84Mike Quick at Falcons (L)135 (7, 1)10/11/70Harold Jackson at Giants (L)194 (7, 2)12/2/84John Spagnola (TE) vs. Cowboys (L)114 (11, 0)12/7/69Ben Hawkins vs. Redskins (L)112 (4, 0)11/25/84Mike Quick at Cardinals (L)107 (8, 1)11/30/69Gary Ballman at Saints (L)119 (4, 1)11/4/84Mike Quick at Lions (T) OT110 (5, 1)11/23/69Harold Jackson at Cardinals (W)127 (8, 0)	11/30/86	Mike Quick at Raiders (W) OT	145 (8, 3)	10/2/72	Harold Jackson vs. Giants (L)	138 (9, 0)
11/10/85Mike Quick vs. Falcons (W)145 (3, 1)12/19/71Harold Jackson at Giants (W)145 (7, 1)11/3/85Mike Quick at 49ers (L)146 (6, 1)12/12/71Harold Jackson vs. Cardinals (W)109 (4, 1)10/27/85Mike Quick vs. Bills (W)117 (8, 1)11/28/71Ben Hawkins vs. Redskins (L)126 (7, 0)10/20/85Kenny Jackson vs. Cowboys (W)134 (6, 1)11/21/71Harold Jackson at Cardinals (W)117 (8, 1)10/13/85Herman Hunter* (RB) vs. Cardinals (W)120 (6, 1)9/19/71Ben Hawkins at Bengals (L)118 (7, 2)10/6/85John Spagnola (TE) at Saints (L)124 (12, 2)11/1/70Ben Hawkins at Cowboys (L)105 (2, 1)12/16/84Mike Quick at Falcons (L)135 (7, 1)10/11/70Harold Jackson at Giants (L)194 (7, 2)12/2/84John Spagnola (TE) vs. Cowboys (L)114 (11, 0)12/7/69Ben Hawkins vs. Redskins (L)112 (4, 0)11/25/84Mike Quick at Cardinals (L)107 (8, 1)11/30/69Gary Ballman at Saints (L)119 (4, 1)11/4/84Mike Quick at Lions (T) OT110 (5, 1)11/23/69Harold Jackson at Cardinals (W)127 (8, 0)	9/21/86	Kenny Jackson vs. Broncos (L)	127 (5, 1)	9/24/72	Harold Jackson vs. Browns (L)	131 (7, 1)
11/3/85Mike Quick at 49ers (L)146 (6, 1)12/12/71Harold Jackson vs. Cardinals (W)109 (4, 1)10/27/85Mike Quick vs. Bills (W)117 (8, 1)11/28/71Ben Hawkins vs. Redskins (L)126 (7, 0)10/20/85Kenny Jackson vs. Cowboys (W)134 (6, 1)11/21/71Harold Jackson at Cardinals (W)117 (8, 1)10/13/85Herman Hunter* (RB) vs. Cardinals (W)120 (6, 1)9/19/71Ben Hawkins at Bengals (L)118 (7, 2)10/6/85John Spagnola (TE) at Saints (L)124 (12, 2)11/1/70Ben Hawkins at Cowboys (L)105 (2, 1)12/16/84Mike Quick at Falcons (L)135 (7, 1)10/11/70Harold Jackson at Giants (L)194 (7, 2)12/2/84John Spagnola (TE) vs. Cowboys (L)114 (11, 0)12/7/69Ben Hawkins vs. Redskins (L)112 (4, 0)11/25/84Mike Quick at Cardinals (L)107 (8, 1)11/30/69Gary Ballman at Saints (L)119 (4, 1)11/4/84Mike Quick at Lions (T) OT110 (5, 1)11/23/69Harold Jackson at Cardinals (W)127 (8, 0)	12/1/85	Mike Quick vs. Vikings (L)	127 (8, 1)	9/17/72	Harold Jackson at Cowboys (L)	161 (9, 0)
10/27/85Mike Quick vs. Bills (W)117 (8, 1)11/28/71Ben Hawkins vs. Redskins (L)126 (7, 0)10/20/85Kenny Jackson vs. Cowboys (W)134 (6, 1)11/21/71Harold Jackson at Cardinals (W)117 (8, 1)10/13/85Herman Hunter* (RB) vs. Cardinals (W)120 (6, 1)9/19/71Ben Hawkins at Bengals (L)118 (7, 2)10/6/85John Spagnola (TE) at Saints (L)124 (12, 2)11/170Ben Hawkins at Cowboys (L)105 (2, 1)12/16/84Mike Quick at Falcons (L)135 (7, 1)10/11/70Harold Jackson at Giants (L)194 (7, 2)12/2/84John Spagnola (TE) vs. Cowboys (L)114 (11, 0)12/769Ben Hawkins vs. Redskins (L)112 (4, 0)11/25/84Mike Quick at Cardinals (L)107 (8, 1)11/30/69Gary Ballman at Saints (L)119 (4, 1)11/4/84Mike Quick at Lions (T) OT110 (5, 1)11/23/69Harold Jackson at Cardinals (W)127 (8, 0)						
10/20/85Kenny Jackson vs. Cowboys (W)134 (6, 1)11/21/71Harold Jackson at Cardinals (W)117 (8, 1)10/13/85Herman Hunter* (RB) vs. Cardinals (W)120 (6, 1)9/19/71Ben Hawkins at Bengals (L)118 (7, 2)10/6/85John Spagnola (TE) at Saints (L)124 (12, 2)11/170Ben Hawkins at Cowboys (L)105 (2, 1)12/16/84Mike Quick at Falcons (L)135 (7, 1)10/11/70Harold Jackson at Giants (L)194 (7, 2)12/2/84John Spagnola (TE) vs. Cowboys (L)114 (11, 0)12/7/69Ben Hawkins vs. Redskins (L)112 (4, 0)11/25/84Mike Quick at Cardinals (L)107 (8, 1)11/30/69Gary Ballman at Saints (L)119 (4, 1)11/4/84Mike Quick at Lions (T) OT110 (5, 1)11/23/69Harold Jackson at Cardinals (W)127 (8, 0)						
10/13/85Herman Hunter* (RB) vs. Cardinals (W)120 (6, 1)9/19/71Ben Hawkins at Bengals (L)118 (7, 2)10/6/85John Spagnola (TE) at Saints (L)124 (12, 2)11/170Ben Hawkins at Cowboys (L)105 (2, 1)12/16/84Mike Quick at Falcons (L)135 (7, 1)10/11/70Harold Jackson at Giants (L)194 (7, 2)12/2/84John Spagnola (TE) vs. Cowboys (L)114 (11, 0)12/7/69Ben Hawkins vs. Redskins (L)112 (4, 0)11/25/84Mike Quick at Cardinals (L)107 (8, 1)11/30/69Gary Ballman at Saints (L)119 (4, 1)11/4/84Mike Quick at Lions (T) OT110 (5, 1)11/23/69Harold Jackson at Cardinals (W)127 (8, 0)						
10/6/85John Spagnola (TE) at Saints (L)124 (12, 2)11/1/70Ben Hawkins at Cowboys (L)105 (2, 1)12/16/84Mike Quick at Falcons (L)135 (7, 1)10/11/70Harold Jackson at Giants (L)194 (7, 2)12/2/84John Spagnola (TE) vs. Cowboys (L)114 (11, 0)12/7/69Ben Hawkins vs. Redskins (L)112 (4, 0)11/25/84Mike Quick at Cardinals (L)107 (8, 1)11/30/69Gary Ballman at Saints (L)119 (4, 1)11/4/84Mike Quick at Lions (T) OT110 (5, 1)11/23/69Harold Jackson at Cardinals (W)127 (8, 0)						
12/16/84Mike Quick at Falcons (L)135 (7, 1)10/11/70Harold Jackson at Giants (L)194 (7, 2)12/2/84John Spagnola (TE) vs. Cowboys (L)114 (11, 0)12/7/69Ben Hawkins vs. Redskins (L)112 (4, 0)11/25/84Mike Quick at Cardinals (L)107 (8, 1)11/30/69Gary Ballman at Saints (L)119 (4, 1)11/4/84Mike Quick at Lions (T) OT110 (5, 1)11/23/69Harold Jackson at Cardinals (W)127 (8, 0)						
12/2/84 John Spagnola (TE) vs. Cowboys (L) 114 (11, 0) 12/7/69 Ben Hawkins vs. Redskins (L) 112 (4, 0) 11/25/84 Mike Quick at Cardinals (L) 107 (8, 1) 11/30/69 Gary Ballman at Saints (L) 119 (4, 1) 11/4/84 Mike Quick at Lions (T) OT 110 (5, 1) 11/23/69 Harold Jackson at Cardinals (W) 127 (8, 0)						
11/25/84 Mike Quick at Cardinals (L) 107 (8, 1) 11/30/69 Gary Ballman at Saints (L) 119 (4, 1) 11/4/84 Mike Quick at Lions (T) OT 110 (5, 1) 11/23/69 Harold Jackson at Cardinals (W) 127 (8, 0)						
11/4/84 Mike Quick at Lions (T) OT 110 (5, 1) 11/23/69 Harold Jackson at Cardinals (W) 127 (8, 0)						
10/28/84 Mike Quick vs. Cardinals (L) 170 (6, 1) 17/9/69 Harold Jackson at Redskins (1) 112 (8, 0)						
	10/28/84	MIKE QUICK VS. Cardinals (L)	170[6,1]	11/9/69	marold Jackson at Redskins [1]	۱۱۷ (۵, UJ

* - denotes rookie

ALL-TIME 100-YARD RECEIVING PERFORMANCES

Data	Discon/Operanet/Descult		10/1//1	Tanana MaDanaldura Candinala (L)	107 (11 0)
<u>Date</u>	Player/Opponent/Result	<u>Yds (Rec, TD)</u>	10/1/61	Tommy McDonald vs. Cardinals (L)	187 (11, 0)
10/26/69 10/19/69	Harold Jackson vs. Saints (W)	105 (6, 0)	10/1/61	Bobby Walston vs. Cardinals (L)	127 (2, 0)
	Harold Jackson at Coults (L)	107 (3, 1)	12/18/60	Tommy McDonald at Redskins (W)	116 (2, 2)
10/13/69 10/5/69	Harold Jackson at Colts (L) Gary Ballman vs. Cowboys (L)	138 (8, 1) 108 (5, 0)	12/18/60 12/18/60	Timmy Brown (RB) at Redskins (W) Pete Retzlaff at Redskins (W)	128 (5, 1) 110 (5, 1)
9/28/69	Ben Hawkins vs. Steelers (W)	145 (7, 4)	12/10/00	Timmy Brown (RB) at Steelers (L)	112 (3, 1)
11/10/68	Fred Hill (TE) vs. Redskins (L)	114 (9, 0)	12/4/60	Pete Retzlaff at Cardinals (W)	
10/27/68	Ben Hawkins at Steelers (L)	108 (7, 0)	12/4/80	Bobby Walston at Giants (W)	123 (5, 1) 119 (6, 0)
10/2//88	Ben Hawkins at Redskins (L)	105 (6, 1)	11/6/60	Tommy McDonald vs. Steelers (W)	141 (8, 3)
9/29/68	Ben Hawkins vs. Cowboys (L)	103 (6, 0)	10/9/60	Pete Retzlaff vs. Cardinals (W)	132 (7, 2)
12/3/67	Ben Hawkins vs. cowboys (E) Ben Hawkins at Redskins (T)	151 (5, 2)	12/6/59	Tommy McDonald at Redskins (W)	152 (7, 2)
10/22/67	Ben Hawkins at Cardinals (L)	197 (6, 1)	11/15/59	Pete Retzlaff vs. Cardinals (W)	137 (5, 1)
10/22/07	Ben Hawkins vs. 49ers (L)	150 (6, 1)	10/25/59	Tommy McDonald at Cardinals (W)	122 (3, 2)
10/1/67	Ben Hawkins vs. Steelers (W)	187 (8, 2)	10/2/59	Tommy McDonald vs. Giants (W)	133 (6, 3)
9/17/67	Gary Ballman vs. Redskins (W)	105 (4, 2)	12/14/58	Tommy McDonald at Redskins (L)	148 (4, 0)
9/17/67	Ben Hawkins vs. Redskins (W)	100 (5, 0)	11/16/58	Bill Barnes (RB) vs. Cardinals (W)	109 (7, 0)
9/25/66	Pete Retzlaff (TE) vs. Giants (W)	120 (5, 1)	10/26/58	Pete Retzlaff at Packers (L)	121 (6, 0)
12/5/65	Ray Poage vs. Cowboys (L)	142 (5, 1)	10/14/56	Bobby Walston at Steelers (W)	108 (4, 1)
12/5/65	Pete Retzlaff (TE) vs. Cowboys (L)	118 (6, 0)	9/30/56	Bobby Walston at Rams (L)	115 (5, 0)
11/28/65	Pete Retzlaff (TE) at Cardinals (W)	148 (9, 3)	12/11/55	Pete Pihos at Bears (L)	114 (11, 0)
11/14/65	Pete Retzlaff (TE) vs. Redskins (W)	204 (7, 0)	12/4/55	Pete Pihos vs. Cardinals (W)	127 (10, 1)
11/7/65	Pete Retzlaff (TE) at Browns (L)	151 (7, 3)	11/27/55	Pete Pihos vs. Rams (L)	103 (6, 1)
10/17/65	Pete Retzlaff (TE) at Giants (L)	133 (6, 1)	11/13/55	Bill Stribling vs. Browns (W)	123 (6, 2)
9/26/65	Timmy Brown (RB) vs. Giants (L)	106 (8, 0)	11/6/55	Pete Pihos at Redskins (L)	119 (8, 1)
9/19/65	Timmy Brown (RB) vs. Cardinals (W)	129 (7, 1)	12/12/54	Pete Pihos vs. Giants (W)	119 (8, 1)
12/13/64	Pete Retzlaff (TE) at Cardinals (L)	106 (6, 1)	11/28/54	Jerry Williams (RB) vs. Redskins (W)	163 (6, 1)
11/29/64	Pete Retzlaff (TE) at Browns (L)	100 (5, 1)	11/7/54	Dom Moselle (RB) vs. Cardinals (W)	100 (7, 1)
11/8/64	Pete Retzlaff (TE) at Rams (L)	105 (6, 0)	10/23/54	Pete Pihos at Steelers (L)	111 (7, 1)
10/25/64	Bill Mack at Steelers (W)	104 (3, 1)	10/17/54	Pete Pihos at Redskins (W)	132 (9, 3)
10/4/64	Timmy Brown (RB) vs. Steelers (W)	110 (2, 2)	10/3/54	Jerry Williams (RB) at Cardinals (W)	166 (5, 1)
	Brown also 16-116-0TDs rushing		10/3/54	Bobby Walston at Cardinals (W)	110 (5, 3)
9/20/64	Pete Retzlaff (TE) vs. 49ers (L)	121 (8, 1)	11/21/53	Pete Pihos vs. Cardinals (W)	113 (7, 0)
9/13/64	Pete Retzlaff (TE) vs. Giants (W)	139 (6, 1)	11/15/53	Pete Pihos vs. Colts (W)	118 (7, 1)
10/13/63	Tommy McDonald at Redskins (W)	139 (8, 2)	11/15/53	Bobby Walston vs. Colts (W)	110 (7, 0)
10/6/63	Pete Retzlaff (TE) vs. Cowboys (W)	107 (4, 0)	11/8/53	Bobby Walston vs. Giants (W)	176 (8, 2)
9/15/63	Tommy McDonald vs. Steelers (T)	179 (7, 2)	11/8/53	Pete Pihos vs. Giants (W)	145 (7, 2)
12/16/62	Tommy McDonald at Cardinals (L)	162 (4, 3)	10/25/53	Pete Pihos at Cardinals (W)	156 (8, 1)
12/16/62	Timmy Brown (RB) at Cardinals (L)	199 (5, 2)	10/10/53	Bobby Walston at Browns (L)	110 (4, 0)
12/9/62	Pete Retzlaff (TE) vs. Steelers (L)	122 (7, 2)	12/7/52	Bud Grant vs. Dallas Texans (W)	203 (11, 2)
12/2/62	Pete Retzlaff (TE) at Redskins (W)	135 (8, 1)	11/30/52	Bud Grant at Cardinals (L)	186 (8, 1)
11/25/62	Tommy McDonald vs. Cowboys (W)	108 (3, 1)	11/23/52	Bobby Walston at Browns (W)	121 (4, 1)
11/25/62	Pete Retzlaff (TE) vs. Cowboys (W)	113 (4, 0)	10/12/52	Bud Grant vs. Steelers (W)	111 (5, 1)
10/28/62	, <u>.</u>	174 (5, 1)	9/28/52	Bud Grant at Steelers (W)	135 (4, 1)
10/21/62	Howard Cassady vs. Redskins (L)	133 (8, 2)	10/21/51	Bobby Walston* at Giants (L)	118 (6, 2)
10/14/62	Tommy McDonald at Cowboys (L)	131 (7, 0)	10/22/50	Jack Ferrante at Steelers (W)	118 (5, 0)
9/30/62	Tommy McDonald vs. Browns (W)	140 (6, 1)	10/15/50	Jack Ferrante at Colts (W)	103 (6, 0)
9/23/62	Timmy Brown (RB) vs. Giants (L)	160 (9, 1)	10/7/50	Jack Ferrante vs. Rams (W)	101 (4, 2)
9/16/62	Pete Retzlaff (TE) vs. Cardinals (L)	126 (4, 0)	11/13/49	Clyde Scott* (RB) at Redskins (W)	127 (4, 1)
12/17/61	Pete Retzlaff at Lions (W)	105 (9, 1)	12/12/48	Jack Ferrante vs. Lions (W)	184 (7, 3)
12/10/61	Tommy McDonald vs. Giants (L)	237 (7, 2)	11/28/48	Pete Pihos vs. Steelers (W)	112 (7, 1)
11/26/61	Tommy McDonald vs. Cowboys (W)	131 (5, 3)	11/7/48	Pete Pihos at Giants (W)	128 (5, 2)
11/5/61	Tommy McDonald vs. Bears (W)	109 (6, 1)	12/14/47	Pete Pihos* vs. Packers (W)	108 (4, 1)
10/29/61	Tommy McDonald at Redskins (W)	141 (7, 1)	11/11/45	Jack Ferrante vs. Giants (W)	135 (5, 2)
10/29/61	Pete Retzlaff at Redskins (W)	125 (7, 2)	10/28/45	Jack Ferrante vs. Browns (W)	101 (5,1)

* - denotes rookie

ALL-TIME 100-YARD RECEIVING PERFORMANCES

<u>Date</u>	<u>Player/Opponent/Result</u>	<u>Yds (Rec, TD)</u>
12/5/43	Tony Bova vs. Packers (L)	106 (3, 2)
11/1/42	Fred Meyer* at Redskins (L)	119 (4, 0)
12/1/40	Don Looney* at Redskins (L)	180 (14, 0)
10/26/40	Lester McDonald vs. Brook. Dodg. (L)	102 (6, 0)
9/22/40	Don Looney* at Rams (L)	129 (8, 2)
9/15/40	Don Looney* at Packers (L)	115 (8, 1)
11/19/39	Herschel Ramsey at Bears (L)	131 (8, 1)
9/11/38	Joe Carter vs. Redskins (L)	116 (6, 2)
11/14/37	Joe Carter at Packers (L)	139 (6, 1)

* - denotes rookie

<u>Underline</u> - denotes playoff game

Μ	OST 100-YARD RECEIVING GAMES, Career
1.	Pete Retzlaff
2.	Harold Carmichael
	Mike Quick
4.	DeSean Jackson
5.	Tommy McDonald
6. 7.	Fred Barnett 15 Jeremy Maclin 14
1.	Pete Pihos
9.	Ben Hawkins
	Harold Jackson
	*includes playoff games
	OST 150-YARD RECEIVING GAMES, Career
1. 2.	DeSean Jackson
Ζ.	Tommy McDonald
4.	Ben Hawkins
	Fred Barnett
M	OST 200-YARD RECEIVING GAMES, Career
M (1.	DeSean Jackson 1
	DeSean Jackson
	DeSean Jackson
	DeSean Jackson1Kevin Curtis1Pete Retzlaff1Tommy McDonald1
	DeSean Jackson
1.	DeSean Jackson1Kevin Curtis1Pete Retzlaff1Tommy McDonald1
1.	DeSean Jackson1Kevin Curtis1Pete Retzlaff1Tommy McDonald1Bud Grant1
1. M	DeSean Jackson
1. M (1.	DeSean Jackson 1 Kevin Curtis 1 Pete Retzlaff 1 Tommy McDonald 1 Bud Grant 1 OST 100-YARD RECEIVING GAMES, Season Terrell Owens (2004) 7 Irving Fryar (1997) 6 Mike Quick (1983) 6
1. M (1.	DeSean Jackson 1 Kevin Curtis 1 Pete Retzlaff 1 Tommy McDonald 1 Bud Grant 1 OST 100-YARD RECEIVING GAMES, Season Terrell Owens (2004) 7 Irving Fryar (1997) 6 Mike Quick (1983) 6 (nine times) last by DeSean Jackson (2013) 5
1. M 1. 2.	DeSean Jackson 1 Kevin Curtis 1 Pete Retzlaff 1 Tommy McDonald 1 Bud Grant 1 OST 100-YARD RECEIVING GAMES, Season Terrell Owens (2004) 7 Irving Fryar (1997) 6 Mike Quick (1983) 6
1. 1. 2. 4.	DeSean Jackson1Kevin Curtis1Pete Retzlaff1Tommy McDonald1Bud Grant1OST 100-YARD RECEIVING GAMES, SeasonTerrell Owens (2004)7Irving Fryar (1997)6Mike Quick (1983)6(nine times) last by DeSean Jackson (2013)5*regular season only
1. 1. 2. 4.	DeSean Jackson
1. 1. 2. 4.	DeSean Jackson
1. 1. 2. 4.	DeSean Jackson

4. (seven times) last by Irving Fryar (1996).....3

ALL-TIME MULTI-SACK PERFORMANCES

Date	Player/Opponent/Result	Sacks	10/8/06	Darwin Walker vs. Cowboys (W)	3.0
9/25/16	Fletcher Cox vs. Steelers (W)	2.0	10/8/06	Darren Howard vs. Cowboys (W)	2.0
	Fletcher Cox vs. Redskins (L)	2.0	9/17/06	Jevon Kearse vs. Giants (L)	2.5
12/6/15	Brandon Graham at Patriots (W)	2.0	9/17/06	Trent Cole vs. Giants (L)	2.0
12/6/15	Connor Barwin at Patriots (W)	2.0	9/17/06	Mike Patterson vs. Giants (L)	1.5
11/26/15	Vinny Curry at Lions (L)	2.0	9/10/06	Trent Cole at Texans (W)	2.0
11/8/15	Brandon Graham at Cobwoys (W)	2.0	11/20/05	Jevon Kearse at Giants (L)	2.5
	Fletcher Cox vs. Saints (W)	3.0	11/20/05	Trent Cole* at Giants (L)	2.0
11/23/14	Connor Barwin vs. Titans (W)	2.0	11/14/05	Trent Cole* vs. Cowboys (L)	2.0
11/23/14	Trent Cole vs. Titans (W)	2.0	9/12/05	Brian Dawkins at Falcons (L)	1.5
11/10/14	Brandon Graham vs. Panthers (W)	1.5	9/12/05	Darwin Walker at Falcons (L)	1.5
	Connor Barwin vs. Panthers (W)	3.5	1/23/05	<u>Derrick Burgess vs. Falcons (W)</u>	2.0
10/12/14	Vinny Curry vs. Giants (W)	2.0	12/5/04	Corey Simon vs. Packers (W)	2.0
	Connor Barwin vs. Giants (W)	3.0	12/5/04	Darwin Walker vs. Packers (W)	2.0
10/5/14	Connor Barwin vs. Rams (W)	2.0	11/28/04	Corey Simon at Giants (W)	2.0
12/22/13	Trent Cole vs. Bears (W)	3.0	11/7/04	Sam Rayburn at Steelers (L)	2.0
12/22/13	Mychal Kendricks vs. Bears (W)	2.0	10/31/04	Jevon Kearse vs. Ravens (W)	2.0
12/1/13	Brandon Graham vs. Cardinals (W)	2.0	9/26/04	Jevon Kearse at Lions (W)	3.0
12/1/13	Trent Cole vs. Cardinals (W)	2.0	11/16/03	Darwin Walker vs. Giants (W)	1.5
11/17/13	Trent Cole vs. Redskins (W)	2.0	12/21/02	N.D. Kalu at Cowboys (W)	2.0
12/13/12	Brandon Graham vs. Bengals (L)	2.5	12/8/02	Brandon Whiting at Seahawks (W)	2.0
12/13/12	Fletcher Cox* vs. Bengals (L)	1.5	12/1/02	N.D. Kalu vs. Rams (W)	3.0
12/2/12	Brandon Graham at Cowboys (L)	1.5	12/1/02	Hugh Douglas vs. Rams (W)	2.0
9/23/12	Jason Babin at Cardinals (L)	1.5	11/3/02	Hugh Douglas at Bears (W)	2.0
12/18/11	Jason Babin vs. Jets (W)	3.0	10/20/02	Carlos Emmons vs. Buccaneers (W)	2.0
12/11/11	Jason Babin at Dolphins (W)	3.0	12/9/01	Derrick Burgess at Chargers (W)	2.0
12/11/11	Trent Cole at Dolphins (W)	3.0	11/29/01	Corey Simon at Chiefs (W)	2.0
12/1/11	Jason Babin at Seahawks (L)	2.0	11/25/01	Corey Simon vs. Redskins (L)	2.0
10/30/11	Jason Babin vs. Cowboys (W)	2.0	11/18/01	Troy Vincent at Cowboys (W)	1.5
10/2/11	Jason Babin vs. 49ers (L)	3.0	11/11/01	Hugh Douglas vs. Vikings (W)	2.5
9/18/11	Cullen Jenkins at Falcons (L)	2.0	11/4/01	Hugh Douglas vs. Cardinals (W)	2.0
9/11/11	Jason Babin at Rams (W)	2.0	9/23/01	Brandon Whiting at Seahawks (W)	2.0
11/28/10	Trent Cole at Bears (L)	2.0	12/31/00		2.0
10/17/10	Trent Cole vs. Falcons (W)	2.0	11/19/00		2.0
9/26/10	Trent Cole at Jaguars (W)	2.0	11/19/00		2.0
9/26/10	Trevor Laws at Jaguars (W)	2.0	11/19/00		1.5
9/12/10	Juqua Parker vs. Packers (L)	2.0	11/5/00	Brandon Whiting vs. Cowboys (W)	1.5
	Trent Cole vs. 49ers (W)	2.0	10/22/00		1.5
12/13/09	Darren Howard at Giants (W)	2.0	10/8/00	Hugh Douglas vs. Redskins (L)	2.0
10/26/09	Trent Cole at Redskins (W)	2.0	9/24/00	Corey Simon at Saints (W)	2.0
9/13/09	Darren Howard at Panthers (W)	2.0	9/17/00	Hugh Douglas at Packers (L)	2.5
12/28/08	Chris Clemons vs. Cowboys (W)	2.0	9/3/00	Hugh Douglas at Cowboys (W)	2.0
11/16/08	Trent Cole at Bengals (T)	2.0	1/2/00	Tyrone Williams vs. Rams (W)	2.0
11/16/08	Darren Howard at Bengals (T)	2.0	12/19/99	Mike Mamula vs. Patriots (W)	3.0
11/2/08	Darren Howard at Seahawks (W)	1.5	10/31/99	Greg Jefferson vs. Giants (L)	1.5
9/21/08	Juqua Parker vs. Steelers (W)	2.5	11/22/98	Bill Johnson at Giants (L)	1.5
9/21/08	Darren Howard vs. Steelers (W)	2.0	11/15/98	Hugh Douglas at Redskins (L)	1.5
9/21/08	Omar Gaither vs. Steelers (W)	1.5	11/8/98	Hugh Douglas vs. Lions (W)	2.5
12/9/07	Trent Cole vs. Giants (L)	2.0	10/18/98	Hugh Douglas at Chargers (L)	4.5
10/28/07	Trent Cole at Vikings (W)	2.0	10/11/98	Hollis Thomas vs. Redskins (W)	2.0
9/23/07	Trent Cole vs. Lions (W)	3.5	10/11/98	Hugh Douglas vs. Redskins (W)	1.5
9/23/07	Brodrick Bunkley vs. Lions (W)	2.0	10/11/98	Al Wallace vs. Redskins (W)	1.5
9/23/07	Juqua Parker vs. Lions (W)	2.0	12/14/97	Greg Jefferson at Falcons (L)	2.0
9/9/07	Trent Cole at Packers (L)	1.5	11/2/97	Hollis Thomas at Cardinals (L)	1.5
1/13/07	Darwin Walker at Saints (L)	2.0	10/26/97	Rhett Hall vs. Cowboys (W)	3.5
12/31/06	Matt McCoy vs. Falcons (W)	2.0	10/26/97	William Thomas vs. Cowboys (W)	2.0
12/31/06	Juqua Parker vs. Falcons (W)	2.0	9/15/97	Bobby Taylor at Cowboys (L)	2.0
11/19/06	Trent Cole vs. Titans (L)	1.5	12/22/96	William Fuller vs. Cardinals (W)	3.0

* - denotes rookie

<u>Underline</u> - denotes playoff game

ALL-TIME MULTI-SACK PERFORMANCES

Data		Carlas	10/15/00		
<u>Date</u> 9/1/96	<u>Player/Opponent/Result</u> Mike Mamula at Redskins (W)	Sacks	10/15/90 9/30/90	Jessie Small vs. Vikings (W)	2.0
12/17/95	William Fuller vs. Cardinals (L)	2.0 2.0	9/30/90 9/16/90	Reggie White vs. Colts (L) Mike Pitts vs. Phoenix Cardinals (L)	3.0
12/10/95	William Fuller vs. Cowboys (W)	2.0 1.5	9/16/90	Reggie White vs. Phoenix Cardinals (L)	2.0 2.0
12/10/95	-				
	William Fuller at Seahawks (L)	2.0	12/18/89	Jerome Brown at Saints (L)	2.0
12/3/95	Kevin Johnson at Seahawks (L)	2.0	10/29/89	Clyde Simmons at Broncos (W)	3.5
11/19/95	Mike Mamula vs. Giants (W)	3.0	10/29/89		1.5
11/19/95	Andy Harmon vs. Giants (W)	2.0 2.0	10/22/89 10/15/89	Seth Joyner vs. LA Raiders (W)	2.0 2.5
10/29/95				Jerome Brown at Phoenix Cardinals (W)	
10/29/95	Andy Harmon vs. Rams (W)	2.0	10/8/89	Reggie White vs. Giants (W)	2.0
10/15/95	Andy Harmon at Giants (W)	2.0	9/24/89	Reggie White vs. 49ers (L)	2.5
10/15/95	Kevin Johnson at Giants (W)	2.0	9/24/89	Mike Pitts vs. 49ers (L)	2.0
10/8/95	Andy Harmon vs. Redskins (W)	3.0	9/24/89	Clyde Simmons vs. 49ers (L)	2.0
10/1/95	Mike Mamula at Saints (W)	2.0	9/17/89	Jerome Brown at Redskins (W)	2.0
12/18/94	Mike Flores vs. Giants (L)	2.0	9/10/89	Clyde Simmons vs. Seahawks (W)	2.0
12/4/94	William Fuller at Cowboys (L)	1.5	12/18/88	Reggie White at Cowboys (W)	2.0
11/6/94	Andy Harmon vs. Cardinals (W)	2.0	12/10/88	Reggie White at Phoenix Cardinals (W)	2.0
10/24/94	William Thomas vs. Oilers (W)	2.0	11/27/88	Clyde Simmons vs. Phoenix Cardinals (W)	2.5
9/18/94	Bill Romanowski vs. Packers (W)	1.5	11/6/88	Reggie White vs. LA Rams (W)	2.0
9/12/94	William Fuller vs. Bears (W)	2.0	10/30/88	Reggie White vs. Falcons (L)	2.0
1/3/94	Andy Harmon vs. 49ers (W)	3.0	10/10/88	Reggie White vs. Giants (W)	2.5
12/26/93		2.0	10/2/88	Clyde Simmons vs. Oilers (W)	2.0
12/6/93	Andy Harmon at Cowboys (L)	2.5	9/25/88	Reggie White at Vikings (L)	4.0
11/28/93	Mike Flores at Redskins (W)	2.0	12/27/87	Reggie White vs. Bills (W)	2.0
10/31/93	Andy Harmon vs. Cowboys (L)	2.0	12/20/87	Reggie White at Jets (W)	2.0
9/19/93	Clyde Simmons vs. Redskins (W)	2.0	12/6/87	Reggie White at Giants (L)	2.0
12/27/92		1.5	11/29/87	Mike Pitts at Patriots (W)	2.0
12/13/92	Clyde Simmons at Seahawks (W)	2.0	11/29/87	Reggie White at Patriots (W)	2.0
12/13/92	Reggie White at Seahawks (W)	2.0	11/22/87	Reggie White vs. St. Louis Rams (L)	2.0
12/6/92	Andy Harmon vs. Vikings (W)	2.5	11/15/87	Reggie White vs. Giants (L)	3.0
11/29/92	Mike Pitts at 49ers (L)	2.0	11/1/87	Jerome Brown at St. Louis Rams (W)	2.0
11/22/92	Reggie White at Giants (W)	3.5	11/1/87	Reggie White at St. Louis Rams (W)	2.0
11/22/92	Clyde Simmons at Giants (W)	3.0	10/25/87	Reggie White vs. Cowboys (W)	2.5
11/8/92	Clyde Simmons vs. LA Raiders (W)	1.5	10/18/87	Fred Smalls at Packers (L)	2.5
11/8/92	Reggie White vs. LA Raiders (W)	1.5	10/18/87	Ray Phillips at Packers (L)	1.5
10/11/92	Clyde Simmons at Chiefs (L)	2.0	9/20/87	Clyde Simmons vs. Saints (W)	1.5
10/5/92	Reggie White vs. Cowboys (W)	2.0	9/20/87	Reggie White vs. Saints (W)	1.5
9/20/92	Clyde Simmons vs. Broncos (W)	1.5	12/14/86	Reggie White at Cowboys (W)	3.0
9/13/92	Clyde Simmons at Phoenix Cardinals (W)	3.0	12/7/86	Reggie White vs. St. Louis Rams (T)	2.0
12/22/91	Reggie White vs. Redskins (W)	2.0	11/30/86	Reggie White at LA Raiders (W)	4.0
12/8/91	Clyde Simmons at Giants (W)	2.0	11/23/86	Ken Clarke at Seahawks (L)	2.0
12/2/91	Seth Joyner at Oilers (W)	2.0	11/9/86	Greg Brown vs. Giants (L)	2.0
11/17/91	Clyde Simmons vs. Bengals (W)	2.0	11/2/86	Reggie White at St. Louis Rams (L)	4.0
11/17/91	Reggie White vs. Bengals (W)	2.0	10/5/86	Garry Cobb at Falcons (W)	4.0
11/4/91	Clyde Simmons vs. Giants (W)	1.5	9/7/86	Ken Clarke at Redskins (L)	2.0
11/4/91	Reggie White vs. Giants (W)	1.5	12/22/85	Garry Cobb at Vikings (W)	2.0
10/6/91	Wes Hopkins at Buccaneers (L)	2.0	12/22/85	Reggie White at Vikings (W)	2.0
9/22/91	Clyde Simmons vs. Steelers (W)	2.0	12/22/85	Reggie Wilkes at Vikings (W)	2.0
9/15/91	Clyde Simmons at Cowboys (W)	4.5	12/8/85	Ray Ellis vs. Redskins (L)	2.0
9/15/91	Jerome Brown at Cowboys (W)	2.5	11/17/85	Reggie White at St. Louis Rams (W)	3.0
9/15/91	Mike Golic at Cowboys (Ŵ)	2.0	11/10/85	Ken Clarke vs. Falcons (W)	2.0
9/1/91	Reggie White at Packers (W)	3.0	11/10/85	Reggie White vs. Falcons (W)	2.0
12/29/90	Seth Joyner at Phoenix Cardinals (W)	2.0	10/13/85	Greg Brown vs. St. Louis Rams (W)	3.0
12/16/90	Clyde Simmons vs. Packers (W)	1.5	10/6/85	Greg Brown at Saints (L)	1.5
12/16/90	Reggie White vs. Packers (W)	1.5	10/6/85	Ken Clarke at Saints (L)	1.5
11/18/90	Clyde Simmons at Falcons (W)	2.0	9/29/85	Reggie White vs. Giants (L)	2.5
11/12/90	Reggie White vs. Redskins (W)	2.0	9/29/85	Ken Clarke vs. Giants (L)	1.5
11/4/90	Seth Joyner vs. Patriots (W)	2.0	12/16/84	Greg Brown at Falcons (L)	4.0
, ., , , .	,	2.0	,,	5 _ · _ · · · · · · · · · · · · · · · ·	

* - denotes rookie

<u>Underline</u> - denotes playoff game

ALL-TIME MULTI-SACK PERFORMANCES

Date	Player/Opponent/Result	Sacks
12/16/84	Ken Clarke at Falcons (L)	2.0
12/16/84	Byron Darby at Falcons (L)	2.0
12/9/84	Byron Darby vs. Patriots (W)	1.5
12/9/84	Dennis Harrison vs. Patriots (W)	1.5
12/2/84	Greg Brown vs. Cowboys (L)	1.5
11/25/84	Dennis Harrison at St. Louis Rams (L)	1.5
11/4/84	Ken Clarke at Lions (T)	3.0
10/21/84	Dennis Harrison vs. Giants (W)	2.0
10/21/84	Greg Brown vs. Giants (W)	1.5
10/14/84	Ken Clarke vs. Colts (W)	2.0
10/14/84	Dennis Harrison vs. Colts (W)	2.0
9/30/84	Greg Brown at Redskins (L)	2.0
12/18/83	Greg Brown at St. Louis Rams (L)	2.5
11/20/83	Greg Brown vs. Giants (L)	2.0
11/13/83	Dennis Harrison at Bears (L)	3.0
10/9/83	Dennis Harrison at Giants (W)	2.0
10/2/83	Dennis Harrison at Falcons (W)	3.0
9/25/83	Carl Hairston at St. Louis Rams (L)	2.0
9/25/83	Joel Williams at St. Louis Rams (L)	1.5
12/26/82	Greg Brown at Cowboys (W)	2.0
12/26/82	Dennis Harrison at Cowboys (W)	1.5
12/19/82	Carl Hairston vs. Oilers (W)	2.0
12/11/82	Dennis Harrison at Giants (L)	2.0
12/5/82	Dennis Harrison vs. St. Louis Rams (L)	2.0
11/28/82	Dennis Harrison at Redskins (L)	2.0

* - denotes rookie

<u>Underline</u> - denotes playoff game

MOST MULTI-SACK GAMES, Career

1.	Reggie White
2.	Clyde Simmons 22
3.	Trent Cole
4.	Hugh Douglas 13
5.	Dennis Harrison 11
	*includes playoff games

MOST MULTI-SACK GAMES, Season

1.	Reggie White (1987) 9
2.	Clyde Simmons (1992) 7
3.	Jason Babin (2011) 6
	Reggie White (1988) 6
5.	Hugh Douglas (2000)5
	Clyde Simmons (1991) 5
	*regular season only

MOST 3-SACK GAMES, Career

1.	Reggie White	
2.	Clyde Simmons 4	
3.	Trent Cole	
	Jason Babin	
5.	Connor Barwin , four other players tied with 2	
	*includes playoffs	

MOST 3-SACK GAMES, Season

1.	Jason Babin (2011)
	Reggie White (1986) 3
3.	Connor Barwin (2014) 2
	Dennis Harrison (1983) 2
	Clyde Simmons (1992) 2
	*regular season only

MOST CONSECUTIVE MULTI-SACK GAMES

1.	Reggie White (1987) 4
2.	Jason Babin (2011) 3
	William Fuller (1995)
	Andy Harmon (1995) 3
	Dennis Harrison (1982)
	Reggie White (1986) 3

MULTI-INTERCEPTION PERFORMANCES SINCE 1960

Date	<u>Player/Opponent/Result</u>	INTs	11/7/71 Bill Bradley at Redskins (T)
9/9/12	Dominique Rodgers-Cromartie at Browns (W)	2	10/31/71 Bill Bradley vs. Broncos (W)
9/9/12	Kurt Coleman at Browns (W)	2	9/26/71 Bill Bradley vs. Cowboys (L)
10/16/11	Kurt Coleman at Redskins (W)	3	11/8/70 Adrian Young vs. Dolphins (W)
11/21/10	Asante Samuel vs. Giants (W)	2	12/21/69 Joe Scarpati at 49ers (L)
11/15/10	Dimitri Patterson at Redskins (W)	2	10/13/69 Nate Ramsey at Baltimore Colts (L)
11/7/10	Asante Samuel vs. Colts (W)	2	11/17/68 Al Nelson at Giants (L)
11/29/09	Asante Samuel vs. Redskins (W)	2	10/29/67 Ron Medved vs. Cowboys (W)
10/11/09	Asante Samuel vs. Buccaneers (W)	2	10/23/66 Joe Scarpati at Giants (Ŵ)
9/13/09	Sheldon Brown at Panthers (W)	2	9/18/66 Joe Scarpati vs. Falcons (W)
10/8/06	Lito Sheppard vs. Cowboys (W)	2	12/12/65 Jim Nettles at Steelers (W)
10/2/05	Sheldon Brown at Chiefs (W)	2	12/12/65 Joe Scarpati at Steelers (W)
10/17/04	Lito Sheppard vs. Panthers (W)	2	11/28/65 Nate Ramsey at St. Louis Rams (W)
12/8/02	Bobby Taylor at Seahawks (W)	2	11/28/65 Al Nelson at St. Louis Rams (W)
1/12/02	Damon Moore vs. Buccaneers (W)	2	12/13/64 Nate Ramsey at St. Louis Rams (L)
12/16/01	Brian Dawkins at Redskins (W)	2	12/1/63 Dave Lloyd at Steelers (T)
9/24/00	Troy Vincent at Saints (W)	2	10/13/63 Don Burroughs at Redskins (W)
12/19/99	Troy Vincent vs. Patriots (W)	2	12/9/62 Ben Scotti vs. Steelers (L)
12/14/96	Michael Zordich at Jets (W)	2	10/6/62 Don Burroughs at Steelers (L)
9/22/96	William Thomas at Falcons (W)	2	12/3/61 Don Burroughs at Steelers (W)
	William Thomas vs. Cardinals (W)	2	12/3/61 Chuck Bednarik at Steelers (W)
	William Thomas at Giants (W)	2	11/27/60 Don Burroughs vs. Giants (W)
	Eric Allen vs. Saints (W)	2	10/16/60 Gene Johnson vs. Lions (W)
	Mark McMillian at Giants (L)	2	10/9/60 Don Burroughs vs. St. Louis Rams (W)
1/3/93	Eric Allen at Saints (W)	2	9/30/60 Chuck Weber at Cowboys (W)
1/3/93	Eric Allen vs. LA Raiders (W)	2	
11/17/91	Wes Hopkins vs. Bengals (W)	2	* - denotes rookie
9/15/91	Rich Miano at Cowboys (W)	2	
	Eric Allen vs. Cowboys (W)	2	<u>Underline</u> - denotes playoff game
12/23/90 12/18/88		2	
	Wes Hopkins at Cowboys (W)		
	Terry Hoage at Giants (W)	2	MOST MULTI-INT GAMES, Career
9/4/88	Terry Hoage at Buccaneers (W)	2	1. Bill Bradley
9/20/87	Elbert Foules vs. Saints (W)	2	2. Don Burroughs 5
	Roynell Young vs. Redskins (L)	2 2	Herman Edwards 5
9/14/86	Andre Waters at Bears (L)	2	4. Asante Samuel, Eric Allen
	Wes Hopkins vs. Cowboys (W)		Wes Hopkins, Joe Scarpati
12/2/84	Wes Hopkins vs. Cowboys (L)	2	*includes playoff games
	Roynell Young vs. Oilers (W)	2	
12/20/81	Herman Edwards vs. St. Louis Rams (W)	2	MOST MULTI-INT GAMES, Season
9/17/81	Brenard Wilson at Bills (W)	2	1. Bill Bradley (1971)
1/3/81	<u>Herman Edwards vs. Vikings (W)</u>	2	2. eight times, last by Asante Samuel (2010) 2
1/3/81	Roynell Young vs. Vikings (W)	2	*regular season only
9/22/80	Herman Edwards vs. Giants (W) Herman Edwards vs. Browns (L)	2	regular season only
11/4/79		2	
10/14/79	Randy Logan at St. Louis Rams (W)	2	MOST 3-INT GAMES, Career
12/17/78	Herman Edwards vs. Giants (W)	2	1. Kurt Coleman 1
9/17/78	Deac Sanders at Saints (W)	2	Don Burroughs
12/4/77	Randy Logan at Cowboys (L)	2	Jim Nettles 1
11/6/77	Deac Sanders vs. Saints (W)	2	Nate Ramsey 1
10/9/77	Deac Sanders at Giants (W)	2	Joe Scarpati1
12/21/75	Frank LeMaster at Redskins (W)	2	Chuck Weber
12/21/75	Artimus Parker at Redskins (W)	2	*includes playoffs
11/30/75	Bill Bergey vs. 49ers (W)	2	
10/5/75	Bill Bradley vs. Redskins (W)	2	CONSECUTIVE MULTI-INT GAMES
11/5/72	Bill Bradley vs. St. Louis Rams (T)	2	1. Bill Bradley (1971)
10/8/72	Bill Bradley at Redskins (L)	2	,,,,,,,,,,,,,,,,,,,,,,,,,,,,,,,,,,,,,,,
12/12/71	Leroy Keyes vs. St. Louis Rams (W)	2	
11/21/71	Bill Bradley at St. Louis Rams (W)	2	1

ALL-TIME INTERCEPTION RETURNS FOR TDS

Date	Player/Opponent/Result	Yards	12/21/75	Frank LeMaster at Redskins (W)	89
	Malcolm Jenkins at Redskins (L)	86	12/21/75	Joe Lavender at Redskins (W)	36
12/6/15	Malcolm Jenkins at Patriots (W)	99	9/29/74	Joe Lavender vs. Baltimore Colts (W)	37
11/8/15	Jordan Hicks* at Cowboys (W)	67	12/9/73	John Outlaw vs. Jets (W)	45
10/19/15	Nolan Carroll vs. Giants (W)	17	12/19/71	Al Nelson at Giants (W)	19
11/10/14	Bradley Fletcher vs. Panthers (W)	34	10/19/69	Bill Bradley* at Cowboys (L)	56
9/28/14	Malcolm Jenkins at 49ers (L)	53	10/13/69	Nate Ramsey at Baltimore Colts (L)	26
12/22/13	Brandon Boykin vs. Bears (W)	54	9/21/69	Joe Scarpati vs. Browns (L)	34
11/13/11	Asante Samuel vs. Cardinals (L)	20	12/10/67	Joe Scarpati at Cowboys (L)	67
11/15/10	Dimitri Patterson at Redskins (W)	40	10/8/67	Don Hultz at Falcons (W)	16
12/6/09	Sheldon Brown at Falcons (W)	83	11/20/66	Jim Nettles at 49ers (W)	34
10/26/09	Will Witherspoon at Redskins (W)	9	12/12/65	Jim Nettles* at Steelers (W)	56
1/4/09	Asante Samuel at Vikings (W)	44	12/12/65	George Tarasovic at Steelers (W)	40
12/15/08	Asante Samuel vs. Browns (W)	50	12/12/65	Maxie Baughan at Steelers (W)	33
10/12/08	Juqua Parker at 49ers (W)	55	12/6/64	Joe Scarpati* vs. Cowboys (W)	24
12/17/06	Trent Cole at Giants (W)	19	10/25/64		94
12/10/06	Michael Lewis at Redskins (W)	84	11/10/63	Lee Roy Caffey* at Giants (L)	87
11/12/06	Sheldon Brown vs. Redskins (W)	70	10/13/57	Jimmy Harris* at Browns (L)	65
10/8/06	Lito Sheppard vs. Cowboys (W)	102	10/5/57	Jerry Norton vs. Giants (L)	99
10/2/05	Sheldon Brown at Chiefs (W)	40	10/14/56		28
11/15/04		101	11/13/55		40
10/17/04	Lito Sheppard vs. Panthers (W)	64	10/15/55		42
10/5/03	ND Kalu vs. Redskins (W)	15	12/12/54		69
1/11/03	<u>Bobby Taylor vs. Falcons (W)</u>	39	11/15/53		26
12/21/02	Shawn Barber at Cowboys (W)	80	12/14/52		45
12/1/02	Bobby Taylor vs Rams (W)	23	12/7/52	Vic Sears vs. Dallas Texans (W)	9
1/12/02	<u>Damon Moore vs. Buccaneers (W)</u>	59	11/2/52	Russ Craft at Packers (L)	32
11/18/01	Jeremiah Trotter at Cowboys (W)	50	10/29/50	Joe Muha vs. Redskins (W)	19
11/18/01	William Hampton at Cowboys (W)	33	10/22/50	Norm Willey* at Steelers (W)	41
11/19/00	Mike Caldwell vs. Cardinals (W)	26	9/24/50	Frank Reagan at Chicago Cardinals (W)	46 (lateral)
9/3/00	Jeremiah Trotter at Cowboys (W)	27	12/4/49	Joe Muha at Giants (W)	28
1/2/00	Mike Mamula vs. Rams (W)	41	11/20/49	Pat McHugh vs. NY Bulldogs (W)	21
1/2/00	Al Harris vs. Rams (W)	17	11/10/46	Gil Steinke at Giants (L)	52
11/21/99	Brandon Whiting vs. Colts (L)	22	12/3/44	Vic Lindskog* vs. Brooklyn Tigers (W)	65
10/24/99	Brian Dawkins at Dolphins (L)	67	11/26/44	Tom Miller vs. Bears (L)	35
10/3/99	Bobby Taylor at Giants (L)	18	11/19/44		50
12/7/97	Brian Dawkins vs. Giants (L)	64	11/7/43	Larry Cabrelli vs. Redskins (T)	24
11/3/96	Troy Vincent at Cowboys (W)	90 (lateral)	10/31/43	Ben Kish vs. Chicago Cardinals (W)	86
12/30/95	<u>William Thomas vs. Lions (W)</u>	30	9/16/38	Jay Arnold at Pittsburgh Pirates (W)	22
12/30/95	Barry Wilburn vs. Lions (W)	24	10/10/37	Maurice Harper* at Redskins (W)	20
9/10/95	William Thomas at Cardinals (W)	37	11/6/34	Swede Hanson vs. Cincinnati Reds (W) Lee Woodruff vs. Cincinnati Reds (W)	N/A 55
12/24/94	Mike Zordich at Bengals (L) Greg Jackson at Redskins (W)	18 55	11/20/33	Lee woodrun vs. Cincinnati Reds (W)	55
	Eric Allen vs. Saints (W)	33	* - denote	as rookio	
12/26/93		25	- denote	estoukie	
10/3/93	Eric Allen at Jets (W)	94	MOS	T INT-TDs, Career (includes playo	ffs)
9/19/93	Eric Allen vs. Redskins (W)	29		ic Allen	
1/3/93	Eric Allen at Saints (W)	18		alcolm Jenkins, Sheldon Brown, Asante Sar	
12/6/92	Seth Joyner vs. Vikings (W)	24		to Sheppard, Bobby Taylor, Joe Scarpati	
11/22/92	Seth Joyner at Giants (W)	43			
12/22/91	Otis Smith vs. Washington (W)	74	MOS	T INT-TDs, Season (regular seaso	n only)
12/23/90	Eric Allen vs. Cowboys (W)	35		ic Allen (1993)	
11/25/90	Byron Evans vs. Giants (W)	23		to Sheppard (2004), Seth Joyner (1992)	4
11/12/90		30	Bi	bbles Bawel (1955)	2
12/3/89	Clyde Simmons at Giants (W)	60			2
9/10/89	Eric Everett vs. Seahawks (W)	30	MOC	TINT TDe Came	
10/27/85		24	MUS	T INT-TDs, Game	
9/29/85	Herman Edwards vs. Giants (L)	3	I. Er	ic Allen (12/26/93 vs. NO)	2
	Richard Blackmore vs. Oilers (W)	20			
	Frank LeMaster vs. Giants (W)	9		SECUTIVE GAMES WITH AN INT-T	
	John Sanders vs. Washington (W)	19	1. Er	ic Allen (1993)	2
	2				

ALL-TIME FUMBLE RECOVERIES FOR TDS

Date	Player/Opponent/Result	Yards	10/4/59 Ch	huck Weber vs. Giants (W)	0
1/3/16	Walter Thurmond at Giants (W)	83		orm Willey vs. Giants (W)	0
10/5/14	Cedric Thornton vs. Rams (W)	0		om Scott* at Chicago Cardinals (W)	0
9/7/14	Fletcher Cox vs. Jaguars (W)	17		pert Van Buren vs. Dallas Texans (W)	0
10/27/13		2		ete Pihos vs. Chicago Cardinals (W)	12
12/18/11	Juqua Parker vs. Jets (W)	47		ike Jarmoluk vs. Redskins (W)	16
11/7/11	Brian Rolle vs. Bears (L)	22		erry Cowhig at Steelers (W)	25
9/11/11	Juqua Parker at Rams (W)	56		ohn Green vs. Redskins (W)	2
10/10/10		52		uss Craft vs. LA Rams (W)	21
12/13/09		60		osh Pritchard at Steelers (W)	18
9/13/09	Victor Abiamiri at Panthers (W)	2		pe Muha vs. Giants (W)	2
12/28/08	Joselio Hanson vs. Cowboys (W)	96		ack Banta vs. Redskins (T)	0
12/28/08		73		ack Hinkle vs. Chicago Cardinals (W)	0
9/15/08	Chris Gocong at Cowboys (L)	0		. Wukits* at Giants (L)	2
12/30/07	Kevin Curtis vs. Bills (W)	0		upert Pate at Redskins (L)	53
12/23/07		Ũ		c Sears at Cleveland Rams (L)	25
9/24/06	Mike Patterson at 49ers (W)	98		on Looney* at Packers (L)	44
10/9/05	Sheldon Brown at Cowboys (L)	80		neodore Schmitt at Giants (L)	63
1/16/05	Freddie Mitchell vs. Vikings (W)	0		ob Pylman* vs. Giants (W)	88
12/15/02		44		be Carter vs. Giants (W)	92
12/9/01	Brian Dawkins vs. Chargers (W)	44		ay Arnold at Pittsburgh Pirates (W)	18
9/30/01	Damon Moore vs. Cowboys (W)	10		pe Pilconis at Pittsburgh Pirates (L)	22
9/15/97	William Thomas at Cowboys (L)	37	10/01/07 00		22
12/22/96		4	* - denotes ro	aakia	
10/13/96		23		denotes playoff game	
9/30/96	Rhett Hall vs. Cowboys (L)	32	<u>onder tine</u> - d	ienotes playon game	
12/24/95	Jerome Henderson at Bears (L)	0	MOST F	-R-TDs, Career	
10/29/95	Kevin Johnson vs. St. Louis Rams (W)	37		Joyner	
10/25/75		58		yers, last by Juqua Parker	
9/24/95	Greg Jackson at Raiders (L)	45		udes playoff games	
1/3/94	Byron Evans at 49ers (W)	40 30			
9/13/92	Reggie White at Phoenix Cardinals (W)	37	MUSIF	-R-TDs, Season	
11/24/91	Seth Joyner at Phoenix Cardinals (W)	34		Curtis (2007) 2	
11/24/91	Clyde Simmons at Phoenix Cardinals (W)	0		Joyner (1991) 2	
10/6/91	Seth Joyner at Buccaneers (L)	0		a Parker (2011)	
11/12/90		18		ılar season only	
12/3/89	Andre Waters at Giants (W)	3	CONSEC	CUTIVE GAMES WITH A FR-TD	
11/20/88	Cris Carter at Giants (W)	0	1. Kevin	n Curtis (2007)	
9/20/87	Seth Joyner vs. Saints (W)	18			
9/13/87	Reggie White at Redskins (L)	70			
12/15/85	Dave Little at Chargers (L)	, o 0			
12/26/82	Greg Brown at Cowboys (W)	0			
10/11/81	Frank LeMaster at Saints (W)	47			
9/27/81	Greg Brown* vs. Redskins (W)	47			
11/16/80	Jerry Robinson at Redskins (W)	, 59			
11/19/78	Herman Edwards at Giants (W)	26			
12/1/74	Will Wynn vs. Packers (W)	87			
10/6/74	Bill Dunstan at Chargers (W)	46			
9/23/74	Joe Lavender vs. Cowboys (W)	96			
11/4/73	Will Wynn* vs. Patriots (W)	24			
11/21/71	Steve Smith at St. Louis Cardinals (W)	5			
11/21/71	Ben Hawkins at St. Louis Cardinals (W)	5			
11/15/70		21			
12/18/66		60			
10/10/65		62			
11/22/64		0			
11/27/60	J.D. Smith vs. Giants (W)	0			
11/20/60	Jimmy Carr at Giants (W)	38			
12/13/59	Don Owens vs. Browns (L)	3			
11/22/59	Jerry Huth vs. LA Rams (W)	0			
,, .,	,	5	l		

ALL-TIME KICK RETURNS FOR TDS

PUNT F	RETURNS FOR TOUCHDOWNS		KICKOF	F RETURNS FOR TOUCHDOWNS	
Date	<u>Player/Opponent/Result</u>	Yards	Date	<u>Player/Opponent/Result</u>	<u>Yards</u>
12/2/12	Damaris Johnson* at Cowboys (L)	98	11/23/14	Josh Huff* vs. Titans (W)	107
9/27/15	Darren Sproles at Jets (W)	89	9/17/61	Timmy Brown vs. Browns (W)	105
11/22/92	Vai Sikahema at Giants (W)	87	10/7/50	Russ Craft vs. LA Rams (W)	103
9/13/09	DeSean Jackson at Panthers (W)	85	9/21/14	Chris Polk vs. Redskins (W)	102
10/19/03	Brian Westbrook at Giants (W)	84	11/13/38	Dave Smukler at Brooklyn Dodgers (L)	100
12/6/15	Darren Sproles at Patriots (W)	83	11/23/08	Quintin Demps* at Ravens (L)	100
9/28/14	Darren Sproles at 49ers (L)	82	9/22/63	Timmy Brown vs. Cardinals (L)	100
12/21/03	Brian Westbrook vs. 49ers (L)	81	12/2/62	Timmy Brown at Redskins (W)	99
10/4/59	Tommy McDonald vs. Giants (W)	81	12/11/77	Wilbert Montgomery* vs. Giants (W)	99
10/25/42	Ernie Steele* at Bears (L)	80 (lateral)	10/23/16	Josh Huff vs. Vikings (W)	98
12/21/47	<u>Bosh Pritchard at Steelers (W)</u>	79	9/22/68	Alvin Haymond vs. Giants (L)	98
11/25/02	Brian Mitchell at 49ers (W)	76	12/2/45	Steve Van Buren at Giants (L)	98
11/30/86	Greg Garrity at LA Raiders (W)	76	11/1/42	Bosh Pritchard* at Redskins (L)	97
12/13/09	DeSean Jackson at Giants (W)	72	9/22/96	Derrick Witherspoon at Falcons (W)	97
9/24/00	Brian Mitchell at Saints (W)	72	11/12/44	Steve Van Buren* vs. Giants (T)	97
10/30/49	Clyde Scott* at Steelers (W)	70	9/24/55	Jerry Norton vs. Giants (W)	96
11/23/47	Pat McHugh* at Boston Yanks (L)	69	11/24/96	Derrick Witherspoon at Cardinals (L)	95
10/5/08	DeSean Jackson* vs. Redskins (L)	68	9/28/47	Steve Van Buren vs. Redskins (W)	95
11/6/66	Aaron Martin vs. Cowboys (W)	67	11/4/01	Brian Mitchell at Cardinals (W)	94
12/3/61	Timmy Brown at Steelers (W)	66	12/24/94	Herschel Walker at Bengals (L)	94
11/10/14	Darren Sproles vs. Panthers (W)	65	11/6/66	Timmy Brown vs. Cowboys (W)	93
12/19/10	DeSean Jackson at Giants (W)	65	12/2/79	Billy Campfield vs. Lions (W)	92
12/19/65	Bob Shann* vs. Lions (L)	63	11/6/66	Timmy Brown vs. Cowboys (W)	90
10/11/59	Art Powell* vs. Steelers (W)	58	11/14/99	Allen Rossum vs. Redskins (W)	89
9/3/78	Wally Henry vs. LA Rams (L)	57	11/18/84	Andre Waters* vs. Redskins (W)	89
11/9/52	Don Stevens* vs. Redskins (W)	56	10/1/00	Brian Mitchell vs. Falcons (W)	89
10/31/48	Bosh Pritchard at Steelers (W)	55	10/16/16	Wendell Smallwood* at Redskins (L)	86
10/22/44	Steve Van Buren* vs. Boston Yanks (W)	55	12/17/95	Derrick Witherspoon vs. Cardinals (W)	86
10/6/68	Alvin Haymond at Redskins (L)	54	11/2/97	Willie Clark at Cardinals (L)	39
10/26/52	Bibbles Bawel* at Giants (W)	52			
12/8/46	Steve Van Buren at Boston Yanks (W)	50	* - denote	es rookie	
12/4/49	Frank Reagan at Giants (W)	41			
11/2/47	Pete Pihos* at Redskins (W)	26			
10/18/36	Stumpy Thomason at Boston Redskins (L)	15			
* - denote	es rookie				

<u>Underline</u> - denotes playoff game

BLOCKED PUNT RETURNS FOR TOUCHDOWNS

Date	<u>Player/Opponent/Result</u>	<u>Yards</u>
12/6/15	Najee Goode at Patriots (W)	24
12/28/14	Trey Burton* at Giants (W)	27
10/5/14	Chris Maragos vs. Rams (W)	10
9/28/14	Brad Smith at 49ers (L)	0
11/22/92	Ken Rose at Giants (W)	3
9/2/84	Rich Kraynak at Giants (L)	8
10/31/71	Bill Hobbs vs. Broncos (W)	0
12/20/70	Mike Dirks vs. Steelers (W)	0
11/12/67	Jim Nettles at LA Rams (L)	0
12/18/49	<u>Leo Skladany* at LA Rams (W)</u>	2
11/3/46	Augie Lio vs. Giants (W)	0

* - denotes rookie

<u>Underline</u> - denotes playoff game

MISSED FIELD GOAL RETURNS FOR TOUCHDOWNS

Date	<u>Player/Opponent/Result</u>	<u>Yards</u>
9/26/71	Al Nelson vs. Cowboys (L)	101
12/11/66	Al Nelson vs. Browns (W)	100
9/16/62	Timmy Brown vs. St. Louis Cardinals (L)	99

BLOCKED FIELD GOAL RETURNS FOR TOUCHDOWNS

Date	<u>Player/Opponent/Result</u>	<u>Yards</u>
10/23/05	Matt Ware vs. Chargers (W)	65
11/20/88	Clyde Simmons at Giants (W)	15

BEST PERFORMANCES VS. EAGLES



SCORING

Most Touchdowns Scored

- 5 James Stewart, Jaguars (10/12/97 at Jax.) (all rushing)
- 4 Joseph Addai, Colts (11/26/06 at Ind.); Larry Brown, Redskins (12/16/73 at Was.); Ron Johnson, Giants (10/2/72 at Phi.); MacArthur Lane, Cardinals (10/18/70 at Phi.); John David Crow, Cardinals (12/16/62 at StL); Jim Taylor, Packers (11/11/62 at Phi.); Jim Brown, Browns (11/19/61 at Cle.)

Most Field Goals

5 (7 times) last by Josh Brown, Giants (10/27/13 at Phi., 5 att) and Al Del Greco, Titans (12/3/00 at Phi., 5 att)

Longest Field Goal

- 62 Matt Bryant, Buccaneers (10/22/06 at TB)
- 56 Justin Tucker, Ravens (9/16/12 at Phi.)
- 56 Mason Crosby, Packers (9/12/10 at Phi.)
- 56 Morten Andersen, Saints (12/26/93 at Phi.)
- 55 (2 times) last by Martin Gramatica (12/23/07 at NO)

RUSHING

Most Rushing Attempts

43 Butch Woolfolk, Giants (11/20/83 at Phi.)

Most Yards Rushing

- 237 Emmitt Smith, Cowboys (10/31/93 at Phi.) 30 att.
- 237 Jim Brown, Browns (11/19/61 at Cle.) 34 att.
- 235 Doug Martin, Buccaneers (11/22/15 vs. TB) 27 att.
- 223 Jim Brown, Browns (11/3/63 at Phi.) 28 att.
- 221 Gerald Riggs, Redskins (9/17/89 at Was.) 29 att.

Most Touchdowns Rushing

- 5 James Stewart, Jaguars (10/12/97 at Jax.)
- 4 Joseph Addai, Colts (11/26/06 at Ind.); Jim Taylor, Packers (11/11/62 at Phi.); Jim Brown, Browns (11/19/61 at Cle.)

Longest Run From Scrimmage

- 87t John Henry Johnson, Steelers (12/11/60 at Pit.)
- 85t Reggie Brooks, Redskins (9/19/93 at Phi.)
- 84t Herschel Walker, Cowboys (12/14/86 at Dal.)
- 84 Doug Martin, Buccaneers (11/22/15 vs. TB)

PASSING

Most Passes Attempted

- 58 Ryan Fitzpatrick, Jets (9/27/15 at NYJ)
- 56 Tom Brady, Patriots (12/6/15 at NE)
- 56 Fran Tarkenton, Vikings (12/3/78 at Min.)
- 54 Tom Brady, Patriots (11/25/07 at NE)
- 54 Dan Marino, Dolphins (12/9/90 at Mia.) (OT)

Most Passes Completed

- 37 Daunte Culpepper, Vikings (9/20/04 at Phi.)
- 36 Philip Rivers, Chargers (9/15/13 at Phi.)
- 35 Ryan Fitzpatrick, Jets (9/27/15 at NYJ)
- 34 Tom Brady, Patriots (11/25/07 at NE)
- 34 Tom Ramsey, Patriots (11/29/87 at NE) (OT)

Most Yards Gained Passing

- 446 Jon Kitna, Lions (9/23/07 at Phi.)
- 429 Eli Manning, Giants (9/28/14 at NYG)
- 428 Joe Montana, 49ers (9/24/89 at Phi.)
- 427 Kirk Cousins, Redskins (9/21/14 at Phi.)
- 419 Philip Rivers, Chargers (9/15/13 at Phi.)

Most Touchdown Passes

5 Matthew Stafford, Lions (11/26/15 at Det.); Jameis Winston, Buccaneers (11/22/15 vs. TB); Eli Manning, Giants (12/30/12 at NYG); Joe Montana, 49ers (9/24/89 at Phi.); Craig Morton, Cowboys (10/19/69 at Dal.); Don Meredith, Cowboys (10/9/66 at Dal.); Don Meredith, Cowboys (9/29/68 at Phi.); Sonny Jurgensen, Redskins (10/11/64 at Was.); Sammy Baugh, Redskins (9/28/47 at Phi.); Frank Filchock, Redskins (10/8/44 at Phi.)

Longest Pass Play

- 96 Bill Kilmer to Walter Roberts, Saints (11/19/67 at Phi.)
- 93t Neil Lomax to Ernie Jones, Cardinals (12/10/88 at Pho.)
- 91t Jon Kitna to Roy Williams, Lions (9/23/07 at Phi.)
- 90t Seneca Wallace to Koren Robinson (11/2/08 at Sea.)
- 90t Virgil Carter to Speedy Thomas, Bengals (9/19/71 at Cin.)

RECEIVING

- Most Passes Caught 13 Wes Welker, Patriots (11/25/07 at NE)
 - 13 Terrell Owens, 49ers (11/25/02 at SF)
 - 12 (7 times) last by Antonio Brown (9/25/16 vs. Pit.)

Most Yards Gained Receiving

- 225 Kenny Britt, Titans (10/24/10 at Ten.) 7 rec.
- 213 Tony Hill, Cowboys (11/12/79 at Dal.) 7 rec.
- 212 Hugh Taylor, Redskins (9/28/47 at Phi.) 8 rec.
- 204 Roy Williams, Lions (9/23/07 at Phi.) 9 rec.
- 193 Jessie Hester, Raiders (11/30/86 at LA) 4 rec.
- Most Touchdown Passes Caught 3 (17 times) last by Calvin Johnson, Lions (11/26/15 at Det.)

INTERCEPTIONS

Most Interceptions

3 (14 times) last by Lofa Tatupu, Seahawks (12/2/07 at Phi.) Longest Interception Return

107t Ed Reed, Ravens (11/23/08 at Bal.)

- 100t Mike Gaechter, Cowboys (10/14/62 at Dal.)
- 99t Patrick Robinson, Saints (11/5/12 at NO)
- 98 Brandon McDonald (12/15/08 vs. Cle.)
- 97t Darren Sharper, Saints (9/20/09 at Phi.)

MISCELLANEOUS

Most Punts

- 14 Sammy Baugh, Redskins (11/5/39 at Was.)
- Longest Punt
 - 85 Sammy Baugh, Redskins (12/1/40 at Was.)
 - 80 Parker Hall, Cleveland Rams (12/3/39 at Phi.)

Longest Kickoff Return

- 105t Trindon Holliday, Broncos (9/29/13 at Den.)
- 104t Buddy Young, Colts (11/15/53 at Phi.)
- 103t George Hoey, Cardinals (11/21/71 at StL)
- 102t Larry Jones, Redskins (11/24/74 at Was.)
- 101t Wallace Francis, Bills (10/7/73 at Buf.)
- 101t Amos March, Cowboys (10/14/62 at Dal.)

Longest Punt Return

- 90t Adam Jones, Titans (11/19/06 at Phi.)
- 90t Jacquez Green, Redskins (9/16/02 at Was.)
- 88t Andre Coleman, Chargers (9/17/95 at Phi.)
- 88t George Grosvenor, Cardinals (11/8/36 at Chi.)
- 87t Ted Ginn Jr., Dolphins (11/18/07 at Phi.)
- 86t Johnny Roland, Cardinals (10/2/66 at Phi.)

Longest Fumble Return

- 93t James Sanders, Cardinals (9/23/12 at Arz.)
- 74t Bull Karcis, Giants (10/16/38 at NYG) 69t DeMarcus Ware, Cowboys (10/8/06 at Phi.)

65t Willie Teal, Vikings (12/1/85 at Phi.)

Longest Return With Intercepted Lateral

64 Ray Edwards, Falcons (9/18/11 at Atl.)

93t Dick Poillon, Redskins (11/21/48 at Phi.)

SINGLE-SEASON TEAM RECORDS

SCORING **Most Points Scored** 474 (2014, 16 games) 442 (2013, 16 games) 439 (2010, 16 games) 429 (2009, 16 games) 416 (2008, 16 games) Fewest Scored 51 (1936, 12 games) 60 (1935, 11 games) 77 (1933, 9 games) Most Allowed 444 (2012, 16 games) 430 (2015, 16 games) 409 (1967, 14 games) 400 (2014, 16 games) 393 (1973, 14 games) Fewest Allowed 85 (1934, 11 games) 131 (1944, 10 games) 133 (1945, 10 games) TOUCHDOWNS Most Scored 54 (2014, 16 games) 53 (2013, 16 games) 50 (1948, 12 games) 49 (3x - 2010, 16 games) Fewest Scored 6 (1936, 12 games) Most Allowed 52 (2012, 16 games) 52 (1967, 14 games) 50 (2015, 16 games) 48 (2014, 16 games) Fewest Allowed 10 (1934, 11 games) 17 (1950, 12 games) 17 (1949, 12 games) 18 (1945, 10 games) Most by Rushing 25 (1949, 12 games) 25 (1945, 10 games) 23 (2003, 16 games) Most by Passing 34 (1990, 16 games) 34 (1961, 14 games) 33 (1954, 12 games) 32 (2013, 16 games) 32 (2004, 16 games) KICKING Most Field Goals Made 33 (2008, 16 games) 32 (2014, 16 games) 32 (2010, 16 games) 32 (2009, 16 games) 30 (2x - 2002, 16 games) Most PATs Made 54 (2014, 16 games) 50 (1948, 12 games) 48 (2006, 16 games) 48 (1980, 16 games) 47 (2x - 2010, 16 games)

RUSHING Most Attempts 632 (1949, 12 games) 587 (1978, 16 games) 581 (1950, 12 games) **Most Yards Gained** 2,607 (1949, 12 games) 2,566 (2013, 16 games) 2,556 (1990, 16 games) 2,509 (1981, 16 games) 2,456 (1978, 16 games) PASSING Most Attempts 623 (2015, 16 games) 621 (2014, 16 games) 620 (2005, 16 games) 618 (2012, 16 games) 606 (2008, 16 games) **Most Completions** 405 (2015, 16 games) 384 (2014, 16 games) 367 (2012, 16 games) 362 (2008, 16 games) 350 (2007, 16 games) Most Yards Gained (Gross) 4,581 (2014, 16 games) 4,406 (2013, 16 games) 4,380 (2009, 16 games) 4,341 (2015, 16 games) 4,309 (2006, 16 games) TOTAL NET YARDS **Most Gained** 6,676 (2013, 16 games) 6,386 (2011, 16 games) 6,348 (2014, 16 games) 6,230 (2010, 16 games) 6,103 (2006, 16 games) **FIRST DOWNS** Most First Downs 356 (2014, 16 games) 356 (2011, 16 games) 355 (2013, 16 games) 339 (2015, 16 games) 332 (2012, 16 games) Most by Rushing 157 (1981, 16 games) 143 (1978, 16 games) 143 (1949, 12 games) 142 (1950, 12 games) 138 (1992, 16 games) Most by Passing 218 (2014, 16 games) 204 (2008, 16 games) 203 (1997, 16 games) 197 (2013, 16 games) 197 (2011, 16 games) Most by Penalty 41 (2003, 16 games) 36 (2015, 16 games) 34 (1988, 16 games) 32 (1998, 16 games) 31 (2012, 16 games)

FUMBLES Most Opponents' Fumbles Recovered 27 (1987, 15 games) 26 (1989, 16 games) 25 (1971, 14 games) 22 (1991, 16 games) 22 (2002, 16 games) 22 (1954, 12 games) **INTERCEPTIONS** Most Thrown 36 (1936, 12 games) 34 (1933, 9 games) 31 (1963, 14 games) 31 (1962, 14 games) 31 (1953, 12 games) Most Intercepted 33 (1944, 10 games) 32 (1988, 16 games) 31 (1950, 12 games) 30 (1960, 12 games) 30 (1989, 16 games) PENALTIES **Most Penalties** 138 (1994, 16 games) 134 (2005, 16 games) 129 (2010, 16 games) 124 (2004, 16 games) 120 (1990, 16 games) Most Yards Penalized 1,130 (2005, 16 games) 1,107 (1994, 16 games) 1,101 (2010, 16 games) 995 (2014, 16 games) 983 (2006, 16 games) **QUARTERBACK SACKS** Most Sacks Made 62 (1989, 16 games) 60 (1984, 16 games) 57 (1987, 15 games) 56 (2002, 16 games) 55 (1992, 16 games) 55 (1991, 16 games) Most Sacks Allowed 104 (1986, 16 games) 72 (1987, 15 games) 64 (1997, 16 games) 64 (1992, 16 games) 60 (1984, 16 games) Fewest Sacks Allowed 22 (1981, 16 games) 23 (2008, 16 games) 23 (1970, 14 games) 26 (1971, 14 games) 26 (1968, 14 games)

Best Season, win percentage 1949 Won 11, Lost 1 (.917) Best Season, win total 2004 13 wins, 3 losses Worst Season 1936 Won 1, Lost 11 (.083) Longest Winning Streak 9 (10/19/03 - 12/15/03) 9 (9/30/60 - 12/4/60) Longest Winning Streak at Home 13 (12/14/47 - 12/11/49) Longest Losing Streak at Home 10 (10/14/12 - 10/27/13) Longest Winning Streak on Road 9 (10/19/03 - 10/24/04) 9 (11/12/00 - 12/16/01) Longest Losing Streak on Road 12 (12/14/97 - 10/3/99) 12 (10/15/39 - 12/1/40) Longest Losing Streak 14 (9/20/36 - 9/21/37) Most Consecutive Wins - Start of Season 7 in 2004 Most Consecutive Wins - End of Season 8 in 1949 (Reg. Season) Most Consecutive Losses - Start of Season 11 in 1968 Most Consecutive Losses - End of Season 11 in 1936 **Total Shutouts by Eagles** 36 last vs. NYG, 10/12/14 Most Shutouts in a Season 4 in 1934 and 1948 **Most Consecutive Games Scored** Points 120 (11/18/62 - 10/3/71) Most Consecutive Games Scored Touchdown 92 (10/2/77 - 10/16/83) Largest Comeback Victory 28-24 vs. Chicago Cardinals at Metropolitan Stadium, October 25, 1959 (came back from 24-0 deficit in 3rd atr.) 28-24 vs. Washington Redskins at Griffith Stadium, October 27, 1946 (came back from 24-0 deficit at halftimel Largest Comeback vs. Eagles 28-23 vs. Minnesota Vikings at Veterans Stadium, December 1, 1985 (came back from 23-0 deficit in 4th qtr.)



SCORING	Most Allowed in 1st Half
Most Scored	42 at Cowboys, 10/19/1969
64 vs. Cincinnati Reds, 11/6/34	38 at Giants, 11/26/1972
59 at Washington Redskins, 11/15/10	35 (six times) last at Giants, 12/30/2012
56 vs. Detroit Lions, 9/23/07	Most Scored Both Teams 1st Half
56 at Chicago Cardinals, 10/25/53	63 vs. Lions, 9/23/2007, (E-42, D-21)
56 vs. Los Angeles Rams, 10/7/50	59 at Redskins, 11/15/2010, (E-45, R-14)
Most Allowed	59 at St. Louis Cardinals, 12/16/1962, (E-28, C-31)
62 at Giants, 11/26/72	57 at St. Louis Cardinals, 12/13/1964, (E-27, C-30)
56 at Cowboys, 10/9/66	54 at Cowboys, 9/15/2008, (E-30, D-24)
56 at Giants, 10/15/33	Most Scored in 3rd Quarter
	21 vs. Steelers, 9/25/16
Most, Both Teams	21 at Raiders, 11/3/13
87 Eagles 59, Redskins 28, (at Was.) 11/15/10	21 at Falcons, 9/18/11
87 Eagles 45, Redskins 42, (at Phil.) 9/28/47	21 vs. Redskins, 11/12/1990
86 Eagles, 44, Bengals 42, (at Phil.) 11/30/97	21 vs. Patriots, 11/4/1973
Fewest, Both Teams	21 at Redskins, 12/3/1967
0 Eagles 0, Brooklyn Dodgers 0, (at Phil.), 10/1/39	21 vs. Chi. Cardinals (at Minneapolis), 10/25/1959
Most, Both Teams — One Quarter	21 vs. NY Giants, 10/4/1959
47 Eagles 20, Cardinals 27, (at StL), 12/13/64	
Most Scored in 1st Quarter	21 vs. Redskins, 11/28/1954
28 at Redskins, 11/15/2010	21 vs. NY Bulldogs, 11/20/1949
27 at Steelers, 12/12/1965	Most Allowed in 3rd Quarter
26 vs. Cincinnati Reds, 11/6/1934	28 vs. Redskins, 10/1/1955
24 at Falcons, 10/8/1967	23 at Giants, 10/21/1951
Most Allowed in 1st Quarter	Most Scored Both Teams 3rd Quarter
28 at Broncos, 10/4/1998	42 vs. Redskins, 10/1/1955, (E-14, R-28)
28 at Cowboys, 10/19/1969	35 at Redskins, 12/3/1967, (E-21, R-14)
24 at Bills, 12/2/1990	34 at Redskins, 11/1/1942, (E-14, R-20)
21 (eight times) last at Broncos, 9/29/13	Most Scored in 4th Quarter
Most Scored Both Teams in 1st Quarter	28 at NY Giants, 12/19/2010
35 at Saints, 12/23/2007, (E-21, NO-14)	28 vs. Lions, 12/8/2013
35 at Cowboys, 10/19/1969, (E-7, C-28)	26 at Saints, 1/3/1993
28 (four times) last at Redskins, 11/15/2010 (E-28, R-0)	24 vs. Baltimore Colts, 11/15/1953
Most Scored in 2nd Quarter	23 at 49ers, 10/12/2008
31 vs. Lions, 12/30/1995	Most Allowed in 4th Quarter
28 vs. Panthers, 9/13/09	28 vs. 49ers, 9/24/1989
28 vs. Packers, 12/5/2004	28 vs. Vikings, 12/1/1985
28 at Cowboys, 11/15/2004	28 vs. Chicago Cardinals, 12/7/1947
28 vs. Saints, 11/19/1967	28 vs. Bears, 11/30/1941
Most Allowed in 2nd Quarter	Most Scored Both Teams 4th Quarter
28 vs. Bears, 10/4/1987	42 vs. Chicago Cardinals, 12/7/1947, (E-14, C-28)
28 vs. St. Louis Cardinals, 10/18/1970	38 vs. 49ers, 9/24/1989, (E-10, S-28)
28 vs. Packers, 11/11/1962	37 at Arizona Cardinals, 11/24/1996, (E-17, A-20)
28 at Bears, 10/17/1943	35 (four times) last at Giants, 12/19/2010 (E-28, G-7)
Most Total Both Teams in 2nd Quarter	Most Scored in 2nd Half
47 at St. Louis Cardinals, 12/13/1964, (E-20, C-27)	35 at NY Giants, 12/19/2010
42 at Cowboys, 11/15/2004, (E-28, D-14)	35 at St. Louis Cardinals, 11/8/1981
42 at Redskins, 11/27/1983, (E-21, W-21)	34 vs. Jaguars, 9/7/2014
38 at St.Louis Cardinals, 12/16/1962, (E-21, C-17)	34 vs. Lions, 12/8/2013
Most Scored in 1st Half	32 (three times) last vs. Falcons, 10/1/2000
45 at Redskins, 11/15/2010	Most Allowed in 2nd Half
	49 vs. Bears, 11/30/1941
42 vs. Lions, 9/23/2007	42 vs. Chicago Cardinals, 12/7/1947
38 vs. Lions, 12/30/1995	34 at Oakland Raiders, 10/17/1971
35 (three times) last vs. Packers, 12/5/2004	34 at Oaktanu Kaluers, $10/17/17/1$

31 (seven times) last at Broncos 9/29/13



Most Scored Both Teams 2nd Half

- 56 vs. Chicago Cardinals, 12/7/1947, (E-14, C-42)
- 52 at Vikings, 12/15/2013, (E-21, V-31)
- 52 vs. Redskins, 10/1/1955, (E-21, R-31)
- 50 vs. Lions, 12/30/1995, (E-20, D-30)
- 49 vs. Bears, 11/30/1941, (E-0, B-49) 49 vs. Redskins, 9/28/47, (E-21, R-28)

Most Decisive Victory

64 Eagles 64, Cincinnati Reds 0, 11/6/34 45 (three times) last vs. Boston Yanks (E-45, Y-0), 11/14/48 Most Decisive Loss

56 Giants 56, Eagles 0, 10/15/33

52 Giants 62, Eagles 10, 11/26/72

TOUCHDOWNS

Most Scored

- 10 vs. Cincinnati Reds, 11/6/34
- 8 at Redskins, 11/15/10
- 8 vs. Lions, 9/23/07
- 8 at Cardinals, 10/25/53
- 8 vs. Rams, 10/7/50

Most Allowed

8 (three times) last at Giants, 11/26/72

Most Scored by Rushing

- 5 at Cowboys, 10/22/61
- 5 vs. Redskins, 10/23/49
- 5 at Redskins, 10/17/48
- 5 vs. Boston Yanks, 12/9/45

Most Allowed by Rushing

6 Packers, 11/11/62

Most by Passing

- 7 at Raiders, 11/3/13
- 7 at Redskins, 10/17/54
- Most Allowed by Passing
 - 5 (12 times) last at Lions, 11/26/15

KICKING

Most Field Goals Made

- 6 at Oilers, 11/12/72
- 5 (five times) last vs. Titans, 11/23/14

Most Field Goals Allowed

5 (seven times) last vs. Giants, 10/27/13

TOTAL YARDS

Most Yards Gained

592 at Redskins, 11/15/10 (332 passing, 260 rushing) 583 vs. 49ers, 9/18/05 (443 passing, 140 rushing) 582 at Browns, 11/7/65 (352 passing, 230 rushing) 575 vs. Redskins, 11/21/48 (199 passing, 376 rushing) 574 vs. Colts, 11/15/81 (339 passing, 235 rushing) **Fewest Yards Gained** 23 at Lions, 9/20/35 54 vs. Packers, 11/11/62 Most Yards Allowed

652 at Cowboys, 10/9/66 (440 passing, 212 rushing) **Fewest Yards Allowed**

29 vs. Brooklyn Dodgers, 12/3/44

FIRST DOWNS

Most, Total 34 vs. Saints 10/11/15 34 vs. Colts, 11/15/81 33 vs. Vikings, 11/11/01 32 vs. Cardinals, 11/27/08; at Redskins, 9/17/89; at Chicago Cardinals, 10/25/53; and at Redskins, 12/2/51 Most Allowed. Total 37 vs. Packers, 11/11/62 Fewest Allowed, Total 1 at NY Bulldogs, 9/22/49; vs. Brooklyn Dodgers, 10/1/39; at Browns, 12/3/50 2 vs. Brooklyn Dodgers, 11/11/34 Most by Rushing 25 at Redskins, 12/2/51 Most Allowed by Rushing 21 vs. Packers, 11/11/62 and vs. Browns, 12/13/59 Fewest Allowed by Rushing 0 (7 times) last vs. Cardinals, 11/27/08 Most by Passing 24 at Redskins, 9/17/89 22 at Redskins, 12/20/14 22 at Chargers, 11/15/09 22 at Chiefs, 10/2/05 Most Allowed by Passing 22 vs. Chargers, 9/15/13 22 at Cardinals. 12/13/64 21 (3 times) last vs. Rams, 10/5/14 Fewest Allowed by Passing 0 (8 times) last at Browns, 12/3/50 Most by Penalty 8 at Bears, 11/3/02 8 vs. Lions, 12/2/79 Most Allowed by Penalty 6 (seven times) last at Cowboys, 11/8/15 RUSHING Most Attempts 64 at Redskins, 12/2/51 64 at Baltimore Colts, 10/15/50 64 vs. Los Angeles Rams, 11/6/49 64 at Redskins, 11/28/43 Most Attempts Allowed 67 at Lions, 9/20/35 **Most Yards Gained** 376 vs. Redskins, 11/21/48

Fewest Yards Gained

- -36 at Bears, 11/19/39
- -23 vs. Lions, 11/17/40

Most Yards Allowed

- 370 at Lions, 9/20/35
- **Fewest Yards Allowed**
- -33 vs. Brooklyn Dodgers, 10/2/43
- -26 at Boston Yanks, 12/8/46
- 10 vs. Boston Yanks, 10/22/44
- 13 vs. Brooklyn Tigers, 12/3/44
- 14 vs. Redskins, 9/28/47



PASSING	Fewest Penalties by Opponent
Most Attempts	0 many times; last at Jets, 10/14/07
62 at Cardinals, 10/26/14	Most Yards Penalized
62 at Bears, 10/2/89	191 at Seahawks, 12/13/92
61 vs. Titans, 11/19/06	171 vs. Saints, 11/23/03
60 at Redskins, 12/1/40	Fewest Yards Penalized
Fewest Attempts	0 many times; last vs. Cowboys, 12/28/08
3 vs. Steelers, 12/1/46	Most Yards Opponent Penalized
Most Attempts Allowed	170 vs. Bears, 11/26/44
63 at 49ers, 11/25/02	Fewest Yards Opponent Penalized
58 at Jets, 9/27/15	0 many times; last at Jets, 10/14/07
57 at Patriots, 12/6/15	Most Penalties, Both Teams
56 at Vikings, 12/3/78	31 Eagles 19, Houston Oilers 12 (at Phil.), 10/2/88
55 vs. Rams, 10/7/50	28 Eagles 13, St. Louis Rams 15 (at StL), 12/18/05
Fewest Attempts Allowed	Fewest Penalties, Both Teams
0 at Browns, 12/3/50	1 Eagles 1, Brooklyn Dodgers 0 (at Phil.), 10/1/39
1 at NY Bulldogs, 9/22/49; at Cardinals, 11/8/36	1 Eagles 1, Chicago Cardinals 0 (at Chi.), 11/10/35
Most Completions	1 Eagles 1, Brooklyn Dodgers 0 (at Phil.), 11/11/34
37 vs. Redskins, 12/26/15	Most Yards Penalized, Both Teams
37 at Redskins, 12/20/14	272 Eagles 171, Saints 101 (at Phil.), 11/23/03
36 at Falcons, 9/14/15	262 Eagles 157, Chicago Cardinals 105 (at Chi.), 11/30/52
36 at Cardinals, 10/26/14	Fewest Yards Penalized, Both Teams
Fewest Completions	5 Eagles 5, Pittsburgh Steelers 0 (at Phil.), 10/24/65
0 at Redskins, 10/18/36	5 Eagles 5, Brooklyn Dodgers 0 (at Phil.), 10/1/39
Most Completions Allowed	5 Eagles 5, Chicago Cardinals 0 (at Chi.), 11/10/35
37 vs. Vikings, 9/20/04	5 Eagles 5, Brooklyn Dodgers 0 (at Phil.), 11/11/34
36 at 49ers, 11/25/02	FUMBLES
36 at 49ers, 11/25/02 35 at Jets, 9/27/15	FUMBLES
	Most Committed
35 at Jets, 9/27/15	Most Committed 10 vs. Giants, 10/9/43
35 at Jets, 9/27/15 34 at Patriots, 11/25/07	Most Committed 10 vs. Giants, 10/9/43 Most Lost
35 at Jets, 9/27/15 34 at Patriots, 11/25/07 34 at Patriots, 11/29/87	Most Committed 10 vs. Giants, 10/9/43 Most Lost 6 at Redskins, 11/6/55
 35 at Jets, 9/27/15 34 at Patriots, 11/25/07 34 at Patriots, 11/29/87 Fewest Completions Allowed 	Most Committed 10 vs. Giants, 10/9/43 Most Lost 6 at Redskins, 11/6/55 6 at Boston Yanks, 12/8/46
35 at Jets, 9/27/15 34 at Patriots, 11/25/07 34 at Patriots, 11/29/87 Fewest Completions Allowed 0 at Browns, 12/3/50 0 vs. NY Bulldogs, 9/22/49 0 at Chicago Cardinals, 11/8/36	Most Committed 10 vs. Giants, 10/9/43 Most Lost 6 at Redskins, 11/6/55 6 at Boston Yanks, 12/8/46 6 vs. Steelers, 10/7/34
35 at Jets, 9/27/15 34 at Patriots, 11/25/07 34 at Patriots, 11/29/87 Fewest Completions Allowed 0 at Browns, 12/3/50 0 vs. NY Bulldogs, 9/22/49 0 at Chicago Cardinals, 11/8/36 0 vs. Brooklyn Dodgers, 11/29/36	Most Committed 10 vs. Giants, 10/9/43 Most Lost 6 at Redskins, 11/6/55 6 at Boston Yanks, 12/8/46 6 vs. Steelers, 10/7/34 Most Committed by Opponent
 35 at Jets, 9/27/15 34 at Patriots, 11/25/07 34 at Patriots, 11/29/87 Fewest Completions Allowed 0 at Browns, 12/3/50 0 vs. NY Bulldogs, 9/22/49 0 at Chicago Cardinals, 11/8/36 0 vs. Brooklyn Dodgers, 11/29/36 0 vs. Cincinnati Reds, 11/6/34 	Most Committed 10 vs. Giants, 10/9/43 Most Lost 6 at Redskins, 11/6/55 6 at Boston Yanks, 12/8/46 6 vs. Steelers, 10/7/34 Most Committed by Opponent 8 Packers (at Phil.), 12/1/74
35 at Jets, 9/27/15 34 at Patriots, 11/25/07 34 at Patriots, 11/29/87 Fewest Completions Allowed 0 at Browns, 12/3/50 0 vs. NY Bulldogs, 9/22/49 0 at Chicago Cardinals, 11/8/36 0 vs. Brooklyn Dodgers, 11/29/36 0 vs. Cincinnati Reds, 11/6/34 Most Yards Gained (gross)	Most Committed 10 vs. Giants, 10/9/43 Most Lost 6 at Redskins, 11/6/55 6 at Boston Yanks, 12/8/46 6 vs. Steelers, 10/7/34 Most Committed by Opponent 8 Packers (at Phil.), 12/1/74 7 (six times) last by Giants (at NY), 12/28/02
35 at Jets, 9/27/15 34 at Patriots, 11/25/07 34 at Patriots, 11/29/87 Fewest Completions Allowed 0 at Browns, 12/3/50 0 vs. NY Bulldogs, 9/22/49 0 at Chicago Cardinals, 11/8/36 0 vs. Brooklyn Dodgers, 11/29/36 0 vs. Cincinnati Reds, 11/6/34 Most Yards Gained (gross) 486 vs. Giants, 11/8/53	Most Committed 10 vs. Giants, 10/9/43 Most Lost 6 at Redskins, 11/6/55 6 at Boston Yanks, 12/8/46 6 vs. Steelers, 10/7/34 Most Committed by Opponent 8 Packers (at Phil.), 12/1/74 7 (six times) last by Giants (at NY), 12/28/02 Most Fumbles Lost by Opponent
35 at Jets, 9/27/15 34 at Patriots, 11/25/07 34 at Patriots, 11/29/87 Fewest Completions Allowed 0 at Browns, 12/3/50 0 vs. NY Bulldogs, 9/22/49 0 at Chicago Cardinals, 11/8/36 0 vs. Brooklyn Dodgers, 11/29/36 0 vs. Cincinnati Reds, 11/6/34 Most Yards Gained (gross) 486 vs. Giants, 11/8/53 464 vs. Packers, 12/5/04	Most Committed 10 vs. Giants, 10/9/43 Most Lost 6 at Redskins, 11/6/55 6 at Boston Yanks, 12/8/46 6 vs. Steelers, 10/7/34 Most Committed by Opponent 8 Packers (at Phil.), 12/1/74 7 (six times) last by Giants (at NY), 12/28/02 Most Fumbles Lost by Opponent 6 Giants (at NY), 11/17/68
35 at Jets, 9/27/15 34 at Patriots, 11/25/07 34 at Patriots, 11/29/87 Fewest Completions Allowed 0 at Browns, 12/3/50 0 vs. NY Bulldogs, 9/22/49 0 at Chicago Cardinals, 11/8/36 0 vs. Brooklyn Dodgers, 11/29/36 0 vs. Cincinnati Reds, 11/6/34 Most Yards Gained (gross) 486 vs. Giants, 11/8/53 464 vs. Packers, 12/5/04 Fewest Yards Gained (gross)	Most Committed 10 vs. Giants, 10/9/43 Most Lost 6 at Redskins, 11/6/55 6 at Boston Yanks, 12/8/46 6 vs. Steelers, 10/7/34 Most Committed by Opponent 8 Packers (at Phil.), 12/1/74 7 (six times) last by Giants (at NY), 12/28/02 Most Fumbles Lost by Opponent 6 Giants (at NY), 11/17/68 6 NY Bulldogs (at Phil.), 11/20/49
 35 at Jets, 9/27/15 34 at Patriots, 11/25/07 34 at Patriots, 11/29/87 Fewest Completions Allowed 0 at Browns, 12/3/50 0 vs. NY Bulldogs, 9/22/49 0 at Chicago Cardinals, 11/8/36 0 vs. Brooklyn Dodgers, 11/29/36 0 vs. Cincinnati Reds, 11/6/34 Most Yards Gained (gross) 486 vs. Giants, 11/8/53 464 vs. Packers, 12/5/04 Fewest Yards Gained (gross) 0 at Boston Redskins, 10/18/36 	Most Committed 10 vs. Giants, 10/9/43 Most Lost 6 at Redskins, 11/6/55 6 at Boston Yanks, 12/8/46 6 vs. Steelers, 10/7/34 Most Committed by Opponent 8 Packers (at Phil.), 12/1/74 7 (six times) last by Giants (at NY), 12/28/02 Most Fumbles Lost by Opponent 6 Giants (at NY), 11/17/68 6 NY Bulldogs (at Phil.), 11/20/49 5 (six times) last by Oilers (at Hou.), 12/2/91
 35 at Jets, 9/27/15 34 at Patriots, 11/25/07 34 at Patriots, 11/29/87 Fewest Completions Allowed 0 at Browns, 12/3/50 0 vs. NY Bulldogs, 9/22/49 0 at Chicago Cardinals, 11/8/36 0 vs. Brooklyn Dodgers, 11/29/36 0 vs. Cincinnati Reds, 11/6/34 Most Yards Gained (gross) 486 vs. Giants, 11/8/53 464 vs. Packers, 12/5/04 Fewest Yards Gained (gross) 0 at Boston Redskins, 10/18/36 Most Yards Allowed (gross) 	Most Committed 10 vs. Giants, 10/9/43 Most Lost 6 at Redskins, 11/6/55 6 at Boston Yanks, 12/8/46 6 vs. Steelers, 10/7/34 Most Committed by Opponent 8 Packers (at Phil.), 12/1/74 7 (six times) last by Giants (at NY), 12/28/02 Most Fumbles Lost by Opponent 6 Giants (at NY), 11/17/68 6 NY Bulldogs (at Phil.), 11/20/49
35 at Jets, 9/27/15 34 at Patriots, 11/25/07 34 at Patriots, 11/29/87 Fewest Completions Allowed 0 at Browns, 12/3/50 0 vs. NY Bulldogs, 9/22/49 0 at Chicago Cardinals, 11/8/36 0 vs. Brooklyn Dodgers, 11/29/36 0 vs. Cincinnati Reds, 11/6/34 Most Yards Gained (gross) 486 vs. Giants, 11/8/53 464 vs. Packers, 12/5/04 Fewest Yards Gained (gross) 0 at Boston Redskins, 10/18/36 Most Yards Allowed (gross) 447 at Cowboys, 10/9/66	Most Committed 10 vs. Giants, 10/9/43 Most Lost 6 at Redskins, 11/6/55 6 at Boston Yanks, 12/8/46 6 vs. Steelers, 10/7/34 Most Committed by Opponent 8 Packers (at Phil.), 12/1/74 7 (six times) last by Giants (at NY), 12/28/02 Most Fumbles Lost by Opponent 6 Giants (at NY), 11/17/68 6 NY Bulldogs (at Phil.), 11/20/49 5 (six times) last by Oilers (at Hou.), 12/2/91
35 at Jets, 9/27/15 34 at Patriots, 11/25/07 34 at Patriots, 11/29/87 Fewest Completions Allowed 0 at Browns, 12/3/50 0 vs. NY Bulldogs, 9/22/49 0 at Chicago Cardinals, 11/8/36 0 vs. Brooklyn Dodgers, 11/29/36 0 vs. Cincinnati Reds, 11/6/34 Most Yards Gained (gross) 486 vs. Giants, 11/8/53 464 vs. Packers, 12/5/04 Fewest Yards Gained (gross) 0 at Boston Redskins, 10/18/36 Most Yards Allowed (gross) 447 at Cowboys, 10/9/66 446 vs. Lions, 9/23/07	Most Committed 10 vs. Giants, 10/9/43 Most Lost 6 at Redskins, 11/6/55 6 at Boston Yanks, 12/8/46 6 vs. Steelers, 10/7/34 Most Committed by Opponent 8 Packers (at Phil.), 12/1/74 7 (six times) last by Giants (at NY), 12/28/02 Most Fumbles Lost by Opponent 6 Giants (at NY), 11/17/68 6 NY Bulldogs (at Phil.), 11/20/49 5 (six times) last by Oilers (at Hou.), 12/2/91 INTERCEPTIONS
35 at Jets, 9/27/15 34 at Patriots, 11/25/07 34 at Patriots, 11/29/87 Fewest Completions Allowed 0 at Browns, 12/3/50 0 vs. NY Bulldogs, 9/22/49 0 at Chicago Cardinals, 11/8/36 0 vs. Brooklyn Dodgers, 11/29/36 0 vs. Cincinnati Reds, 11/6/34 Most Yards Gained (gross) 486 vs. Giants, 11/8/53 464 vs. Packers, 12/5/04 Fewest Yards Gained (gross) 0 at Boston Redskins, 10/18/36 Most Yards Allowed (gross) 447 at Cowboys, 10/9/66 446 vs. Lions, 9/23/07 Fewest Yards Allowed (gross)	Most Committed 10 vs. Giants, 10/9/43 Most Lost 6 at Redskins, 11/6/55 6 at Boston Yanks, 12/8/46 6 vs. Steelers, 10/7/34 Most Committed by Opponent 8 Packers (at Phil.), 12/1/74 7 (six times) last by Giants (at NY), 12/28/02 Most Fumbles Lost by Opponent 6 Giants (at NY), 11/17/68 6 NY Bulldogs (at Phil.), 11/20/49 5 (six times) last by Oilers (at Hou.), 12/2/91 INTERCEPTIONS Most Thrown
 35 at Jets, 9/27/15 34 at Patriots, 11/25/07 34 at Patriots, 11/29/87 Fewest Completions Allowed 0 at Browns, 12/3/50 0 vs. NY Bulldogs, 9/22/49 0 at Chicago Cardinals, 11/8/36 0 vs. Brooklyn Dodgers, 11/29/36 0 vs. Cincinnati Reds, 11/6/34 Most Yards Gained (gross) 486 vs. Giants, 11/8/53 464 vs. Packers, 12/5/04 Fewest Yards Gained (gross) 0 at Boston Redskins, 10/18/36 Most Yards Allowed (gross) 447 at Cowboys, 10/9/66 446 vs. Lions, 9/23/07 Fewest Yards Allowed (gross) 0 at Browns, 12/3/50, at NY Bulldogs, 9/22/49, at Cardinals, 	Most Committed 10 vs. Giants, 10/9/43 Most Lost 6 at Redskins, 11/6/55 6 at Boston Yanks, 12/8/46 6 vs. Steelers, 10/7/34 Most Committed by Opponent 8 Packers (at Phil.), 12/1/74 7 (six times) last by Giants (at NY), 12/28/02 Most Fumbles Lost by Opponent 6 Giants (at NY), 11/17/68 6 NY Bulldogs (at Phil.), 11/20/49 5 (six times) last by Oilers (at Hou.), 12/2/91 INTERCEPTIONS Most Thrown 7 vs. Cowboys, 9/26/71
35 at Jets, 9/27/15 34 at Patriots, 11/25/07 34 at Patriots, 11/29/87 Fewest Completions Allowed 0 at Browns, 12/3/50 0 vs. NY Bulldogs, 9/22/49 0 at Chicago Cardinals, 11/8/36 0 vs. Brooklyn Dodgers, 11/29/36 0 vs. Cincinnati Reds, 11/6/34 Most Yards Gained (gross) 486 vs. Giants, 11/8/53 464 vs. Packers, 12/5/04 Fewest Yards Gained (gross) 0 at Boston Redskins, 10/18/36 Most Yards Allowed (gross) 447 at Cowboys, 10/9/66 446 vs. Lions, 9/23/07 Fewest Yards Allowed (gross)	Most Committed 10 vs. Giants, 10/9/43 Most Lost 6 at Redskins, 11/6/55 6 at Boston Yanks, 12/8/46 6 vs. Steelers, 10/7/34 Most Committed by Opponent 8 Packers (at Phil.), 12/1/74 7 (six times) last by Giants (at NY), 12/28/02 Most Fumbles Lost by Opponent 6 Giants (at NY), 11/17/68 6 NY Bulldogs (at Phil.), 11/20/49 5 (six times) last by Oilers (at Hou.), 12/2/91 INTERCEPTIONS Most Thrown 7 vs. Cowboys, 9/26/71 7 at Boston Redskins, 11/3/35 6 (six times) last vs. Cardinals, 10/21/56 Most Intercepted
 35 at Jets, 9/27/15 34 at Patriots, 11/25/07 34 at Patriots, 11/29/87 Fewest Completions Allowed 0 at Browns, 12/3/50 0 vs. NY Bulldogs, 9/22/49 0 at Chicago Cardinals, 11/8/36 0 vs. Brooklyn Dodgers, 11/29/36 0 vs. Cincinnati Reds, 11/6/34 Most Yards Gained (gross) 486 vs. Giants, 11/8/53 464 vs. Packers, 12/5/04 Fewest Yards Gained (gross) 0 at Boston Redskins, 10/18/36 Most Yards Allowed (gross) 447 at Cowboys, 10/9/66 446 vs. Lions, 9/23/07 Fewest Yards Allowed (gross) 0 at Browns, 12/3/50, at NY Bulldogs, 9/22/49, at Cardinals, 	Most Committed 10 vs. Giants, 10/9/43 Most Lost 6 at Redskins, 11/6/55 6 at Boston Yanks, 12/8/46 6 vs. Steelers, 10/7/34 Most Committed by Opponent 8 Packers (at Phil.), 12/1/74 7 (six times) last by Giants (at NY), 12/28/02 Most Fumbles Lost by Opponent 6 Giants (at NY), 11/17/68 6 NY Bulldogs (at Phil.), 11/20/49 5 (six times) last by Oilers (at Hou.), 12/2/91 INTERCEPTIONS Most Thrown 7 vs. Cowboys, 9/26/71 7 at Boston Redskins, 11/3/35 6 (six times) last vs. Cardinals, 10/21/56 Most Intercepted 9 at Steelers, 12/12/65
 35 at Jets, 9/27/15 34 at Patriots, 11/25/07 34 at Patriots, 11/29/87 Fewest Completions Allowed at Browns, 12/3/50 vs. NY Bulldogs, 9/22/49 at Chicago Cardinals, 11/8/36 vs. Brooklyn Dodgers, 11/29/36 vs. Cincinnati Reds, 11/6/34 Most Yards Gained (gross) 486 vs. Giants, 11/8/53 464 vs. Packers, 12/5/04 Fewest Yards Gained (gross) at Boston Redskins, 10/18/36 Most Yards Allowed (gross) at Cowboys, 10/9/66 446 vs. Lions, 9/23/07 Fewest Yards Allowed (gross) at Browns, 12/3/50, at NY Bulldogs, 9/22/49, at Cardinals, 11/8/36, and vs. Cincinnati Reds, 11/6/34 	Most Committed 10 vs. Giants, 10/9/43 Most Lost 6 at Redskins, 11/6/55 6 at Boston Yanks, 12/8/46 6 vs. Steelers, 10/7/34 Most Committed by Opponent 8 Packers (at Phil.), 12/1/74 7 (six times) last by Giants (at NY), 12/28/02 Most Fumbles Lost by Opponent 6 Giants (at NY), 11/17/68 6 NY Bulldogs (at Phil.), 11/20/49 5 (six times) last by Oilers (at Hou.), 12/2/91 INTERCEPTIONS Most Thrown 7 vs. Cowboys, 9/26/71 7 at Boston Redskins, 11/3/35 6 (six times) last vs. Cardinals, 10/21/56 Most Intercepted 9 at Steelers, 12/12/65 8 at Cardinals, 9/24/50
35 at Jets, 9/27/15 34 at Patriots, 11/25/07 34 at Patriots, 11/29/87 Fewest Completions Allowed 0 at Browns, 12/3/50 0 vs. NY Bulldogs, 9/22/49 0 at Chicago Cardinals, 11/8/36 0 vs. Brooklyn Dodgers, 11/29/36 0 vs. Cincinnati Reds, 11/6/34 Most Yards Gained (gross) 486 vs. Giants, 11/8/53 464 vs. Packers, 12/5/04 Fewest Yards Gained (gross) 0 at Boston Redskins, 10/18/36 Most Yards Allowed (gross) 447 at Cowboys, 10/9/66 446 vs. Lions, 9/23/07 Fewest Yards Allowed (gross) 0 at Browns, 12/3/50, at NY Bulldogs, 9/22/49, at Cardinals, 11/8/36, and vs. Cincinnati Reds, 11/6/34 PENALTIES Most Penalties	Most Committed 10 vs. Giants, 10/9/43 Most Lost 6 at Redskins, 11/6/55 6 at Boston Yanks, 12/8/46 6 vs. Steelers, 10/7/34 Most Committed by Opponent 8 Packers (at Phil.), 12/1/74 7 (six times) last by Giants (at NY), 12/28/02 Most Fumbles Lost by Opponent 6 Giants (at NY), 11/17/68 6 NY Bulldogs (at Phil.), 11/20/49 5 (six times) last by Oilers (at Hou.), 12/2/91 INTERCEPTIONS Most Thrown 7 vs. Cowboys, 9/26/71 7 at Boston Redskins, 11/3/35 6 (six times) last vs. Cardinals, 10/21/56 Most Intercepted 9 at Steelers, 12/12/65
35 at Jets, 9/27/15 34 at Patriots, 11/25/07 34 at Patriots, 11/29/87 Fewest Completions Allowed 0 at Browns, 12/3/50 0 vs. NY Bulldogs, 9/22/49 0 at Chicago Cardinals, 11/8/36 0 vs. Brooklyn Dodgers, 11/29/36 0 vs. Cincinnati Reds, 11/6/34 Most Yards Gained (gross) 486 vs. Giants, 11/8/53 464 vs. Packers, 12/5/04 Fewest Yards Gained (gross) 0 at Boston Redskins, 10/18/36 Most Yards Allowed (gross) 447 at Cowboys, 10/9/66 446 vs. Lions, 9/23/07 Fewest Yards Allowed (gross) 0 at Browns, 12/3/50, at NY Bulldogs, 9/22/49, at Cardinals, 11/8/36, and vs. Cincinnati Reds, 11/6/34 PENALTIES Most Penalties 19 vs. Oilers, 10/2/88	Most Committed 10 vs. Giants, 10/9/43 Most Lost 6 at Redskins, 11/6/55 6 at Boston Yanks, 12/8/46 6 vs. Steelers, 10/7/34 Most Committed by Opponent 8 Packers (at Phil.), 12/1/74 7 (six times) last by Giants (at NY), 12/28/02 Most Fumbles Lost by Opponent 6 Giants (at NY), 11/17/68 6 NY Bulldogs (at Phil.), 11/20/49 5 (six times) last by Oilers (at Hou.), 12/2/91 INTERCEPTIONS Most Thrown 7 vs. Cowboys, 9/26/71 7 at Boston Redskins, 11/3/35 6 (six times) last vs. Cardinals, 10/21/56 Most Intercepted 9 at Steelers, 12/12/65 8 at Cardinals, 9/24/50 7 at Redskins, 12/21/75
35 at Jets, 9/27/15 34 at Patriots, 11/25/07 34 at Patriots, 11/29/87 Fewest Completions Allowed 0 at Browns, 12/3/50 0 vs. NY Bulldogs, 9/22/49 0 at Chicago Cardinals, 11/8/36 0 vs. Brooklyn Dodgers, 11/29/36 0 vs. Cincinnati Reds, 11/6/34 Most Yards Gained (gross) 486 vs. Giants, 11/8/53 464 vs. Packers, 12/5/04 Fewest Yards Gained (gross) 0 at Boston Redskins, 10/18/36 Most Yards Allowed (gross) 447 at Cowboys, 10/9/66 446 vs. Lions, 9/23/07 Fewest Yards Allowed (gross) 0 at Browns, 12/3/50, at NY Bulldogs, 9/22/49, at Cardinals, 11/8/36, and vs. Cincinnati Reds, 11/6/34 PENALTIES Most Penalties	Most Committed 10 vs. Giants, 10/9/43 Most Lost 6 at Redskins, 11/6/55 6 at Boston Yanks, 12/8/46 6 vs. Steelers, 10/7/34 Most Committed by Opponent 8 Packers (at Phil.), 12/1/74 7 (six times) last by Giants (at NY), 12/28/02 Most Fumbles Lost by Opponent 6 Giants (at NY), 11/17/68 6 NY Bulldogs (at Phil.), 11/20/49 5 (six times) last by Oilers (at Hou.), 12/2/91 INTERCEPTIONS Most Thrown 7 vs. Cowboys, 9/26/71 7 at Boston Redskins, 11/3/35 6 (six times) last vs. Cardinals, 10/21/56 Most Intercepted 9 at Steelers, 12/12/65 8 at Cardinals, 9/24/50

0 many times; last vs. Cowboys, 12/28/08

Most Penalties by Opponent

22 vs. Bears, 11/26/44

9 at Bears, 10/12/47 Most Forced by Defense

- 12 at Steelers, 12/12/65 (9 INTs, 3 fumble rec.)
- 12 at Cardinals, 9/24/50 (8 INTs, 4 fumble rec.)



PUNTS

Most Punts

- 15 at Giants, 12/6/87
- 12 vs. Giants, 12/12/54. at Packers, 11/2/52. vs. Redskins, 10/4/42
- Fewest Punts
 - 0 (four times) last vs. Colts, 11/15/81

PUNT RETURNS

Most Punt Returns 12 at Browns, 12/3/50 Most Punt Returns by Opponent 9 (five times) last at Cardinals, 12/24/05 Most Yards Punt Returns 148 at Boston Yanks, 12/8/46 Most Yards Punt Returns Allowed 147 vs. Cardinals, 10/2/66

KICKOFF RETURNS

Most Kickoff Returns

- 9 at Giants, 11/26/72
- 9 at Giants, 11/10/46
- Most Kickoff Returns Allowed
- 9 (six times) last vs. Cardinals, 11/27/08

Most Yards Kickoff Returns 261 vs. Cowboys, 11/6/66

- 253 at Cardinals, 11/24/96
- 233 at Cardinals, 11/24/96 235 vs. Cardinals, 9/19/65
- Most Yards Kickoff Returns by Opponent
- 256 at Browns, 11/7/65

SACKS

Most Sacks Recorded

- 11 at Cowboys, 9/15/91
- 10 vs. Lions, 9/23/07
- 9 vs. Panthers, 11/10/149 at Dolphins, 12/11/11
- 9 vs. Steelers, 9/21/08
- 9 at Falcons, 12/16/84

Most Sacks Allowed

- 12 at Giants, 9/30/07
- 11 vs. Bears, 10/4/87
- 11 at Raiders, 11/30/86
- 11 vs. Lions, 11/16/86
- 11 at Cardinals, 12/18/83

ALL-TIME TEAM HIGHS AND LOWS



	EAGLES HIGHS	CATEGORY		EAGLES LOWS		
64	vs. Cin.	11/6/34	POINTS	0	last at Dal.	1/3/10
10	vs. Cin.	11/6/34	TOUCHDOWNS	0	last vs. Dal.	10/20/13
5	(4x) last at Dal.	10/22/61	RUSHING TDS	0	last vs. Min.	10/23/13
7	(2x) last at Oak.	11/3/13	PASSING TDS	0	last at Was.	10/16/16
7	(2x) last at Hou.	11/12/72	FIELD GOALS ATTEMPTED	0	last at NYG	1/3/16
6	at Hou.	11/12/72	FIELD GOALS MADE	0	last at NYG	1/3/16
34	(2x) last vs. NO	10/11/15	TOTAL FIRST DOWNS	2	(5x) last vs. Was	10/24/37
25	at Was.	12/2/51	RUSHING FIRST DOWNS	0	(7x) last at Dal.	10/9/05
24	at Was.	9/17/89	PASSING FIRST DOWNS	0	(2x) last vs. NYG	10/5/57
592	at Was.	11/15/10	TOTAL NET YARDS	23	at Det.	9/20/35
64	(3x) last at Was.	12/2/51	RUSHING ATTEMPTS	9	(4x) last at Dal.	10/9/05
376	vs. Was.	11/21/48	NET YARDS RUSHING	-36	at Chi.	11/19/39
460	vs. NYG	11/8/53	NET YARDS PASSING	-13	vs. NYG	12/11/77
12	at NYG	9/30/07	QB SACKS ALLOWED	0	last vs. Min.	10/23/13
486	vs. NYG	11/8/53	GROSS YARDS PASSING	0	at Boston Redskins	10/18/36
62	(2x) last at Ari.	10/26/14	PASS ATTEMPTS	3	vs. Pit.	12/1/46
37	last vs. Was.	12/26/15	PASS COMPLETIONS	0	at Bos.	10/18/36
7	(2x) last vs. Dal.	9/26/71	INTERCEPTIONS THROWN	0	last at Was.	10/16/16
9	at Chi.	10/12/47	TOTAL TURNOVERS	0	last at Was.	10/16/16
10	vs. NYG	10/9/43	FUMBLES BY	0	last at Was.	10/16/16
6	(3x) last at Was.	11/6/55	FUMBLES LOST	0	last at Was.	10/16/16
15	at NYG	12/6/87	PUNTS	0	last vs. Bal.	11/15/81
60.0	(2x) last at Min.	10/28/62	PUNTING AVERAGE	0.0	last vs. Bal.	11/15/81
19	vs. Hou.	10/2/88	PENALTIES	0	(16x) last vs. Dal.	12/28/08
191	at Sea.	12/13/92	YARDS PENALIZED	0	(16x) last vs. Dal.	12/28/08
	OPPONENTS HIGHS		CATEGORY		OPPONENTS LOWS	
62	OPPONENTS HIGHS		CATEGORY POINTS	Ω	OPPONENTS LOWS	10/12/14
62 8	at NYG	11/26/72	POINTS	0	last vs. NYG	10/12/14 9/25/16
8	at NYG (3x) last at NYG	11/26/72 11/26/72	POINTS TOUCHDOWNS	-	last vs. NYG last vs. Pit.	9/25/16
8 6	at NYG (3x) last at NYG vs. GB	11/26/72 11/26/72 11/11/62	POINTS TOUCHDOWNS RUSHING TDS	0	last vs. NYG last vs. Pit. last vs. Min.	9/25/16 10/23/13
8	at NYG (3x) last at NYG vs. GB (12x) last last at Det.	11/26/72 11/26/72 11/11/62 11/26/15	POINTS TOUCHDOWNS RUSHING TDS PASSING TDS	0	last vs. NYG last vs. Pit. last vs. Min. last vs. Pit.	9/25/16 10/23/13 9/25/16
8 6 5 7	at NYG (3x) last at NYG vs. GB (12x) last last at Det. at NO	11/26/72 11/26/72 11/11/62 11/26/15 11/30/69	POINTS TOUCHDOWNS RUSHING TDS PASSING TDS FIELD GOALS ATTEMPTED	0 0 0	last vs. NYG last vs. Pit. last vs. Min. last vs. Pit. last at NE	9/25/16 10/23/13 9/25/16 12/6/15
8 6 5 7 5	at NYG (3x) last at NYG vs. GB (12x) last last at Det. at NO (7x) last vs. NYG	11/26/72 11/26/72 11/11/62 11/26/15 11/30/69 10/27/13	POINTS TOUCHDOWNS RUSHING TDS PASSING TDS FIELD GOALS ATTEMPTED FIELD GOALS MADE	0 0 0 0	last vs. NYG last vs. Pit. last vs. Min. last vs. Pit. last at NE last at NE	9/25/16 10/23/13 9/25/16 12/6/15 12/6/15
8 6 5 7 5 37	at NYG (3x) last at NYG vs. GB (12x) last last at Det. at NO (7x) last vs. NYG vs. GB	11/26/72 11/26/72 11/11/62 11/26/15 11/30/69 10/27/13 11/11/62	POINTS TOUCHDOWNS RUSHING TDS PASSING TDS FIELD GOALS ATTEMPTED FIELD GOALS MADE TOTAL FIRST DOWNS	0 0 0 0	last vs. NYG last vs. Pit. last vs. Min. last vs. Pit. last at NE last at NE (3x) last at Cle	9/25/16 10/23/13 9/25/16 12/6/15 12/6/15 12/3/50
8 5 7 5 37 21	at NYG (3x) last at NYG vs. GB (12x) last last at Det. at NO (7x) last vs. NYG	11/26/72 11/26/72 11/11/62 11/26/15 11/30/69 10/27/13 11/11/62 11/11/62	POINTS TOUCHDOWNS RUSHING TDS PASSING TDS FIELD GOALS ATTEMPTED FIELD GOALS MADE TOTAL FIRST DOWNS RUSHING FIRST DOWNS	0 0 0 0 0 1	last vs. NYG last vs. Pit. last vs. Min. last vs. Pit. last at NE last at NE (3x) last at Cle (6x) last vs. Arz.	9/25/16 10/23/13 9/25/16 12/6/15 12/6/15 12/3/50 11/27/08
8 5 7 5 37 21 22	at NYG (3x) last at NYG vs. GB (12x) last last at Det. at NO (7x) last vs. NYG vs. GB (2x) last vs. GB	11/26/72 11/26/72 11/11/62 11/26/15 11/30/69 10/27/13 11/11/62 11/11/62 12/13/64	POINTS TOUCHDOWNS RUSHING TDS PASSING TDS FIELD GOALS ATTEMPTED FIELD GOALS MADE TOTAL FIRST DOWNS RUSHING FIRST DOWNS PASSING FIRST DOWNS	0 0 0 0 0 1 0	last vs. NYG last vs. Pit. last vs. Min. last vs. Pit. last at NE last at NE [3x] last at Cle [6x] last vs. Arz. [8x] last at Cle.	9/25/16 10/23/13 9/25/16 12/6/15 12/6/15 12/3/50 11/27/08 12/3/50
8 5 7 5 37 21	at NYG (3x) last at NYG vs. GB (12x) last last at Det. at NO (7x) last vs. NYG vs. GB (2x) last vs. GB at StL	11/26/72 11/26/72 11/11/62 11/26/15 11/30/69 10/27/13 11/11/62 11/11/62 12/13/64 10/9/66	POINTS TOUCHDOWNS RUSHING TDS PASSING TDS FIELD GOALS ATTEMPTED FIELD GOALS MADE TOTAL FIRST DOWNS RUSHING FIRST DOWNS	0 0 0 0 0 1 0 0	last vs. NYG last vs. Pit. last vs. Min. last vs. Pit. last at NE last at NE [3x] last at Cle [6x] last vs. Arz. [8x] last at Cle. vs. Brooklyn	9/25/16 10/23/13 9/25/16 12/6/15 12/6/15 12/3/50 11/27/08 12/3/50 12/3/44
8 5 7 5 37 21 22 652 67	at NYG (3x) last at NYG vs. GB (12x) last last at Det. at NO (7x) last vs. NYG vs. GB (2x) last vs. GB at StL at Dal. at Det.	11/26/72 11/26/72 11/11/62 11/26/15 11/30/69 10/27/13 11/11/62 11/11/62 12/13/64 10/9/66 9/20/35	POINTS TOUCHDOWNS RUSHING TDS PASSING TDS FIELD GOALS ATTEMPTED FIELD GOALS MADE TOTAL FIRST DOWNS RUSHING FIRST DOWNS PASSING FIRST DOWNS TOTAL NET YARDS RUSHING ATTEMPTS	0 0 0 0 1 0 0 29	last vs. NYG last vs. Pit. last vs. Min. last vs. Pit. last at NE last at NE (3x) last at Cle (6x) last vs. Arz. (8x) last at Cle. vs. Brooklyn (2x) last vs. Arz.	9/25/16 10/23/13 9/25/16 12/6/15 12/6/15 12/3/50 11/27/08 12/3/50 12/3/44 11/27/08
8 5 7 5 37 21 22 652	at NYG (3x) last at NYG vs. GB (12x) last last at Det. at NO (7x) last vs. NYG vs. GB (2x) last vs. GB at StL at Dal.	11/26/72 11/26/72 11/11/62 11/26/15 11/30/69 10/27/13 11/11/62 11/11/62 12/13/64 10/9/66	POINTS TOUCHDOWNS RUSHING TDS PASSING TDS FIELD GOALS ATTEMPTED FIELD GOALS MADE TOTAL FIRST DOWNS RUSHING FIRST DOWNS PASSING FIRST DOWNS TOTAL NET YARDS	0 0 0 1 0 29 10	last vs. NYG last vs. Pit. last vs. Min. last vs. Pit. last at NE last at NE [3x] last at Cle [6x] last vs. Arz. [8x] last at Cle. vs. Brooklyn	9/25/16 10/23/13 9/25/16 12/6/15 12/6/15 12/3/50 11/27/08 12/3/50 12/3/44
8 5 7 37 21 22 652 67 370	at NYG (3x) last at NYG vs. GB (12x) last last at Det. at NO (7x) last vs. NYG vs. GB (2x) last vs. GB at StL at Dal. at Det. at Det. at Dal.	11/26/72 11/26/72 11/11/62 11/26/15 11/30/69 10/27/13 11/11/62 11/11/62 12/13/64 10/9/66 9/20/35 9/20/35 10/9/66	POINTS TOUCHDOWNS RUSHING TDS PASSING TDS FIELD GOALS ATTEMPTED FIELD GOALS MADE TOTAL FIRST DOWNS RUSHING FIRST DOWNS PASSING FIRST DOWNS TOTAL NET YARDS RUSHING ATTEMPTS NET YARDS RUSHING	0 0 0 1 0 29 10	last vs. NYG last vs. Pit. last vs. Pit. last at NE last at NE (3x) last at Cle (6x) last vs. Arz. (8x) last at Cle. vs. Brooklyn (2x) last vs. Arz. vs. Brooklyn MA	9/25/16 10/23/13 9/25/16 12/6/15 12/6/15 12/3/50 11/27/08 12/3/50 12/3/44 11/27/08 10/2/43
8 5 7 5 37 21 22 652 67 370 440	at NYG (3x) last at NYG vs. GB (12x) last last at Det. at NO (7x) last vs. NYG vs. GB (2x) last vs. GB at StL at Dal. at Det. at Det.	11/26/72 11/26/72 11/11/62 11/26/15 11/30/69 10/27/13 11/11/62 11/11/62 12/13/64 10/9/66 9/20/35 9/20/35	POINTS TOUCHDOWNS RUSHING TDS PASSING TDS FIELD GOALS ATTEMPTED FIELD GOALS MADE TOTAL FIRST DOWNS RUSHING FIRST DOWNS PASSING FIRST DOWNS TOTAL NET YARDS RUSHING ATTEMPTS NET YARDS RUSHING NET YARDS PASSING	0 0 0 0 1 0 29 10 -33	last vs. NYG last vs. Pit. last vs. Pit. last at NE last at NE (3x) last at Cle (6x) last vs. Arz. (8x) last at Cle. vs. Brooklyn (2x) last vs. Arz. vs. Brooklyn	9/25/16 10/23/13 9/25/16 12/6/15 12/6/15 12/3/50 11/27/08 12/3/50 12/3/44 11/27/08
8 5 7 5 37 21 22 652 67 370 440 11	at NYG (3x) last at NYG vs. GB (12x) last last at Det. at NO (7x) last vs. NYG vs. GB (2x) last vs. GB at StL at Dal. at Det. at Det. at Dal. at Dal. at Dal.	11/26/72 11/26/72 11/11/62 11/26/15 11/30/69 10/27/13 11/11/62 11/11/62 12/13/64 10/9/66 9/20/35 9/20/35 10/9/66 9/15/91	POINTS TOUCHDOWNS RUSHING TDS PASSING TDS FIELD GOALS ATTEMPTED FIELD GOALS MADE TOTAL FIRST DOWNS RUSHING FIRST DOWNS PASSING FIRST DOWNS TOTAL NET YARDS RUSHING ATTEMPTS NET YARDS RUSHING NET YARDS PASSING QB SACKS ALLOWED	0 0 0 1 0 29 10 -33	last vs. NYG last vs. Pit. last vs. Pit. last at NE last at NE (3x) last at Cle (6x) last vs. Arz. (8x) last at Cle. vs. Brooklyn (2x) last vs. Arz. vs. Brooklyn MA last at Was.	9/25/16 10/23/13 9/25/16 12/6/15 12/6/15 12/3/50 11/27/08 12/3/50 12/3/44 11/27/08 10/2/43
8 5 7 5 37 21 22 652 67 370 440 11 447	at NYG (3x) last at NYG vs. GB (12x) last last at Det. at NO (7x) last vs. NYG vs. GB (2x) last vs. GB at StL at Dal. at Det. at Det. at Dal. at Dal. at Dal. at Dal. at Dal.	11/26/72 11/26/72 11/11/62 11/26/15 11/30/69 10/27/13 11/11/62 11/11/62 12/13/64 10/9/66 9/20/35 9/20/35 10/9/66 9/15/91 10/9/66	POINTS TOUCHDOWNS RUSHING TDS PASSING TDS FIELD GOALS ATTEMPTED FIELD GOALS MADE TOTAL FIRST DOWNS RUSHING FIRST DOWNS PASSING FIRST DOWNS TOTAL NET YARDS RUSHING ATTEMPTS NET YARDS RUSHING NET YARDS RUSHING OB SACKS ALLOWED GROSS YARDS PASSING	0 0 0 1 0 29 10 -33 0 0	last vs. NYG last vs. Pit. last vs. Min. last vs. Pit. last at NE last at NE (3x) last at Cle (6x) last vs. Arz. (8x) last at Cle. vs. Brooklyn (2x) last vs. Arz. vs. Brooklyn NA last at Was. (4x) last at Cle.	9/25/16 10/23/13 9/25/16 12/6/15 12/6/15 12/3/50 11/27/08 12/3/50 12/3/44 11/27/08 10/2/43 10/16/16 12/3/50
8 5 7 21 22 652 67 370 440 11 447 63	at NYG [3x] last at NYG vs. GB [12x] last last at Det. at NO (7x] last vs. NYG vs. GB [2x] last vs. GB at StL at Dal. at Det. at Det. at Dal. at Dal. at Dal. at SF	11/26/72 11/26/72 11/11/62 11/26/15 11/30/69 10/27/13 11/11/62 11/11/62 12/13/64 10/9/66 9/20/35 9/20/35 10/9/66 9/15/91 10/9/66 11/25/02	POINTS TOUCHDOWNS RUSHING TDS PASSING TDS FIELD GOALS ATTEMPTED FIELD GOALS MADE TOTAL FIRST DOWNS RUSHING FIRST DOWNS PASSING FIRST DOWNS TOTAL NET YARDS RUSHING ATTEMPTS NET YARDS RUSHING NET YARDS RUSHING NET YARDS PASSING QB SACKS ALLOWED GROSS YARDS PASSING PASS ATTEMPTS	0 0 0 1 0 29 10 -33 0 0 0	last vs. NYG last vs. Pit. last vs. Min. last vs. Pit. last at NE last at NE (3x) last at Cle (6x) last vs. Arz. (8x) last at Cle. vs. Brooklyn (2x) last vs. Arz. vs. Brooklyn NA last at Was. (4x) last at Cle. at Cle.	9/25/16 10/23/13 9/25/16 12/6/15 12/6/15 12/3/50 11/27/08 12/3/50 12/3/44 11/27/08 10/2/43 10/16/16 12/3/50 12/3/50
8 5 37 21 22 652 67 370 440 11 447 63 37	at NYG (3x) last at NYG vs. GB (12x) last last at Det. at NO (7x) last vs. NYG vs. GB (2x) last vs. GB at StL at Dal. at Det. at Det. at Dal. at Dal. at Dal. at SF vs. Min.	11/26/72 11/26/72 11/11/62 11/26/15 11/30/69 10/27/13 11/11/62 11/11/62 12/13/64 10/9/66 9/20/35 9/20/35 10/9/66 9/15/91 10/9/66 11/25/02 9/20/04	POINTS TOUCHDOWNS RUSHING TDS PASSING TDS FIELD GOALS ATTEMPTED FIELD GOALS MADE TOTAL FIRST DOWNS RUSHING FIRST DOWNS PASSING FIRST DOWNS TOTAL NET YARDS RUSHING ATTEMPTS NET YARDS RUSHING NET YARDS RUSHING NET YARDS PASSING QB SACKS ALLOWED GROSS YARDS PASSING PASS ATTEMPTS PASS COMPLETIONS	0 0 0 1 0 29 10 -33 0 0 0 0	last vs. NYG last vs. Pit. last vs. Min. last vs. Pit. last at NE last at NE (3x) last at Cle (6x) last vs. Arz. (8x) last at Cle. vs. Brooklyn (2x) last vs. Arz. vs. Brooklyn NA last at Was. [4x] last at Cle. at Cle. (5x) last at Cle.	9/25/16 10/23/13 9/25/16 12/6/15 12/6/15 12/3/50 11/27/08 12/3/50 12/3/44 11/27/08 10/2/43 10/16/16 12/3/50 12/3/50 12/3/50
8 5 37 21 22 652 67 370 440 11 447 63 37 9	at NYG [3x] last at NYG vs. GB [12x] last last at Det. at NO (7x] last vs. NYG vs. GB [2x] last vs. GB at StL at Dal. at Det. at Det. at Dal. at Dal. at Dal. at SF vs. Min. at Pit.	11/26/72 11/26/72 11/11/62 11/26/15 11/30/69 10/27/13 11/11/62 11/11/62 12/13/64 10/9/66 9/20/35 9/20/35 10/9/66 9/15/91 10/9/66 11/25/02 9/20/04 12/12/65	POINTS TOUCHDOWNS RUSHING TDS PASSING TDS FIELD GOALS ATTEMPTED FIELD GOALS MADE TOTAL FIRST DOWNS RUSHING FIRST DOWNS PASSING FIRST DOWNS TOTAL NET YARDS RUSHING ATTEMPTS NET YARDS RUSHING NET YARDS RUSHING OB SACKS ALLOWED GROSS YARDS PASSING PASS ATTEMPTS PASS COMPLETIONS INTERCEPTIONS THROWN	0 0 0 1 0 29 10 -33 0 0 0 0 0	last vs. NYG last vs. Pit. last vs. Min. last vs. Pit. last at NE last at NE (3x) last at Cle (6x) last vs. Arz. (8x) last at Cle. vs. Brooklyn (2x) last vs. Arz. vs. Brooklyn NA last at Was. [4x] last at Cle. at Cle. [5x] last at Cle. last at Det.	9/25/16 10/23/13 9/25/16 12/6/15 12/6/15 12/3/50 11/27/08 12/3/50 12/3/44 11/27/08 10/2/43 10/16/16 12/3/50 12/3/50 12/3/50 12/3/50 12/3/50 10/9/16 12/26/15 10/16/16
8 5 37 21 22 652 67 370 440 11 447 63 37 9 12	at NYG [3x] last at NYG vs. GB [12x] last last at Det. at NO (7x] last vs. NYG vs. GB [2x] last vs. GB at StL at Dal. at Det. at Det. at Dal. at Dal. at Dal. at SF vs. Min. at Pit. [2x] last at Pit.	11/26/72 11/26/72 11/11/62 11/26/15 11/30/69 10/27/13 11/11/62 11/11/62 12/13/64 10/9/66 9/20/35 9/20/35 10/9/66 9/15/91 10/9/66 11/25/02 9/20/04 12/12/65 12/12/65	POINTS TOUCHDOWNS RUSHING TDS PASSING TDS FIELD GOALS ATTEMPTED FIELD GOALS MADE TOTAL FIRST DOWNS RUSHING FIRST DOWNS PASSING FIRST DOWNS TOTAL NET YARDS RUSHING ATTEMPTS NET YARDS RUSHING NET YARDS RUSHING NET YARDS PASSING QB SACKS ALLOWED GROSS YARDS PASSING PASS ATTEMPTS PASS COMPLETIONS INTERCEPTIONS THROWN TOTAL TURNOVERS	0 0 0 1 0 29 10 -33 0 0 0 0 0 0 0 0	last vs. NYG last vs. Pit. last vs. Min. last vs. Pit. last at NE last at NE (3x) last at Cle (6x) last vs. Arz. (8x) last at Cle. vs. Brooklyn (2x) last vs. Arz. vs. Brooklyn NA last at Was. [4x] last at Cle. at Cle. [5x] last at Cle. last at Det. last vs. Was.	9/25/16 10/23/13 9/25/16 12/6/15 12/6/15 12/3/50 11/27/08 12/3/50 12/3/44 11/27/08 10/2/43 10/16/16 12/3/50 12/3/50 12/3/50 12/3/50 10/9/16 12/26/15
8 5 7 21 22 652 67 370 440 11 447 63 37 9 12 8	at NYG [3x] last at NYG vs. GB [12x] last last at Det. at NO (7x] last vs. NYG vs. GB [2x] last vs. GB at StL at Dal. at Dal. at Det. at Dal. at Dal. at Dal. at SF vs. Min. at Pit. [2x] last at Pit. vs. GB	11/26/72 11/26/72 11/11/62 11/26/15 11/30/69 10/27/13 11/11/62 12/13/64 10/9/66 9/20/35 9/20/35 9/20/35 10/9/66 11/25/02 9/20/04 12/12/65 12/12/65 12/12/65 12/1/74 11/17/68 11/5/39	POINTS TOUCHDOWNS RUSHING TDS PASSING TDS FIELD GOALS ATTEMPTED FIELD GOALS MADE TOTAL FIRST DOWNS RUSHING FIRST DOWNS PASSING FIRST DOWNS TOTAL NET YARDS RUSHING ATTEMPTS NET YARDS RUSHING NET YARDS RUSHING OB SACKS ALLOWED GROSS YARDS PASSING PASS ATTEMPTS PASS COMPLETIONS INTERCEPTIONS THROWN TOTAL TURNOVERS FUMBLES BY	0 0 0 1 0 29 10 -33 0 0 0 0 0 0 0 0 0	last vs. NYG last vs. Pit. last vs. Min. last vs. Pit. last at NE last at NE (3x) last at Cle (6x) last vs. Arz. (8x) last at Cle. vs. Brooklyn (2x) last vs. Arz. vs. Brooklyn NA last at Was. (4x) last at Cle. at Cle. (5x) last at Cle. last at Det. last vs. Was. last at Was.	9/25/16 10/23/13 9/25/16 12/6/15 12/6/15 12/3/50 11/27/08 12/3/50 12/3/44 11/27/08 10/2/43 10/16/16 12/3/50 12/3/50 12/3/50 12/3/50 12/3/50 10/9/16 12/26/15 10/16/16
8 6 5 7 21 22 652 67 370 440 11 447 63 37 9 12 8 6 15 69.0	at NYG [3x] last at NYG vs. GB [12x] last last at Det. at NO [7x] last vs. NYG vs. GB [2x] last vs. GB at StL at Dal. at Dal. at Det. at Dal. at Dal. at Dal. at SF vs. Min. at SF vs. Min. at Pit. [2x] last at Pit. vs. GB [2x] last at NYG at Was. at Was.	11/26/72 11/26/72 11/11/62 11/26/15 11/30/69 10/27/13 11/11/62 12/13/64 10/9/66 9/20/35 9/20/35 10/9/66 9/15/91 10/9/66 11/25/02 9/20/04 12/12/65 12/12/65 12/12/65 12/1/74 11/17/68 11/5/39 12/27/03	POINTS TOUCHDOWNS RUSHING TDS PASSING TDS FIELD GOALS ATTEMPTED FIELD GOALS MADE TOTAL FIRST DOWNS RUSHING FIRST DOWNS PASSING FIRST DOWNS TOTAL NET YARDS RUSHING ATTEMPTS NET YARDS RUSHING NET YARDS RUSHING QB SACKS ALLOWED GROSS YARDS PASSING QB SACKS ALLOWED GROSS YARDS PASSING PASS ATTEMPTS PASS COMPLETIONS INTERCEPTIONS THROWN TOTAL TURNOVERS FUMBLES BY FUMBLES LOST PUNTIS PUNTING AVERAGE	0 0 0 1 0 29 10 -33 0 0 0 0 0 0 0 0 0 0 0 0 0 0 0 0 0	last vs. NYG last vs. Pit. last vs. Min. last vs. Pit. last at NE last at NE (3x) last at Cle (6x) last vs. Arz. (8x) last at Cle. vs. Brooklyn (2x) last vs. Arz. vs. Brooklyn (2x) last vs. Arz. vs. Brooklyn NA last at Was. (4x) last at Cle. at Cle. (5x) last at Cle. last at Det. last vs. Was. last at Pit. NA	9/25/16 10/23/13 9/25/16 12/6/15 12/6/15 12/3/50 11/27/08 12/3/50 12/3/44 11/27/08 10/2/43 10/16/16 12/3/50 12/3/50 12/3/50 10/9/16 12/26/15 10/16/16 10/16/16 10/16/16 11/7/04
8 5 7 21 22 652 67 370 440 11 447 63 37 9 12 8 6 15	at NYG [3x] last at NYG vs. GB [12x] last last at Det. at NO [7x] last vs. NYG vs. GB [2x] last vs. GB at StL at Dal. at Dal. at Det. at Dal. at Dal. at Dal. at SF vs. Min. at Pit. [2x] last at Pit. vs. GB [2x] last at NYG at Was.	11/26/72 11/26/72 11/11/62 11/26/15 11/30/69 10/27/13 11/11/62 12/13/64 10/9/66 9/20/35 9/20/35 9/20/35 10/9/66 11/25/02 9/20/04 12/12/65 12/12/65 12/12/65 12/1/74 11/17/68 11/5/39	POINTS TOUCHDOWNS RUSHING TDS PASSING TDS FIELD GOALS ATTEMPTED FIELD GOALS MADE TOTAL FIRST DOWNS RUSHING FIRST DOWNS PASSING FIRST DOWNS TOTAL NET YARDS RUSHING ATTEMPTS NET YARDS RUSHING NET YARDS RUSHING OB SACKS ALLOWED GROSS YARDS PASSING PASS ATTEMPTS PASS COMPLETIONS INTERCEPTIONS THROWN TOTAL TURNOVERS FUMBLES BY FUMBLES LOST PUNTS	0 0 0 1 0 29 10 -33 0 0 0 0 0 0 0 0 0 0 0 0 0 0 0 0 0	last vs. NYG last vs. Pit. last vs. Min. last vs. Pit. last at NE last at NE (3x) last at Cle (6x) last vs. Arz. (8x) last at Cle. vs. Brooklyn (2x) last vs. Arz. vs. Brooklyn NA last at Was. (4x) last at Cle. at Cle. (5x) last at Cle. last at Det. last at Det. last at Was. last at Pit.	9/25/16 10/23/13 9/25/16 12/6/15 12/6/15 12/3/50 11/27/08 12/3/50 12/3/44 11/27/08 10/2/43 10/16/16 12/3/50 12/3/50 12/3/50 12/3/50 10/9/16 12/26/15 10/16/16

2016 NFL STANDINGS & SCHEDULE

2016 NFL STANDINGS AND SCHEDULE	ANDIN	GS A	ND S(CHEDUI	щ															
NFC EAST Dallas Philadelphia Washington NY Giants	33377↓ 			nf Wk1 1 NYG 2 CLE 2 PIT 3 at Dal	Wk 2 at Was at Chi DAL NO	Wk 3 CHI PIT at NYG WAS	Wk 4 <mark>at SF</mark> (BYE) (BYE) CLE at Min	Wk 5 CIN at Det at Bal at GB	Wk 6 at GB at Was PHI BAL	Wk 7 VK 7 (BYE) (BYE) at Det at LA (Wk 8 PHI a at Dal a at Cin (BYE)	Wk 9 at Cle at NYG (BYE) PHI	WK 10 at Pit ATL MIN CIN	Wk 11 BAL at Sea GB CHI	Wk 12 WAS GB at Dal at Cle	Wk 13 at Min at Cin at Arz at Pit	Wk 14 at NYG WAS at Phi DAL	Wk 15 TB at Bal CAR DET	Wk 16 DET NYG at Chi at Phi	Wk 17 at Phi DAL NYG at Was
NFC NORTH Minnesota Green Bay Detroit Chicago	€ 3 3 7 L			ni 1 <mark>at Ten</mark> 2 at Jax 2 at Ind 3 at Hou	<mark>GB</mark> at Min TEN PHI	<mark>at Car DET</mark> at GB at Dal	NYG (BYE) at Chi DET	<mark>HOU NYG</mark> BHI at Ind	(BYE) DAL JAX	at Phi CHI WAS at GB	at Chi at Atl at Hou MIN	DET IND at Min (BYE)	at Was at Ten (BYE) at TB	ARZ at Was JAX at NYG	at Det at Phi MIN TEN	DAL HOU at NO SF	at Jax SEA CHI at Det	IND at Chi at NYG GB	at GB MIN at Dal WAS	CHI at Det GB at Min
NFC SOUTH Atlanta Tampa Bay New Orleans Carolina	₁5335		Div Conf 2-1 2-2 2-0 3-2 1-1 1-2 0-3 1-4	nf 2 TB 2 at Atl 2 0AK 4 at Den	<mark>at Oak</mark> at Arz at NYG SF	a <mark>t NO</mark> LA MIN	CAR DEN at SD at Atl	<mark>at Den</mark> at Car (BYE) TB	at Sea (BYE) CAR at NO	SD <mark>at SF</mark> at KC (BYE)	GB OAK SEA ARZ	at TB ATL at SF at LA	at Phi CHI KC	(BYE) at KC at Car NO	ARZ SEA LA at Oak	KC at SD DET at Sea	at LA NO SD SD	SF at Dal at Arz at Was	at Car at NO TB ATL	NO CAR at Atl at TB
NFC WEST Seattle Arizona Los Angeles San Francisco	• • • 3 - 1 ∟ - 1 3 3 • • €	F c c o o	Div Cont 1-1-1 2-1-1 1-1-1 2-1-1 2-1 3-3 2-1 3-3 1-2 1-5	IT MIA 3 at SF LA	at LA TB SEA at Car	SF SF at Buf at TB at TB	<mark>at NYJ</mark> LA <mark>at Arz</mark> DAL	(BYE) at SF BUF ARZ	ATL NYJ at Det at Buf	at Arz-t a SEA-t a NYG 1 TB 1	at NO at Car (BYE) (BYE)	BUF (BYE) NO	at NE SF at NYJ at Arz	PHI at Min NE NE	at TB at Atl at NO at Mia	CAR WAS at NE at Chi	at GB at Mia ATL NYJ	LA NO at Sea at Atl	ARZ at Sea SF at LA	at SF at LA ARZ SEA
AFC EAST New England Buffalo Miami NY Jets AFC NOBYU	- 21 4 9 - 1 5 9 4 9 - 1 5 9 4 9 - 1 5 9 4 9 4 5 5 9 4 7 10 10 10 10 10 10 10 10 10 10 10 10 10		Div Conf 1-1 5-1 1-2 1-3 1-1 3-3 1-0 2-3	nf Wk1 1 at Arz 3 at Bal 3 at Sea 3 CIN	Wk 2 MIA NYJ at NE at Buf	WK 3 HOU ARZ CLE CLE	Wk 4 BUF at NE at Cin SEA	Wk5 at Cle at LA TEN at Pit	Wk 6 CIN SF PIT at Arz	Wk 7 at Pit at Mia BUF BAL	Wk 8 at Buf NE (BYE) at Cle	Wk 9 (BYE) at Sea NYJ at Mia	Wk 10 SEA (BYE) at SD LA	Wk 11 at SF at Cin at LA (BYE)	<mark>Wk 12</mark> JAX JAX NE NE	Wk 13 LA at Oak at Bal IND	Wk 14 BAL PIT ARZ at SF	Wk 15 at Den CLE at NYJ MIA	Wk 16 NYJ MIA at Buf at NE	Wk 17 at Mia at NYJ NE BUF
Pittsburgh Baltimore Cincinnati Cleveland	4 6 6 0 9 6 9 6 9 6 9 6 9 6 9 6 9 6 9 6 9	- 0 0 0 0 0		2 at Was 2 BUF 3 at NYJ 5 at Phi	CIN at Cle at Pit BAL	at Phi at Jax DEN at Mia	KC OAK MIA at Was	NYJ WAS at Dal NE	at Mia at NYG a at NE at Ten	at NYJ CLE at Cin	(BYE) (BYE) WAS NYJ	at Bal PIT (BYE)	DAL CLE at NYG at Bal	at Cle at Dal BUF PIT	at Ind CIN at Bal NYG	NYG MIA PHI (BYE)	at Buf at NE at Cle CIN	at Cin PHI PIT at Buf	BAL at Pit SD	CLE at Cin BAL at Pit
AFC SOUTH Houston Indianapolis Tennessee Jacksonville	- * * * 0 L			B MIN CHI	KC at Den at Det at SD	at NE SD OAK BAL	TEN at Jax at Hou IND	at Min CHI at Mia (BYE)	at Hou at CLE	at Den <mark>at Ten</mark> IND OAK a	DET KC JAX at Ten	(BYE) at GB at SD at KC	at Jax (BYE) GB HOU	at Oak TEN at Ind at Det	SD PIT at Chi at Buf	at GB at NYJ (BYE) DEN	at Ind HOU MIN	JAX at Min at KC at Hou	CIN at Oak at Jax TEN	at Ten JAX HOU at Ind
Art west Oakland Denver Kansas City San Diego	* 7 7 7 1 7 * 7 7 7		DV Com 1-1 4-1 0-1 3-1 2-0 3-2 1-2 2-3 1-2 2-3	1 at NO 1 CAR 2 SD 3 at KC	ATL IND at Hou JAX	at Ten at Cin NYJ at Ind	<mark>at Bal</mark> at TB at Pit NO	ATL ATL (BYE) at Oak	KC at SD at Oak DEN	at Jax HOU NO at Attla	at TB SD at Ind at Den	DEN JAX TEN	(BYE) at NO at Car MIA	HOU (BYE) (BYE)	CAR KC at Den at Hou	BUF at Jax at Atl TB	at KC at Ten 0AK at Car	at SD NE TEN OAK	at KC DEN at Cle	at Den OAK at SD KC

highlighted opponent - win III d - clinched division title III p - clinched playoff berth III e - eliminated from playoff contention

OPFENSE Jax Team. Wesh. Clin. G. A. Atl. N.E. Buff. CAMES (Won-Loot) 1=6 1=4 1=6 1=4 1=6 1=6 1=6 1=6 1=6 1=6 1=6 1=6 1=6 1=6 1=6 1=6 1=6 1=7 1=7 1=6 1	OFFENSE	To	Tenn.	Wash.	C in	съ	7.41	NE	D66
FIRST DOMNS 116 114 156 1.88 134 159 1.46 127 Pussing 73 76 92 93 80 105 81 59 Penalty 18 15 16 13 19 6 13 11 YDP GAINED (tot) 1944 252 2740 2748 2005 333 2835 2232 Avg ppr Game 321.1 14.4 116.7 115.7 116.8 116.6 217.1 200 Avg ppr Game 74.4 9 4.8 4.4 4.4 4.4 4.4 4.6 122 1226 Avg ppr Game 247.3 217.7 277.7 276.9 233.3 31.0 260.9 175.1 Peases Att 236 202 2265 1456 2348 100 100 10 20 Passes Att 236 206 23.5 14.4 4 0 20 20 22 <th< td=""><td>GAMES (Won-Lost)</td><td>Jax 2-4</td><td></td><td></td><td>Cin. 3-4</td><td>G.B. 4-2</td><td>Atl. 4-3</td><td>N.E. 6-1</td><td>Buff. 4-3</td></th<>	GAMES (Won-Lost)	Jax 2-4			Cin. 3-4	G.B. 4-2	Atl. 4-3	N.E. 6-1	Buff. 4-3
penalty 13 76 92 93 80 105 81 15 Penalty 18 15 16 13 19 6 13 11 YBS GAINED (tot) 1944 2528 2740 2745 2055 3035 2685 2322 Avg per Game 76.1 133.4 33.6.3 35.6 344.2 43.6 345.0 235.0 223.1 106.6 33.9 260.9 223.3 102.6 122.6 102.0 113.7 114.6 12.7 10.6 10.0 11.5 144.4 4.2 4.4 4.2 14.6 13.0 10.0 1		116	144	156	148	134	159	146	127
Penaly 18 15 16 13 19 6 13 11 VBS GATNED (bc) 1944 2528 2740 2744 2065 3035 2685 2292 Avg per Game 324.0 351.1 391.4 392.6 344.2 433.6 387.4 152.3 188.2 164.6 122.7 152.3 Rushes 123 207 177 176.7 184.4 143.2 2.4 4.4 4.2 4.4 4.0 5.3 Vards per Rush 3.7 4.9 4.8 4.4 4.2 4.4 4.0 5.3 Passen Att. 256 256 256 2146 216.6 179.4 60.1 Passen Att. 150 1604 207 2065 1496 2.44 40.0 2 17 Yards Cop Ret 117 95 105 5 44 14 0 2 12 33.2 32 17 22.3 35 </td <td>-</td> <td></td> <td></td> <td></td> <td></td> <td></td> <td></td> <td></td> <td></td>	-								
TDS GAIXED (tot) 1944 228 740 2746 2005 3035 2285 2282 Arg per Game 36.1 391.4 392.6 342.6 343.6 35.6 327.4 RUSHING (net) 460 1004 796 810.6 629 802. 859.7 1066 Arg per Game 77.7 177.7 727.6 223.8 113.6 112.7 113.7	-								
BUBRING (net) 460 1004 796 810 629 802 855 1066 Arg per Rom 76.7 143.4 113.7 113.7 115.7 114.6 12.7 7 7 Yards per Rush 3.7 4.9 4.4 4.2 4.4 4.0 5.3 PASSING (net) 1484 1524 1944 1938 1436 2233 1826 1225 Passes Att. 226 266 246 237 244 216 195 Completed 141 139 178 166 146 165 152 117 Yards Cop Ret 117 95 105 15 44 4 0 2 Yards Op Ret 117 95 105 15 44 14 0 0 10 0 10 0 10 0 10 0 10 0 10 0 10 0 143.3 13.3 13.3 <td>-</td> <td></td> <td></td> <td></td> <td></td> <td></td> <td></td> <td></td> <td></td>	-								
Avg per Came 76.7 143.4 113.7 115.7 114.8 114.6 122.7 152.3 Rushes 13.3 207 167 184 151 133 217.7 200 Yards per Rush 3.7 4.9 4.8 4.4 4.2 4.4 4.0 5.3 PASSIM Centel 144 1524 127.7 277.7 276.9 239.3 319.0 260.9 175.1 Passess At. 236 226 266 247 244 216 195 Completed 157.7 16.6 66.9 67.5 62.4 48 10 217.7 Sacked 15 12 10 22 11 18 12 17 Yards Lost 83 0 83 127 15.5 144 14 0 2 12 12 12 12 12 12 12 143 13 13 13 13 13 13	Avg per Game								
Rusbes 123 207 167 194 151 183 217 200 Yards per Rush 3.7 4.9 94.8 4.4 4.2 4.4 4.0 5.3 PASSING (net) 1484 1524 1944 1936 1436 223.3 182.6 226.9 175.1 Passes Att. 236 226 266 246 237 244 216 190 1307 Scated 15 12 100 22 11 18 120 1307 Yards Corp Ret 17 95 105 15 44 4 0 2 Yards Orp Ret 17 95 105 15 44 14 0 0 0 0 0 12 12 12 14 14 0 12 13 14 0 12 12 14 14 0 10 10 10 10 10 10 12 12									
Yards per Rush 3.7 4.9 4.8 4.4 4.2 4.4 4.0 4.20 1.226 PASSING (net) 1484 1524 1938 1438 1226 2223 1226 Avg per Game 247.3 217.7 276.9 239.3 319.0 260.9 125.1 Passes At. 236 226 226 237 244 216.1 155.1 Pot Completed 157 1604 2027 2065 1496 214.4 4.0 2 Sacked 15 12 10 22 11 18 12 177 Yards Lost 83 80 63 127 60 115 74 43 Mad Intercepted 9 6 6 2 4 4 0 2 Avg Raturn 16 17 12 15 5 10 2 2 2 2 2 2 2 2 2 2									
Avg per came 247.3 217.7 276.9 239.3 319.0 260.9 175.1 Passes Att. 236 226 226 224 216 195 Completed 141 139 178 166 148 165 152 Sacked 156 1604 2027 2065 1496 2448 1900 Sacked 15 12 10 22 11 18 12 107 Yards Loat 83 80 83 127 60 115 74 0 0 Opp Tots On Int 0 1 1 0 0 1 0									
Passes Att. 236 226 226 246 237 244 216 195 Completed 159,7 61,5 66,9 67,5 62,4 67,6 70,4 60,0 Yards Gained 157 120 2027 2025 141 18 1900 1307 Sacked 15 12 207 226 11 18 100 1307 Yards Copp Pet 117 95 105 15 44 4 0 2 Yards Copp Pet 11 0 0 1 0 0 1 0 0 12 10.8 13.3 PUNT RETURNS 16 17 12 15 5 10 <									
Completed 141 139 178 166 148 165 152 117 PetC completed 1567 1604 2027 2065 1496 2434 1900 307 Sacked 15 12 10 22 11 18 127 Yards Lost 83 80 83 127 60 115 74 81 Had intercepted 9 6 6 2 4 4 0 0 Opp Tbo Int 0 1 10 0 1 0 0 0 PUNT RETURNS 16 17 12 15 5 100 20 0	~ -								
Yards Cained 1567 1604 2027 2065 1496 2348 1900 1307 Yards Lost 83 80 83 127 60 115 74 81 Had intercepted 9 6 6 2 4 4 0 2 Yards Opp Ret 117 95 105 15 44 14 0 0 Opp Tbs on Int 0 1 0 0 1 0 0 0 Warg Yards 49.5 46.3 44.5 44.2 41.1 46.5 43.3 PUNT FETURNS 16 17 12 15 5 10 20 10 0 Returned for TD 0 0 1 0 <t< td=""><td></td><td></td><td></td><td></td><td></td><td></td><td></td><td></td><td></td></t<>									
Sacked 15 12 10 22 11 18 12 74 Yards Lost 83 80 83 127 60 115 74 81 Had intercepted 9 6 6 2 4 4 0 0 Opp TDs on Int 0 1 1 0 0 1 0 0 PUNTS Gay Pate 49.5 46.3 44.5 44.2 41.1 46.5 43.3 PUNT RETURNS 16 17 12 15 5 10 0 0 0 Returned for TD 0<	-								
Yards Lost B3 80 B3 127 60 115 74 81 Had intercepted 9 6 6 2 4 4 0 2 Yards Opp Ret 117 95 105 15 44 14 0 0 Opp Tbs on Int 0 1 0 0 1 0 0 1 0									
Yards Opp Ret 117 95 105 15 44 14 0 0 Opp Tos on Int 0 1 1 0 0 1 0 0 PUNTS 27 33 20 32 17 22 33 35 Avg Yards 49.5 46.3 44.5 44.2 41.1 46.5 43.3 PUNT RETURNS 16 17 12 15 5 10 20 12 Avg Return 6.8 6.9 18.6 5.5 7.4 13.8 9 12 10 16 Avg Return 20.8 21.9 24.3 20.22 21.6 16.8 20.6 6 PENALTIES 59 51 51 41 35 50 42 49 Yards Penalized 54 430 392 309 277 472 379 459 FUMELS Ds 10 7 13 <									
Opp TDs On 1 1 0 0 1 0 0 PUNTS 27 33 20 32 17 22 32 35 Avg Nards 49.5 46.3 44.5 44.2 41.1 46.5 43.9 43.3 PUNT RETURNS 16 17 12 15 5 10 0 12 Avg Return dfor TD 0 0 1 0 0 0 0 0 Returned for TD 0 <td>Had intercepted</td> <td>9</td> <td></td> <td>6</td> <td></td> <td>4</td> <td>4</td> <td>0</td> <td>2</td>	Had intercepted	9		6		4	4	0	2
PUNTRS 27 33 20 32 17 22 35 Avg Yards 49.5 46.3 44.5 44.2 41.1 46.5 43.3 PUNT RETURNS 16 17 12 15 5 10 20 12 Avg Return 6.8 6.9 18.6 5.5 7.4 13.8 8.9 10.8 Returned for TD 0 </td <td></td> <td></td> <td></td> <td></td> <td></td> <td></td> <td></td> <td></td> <td></td>									
Avg Yards 49.5 46.3 44.5 44.2 41.1 46.5 43.9 43.3 PUNT RETURNS 16 17 12 15 5 10 20 12 Avg Return 6.8 6.9 18.6 5.5 7.4 13.8 8.9 10.8 Returned for TD 0 0 1 0 0 0 0 0 Returned for TD 0 <t< td=""><td></td><td></td><td></td><td></td><td></td><td></td><td></td><td></td><td></td></t<>									
Avg Return 6.8 6.9 18.6 5.5 7.4 13.8 8.9 10.8 Returned for TD 0 0 1 0 0 0 0 Returned for TD 0 0 0 0 0 0 0 0 Yards Penalized 554 430 392 309 277 472 379 459 Yards Penalized 54 430 392 309 277 472 379 459 Fumbles Lost 3 4 4 4 6 2 6 2 Opp Fumbles 7 0 12 7 6 9 9 15 Opp Fum Lost 2 0 5 3 3 2 4 6 Poss. TIME (avg) 27:15 31:19 31:01 30:42 31:36 29:36 30:28 27:32 TOUCHDOWNS 12 18 16 14 14'14 14'14 <td< td=""><td></td><td></td><td></td><td></td><td></td><td></td><td></td><td></td><td></td></td<>									
Refurned for TD 0									
KICKOFF RETURNS 18 14 9 13 9 12 10 16 Avg Return 20.8 21.9 24.3 20.0 22.2 21.6 16.8 20.6 Returned for TD 0 0 0 0 0 0 0 0 0 Yards Penalized 59 51 51 41 35 50 42 49 Yards Penalized 6 9 10 7 13 2 14 8 Fumbles Lost 3 4 4 4 6 2 6 2 15 Opp Fum Lost 2 0 5 3 3 2.3 30.2 2.4 6 Opp Fum Lost 2 10 110 30.142 31:36 2.2 7.9 11 Passing 9 12 10.1 13.0 30.4 2.4 19/21 20/22 PT CONVERSIONS 0/0 0/3 0/0 0/0 0/0 2/2 0/0 1/1 PETELD COALS/FGA	2								
Refurned for TD 0 0 0 0 0 0 0 0 PENALTIES 59 51 51 41 35 50 42 49 Yards Penalized 554 430 392 309 277 472 379 459 FUMBLES BY 6 9 10 7 13 2 14 8 Opp Fumbles 7 0 12 7 6 9 9 15 Opp Fum Lost 2 0 5 3 2 4 6 POSS, TIME (avg) 27:15 31:19 31:01 30:42 31:36 29:36 30:28 27:32 TOUCHDOWNS 12 18 16 14 15 26 21 23 Rushing 3 6 5 6 2 7 9 11 Passing 0 0 0 0 0 3 3 3									
PENALTIES 59 51 51 41 35 50 42 49 Yards Penalized 554 430 392 309 277 472 379 459 FUMBLES Lost 3 4 4 4 6 2 6 2 Opp Fumbles 7 0 12 7 6 9 9 15 Opp Fum Lost 2 0 5 3 3 2 4 6 POSS, TIME (avg) 27:15 31:19 31:01 30:42 31:36 29:36 30:28 27:32 TOUCHOOWNS 12 18 16 14 15 26 21 23 Rushing 3 6 5 6 2 7 9 11 Passing 0 0 1 0 0 3 0 3 3 3 3 3 3 3 3 3 3 3 <td>2</td> <td></td> <td></td> <td></td> <td></td> <td></td> <td></td> <td></td> <td></td>	2								
Yards Penalized 554 430 392 309 277 472 379 459 FUMBLES BY 6 9 10 7 13 2 14 8 Fumbles Lost 3 4 4 4 6 2 6 2 Opp Fumbles 7 0 12 7 6 9 9 15 Opp Fum Lost 2 0 5 3 3 2 4 6 POSS, TIME (avg) 27.15 31:19 31:01 30:42 31:36 29:36 30:28 27:32 TOUCHDOWNS 12 18 16 14 15 26 21 23 Rushing 3 6 5 6 2 7 9 11 Persony 00 0 0 0 30 3 3 3 3 3 3 3 3 3 3 3 3									
FUMBLES BY 6 9 10 7 13 2 14 8 Fumbles Lost 3 4 4 4 6 2 6 2 Opp Fum Lost 2 0 5 3 3 2 4 6 POSS. TIME (avg) 27:15 31:19 31:01 30:42 31:36 29:36 30:28 27:32 TOUCHDOWNS 12 18 16 14 15 26 21 23 Rushing 3 6 5 6 2 7 9 11 Passing 9 12/12 14/15 15/16 14/14 14/15 24/24 19/21 20/22 2-PT CONVERSIONS 0/0 0/3 0/0 0/0 0/2 2/2 0/0 1/1 FULD GOALS/FGA 11/13 8/10 16/18 14/18 12/13 15/16 14/1 14/19 POINTS SALOWED 160 161 162 162 123 199 107 131 OPP FIRST DOWNS 1									
Opp Fumbles 7 0 12 7 6 9 9 15 Opp Fum Lost 2 0 5 3 3 2 4 6 POSS. TIME (avg) 27:15 31:19 31:10 30:42 31:36 29:36 30:28 27:32 TOUCHDOWNS 12 18 16 14 15 26 21 23 Rushing 3 6 5 6 2 7 9 11 Passing 9 12 10 8 13 16 12 9 Returns 0 0 14/15 14/14 14/15 24/24 19/21 20/22 2-PT CONVERSIONS 0/0 0/3 0/0 0/0 2/2 0/0 1/1 FUTRS CORD 11/1 8/10 16/1 162 162 123 199 167 187 POINTS ALLOWED 160 161 162 123 199 <td< td=""><td></td><td></td><td></td><td></td><td></td><td></td><td></td><td></td><td></td></td<>									
Opp Fum Lost 2 0 5 3 3 2 4 6 POSS, TIME (avg) 27:15 31:19 31:01 30:42 31:36 29:36 30:28 27:32 Rushing 3 6 5 6 2 7 9 11 Passing 9 12 10 8 13 16 12 9 Returns 0 0 1 0 0 3 0 3 EXTRA-PT KICKS 12/12 14/15 15/16 14/14 14/15 24/24 19/21 20/22 2-PT CONVERSIONS 0/0 0/0 0/0 0/0 0/22 10/11 11/1 POINTS SLOWED 11/1 8/10 16/18 14/18 12/13 15/16 9/12 9/11 POINTS SLOWED 160 161 162 123 199 107 131 0PF FIRST DOWNS 127 125 150									
POS. TIME (avg) 27:15 31:19 31:01 30:42 31:36 29:36 30:28 27:32 TOUCHDONNS 12 18 16 14 15 26 21 23 Rushing 3 6 5 6 2 7 9 11 Passing 9 12 10 8 13 16 12 9 Returns 0 0 14/15 14/14 14/15 24/24 19/21 20/22 2-PT CONVERSIONS 0/0 0/3 0/0 0/0 2/2 0/0 1/1 FIELD GOALS/FGA 11/13 8/10 16/18 14/1 140 120 176 187 POINTS ALLOWED 160 161 162 162 123 199 107 131 OPP FIRST DOWNS 127 125 150 138 108 167 141 149 Rushing 39 30 <t< td=""><td></td><td></td><td></td><td></td><td></td><td></td><td></td><td></td><td></td></t<>									
Rushing 3 6 5 6 2 7 9 11 Passing 9 12 10 8 13 16 12 9 Returns 0 0 1 0 0 3 0 3 EXTRA-PT KICKS 12/12 14/15 15/16 14/14 14/15 24/24 19/21 20/22 2-PT CONVERSIONS 0/0 0/3 0/0 0/0 0/2 20/01 1/1 FIELD COALS/FGA 11/13 8/10 16/18 14/18 12/13 15/16 9/12 9/11 POINTS ALLOWED 160 161 162 162 123 199 107 131 OPF FIRST DOWNS 127 125 150 138 108 167 141 149 Rushing 39 30 48 43 22 42 38 51 Passing 68 83 89 81 77									
Passing 9 12 10 8 13 16 12 9 Returns 0 0 1 0 0 3 0 3 EXTRA-PT KICKS 12/12 14/15 14/14 14/14 14/15 24/24 19/21 20/22 2-PT CONVERSIONS 0/0 0/3 0/0 0/0 0/0 2/2 0/0 1/1 FIELD GOALS/FGA 11/13 8/10 16/18 14/18 12/13 15/16 9/12 9/11 POINTS SCORED 117 146 159 140 140 229 176 187 DEFENSE Jax Tenn. Wash. Cin. G.B. Atl. N.E. Buff. POINTS ALLOWED 160 161 162 162 123 199 107 131 OPP FTRST DOWNS 127 125 150 138 108 167 141 149 Rushing 39 30									
Returns 0 0 1 0 0 3 0 3 EXTRA-PT KICKS 12/12 14/15 15/16 14/14 14/15 24/24 19/21 20/22 2-PT CONVERSIONS 0/0 0/0 0/0 0/0 0/0 2/2 0/0 1/1 FIELD GOALS/FGA 11/13 8/10 16/18 14/18 12/13 15/16 9/12 9/11 POINTS SCORED 117 146 159 140 140 229 176 187 POINTS ALLOWED 160 161 162 162 123 199 107 131 OPP FIRST DOWNS 127 125 150 138 108 167 141 149 Rushing 39 30 48 43 22 42 38 51 Passing 68 83 89 81 77 109 93 83 Pere Game 1951 2366 2	. 7								
2-PT CONVERSIONS 0/0 0/3 0/0 0/0 0/0 2/2 0/0 1/1 FIELD GOALS/FGA 11/13 8/10 16/18 14/18 12/13 15/16 9/12 9/11 POINTS SCORED 117 146 159 140 140 229 176 187 DEFENSE Jax Tenn. Wash. Cin. G.B. Atl. N.E. Buff. OPP FIRST DOWNS 127 125 150 138 108 167 141 149 Rushing 39 30 48 43 22 42 38 51 Penalty 20 12 13 14 9 16 10 15 OPP YARDS GAINED 1951 2366 2543 2482 1884 2703 2457 2525 Avg per Game 109.8 87.4 119.7 118.4 71.8 91.9 92.3 125.0 Rushes 168 <td< td=""><td>~</td><td></td><td></td><td></td><td></td><td></td><td></td><td></td><td></td></td<>	~								
FIELD GOALS/FGA11/138/1016/1814/1812/1315/169/129/11POINTS SCORED117146159140140229176187DEFENSEJaxTenn.Wash.Cin.G.B.Atl.N.E.Buff.POINTS ALLOWED160161162162123199107131OPP FIRST DOWNS127125150138108167141149Rushing3930484322423851Passing68838981771099383Penalty201213149161015OPP YARDS GAINED19512366254324821884270324572525Avg per Game325.2338.0363.3354.6314.0364.1646875Avg per Game109.887.4119.7118.471.891.992.3125.0Rushes168156168180137168170206Yards per Rush3.93.95.04.63.13.83.84.2OPF PASSINC(net)12921754170516531453206018111650Avg per Game215.3250.6243.6236.1242.2294.3258.7235.7Passes Att.227244243226199296		,							
POINTS SCORED 117 146 159 140 140 229 176 187 DEFENSE Jax Tenn. Wash. Cin. G.B. Atl. N.E. Buff. POINTS ALLOWED 160 161 162 162 123 199 107 131 OPP FIRST DOWNS 127 125 150 138 108 167 141 149 Rushing 39 30 48 43 22 42 38 51 Passing 68 83 89 81 77 109 93 83 Penalty 20 12 13 14 9 16 10 15 OPP YARDS GAINED 1951 2366 2543 2482 1884 2703 2457 2525 Avg per Game 325.2 338.0 363.3 354.6 314.0 386.1 351.0 360.7 QPP RUSHING(net) 659 612	2-PT CONVERSIONS	0/0				0/0	2/2		1/1
POINTS ALLOWED160161162162123199107131OPP FIRST DOWNS127125150138108167141149Rushing3930484322423851Passing68838981771099383Penalty201213149161015OPP YARDS GAINED19512366254324821884270324572525Avg per Game325.2338.0363.3354.6314.0386.1351.0360.7OPP RUSHING(net)65961288829431643646875Avg per Game109.887.4119.7118.471.891.992.3125.0Rushes168156168180137168170206Yards per Rush3.93.95.04.63.13.83.84.2OPP PASSING(net)12921754170516531453206018111650Avg per Game215.3250.6243.6236.1242.2294.3258.7235.7Passes Att.227244243226199275229Completed64.362.366.363.760.367.264.460.3Sacked1320191517151121Yar	ETETD CONTR/ECA					12/13			
POINTS ALLOWED160161162162123199107131OPP FIRST DOWNS127125150138108167141149Rushing3930484322423851Passing68838981771099383Penalty201213149161015OPP YARDS GAINED19512366254324821884270324572525Avg per Game325.2338.0363.3354.6314.0386.1351.0360.7OPP RUSHING(net)659612838829431643646875Avg per Game109.887.4119.7118.471.891.992.3125.0Rushes168156168180137168170206Yards per Rush3.93.95.04.63.13.83.84.2OPP PASSING(net)12921754170516531453206018111650Avg per Game215.3250.6243.6236.1242.2294.3258.7235.7Passes Att.227244243226199275229Completed64.362.366.363.760.367.264.460.3Sacked1320191517151121Ya		11/13	8/10	16/18	14/18		15/16	9/12	9/11
OPP FIRST DOWNS127125150138108167141149Rushing3930484322423851Passing68838981771099383Penalty201213149161015OPP YARDS GAINED19512366254324821884270324572525Avg per Game325.2338.0363.3354.6314.0386.1351.0360.7OPP RUSHING(net)659612838829431643646875Avg per Game109.887.4119.7118.471.891.992.3125.0Rushes168156168180137168170206Yards per Rush3.93.95.04.63.13.83.84.2OPP PASSING(net)12921754170516531453206018111650Avg per Game215.3250.6243.6236.1242.2294.3258.7225.7Passes Att.227244243226199296275229Completed146152161144120199177138Pct Completed64.362.366.363.760.367.264.460.3Sacked1320191517151121 <td>POINTS SCORED</td> <td>11/13 117</td> <td>8/10 146</td> <td>16/18 159</td> <td>14/18 140</td> <td>140</td> <td>15/16 229</td> <td>9/12 176</td> <td>9/11 187</td>	POINTS SCORED	11/13 117	8/10 146	16/18 159	14/18 140	140	15/16 229	9/12 176	9/11 187
Passing68838981771099383Penalty201213149161015OPP YARDS GAINED19512366254324821884270324572525Avg per Game325.2338.0363.3354.6314.0386.1351.0360.7OPP RUSHING (net)659612838829431643646875Avg per Game109.887.4119.7118.471.891.992.3125.0Rushes168156168180137168170206Yards per Rush3.93.95.04.63.13.83.84.2OPP PASSING (net)12921754170516531453206018111650Avg per Game215.3250.6243.6236.1242.2294.3258.7235.7Passes Att.227244243226199296275229Completed146152161144120199177138Pct Completed64.362.366.363.760.367.264.460.3Sacked132019151121Yards Lost77126115811149773136INTERCEPTED BY36465656Yards Returned <t< td=""><td>POINTS SCORED</td><td>11/13 117 Jax</td><td>8/10 146 Tenn.</td><td>16/18 159 Wash.</td><td>14/18 140 Cin.</td><td>140 G.B.</td><td>15/16 229 Atl.</td><td>9/12 176 N.E.</td><td>9/11 187 Buff.</td></t<>	POINTS SCORED	11/13 117 Jax	8/10 146 Tenn.	16/18 159 Wash.	14/18 140 Cin.	140 G.B.	15/16 229 Atl.	9/12 176 N.E.	9/11 187 Buff .
Penalty201213149161015OPP YARDS GAINED19512366254324821884270324572525Avg per Game325.2338.0363.3354.6314.0386.1351.0360.7OPP RUSHING(net)659612838829431643646875Avg per Game109.887.4119.7118.471.891.992.3125.0Rushes168156168180137168170206Yards per Rush3.93.95.04.63.13.83.84.2OPP PASSING(net)12921754170516531453206018111650Avg per Game215.3250.6243.6236.1242.2294.3258.7235.7Passes Att.227244243226199296275229Completed146152161144120199177138Pct Completed64.362.366.363.760.367.264.460.3Sacked1320191517151121Yards Lost77126115811149773136INTERCEPTED BY36465656Yards Returned39142933571753592 <t< td=""><td>POINTS SCORED DEFENSE POINTS ALLOWED</td><td>11/13 117 Jax 160</td><td>8/10 146 Tenn. 161</td><td>16/18 159 Wash. 162</td><td>14/18 140 Cin. 162</td><td>140 G.B. 123</td><td>15/16 229 Atl. 199</td><td>9/12 176 N.E. 107</td><td>9/11 187 Buff. 131</td></t<>	POINTS SCORED DEFENSE POINTS ALLOWED	11/13 117 Jax 160	8/10 146 Tenn. 161	16/18 159 Wash. 162	14/18 140 Cin. 162	140 G.B. 123	15/16 229 Atl. 199	9/12 176 N.E. 107	9/11 187 Buff. 131
OPP YARDS GAINED19512366254324821884270324572525Avg per Game325.2338.0363.3354.6314.0386.1351.0360.7OPP RUSHING(net)659612838829431643646875Avg per Game109.887.4119.7118.471.891.992.3125.0Rushes168156168180137168170206Yards per Rush3.95.04.63.13.83.84.2OPP PASSING(net)12921754170516531453206018111650Avg per Game215.3250.6243.6236.1242.2294.3258.7235.7Passes Att.227244243226199296275229Completed146152161144120199177138Pct Completed64.362.366.363.760.367.264.460.3sacked1320191517151121Yards Lost77126115811149773136INTERCEPTED BY36465656Yards Returned39142933571753592Returned for TD0000011OPP PUNT RETURN	POINTS SCORED DEFENSE POINTS ALLOWED OPP FIRST DOWNS Rushing	11/13 117 Jax 160 127 39	8/10 146 Tenn. 161 125 30	16/18 159 Wash. 162 150 48	14/18 140 Cin. 162 138 43	140 G.B. 123 108 22	15/16 229 Atl. 199 167 42	9/12 176 N.E. 107 141 38	9/11 187 Buff. 131 149 51
OPP RUSHING (net)659612838829431643646875Avg per Game109.887.4119.7118.471.891.992.3125.0Rushes168156168180137168170206Yards per Rush3.93.95.04.63.13.83.84.2OPP PASSING (net)12921754170516531453206018111650Avg per Game215.3250.6243.6236.1242.2294.3258.7235.7Passes Att.227244243226199296275229Completed146152161144120199177138Pct Completed64.362.366.363.760.367.264.460.3Sacked1320191517151121Yards Lost77126115811149773136INTERCEPTED BY36465656Yards Returned39142933571753592Returned for TD0000201OPP PUNT RETURNS131781748915Avg return7.216.19.08.49.06.87.03.9OPP TOUCHDOWNS1617 </td <td>POINTS SCORED DEFENSE POINTS ALLOWED OPP FIRST DOWNS Rushing Passing</td> <td>11/13 117 Jax 160 127 39 68</td> <td>8/10 146 Tenn. 161 125 30 83</td> <td>16/18 159 Wash. 162 150 48 89</td> <td>14/18 140 Cin. 162 138 43 81</td> <td>140 G.B. 123 108 22 77</td> <td>15/16 229 Atl. 199 167 42 109</td> <td>9/12 176 N.E. 107 141 38 93</td> <td>9/11 187 Buff. 131 149 51 83</td>	POINTS SCORED DEFENSE POINTS ALLOWED OPP FIRST DOWNS Rushing Passing	11/13 117 Jax 160 127 39 68	8/10 146 Tenn. 161 125 30 83	16/18 159 Wash. 162 150 48 89	14/18 140 Cin. 162 138 43 81	140 G.B. 123 108 22 77	15/16 229 Atl. 199 167 42 109	9/12 176 N.E. 107 141 38 93	9/11 187 Buff. 131 149 51 83
Avg per Game109.887.4119.7118.471.891.992.3125.0Rushes168156168180137168170206Yards per Rush3.93.95.04.63.13.83.84.2OPP PASSING(net)12921754170516531453206018111650Avg per Game215.3250.6243.6236.1242.2294.3258.7235.7Passes Att.227244243226199296275229Completed146152161144120199177138Pct Completed64.362.366.363.760.367.264.460.3Sacked1320191517151121Yards Lost77126115811149773136INTERCEPTED BY36465656Yards Returned39142933571753592Returned for TD0000201OPP PUNT RETURNS131781748915Avg return7.216.19.08.49.06.87.03.9OPF KICKOFF RET3981515161823Avg return27.026.329.0 <td>POINTS SCORED DEFENSE POINTS ALLOWED OPP FIRST DOWNS Rushing Passing Penalty</td> <td>11/13 117 Jax 160 127 39 68 20</td> <td>8/10 146 Tenn. 161 125 30 83 12</td> <td>16/18 159 Wash. 162 150 48 89 13</td> <td>14/18 140 Cin. 162 138 43 81 14</td> <td>140 G.B. 123 108 22 77 9</td> <td>15/16 229 Atl. 199 167 42 109 16</td> <td>9/12 176 N.E. 107 141 38 93 10</td> <td>9/11 187 Buff. 131 149 51 83 15</td>	POINTS SCORED DEFENSE POINTS ALLOWED OPP FIRST DOWNS Rushing Passing Penalty	11/13 117 Jax 160 127 39 68 20	8/10 146 Tenn. 161 125 30 83 12	16/18 159 Wash. 162 150 48 89 13	14/18 140 Cin. 162 138 43 81 14	140 G.B. 123 108 22 77 9	15/16 229 Atl. 199 167 42 109 16	9/12 176 N.E. 107 141 38 93 10	9/11 187 Buff. 131 149 51 83 15
Rushes168156168180137168170206Yards per Rush3.93.95.04.63.13.83.84.2OPP PASSING(net)12921754170516531453206018111650Avg per Game215.3250.6243.6236.1242.2294.3258.7235.7Passes Att.227244243226199296275229Completed146152161144120199177138Pct Completed64.362.366.363.760.367.264.460.3Sacked1320191517151121Yards Lost77126115811149773136INTERCEPTED BY36465656Yards Returned39142933571753592Returned for TD0000201OPP PUNT RETURNS131781748915Avg return7.216.19.08.49.06.87.03.9OPP KICKOFF RET3981515161823Avg return27.026.329.024.926.119.718.218.4OPP TOUCHDOWNS16171820	POINTS SCORED DEFENSE POINTS ALLOWED OPP FIRST DOWNS Rushing Passing Penalty OPP YARDS GAINED Avg per Game	11/13 117 Jax 160 127 39 68 20 1951 325.2	8/10 146 Tenn. 161 125 30 83 12 2366 338.0	16/18 159 Wash. 162 150 48 89 13 2543 363.3	14/18 140 Cin. 162 138 43 81 14 2482 354.6	140 G.B. 123 108 22 77 9 1884 314.0	15/16 229 Atl. 199 167 42 109 16 2703 386.1	9/12 176 N.E. 107 141 38 93 10 2457 351.0	9/11 187 Buff. 131 149 51 83 15 2525 360.7
OPP PASSING(net)12921754170516531453206018111650Avg per Game215.3250.6243.6236.1242.2294.3258.7235.7Passes Att.227244243226199296275229Completed146152161144120199177138Pct Completed64.362.366.363.760.367.264.460.3Sacked1320191517151121Yards Lost77126115811149773136INTERCEPTED BY36465656Yards Returned39142933571753592Returned for TD0000201OPP PUNT RETURNS131781748915Avg return7.216.19.08.49.06.87.03.9OPP KICKOFF RET3981515161823Avg return27.026.329.024.926.119.718.218.4OPP TOUCHDOWNS1617182012231212Rushing73961738Passing9971410159<	POINTS SCORED DEFENSE POINTS ALLOWED OPP FIRST DOWNS Rushing Passing Penalty OPP YARDS GAINED Avg per Game OPP RUSHING(net)	11/13 117 Jax 160 127 39 68 20 1951 325.2 659	8/10 146 Tenn. 161 125 30 83 12 2366 338.0 612	16/18 159 Wash. 162 150 48 89 13 2543 363.3 838	14/18 140 Cin. 162 138 43 81 14 2482 354.6 829	140 G.B. 123 108 22 77 9 1884 314.0 431	15/16 229 Atl. 199 167 42 109 16 2703 386.1 643	9/12 176 N.E. 107 141 38 93 10 2457 351.0 646	9/11 187 Buff. 131 149 51 83 15 2525 360.7 875
Avg per Game215.3250.6243.6236.1242.2294.3258.7235.7Passes Att.227244243226199296275229Completed146152161144120199177138Pct Completed64.362.366.363.760.367.264.460.3Sacked1320191517151121Yards Lost77126115811149773136INTERCEPTED BY36465656Yards Returned39142933571753592Returned for TD0000211OPP PUNT RETURNS131781748915Avg return7.216.19.08.49.06.87.03.9OPP KICKOFF RET3981515161823Avg return27.026.329.024.926.119.718.218.4OPP TOUCHDOWNS1617182012231212Rushing73961738Passing99714101594	POINTS SCORED DEFENSE POINTS ALLOWED OPP FIRST DOWNS Rushing Passing Penalty OPP YARDS GAINED Avg per Game OPP RUSHING(net) Avg per Game	11/13 117 Jax 160 127 39 68 20 1951 325.2 659 109.8	8/10 146 Tenn. 161 125 30 83 12 2366 338.0 612 87.4	16/18 159 Wash. 162 150 48 89 13 2543 363.3 838 119.7	14/18 140 Cin. 162 138 43 81 14 2482 354.6 829 118.4	140 G.B. 123 108 22 77 9 1884 314.0 431 71.8	15/16 229 Atl. 199 167 42 109 16 2703 386.1 643 91.9	9/12 176 N.E. 107 141 38 93 10 2457 351.0 646 92.3	9/11 187 Buff . 131 149 51 83 15 2525 360.7 875 125.0
Passes Att.227244243226199296275229Completed146152161144120199177138Pct Completed64.362.366.363.760.367.264.460.3Sacked1320191517151121Yards Lost77126115811149773136INTERCEPTED BY36465656Yards Returned39142933571753592Returned for TD0000201OPP PUNT RETURNS131781748915Avg return7.216.19.08.49.06.87.03.9OPP KICKOFF RET3981515161823Avg return27.026.329.024.926.119.718.218.4OPP TOUCHDOWNS1617182012231212Rushing73961738Passing99714101594	POINTS SCORED DEFENSE POINTS ALLOWED OPP FIRST DOWNS Rushing Passing Penalty OPP YARDS GAINED Avg per Game OPP RUSHING(net) Avg per Game Rushes Yards per Rush	11/13 117 Jax 160 127 39 68 20 1951 325.2 659 109.8 168 3.9	8/10 146 Tenn. 161 125 30 83 12 2366 338.0 612 87.4 156 3.9	16/18 159 Wash. 162 150 48 89 13 2543 363.3 838 119.7 168 5.0	14/18 140 Cin. 162 138 43 81 14 2482 354.6 829 118.4 180 4.6	140 G.B. 123 108 22 77 9 1884 314.0 431 71.8 137 3.1	15/16 229 Atl. 199 167 42 109 16 2703 386.1 643 91.9 168 3.8	9/12 176 N.E. 107 141 38 93 10 2457 351.0 646 92.3 170 3.8	9/11 187 Buff. 131 149 51 83 15 2525 360.7 875 125.0 206 4.2
Completed146152161144120199177138Pct Completed64.362.366.363.760.367.264.460.3Sacked1320191517151121Yards Lost77126115811149773136INTERCEPTED BY36465656Yards Returned39142933571753592Returned for TD0000201OPP PUNT RETURNS131781748915Avg return7.216.19.08.49.06.87.03.9OPP KICKOFF RET3981515161823Avg return27.026.329.024.926.119.718.218.4OPP TOUCHDOWNS1617182012231212Rushing73961738Passing99714101594	POINTS SCORED DEFENSE POINTS ALLOWED OPP FIRST DOWNS Rushing Passing Penalty OPP YARDS GAINED Avg per Game OPP RUSHING(net) Avg per Rush OPP PASSING(net)	11/13 117 Jax 160 127 39 68 20 1951 325.2 659 109.8 168 3.9 1292	8/10 146 Tenn. 161 125 30 83 12 2366 338.0 612 87.4 156 3.9 1754	16/18 159 Wash. 162 150 48 89 13 2543 363.3 838 119.7 168 5.0 1705	14/18 140 Cin. 162 138 43 81 14 2482 354.6 829 118.4 180 4.6 1653	140 G.B. 123 108 22 77 9 1884 314.0 431 71.8 137 3.1 1453	15/16 229 Atl. 199 167 42 109 16 2703 386.1 643 91.9 168 3.8 2060	9/12 176 N.E. 107 141 38 93 10 2457 351.0 646 92.3 170 3.8 1811	9/11 187 Buff . 131 149 51 83 15 2525 360.7 875 125.0 206 4.2 1650
Sacked 13 20 19 15 17 15 11 21 Yards Lost 77 126 115 81 114 97 73 136 INTERCEPTED BY 3 6 4 6 5 6 5 6 Yards Returned 39 14 29 33 57 175 35 92 Returned for TD 0 0 0 0 2 0 1 OPP PUNT RETURNS 13 17 8 17 4 8 9 15 Avg return 7.2 16.1 9.0 8.4 9.0 6.8 7.0 3.9 OPP KICKOFF RET 3 9 8 15 15 16 18 23 Avg return 27.0 26.3 29.0 24.9 26.1 19.7 18.2 18.4 OPP TOUCHDOWNS 16 17 18 20 12 23 12 12 Rushing 7 3 9 6 1 7 </td <td>POINTS SCORED DEFENSE POINTS ALLOWED OPP FIRST DOWNS Rushing Passing Penalty OPP YARDS GAINED Avg per Game OPP RUSHING(net) Avg per Rush OPP PASSING(net) Avg per Game</td> <td>11/13 117 Jax 160 127 39 68 20 1951 325.2 659 109.8 168 3.9 1292 215.3</td> <td>8/10 146 Tenn. 161 125 30 83 12 2366 338.0 612 87.4 156 3.9 1754 250.6</td> <td>16/18 159 Wash. 162 150 48 89 13 2543 363.3 838 119.7 168 5.0 1705 243.6</td> <td>14/18 140 Cin. 162 138 43 81 14 2482 354.6 829 118.4 18.4 18.4 1653 236.1</td> <td>140 G.B. 123 108 22 77 9 1884 314.0 431 71.8 137 3.1 1453 242.2</td> <td>15/16 229 Atl. 199 167 42 109 16 2703 386.1 643 91.9 168 3.8 2060 294.3</td> <td>9/12 176 N.E. 107 141 38 93 10 2457 351.0 646 92.3 170 3.8 1811 258.7</td> <td>9/11 187 Buff. 131 149 51 83 15 2525 360.7 875 125.0 206 4.2 1650 235.7</td>	POINTS SCORED DEFENSE POINTS ALLOWED OPP FIRST DOWNS Rushing Passing Penalty OPP YARDS GAINED Avg per Game OPP RUSHING(net) Avg per Rush OPP PASSING(net) Avg per Game	11/13 117 Jax 160 127 39 68 20 1951 325.2 659 109.8 168 3.9 1292 215.3	8/10 146 Tenn. 161 125 30 83 12 2366 338.0 612 87.4 156 3.9 1754 250.6	16/18 159 Wash. 162 150 48 89 13 2543 363.3 838 119.7 168 5.0 1705 243.6	14/18 140 Cin. 162 138 43 81 14 2482 354.6 829 118.4 18.4 18.4 1653 236.1	140 G.B. 123 108 22 77 9 1884 314.0 431 71.8 137 3.1 1453 242.2	15/16 229 Atl. 199 167 42 109 16 2703 386.1 643 91.9 168 3.8 2060 294.3	9/12 176 N.E. 107 141 38 93 10 2457 351.0 646 92.3 170 3.8 1811 258.7	9/11 187 Buff. 131 149 51 83 15 2525 360.7 875 125.0 206 4.2 1650 235.7
Yards Lost77126115811149773136INTERCEPTED BY36465656Yards Returned39142933571753592Returned for TD0000201OPP PUNT RETURNS131781748915Avg return7.216.19.08.49.06.87.03.9OPP KICKOFF RET3981515161823Avg return27.026.329.024.926.119.718.218.4OPP TOUCHDOWNS1617182012231212Rushing73961738Passing99714101594	POINTS SCORED DEFENSE POINTS ALLOWED OPP FIRST DOWNS Rushing Passing Penalty OPP YARDS GAINED Avg per Game OPP RUSHING(net) Avg per Game Rushes Yards per Rush OPP PASSING(net) Avg per Game Passes Att.	11/13 117 Jax 160 127 39 68 20 1951 325.2 659 109.8 168 3.9 1292 215.3 227	8/10 146 Tenn. 161 125 30 83 12 2366 338.0 612 87.4 156 3.9 1754 250.6 244	16/18 159 Wash. 162 150 48 89 13 2543 363.3 838 119.7 168 5.0 1705 243.6 243	14/18 140 Cin. 162 138 43 81 14 2482 354.6 829 118.4 180 4.6 1653 236.1 226	140 G.B. 123 108 22 77 9 1884 314.0 431 71.8 137 3.1 1453 242.2 199	15/16 229 Atl. 199 167 42 109 16 2703 386.1 643 91.9 168 3.8 2060 294.3 296	9/12 176 N.E. 107 141 38 93 10 2457 351.0 646 92.3 170 3.8 1811 258.7 275	9/11 187 Buff. 131 149 51 83 15 2525 360.7 875 125.0 206 4.2 1650 235.7 229
INTERCEPTED BY36465656Yards Returned39142933571753592Returned for TD0000201OPP PUNT RETURNS131781748915Avg return7.216.19.08.49.06.87.03.9OPP KICKOFF RET3981515161823Avg return27.026.329.024.926.119.718.218.4OPP TOUCHDOWNS1617182012231212Rushing73961738Passing99714101594	POINTS SCORED DEFENSE POINTS ALLOWED OPP FIRST DOWNS Rushing Passing Penalty OPP YARDS GAINED Avg per Game OPP RUSHING(net) Avg per Game Rushes Yards per Rush OPP PASSING(net) Avg per Game Passes Att. Completed Pct Completed	11/13 117 Jax 160 127 39 68 20 1951 325.2 659 109.8 168 3.9 1292 215.3 227 146 64.3	8/10 146 Tenn. 161 125 30 83 12 2366 338.0 612 87.4 156 3.9 1754 250.6 244 152 62.3	16/18 159 Wash. 162 150 48 89 13 2543 363.3 838 119.7 168 5.0 1705 243.6 243 161 66.3	14/18 140 Cin. 162 138 43 81 14 2482 354.6 829 118.4 180 4.6 1653 236.1 226 144 63.7	140 G.B. 123 108 22 77 9 1884 314.0 431 71.8 137 3.1 1453 242.2 199 120 60.3	15/16 229 Atl. 199 167 42 109 16 2703 386.1 643 91.9 168 3.8 2060 294.3 296 199 67.2	9/12 176 N.E. 107 141 38 93 10 2457 351.0 646 92.3 170 3.8 1811 258.7 275 177 64.4	9/11 187 Buff . 131 149 51 83 15 2525 360.7 875 125.0 206 4.2 1650 235.7 229 138 60.3
Returned for TD00000201OPP PUNT RETURNS131781748915Avg return7.216.19.08.49.06.87.03.9OPP KICKOFF RET3981515161823Avg return27.026.329.024.926.119.718.218.4OPP TOUCHDOWNS1617182012231212Rushing73961738Passing99714101594	POINTS SCORED DEFENSE POINTS ALLOWED OPP FIRST DOWNS Rushing Passing Penalty OPP YARDS GAINED Avg per Game OPP RUSHING(net) Avg per Game Rushes Yards per Rush OPP PASSING(net) Avg per Game Passes Att. Completed Pct Completed Sacked	11/13 117 Jax 160 127 39 68 20 1951 325.2 659 109.8 168 3.9 1292 215.3 227 146 64.3 13	8/10 146 Tenn. 161 125 30 83 12 2366 338.0 612 87.4 156 3.9 1754 250.6 244 152 62.3 20	16/18 159 Wash. 162 150 48 89 13 2543 363.3 838 119.7 168 5.0 1705 243.6 243.6 243.6 243.161 66.3 19	14/18 140 Cin. 162 138 43 81 14 2482 354.6 829 118.4 180 4.6 1653 236.1 226 144 63.7 15	140 G.B. 123 108 22 77 9 1884 314.0 431 71.8 137 3.1 1453 242.2 199 120 60.3 17	15/16 229 Atl. 199 167 42 109 16 2703 386.1 643 91.9 168 3.8 2060 294.3 296 294.3 299 67.2 15	9/12 176 N.E. 107 141 38 93 10 2457 351.0 646 92.3 170 3.8 1811 258.7 275 177 64.4 11	9/11 187 Buff . 131 149 51 83 15 2525 360.7 875 125.0 206 4.2 1650 235.7 229 138 60.3 21
OPP PUNT RETURNS131781748915Avg return7.216.19.08.49.06.87.03.9OPP KICKOFF RET3981515161823Avg return27.026.329.024.926.119.718.218.4OPP TOUCHDOWNS1617182012231212Rushing73961738Passing99714101594	POINTS SCORED DEFENSE POINTS ALLOWED OPP FIRST DOWNS Rushing Passing Penalty OPP YARDS GAINED Avg per Game OPP RUSHING(net) Avg per Game Rushes Yards per Rush OPP PASSING(net) Avg per Game Passes Att. Completed Sacked Yards Lost	11/13 117 Jax 160 127 39 68 20 1951 325.2 659 109.8 168 3.9 1292 215.3 227 146 64.3 13 77 3	8/10 146 Tenn. 161 125 30 83 12 2366 338.0 612 87.4 156 3.9 1754 250.6 244 152 62.3 20 126	16/18 159 Wash. 162 150 48 89 13 2543 363.3 838 119.7 168 5.0 1705 243.6 243 161 66.3 19 115 4	14/18 140 Cin. 162 138 43 81 14 2482 354.6 829 118.4 180 4.6 1653 236.1 226 144 63.7 15 81 6	140 G.B. 123 108 22 77 9 1884 314.0 431 71.8 137 3.1 1453 242.2 199 120 60.3 17 114	15/16 229 Atl. 199 167 42 109 16 2703 386.1 643 91.9 168 3.8 2060 294.3 296 199 67.2 15 97 6	9/12 176 N.E. 107 141 38 93 10 2457 351.0 646 92.3 170 3.8 1811 258.7 275 177 64.4 11 73	9/11 187 Buff . 131 149 51 83 15 2525 360.7 875 125.0 206 4.2 1650 235.7 229 138 60.3 21 136
Avg return7.216.19.08.49.06.87.03.9OPP KICKOFF RET3981515161823Avg return27.026.329.024.926.119.718.218.4OPP TOUCHDOWNS1617182012231212Rushing73961738Passing99714101594	POINTS SCORED DEFENSE POINTS ALLOWED OPP FIRST DOWNS Rushing Passing Penalty OPP YARDS GAINED Avg per Game OPP RUSHING(net) Avg per Game Rushes Yards per Rush OPP PASSING(net) Avg per Game Passes Att. Completed Pact Completed Sacked Yards Lost INTERCEPTED BY Yards Returned	11/13 117 Jax 160 127 39 68 20 1951 325.2 659 109.8 168 3.9 1292 215.3 227 146 64.3 13 77 3 39	8/10 146 Tenn. 161 125 30 83 12 2366 338.0 612 87.4 156 3.9 1754 250.6 244 152 62.3 20 126 6 14	16/18 159 Wash. 162 150 48 89 13 2543 363.3 838 119.7 168 5.0 1705 243.6 243 161 66.3 19 115 4 29	14/18 140 Cin. 162 138 43 81 14 2482 354.6 829 118.4 18.4 18.4 1653 236.1 226 144 63.7 15 81 6 33	140 G.B. 123 108 22 77 9 1884 314.0 431 71.8 137 3.1 1453 242.2 199 120 60.3 17 114 5 57	15/16 229 Atl. 199 167 42 109 16 2703 386.1 643 91.9 168 3.8 2060 294.3 296 199 67.2 15 97 6 175	9/12 176 N.E. 107 141 38 93 10 2457 351.0 646 92.3 170 3.8 1811 258.7 275 177 64.4 11 73 5 35	9/11 187 Buff . 131 149 51 83 15 2525 360.7 875 125.0 206 4.2 1650 235.7 229 138 60.3 21 136 6 92
OPP KICKOFF RET3981515161823Avg return27.026.329.024.926.119.718.218.4OPP TOUCHDOWNS1617182012231212Rushing73961738Passing99714101594	POINTS SCORED DEFENSE POINTS ALLOWED OPP FIRST DOWNS Rushing Passing Penalty OPP YARDS GAINED Avg per Game OPP RUSHING(net) Avg per Game Rushes Yards per Rush OPP PASSING(net) Avg per Game Passes Att. Completed Pact Completed Sacked Yards Lost INTERCEPTED BY Yards Returned Returned for TD	11/13 117 Jax 160 127 39 68 20 1951 325.2 659 109.8 168 3.9 1292 215.3 227 146 64.3 13 77 3 39 0	8/10 146 Tenn. 161 125 30 83 12 2366 338.0 612 87.4 156 3.9 1754 250.6 244 152 62.3 20 126 6 14 0	16/18 159 Wash. 162 150 48 89 13 2543 363.3 838 119.7 168 5.0 1705 243.6 243 161 66.3 19 115 4 29 0	14/18 140 Cin. 162 138 43 81 14 2482 354.6 829 118.4 180 4.6 1653 236.1 226 144 63.7 15 81 6 33 0	140 G.B. 123 108 22 77 9 1884 314.0 431 71.8 137 3.1 1453 242.2 199 120 60.3 17 114 5 57 0	15/16 229 Atl. 199 167 42 109 16 2703 386.1 643 91.9 168 3.8 2060 294.3 296 199 67.2 15 97 6 175 2	9/12 176 N.E. 107 141 38 93 10 2457 351.0 646 92.3 170 3.8 1811 258.7 275 177 64.4 11 73 5 35 0	9/11 187 Buff . 131 149 51 83 15 2525 360.7 875 125.0 206 4.2 1650 235.7 229 138 60.3 21 136 6 92 1
OPP TOUCHDOWNS 16 17 18 20 12 23 12 12 Rushing 7 3 9 6 1 7 3 8 Passing 9 9 7 14 10 15 9 4	POINTS SCORED DEFENSE POINTS ALLOWED OPP FIRST DOWNS Rushing Passing Penalty OPP YARDS GAINED Avg per Game OPP RUSHING(net) Avg per Game Rushes Yards per Rush OPP PASSING(net) Avg per Game Passes Att. Completed Pct Completed Sacked Yards Lost INTERCEPTED BY Yards Returned Returned for TD OPP PUNT RETURNS	11/13 117 Jax 160 127 39 68 20 1951 325.2 659 109.8 168 3.9 1292 215.3 227 146 64.3 13 77 3 39 0 13	8/10 146 Tenn. 161 125 30 83 12 2366 338.0 612 87.4 156 3.9 1754 250.6 244 152 62.3 20 126 6 14 0 17	16/18 159 Wash. 162 150 48 89 13 2543 363.3 838 119.7 168 5.0 1705 243.6 243 161 66.3 19 115 4 29 0 8	14/18 140 Cin. 162 138 43 81 14 2482 354.6 829 118.4 180 4.6 1653 236.1 226 144 63.7 15 81 6 33 0 17	140 G.B. 123 108 22 77 9 1884 314.0 431 71.8 137 3.1 1453 242.2 199 120 60.3 17 114 5 57 0 4	15/16 229 Atl. 199 167 42 109 16 2703 386.1 643 91.9 168 3.8 2060 294.3 296 199 67.2 15 97 6 175 2 8	9/12 176 N.E. 107 141 38 93 10 2457 351.0 646 92.3 170 3.8 1811 258.7 275 177 64.4 11 73 5 35 0 9	9/11 187 Buff . 131 149 51 83 15 2525 360.7 875 125.0 206 4.2 1650 235.7 229 138 60.3 21 136 6 92 1 15
Rushing73961738Passing99714101594	POINTS SCORED DEFENSE POINTS ALLOWED OPP FIRST DOWNS Rushing Passing Penalty OPP YARDS GAINED Avg per Game OPP RUSHING (net) Avg per Game Rushes Yards per Rush OPP PASSING (net) Avg per Game Passes Att. Completed Pct Completed Sacked Yards Lost INTERCEPTED BY Yards Returned Returned for TD OPP FUNT RETURNS Avg return OPP KICKOFF RET	11/13 117 Jax 160 127 39 68 20 1951 325.2 659 109.8 168 3.9 1292 215.3 227 146 64.3 13 77 3 39 0 13 7.2 3	8/10 146 Tenn. 161 125 30 83 12 2366 338.0 612 87.4 156 3.9 1754 250.6 244 152 62.3 20 126 6 14 0 17 16.1 9	16/18 159 Wash. 162 150 48 89 13 2543 363.3 838 119.7 168 5.0 1705 243.6 243 161 66.3 19 115 4 29 0 8 9.0 8	14/18 140 Cin. 162 138 43 81 14 2482 354.6 829 118.4 180 4.6 1653 236.1 226 144 63.7 15 81 6 33 0 17 8.4 15	140 G.B. 123 108 22 77 9 1884 314.0 431 71.8 137 3.1 1453 242.2 199 120 60.3 17 114 5 57 0 4 9.0 15	15/16 229 Atl. 199 167 42 109 16 2703 386.1 643 91.9 168 3.8 2060 294.3 296 199 67.2 15 97 6 175 2 8 6 175 2 8 8 6.8	9/12 176 N.E. 107 141 38 93 10 2457 351.0 646 92.3 170 3.8 1811 258.7 275 177 64.4 11 73 5 35 0 9 7.0 18	9/11 187 Buff . 131 149 51 83 15 2525 360.7 875 125.0 206 4.2 1650 235.7 229 138 60.3 21 136 6 92 1 15 3.9 23
Passing 9 9 7 14 10 15 9 4	POINTS SCORED DEFENSE POINTS ALLOWED OPP FIRST DOWNS Rushing Passing Penalty OPP YARDS GAINED Avg per Game OPP RUSHING(net) Avg per Game PASSING(net) Avg per Game Passes Att. Completed Pct Completed Sacked Yards Lost INTERCEPTED BY Yards Returned Returned for TD OPP PUNT RETURNS Avg return OPP KICKOFF RET Avg return	11/13 117 Jax 160 127 39 68 20 1951 325.2 659 109.8 168 3.9 1292 215.3 227 146 64.3 13 77 3 39 0 13 7.2 3 27.0	8/10 146 Tenn. 161 125 30 83 12 2366 338.0 612 87.4 156 3.9 1754 250.6 244 152 62.3 20 126 6 14 0 17 16.1 9 26.3	16/18 159 Wash. 162 150 48 89 13 2543 363.3 838 119.7 168 5.0 1705 243.6 243 161 66.3 19 115 4 29 0 8 9.0 8 9.0	14/18 140 Cin. 162 138 43 81 14 2482 354.6 829 118.4 180 4.6 1653 236.1 226 144 63.7 15 81 6 33 0 17 8.4 15 24.9	140 G.B. 123 108 22 77 9 1884 314.0 431 71.8 137 3.1 1453 242.2 199 120 60.3 17 114 5 57 0 4 9.0 15 26.1	15/16 229 Atl. 199 167 42 109 16 2703 386.1 643 91.9 168 3.8 2060 294.3 296 199 67.2 15 97 6 175 2 8 6.8 16 19.7	9/12 176 N.E. 107 141 38 93 10 2457 351.0 646 92.3 170 3.8 1811 258.7 275 177 64.4 11 73 5 35 0 9 7.0 18 18.2	9/11 187 Buff . 131 149 51 83 15 2525 360.7 875 125.0 206 4.2 1650 235.7 229 138 60.3 21 136 6 92 1 15 3.9 23 18.4
Returns 0 5 2 0 1 1 0 0	POINTS SCORED DEFENSE POINTS ALLOWED OPP FIRST DOWNS Rushing Passing Penalty OPP YARDS GAINED Avg per Game OPP RUSHING(net) Avg per Game PASSING(net) Avg per Game PASSING(net) Avg per Game Passes Att. Completed Pct Completed Sacked Yards Lost INTERCEPTED BY Yards Returned Returned for TD OPP PUNT RETURNS Avg return OPP KICKOFF RET Avg return	11/13 117 Jax 160 127 39 68 20 1951 325.2 659 109.8 168 3.9 1292 215.3 227 146 64.3 13 77 3 39 0 13 7.2 3 27.0 16	8/10 146 Tenn. 161 125 30 83 12 2366 338.0 612 87.4 156 3.9 1754 250.6 244 152 62.3 20 126 6 14 0 17 16.1 9 26.3 17	16/18 159 Wash. 162 150 48 89 13 2543 363.3 838 119.7 168 5.0 1705 243.6 243 161 66.3 19 115 4 29 0 8 8 9.0 8 29.0 18	14/18 140 Cin. 162 138 43 81 14 2482 354.6 829 118.4 180 4.6 1653 236.1 226 144 63.7 15 81 6 33 0 17 8.4 15 24.9 20	140 G.B. 123 108 22 77 9 1884 314.0 431 71.8 137 3.1 1453 242.2 199 120 60.3 17 114 5 57 0 4 9.0 15 26.1 12	15/16 229 Atl. 199 167 42 109 16 2703 386.1 643 91.9 168 3.8 2060 294.3 296 294.3 299 67.2 15 97 6 175 2 8 6 6 175 2 8 6.8 16 19.7 23	9/12 176 N.E. 107 141 38 93 10 2457 351.0 646 92.3 170 3.8 1811 258.7 275 177 64.4 11 73 5 35 0 9 7.0 18 18.2 12	9/11 187 Buff . 131 149 51 83 15 2525 360.7 875 125.0 206 4.2 1650 235.7 229 138 60.3 21 136 6 92 1 15 3.9 23 18.4 12
	POINTS SCORED DEFENSE POINTS ALLOWED OPP FIRST DOWNS Rushing Passing Penalty OPP YARDS GAINED Avg per Game OPP RUSHING(net) Avg per Game Rushes Yards per Rush OPP PASSING(net) Avg per Game Passes Att. Completed Pct Completed Sacked Yards Lost INTERCEPTED BY Yards Returned Returned for TD OPP FUNT RETURNS Avg return OPP KICKOFF RET Avg return OPP TOUCHDOWNS Rushing Passing	11/13 117 Jax 160 127 39 68 20 1951 325.2 659 109.8 168 3.9 1292 215.3 227 146 64.3 13 77 3 39 0 13 7.2 3 27.0 16 7 9	8/10 146 Tenn. 161 125 30 83 12 2366 338.0 612 87.4 156 3.9 1754 250.6 244 152 62.3 20 126 6 14 0 17 16.1 9 26.3 17 3 9	16/18 159 Wash. 162 150 48 89 13 2543 363.3 838 119.7 168 5.0 1705 243.6 243 161 66.3 19 115 4 29 0 8 9.0 8 29.0 18 9 7	14/18 140 Cin. 162 138 43 81 14 2482 354.6 829 118.4 18.4 18.4 1653 236.1 226 144 63.7 15 81 6 33 0 17 8.4 15 24.9 20 6 14	140 G.B. 123 108 22 77 9 1884 314.0 431 71.8 137 3.1 1453 242.2 199 120 60.3 17 114 5 57 0 4 9.0 15 26.1 12 10 10 12 10 12 10 12 12 12 12 12 12 12 12 12 12	15/16 229 Atl. 199 167 42 109 16 2703 386.1 643 91.9 168 3.8 2060 294.3 296 199 67.2 15 97 6 175 2 8 6 175 2 8 6.8 16 19.7 23 7 15	9/12 176 N.E. 107 141 38 93 10 2457 351.0 646 92.3 170 3.8 1811 258.7 275 177 64.4 11 73 5 355 0 9 7.0 18 18.2 12 2 3 9	9/11 187 Buff . 131 149 51 83 15 2525 360.7 875 125.0 206 4.2 1650 235.7 229 138 60.3 21 136 6 92 1 15 3.9 23 18.4 12 8 4

OFFENSE	NY-J	Clev.	Det.	Hou.	K.C.	Ind.	Sea.	N.O.
GAMES (Won-Lost)	2-5	0-7	4-3	4-3	4-2	3-4	4-1-1	2-4
FIRST DOWNS Rushing	130 38	133 37	148 39	128 41	122 34	156 44	110 29	146 32
Passing	78	84	92	78	82	91	72	106
Penalty	14	12	17	9	6	21	9	8
YDS GAINED (tot) Avg per Game	2333 333.3	2440 348.6	2440 348.6	2237 319.6	2086 347.7	2607 372.4	2020 336.7	2530 421.7
RUSHING (net)	710	844	626	807	656	692	496	494
Avg per Game	101.4	120.6	89.4	115.3	109.3	98.9	82.7	82.3
Rushes Yards per Rush	178 4.0	167 5.1	160 3.9	187 4.3	151 4.3	168 4.1	159 3.1	135 3.7
PASSING (net)	1623	1596	1814	1430	1430	1915	1524	2036
Avg per Game	231.9	228.0	259.1	204.3	238.3	273.6	254.0	339.3
Passes Att. Completed	251 144	249 152	241 164	268 156	215 145	276 179	216 143	273 187
Pct Completed	57.4	61.0	68.0	58.2	67.4	64.9	66.2	68.5
Yards Gained Sacked	1687 15	1720 21	1914 18	1533 13	1511 14	2074 25	1624 11	2101 9
Yards Lost	64	124	100	103	81	159	100	65
Had intercepted	12	7	4	8	2	4	2	5
Yards Opp Ret Opp TDs on Int	77 1	30 0	68 0	76 0	20 0	76 1	13 0	187 2
PUNTS	31	34	24	34	28	26	34	24
Avg Yards	42.5	46.7	50.3	48.1	43.7	50.5	44.4	50.9
PUNT RETURNS Avq Return	6 6.8	11 6.1	8 17.8	17 12.1	14 14.1	10 8.2	12 11.6	11 11.2
Returned for TD	0.0	0.1	1	1	0	0.2	0	0
KICKOFF RETURNS	15	12	14	16	15	18	12	12
Avg Return Returned for TD	26.3 0	16.7 0	21.0 0	19.9 0	22.2	21.4 0	19.0 0	17.8 0
PENALTIES	42	53	52	36	33	58	44	45
Yards Penalized FUMBLES BY	346 11	405 13	480 2	304 9	262 7	524 6	424 10	439 6
Fumbles Lost	5	3	1	4	5	2	3	3
Opp Fumbles	10	6	7	8	9	11	6	9
Opp Fum Lost POSS. TIME (avg)	3	2 28:26	3 29:54	3 29:49	4 30:13	5 31:21	1 30:25	6 30:22
TOUCHDOWNS	12	15	19	10	15	20	11	22
Rushing	4	7	3	1	5	5	5	5
Passing Returns	7 1	7 1	15 1	8 1	7 3	14 1	6 0	17 0
EXTRA-PT KICKS	11/12	11/12	17/18	9/10	13/14	18/18	9/11	21/21
2-PT CONVERSIONS	0/0	1/3	1/1	0/0	0/0	1/2	0/0	1/1
FIELD GOALS/FGA POINTS SCORED	12/14 119	9/13 130	11/13 170	16/19 117	11/13 136	18/18 194	12/14 111	7/11 176
DEFENSE	NY-J	Clev.	Det.	Hou.	K.C.	Ind.	Sea.	N.O.
POINTS ALLOWED	180	207	170	154	123	200	84	195
OPP FIRST DOWNS	142	158	154	119	118	169	105	146
Rushing Passing	32 97	49 98	48 93	50 61	31 79	47 104	26 67	45 88
Penalty	13	11	13	8	8	18	12	13
OPP YARDS GAINED	2498	2979	2695	2241	2228	2798 399.7	1861	2423
Avg per Game OPP RUSHING(net)	356.9 519	425.6 979	385.0 784	320.1 948	371.3 686	830	310.2 505	403.8 701
Avg per Game	74.1	139.9	112.0	135.4	114.3	118.6	84.2	116.8
Rushes Yards per Rush	162 3.2	207 4.7	168 4.7	214 4.4	153 4.5	176 4.7	151 3.3	165 4.2
OPP PASSING(net)	1979	2000	1911	1293	1542	1968	1356	1722
Avg per Game	282.7	285.7	273.0	184.7	257.0	281.1	226.0	287.0
Passes Att. Completed	252 173	241 157	244 181	201 117	222 145	263 178	216 127	223 148
Pct Completed	68.7	65.1	74.2	58.2	65.3	67.7	58.8	66.4
Sacked	13	12	15	16	8	11	20	9
Yards Lost INTERCEPTED BY	93 4	80 6	79 3	94 3	49 10	69 2	126 5	62 2
Yards Returned	90	62	11	18	150	19	20	7
Returned for TD	0	1	0	0	2	0	0	0
OPP PUNT RETURNS Avg return	15 8.7	16 8.7	11 5.8	23 13.4	12 4.9	9 7.4	15 7.4	11 7.9
OPP KICKOFF RET	13	9	9	27	13	13	7	12
Avg return	19.1	24.0	18.7	21.4	27.1	20.8 21	26.1 8	20.1
OPP TOUCHDOWNS Rushing	21 4	25 7	20 2	16 10	14 3	21 7	8 3	23 11
Passing	13	18	18	5	11	11	4	9
Returns	4	0	0	1	0	3	1	3

	, ,			1			\frown	۱
OFFENSE	Oak.	т.в.	S.D.	Denv.	Ariz.	Car.	Phil.	Dal.
GAMES (Won-Lost)	5-2	3-3	3-4	5-2	3-3-1	1-5	4-2	5-1
FIRST DOWNS	141	133	147	141	160	137	114	144
Rushing	38	35	40	45	47	39	40	59
Passing	90	83	94	79	97	87	63	73
Penalty	13	15	13	17	16	11	11	12
YDS GAINED (tot)	2587	2192	2557	2287	2655	2366	1933	2409
Avg per Game	369.6	365.3	365.3	326.7	379.3	394.3	322.2	401.5
RUSHING (net)	804	692	629	781	878	726	669	967
Avg per Game	114.9	115.3	89.9	111.6	125.4	121.0	111.5	161.2
Rushes	171	175 4.0	179	190 4.1	205	164 4.4	164 4.1	202
Yards per Rush	4.7 1783	4.0 1500	3.5 1928	4.1 1506	4.3 1777	4.4 1640	4.1 1264	4.8 1442
PASSING (net) Avg per Game	254.7	250.0	275.4	215.1	253.9	273.3	210.7	240.3
Passes Att.	264	230.0	247	235	280	232	185	182
Completed	174	142	162	149	159	140	118	125
Pct Completed	65.9	59.9	65.6	63.4	56.8	60.3	63.8	68.7
Yards Gained	1808	1596	2018	1604	1889	1749	1324	1486
Sacked	7	14	17	17	17	15	12	9
Yards Lost	25	96	90	98	112	109	60	44
Had intercepted	3	9	4	4	7	10	3	1
Yards Opp Ret	5	185	97	24	49	33	27	0
Opp TDs on Int	0	1	0	0	0	1	0	0
PUNTS	34	30	24	34	42	26	27	17
Avg Yards	50.6	46.3	41.3	46.0	39.3	49.5	45.3	48.2
PUNT RETURNS	17	13	14	14	19	15	10	8
Avg Return	11.6	10.2	7.3	10.1	5.9	6.3	11.2	7.6
Returned for TD	0	0	0	0	0	0	0	0
KICKOFF RETURNS	14	7	15	9	11	15	9	8
Avg Return Returned for TD	20.3 0	13.6 0	17.3 0	23.7 0	21.6 0	22.3 0	38.7 2	24.0 0
PENALTIES	63	41	33	53	45	44	56	36
Yards Penalized	528	354	251	448	4J 342	381	457	284
FUMBLES BY	520	8	17	8	12	6		8
Fumbles Lost	2	3	11	4	3	6	3	4
Opp Fumbles	14	7	5	11	13	4	12	10
Opp Fum Lost	6	5	4	8	5	2	7	5
POSS. TIME (avg)	30:04	31:27	30:05	29:25	32:28	31:02	32:16	33:09
TOUCHDOWNS	21	16	22	18	19	19	16	18
Rushing	8	3	8	6	9	7	5	11
Passing	13	12	13	10	9	10	8	7
Returns	0	1	1	2	1	2	3	0
EXTRA-PT KICKS	17/17	12/13	21/22	15/16	17/18	14/16	14/15	18/18
2-PT CONVERSIONS	3/4	1/3	0/0	1/2	0/1	3/3	1/1	0/0
FIELD GOALS/FGA	12/15	6/11	17/18	14/16	8/11	9/12	14/15	11/13
POINTS SCORED	185	128	206	167	159	161	156	159
DEFENSE	Oak.	т.в.	S.D.	Denv.	Ariz.	Car.	Phil.	Dal.
POINTS ALLOWED	179	159	185	117	110	176	88	107
OPP FIRST DOWNS	156	119	148	124	115	118	110	128
Rushing	50	34	44	40	40	32	35	30
Passing	93	75	95	71	67	82	59	88
Penalty	13	10	9	13	8	4	16	10
OPP YARDS GAINED	3013	2104	2565	2041	2027	2229	1842	2150
Avg per Game	430.4	350.7	366.4	291.6	289.6	371.5	307.0	358.3
OPP RUSHING(net)	898	670	C 2 1	010				
Avg per Game		679	631	816	676	537	616	553
	128.3	113.2	631 90.1	816 116.6	676 96.6	537 89.5	616 102.7	92.2
Rushes	128.3 181	113.2 170	90.1 157	116.6 194	96.6 176	89.5 162	102.7 136	92.2 127
Yards per Rush	128.3 181 5.0	113.2 170 4.0	90.1 157 4.0	116.6 194 4.2	96.6 176 3.8	89.5 162 3.3	102.7 136 4.5	92.2 127 4.4
Yards per Rush OPP PASSING(net)	128.3 181 5.0 2115	113.2 170 4.0 1425	90.1 157 4.0 1934	116.6 194 4.2 1225	96.6 176 3.8 1351	89.5 162 3.3 1692	102.7 136 4.5 1226	92.2 127 4.4 1597
Yards per Rush OPP PASSING(net) Avg per Game	128.3 181 5.0 2115 302.1	113.2 170 4.0 1425 237.5	90.1 157 4.0 1934 276.3	116.6 194 4.2 1225 175.0	96.6 176 3.8 1351 193.0	89.5 162 3.3 1692 282.0	102.7 136 4.5 1226 204.3	92.2 127 4.4 1597 266.2
Yards per Rush OPP PASSING(net) Avg per Game Passes Att.	128.3 181 5.0 2115 302.1 257	113.2 170 4.0 1425 237.5 192	90.1 157 4.0 1934 276.3 295	116.6 194 4.2 1225 175.0 237	96.6 176 3.8 1351 193.0 245	89.5 162 3.3 1692 282.0 206	102.7 136 4.5 1226 204.3 199	92.2 127 4.4 1597 266.2 229
Yards per Rush OPP PASSING(net) Avg per Game Passes Att. Completed	128.3 181 5.0 2115 302.1 257 166	113.2 170 4.0 1425 237.5 192 112	90.1 157 4.0 1934 276.3 295 189	116.6 194 4.2 1225 175.0 237 132	96.6 176 3.8 1351 193.0 245 145	89.5 162 3.3 1692 282.0 206 133	102.7 136 4.5 1226 204.3 199 118	92.2 127 4.4 1597 266.2 229 153
Yards per Rush OPP PASSING(net) Avg per Game Passes Att. Completed Pct Completed	128.3 181 5.0 2115 302.1 257 166 64.6	113.2 170 4.0 1425 237.5 192 112 58.3	90.1 157 4.0 1934 276.3 295 189 64.1	116.6 194 4.2 1225 175.0 237 132 55.7	96.6 176 3.8 1351 193.0 245 145 59.2	89.5 162 3.3 1692 282.0 206 133 64.6	102.7 136 4.5 1226 204.3 199 118 59.3	92.2 127 4.4 1597 266.2 229 153 66.8
Yards per Rush OPP PASSING(net) Avg per Game Passes Att. Completed Pct Completed Sacked	128.3 181 5.0 2115 302.1 257 166 64.6 9	113.2 170 4.0 1425 237.5 192 112 58.3 13	90.1 157 4.0 1934 276.3 295 189 64.1 17	116.6 194 4.2 1225 175.0 237 132 55.7 22	96.6 176 3.8 1351 193.0 245 145 59.2 20	89.5 162 3.3 1692 282.0 206 133 64.6 12	102.7 136 4.5 1226 204.3 199 118 59.3 20	92.2 127 4.4 1597 266.2 229 153 66.8 11
Yards per Rush OPP PASSING(net) Avg per Game Passes Att. Completed Pct Completed Sacked Yards Lost	128.3 181 5.0 2115 302.1 257 166 64.6 9 45	113.2 170 4.0 1425 237.5 192 112 58.3 13 73	90.1 157 4.0 1934 276.3 295 189 64.1 17 116	116.6 194 4.2 1225 175.0 237 132 55.7 22 127	96.6 176 3.8 1351 193.0 245 145 59.2 20 133	89.5 162 3.3 1692 282.0 206 133 64.6 12 87	102.7 136 4.5 1226 204.3 199 118 59.3 20 123	92.2 127 4.4 1597 266.2 229 153 66.8 11 50
Yards per Rush OPP PASSING(net) Avg per Game Passes Att. Completed Pct Completed Sacked Yards Lost INTERCEPTED BY	128.3 181 5.0 2115 302.1 257 166 64.6 9	113.2 170 4.0 1425 237.5 192 112 58.3 13	90.1 157 4.0 1934 276.3 295 189 64.1 17	116.6 194 4.2 1225 175.0 237 132 55.7 22	96.6 176 3.8 1351 193.0 245 145 59.2 20	89.5 162 3.3 1692 282.0 206 133 64.6 12	102.7 136 4.5 1226 204.3 199 118 59.3 20	92.2 127 4.4 1597 266.2 229 153 66.8 11
Yards per Rush OPP PASSING(net) Avg per Game Passes Att. Completed Pct Completed Sacked Yards Lost	128.3 181 5.0 2115 302.1 257 166 64.6 9 45 7	113.2 170 4.0 1425 237.5 192 112 58.3 13 73 4	90.1 157 4.0 1934 276.3 295 189 64.1 17 116 8	116.6 194 4.2 1225 175.0 237 132 55.7 22 127 5	96.6 176 3.8 1351 193.0 245 145 59.2 20 133 9	89.5 162 3.3 1692 282.0 206 133 64.6 12 87 6	102.7 136 4.5 1226 204.3 199 118 59.3 20 123 5	92.2 127 4.4 1597 266.2 229 153 66.8 11 50 4
Yards per Rush OPP PASSING(net) Avg per Game Passes Att. Completed Pct Completed Sacked Yards Lost INTERCEPTED BY Yards Returned	128.3 181 5.0 2115 302.1 257 166 64.6 9 45 7 100	113.2 170 4.0 1425 237.5 192 112 58.3 13 73 4 33	90.1 157 4.0 1934 276.3 295 189 64.1 17 116 8 86	116.6 194 4.2 1225 175.0 237 132 55.7 22 127 5 87	96.6 176 3.8 1351 193.0 245 145 59.2 20 133 9 137	89.5 162 3.3 1692 282.0 206 133 64.6 12 87 6 49	102.7 136 4.5 1226 204.3 199 118 59.3 20 123 5 97	92.2 127 4.4 1597 266.2 229 153 66.8 11 50 4 41
Yards per Rush OPP PASSING(net) Avg per Game Passes Att. Completed Pct Completed Sacked Yards Lost INTERCEPTED BY Yards Returned Returned for TD	128.3 181 5.0 2115 302.1 257 166 64.6 9 45 7 100 0	113.2 170 4.0 1425 237.5 192 112 58.3 13 73 4 33 1	90.1 157 4.0 1934 276.3 295 189 64.1 17 116 8 86 0	116.6 194 4.2 1225 175.0 237 132 55.7 22 127 5 87 1	96.6 176 3.8 1351 193.0 245 145 59.2 20 133 9 137 1	89.5 162 3.3 1692 282.0 206 133 64.6 12 87 6 49 1	102.7 136 4.5 1226 204.3 199 118 59.3 20 123 5 97 1	92.2 127 4.4 1597 266.2 229 153 66.8 11 50 4 41 0
Yards per Rush OPP PASSING(net) Avg per Game Passes Att. Completed Pct Completed Sacked Yards Lost INTERCEPTED BY Yards Returned Returned for TD OPP PUNT RETURNS	128.3 181 5.0 2115 302.1 257 166 64.6 9 45 7 100 0 16	113.2 170 4.0 1425 237.5 192 112 58.3 13 73 4 33 1 10	90.1 157 4.0 1934 276.3 295 189 64.1 17 116 8 86 0 13	116.6 194 4.2 1225 175.0 237 132 55.7 22 127 5 87 1 14	96.6 176 3.8 1351 193.0 245 145 59.2 20 133 9 137 1 14	89.5 162 3.3 1692 282.0 206 133 64.6 12 87 6 49 1 10	102.7 136 4.5 1226 204.3 199 118 59.3 20 123 5 97 1 7	92.2 127 4.4 1597 266.2 229 153 66.8 11 50 4 41 0 8
Yards per Rush OPP PASSING(net) Avg per Game Passes Att. Completed Pct Completed Sacked Yards Lost INTERCEPTED BY Yards Returned Returned for TD OPP PUNT RETURNS Avg return	128.3 181 5.0 2115 302.1 257 166 64.6 9 45 7 100 0 16 13.8	113.2 170 4.0 1425 237.5 192 112 58.3 13 73 4 33 1 10 5.9	90.1 157 4.0 1934 276.3 295 189 64.1 17 116 8 86 0 13 5.6	116.6 194 4.2 1225 175.0 237 132 55.7 22 127 5 87 1 14 7.1	96.6 176 3.8 1351 193.0 245 145 59.2 20 133 9 137 1 14 10.5	89.5 162 3.3 1692 282.0 206 133 64.6 12 87 6 49 1 10 18.4	102.7 136 4.5 1226 204.3 199 118 59.3 20 123 5 97 1 7 12.9	92.2 127 4.4 1597 266.2 229 153 66.8 11 50 4 41 0 8 14.4
Yards per Rush OPP PASSING(net) Avg per Game Passes Att. Completed Pct Completed Sacked Yards Lost INTERCEPTED BY Yards Returned Returned for TD OPP PUNT RETURNS Avg return OPP KICKOFF RET	$128.3 \\181 \\5.0 \\2115 \\302.1 \\257 \\166 \\64.6 \\9 \\45 \\7 \\100 \\0 \\16 \\13.8 \\19 \\22.0 \\20 \\$	$113.2 \\ 170 \\ 4.0 \\ 1425 \\ 237.5 \\ 192 \\ 112 \\ 58.3 \\ 13 \\ 73 \\ 4 \\ 33 \\ 1 \\ 10 \\ 5.9 \\ 7 \\ 24.7 \\ 19 \\ 10 \\ 10 \\ 10 \\ 10 \\ 10 \\ 10 \\ 10$	90.1 157 4.0 1934 276.3 295 189 64.1 17 116 8 86 0 13 5.6 10 20.9 21	116.6 194 4.2 1225 175.0 237 132 55.7 22 127 5 87 1 14 7.1 13 14.9 10	96.6 176 3.8 1351 193.0 245 145 59.2 20 133 9 137 1 14 10.5 10 19.1 12	89.5 162 3.3 1692 282.0 206 133 64.6 12 87 6 49 1 10 18.4 11 16.8 20	102.7 136 4.5 1226 204.3 199 118 59.3 20 123 5 97 1 7 7 12.9 13 17.9 10	92.2 127 4.4 1597 266.2 229 153 66.8 11 50 4 41 0 8 14.4 12 23.2 12
Yards per Rush OPP PASSING(net) Avg per Game Passes Att. Completed Pct Completed Sacked Yards Lost INTERCEPTED BY Yards Returned Returned for TD OPP PUNT RETURNS Avg return OPP KICKOFF RET Avg return OPP TOUCHDOWNS Rushing	128.3 181 5.0 2115 302.1 257 166 64.6 9 45 7 100 0 16 13.8 19 22.0 20 7	$113.2 \\ 170 \\ 4.0 \\ 1425 \\ 237.5 \\ 192 \\ 112 \\ 58.3 \\ 13 \\ 73 \\ 4 \\ 33 \\ 1 \\ 10 \\ 5.9 \\ 7 \\ 24.7 \\ 19 \\ 7 \\ 24.7 \\ 19 \\ 7 \\ 19 \\ 7 \\ 10 \\ 5.9 \\ 7 \\ 19 \\ 7 \\ 10 \\ 7 \\ 10 \\ 7 \\ 10 \\ 7 \\ 10 \\ 10$	90.1 157 4.0 1934 276.3 295 189 64.1 17 116 8 86 0 13 5.6 10 20.9 21 9	116.6 194 4.2 1225 175.0 237 132 55.7 22 127 5 87 1 14 7.1 13 14.9 10 6	96.6 176 3.8 1351 193.0 245 145 59.2 20 133 9 137 1 14 10.5 10 19.1 12 6	89.5 162 3.3 1692 282.0 206 133 64.6 12 87 6 49 1 10 18.4 11 16.8 20 5	102.7 136 4.5 1226 204.3 199 118 59.3 20 123 5 97 1 7 7 12.9 13 17.9 10 3	92.2 127 4.4 1597 266.2 229 153 66.8 11 50 4 41 0 8 14.4 12 23.2 12 2
Yards per Rush OPP PASSING(net) Avg per Game Passes Att. Completed Pct Completed Sacked Yards Lost INTERCEPTED BY Yards Returned Returned for TD OPP FUNT RETURNS Avg return OPP KICKOFF RET Avg return OPP TOUCHDOWNS Rushing Passing	128.3 181 5.0 2115 302.1 257 166 64.6 9 45 7 100 0 16 13.8 19 22.0 20 7 13	$113.2 \\ 170 \\ 4.0 \\ 1425 \\ 237.5 \\ 192 \\ 112 \\ 58.3 \\ 13 \\ 73 \\ 4 \\ 33 \\ 1 \\ 10 \\ 5.9 \\ 7 \\ 24.7 \\ 19 \\ 7 \\ 10 \\ 10 \\ 10 \\ 10 \\ 10 \\ 10 \\ 10 $	90.1 157 4.0 1934 276.3 295 189 64.1 17 116 8 86 0 13 5.6 10 20.9 21 9 11	116.6 194 4.2 1225 175.0 237 132 55.7 22 127 5 87 1 14 7.1 13 14.9 10 6 4	96.6 176 3.8 1351 193.0 245 145 59.2 20 133 9 137 1 14 10.5 10 19.1 12 6 5	89.5 162 3.3 1692 282.0 206 133 64.6 12 87 6 49 1 10 18.4 11 16.8 20 5 13	102.7 136 4.5 1226 204.3 199 118 59.3 20 123 5 97 1 7 12.9 13 17.9 10 3 6	92.2 127 4.4 1597 266.2 229 153 66.8 11 50 4 41 0 8 14.4 12 23.2 12 2 10
Yards per Rush OPP PASSING(net) Avg per Game Passes Att. Completed Pct Completed Sacked Yards Lost INTERCEPTED BY Yards Returned Returned for TD OPP PUNT RETURNS Avg return OPP KICKOFF RET Avg return OPP TOUCHDOWNS Rushing	128.3 181 5.0 2115 302.1 257 166 64.6 9 45 7 100 0 16 13.8 19 22.0 20 7	$113.2 \\ 170 \\ 4.0 \\ 1425 \\ 237.5 \\ 192 \\ 112 \\ 58.3 \\ 13 \\ 73 \\ 4 \\ 33 \\ 1 \\ 10 \\ 5.9 \\ 7 \\ 24.7 \\ 19 \\ 7 \\ 24.7 \\ 19 \\ 7 \\ 19 \\ 7 \\ 10 \\ 5.9 \\ 7 \\ 19 \\ 7 \\ 10 \\ 7 \\ 10 \\ 7 \\ 10 \\ 7 \\ 10 \\ 10$	90.1 157 4.0 1934 276.3 295 189 64.1 17 116 8 86 0 13 5.6 10 20.9 21 9	116.6 194 4.2 1225 175.0 237 132 55.7 22 127 5 87 1 14 7.1 13 14.9 10 6	96.6 176 3.8 1351 193.0 245 145 59.2 20 133 9 137 1 14 10.5 10 19.1 12 6	89.5 162 3.3 1692 282.0 206 133 64.6 12 87 6 49 1 10 18.4 11 16.8 20 5	102.7 136 4.5 1226 204.3 199 118 59.3 20 123 5 97 1 7 7 12.9 13 17.9 10 3	92.2 127 4.4 1597 266.2 229 153 66.8 11 50 4 41 0 8 14.4 12 23.2 12 2
Yards per Rush OPP PASSING(net) Avg per Game Passes Att. Completed Pct Completed Sacked Yards Lost INTERCEPTED BY Yards Returned Returned for TD OPP FUNT RETURNS Avg return OPP KICKOFF RET Avg return OPP TOUCHDOWNS Rushing Passing	128.3 181 5.0 2115 302.1 257 166 64.6 9 45 7 100 0 16 13.8 19 22.0 20 7 13	$113.2 \\ 170 \\ 4.0 \\ 1425 \\ 237.5 \\ 192 \\ 112 \\ 58.3 \\ 13 \\ 73 \\ 4 \\ 33 \\ 1 \\ 10 \\ 5.9 \\ 7 \\ 24.7 \\ 19 \\ 7 \\ 10 \\ 10 \\ 10 \\ 10 \\ 10 \\ 10 \\ 10 $	90.1 157 4.0 1934 276.3 295 189 64.1 17 116 8 86 0 13 5.6 10 20.9 21 9 11	116.6 194 4.2 1225 175.0 237 132 55.7 22 127 5 87 1 14 7.1 13 14.9 10 6 4	96.6 176 3.8 1351 193.0 245 145 59.2 20 133 9 137 1 14 10.5 10 19.1 12 6 5	89.5 162 3.3 1692 282.0 206 133 64.6 12 87 6 49 1 10 18.4 11 16.8 20 5 13	102.7 136 4.5 1226 204.3 199 118 59.3 20 123 5 97 1 7 12.9 13 17.9 10 3 6	92.2 127 4.4 1597 266.2 229 153 66.8 11 50 4 41 0 8 14.4 12 23.2 12 2 10

OFFENSE	Minn.	Chi.	Balt.	Miami	Pitt.	L.A.	NY-G	S.F.
GAMES (Won-Lost)	5-1	1-6	3-4	3-4	4-3	3-4	4-3	1-6
FIRST DOWNS	105	134	134	123	137	123	132	131
Rushing Passing	26 72	33 95	29 87	44 70	32 95	34 76	31 88	55 64
Penalty	7	6	18	9	10	13	13	12
YDS GAINED (tot)	1795	2440	2327	2447	2606	2153	2417	2030
Avg per Game RUSHING (net)	299.2 446	348.6 615	332.4 599	349.6 840	372.3 732	307.6 559	345.3 492	290.0 900
Avg per Game	74.3	87.9	85.6	120.0	104.6	79.9	70.3	128.6
Rushes	171	145	159	168	164	175	147	220
Yards per Rush PASSING (net)	2.6 1349	4.2 1825	3.8 1728	5.0 1607	4.5 1874	3.2 1594	3.3 1925	4.1 1130
Avg per Game	224.8	260.7	246.9	229.6	267.7	227.7	275.0	161.4
Passes Att.	199	261	309	213	274	237	270	213
Completed Pct Completed	130 65.3	168 64.4	189 61.2	139 65.3	174 63.5	147 62.0	175 64.8	116 54.5
Yards Gained	1450	1899	1837	1728	1966	1708	1984	1220
Sacked	14	13	14	18	11	16	11	17
Yards Lost Had intercepted	101 1	74 4	109 6	121 7	92 7	114 10	59 6	90 7
Yards Opp Ret	0	44	115	53	52	149	47	66
Opp TDs on Int	0	0	0	1	0	3	0	0
PUNTS Avq Yards	32 43.8	32 43.1	37 48.1	37 46.3	30 45.8	38 45.4	34 48.0	43 45.7
PUNT RETURNS	13	13	13	17	9	16	12	9
Avg Return	15.3	11.8	5.9	11.6	11.4	9.0	5.7	7.7
Returned for TD KICKOFF RETURNS	2 11	1 17	0 10	1 14	0 12	0 14	0 11	0 14
Avg Return	23.6	20.3	28.5	20.3	21.6	22.9	27.0	17.6
Returned for TD	0	0	0	0	0	0	0	0
PENALTIES Yards Penalized	44 408	55 465	56 438	53 518	42 440	58 478	42 465	31 244
FUMBLES BY	8	12	10	7	9	9	11	12
Fumbles Lost	4	5	5	4	2	3	8	6
Opp Fumbles Opp Fum Lost	12 7	7 3	9 5	10 3	10 5	11 6	8 1	11 6
POSS. TIME (avg)	31:41	27:24	31:13	27:40	29:47	30:04	25:57	26:10
TOUCHDOWNS	14 3	12 3	11	17	21	13	14 4	17
Rushing Passing	3 7	3 7	5 5	9 7	4 17	4 8	4 8	10 7
Returns	4	2	1	1	0	1	2	0
EXTRA-PT KICKS 2-PT CONVERSIONS	11/13 1/1	12/12 0/0	9/9 2/3	15/15 1/1	19/19 2/2	12/12 0/1	13/14 0/0	16/16 1/1
FIELD GOALS/FGA	10/13	9/12	18/18	9/12	7/10	10/10	12/13	8/9
POINTS SCORED	129	111	133	146	170	120	133	144
DEFENSE	Minn.	Chi.	Balt.	Miami	Pitt.	L.A.	NY-G	S.F.
POINTS ALLOWED OPP FIRST DOWNS	84	169 151	139	159	150 147	154	141	219
Rushing	106 28	44	108 20	144 47	44	149 45	147 42	153 65
Passing	62	90	78	82	90	85	93	75
Penalty OPP YARDS GAINED	16	17	10	15	13	19 2403	12 2527	13
Avg per Game	1677 279.5	2453 350.4	2113 301.9	2569 367.0	2731 390.1	343.3	361.0	2853 407.6
OPP RUSHING(net)	490	749	573	949	747	730	655	1296
Avg per Game	81.7	107.0	81.9	135.6	106.7 160	104.3	93.6	185.1
Rushes Yards per Rush	131 3.7	190 3.9	163 3.5	218 4.4	4.7	186 3.9	184 3.6	252 5.1
OPP PASSING(net)	1187	1704	1540	1620	1984	1673	1872	1557
Avg per Game	197.8	243.4	220.0	231.4	283.4	239.0	267.4	222.4
Passes Att. Completed	228 127	257 172	237 158	239 150	274 182	266 166	307 183	224 134
Pct Completed	55.7	66.9	66.7	62.8	66.4	62.4	59.6	59.8
Sacked	19 145	15 97	16 102	16 110	8 28	10 71	9 64	13
Yards Lost INTERCEPTED BY	14J 9	97 4	102	3	20	4	6	51 5
Yards Returned	132	49	42	33	20	8	88	30
Returned for TD	1 8	0 9	0 20	0 15	0 13	0 14	1 14	0 20
OPP PUNT RETURNS Avg return	8 7.9	9 17.9	20 14.7	15 9.7	13 9.7	14 5.2	14	20 10.9
OPP KICKOFF RET	15	15	13	12	9	9	12	16
Avg return OPP TOUCHDOWNS	29.5 9	24.0 17	19.8 18	19.2 17	20.9 16	21.3 20	19.1 12	20.4
Rushing	3	1 / 6	18	17 6	16	∠0 6	12	26 10
Passing	5	10	14	10	8	11	7	15
Returns	1	1	1	1	0	3	0	1

OFFENSE	NFL/Avg
GAMES (Won-Lost) FIRST DOWNS	
Rushing	135.6 40.0
Passing	83.0 12.6
Penalty YDS GAINED (tot)	2372.8
Avg per Game	354.8
RUSHING (net) Avg per Game	721.3 107.9
Rushes	173.0
Yards per Rush PASSING (net)	4.2 1651.6
Avg per Game	247.0
Passes Att. Completed	240.4 152.6
Pct Completed	63.5
Yards Gained Sacked	1742.0 14.5
Yards Lost	90.4 5.2
Had intercepted Yards Opp Ret	58.8
Opp TDs on Int	0.4 30.3
PUNTS Avg Yards	45.8
PUNT RETURNS	12.8
Avg Return Returned for TD	9.7 0.2
KICKOFF RETURNS	12.7 21.5
Avg Return Returned for TD	0.1
PENALTIES	46.7
Yards Penalized FUMBLES BY	404.9 8.9
Fumbles Lost	4.1 8.9
Opp Fumbles Opp Fum Lost	4.1
	30:00 16.8
TOUCHDOWNS Rushing	10.8 5.7
Passing Returns	9.9 1.1
EXTRA POINTS(tot)	95%
Kicks Made/2Pt FIELD GOALS/FGA	64% 11/14
POINTS SCORED	151.7
DEFENSE	NFL/Avg
POINTS ALLOWED	151.7
OPP FIRST DOWNS Rushing	135.6 40.0
Passing	83.0
Penalty OPP YARDS GAINED	12.6 2372.8
Avg per Game	354.8
OPP RUSHING(net) Avg per Game	721.3 107.9
Rushes	173.0
Yards per Rush OPP PASSING(net)	4.2 1651.6
Avg per Game	247.0
Passes Att. Completed	240.4 152.6
Pct Completed	63.5
Sacked Yards Lost	14.5 90.4
INTERCEPTED BY	5.2
Yards Returned Returned for TD	58.8 0.4
OPP PUNT RETURNS Avg return	12.8 9.7
OPP KICKOFF RET	12.7
Avg return	21.5 16.8
OPP TOUCHDOWNS Rushing	5.7
Passing Returns	9.9 1.1
NECULIIS	±•±

National Football League Offense Defense									
	Fotal		Pass	Total		Pass			
Ariz.	8	5	15	2	13	3			
Atl.	*1	14	2	26	9	31			
Balt.	24	26	18	4	4	7			
Buff.	25	2	31	18	27	11			
Car.	4	7	8	24	7	26			
Chi.	16T	25	11	12	17	16			
Cin.	5	10	4	15	24	12			
Cleve.	16T	8	24	31	31	29			
Dallas	3	*1	19	17	10	21			
Denver	26	16	28	3	22	*1			
Det.	16T	24	12	25	19	23			
G.B.	21	19	20	7	*1	15			
Hou.	29	12	30	8	29	2			
Ind.	9	22	7	28	25	25			
Jax	27	30	17	9	18	6			
K.C.	19	18	21	23	21	19			
L.A.	30	29	25	11	15	14			
Miami	15	9	23	22	30	10			
Minn.	31	31	26	*1	3	4			
N.E.	7	6	10	14	11	20			
N.O.	2	28	*1	29	23	30			
Giants	20	32	6	19	12	22			
Jets	23	21	22	16	2	27			
Oak.	11	13	13	32	28	32			
Phil.	28	17	29	5	14	5			
Pitt.	10	20	9	27	16	28			
S.D.	13	23	5	21	8	24			
S.F.	32	4	32	30	32	8			
Sea.	22	27	14	6	5	9			
т.в.	12	11	16	13	20	13			
Tenn.	14	3	27	10	6	18			
Wash.	6	15	3	20	26	17			

T = Tied for position * = League Leader

NFL / TEAM/OFFENSE RANK

Tm	(A)	(B)	(C)	(D)	(E)	(F)	(G)	(H)	(I)	(J)	(K)	(L)	(M)	(N)	(0)	(P)	(0)
	2.4	29	26	25	18	30	18	6	20t	31	24	29	2	9	21	25t	1t.
BUF	25	17	2	1	31	29	7	30	29	24	6	14	20	27	16	6	19
CIN	5	5	10	10	4	5	4	31	10t	28	8t	32	24	23	27	23	22
CLE	16t	16	8	2	24	27	24	28	22t	18	19t	28	31	11	9	27	30
DEN	26	26	16	18	28	24	16	24	16t	22	4	16	7	16	10	13	11
HOU	29	30	12	13	30	31	25	8	28	19	30	6	25	8	25	31	18
IND	9	18	22	17	7	18	9	32	7t	12	14t	19	17	3	5	4	1t
JAC	27	24	30	26	17	26	29	17	19	32	7	26	19	6	3	24	14t
KC	19	19	18	12	21	21	6	20	15	14	8t	4	12	26	24	17	14t
MIA	15	3	9	3	23	9	26t	29	30t	27	31t	8t	22t	14	13	20t	24t
NE	7	7	6	22	10	2	1	13	13	6	11t	18	30	24	14	10	24t
NYJ	23	22	21	21	22	22	32	15	26	20	19t	25	4	29	28	30	12t
OAK	11	8	13	7	13	14	8	1	16t	21	14t	8t	22t	2	8	8	20t
PIT	10	11	20	8	9	15	22	4	18	8	25t	11	15t	17	11	11t	29
SD	13	12	23	28	5	4	11	22	12	10	14t	23	29	30	26	2	4
TEN	14	14	3	4	27	17	23	12	14	4	28	24	13	13	31	20t	20t
ARI	8	21	5	14	15	23	21	16	3	9	31t	30	14	32	32	15t	28
ATL	1	1	14	11	2	1	13	25	5	17	11t	5	15t	12	6	1	5
CAR	4	13	7	9	8	13	31	18	4	13	11t	27	10	5	17	5	24t
CHI	16t	9t	25	15	11	12	10	10	20t	30	29	7	21	28	30	32	24t
DAL	3	4	1	5	19	3	3	9	2	3	1t	21	6	7	20	7	14t
DET	16t	9t	24	24	12	8	14	26	10t	5	1t	2	18	4	1	11t	14t
GB	21	25	19	16	20	28	15	7	6	1	21t	22	11	31	22	14	7t
LA	30	28	29	30	25	20	30	21	30t	16	27	17	9	19	4	29	1t
MIN	31	31	31	32	26	19	2	23	32	11	21t	3	8	25	15	18	23
NO	2	6	28	27	1	6	17	2	1	2	5	13	27	1	2	3	31
NYG	20	15	32	29	6	10	19	5	24	26	14t	31	3	10	12	25t	7t
PHI	28	20	17	20	29	16	12	19	22t	29	1t	12	1	20	23	9	6
	32	32	4	19	32	32	26t	27	25	23	18	20	28	18	19	22	9t
	22	23	27	31	14	11	5	11	27	25	8t	10	26	22	18	28	12t
	12	27	11	23	16	25	28	14	9	15	21t	15	32	15	7	19	32
WAS	6	2	15	6	3	7	20	3	7t	7	25t	1	5	21	29	15t	9t

- (A) Total Yards per Game
- (B) Yards per Play
- (C) Rushing Yards per Game
- (D) Rushing Yards per Attempt(E) Passing Net Yards per Game
- (F) Passing Net Yards per Play
- (G) Passing, Percent Had Intercepted
- (H) Sacks per Pass Play
- (I) First Downs per Game
- (J) Third Down Efficiency
- (K) Fourth Down Efficiency
- (L) Punt Return Average
- (M) Kickoff Return Average
- (N) Gross Punting Average
- (O) Net Punting Average
- (P) Points per Game
- (Q) Field Goal Percentage

NFL / OPPONENT/DEFENSE RANK

Τm	(A)	(B)	(C)	(D)	(E)	(F)	(G)	(H)	(I)	(J)	(K)	(L)	(M)	(N)	(0)	(P)	(Q)	(R)	(S)
BAL	4	7	4	5	7	10	4	12	1	4	29	29	12	14	19	9	1	17t	7
BUF	18	16	27	18	11	17	9	4	21t	9	4t	1	5	3	5	8	29t	4	27
CIN	15	25	24	25	12	23	8	14	12	15	7t	15	25	18	24	18t	19t	23	4
CLE	31	31	31	29	29	31	12	23	29	31	7t	17	22t	20	21	30	2	32	31
DEN	3	2	22	17	1	1	16	2	6	11	16	9	1	32	32	6	29t	6	5
HOU	8	9	29	22	2	8	26	9	3	8	1	26	19	16	13	14t	31t	27	17
IND	28	29	25	28	25	26	32	25	31	24	17t	12	15	27	29	28	22t	17t	26
JAC	9	4	18	11	6	4	27	20	20	27	17t	10	29	23	27	26	31t	28	19
KC	23	20	21	23	19	21	1	29	10t	30	11t	2	30	9	6	11t	5	13	25
MIA	22	14	30	20	10	14	28	13	16	1	17t	21	10	1	2	16	7t	20	22
NE	14	13	11	8	20	13	20	27	14	21	4t	8	4	8	11	4	3	2	6
NYJ	16	22	2	2	27	29	23	21	15	12	3	16	7	6	28	23	25t	30	24
OAK	32	32	28	30	32	32	6	30	28	7	11t	27	20	19	9	22	12t	14	30
PIT	27	28	16	27	28	25	30	32	17t	14	15	20	16	4	4	13	12t	11	23
SD	21	15	8	16	24	11	7	19	19	17	23t	4	17	12	14	24	7t	10	18
TEN	10	18	6	12	18	19	13	7	7	13	23t	30	28	24	18	17	15	21	11
ARI	2	3	13	10	3	3	3	8	2	10	11t	22	9	10	22	5	14	7	1
ATL	26	19	9	9	31	18	18	22	30	20	30	7	11	29	26	27	16t	9	2
CAR	24	24	7	3	26	30	5	17	10t	23	23t	32	2	26	31	29	11	22	12
CHI	12	11	17	14	16	12	24	16	25	16	32	31	22t	31	30	20	21	29	20
DAL	17	23	10	21	21	20	21	24	23	29	11t	28	21	7	7	7	19t	3	3
DET	25	30	19	26	23	27	29	15	27	32	7t	5	6	15	1	21	9	15	29
GB	7	12	1	1	15	22	10t	5	8	3	26t	18t	26	5	20	11t	28	12	8
LA	11	10	15	13	14	9	25	28	21t	22	31	3	18	17	16	14t	16t	25	28
MIN	1	1	3	7	4	2	2	6	5	6	2	13	32	21	8	1t	10	5	13
NO	29	27	23	19	30	28	31	26	32	18	22	14	13	28	12	32	25t	24	14
NYG	19	6	12	6	22	7	19	31	17t	25	26t	23	8	22	25	10	24	19	21
PHI	5	8	14	24	5	5	10t	1	9	19	6	25	3	30	23	3	6	1	15
SF	30	21	32	32	8	16	15	18	26	26	7t	24	14	11	17	31	16t	31	32
SEA	6	5	5	4	9	6	14	3	4	5	17t	11	27	2	3	1t	4	8	10
TB	13	17	20	15	13	24	17	11	13	2	26t	6	24	13	15	25	22t	26	16
WAS	20	26	26	31	17	15	22	10	24	28	21	18t	31	25	10	18t	27	16	9

- (A) Total Yards per Game
- (B) Yards per Play
- (C) Rushing Yards per Game
- (D) Rushing Yards per Attempt(E) Passing Net Yards per Game
- (F) Passing Net Yards per Play
- (G) Passing, Percent Had Intercepted
- (H) Sacks per Pass Play
- (I) First Downs per Game
- (J) Third Down Efficiency
- (K) Fourth Down Efficiency
- (L) Punt Return Average
- (M) Kickoff Return Average
- (N) Gross Punting Average
- (O) Net Punting Average
- (P) Points per Game
- (Q) Field Goal Percentage
- (R) Points per Game Differential
- (S) Net Yards per Game Differential

NFL / TOTAL OFFENSE

- ,	_	- 1			- 1		
	Team		Rushing			Rushing	
1)	Atlanta	3035	802	2233	433.6	114.6	319.0
2)	New Orleans	2530	494	2036	421.7	82.3	339.3
3)	Dallas	2409	967	1442	401.5	161.2	240.3
4)	Carolina	2366	726	1640	394.3	121.0	273.3
5)	Cincinnati	2748	810	1938	392.6	115.7	276.9
6)	Washington	2740	796	1944	391.4	113.7	277.7
7)	New England	2685	859	1826	383.6	122.7	260.9
8)	Arizona	2655	878	1777	379.3	125.4	253.9
9)	Indianapolis	2607	692	1915	372.4	98.9	273.6
10)	Pittsburgh	2606	732	1874	372.3	104.6	267.7
11)	Oakland	2587	804	1783	369.6	114.9	254.7
12)	Tampa Bay	2192	692	1500	365.3	115.3	250.0
13)	San Diego	2557	629	1928	365.3	89.9	275.4
14)	Tennessee	2528	1004	1524	361.1	143.4	217.7
15)	Miami	2447	840	1607	349.6	120.0	229.6
16t)	Cleveland	2440	844	1596	348.6	120.6	228.0
16t)	Chicago	2440	615	1825	348.6	87.9	260.7
16t)	Detroit	2440	626	1814	348.6	89.4	259.1
19)	Kansas City	2086	656	1430	347.7	109.3	238.3
20)	New York Giants	2417	492	1925	345.3	70.3	275.0
21)	Green Bay	2065	629	1436	344.2	104.8	239.3
22)	Seattle	2020	496	1524	336.7	82.7	254.0
23)	New York Jets	2333	710	1623	333.3	101.4	231.9
24)	Baltimore	2327	599	1728	332.4	85.6	246.9
25)	Buffalo	2292	1066	1226	327.4	152.3	175.1
26)	Denver	2287	781	1506	326.7	111.6	215.1
27)	Jacksonville	1944	460	1484	324.0	76.7	247.3
28)	Philadelphia	1933	669	1264	322.2	111.5	210.7
29)	Houston	2237	807	1430	319.6	115.3	204.3
30)	Los Angeles	2153	559	1594	307.6	79.9	227.7
31)	Minnesota	1795	446	1349	299.2	74.3	224.8
32)	San Francisco	2030	900	1130	290.0	128.6	161.4
- ,							

NFL / TOTAL DEFENSE

Rank	Team	Total	Rushing	Passing	Total	Rushing	Passing
1)	Minnesota	1677	490	1187	279.5	81.7	197.8
2)	Arizona	2027	676	1351	289.6	96.6	193.0
3)	Denver	2041	816	1225	291.6	116.6	175.0
4)	Baltimore	2113	573	1540	301.9	81.9	220.0
5)	Philadelphia	1842	616	1226	307.0	102.7	204.3
6)	Seattle	1861	505	1356	310.2	84.2	226.0
7)	Green Bay	1884	431	1453	314.0	71.8	242.2
8)	Houston	2241	948	1293	320.1	135.4	184.7
9)	Jacksonville	1951	659	1292	325.2	109.8	215.3
10)	Tennessee	2366	612	1754	338.0	87.4	250.6
11)	Los Angeles	2403	730	1673	343.3	104.3	239.0
12)	Chicago	2453	749	1704	350.4	107.0	243.4
13)	Tampa Bay	2104	679	1425	350.7	113.2	237.5
14)	New England	2457	646	1811	351.0	92.3	258.7
15)	Cincinnati	2482	829	1653	354.6	118.4	236.1
16)	New York Jets	2498	519	1979	356.9	74.1	282.7
17)	Dallas	2150	553	1597	358.3	92.2	266.2
18)	Buffalo	2525	875	1650	360.7	125.0	235.7
19)	New York Giants	2527	655	1872	361.0	93.6	267.4
20)	Washington	2543	838	1705	363.3	119.7	243.6
21)	San Diego	2565	631	1934	366.4	90.1	276.3
22)	Miami	2569	949	1620	367.0	135.6	231.4
23)	Kansas City	2228	686	1542	371.3	114.3	257.0
24)	Carolina	2229	537	1692	371.5	89.5	282.0
25)	Detroit	2695	784	1911	385.0	112.0	273.0
26)	Atlanta	2703	643	2060	386.1	91.9	294.3
27)	Pittsburgh	2731	747	1984	390.1	106.7	283.4
28)	Indianapolis	2798	830	1968	399.7	118.6	281.1
29)	New Orleans	2423	701	1722	403.8	116.8	287.0
30)	San Francisco	2853	1296	1557	407.6	185.1	222.4
31)	Cleveland	2979	979	2000	425.6	139.9	285.7
32)	Oakland	3013	898	2115	430.4	128.3	302.1

NFL	/ TAKE-AWAYS, GIVE-	AWAYS						
	-, -		KE-A	WAYS	G	IVE-A	AWAYS	Net
Rank	Team	Int 1	Fum	Total	Int	Fum	Total	Diff
1)	Minnesota	9	7	16	1	4	5	= +11
2t)	Buffalo	6	6	12	2	2	4	= +8
2t)	Oakland	7	6	13	3	2	5	= +8
4)	Kansas City	10	4	14	2	5	7	= +7
5)	Philadelphia	5	7	12	3	3	6	= +6
6)	Denver	5	8	13	4	4	8	= +5
7t)	Arizona	9	5	14	7	3	10	= +4
7t)	Dallas	4	5	9	1	4	5	= +4
9t)	Cincinnati	6	3	9	2	4	6	= +3
9t)	New England	5	4	9	0	6	6	= +3
11t)	Baltimore	8	5	13	6	5	11	= +2
11t)		6	2	8	4	2	6	= +2
13t)	Indianapolis	2	5	7	4	2	6	= +1
13t)	Detroit	3	3	6	4	1	5	= +1
13t)	Seattle	5	1	6	2	3	5	= +1
16)	New Orleans	2	6	8	5	3	8	= 0
17t)	Pittsburgh	3	5	8	7	2	9	= -1
17t)	Washington	4	5	9	6	4	10	= -1
19t)	Cleveland	6	2	8	7	3	10	= -2
19t)	Chicago	4	3	7	4	5	9	= -2
19t)	Green Bay	5	3		4	6	10	= -2
19t)	San Francisco	5	6		7	6	13	= -2
23t)	San Diego	8	4		4	11	15	= -3
23t)	Los Angeles	4	6	10	10	3	13	= -3
23t)	Tampa Bay	4	5	9	9	3	12	= -3
26)	Tennessee	6	0	6	6	4	10	= -4
27)	Miami	3	3		7	4	11	= -5
28)	Houston	3	3		8	4	12	= -6
29t)	Jacksonville	3	2	5	9	3	12	= -7
29t)	New York Giants	6	1	7	6	8	14	= -7
31)	Carolina	6	2	8	10	6	16	= -8
32)	New York Jets	4	3	7	12	5	17	= -10
	Totals	166	130	296	166	130	296	= 0

NFL / TEAM/OFFENSE INSIDE THE 20

Rank	Team	Poss	Pts	TD	TD%	FG	Score	Score%
1)	New Orleans	24	143	19	79.2	3	22	91.7
2)	Tennessee	19	110	15	78.9	3	18	94.7
3)	Carolina	21	122	16	76.2	3	19	90.5
4)	Oakland	20	120	15	75.0	5	20	100.0
5)	Buffalo	18	103	13	72.2	4	17	94.4
6)	Pittsburgh	18	90	12	66.7	2	14	77.8
7t)	Dallas	23	126	15	65.2	7	22	95.7
7t)	Indianapolis	23	127	15	65.2	7	22	95.7
7t)	New England	23	122	15	65.2	6	21	91.3
10)	San Francisco	20	110	13	65.0	6	19	95.0
11)	Detroit	22	121	14	63.6	8	22	100.0
12)	Cleveland	18	84	11	61.1	3	14	77.8
13)	Arizona	22	106	13	59.1	5	18	81.8
14)	Denver	22	109	12	54.5	9	21	95.5
15t)	Kansas City	19	83	10	52.6	5	15	78.9
15t)	Tampa Bay	19	86	10	52.6	6	16	84.2
17)	Green Bay	25	114	13	52.0	8	21	84.0
18t)	Atlanta	28	135	14	50.0	12	26	92.9
18t)	Baltimore	16	74	8	50.0	6	14	87.5
18t)	Jacksonville	18	78	9	50.0	5	14	77.8
18t)		16	74	8	50.0	6	14	87.5
18t)		22	106	11	50.0	10	21	95.5
18t)	Seattle	18	82	9	50.0	7	16	88.9
24)	San Diego	33	153	16	48.5	14	30	90.9
25)	Miami	21	94	10	47.6	8	18	85.7
26)	Chicago	19	84	9	47.4	7	16	84.2
27)	Minnesota	17	72	8	47.1	5	13	76.5
28t)	Cincinnati	21	93	9	42.9	10	19	90.5
28t)	Washington	28	117	12	42.9	11	23	82.1
30)	New York Giants	19	82	8	42.1	9	17	89.5
31)	New York Jets	26	99	10	38.5	10	20	76.9
32)	Houston	16	68	6	37.5	9	15	93.8

NFL / OPPONENTS/DEFENSE INSIDE THE 20

Rank	Team	Poss	Pts	TD	TD%	FG	Score	Score%
1)	Buffalo	22	87	8	36.4	10	18	81.8
2)	Seattle	13	48	5	38.5	4	9	69.2
3)	New York Giants	22	93	9	40.9	10	19	86.4
4)	Carolina	19	84	8	42.1	9	17	89.5
5)	Philadelphia	20	75	9	45.0	4	13	65.0
6t)	Green Bay	13	60	6	46.2	6	12	92.3
6t)	Pittsburgh	26	117	12	46.2	11	23	88.5
8)	Denver	19	90	9	47.4	9	18	94.7
9)	Kansas City	21	88	10	47.6	6	16	76.2
	Arizona	14	64	7	50.0	5	12	85.7
10t)	Houston	24	117	12	50.0	11	23	95.8
10t)	Oakland	32	142	16	50.0	10	26	81.3
13)	Chicago	25	113	13	52.0	8	21	84.0
14)	Dallas	21	97	11	52.4	7	18	85.7
15)	Tennessee	19	93	10	52.6	8	18	94.7
16)	Jacksonville	22	111	12	54.5	9	21	95.5
17)	Indianapolis	25	124	14	56.0	10	24	96.0
18)	Washington	23	112	13	56.5	7	20	87.0
19)	Minnesota	14	70	8	57.1	5	13	92.9
20)	Baltimore	15	74	9	60.0	4	13	86.7
21t)	Miami	18	92	11	61.1	5	16	88.9
21t)	New England	18	88	11	61.1	4	15	83.3
23)	Tampa Bay	21	112	13	61.9	7	20	95.2
24)	New Orleans	24	123	15	62.5	6	21	87.5
25)	Los Angeles	25	127	16	64.0	6	22	88.0
26)	New York Jets	17	89	11	64.7	4	15	88.2
27)	San Francisco	26	145	17	65.4	9	26	100.0
28t)	Cincinnati	21	109	14	66.7	5	19	90.5
28t)	San Diego	24	132	16	66.7	7	23	95.8
30)	Cleveland	24	136	17	70.8	6	23	95.8
31)	Atlanta	24	140	18	75.0	4	22	91.7
32)	Detroit	23	135	18	78.3	3	21	91.3

NFL / OFFENSE/TEAMS: FIRST DOWNS, THIRD DOWNS, FOURTH DOWNS

		FIRST DOWNS				TH	WNS	FOURTH DOWNS			
Rank	Team	Total	Rush	Pass	Pen	Made	Att	Pct	Made	Att	Pct
1)	New Orleans	146	32	106	8	42	85	49.4	4	5	80.0
2)	Dallas	144	59	73	12	34	73	46.6	3	3	100.0
3)	Arizona	160	47	97	16	44	102	43.1	0	2	0.0
4)	Carolina	137	39	87	11	33	81	40.7	3	5	60.0
5)	Atlanta	159	48	105	6	32	82	39.0	6	10	60.0
6)	Green Bay	134	35	80	19	43	85	50.6	2	5	40.0
7t)	Indianapolis	156	44	91	21	38	92	41.3	3	6	50.0
7t)	Washington	156	48	92	16	38	86	44.2	2	6	33.3
9)	Tampa Bay	133	35	83	15	33	83	39.8	2	5	40.0
10t)	Cincinnati	148	42	93	13	30	88	34.1	4	6	66.7
10t)	Detroit	148	39	92	17	36	80	45.0	5	5	100.0
12)	San Diego	147	40	94	13	38	89	42.7	2	4	50.0
13)	New England	146	52	81	13	42	95	44.2	3	5	60.0
14)	Tennessee	144	53	76	15	43	93	46.2	1	4	25.0
15)	Kansas City	122	34	82	6	33	82	40.2	4	6	66.7
16t)	Denver	141	45	79	17	32	88	36.4	5	6	83.3
16t)	Oakland	141	38	90	13	34	90	37.8	3	6	50.0
18)	Pittsburgh	137	32	95	10	39	90	43.3	3	9	33.3
19)	Jacksonville	116	25	73	18	21	76	27.6	5	7	71.4
20t)	Baltimore	134	29	87	18	35	108	32.4	4	11	36.4
20t)	Chicago	134	33	95	6	26	80	32.5	1	7	14.3
22t)	Cleveland	133	37	84	12	36	93	38.7	3	7	42.9
22t)	Philadelphia	114	40	63	11	25	74	33.8	5	5	100.0
24)	New York Giants	132	31	88	13	30	86	34.9	3	6	50.0
25)	San Francisco	131	55	64	12	37	102	36.3	4	9	44.4
26)	New York Jets	130	38	78	14	36	94	38.3	3	7	42.9
27)	Seattle	110	29	72	9	29	81	35.8	2	3	66.7
28)	Houston	128	41	78	9	40	104	38.5	1	8	12.5
29)	Buffalo	127	57	59	11	32	89	36.0	3	4	75.0
30t)	Miami	123	44	70	9	28	82	34.1	0	3	0.0
30t)	Los Angeles	123	34	76	13	37	94	39.4	2	7	28.6
32)	Minnesota	105	26	72	7	37	89	41.6	2	5	40.0
	Totals	4339	1281	2655	403	1113	2816	39.5	93	187	49.7

NFL / DEFENSE/OPPONENTS: FIRST DOWNS, THIRD DOWNS, FOURTH DOWNS

		FIRST DOWNS				TH	IRD DO	WNS	FOURTH DOWNS		
Rank	Team	Total	Rush	Pass	Pen	Made	Att	Pct	Made	Att	Pct
1)	Baltimore	108	20	78	10	33	98	33.7	7	9	77.8
2)	Arizona	115	40	67	8	34	97	35.1	2	5	40.0
3)	Houston	119	50	61	8	33	95	34.7	0	4	0.0
4)	Seattle	105	26	67	12	30	88	34.1	3	6	50.0
5)	Minnesota	106	28	62	16	27	79	34.2	1	7	14.3
6)	Denver	124	40	71	13	37	100	37.0	4	9	44.4
7)	Tennessee	125	30	83	12	34	90	37.8	2	3	66.7
8)	Green Bay	108	22	77	9	25	75	33.3	6	8	75.0
9)	Philadelphia	110	35	59	16	29	72	40.3	3	10	30.0
10t)	Kansas City	118	31	79	8	37	79	46.8	2	5	40.0
10t)		118	32	82	4	34	80	42.5	2	3	66.7
12)	Cincinnati	138	43	81	14	33	84	39.3	1	3	33.3
13)	Tampa Bay	119	34	75	10	25	76	32.9	3	4	75.0
14)	New England	141	38	93	10	39	93	41.9	2	9	22.2
15)	New York Jets	142	32	97	13	30	81	37.0	1	5	20.0
16)	Miami	144	47	82	15	30	96	31.3	3	6	50.0
17t)	5	147	44	90	13	35	90	38.9	3	7	42.9
17t)		147	42	93	12	51	118	43.2	3	4	75.0
19)	San Diego	148	44	95	9	37	93	39.8	6	9	66.7
20)	Jacksonville	127	39	68	20	41	92	44.6	3	6	50.0
21t)	Buffalo	149	51	83	15	32	92	34.8	2	9	22.2
21t)	Los Angeles	149	45	85	19	40	95	42.1	5	6	83.3
23)	Dallas	128	30	88	10	32	71	45.1	2	5	40.0
24)	Washington	150	48	89	13	37	83	44.6	4	7	57.1
25)	Chicago	151	44	90	17	38	96	39.6	6	7	85.7
26)	San Francisco	153	65	75	13	44	101	43.6	1	3	33.3
27)	Detroit	154	48	93	13	44	86	51.2	1	3	33.3
28)	Oakland	156	50	93	13	29	84	34.5	2	5	40.0
29)	Cleveland	158	49	98	11	42	89	47.2	1	3	33.3
30)	Atlanta	167	42	109	16	40	96	41.7	8	10	80.0
31)	Indianapolis	169	47	104	18	33	77	42.9	1	2	50.0
32)	New Orleans	146	45	88	13	28	70	40.0	3	5	60.0
	Totals	4339	1281	2655	403	1113	2816	39.5	93	187	49.7

NFL / FIRST-DOWN PLAYS BY TEAMS

Rank	Team	Yds/Play	Plays	Yards
1)	Atlanta	8.20	213	1747
2)	Chicago	6.76	196	1325
3)	Miami	6.49	183	1187
4)	Carolina	6.43	191	1228
5)	Washington	6.35	207	1315
6)	New England	6.13	200	1226
7)	Dallas	5.99	181	1085
8)	Kansas City	5.98	171	1023
9)	New Orleans	5.79	188	1088
10)	Cleveland	5.77	197	1136
11)	Buffalo	5.54	180	998
12)	Cincinnati	5.54	203	1125
13)	Tennessee	5.50	200	1100
14)	Arizona	5.46	226	1234
15)	Detroit	5.40	189	1020
16)	Indianapolis	5.40	210	1133
17)	San Diego	5.39	201	1084
18)	Oakland	5.37	197	1058
19)	Jacksonville	5.32	168	893
20)	Baltimore	5.28	204	1078
21)	Seattle	5.28	170	897
22)	Philadelphia	5.26	162	852
23)	Tampa Bay	5.22	190	992
24)	New York Giants	5.21	194	1010
25)	San Francisco	5.19	195	1013
26)	Los Angeles	5.12	187	958
27)	Denver	4.87	199	970
28)	Houston	4.86	202	981
29)	Pittsburgh	4.78	197	942
30)	New York Jets	4.55	192	874
31)	Green Bay	4.33	175	758
32)	Minnesota	4.01	160	641
	TOTAL	5.54	6128	33971

NFL / FIRST-DOWN PLAYS BY OPPONENTS

Rank	Team	Yds/Play	Plays	Yards
1)	Minnesota	3.89	166	645
2)	Jacksonville	4.45	173	770
3)	Los Angeles	4.57	204	932
4)	Arizona	4.58	189	866
5)	Denver	4.58	190	871
6)	Seattle	5.03	167	840
7)	Baltimore	5.03	175	881
8)	New England	5.11	199	1016
9)	San Diego	5.16	208	1073
10)	Tennessee	5.23	185	967
11)	Kansas City	5.28	169	893
12)	Chicago	5.38	206	1108
13)	New York Jets	5.38	198	1065
14)	Philadelphia	5.42	161	872
15)	Atlanta	5.52	215	1186
16)	Cincinnati	5.57	192	1070
17)	Miami	5.64	210	1184
18)	Green Bay	5.64	154	869
19)	Washington	5.66	199	1127
20)	Houston	5.71	188	1073
21)	Indianapolis	5.81	220	1278
22)	New York Giants	5.86	210	1231
23)	Buffalo	5.97	208	1241
24)	Cleveland	6.05	209	1264
25)	Pittsburgh	6.10	202	1233
26)	San Francisco	6.11	218	1331
27)	Tampa Bay	6.11	171	1045
28)	Dallas	6.11	169	1033
29)	Carolina	6.14	176	1081
30)	Detroit	6.28	197	1238
31)	New Orleans	6.31	188	1186
32)	Oakland	7.08	212	1502
	TOTAL	5.54	6128	33971

NFL / KICKOFFS (Receiving Team)

	Team		AdjKO	TB	TB%	EZ	EZ%			Avg.Start
1)	Philadelphia	23	21		57.1	18	78.3	1	1	31.6
2)	Minnesota	23	20	10	50.0	14	60.9	0	1	26.9
3)	Washington	36	35	25	71.4	27	75.0	1	1	26.3
4)	New York Jets	37	35	21	60.0	28	75.7	0	4	26.0
5)	New York Giants	37	37	26	70.3	34	91.9	0	2	25.7
6)	Baltimore	30	30	20	66.7	29	96.7	0	3	25.7
7)	Dallas	26	23	16	69.6	17	65.4	0	0	25.6
8)	Indianapolis	45	43	26	60.5	34	75.6	1	2	25.5
9)	Green Bay	31	31	21	67.7	24	77.4	1	3	25.3
10)	Arizona	31	30	18	60.0	22	71.0	0	7	25.0
11)	Tennessee	38	35	20	57.1	23	60.5	2	2	24.9
12)	Atlanta	41	39	27	69.2	31	75.6	0	3	24.8
13)	Carolina	36	35	21	60.0	26	72.2	0	5	24.7
14)	Buffalo	34	34	18	52.9	25	73.5	0	3	24.6
15)	Seattle	23	22	10	45.5	14	60.9	0	3	24.6
16)	San Francisco	45	42	31	73.8	37	82.2	0	5	24.4
17)	Oakland	40	39	24	61.5	29	72.5	2	6	24.3
18)	Pittsburgh	35	35	23	65.7	29	82.9	0	4	24.2
19)	Jacksonville	37	37	19	51.4	25	67.6	0	6	24.1
20)	Denver	32	32	23	71.9	31	96.9	0	5	24.1
21)	New England	28	27	18	66.7	23	82.1	0	4	24.0
22)	Houston	37	34	19	55.9	26	70.3	1	6	23.8
23)	Chicago	41	39	23	59.0	28	68.3	0	6	23.6
24)	Miami	37	35	22	62.9	30	81.1	0	6	23.6
25)	Los Angeles	32	32	18	56.3	26	81.3	0	5	23.5
26)	Cleveland	38	38	26	68.4	27	71.1	0	6	23.5
27)	Kansas City	28	27	12	44.4	21	75.0	1	6	23.4
28)	New Orleans	39	39	27	69.2	31	79.5	0	6	23.4
29)	Tampa Bay	34	34	27	79.4	30	88.2	0	5	23.4
30)	Cincinnati	35	35	22	62.9	29	82.9	0	5	23.3
31)	San Diego	40	36	22	61.1	29	72.5	1	6	23.3
32)	Detroit	36	36	22	61.1	32	88.9	0	8	23.0
	Totals	1105	1067	669	62.7	849	79.6	11	135	24.6

Note: Average opponent drive start DOES NOT include onside kicks or kickoffs at the end of a half unless either kickoff is returned for a touchdown. All other kickoffs (returned kickoffs, fair catches, touchback and kickoffs out of bounds) are included. Kickoffs resulting in the kicking team retaining possession are not included.

ADJ KO: Adjusted kickoffs are used to compute the Avg. Team Drive Start. 120: The number of drives that start inside (not including) the 20 yd line.

NFL / KICKOFFS (Kicking Team)

Rank	Team	TotKO	AdjKO	тв	TB%	EZ	EZ%	ов	120	Avg.Start
1)	Philadelphia	35	34	22	64.7	26	74.3	0	6	22.7
2)	New England	37	35	19	54.3	25	67.6	0	7	22.8
3)	Atlanta	48	48	32	66.7	42	87.5	0	10	22.9
4)	Buffalo	39	36	15	41.7	25	64.1	0	11	23.5
4t)	Los Angeles	30	30	21	70.0	27	90.0	0	4	23.5
6)	Houston	33	32	4	12.5	15	45.5	1	6	23.6
7)	Denver	40	36	24	66.7	25	62.5	0	5	23.6
8)	Chicago	28	27	12	44.4	24	85.7	0	6	23.7
9)	New York Jets	31	30	17	56.7	24	77.4	0	5	23.8
10)	Miami	31	31	19	61.3	22	71.0	0	5	23.9
11)	Tampa Bay	27	27	20	74.1	26	96.3	0	4	24.0
12)	Carolina	35	34	24	70.6	27	77.1	0	4	24.0
13)	Pittsburgh	35	33	25	75.8	31	88.6	0	2	24.1
14)	Indianapolis	45	44	31	70.5	37	82.2	0	5	24.2
15)	Detroit	37	35	26	74.3	31	83.8	1	5	24.2
16)	Dallas	35	34	22	64.7	30	85.7	0	3	24.3
17)	Arizona	34	33	24	72.7	30	88.2	0	3	24.4
18)	San Diego	47	47	37	78.7	42	89.4	0	3	24.5
19)	Oakland	38	38	19	50.0	24	63.2	0	6	24.6
20)	New Orleans	34	33	21	63.6	24	70.6	1	4	24.7
21)	Baltimore	33	33	20	60.6	23	69.7	0	3	24.9
22)	Seattle	29	29	22	75.9	27	93.1	0	1	25.1
23)	Cincinnati	33	32	17	53.1	26	78.8	0	6	25.3
24)	Jacksonville	28	25	22	88.0	23	82.1	2	1	25.3
25)	San Francisco	33	31	15	48.4	19	57.6	0	4	25.5
26)	Green Bay	32	31	16	51.6	25	78.1	0	4	25.5
27)	New York Giants	32	30	19	63.3	20	62.5	1	2	25.9
28)	Cleveland	33	31	22	71.0	27	81.8	1	1	25.9
29)	Tennessee	34	32	22	68.8	27	79.4	2	2	26.2
30)	Washington	38	38	30	78.9	33	86.8	0	2	26.4
31)	Kansas City	31	29	16	55.2	22	71.0	1	3	27.5
32)	Minnesota	30	29	14	48.3	20	66.7	1	2	27.6
	Totals	1105	1067	669	62.7	849	79.6	11	135	24.6

Note: Average team drive start DOES NOT include onside kicks or kickoffs at the end of a half unless either kickoff is returned for a touchdown. All other kickoffs (returned kickoffs, fair catches, touchback and kickoffs out of bounds) are included. Kickoffs resulting in the kicking team retaining possession are not included.

ADJ KO: Adjusted kickoffs are used to compute the Avg. Team Drive Start. I20: The number of drives that start inside (not including) the 20 yd line.

NFL / SINGLE-GAME HIGHS / PLAYERS

Most Points-- 18, Gordon, S.D. at Atl., 10/23 (OT), (3 td, 0 fg, 0 xp, 0 2pt) Most Points-- 18, (7 times in Non-Overtime Games) Passing Yards-- 503, Ryan, Atl. vs. Car., 10/2, (28-37, 503, 4 td, 1 int) Longest Pass-- 98, Brees, N.O. vs. Oak., 9/11, (to Cooks, Brandin, td) Passing Touchdowns-- 5, Roethlisberger, Pitt. vs. K.C., 10/2, (22-27, 300, 5 td, 0 int) Rushing Yards-- 214, Ajayi, Miami vs. Buff., 10/23, (28-214, 1 td) Rushing Attempts-- 33, D. Johnson, Ariz. vs. Sea., 10/23 (OT), (33-113, 0 td) Rushing Attempts-- 32, D. Williams, Pitt. vs. Cin., 9/18, (32-94, 0 td) Longest Rush-- 85, Crowell, Clev. vs. Balt., 9/18, td Receptions-- 13, Adams, G.B. vs. Chi., 10/20, (13-132, 2 td) Receiving Yards-- 300, J. Jones, Atl. vs. Car., 10/2, (12-300, 1 td) Kickoff Return Yards-- 130, Ginn, Car. vs. S.F., 9/18, (6-130, 0 td) Kickoff Returns-- 6, Ginn, Car. vs. S.F., 9/18, (6-130, 0 td) Longest Kickoff Return-- 98, Huff, Phil. vs. Minn., 10/23, td Punt Return Yards-- 100, Roberts, Det. at Chi., 10/2, (2-100, 0 fc, 1 td) Punt Return Yards-- 100, Sherels, Minn. vs. Hou., 10/9, (4-100, 1 fc, 1 td) Punt Returns-- 5, B. Golden, Ariz. vs. Sea., 10/23 (OT), (5-20, 0 fc, 0 td) Punt Returns-- 5, (5 times in Non-Overtime Games) Longest Punt Return-- 85, Roberts, Det. at Chi., 10/2, td Longest Punt Return-- 85, Crowder, Wash. at Balt., 10/9, td Interceptions -- 2, (13 times in Non-Overtime Games) Longest Interception Return-- 90, D. Jones, Atl. at N.O., 9/26, td Sacks-- 3.5, Beasley, Atl. at Denv., 10/9 Scrimmage Yards-- 300, J. Jones, Atl. vs. Car., 10/2, (Rush 0-0, Rec 12-300) Longest Punt-- 78, Nortman, Jax vs. Ind., 10/2 Punts-- 10, Hekker, L.A. at S.F., 9/12, (10-431, 43.1) Field Goals Made-- 5, (3 times in Non-Overtime Games) Longest Field Goal -- 60, Catanzaro, Ariz. at Buff., 9/25

300-Yard Passing Games

503, Ryan, ATL vs. CAR 10/02 (28-37, 4 TD) 465, Brees, NO vs. CAR 10/16 (34-49, 4 TD) 423, Brees, NO vs. OAK 09/11 (28-42, 4 TD) 406, Brady, NE at CLE 10/09 (28-40, 3 TD) 405, Winston, TB vs. LA 09/25 (36-58, 3 TD) 403, Manning, NYG vs. BAL 10/16 (32-46, 3 TD) 397, Hoyer, CHI at IND 10/09 (33-43, 2 TD) 396, Ryan, ATL at OAK 09/18 (26-34, 3 TD) 387, Tannehill, MIA at NE 09/18 (32-45, 2 TD) 385, Luck, IND vs. DET 09/11 (31-47, 4 TD) 385, Stafford, DET at GB 09/25 (28-41, 3 TD) 380, Roethlisberger, PIT vs. NYJ 10/09 (34-47, 4 TD) 376, Brady, NE vs. CIN 10/16 (29-35, 3 TD) 376, Brees, NO vs. ATL 09/26 (36-54, 3 TD) 374, Fitzpatrick, NYJ at BUF 09/15 (24-34, 1 TD) 371, Rivers, SD at ATL 10/23 (ot) (27-44, 1 TD) 368, Manning, NYG vs. NO 09/18 (32-41, 0 TD) 367, Brees, NO at KC 10/23 (37-48, 3 TD) 366, Dalton, CIN at PIT 09/18 (31-54, 1 TD) 366, Dalton, CIN at NYJ 09/11 (23-30, 1 TD) 364, Cousins, WAS vs. DAL 09/18 (28-46, 1 TD) 363, A. Smith, KC vs. SD 09/11 (ot) (34-48, 2 TD) 359, Rivers, SD at OAK 10/09 (21-30, 4 TD) 353, Newton, CAR vs. SF 09/18 (24-40, 4 TD) 353, Luck, IND at TEN 10/23 (27-39, 3 TD) 350, Manning, NYG vs. WAS 09/25 (25-38, 1 TD) 342, Palmer, ARI vs. SEA 10/23 (ot) (29-49, 0 TD) 340, Stafford, DET at IND 09/11 (31-39, 3 TD) 336, Kessler, CLE at TEN 10/16 (26-41, 2 TD) 335, Ryan, ATL at SEA 10/16 (27-42, 3 TD) 334, Ryan, ATL vs. TB 09/11 (27-39, 2 TD) 331, Luck, IND vs. SD 09/25 (24-37, 1 TD) 329, Cousins, WAS vs. PIT 09/12 (30-43, 0 TD) 329, Bortles, JAX at SD 09/18 (31-50, 2 TD) 326, A. Rodgers, GB vs. CHI 10/20 (39-56, 3 TD) 326, Rivers, SD at IND 09/25 (26-39, 0 TD) 322, Luck, IND vs. CHI 10/09 (28-39, 2 TD) 322, Newton, CAR at NO 10/16 (27-47, 2 TD) 321, Rivers, SD vs. NO 10/02 (28-43, 2 TD) 321, Keenum, LA at DET 10/16 (27-32, 3 TD) 320, Bortles, JAX vs. GB 09/11 (24-39, 1 TD) 319, Tannehill, MIA vs. CLE 09/25 (ot) (25-39, 3 TD) 319, Carr, OAK at NO 09/11 (24-38, 1 TD) 317, Hoyer, CHI at DAL 09/25 (30-49, 2 TD) 317, Carr, OAK vs. SD 10/09 (25-40, 2 TD) 312, Siemian, DEN at CIN 09/25 (23-35, 4 TD) 309, Wilson, SEA at NYJ 10/02 (23-32, 3 TD) 308, Dalton, CIN vs. CLE 10/23 (19-28, 2 TD) 307, Flacco, BAL at NYG 10/16 (26-48, 0 TD) 304, Palmer, ARI vs. TB 09/18 (17-30, 3 TD) 302, Hoyer, CHI vs. JAX 10/16 (30-49, 0 TD) 302, Hoyer, CHI vs. DET 10/02 (28-36, 2 TD) 302, Flacco, BAL at CLE 09/18 (25-45, 2 TD) 301, Cousins, WAS at DET 10/23 (30-39, 1 TD) 301, Wentz, PHI vs. PIT 09/25 (23-31, 2 TD) 300, Roethlisberger, PIT at WAS 09/12 (27-37, 3 TD) 300, Roethlisberger, PIT vs. KC 10/02 (22-27, 5 TD)

100-Yard Receiving Games

300, J. Jones, ATL vs. CAR 10/02 (12 rec., 1 TD) 222, Beckham, NYG vs. BAL 10/16 (8 rec., 2 TD) 205, M. Jones, DET at GB 09/25 (6 rec., 2 TD) 182, Diggs, MIN vs. GB 09/18 (9 rec., 1 TD) 181, Olsen, CAR vs. TB 10/10 (9 rec., 0 TD) 180, Green, CIN at NYJ 09/11 (12 rec., 1 TD) 174, J. Jones, ATL vs. SD 10/23 (ot) (9 rec., 0 TD) 174, Hilton, IND vs. SD 09/25 (8 rec., 1 TD) 173, Cooks, NO vs. CAR 10/16 (7 rec., 1 TD) 173, Green, CIN vs. MIA 09/29 (10 rec., 1 TD) 172, Snead, NO vs. OAK 09/11 (9 rec., 1 TD) 171, Hilton, IND vs. CHI 10/09 (10 rec., 1 TD) 169, Green, CIN vs. CLE 10/23 (8 rec., 1 TD) 165, Tate, DET vs. LA 10/16 (8 rec., 1 TD) 164, Baldwin, SEA vs. SF 09/25 (8 rec., 1 TD) 162, R. Gronkowski, NE vs. CIN 10/16 (7 rec., 1 TD) 162, R. GIOINNWERT, NE VS. CH. 12, 12 (10 rec., 0 TD) 144, Pryor, CLE at MIA 09/25 (ot) (8 rec., 0 TD) 143, Cooks, NO vs. OAK 09/11 (6 rec., 2 TD) 140, Ty. Williams, SD at ATL 10/23 (ot) (7 rec., 0 TD) 140, Brown, PIT at PHI 09/25 (12 rec., 0 TD) 139, Coates, PIT vs. NYJ 10/09 (6 rec., 2 TD) 139, J. Jones, ATL at SEA 10/16 (7 rec., 1 TD) 138, Cooper, OAK vs. SD 10/09 (6 rec., 1 TD) 137, Cooper, OAK at NO 09/11 (6 rec., 0 TD) 136, Britt, LA at DET 10/16 (7 rec., 2 TD) 135, Landry, MIA at NE 09/18 (10 rec., 0 TD) 133, Hilton, IND at TEN 10/23 (7 rec., 1 TD) 133, Wright, TEN vs. CLE 10/16 (8 rec., 1 TD) 132, Coleman, ATL at DEN 10/09 (4 rec., 1 TD) 132, Evans, TB vs. LA 09/25 (10 rec., 1 TD) 132, Adams, GB vs. CHI 10/20 (13 rec., 2 TD) 130, Michael Thomas, NO at KC 10/23 (10 rec., 0 TD) 130, Meredith, CHI at IND 10/09 (9 rec., 1 TD) 129, Cooper, OAK vs. KC 10/16 (10 rec., 0 TD) 129, Ware, KC vs. SD 09/11 (ot) (7 rec., 0 TD) 128, Sproles, PHI vs. PIT 09/25 (6 rec., 1 TD) 127, Thielen, MIN vs. HOU 10/09 (7 rec., 1 TD) 126, Brown, PIT at WAS 09/12 (8 rec., 2 TD) 126, Decker, NYJ at BUF 09/15 (6 rec., 1 TD) 122, Olsen, CAR vs. SF 09/18 (5 rec., 1 TD) 121, Beckham, NYG vs. WAS 09/25 (7 rec., 0 TD)

120, Inman, SD vs. NO 10/02 (7 rec., 1 TD) 120, Wallace, BAL at NYJ 10/23 (10 rec., 0 TD) 120, Landry, MIA vs. CLE 09/25 (ot) (7 rec., 1 TD) 118, M. Jones, DET vs. TEN 09/18 (8 rec., 0 TD) 117, Sanders, DEN at CIN 09/25 (9 rec., 2 TD) 117, Ty. Williams, SD at OAK 10/09 (5 rec., 1 TD) 117, Benjamin, SD at OAK 10/09 (7 rec., 0 TD) 117, Shepard, NYG vs. NO 09/18 (8 rec., 0 TD) 115, Benjamin, SD vs. JAX 09/18 (6 rec., 2 TD) 114, B. Marshall, NYJ at PIT 10/09 (8 rec., 1 TD) 114, Matthews, PHI vs. CLE 09/11 (7 rec., 1 TD) 114, Bennett, NE vs. MIA 09/18 (5 rec., 1 TD) 114, Hogan, NE at CLE 10/09 (4 rec., 0 TD) 113, Graham, SEA at NYJ 10/02 (6 rec., 0 TD) 113, Hopkins, HOU vs. KC 09/18 (7 rec., 1 TD) 113, Meredith, CHI vs. JAX 10/16 (11 rec., 0 TD) 112, Goodwin, BUF vs. NYJ 09/15 (2 rec., 1 TD) 111, S. Smith, BAL vs. OAK 10/02 (8 rec., 1 TD) 111, Royal, CHI vs. DET 10/02 (7 rec., 1 TD) 109, Bennett, NE vs. BUF 10/02 (5 rec., 0 TD) 109, R. Gronkowski, NE at CLE 10/09 (5 rec., 0 TD) 109, Fleener, NO vs. ATL 09/26 (7 rec., 1 TD) 108, Crowder, WAS at DET 10/23 (7 rec., 0 TD) 108, Cobb, GB vs. NYG 10/09 (9 rec., 0 TD) 108, Benjamin, CAR vs. SF 09/18 (7 rec., 2 TD) 107, Fuller, HOU vs. CHI 09/11 (5 rec., 1 TD) 107, Lee, JAX vs. OAK 10/23 (7 rec., 0 TD) 106, J. Jones, ATL at OAK 09/18 (5 rec., 1 TD) 106, Parker, MIA at NE 09/18 (8 rec., 0 TD) 106, Brown, PIT vs. NE 10/23 (7 rec., 0 TD) 105, Jeffery, CHI at HOU 09/11 (4 rec., 0 TD) 104, C. Coleman, CLE vs. BAL 09/18 (5 rec., 2 TD) 104, Fuller, HOU vs. KC 09/18 (4 rec., 0 TD) 103, Diggs, MIN at TEN 09/11 (7 rec., 0 TD) 102, D. Jackson, WAS vs. PIT 09/12 (6 rec., 0 TD) 102, Pitta, BAL at CLE 09/18 (9 rec., 0 TD) 102, Kerley, SF vs. ARI 10/06 (8 rec., 1 TD) 102, Crabtree, OAK at TEN 09/25 (8 rec., 0 TD) 102, Bryant, DAL at WAS 09/18 (7 rec., 0 TD) 101, Nelson, GB vs. DET 09/25 (6 rec., 2 TD) 101, B. Marshall, NYJ at BUF 09/15 (6 rec., 0 TD) 100, Humphries, TB vs. LA 09/25 (9 rec., 0 TD) 100, Thomas, DEN at CIN 09/25 (6 rec., 1 TD) 100, Graham, SEA vs. SF 09/25 (6 rec., 1 TD) 100, Stills, MIA vs. BUF 10/23 (5 rec., 1 TD) 100, Bernard, CIN at PIT 09/18 (9 rec., 1 TD)

100-Yard Rushing Games

214, Ajayi, MIA vs. BUF 10/23 (28 att., 1 TD) 204, Ajayi, MIA vs. PIT 10/16 (25 att., 2 TD) 168, Hill, CIN vs. CLE 10/23 (9 att., 1 TD) 157, Elliott, DAL at GB 10/16 (28 att., 0 TD) 157, D. Johnson, ARI at SF 10/06 (27 att., 2 TD) 154, Rodgers, TB at SF 10/23 (26 att., 0 TD) 152, Freeman, ATL at NO 09/26 (14 att., 0 TD) 150, McCoy, BUF at LA 10/09 (18 att., 0 TD) 149, L. Miller, HOU vs. IND 10/16 (ot) (24 att., 1 TD) 144, Bell, PIT vs. KC 10/02 (18 att., 0 TD) 143, D. Williams, PIT at WAS 09/12 (26 att., 2 TD) 140, Elliott, DAL vs. CHI 09/25 (30 att., 0 TD) 140, McCoy, BUF vs. SF 10/16 (19 att., 3 TD) 138, Elliott, DAL at SF 10/02 (23 att., 1 TD) 135, Jones, WAS vs. PHI 10/16 (16 att., 1 TD) 134, Elliott, DAL vs. CIN 10/09 (15 att., 2 TD) 133, Crowell, CLE vs. BAL 09/18 (18 att., 1 TD) 131, Ware, KC at OAK 10/16 (24 att., 1 TD) 127, Blount, NE at PIT 10/23 (24 att., 2 TD) 123, Blount, NE vs. MIA 09/18 (29 att., 1 TD) 121, Murray, TEN at MIA 10/09 (27 att., 0 TD) 120, Crowell, CLE at WAS 10/02 (16 att., 1 TD) 118, Howard, CHI at IND 10/09 (16 att., 0 TD) 117, Jones, WAS vs. CLE 10/02 (22 att., 1 TD) 114, Murray, TEN vs. OAK 09/25 (16 att., 1 TD) 113, D. Johnson, ARI vs. SEA 10/23 (ot) (33 att., 0 TD) 113, West, BAL vs. OAK 10/02 (21 att., 1 TD) 111, Howard, CHI vs. DET 10/02 (23 att., 0 TD) 111, D. Johnson, ARI vs. NYJ 10/17 (22 att., 3 TD) 110, McCoy, BUF vs. ARI 09/25 (17 att., 2 TD) 107, C. Anderson, DEN vs. HOU 10/24 (16 att., 1 TD) 107, Murray, TEN vs. IND 10/23 (25 att., 1 TD) 106, Michael, SEA vs. SF 09/25 (20 att., 2 TD) 106, L. Miller, HOU vs. CHI 09/11 (28 att., 0 TD) 106, Gore, IND at HOU 10/16 (ot) (22 att., 0 TD) $\,$ 105, Blount, NE vs. HOU 09/22 (24 att., 2 TD) 104, Hogan, CLE at CIN 10/23 (7 att., 1 TD) 103, Lacy, GB vs. DET 09/25 (17 att., 0 TD) 103, Hyde, SF at SEA 09/25 (21 att., 2 TD) 102, Gordon, SD vs. JAX 09/18 (24 att., 1 TD) 101, Rodgers, TB at CAR 10/10 (30 att., 0 TD) 100, Forte, NYJ at BUF 09/15 (30 att., 3 TD) $\,$ 100, Whittaker, CAR vs. SF 09/18 (16 att., 0 TD) 100, Forte, NYJ vs. BAL 10/23 (30 att., 1 TD)

NFL / LEADING PASSERS									
			Pct		Avg	Pct		Pct	Rating
Player, Team	Att	Comp	Comp	Yds	Gain TD	- 5	int	Int	Points
Brady, N.E.	101		75.2		9.94 8		0		132.6
Ryan, Atl.	244		67.6		9.62 16		4		113.6
Stafford, Det.	241	164		1914	7.94 15		4		105.7
Brees, N.O.	273		68.5		7.70 17		5		104.4
*Prescott, Dal.	182	125		1486	8.16 7	3.8 47	1	0.5	103.9
Rivers, S.D.	245	162	66.1	2018	8.24 13	5.3 59	4		102.4
Dalton, Cin.	246	166	67.5	2065	8.39 8	3.3 54t	2		100.7
Bradford, Min.	166	112	67.5	1214	7.31 7	4.2 46	1	0.6	100.3
Roethlisberger, Pit.	226	145	64.2	1685	7.46 16	7.1 72t	6	2.7	99.2
Luck, Ind.	276	179	64.9	2074	7.51 14	5.1 64t	4	1.4	98.3
Hoyer, Chi.	200	134	67.0	1445	7.22 6	3.0 64	0	0.0	98.0
Carr, Oak.	264	174	65.9	1808	6.85 13	4.9 64t	3	1.1	97.2
A. Smith, K.C.	214	145	67.8	1511	7.06 7	3.3 46t	2	0.9	95.0
*Kessler, Cle.	133	89	66.9	947	7.12 4	3.0 43	1	0.8	94.4
Wilson, Sea.	207	136	65.7	1559	7.53 5	2.4 59	1	0.5	94.3
*Wentz, Phi.	185	118	63.8	1324	7.16 8	4.3 73t	3	1.6	92.7
Cousins, Was.	265	177		1996	7.53 10	3.8 57	6	2.3	92.3
Taylor, Buf.	192	116	60.4	1297	6.76 9	4.7 84t	2	1.0	91.9
Siemian, Den.	176	112	63.6	1211	6.88 8	4.5 55t	3	1.7	91.8
A. Rodgers, G.B.	237	148	62.4	1496	6.31 13	5.5 49	4	1.7	91.7
Mariota, Ten.	226	139	61.5	1604	7.10 12	5.3 60	6	2.7	89.5
Tannehill, Mia.	213	139	65.3	1728	8.11 7	3.3 74t	7	3.3	87.5
Manning, NY-G	270	175	64.8	1984	7.35 8	3.0 75t	6	2.2	87.3
Palmer, Ariz	236	142	60.2	1705	7.22 7	3.0 58	5	2.1	83.4
Newton, Car.	180	104	57.8	1296	7.20 8	4.4 78t	6	3.3	81.2
Winston, T.B.	237	142	59.9	1596	6.73 12	5.1 45t	9	3.8	81.1
Keenum, L.A.	237	147	62.0	1708	7.21 8	3.4 65t	10	4.2	77.5
Bortles, Jac.	236	141	59.7	1567	6.64 9	3.8 51t	9	3.8	76.4
Flacco, Bal.	308	189	61.4	1837	5.96 5	1.6 70	6	1.9	75.4
Osweiler, Hou.	268	156	58.2	1533	5.72 8	3.0 53	8	3.0	71.9
Gabbert, S.F.	150	87	58.0	890	5.93 5	3.3 75t	6	4.0	69.6
Fitzpatrick, NY-J	237	136	57.4	1561	6.59 6	2.5 41	11	4.6	66.4

NFL / LEADING PASSERS,	RANKS								
			Pct		Avg	Pct		Pct	Rating
Player, Team	Att	Comp	Comp	Yds	Gain TD	TD Lon	g Int	Int	Points
Brady, N.E.	32	32	1	30	1 14t	1	1t	1t	1
Ryan, Atl.	10	8	6	1	2 2t	3	13t	14	2
Stafford, Det.	11	9	4	8	7 4	5	13t	15	3
Brees, N.O.	3	2	3	2	8 1	4	18t	18	4
*Prescott, Dal.	26	24	2	23	5 22t	17	3t	4	5
Rivers, S.D.	9	10	12	5	4 6t	8	13t	13	6
Dalton, Cin.	8	7	7	4	3 14t	24	7t	7	7
Bradford, Min.	29	27t	8	28	14 22t	16	3t	5	8
Roethlisberger, Pit.	18t	14t	18	14	12 2t	2	20t	23t	9
Luck, Ind.	2	3	16	3	11 5	9	13t	11	10
Hoyer, Chi.	23	23	9	24	15 27t	26	1t	1t	11
Carr, Oak.	7	6	13	10	24 6t	11	10t	10	12
A. Smith, K.C.	20	14t	5	21	22 22t	23	7t	8	13
*Kessler, Cle.	31	30	10	31	20 32t	25	3t	6	14
Wilson, Sea.	22	21t	14	19	10 29t	31	3t	3	15
*Wentz, Phi.	25	25	19	25	19 14t	15	10t	12	16
Cousins, Was.	6	4	11	6	9 11	19	20t	22	17
Taylor, Buf.	24	26	25	26	25 12t	12	7t	9	18
Siemian, Den.	28	27t	20	29	23 14t	13	10t	17	19
A. Rodgers, G.B.	12t	12	21	22	29 6t	6	13t	16	20
Mariota, Ten.	18t	19t	23	15	21 9t	7	20t	23t	21
Tannehill, Mia.	21	19t	15	11	6 22t	22	27	26	22
Manning, NY-G	4	5	17	7	13 14t	29	20t	21	23
Palmer, Ariz	16t	16t	26	13	16 22t	28	18t	20	24
Newton, Car.	27	29	31	27	18 14t	14	20t	27	25
Winston, T.B.	12t	16t	27	16	26 9t	10	29t	28	26
Keenum, L.A.	12t	13	22	12	17 14t	20	31	31	27
Bortles, Jac.	16t	18	28	17	27 12t	18	29t	29	28
Flacco, Bal.	1	1	24	9	30 29t	32	20t	19	29
Osweiler, Hou.	5	11	29	20	32 14t	27	28	25	30
Gabbert, S.F.	30	31	30	32	31 29t	21	20t	30	31
Fitzpatrick, NY-J	12t	21t	32	18	28 27t	30	32	32	32

NFL / FOURTH-QUARTER PASSING LEADERS

NEL	/ FOURTH-QUARTER	PASSING	з Цёл	ADERS								
Rank	Player, Team		Att	Comp	Comp%	Yards	YPA	ΤD	TD%	Int	Int%	Rating
1)	*Lynch, Den.		25	19	76.0	188	7.52	2	8.0	0	0.0	123.4
2)	Bradford, Min.		35	27	77.1	298	8.51	2	5.7	0	0.0	120.9
3)	Siemian, Den.		50	32	64.0	394	7.88	4	8.0	0	0.0	114.9
4)	Brady, N.E.		19	16	84.2	211	11.11	0	0.0	0	0.0	112.9
5)	Luck, Ind.		94	61	64.9	712	7.57	8	8.5	1	1.1	111.7
6)	Carr, Oak.		62	42	67.7	479	7.73	5	8.1	1	1.6	110.9
7)	*Prescott, Dal.		42	28	66.7	335	7.98	2	4.8	0	0.0	106.7
8)	Dalton, Cin.		64	48	75.0	492	7.69	3	4.7	1	1.6	105.7
9)	Roethlisberger,	Pit.	59	41	69.5	404	6.85	4	6.8	1	1.7	104.1
10)	Stafford, Det.		67	47	70.1	547	8.16	4	6.0	2	3.0	102.0
11)	Brees, N.O.		88	61	69.3	677	7.69	6	6.8	3	3.4	100.4
12)	Mariota, Ten.		71	45	63.4	491	6.92	6	8.5	2	2.8	100.1
13)	Hoyer, Chi.		70	48	68.6	509	7.27	2	2.9	0	0.0	99.0
14)	Wilson, Sea.		59	38	64.4	434	7.36	2	3.4	0	0.0	97.7
15)	A. Rodgers, G.B	•	49	32	65.3	342	6.98	3	6.1	1	2.0	
16)	A. Smith, K.C.		57	38	66.7	378	6.63	3	5.3	1	1.8	
17)	Manning, NY-G		85	56	65.9	720	8.47	3	3.5	2	2.4	94.2
18)	Rivers, S.D.		63	43	68.3	468	7.43	2	3.2	1	1.6	93.9
19)	Osweiler, Hou.		79	48	60.8	445	5.63	4	5.1	0	0.0	93.1
20)	Taylor, Buf.		42	24	57.1	267	6.36	3	7.1	1	2.4	
21)	Bortles, Jac.		88	55	62.5	621	7.06	5	5.7	3	3.4	
22)	Tannehill, Mia.		57	37	64.9	459	8.05	3	5.3	3	5.3	
23)	Cousins, Was.		65	41	63.1	497	7.65	2	3.1	2	3.1	
24)	Anderson, Car.		27	20	74.1	216	8.00	2	7.4	3	11.1	
25)	Newton, Car.		50	30	60.0	388	7.76	2	4.0	2	4.0	
26)	Ryan, Atl.		46	24	52.2	411	8.93	2	4.3	2	4.3	
27)	Winston, T.B.		76	42	55.3	439	5.78	2	2.6	1	1.3	
28)	*Brissett, N.E.		19	11	57.9	113	5.95	0	0.0	0	0.0	75.1
29)	*Kessler, Cle.		47	26	55.3	312	6.64	1	2.1	1	2.1	74.1
30)	*Wentz, Phi.		37	23	62.2		7.08		0.0	1	2.7	
31)	Palmer, Ariz		54	34	63.0	391	7.24	2	3.7	4	7.4	
32)	Flacco, Bal.		89	48	53.9	408	4.58	1	1.1	2	2.2	
33)	Gabbert, S.F.		47	26	55.3	316	6.72	2	4.3	4	8.5	
34)	L. Jones, Pit.		20	9	45.0	54	2.70	0	0.0	0	0.0	
35)	Keenum, L.A.		69	35	50.7	387	5.61	3	4.3	5	7.2	
36)	Kaepernick, S.F		23	9		64	2.78	0	0.0	0	0.0	
37)	Fitzpatrick, NY	-J	63	30		356	5.65	0	0.0	8	12.7	
38)	Stanton, Ariz		20	8	40.0	85	4.25	0	0.0	2	10.0	13.5

NFL / THIRD-DOWN PASSING LEADERS

Rank	Player, Team	Att	Comp	Comp%	Yards	YPA	TD	TD%	Int	Int%	Rating
1)	Roethlisberger, Pit.	57	34	59.6	555	9.74	6	10.5	1	1.8	120.1
2)	Brees, N.O.	63	45	71.4	555	8.81	5	7.9	1	1.6	118.2
3)	Ryan, Atl.	54	35	64.8	403	7.46	3	5.6	0	0.0	105.7
4)	Siemian, Den.	42	25	59.5	305	7.26	4	9.5	1	2.4	103.8
5)	A. Rodgers, G.B.	65	41	63.1	482	7.42	6	9.2	3	4.6	97.1
6)	*Prescott, Dal.	52	38	73.1	439	8.44	1	1.9	1	1.9	96.6
7)	Bradford, Min.	55	39	70.9	401	7.29	2	3.6	1	1.8	96.1
8)	Keenum, L.A.	70	43	61.4	511	7.30	5	7.1	2	2.9	95.6
9)	Carr, Oak.	76	46	60.5	501	6.59	3	3.9	0	0.0	93.1
10)	*Kessler, Cle.	38	26	68.4	229	6.03	1	2.6	0	0.0	93.0
11)	Stafford, Det.	60	40	66.7	531	8.85	2	3.3	2	3.3	91.7
12)	Taylor, Buf.	54	30	55.6	434	8.04	4	7.4	2	3.7	91.1
13)	Hoyer, Chi.	49	30	61.2	352	7.18	1	2.0	0	0.0	89.8
14)	*Wentz, Phi.	48	27	56.3	396	8.25	2	4.2	1	2.1	88.5
15)	Cousins, Was.	66	42	63.6	469	7.11	3	4.5	2	3.0	87.2
16)	Dalton, Cin.	68	41	60.3	498	7.32	2	2.9	1	1.5	86.5
17)	Tannehill, Mia.	64	37	57.8	481	7.52	2	3.1	1	1.6	85.5
18)	Palmer, Ariz	61	39	63.9	460	7.54	1	1.6	1	1.6	85.4
19)	Mariota, Ten.	71	41	57.7	504	7.10	3	4.2	2	2.8	82.1
20)	Luck, Ind.	64	34	53.1	414	6.47	4	6.3	2	3.1	81.1
21)	Winston, T.B.	63	37	58.7	416	6.60	4	6.3	3	4.8	79.9
22)	Rivers, S.D.	64	38	59.4	435	6.80	1	1.6	1	1.6	78.6
23)	Flacco, Bal.	89	50	56.2	569	6.39	1	1.1	1	1.1	74.6
24)	Manning, NY-G	71	37	52.1	454	6.39	3	4.2	2	2.8	74.5
25)	A. Smith, K.C.	51	29	56.9	262	5.14	0	0.0	0	0.0	70.9
26)	Wilson, Sea.	56	29	51.8	379	6.77	0	0.0	1	1.8	66.0
27)	Gabbert, S.F.	47	25	53.2	168	3.57	3	6.4	2	4.3	64.8
28)	Osweiler, Hou.	73	37	50.7	397	5.44	2	2.7	2	2.7	64.7
29)	Newton, Car.	51	26	51.0	363	7.12	1	2.0	2	3.9	64.4
30)	Fitzpatrick, NY-J	66	36	54.5	437	6.62	0	0.0	3	4.5	56.2
31)	Bortles, Jac.	61	30	49.2	360	5.90	1	1.6	6	9.8	33.5

NFL	/ LEADING RUSHERS					
	Player, Team	Att	Yards	Avq	Long	ΤD
1)	*Elliott, Dal.	137	703		60t	5
2)	D. Johnson, Ariz	146	681	4.7	58t	8
3)	Murray, Ten.	139		4.6	67	5
4)	McCoy, Buf.	112		5.3		6
5)	L. Miller, Hou.	136		4.3		1
6)	Blount, N.E.	143		4.0		8
7)	Ajayi, Mia.	84		6.4	62t	5
8)	Freeman, Atl.	105	508		48	2
9t)	Crowell, Cle.	95	495			4
9t)	Gore, Ind.	117	495			2
11)	Ware, K.C.	95	495			2
		138	492		48	8
12)	Gordon, S.D.	138	461		48 28	8 4
	Forte, NY-J					
13t)		99		4.6		3
15)		84	439			4
16)	C. Anderson, Den.	110	437			4
17)	Hyde, S.F.	109		3.9		6
	West, Bal.	96		4.4		3
19)	Michael, Sea.	97		4.2		
20)	Gurley, L.A.	134	403		16	3
21)	Lacy, G.B.	71	360		31	0
22)	*Howard, Chi.	73		4.8	57	1
23)	Bell, Pit.	69	344	5.0	44	0
24)	Ingram, N.O.	86	334		17	1
25)	Rodgers, T.B.	69	324	4 7	45	0
237	nougers, r.D.	09	324	4.7	45	0
26)	D. Williams, Pit.	74	324 275	4.7 3.7	45 17	3
,	2	74 41	275 271			3 2
26) 27)	D. Williams, Pit.	74 41 67	275 271	3.7	17 49	3 2
26) 27)	D. Williams, Pit. Taylor, Buf. (QB)	74 41	275 271 262	3.7 6.6	17 49 30	3 2
26) 27) 28)	D. Williams, Pit. Taylor, Buf. (QB) Mathews, Phi.	74 41 67	275 271 262 247 244	3.7 6.6 3.9	17 49 30	3 2 3
26) 27) 28) 29)	D. Williams, Pit. Taylor, Buf. (QB) Mathews, Phi. Bernard, Cin. *Booker, Den. *Washington, Oak.	74 41 67 66 51 47	275 271 262 247 244 235	3.7 6.6 3.9 3.7 4.8 5.0	17 49 30 17 17 30	3 2 3 1 1 0
26) 27) 28) 29) 30)	D. Williams, Pit. Taylor, Buf. (QB) Mathews, Phi. Bernard, Cin. *Booker, Den.	74 41 67 66 51	275 271 262 247 244 235	3.7 6.6 3.9 3.7 4.8	17 49 30 17 17 30	3 2 3 1 1 0
26) 27) 28) 29) 30) 31)	D. Williams, Pit. Taylor, Buf. (QB) Mathews, Phi. Bernard, Cin. *Booker, Den. *Washington, Oak.	74 41 67 66 51 47	275 271 262 247 244 235	3.7 6.6 3.9 3.7 4.8 5.0 4.0	17 49 30 17 17 30	3 2 3 1 1 0 5
26) 27) 28) 29) 30) 31) 32)	D. Williams, Pit. Taylor, Buf. (QB) Mathews, Phi. Bernard, Cin. *Booker, Den. *Washington, Oak. Coleman, Atl.	74 41 67 66 51 47 59	275 271 262 247 244 235 234	3.7 6.6 3.9 3.7 4.8 5.0 4.0 4.0	17 49 30 17 17 30 30t 22t	3 2 3 1 1 0 5
26) 27) 28) 29) 30) 31) 32) 33)	D. Williams, Pit. Taylor, Buf. (QB) Mathews, Phi. Bernard, Cin. *Booker, Den. *Washington, Oak. Coleman, Atl. Murray, Oak.	74 41 67 66 51 47 59 58	275 271 262 247 244 235 234 231	3.7 6.6 3.9 3.7 4.8 5.0 4.0 4.0	17 49 30 17 17 30 30t 22t	3 2 3 1 1 0 5 5
26) 27) 28) 29) 30) 31) 32) 33) 34)	D. Williams, Pit. Taylor, Buf. (QB) Mathews, Phi. Bernard, Cin. *Booker, Den. *Washington, Oak. Coleman, Atl. Murray, Oak. McKinnon, Min. Mariota, Ten. (QB)	74 41 66 51 47 59 58 68	275 271 262 247 244 235 234 231 217	3.7 6.6 3.9 3.7 4.8 5.0 4.0 4.0 3.2	17 49 30 17 17 30 30t 22t 25	3 2 1 1 0 5 5 1
26) 27) 28) 29) 30) 31) 32) 33) 34) 35)	D. Williams, Pit. Taylor, Buf. (QB) Mathews, Phi. Bernard, Cin. *Booker, Den. *Washington, Oak. Coleman, Atl. Murray, Oak. McKinnon, Min.	74 41 66 51 47 59 58 68 29	275 271 262 247 244 235 234 231 217 210	3.7 6.6 3.9 3.7 4.8 5.0 4.0 4.0 3.2 7.2 3.3	17 49 30 17 17 30 30t 22t 25 41 15	3 2 1 1 0 5 5 1 1
26) 27) 28) 29) 30) 31) 32) 33) 34) 35) 36)	<pre>D. Williams, Pit. Taylor, Buf. (QB) Mathews, Phi. Bernard, Cin. *Booker, Den. *Washington, Oak. Coleman, Atl. Murray, Oak. McKinnon, Min. Mariota, Ten. (QB) Yeldon, Jac. C. Thompson, Was.</pre>	74 41 66 51 47 59 58 68 29 60	275 271 262 247 244 235 234 231 217 210 200	3.7 6.6 3.9 3.7 4.8 5.0 4.0 4.0 3.2 7.2 3.3 5.1	17 49 30 17 17 30 30t 22t 25 41 15	3 2 1 1 0 5 5 1 1 1
26) 27) 28) 29) 30) 31) 32) 33) 34) 35) 36) 37)	<pre>D. Williams, Pit. Taylor, Buf. (QB) Mathews, Phi. Bernard, Cin. *Booker, Den. *Washington, Oak. Coleman, Atl. Murray, Oak. McKinnon, Min. Mariota, Ten. (QB) Yeldon, Jac. C. Thompson, Was. Whittaker, Car.</pre>	74 41 67 66 51 47 59 58 68 29 60 38	275 271 262 247 244 235 234 231 217 210 200 193	3.7 6.6 3.9 3.7 4.8 5.0 4.0 4.0 3.2 7.2 3.3 5.1 5.6	17 49 30 17 17 30 30t 22t 25 41 15 20 25	3 2 1 1 0 5 5 1 1 1 1
26) 27) 28) 30) 31) 32) 33) 34) 35) 36) 37) 38) 39)	D. Williams, Pit. Taylor, Buf. (QB) Mathews, Phi. Bernard, Cin. *Booker, Den. *Washington, Oak. Coleman, Atl. Murray, Oak. McKinnon, Min. Mariota, Ten. (QB) Yeldon, Jac. C. Thompson, Was. Whittaker, Car. *Richard, Oak.	74 41 66 51 47 59 58 68 29 60 38 33 30	275 271 262 247 244 235 234 231 217 210 200 193 185 183	3.7 6.6 3.9 3.7 4.8 5.0 4.0 4.0 3.2 7.2 3.3 5.1 5.6 6.1	17 49 30 17 17 30 30t 22t 25 41 15 20 25	3 2 3 1 1 0 5 5 1 1 1 1 1 0
26) 27) 28) 29) 30) 31) 32) 33) 34) 35) 36) 37) 38) 39) 40)	D. Williams, Pit. Taylor, Buf. (QB) Mathews, Phi. Bernard, Cin. *Booker, Den. *Washington, Oak. Coleman, Atl. Murray, Oak. McKinnon, Min. Mariota, Ten. (QB) Yeldon, Jac. C. Thompson, Was. Whittaker, Car. *Richard, Oak. D. Johnson, Cle.	74 41 66 51 47 59 58 68 29 60 38 33 30 38	275 271 262 247 244 235 234 231 217 210 200 193 185 183 182	3.7 6.6 3.9 3.7 4.8 5.0 4.0 4.0 3.2 7.2 3.3 5.1 5.6 6.1 4.8	17 49 30 17 17 30 30t 22t 25 41 15 20 25 75t 17	3 2 3 1 1 0 5 5 1 1 1 1 1 0 1 1
26) 27) 28) 29) 30) 31) 32) 33) 34) 35) 36) 37) 38) 39) 40) 41)	D. Williams, Pit. Taylor, Buf. (QB) Mathews, Phi. Bernard, Cin. *Booker, Den. *Washington, Oak. Coleman, Atl. Murray, Oak. McKinnon, Min. Mariota, Ten. (QB) Yeldon, Jac. C. Thompson, Was. Whittaker, Car. *Richard, Oak. D. Johnson, Cle. Gabbert, S.F. (QB)	74 41 66 51 47 59 58 68 29 60 38 33 30 38 39	275 271 262 247 244 235 234 231 217 210 200 193 185 183 182 172	3.7 6.6 3.9 3.7 4.8 5.0 4.0 4.0 3.2 7.2 3.3 5.1 5.6 6.1 4.8 4.4	17 49 30 17 17 30 30t 22t 25 41 15 20 25 75t 17 24	3 2 3 1 1 0 5 5 1 1 1 1 0 1 1 2
26) 27) 28) 29) 30) 31) 32) 33) 34) 35) 36) 37) 38) 39) 40) 41) 42)	D. Williams, Pit. Taylor, Buf. (QB) Mathews, Phi. Bernard, Cin. *Booker, Den. *Washington, Oak. Coleman, Atl. Murray, Oak. McKinnon, Min. Mariota, Ten. (QB) Yeldon, Jac. C. Thompson, Was. Whittaker, Car. *Richard, Oak. D. Johnson, Cle. Gabbert, S.F. (QB) Riddick, Det.	74 41 67 66 51 47 59 58 68 29 60 38 33 30 38 33 30 38 39 50	275 271 262 247 244 235 234 231 217 210 200 193 185 183 182 172 171	3.7 6.6 3.9 3.7 4.8 5.0 4.0 4.0 3.2 7.2 3.3 5.1 5.6 6.1 4.8 4.4 3.4	17 49 30 17 17 30 30t 22t 25 41 15 20 25 75t 17 24 21t	3 2 1 1 0 5 5 1 1 1 1 0 1 1 2 1
26) 27) 28) 29) 30) 31) 32) 33) 34) 35) 36) 37) 38) 39) 40) 41) 42) 43t)	D. Williams, Pit. Taylor, Buf. (QB) Mathews, Phi. Bernard, Cin. *Booker, Den. *Washington, Oak. Coleman, Atl. Murray, Oak. McKinnon, Min. Mariota, Ten. (QB) Yeldon, Jac. C. Thompson, Was. Whittaker, Car. *Richard, Oak. D. Johnson, Cle. Gabbert, S.F. (QB) Riddick, Det. Blue, Hou.	74 41 67 66 51 477 59 58 68 29 60 38 33 30 38 33 30 38 39 50 30	275 271 262 247 244 235 234 231 217 210 200 193 185 183 182 172 171 161	3.7 6.6 3.9 3.7 4.8 5.0 4.0 4.0 3.2 7.2 3.3 5.1 6.1 4.8 4.4 3.4 5.4	17 49 30 17 17 30 30t 22t 25 41 15 20 25 75t 17 24 21t 17	3 2 3 1 1 0 5 5 1 1 1 1 1 0 1 1 2 1 0
26) 27) 28) 29) 30) 31) 32) 33) 34) 35) 36) 37) 38) 39) 40) 41) 42) 43t)	<pre>D. Williams, Pit. Taylor, Buf. (QB) Mathews, Phi. Bernard, Cin. *Booker, Den. *Washington, Oak. Coleman, Atl. Murray, Oak. McKinnon, Min. Mariota, Ten. (QB) Yeldon, Jac. C. Thompson, Was. Whittaker, Car. *Richard, Oak. D. Johnson, Cle. Gabbert, S.F. (QB) Riddick, Det. Blue, Hou. *Henry, Ten.</pre>	74 41 67 66 51 47 59 58 68 29 60 38 33 30 38 39 50 30 30 37	275 271 262 247 244 235 234 231 217 210 200 193 185 183 182 172 171 161	3.7 6.6 3.9 3.7 4.8 5.0 4.0 3.2 7.2 3.3 5.1 5.6 6.1 4.8 4.4 3.4 5.4 4.4	17 49 30 17 17 30 22t 25 41 15 20 25 75t 17 24 21t 17 22	3 2 3 1 1 1 0 5 5 1 1 1 1 1 1 2 1 0 0
26) 27) 28) 29) 30) 31) 32) 33) 34) 35) 36) 37) 38) 39) 40) 41) 42) 43t) 43t) 43t)	<pre>D. Williams, Pit. Taylor, Buf. (QB) Mathews, Phi. Bernard, Cin. *Booker, Den. *Washington, Oak. Coleman, Atl. Murray, Oak. McKinnon, Min. Mariota, Ten. (QB) Yeldon, Jac. C. Thompson, Was. Whittaker, Car. *Richard, Oak. D. Johnson, Cle. Gabbert, S.F. (QB) Riddick, Det. Blue, Hou. *Henry, Ten. Asiata, Min.</pre>	74 41 67 66 51 47 59 58 68 29 60 38 33 30 38 39 50 30 30 37 48	275 271 262 247 244 235 234 231 217 210 200 193 185 183 182 172 171 161 161 158	3.7 6.6 3.9 3.7 4.8 5.0 4.0 3.2 7.2 3.3 5.1 5.6 6.1 4.8 4.4 3.4 4.4 3.3	17 49 30 17 17 30 22t 25 41 15 20 25 75t 17 24 21t 17 22 29	3 2 3 1 1 0 5 5 1 1 1 1 1 0 1 1 2 1 0 0 2
26) 27) 28) 29) 30) 31) 32) 33) 34) 35) 36) 37) 38) 37) 38) 39) 40) 41) 42) 43t) 43t) 43t) 45t)	<pre>D. Williams, Pit. Taylor, Buf. (QB) Mathews, Phi. Bernard, Cin. *Booker, Den. *Washington, Oak. Coleman, Atl. Murray, Oak. McKinnon, Min. Mariota, Ten. (QB) Yeldon, Jac. C. Thompson, Was. Whittaker, Car. *Richard, Oak. D. Johnson, Cle. Gabbert, S.F. (QB) Riddick, Det. Blue, Hou. *Henry, Ten. Asiata, Min. Stewart, Car.</pre>	74 41 67 66 51 47 59 58 68 29 60 38 33 30 38 39 50 30 30 37 48 39	275 271 262 247 244 235 234 231 217 210 200 193 185 183 182 172 171 161 161 158 158	$\begin{array}{c} 3.7\\ 6.6\\ \textbf{3.9}\\ 3.7\\ 4.8\\ 5.0\\ 4.0\\ 3.2\\ 7.2\\ 3.3\\ 5.1\\ 5.6\\ 6.1\\ 4.8\\ 4.4\\ 3.4\\ 5.4\\ 4.4\\ 3.3\\ 4.1 \end{array}$	17 49 30 17 17 30 22t 25 41 15 20 25 75t 17 24 21t 17 22 29 26	3 2 3 1 1 0 5 5 1 1 1 1 1 0 1 1 2 1 0 0 2 2
26) 27) 28) 29) 30) 31) 32) 33) 34) 35) 36) 37) 38) 37) 38) 39) 40) 41) 42) 43t) 43t) 43t) 45t) 45t)	<pre>D. Williams, Pit. Taylor, Buf. (QB) Mathews, Phi. Bernard, Cin. *Booker, Den. *Washington, Oak. Coleman, Atl. Murray, Oak. McKinnon, Min. Mariota, Ten. (QB) Yeldon, Jac. C. Thompson, Was. Whittaker, Car. *Richard, Oak. D. Johnson, Cle. Gabbert, S.F. (QB) Riddick, Det. Blue, Hou. *Henry, Ten. Asiata, Min. Stewart, Car. Kaepernick, S.F. (QB)</pre>	74 41 67 66 51 47 59 58 68 29 60 38 33 30 38 39 50 30 30 37 48 39 17	275 271 262 247 244 235 234 231 217 210 200 193 185 183 182 172 171 161 161 158 158 150	3.7 6.6 3.9 3.7 4.8 5.0 4.0 4.0 3.2 7.2 3.3 5.1 5.6 6.1 4.8 4.4 3.4 5.4 4.4 3.3 4.1 8.8	17 49 30 17 17 30 22t 25 41 15 20 25 75t 17 24 21t 17 22 29 26 29	3 2 3 1 1 0 5 5 1 1 1 1 0 1 1 1 2 1 0 0 2 2 0
26) 27) 28) 29) 30) 31) 32) 33) 34) 35) 36) 37) 38) 37) 38) 39) 40) 41) 42) 43t) 45t) 45t) 45t) 47) 48)	<pre>D. Williams, Pit. Taylor, Buf. (QB) Mathews, Phi. Bernard, Cin. *Booker, Den. *Washington, Oak. Coleman, Atl. Murray, Oak. McKinnon, Min. Mariota, Ten. (QB) Yeldon, Jac. C. Thompson, Was. Whittaker, Car. *Richard, Oak. D. Johnson, Cle. Gabbert, S.F. (QB) Riddick, Det. Blue, Hou. *Henry, Ten. Asiata, Min. Stewart, Car. Kaepernick, S.F. (QB) Luck, Ind. (QB)</pre>	74 41 67 66 51 47 59 58 68 29 60 38 33 30 38 39 50 30 37 48 39 17 27	275 271 262 247 244 235 234 231 217 210 200 193 185 183 182 172 171 161 158 158 150 149	$\begin{array}{c} 3.7\\ 6.6\\ \textbf{3.9}\\ 3.7\\ 4.8\\ 5.0\\ 4.0\\ 4.0\\ 3.2\\ 7.2\\ 3.3\\ 5.1\\ 5.6\\ 6.1\\ 4.8\\ 4.4\\ 3.4\\ 5.4\\ 4.4\\ 3.4\\ 5.5\\ \end{array}$	17 49 30 17 17 22t 25 41 15 20 25 75t 17 24 21t 17 22 29 26 29 24	3 2 3 1 1 1 0 5 5 1 1 1 1 0 1 1 2 1 0 0 2 2 0 1
26) 27) 28) 29) 30) 31) 32) 33) 34) 35) 36) 37) 38) 37) 38) 39) 40) 41) 42) 43t) 43t) 43t) 45t) 45t)	<pre>D. Williams, Pit. Taylor, Buf. (QB) Mathews, Phi. Bernard, Cin. *Booker, Den. *Washington, Oak. Coleman, Atl. Murray, Oak. McKinnon, Min. Mariota, Ten. (QB) Yeldon, Jac. C. Thompson, Was. Whittaker, Car. *Richard, Oak. D. Johnson, Cle. Gabbert, S.F. (QB) Riddick, Det. Blue, Hou. *Henry, Ten. Asiata, Min. Stewart, Car. Kaepernick, S.F. (QB)</pre>	74 41 67 66 51 47 59 58 68 29 60 38 33 30 38 39 50 30 30 37 48 39 17	275 271 262 247 244 235 234 231 217 210 200 193 185 183 182 172 171 161 161 158 158 150 149 148	3.7 6.6 3.9 3.7 4.8 5.0 4.0 4.0 3.2 7.2 3.3 5.1 5.6 6.1 4.8 4.4 3.4 5.4 4.4 3.3 4.1 8.8	17 49 30 17 17 22t 25 41 15 20 25 75t 17 24 21t 17 22 29 26 29 24	3 2 3 1 1 0 5 5 1 1 1 1 0 1 1 1 2 1 0 0 2 2 0

NFL	/ THIRD-AND-ONE RUSHING	LEADERS		
Rank	Player, Team	Att	FD	Pct
1t)	Jones, Was.	6	6	100.0
1t)	Murray, Ten.	5	5	100.0
1t)	Forte, NY-J	4	4	100.0
1t)	Ajayi, Mia.	3	3	100.0
1t)	Hyde, S.F.	3	3	100.0
1t)	Kuhn, N.O.	3	3	100.0
1t)	Bell, Pit.	2	2	100.0
	Bernard, Cin.	2	2	100.0
1t)	Freeman, Atl.	2	2	100.0
1t)	Gabbert, S.F.	2	2	100.0
1t)	Jennings, NY-G	2	2	100.0
1t)	Keenum, L.A.	2	2	100.0
1t)	Lasike, Chi.	2	2	100.0
1t)	Mariota, Ten.	2	2	100.0
1t)	Mathews, Phi.	2	2	100.0
1t)	Osweiler, Hou.	2	2	100.0
1t)	Peterson, Min.	2	2	100.0
	Powell, NY-J	2	2	100.0
1t)	K. Smith, Dal.	2	2	100.0
1t)	Turbin, Ind.	2	2	100.0
	D. Johnson, Ariz	7	6	85.7
21t)	Ware, K.C.	7	6	85.7
23t)	*Elliott, Dal.	5	4	80.0
,	Luck, Ind.	5	4	80.0
	Gurley, L.A.	8	6	75.0
	L. Miller, Hou.	4	3	75.0
	Newton, Car.	4	3	75.0
	Asiata, Min.	3	2	66.7
,	Blount, N.E.	3	2	66.7
	Crowell, Cle.	3	2	66.7
,	Felton, Buf.	3	2	66.7
	Ingram, N.O.	3	2	66.7
	Ripkowski, G.B.	3	2	66.7
	D. Williams, Pit.	3	2	66.7
	Coleman, Atl.	5	3	60.0
	West, Bal.	5	3	60.0
	Gordon, S.D.	7	4	
,	Michael, Sea.	4	2	
39)	C. Anderson, Den.	8	3	37.5

NFL	/ LEADERS IN RECEPTIONS					
Rank	Player, Team	Rec	Yards	Avg	Long	ΤD
1)	Green, Cin.	50		15.5		
2)	Brown, Pit.	48	592	12.3	51	5
3t)	Landry, Mia. Fitzgerald, Ariz Hilton, Ind.	46	572	12.4	42t	1
3t)	Fitzgerald, Ariz	46	480	10.4	29t	5
5)	Hilton, Ind.	45	689	15.3	63t	4
6t)	J. Jones, Atl. Beckham, NY-G	40	830	20.8	75t	4
6t)	Beckham, NY-G	40	630	15.8	75t	3
6t)	Cooper, Oak.	40	614	15.4	64t	1
6t)	Cooper, Oak. Evans, T.B. Sanders, Den.	40	545	13.6	45t	6
6t)	Sanders, Den.	40	499	12.5	41t	3
11t)	Olsen, Car. (TE)	39	610	15.6	78t	2
11t)	Crabtree, Oak.	39	461	11.8	56	6
11t)	Cobb, G.B.	39	388	9.9	33	2
14)	Pitta, Bal. (TE)	38		8.8	30	0
15t)	Thomas, Den.	37	456	12.3	55t	
15t)	Edelman, N.E.	37	321	8.7	23	0
17t)	*Michael Thomas, N.O.	36	437	12.1	28	3
17t)	Hopkins, Hou.	36	390	10.8	35	3
17t)	Austin, L.A.	36	299	8.3	43t	
20t)	Wallace, Bal.	35	490	14.0	70	3
20t)	Benjamin, S.D.	35	465	13.3	54	2
20t)	Pryor, Cle.	35	431	12.3	44	3
23)	Baldwin, Sea.	34		12.6		2
24t)	M. Jones, Det.	33	623	18.9	73t	
24t)	Britt, L.A.	33	535	16.2	47	2
24t)	Beasley, Dal.	33	390	11.8	47	3
24t)	Reed, Was. (TE)	33		9.6		2
	Miller, Chi. (TE)	33		9.2		
29t)	Jeffery, Chi.	32	520	16.3	54	0
	Cooks, N.O.	32	486	15.2	98t	
29t)	Enunwa, NY-J	32	409	12.8	69t	2
29t)	Boldin, Det.	32		8.5	24t	
33t)	Ty. Williams, S.D.	31	526	17.0	50	2
33t)	Tate, Det.	31	392	12.6	61	1
33t)	Crowder, Was.	31		12.6	55t	
33t)	*Shepard, NY-G	31		10.8	32	
37t)	B. Marshall, NY-J	30	472	15.7	41	2
37t)	Barnidge, Cle. (TE)	30		12.0	43	
	Kerley, S.F.	30		11.0		
37t)	Garcon, Was.	30	329	11.0	23	1
37t)	Bernard, Cin. (RB)	30		8.8	32	1
	Bell, Pit. (RB)	30		8.2	22	0
	Benjamin, Car.	29		13.6		4
	Royal, Chi.	29		11.7	64	2
	Lee, Jac.	29		11.6	38	0
43t)	Doyle, Ind. (TE)	29	282	9.7	24	4
	Snead, N.O.	28			49	2
	Adams, G.B.	28		12.5		
	D. Johnson, Ariz (RB)	28		11.5		
	Witten, Dal. (TE)	28		9.8		0
47t)	D. Johnson, Cle. (RB)	28	210	7.5	28	0

NFL / RECEIVING YARDAGE LEADERS

	/ RECEIVING TARDAGE DEADERS					
	Player, Team	Yards				
1)	J. Jones, Atl.	830		20.8		4
2)	Green, Cin.	775		15.5		3
3)	Hilton, Ind.			15.3		4
4)	Beckham, NY-G		40	15.8	75t	
5)	M. Jones, Det.	623		18.9		
6)	Cooper, Oak.	614		15.4		
7)	Olsen, Car. (TE)	610		15.6		2
8)	Brown, Pit.	592		12.3		5
9)	Landry, Mia.	572		12.4		
10)	Evans, T.B.	545		13.6		
11)	Britt, L.A.	535	33	16.2	47	2
12)	Ty. Williams, S.D.	526	31	17.0	50	2
13)	Jeffery, Chi.	520	32	16.3	54	0
14)	Sanders, Den.	499	40	12.5	41t	3
15)	Wallace, Bal.	490		14.0		3
16)	Cooks, N.O.	486	32	15.2	98t	4
	Fitzgerald, Ariz	480	46	10.4	29t	5
18)	B. Marshall, NY-J	472	30	15.7	41	2
19)	Benjamin, S.D.	465	35	13.3	54	2
20)	Crabtree, Oak.	461	39	11.8	56	6
21)	Thomas, Den.	456	37	12.3	55t	4
22)	*Michael Thomas, N.O.	437	36	12.1	28	3
23)	Pryor, Cle.	431	35	12.3	44	3
24)	Baldwin, Sea.	430	34	12.6	59	2
25)	Coates, Pit.	425	20	21.3	72t	2
26)	Enunwa, NY-J	409	32	12.8	69t	2
27)	Graham, Sea. (TE)	408	27	15.1	40	1
28)	Benjamin, Car.	394	29	13.6	25	4
29)	Tate, Det.	392		12.6		1
30)	Crowder, Was.	391	31	12.6	55t	3
31t)	Beasley, Dal.	390	33	11.8	47	3
	Diggs, Min.	390	27	14.4	46	1
31t)	Hopkins, Hou.	390	36	10.8		3
34)	Cobb, G.B.	388	39	9.9	33	2
35)	Snead, N.O.	383	28	13.7	49	2
36)	R. Gronkowski, N.E. (TE)	375	17	22.1	38	2
	LaFell, Cin.	372		13.8		4
38)	D. Jackson, Was.	368	27	13.6	44t	1
39)	Bennett, N.E. (TE)	367	27	13.6	58	4
	Barnidge, Cle. (TE)	361	30	12.0	43	0
	Quick, L.A.	357	20	17.9	65t	3
42)	Matthews, Phi.	354		14.2		2
43)	Adams, G.B.	350		12.5		5
44)	*Fuller, Hou.	349		14.5		2
45)	Hurns, Jac.	345		14.4		
46)	Royal, Chi.	338		11.7	64	2
,	Lee, Jac.	337		11.6		0
,	Pitta, Bal. (TE)	335		8.8	30	0
49)	*Shepard, NY-G	334		10.8	32	2
50)	Maclin, K.C.	333		12.3		1
,	,	000	27		00	-

NFL / THIRD-DOWN RECEIVING LEADERS

		DERS				
	Player, Team	Rec	Yards	Avg L	ong I	D
1t)	Cobb, G.B.	15	182	12.1	32	1
1t)	Landry, Mia.	15	181	12.1	39	0
3t)		14				0
	Cooper, Oak.					
3t)	Royal, Chi.	14	191			0
3t)	Rudolph, Min. (TE)	14	135	9.6	22	2
6t)	Reed, Was. (TE)	13	146	11.2	26	1
		13	141		29	0
	Beasley, Dal. Pitta, Bal. (TE)					
6t)	Pitta, Bal. (TE)	13	125			0
6t)	Hopkins, Hou. Austin, L.A.	13	121	9.3	16	0
6t)	Austin, L.A.	13	114	8.8	43t	2
6±)	Powell, NY-J (RB)	13	78			0
	Ty. Williams, S.D.	12	196			
	1 ,					1
12t)	Crabtree, Oak.	12	150			2
12t)	D. Johnson, Cle. (RB)	12	90	7.5	28	0
15t.)	Crowder, Was.	11	156	14.2	55t	1
	Britt, L.A.	11	136	12.4		1
			101	11 0		
	Snead, N.O.	11	121	11.0	23	0
15t)	D. Johnson, Ariz (RB)	11	102	9.3	24	0
15t)	Boldin, Det.	11	98	8.9	20	1
	Fitzgerald, Ariz	11	88	8.0	15	0
	-	10	230			2
	Coates, Pit.					
21t)	Baldwin, Sea.	10	159			1
21t)	Thielen, Min.	10	157	15.7	27	0
21t)	Brown, Pit.	10	144			1
	Pryor, Cle.	10	120			1
	Hilton, Ind.	10	110			1
21t)	Barnidge, Cle. (TE)	10	104	10.4	17	0
28t)	Green, Cin.	9			48t	1
28±)	Tate, Det.	9	148	16.4	61	0
	Cruz, NY-G	9				1
	Thomas, Den.	9				3
	*Shepard, NY-G	9				1
28t)	Evans, T.B.	9	106	11.8	19t	2
28t)	A. Robinson, Jac.	9	96	10.7	17	0
	Murray, Ten. (RB)					~
		9	83	9.2	4	()
	-	9 a	83 71		14 32	0
28t)	Bernard, Cin. (RB)	9	71	7.9	32	0
28t) 28t)	Bernard, Cin. (RB) Juszczyk, Bal. (RB)	9 9	71 63	7.9 7.0	32 18	0 0
28t) 28t) 38t)	Bernard, Cin. (RB) Juszczyk, Bal. (RB) *Fuller, Hou.	9 9 8	71 63 154	7.9 7.0 19.3	32 18 35	0 0 1
28t) 28t) 38t)	Bernard, Cin. (RB) Juszczyk, Bal. (RB)	9 9	71 63 154	7.9 7.0	32 18 35	0 0 1
28t) 28t) 38t) 38t)	Bernard, Cin. (RB) Juszczyk, Bal. (RB) *Fuller, Hou. Benjamin, Car.	9 9 8	71 63 154 148	7.9 7.0 19.3 18.5	32 18 35 25	0 0 1
28t) 28t) 38t) 38t) 38t)	Bernard, Cin. (RB) Juszczyk, Bal. (RB) *Fuller, Hou. Benjamin, Car. Matthews, Phi.	9 9 8 8 8	71 63 154 148 137	7.9 7.0 19.3 18.5 17.1	32 18 35 25 54	0 0 1 0 0
28t) 28t) 38t) 38t) 38t) 38t)	Bernard, Cin. (RB) Juszczyk, Bal. (RB) *Fuller, Hou. Benjamin, Car. Matthews, Phi. Wallace, Bal.	9 9 8 8 8 8	71 63 154 148 137 134	7.9 7.0 19.3 18.5 17.1 16.8	32 18 35 25 54 66t	0 0 1 0 0 1
28t) 28t) 38t) 38t) 38t) 38t) 38t)	Bernard, Cin. (RB) Juszczyk, Bal. (RB) *Fuller, Hou. Benjamin, Car. Matthews, Phi. Wallace, Bal. Sanders, Den.	9 9 8 8 8 8 8 8	71 63 154 148 137 134 129	7.9 7.0 19.3 18.5 17.1 16.8 16.1	32 18 35 25 54 66t 41t	0 0 1 0 0 1 1
28t) 28t) 38t) 38t) 38t) 38t) 38t) 38t)	Bernard, Cin. (RB) Juszczyk, Bal. (RB) *Fuller, Hou. Benjamin, Car. Matthews, Phi. Wallace, Bal. Sanders, Den. Nelson, G.B.	9 9 8 8 8 8 8 8 8 8	71 63 154 148 137 134 129 113	7.9 7.0 19.3 18.5 17.1 16.8 16.1 14.1	32 18 35 25 54 66t 41t 39	0 0 1 0 0 1 1 2
28t) 28t) 38t) 38t) 38t) 38t) 38t) 38t)	Bernard, Cin. (RB) Juszczyk, Bal. (RB) *Fuller, Hou. Benjamin, Car. Matthews, Phi. Wallace, Bal. Sanders, Den.	9 9 8 8 8 8 8 8 8 8 8 8 8	71 63 154 148 137 134 129 113 111	7.9 7.0 19.3 18.5 17.1 16.8 16.1 14.1 13.9	32 18 35 25 54 66t 41t 39 34	0 0 1 0 0 1 1
28t) 28t) 38t) 38t) 38t) 38t) 38t) 38t) 38t)	Bernard, Cin. (RB) Juszczyk, Bal. (RB) *Fuller, Hou. Benjamin, Car. Matthews, Phi. Wallace, Bal. Sanders, Den. Nelson, G.B.	9 9 8 8 8 8 8 8 8 8	71 63 154 148 137 134 129 113	7.9 7.0 19.3 18.5 17.1 16.8 16.1 14.1 13.9	32 18 35 25 54 66t 41t 39 34	0 0 1 0 1 1 1 2
28t) 28t) 38t) 38t) 38t) 38t) 38t) 38t) 38t) 3	Bernard, Cin. (RB) Juszczyk, Bal. (RB) *Fuller, Hou. Benjamin, Car. Matthews, Phi. Wallace, Bal. Sanders, Den. Nelson, G.B. Olsen, Car. (TE) Diggs, Min.	9 9 8 8 8 8 8 8 8 8 8 8 8 8 8	71 63 154 148 137 134 129 113 111 103	7.9 7.0 19.3 18.5 17.1 16.8 16.1 14.1 13.9 12.9	32 18 35 25 54 66t 41t 39 34 33	0 0 1 0 1 1 2 1 0
28t) 28t) 38t) 38t) 38t) 38t) 38t) 38t) 38t) 3	Bernard, Cin. (RB) Juszczyk, Bal. (RB) *Fuller, Hou. Benjamin, Car. Matthews, Phi. Wallace, Bal. Sanders, Den. Nelson, G.B. Olsen, Car. (TE) Diggs, Min. *Michael Thomas, N.O.	9 9 8 8 8 8 8 8 8 8 8 8 8 8 8 8 8	71 63 154 148 137 134 129 113 111 103 96	7.9 7.0 19.3 18.5 17.1 16.8 16.1 14.1 13.9 12.9 12.0	32 18 35 25 54 66t 41t 39 34 33 25	0 0 1 0 1 1 2 1 0 0
28t) 28t) 38t) 38t) 38t) 38t) 38t) 38t) 38t) 3	Bernard, Cin. (RB) Juszczyk, Bal. (RB) *Fuller, Hou. Benjamin, Car. Matthews, Phi. Wallace, Bal. Sanders, Den. Nelson, G.B. Olsen, Car. (TE) Diggs, Min. *Michael Thomas, N.O. Sanu, Atl.	9 9 8 8 8 8 8 8 8 8 8 8 8 8 8 8 8 8 8 8	71 63 154 148 137 134 129 113 111 103 96 93	7.9 7.0 19.3 18.5 17.1 16.8 16.1 14.1 13.9 12.9 12.0 11.6	32 18 35 25 54 66t 41t 39 34 33 25 22	0 1 0 1 1 1 2 1 0 0 0 0
28t) 28t) 38t) 38t) 38t) 38t) 38t) 38t) 38t) 3	Bernard, Cin. (RB) Juszczyk, Bal. (RB) *Fuller, Hou. Benjamin, Car. Matthews, Phi. Wallace, Bal. Sanders, Den. Nelson, G.B. Olsen, Car. (TE) Diggs, Min. *Michael Thomas, N.O. Sanu, Atl. Witten, Dal. (TE)	9 9 8 8 8 8 8 8 8 8 8 8 8 8 8 8 8 8 8 8	71 63 154 148 137 134 129 113 111 103 96 93 80	7.9 7.0 19.3 18.5 17.1 16.8 16.1 14.1 13.9 12.9 12.0 11.6 10.0	32 18 35 25 54 66t 41t 39 34 33 25 22 31	0 1 0 1 1 1 2 1 0 0 0 0
28t) 28t) 38t) 38t) 38t) 38t) 38t) 38t) 38t) 3	Bernard, Cin. (RB) Juszczyk, Bal. (RB) *Fuller, Hou. Benjamin, Car. Matthews, Phi. Wallace, Bal. Sanders, Den. Nelson, G.B. Olsen, Car. (TE) Diggs, Min. *Michael Thomas, N.O. Sanu, Atl.	9 9 8 8 8 8 8 8 8 8 8 8 8 8 8 8 8 8 8 8	71 63 154 148 137 134 129 113 111 103 96 93	7.9 7.0 19.3 18.5 17.1 16.8 16.1 14.1 13.9 12.9 12.0 11.6	32 18 35 25 54 66t 41t 39 34 33 25 22	0 1 0 1 1 1 2 1 0 0 0 0
28t) 28t) 38t) 38t) 38t) 38t) 38t) 38t) 38t) 3	Bernard, Cin. (RB) Juszczyk, Bal. (RB) *Fuller, Hou. Benjamin, Car. Matthews, Phi. Wallace, Bal. Sanders, Den. Nelson, G.B. Olsen, Car. (TE) Diggs, Min. *Michael Thomas, N.O. Sanu, Atl. Witten, Dal. (TE)	9 9 8 8 8 8 8 8 8 8 8 8 8 8 8 8 8 8 8 8	71 63 154 148 137 134 129 113 111 103 96 93 80	7.9 7.0 19.3 18.5 17.1 16.8 16.1 14.1 13.9 12.9 12.0 11.6 10.0	32 18 35 25 54 66t 41t 39 34 33 25 22 31	0 1 0 1 1 1 2 1 0 0 0 0
28t) 28t) 38t) 38t) 38t) 38t) 38t) 38t) 38t) 3	Bernard, Cin. (RB) Juszczyk, Bal. (RB) *Fuller, Hou. Benjamin, Car. Matthews, Phi. Wallace, Bal. Sanders, Den. Nelson, G.B. Olsen, Car. (TE) Diggs, Min. *Michael Thomas, N.O. Sanu, Atl. Witten, Dal. (TE) J. White, N.E. (RB) R. Gronkowski, N.E. (TE)	9 9 8 8 8 8 8 8 8 8 8 8 8 8 8 8 8 8 8 7	71 63 154 148 137 134 129 113 111 103 96 93 80 61 176	7.9 7.0 19.3 18.5 17.1 16.8 16.1 14.1 13.9 12.9 12.0 11.6 10.0 7.6 25.1	32 18 35 25 54 66t 41t 39 34 33 25 22 31 19t 38	0 1 0 1 1 1 2 1 0 0 0 0 0 1 1 1 1 1 1 1 1 1 1 1 1 1
28t) 28t) 38t) 38t) 38t) 38t) 38t) 38t) 38t) 3	Bernard, Cin. (RB) Juszczyk, Bal. (RB) *Fuller, Hou. Benjamin, Car. Matthews, Phi. Wallace, Bal. Sanders, Den. Nelson, G.B. Olsen, Car. (TE) Diggs, Min. *Michael Thomas, N.O. Sanu, Atl. Witten, Dal. (TE) J. White, N.E. (RB) R. Gronkowski, N.E. (TE) B. Marshall, NY-J	9 9 8 8 8 8 8 8 8 8 8 8 8 8 8 8 8 8 7 7	71 63 154 148 137 134 129 113 111 103 96 93 80 61 176 115	7.9 7.0 19.3 18.5 17.1 16.8 16.1 14.1 13.9 12.9 12.0 11.6 10.0 7.6 25.1 16.4	32 18 35 25 54 66t 41t 39 34 33 25 22 31 19t 38 41	0 0 1 0 1 1 2 1 0 0 0 0 0 0 1 1 0
28t) 28t) 38t) 38t) 38t) 38t) 38t) 38t) 38t) 3	Bernard, Cin. (RB) Juszczyk, Bal. (RB) *Fuller, Hou. Benjamin, Car. Matthews, Phi. Wallace, Bal. Sanders, Den. Nelson, G.B. Olsen, Car. (TE) Diggs, Min. *Michael Thomas, N.O. Sanu, Atl. Witten, Dal. (TE) J. White, N.E. (RB) R. Gronkowski, N.E. (TE) B. Marshall, NY-J Amendola, N.E.	9 9 8 8 8 8 8 8 8 8 8 8 8 8 8 8 8 8 8 8	71 63 154 148 137 134 129 113 111 103 96 93 80 61 176 115 108	7.9 7.0 19.3 18.5 17.1 16.8 16.1 14.1 13.9 12.9 12.0 11.6 10.0 7.6 25.1 16.4 15.4	32 18 35 25 54 66t 41t 39 34 33 25 22 31 19t 38 41 32	0 0 1 0 0 1 1 2 1 0 0 0 0 0 0 1 1 0 1
28t) 28t) 38t) 38t) 38t) 38t) 38t) 38t) 38t) 3	Bernard, Cin. (RB) Juszczyk, Bal. (RB) *Fuller, Hou. Benjamin, Car. Matthews, Phi. Wallace, Bal. Sanders, Den. Nelson, G.B. Olsen, Car. (TE) Diggs, Min. *Michael Thomas, N.O. Sanu, Atl. Witten, Dal. (TE) J. White, N.E. (RB) R. Gronkowski, N.E. (TE) B. Marshall, NY-J Amendola, N.E. Lee, Jac.	9 9 8 8 8 8 8 8 8 8 8 8 8 8 8 8 8 8 8 8	71 63 154 148 137 134 129 113 111 103 96 93 80 61 176 115 108 107	7.9 7.0 19.3 18.5 17.1 16.8 16.1 14.1 13.9 12.9 12.0 11.6 10.0 7.6 25.1 16.4 15.4 15.3	32 18 35 25 54 66t 41t 39 34 33 25 22 31 19t 38 41 32 38	0 0 1 0 0 1 1 2 1 0 0 0 0 0 0 0 1 1 0
28t) 28t) 38t) 38t) 38t) 38t) 38t) 38t) 38t) 3	Bernard, Cin. (RB) Juszczyk, Bal. (RB) *Fuller, Hou. Benjamin, Car. Matthews, Phi. Wallace, Bal. Sanders, Den. Nelson, G.B. Olsen, Car. (TE) Diggs, Min. *Michael Thomas, N.O. Sanu, Atl. Witten, Dal. (TE) J. White, N.E. (RB) R. Gronkowski, N.E. (TE) B. Marshall, NY-J Amendola, N.E.	9 9 8 8 8 8 8 8 8 8 8 8 8 8 8 8 8 8 8 8	71 63 154 148 137 134 129 113 111 103 96 93 80 61 176 115 108	7.9 7.0 19.3 18.5 17.1 16.8 16.1 14.1 13.9 12.9 12.0 11.6 10.0 7.6 25.1 16.4 15.4	32 18 35 25 54 66t 41t 39 34 33 25 22 31 19t 38 41 32	0 0 1 0 0 1 1 2 1 0 0 0 0 0 0 1 1 0 1
28t) 28t) 38t) 38t) 38t) 38t) 38t) 38t) 38t) 3	Bernard, Cin. (RB) Juszczyk, Bal. (RB) *Fuller, Hou. Benjamin, Car. Matthews, Phi. Wallace, Bal. Sanders, Den. Nelson, G.B. Olsen, Car. (TE) Diggs, Min. *Michael Thomas, N.O. Sanu, Atl. Witten, Dal. (TE) J. White, N.E. (RB) R. Gronkowski, N.E. (TE) B. Marshall, NY-J Amendola, N.E. Lee, Jac.	9 9 8 8 8 8 8 8 8 8 8 8 8 8 8 8 8 8 8 8	71 63 154 148 137 134 129 113 111 103 96 93 80 61 176 115 108 107	7.9 7.0 19.3 18.5 17.1 16.8 16.1 14.1 13.9 12.9 12.0 11.6 10.0 7.6 25.1 16.4 15.4 15.3	32 18 35 25 54 66t 41t 39 34 33 25 22 31 19t 38 41 32 38	0 0 1 0 0 1 1 2 1 0 0 0 0 0 0 0 1 1 0
28t) 28t) 38t) 38t) 38t) 38t) 38t) 38t) 38t) 3	Bernard, Cin. (RB) Juszczyk, Bal. (RB) *Fuller, Hou. Benjamin, Car. Matthews, Phi. Wallace, Bal. Sanders, Den. Nelson, G.B. Olsen, Car. (TE) Diggs, Min. *Michael Thomas, N.O. Sanu, Atl. Witten, Dal. (TE) J. White, N.E. (RB) R. Gronkowski, N.E. (TE) B. Marshall, NY-J Amendola, N.E. Lee, Jac. Brate, T.B. (TE) Edelman, N.E.	9 9 8 8 8 8 8 8 8 8 8 8 8 8 8 8 8 8 8 8	71 63 154 148 137 134 129 113 111 103 96 93 80 61 176 115 108 107 78 76	7.9 7.0 19.3 18.5 17.1 16.8 16.1 14.1 13.9 12.9 12.0 11.6 10.0 7.6 25.1 16.4 15.3 11.1 10.9	32 18 35 25 54 66t 41t 39 34 33 25 22 31 19t 38 41 32 38 20 19	0 0 1 0 0 1 1 2 1 0 0 0 0 0 0 1 1 0 1 0
28t) 28t) 38t) 38t) 38t) 38t) 38t) 38t) 38t) 38t) 38t) 38t) 38t) 38t) 50t) 50t) 50t) 50t)	Bernard, Cin. (RB) Juszczyk, Bal. (RB) *Fuller, Hou. Benjamin, Car. Matthews, Phi. Wallace, Bal. Sanders, Den. Nelson, G.B. Olsen, Car. (TE) Diggs, Min. *Michael Thomas, N.O. Sanu, Atl. Witten, Dal. (TE) J. White, N.E. (RB) R. Gronkowski, N.E. (TE) B. Marshall, NY-J Amendola, N.E. Lee, Jac. Brate, T.B. (TE) Edelman, N.E. Garcon, Was.	9 9 8 8 8 8 8 8 8 8 8 8 8 8 8 8 8 8 8 8	71 63 154 148 137 134 129 113 111 103 96 93 80 61 176 105 108 107 78 76 71	7.9 7.0 19.3 18.5 17.1 16.8 14.1 13.9 12.9 12.0 11.6 10.0 7.6 25.1 16.4 15.4 15.3 11.1 10.9 10.1	32 18 35 25 54 66t 41t 39 34 33 25 22 31 19t 38 41 32 38 20 19 22	0 0 1 0 1 1 2 1 0 0 0 0 0 1 1 0 1 0 1 0
28t) 28t) 38t) 38t) 38t) 38t) 38t) 38t) 38t) 38t) 38t) 38t) 38t) 38t) 50t) 50t) 50t) 50t) 50t) 50t)	Bernard, Cin. (RB) Juszczyk, Bal. (RB) *Fuller, Hou. Benjamin, Car. Matthews, Phi. Wallace, Bal. Sanders, Den. Nelson, G.B. Olsen, Car. (TE) Diggs, Min. *Michael Thomas, N.O. Sanu, Atl. Witten, Dal. (TE) J. White, N.E. (RB) R. Gronkowski, N.E. (TE) B. Marshall, NY-J Amendola, N.E. Lee, Jac. Brate, T.B. (TE) Edelman, N.E. Garcon, Was. Kerley, S.F.	9 9 8 8 8 8 8 8 8 8 8 8 8 8 8 8 8 8 8 8	71 63 154 148 137 134 129 113 101 103 96 93 80 61 176 115 108 107 78 76 71 71	7.9 7.0 19.3 18.5 17.1 16.8 16.1 14.1 13.9 12.9 12.0 11.6 10.0 7.6 25.1 16.4 15.3 11.1 10.9 10.1	32 18 35 25 54 66t 41t 39 34 33 25 22 31 19t 38 41 32 38 20 19 22 33t	0 0 1 0 1 1 2 1 0 0 0 0 1 1 0 0 0 1 0 0 0 1 0 0 0 0 0 1 0 0 0 0 0 0 0 0 0 0 0 0 0
28t) 28t) 38t) 38t) 38t) 38t) 38t) 38t) 38t) 3	Bernard, Cin. (RB) Juszczyk, Bal. (RB) *Fuller, Hou. Benjamin, Car. Matthews, Phi. Wallace, Bal. Sanders, Den. Nelson, G.B. Olsen, Car. (TE) Diggs, Min. *Michael Thomas, N.O. Sanu, Atl. Witten, Dal. (TE) J. White, N.E. (RB) R. Gronkowski, N.E. (TE) B. Marshall, NY-J Amendola, N.E. Lee, Jac. Brate, T.B. (TE) Edelman, N.E. Garcon, Was. Kerley, S.F. *Boyd, Cin.	9 9 8 8 8 8 8 8 8 8 8 8 8 8 8 8 8 8 8 8	71 63 154 148 137 134 129 113 111 103 96 93 80 61 176 115 108 107 78 76 71 71 62	7.9 7.0 19.3 18.5 17.1 16.8 16.1 14.1 13.9 12.9 12.0 11.6 10.0 7.6 25.1 16.4 15.3 11.1 9 10.1 10.1 8.9	32 18 35 25 54 66t 41t 39 34 33 25 22 31 19t 38 41 32 38 20 19 22 33t	0 0 1 0 1 1 2 1 0 0 0 0 1 1 0 1 0 1 0 1 0 0 0 1 0 0 0 0 0 0 0 0 0 0 0 0 0
28t) 28t) 38t) 38t) 38t) 38t) 38t) 38t) 38t) 3	Bernard, Cin. (RB) Juszczyk, Bal. (RB) *Fuller, Hou. Benjamin, Car. Matthews, Phi. Wallace, Bal. Sanders, Den. Nelson, G.B. Olsen, Car. (TE) Diggs, Min. *Michael Thomas, N.O. Sanu, Atl. Witten, Dal. (TE) J. White, N.E. (RB) R. Gronkowski, N.E. (TE) B. Marshall, NY-J Amendola, N.E. Lee, Jac. Brate, T.B. (TE) Edelman, N.E. Garcon, Was. Kerley, S.F.	9 9 8 8 8 8 8 8 8 8 8 8 8 8 8 8 8 8 8 8	71 63 154 148 137 134 129 113 101 103 96 93 80 61 176 115 108 107 78 76 71 71	7.9 7.0 19.3 18.5 17.1 16.8 16.1 14.1 13.9 12.9 12.0 11.6 10.0 7.6 25.1 16.4 15.3 11.1 10.9 10.1	32 18 35 25 54 66t 41t 39 34 33 25 22 31 19t 38 41 32 38 20 19 22 33t	0 0 1 0 1 1 2 1 0 0 0 0 1 1 0 0 0 1 0 0 0 1 0 0 0 0 0 1 0 0 0 0 0 0 0 0 0 0 0 0 0
28t) 28t) 38t) 38t) 38t) 38t) 38t) 38t) 38t) 38t) 38t) 38t) 50t) 50t) 50t) 50t) 50t) 50t) 50t) 50t) 50t) 50t) 50t) 50t)	Bernard, Cin. (RB) Juszczyk, Bal. (RB) *Fuller, Hou. Benjamin, Car. Matthews, Phi. Wallace, Bal. Sanders, Den. Nelson, G.B. Olsen, Car. (TE) Diggs, Min. *Michael Thomas, N.O. Sanu, Atl. Witten, Dal. (TE) J. White, N.E. (RB) R. Gronkowski, N.E. (TE) B. Marshall, NY-J Amendola, N.E. Lee, Jac. Brate, T.B. (TE) Edelman, N.E. Garcon, Was. Kerley, S.F. *Boyd, Cin.	9 9 8 8 8 8 8 8 8 8 8 8 8 8 8 8 8 8 8 8	71 63 154 148 137 134 129 113 111 103 96 93 80 61 176 115 108 107 78 76 71 71 62	7.9 7.0 19.3 18.5 17.1 16.8 16.1 14.1 13.9 12.9 12.0 11.6 10.0 7.6 25.1 16.4 15.3 11.1 9 10.1 10.1 8.9	32 18 35 25 54 66t 41t 39 34 33 25 22 31 19t 38 41 32 38 20 19 22 33t 16 13	0 0 1 0 1 1 2 1 0 0 0 0 1 1 0 1 0 1 0 1 0 0 0 1 1 2 1 0 0 0 0 0 0 0 0 0 0 0 0 0
28t) 28t) 38t) 38t) 38t) 38t) 38t) 38t) 38t) 38t) 38t) 38t) 38t) 38t) 50t)	Bernard, Cin. (RB) Juszczyk, Bal. (RB) *Fuller, Hou. Benjamin, Car. Matthews, Phi. Wallace, Bal. Sanders, Den. Nelson, G.B. Olsen, Car. (TE) Diggs, Min. *Michael Thomas, N.O. Sanu, Atl. Witten, Dal. (TE) J. White, N.E. (RB) R. Gronkowski, N.E. (TE) B. Marshall, NY-J Amendola, N.E. Lee, Jac. Brate, T.B. (TE) Edelman, N.E. Garcon, Was. Kerley, S.F. *Boyd, Cin. Gates, S.D. (TE) C. Thompson, Was. (RB)	9 9 8 8 8 8 8 8 8 8 8 8 8 8 8 8 8 8 8 8	71 63 154 148 137 134 129 113 111 103 96 93 80 61 176 115 108 107 78 76 71 71 62 60 60	7.9 7.0 19.3 18.5 17.1 16.8 16.1 14.1 13.9 12.9 12.0 11.6 10.0 7.6 25.1 16.4 15.3 11.1 10.9 10.1 8.9 8.6 8.6	32 18 35 25 54 66t 41t 39 34 33 25 22 31 19t 38 41 32 38 20 19 22 33t 16 13 38	0 0 1 0 1 1 2 1 0 0 0 0 1 1 0 0 1 0 1 0
28t) 28t) 38t) 38t) 38t) 38t) 38t) 38t) 38t) 38t) 38t) 38t) 38t) 50t)	Bernard, Cin. (RB) Juszczyk, Bal. (RB) *Fuller, Hou. Benjamin, Car. Matthews, Phi. Wallace, Bal. Sanders, Den. Nelson, G.B. Olsen, Car. (TE) Diggs, Min. *Michael Thomas, N.O. Sanu, Atl. Witten, Dal. (TE) J. White, N.E. (RB) R. Gronkowski, N.E. (TE) B. Marshall, NY-J Amendola, N.E. Lee, Jac. Brate, T.B. (TE) Edelman, N.E. Garcon, Was. Kerley, S.F. *Boyd, Cin. Gates, S.D. (TE) C. Thompson, Was. (RB) Benjamin, S.D.	9 9 8 8 8 8 8 8 8 8 8 8 8 8 8 8 8 8 8 8	71 63 154 148 137 134 129 113 111 103 96 93 80 61 176 115 108 107 78 76 71 71 71 60 60 60 59	7.9 7.0 19.3 18.5 17.1 16.8 16.1 14.1 13.9 12.9 12.0 11.6 10.0 7.6 25.1 16.4 15.3 11.1 10.9 10.1 10.1 8.9 8.6 8.6 8.4	32 18 35 25 54 66t 39 34 33 25 22 31 19t 38 41 32 38 41 32 38 20 19 22 33t 16 13 38 21	0 0 1 0 1 1 2 1 0 0 0 0 0 1 1 0 0 0 1 0 0 0 0
28t) 28t) 28t) 38t) 38t) 38t) 38t) 38t) 38t) 38t) 38t) 38t) 38t) 38t) 38t) 50t)	Bernard, Cin. (RB) Juszczyk, Bal. (RB) *Fuller, Hou. Benjamin, Car. Matthews, Phi. Wallace, Bal. Sanders, Den. Nelson, G.B. Olsen, Car. (TE) Diggs, Min. *Michael Thomas, N.O. Sanu, Atl. Witten, Dal. (TE) J. White, N.E. (RB) R. Gronkowski, N.E. (TE) B. Marshall, NY-J Amendola, N.E. Lee, Jac. Brate, T.B. (TE) Edelman, N.E. Garcon, Was. Kerley, S.F. *Boyd, Cin. Gates, S.D. (TE) C. Thompson, Was. (RB) Benjamin, S.D. Woods, Buf.	9 9 8 8 8 8 8 8 8 8 8 8 8 8 8 8 8 8 8 8	71 63 154 148 137 134 129 113 111 103 96 93 80 61 176 115 108 107 78 76 71 71 62 60 60 59 56	7.9 7.0 19.3 18.5 17.1 16.8 16.1 14.1 13.9 12.9 12.0 11.6 10.0 7.6 25.1 16.4 15.4 15.3 11.1 10.9 10.1 10.1 8.96 8.6 8.4 8.0	32 18 35 25 54 66t 41t 39 34 33 25 22 31 19t 38 20 19 22 33t 16 13 38 21 17	0 0 1 0 1 1 2 1 0 0 0 0 0 1 1 0 0 1 0 0 0 0
28t) 28t) 28t) 38t) 38t) 38t) 38t) 38t) 38t) 38t) 38t) 38t) 38t) 38t) 38t) 50t)	Bernard, Cin. (RB) Juszczyk, Bal. (RB) *Fuller, Hou. Benjamin, Car. Matthews, Phi. Wallace, Bal. Sanders, Den. Nelson, G.B. Olsen, Car. (TE) Diggs, Min. *Michael Thomas, N.O. Sanu, Atl. Witten, Dal. (TE) J. White, N.E. (RB) R. Gronkowski, N.E. (TE) B. Marshall, NY-J Amendola, N.E. Lee, Jac. Brate, T.B. (TE) Edelman, N.E. Garcon, Was. Kerley, S.F. *Boyd, Cin. Gates, S.D. (TE) C. Thompson, Was. (RB) Benjamin, S.D.	9 9 8 8 8 8 8 8 8 8 8 8 8 8 8 8 8 8 8 8	71 63 154 148 137 134 129 113 111 103 96 93 80 61 176 115 108 107 78 76 71 71 71 60 60 60 59	7.9 7.0 19.3 18.5 17.1 16.8 16.1 14.1 13.9 12.9 12.0 11.6 10.0 7.6 25.1 16.4 15.3 11.1 10.9 10.1 10.1 8.9 8.6 8.6 8.4	32 18 35 25 54 66t 39 34 33 25 22 31 19t 38 41 32 38 41 32 38 20 19 22 33t 16 13 38 21	0 0 1 0 1 1 2 1 0 0 0 0 0 1 1 0 0 0 1 0 0 0 0

NFL / LEADING SCORERS, NONKICKERS

NFL	/ LEADING SCORERS, NONKIC							
Rank	Player, Team	TD	Rush	Rec	Ret	X2	Pts	
1)	Gordon, S.D. (RB)	10	8	2	0	0	60	
2t)	Blount, N.E. (RB)	8	8	0	0	0	48	
2t)	D. Johnson, Ariz (RB)	8	8	0	0	0	48	
4t)	McCoy, Buf. (RB)	7	6	1	0	0	42	
4t)	Murray, Ten. (RB)	7	5	2	0	0	42	
- /								
6t)	Crabtree, Oak. (WR)	6	0	6	0	1	38	
6t)	Hyde, S.F. (RB)	6	6	0	0	1	38	
8t)	Coleman, Atl. (RB)	6	5	1	0	0	36	
8t)	Evans, T.B. (WR)	6	0	6	0	0	36	
10t)	Adams, G.B. (WR)	5	0	5	0	0	30	
	Ajayi, Mia. (RB)	5	5	0	0	0	30	
	C. Anderson, Den. (RB)	5	4	1	Ő	0	30	
		5			0			
	Brown, Pit. (WR)		0	5		0	30	
	*Elliott, Dal. (RB)	5	5	0	0	0	30	
	Fitzgerald, Ariz (WR)	5	0	5	0	0	30	
10t)	Forte, NY-J (RB)	5	4	1	0	0	30	
10t)	Michael, Sea. (RB)	5	4	1	0	0	30	
10t)	Murray, Oak. (RB)	5	5	0	0	0	30	
	Nelson, G.B. (WR)	5	0	5	0	0	30	
20)	Thomas, Den. (WR)	4	0	4	0 0	1	26	
,								
	Benjamin, Car. (WR)	4	0	4	0	0	24	
	Bennett, N.E. (TE)	4	0	4	0	0	24	
21t)	Boldin, Det. (WR)	4	0	4	0	0	24	
21t)	Cooks, N.O. (WR)	4	0	4	0	0	24	
21t)	Crowder, Was. (WR)	4	0	3	1	0	24	
	Crowell, Cle. (RB)	4	4	0	0	0	24	
	Doyle, Ind. (TE)	4	0	4	0	Ő	24	
	Gore, Ind. (RB)	4	2	2	0	0	24	
	Hill, Cin. (RB)	4	4	0	0	0	24	
21t)	Hilton, Ind. (WR)	4	0	4	0	0	24	
21t)	M. Jones, Det. (WR)	4	0	4	0	0	24	
21t)	J. Jones, Atl. (WR)	4	0	4	0	0	24	
21t)	Kuhn, N.O. (RB)	4	3	1	0	0	24	
	LaFell, Cin. (WR)	4	0	4	0	0	24	
	Mathews, Phi. (RB)	4	3	1	Ő	Ő	24	
	Pryor, Cle. (WR)	4	1	3	0	0	24	
	-							
	Riddick, Det. (RB)	4	1	3	0	0	24	
	D. Williams, Pit. (RB)	4	3	1	0	0	24	
39t)	Ingram, N.O. (RB)	3	1	2	0	1	20	
39t)	Newton, Car. (QB)	3	3	0	0	1	20	
39t)	Wallace, Bal. (WR)	3	0	3	0	1	20	
	Beasley, Dal. (WR)	3	0	3	0	0	18	
	Beckham, NY-G (WR)	3	0	3	0	0	18	
		3		5	0		10	
			1	2	0	0	10	
			1	2	0	0	18	
42t)	Floyd, Ariz (WR)	3	0	3	0	0	18	
	Freeman, Atl. (RB)	3 3	0 2	3 1	0 0	0 0	18 18	
42t)	-	3	0	3	0	0	18	
42t)	Freeman, Atl. (RB) *Fuller, Hou. (WR)	3 3	0 2 0	3 1	0 0	0 0	18 18	
42t) 42t)	Freeman, Atl. (RB) *Fuller, Hou. (WR) Gillislee, Buf. (RB)	3 3 3 3	0 2 0 2	3 1 2 1	0 0 1	0 0 0	18 18 18 18	
42t) 42t) 42t)	Freeman, Atl. (RB) *Fuller, Hou. (WR) Gillislee, Buf. (RB) Goodwin, Buf. (WR)	3 3 3 3 3	0 2 0 2 0	3 1 2 1 3	0 0 1 0 0	0 0 0 0	18 18 18 18 18	
42t) 42t) 42t) 42t)	Freeman, Atl. (RB) *Fuller, Hou. (WR) Gillislee, Buf. (RB) Goodwin, Buf. (WR) Green, Cin. (WR)	3 3 3 3 3 3	0 2 0 2 0 0	3 1 2 1 3 3	0 0 1 0 0	0 0 0 0 0	18 18 18 18 18 18	
42t) 42t) 42t) 42t) 42t)	Freeman, Atl. (RB) *Fuller, Hou. (WR) Gillislee, Buf. (RB) Goodwin, Buf. (WR) Green, Cin. (WR) Gurley, L.A. (RB)	3 3 3 3 3 3 3 3 3	0 2 0 2 0 0 3	3 1 2 1 3 3 0	0 0 1 0 0 0	0 0 0 0 0 0	18 18 18 18 18 18 18	
42t) 42t) 42t) 42t) 42t) 42t)	Freeman, Atl. (RB) *Fuller, Hou. (WR) Gillislee, Buf. (RB) Goodwin, Buf. (WR) Green, Cin. (WR) Gurley, L.A. (RB) *Henry, S.D. (TE)	3 3 3 3 3 3 3 3 3 3	0 2 0 2 0 0 3 0	3 1 2 1 3 3 0 3	0 0 1 0 0 0 0 0	0 0 0 0 0 0	18 18 18 18 18 18 18 18	
42t) 42t) 42t) 42t) 42t) 42t) 42t) 42t)	Freeman, Atl. (RB) *Fuller, Hou. (WR) Gillislee, Buf. (RB) Goodwin, Buf. (WR) Green, Cin. (WR) Gurley, L.A. (RB) *Henry, S.D. (TE) Heyward-Bey, Pit. (WR)	3 3 3 3 3 3 3 3 3 3 3 3 3	0 2 0 2 0 0 3 0 1	3 1 2 1 3 0 3 2	0 0 1 0 0 0 0 0	0 0 0 0 0 0 0 0	18 18 18 18 18 18 18 18 18	
42t) 42t) 42t) 42t) 42t) 42t) 42t) 42t)	Freeman, Atl. (RB) *Fuller, Hou. (WR) Gillislee, Buf. (RB) Goodwin, Buf. (WR) Green, Cin. (WR) Gurley, L.A. (RB) *Henry, S.D. (TE)	3 3 3 3 3 3 3 3 3 3 3 3 3 3 3	0 2 0 2 0 0 3 0	3 1 2 1 3 3 0 3 2 3	0 0 1 0 0 0 0 0	0 0 0 0 0 0	18 18 18 18 18 18 18 18	
42t) 42t) 42t) 42t) 42t) 42t) 42t) 42t)	Freeman, Atl. (RB) *Fuller, Hou. (WR) Gillislee, Buf. (RB) Goodwin, Buf. (WR) Green, Cin. (WR) Gurley, L.A. (RB) *Henry, S.D. (TE) Heyward-Bey, Pit. (WR)	3 3 3 3 3 3 3 3 3 3 3 3 3	0 2 0 2 0 0 3 0 1	3 1 2 1 3 0 3 2	0 0 1 0 0 0 0 0	0 0 0 0 0 0 0 0	18 18 18 18 18 18 18 18 18	
42t) 42t) 42t) 42t) 42t) 42t) 42t) 42t)	Freeman, Atl. (RB) *Fuller, Hou. (WR) Gillislee, Buf. (RB) Goodwin, Buf. (WR) Green, Cin. (WR) Gurley, L.A. (RB) *Henry, S.D. (TE) Heyward-Bey, Pit. (WR) *Hill, K.C. (WR)	3 3 3 3 3 3 3 3 3 3 3 3 3 3 3 3 3 3	0 2 0 2 0 0 3 0 1 0	3 1 2 1 3 3 0 3 2 3 3 3	0 0 1 0 0 0 0 0 0 0	0 0 0 0 0 0 0 0 0	18 18 18 18 18 18 18 18 18 18	
42t) 42t) 42t) 42t) 42t) 42t) 42t) 42t)	Freeman, Atl. (RB) *Fuller, Hou. (WR) Gillislee, Buf. (RB) Goodwin, Buf. (WR) Green, Cin. (WR) Gurley, L.A. (RB) *Henry, S.D. (TE) Heyward-Bey, Pit. (WR) *Hill, K.C. (WR) Hopkins, Hou. (WR) James, Pit. (TE)	3 3 3 3 3 3 3 3 3 3 3 3 3 3 3 3 3 3	0 2 0 2 0 0 3 0 1 0 0 0 0	3 1 2 1 3 3 0 3 2 3 3 3 3 3	0 1 0 0 0 0 0 0 0 0 0 0	0 0 0 0 0 0 0 0 0 0 0 0	18 18 18 18 18 18 18 18 18 18 18 18	
42t) 42t) 42t) 42t) 42t) 42t) 42t) 42t)	Freeman, Atl. (RB) *Fuller, Hou. (WR) Gillislee, Buf. (RB) Goodwin, Buf. (WR) Green, Cin. (WR) Gurley, L.A. (RB) *Henry, S.D. (TE) Heyward-Bey, Pit. (WR) *Hill, K.C. (WR) Hopkins, Hou. (WR) James, Pit. (TE) Jones, Was. (RB)	3 3 3 3 3 3 3 3 3 3 3 3 3 3 3 3	0 2 0 2 0 0 3 0 1 0 0 0 3	3 1 2 1 3 3 0 3 2 3 3 3 3 0	0 1 0 0 0 0 0 0 0 0 0 0 0 0 0	0 0 0 0 0 0 0 0 0 0 0 0 0	18 18 18 18 18 18 18 18 18 18 18 18 18	
42t) 42t) 42t) 42t) 42t) 42t) 42t) 42t)	<pre>Freeman, Atl. (RB) *Fuller, Hou. (WR) Gillislee, Buf. (RB) Goodwin, Buf. (WR) Green, Cin. (WR) Gurley, L.A. (RB) *Henry, S.D. (TE) Heyward-Bey, Pit. (WR) *Hill, K.C. (WR) Hopkins, Hou. (WR) James, Pit. (TE) Jones, Was. (RB) Miller, Chi. (TE)</pre>	3 3 3 3 3 3 3 3 3 3 3 3 3 3 3 3 3 3 3	0 2 0 0 3 0 1 0 0 0 3 0 3 0	3 1 2 1 3 0 3 2 3 3 3 3 3 0 3 3	0 1 0 0 0 0 0 0 0 0 0 0 0 0 0 0	0 0 0 0 0 0 0 0 0 0 0 0 0 0 0	18 18 18 18 18 18 18 18 18 18 18 18 18 1	
42t) 42t) 42t) 42t) 42t) 42t) 42t) 42t)	<pre>Freeman, Atl. (RB) *Fuller, Hou. (WR) Gillislee, Buf. (RB) Goodwin, Buf. (WR) Green, Cin. (WR) Gurley, L.A. (RB) *Henry, S.D. (TE) Heyward-Bey, Pit. (WR) *Hill, K.C. (WR) Hopkins, Hou. (WR) James, Pit. (TE) Jones, Was. (RB) Miller, Chi. (TE) *Prescott, Dal. (QB)</pre>	3 3 3 3 3 3 3 3 3 3 3 3 3 3 3 3 3 3 3	0 2 0 2 0 0 3 0 1 0 0 3 0 3 3	3 1 2 1 3 0 3 2 3 3 3 3 0 3 0 3 0	0 1 0 0 0 0 0 0 0 0 0 0 0 0 0		18 18 18 18 18 18 18 18 18 18 18 18 18 1	
42t) 42t) 42t) 42t) 42t) 42t) 42t) 42t)	<pre>Freeman, Atl. (RB) *Fuller, Hou. (WR) Gillislee, Buf. (RB) Goodwin, Buf. (WR) Green, Cin. (WR) Gurley, L.A. (RB) *Henry, S.D. (TE) Heyward-Bey, Pit. (WR) *Hill, K.C. (WR) Hopkins, Hou. (WR) James, Pit. (TE) Jones, Was. (RB) Miller, Chi. (TE) *Prescott, Dal. (QB) Quick, L.A. (WR)</pre>	3 3 3 3 3 3 3 3 3 3 3 3 3 3 3 3 3 3 3	0 2 0 2 0 0 3 0 1 0 0 3 0 3 0 3 0	3 1 2 1 3 3 0 3 2 3 3 3 3 3 0 3 0 3 0 3 0 3	0 1 0 0 0 0 0 0 0 0 0 0 0 0 0		18 18 18 18 18 18 18 18 18 18 18 18 18 1	
42t) 42t) 42t) 42t) 42t) 42t) 42t) 42t)	<pre>Freeman, Atl. (RB) *Fuller, Hou. (WR) Gillislee, Buf. (RB) Goodwin, Buf. (WR) Green, Cin. (WR) Gurley, L.A. (RB) *Henry, S.D. (TE) Heyward-Bey, Pit. (WR) *Hill, K.C. (WR) Hopkins, Hou. (WR) James, Pit. (TE) Jones, Was. (RB) Miller, Chi. (TE) *Prescott, Dal. (QB) Quick, L.A. (WR) Roberts, Oak. (WR)</pre>	3 3 3 3 3 3 3 3 3 3 3 3 3 3 3 3 3 3 3	0 2 0 2 0 0 3 0 1 0 0 0 3 0 3 0 0 0	3 1 2 1 3 3 0 3 2 3 3 3 3 3 0 3 0 3 3 3 3 3	0 1 0 0 0 0 0 0 0 0 0 0 0 0 0		18 18 18 18 18 18 18 18 18 18	
42t) 42t) 42t) 42t) 42t) 42t) 42t) 42t)	<pre>Freeman, Atl. (RB) *Fuller, Hou. (WR) Gillislee, Buf. (RB) Goodwin, Buf. (WR) Green, Cin. (WR) Gurley, L.A. (RB) *Henry, S.D. (TE) Heyward-Bey, Pit. (WR) *Hill, K.C. (WR) Hopkins, Hou. (WR) James, Pit. (TE) Jones, Was. (RB) Miller, Chi. (TE) *Prescott, Dal. (QB) Quick, L.A. (WR) A. Robinson, Jac. (WR)</pre>	3 3 3 3 3 3 3 3 3 3 3 3 3 3 3 3 3 3 3	0 2 0 2 0 0 3 0 0 3 0 0 3 0 3 0 0 0 0 0	3 1 2 1 3 3 0 3 2 3 3 3 3 0 3 0 3 0 3 3 3 3 3	0 1 0 0 0 0 0 0 0 0 0 0 0 0 0		18 18 18 18 18 18 18 18 18 18	
42t) 42t) 42t) 42t) 42t) 42t) 42t) 42t)	<pre>Freeman, Atl. (RB) *Fuller, Hou. (WR) Gillislee, Buf. (RB) Goodwin, Buf. (WR) Green, Cin. (WR) Gurley, L.A. (RB) *Henry, S.D. (TE) Heyward-Bey, Pit. (WR) *Hill, K.C. (WR) Hopkins, Hou. (WR) James, Pit. (TE) Jones, Was. (RB) Miller, Chi. (TE) *Prescott, Dal. (QB) Quick, L.A. (WR) Roberts, Oak. (WR)</pre>	3 3 3 3 3 3 3 3 3 3 3 3 3 3 3 3 3 3 3	0 2 0 2 0 0 3 0 1 0 0 0 3 0 3 0 0 0	3 1 2 1 3 3 0 3 2 3 3 3 3 3 0 3 0 3 3 3 3 3	0 1 0 0 0 0 0 0 0 0 0 0 0 0 0		18 18 18 18 18 18 18 18 18 18	
42t) 42t) 42t) 42t) 42t) 42t) 42t) 42t)	<pre>Freeman, Atl. (RB) *Fuller, Hou. (WR) Gillislee, Buf. (RB) Goodwin, Buf. (WR) Green, Cin. (WR) Gurley, L.A. (RB) *Henry, S.D. (TE) Heyward-Bey, Pit. (WR) *Hill, K.C. (WR) Hopkins, Hou. (WR) James, Pit. (TE) Jones, Was. (RB) Miller, Chi. (TE) *Prescott, Dal. (QB) Quick, L.A. (WR) A. Robinson, Jac. (WR)</pre>	3 3 3 3 3 3 3 3 3 3 3 3 3 3 3 3 3 3 3	0 2 0 2 0 0 3 0 0 3 0 0 3 0 3 0 0 0 0 0	3 1 2 1 3 3 0 3 2 3 3 3 3 0 3 0 3 0 3 3 3 3 3	0 1 0 0 0 0 0 0 0 0 0 0 0 0 0		18 18 18 18 18 18 18 18 18 18	
42t) 42t) 42t) 42t) 42t) 42t) 42t) 42t)	<pre>Freeman, Atl. (RB) *Fuller, Hou. (WR) Gillislee, Buf. (RB) Goodwin, Buf. (WR) Green, Cin. (WR) Gurley, L.A. (RB) *Henry, S.D. (TE) Heyward-Bey, Pit. (WR) *Hill, K.C. (WR) Hopkins, Hou. (WR) James, Pit. (TE) Jones, Was. (RB) Miller, Chi. (TE) *Prescott, Dal. (QB) Quick, L.A. (WR) Roberts, Oak. (WR) A. Robinson, Jac. (WR) Rudolph, Min. (TE)</pre>	3 3 3 3 3 3 3 3 3 3 3 3 3 3 3 3 3 3 3	0 2 0 3 0 1 0 0 3 0 0 3 0 0 0 0 0 0 0 0 0	3 1 2 1 3 3 0 3 2 3 3 0 3 0 3 0 3 0 3 3 2 3 2 3	0 1 0 0 0 0 0 0 0 0 0 0 0 0 0		18 18 18 18 18 18 18 18 18 18	
42t) 42t) 42t) 42t) 42t) 42t) 42t) 42t)	<pre>Freeman, Atl. (RB) *Fuller, Hou. (WR) Gillislee, Buf. (RB) Goodwin, Buf. (WR) Green, Cin. (WR) Gurley, L.A. (RB) *Henry, S.D. (TE) Heyward-Bey, Pit. (WR) *Hill, K.C. (WR) Hopkins, Hou. (WR) James, Pit. (TE) Jones, Was. (RB) Miller, Chi. (TE) *Prescott, Dal. (QB) Quick, L.A. (WR) Roberts, Oak. (WR) A. Robinson, Jac. (WR) Rudolph, Min. (TE) Sanders, Den. (WR)</pre>	3 3 3 3 3 3 3 3 3 3 3 3 3 3 3 3 3 3 3	0 2 0 3 0 1 0 0 3 0 0 3 0 0 3 0 0 0 0 0 0 0	3 1 2 1 3 3 0 3 2 3 3 0 3 3 0 3 3 3 3 2 3 3 3 3	0 1 0 0 0 0 0 0 0 0 0 0 0 0 0		18 18 18 18 18 18 18 18 18 18	
42t) 42t) 42t) 42t) 42t) 42t) 42t) 42t)	<pre>Freeman, Atl. (RB) *Fuller, Hou. (WR) Gillislee, Buf. (RB) Goodwin, Buf. (WR) Green, Cin. (WR) Gurley, L.A. (RB) *Henry, S.D. (TE) Heyward-Bey, Pit. (WR) *Hill, K.C. (WR) Hopkins, Hou. (WR) James, Pit. (TE) Jones, Was. (RB) Miller, Chi. (TE) *Prescott, Dal. (QB) Quick, L.A. (WR) Roberts, Oak. (WR) A. Robinson, Jac. (WR) Royal, Chi. (WR) Rudolph, Min. (TE) Sanders, Den. (WR)</pre>	3 3 3 3 3 3 3 3 3 3 3 3 3 3 3 3 3 3 3	0 2 0 3 0 1 0 0 3 0 0 3 0 0 3 0 0 0 0 0 0 0	3 1 2 1 3 3 0 3 2 3 3 0 3 0 3 3 3 2 3 3 3 3 3 3	0 1 0 0 0 0 0 0 0 0 0 0 0 0 0		18 18 18 18 18 18 18 18 18 18	
42t) 42t) 42t) 42t) 42t) 42t) 42t) 42t)	<pre>Freeman, Atl. (RB) *Fuller, Hou. (WR) Gillislee, Buf. (RB) Goodwin, Buf. (WR) Green, Cin. (WR) Gurley, L.A. (RB) *Henry, S.D. (TE) Heyward-Bey, Pit. (WR) *Hill, K.C. (WR) Hopkins, Hou. (WR) James, Pit. (TE) Jones, Was. (RB) Miller, Chi. (TE) *Prescott, Dal. (QB) Quick, L.A. (WR) Roberts, Oak. (WR) A. Robinson, Jac. (WR) Rudolph, Min. (TE) Sanders, Den. (WR) Stills, Mia. (WR) Tamme, Atl. (TE)</pre>	3 3 3 3 3 3 3 3 3 3 3 3 3 3 3 3 3 3 3	0 2 0 3 0 1 0 0 3 0 0 3 0 0 0 0 0 0 0 0 0 0	3 1 2 1 3 3 0 3 2 3 3 0 3 0 3 3 2 3 3 3 2 3 3 3 3	0 0 1 0 0 0 0 0 0 0 0 0 0 0 0 0		18 18 18 18 18 18 18 18 18 18	
42t) 42t) 42t) 42t) 42t) 42t) 42t) 42t)	<pre>Freeman, Atl. (RB) *Fuller, Hou. (WR) Gillislee, Buf. (RB) Goodwin, Buf. (WR) Green, Cin. (WR) Gurley, L.A. (RB) *Henry, S.D. (TE) Heyward-Bey, Pit. (WR) *Hill, K.C. (WR) Hopkins, Hou. (WR) James, Pit. (TE) Jones, Was. (RB) Miller, Chi. (TE) *Prescott, Dal. (QB) Quick, L.A. (WR) Roberts, Oak. (WR) A. Robinson, Jac. (WR) Rudolph, Min. (TE) Sanders, Den. (WR) Stills, Mia. (WR) Tamme, Atl. (TE) *Michael Thomas, N.O. (WR)</pre>	3 3 3 3 3 3 3 3 3 3 3 3 3 3 3 3 3 3 3	0 2 0 3 0 1 0 0 3 0 3 0 3 0 0 0 0 0 0 0 0 0	3 1 2 1 3 3 0 3 2 3 3 2 3 3 3 2 3 3 3 3 3 3 3 3	0 1 0 0 0 0 0 0 0 0 0 0 0 0 0		18 18 18 18 18 18 18 18 18 18	
42t) 42t) 42t) 42t) 42t) 42t) 42t) 42t)	<pre>Freeman, Atl. (RB) *Fuller, Hou. (WR) Gillislee, Buf. (RB) Goodwin, Buf. (WR) Green, Cin. (WR) Gurley, L.A. (RB) *Henry, S.D. (TE) Heyward-Bey, Pit. (WR) *Hill, K.C. (WR) Hopkins, Hou. (WR) James, Pit. (TE) Jones, Was. (RB) Miller, Chi. (TE) *Prescott, Dal. (QB) Quick, L.A. (WR) Roberts, Oak. (WR) A. Robinson, Jac. (WR) Rudolph, Min. (TE) Sanders, Den. (WR) Stills, Mia. (WR) Tamme, Atl. (TE)</pre>	3 3 3 3 3 3 3 3 3 3 3 3 3 3 3 3 3 3 3	0 2 0 2 0 0 3 0 0 0 0 0 0 0 0 0 0 0 0 0	3 1 2 1 3 3 0 3 2 3 3 3 3 3 3 3 3 3 3 3 3 3 3 3	0 0 1 0 0 0 0 0 0 0 0 0 0 0 0 0		18 18 18 18 18 18 18 18 18 18	
42t) 42t) 42t) 42t) 42t) 42t) 42t) 42t)	<pre>Freeman, Atl. (RB) *Fuller, Hou. (WR) Gillislee, Buf. (RB) Goodwin, Buf. (WR) Green, Cin. (WR) Gurley, L.A. (RB) *Henry, S.D. (TE) Heyward-Bey, Pit. (WR) *Hill, K.C. (WR) Hopkins, Hou. (WR) James, Pit. (TE) Jones, Was. (RB) Miller, Chi. (TE) *Prescott, Dal. (QB) Quick, L.A. (WR) Roberts, Oak. (WR) A. Robinson, Jac. (WR) Rudolph, Min. (TE) Sanders, Den. (WR) Stills, Mia. (WR) Tamme, Atl. (TE) *Michael Thomas, N.O. (WR)</pre>	3 3 3 3 3 3 3 3 3 3 3 3 3 3 3 3 3 3 3	0 2 0 3 0 1 0 0 3 0 3 0 3 0 0 0 0 0 0 0 0 0	3 1 2 1 3 3 0 3 2 3 3 2 3 3 3 2 3 3 3 3 3 3 3 3	0 1 0 0 0 0 0 0 0 0 0 0 0 0 0		18 18 18 18 18 18 18 18 18 18	
42t) 42t) 42t) 42t) 42t) 42t) 42t) 42t)	<pre>Freeman, Atl. (RB) *Fuller, Hou. (WR) Gillislee, Buf. (RB) Goodwin, Buf. (WR) Green, Cin. (WR) Gurley, L.A. (RB) *Henry, S.D. (TE) Heyward-Bey, Pit. (WR) *Hill, K.C. (WR) Hopkins, Hou. (WR) James, Pit. (TE) Jones, Was. (RB) Miller, Chi. (TE) *Prescott, Dal. (QB) Quick, L.A. (WR) Roberts, Oak. (WR) A. Robinson, Jac. (WR) Royal, Chi. (WR) Rudolph, Min. (TE) Sanders, Den. (WR) Stills, Mia. (WR) Tamme, Atl. (TE) *Michael Thomas, N.O. (WR)</pre>	3 3 3 3 3 3 3 3 3 3 3 3 3 3 3 3 3 3 3	0 2 0 2 0 0 3 0 0 0 0 0 0 0 0 0 0 0 0 0	3 1 2 1 3 3 0 3 2 3 3 3 3 3 3 3 3 3 3 3 3 3 3 3	0 1 0 0 0 0 0 0 0 0 0 0 0 0 0		18 18 18 18 18 18 18 18 18 18	
42t) 42t) 42t) 42t) 42t) 42t) 42t) 42t)	<pre>Freeman, Atl. (RB) *Fuller, Hou. (WR) Gillislee, Buf. (RB) Goodwin, Buf. (WR) Green, Cin. (WR) Gurley, L.A. (RB) *Henry, S.D. (TE) Heyward-Bey, Pit. (WR) *Hill, K.C. (WR) Hopkins, Hou. (WR) James, Pit. (TE) Jones, Was. (RB) Miller, Chi. (TE) *Prescott, Dal. (QB) Quick, L.A. (WR) Roberts, Oak. (WR) A. Robinson, Jac. (WR) Royal, Chi. (WR) Rudolph, Min. (TE) Sanders, Den. (WR) Stills, Mia. (WR) Tamme, Atl. (TE) *Michael Thomas, N.O. (WI Walker, Ten. (TE) Ware, K.C. (RB)</pre>	3 3 3 3 3 3 3 3 3 3 3 3 3 3 3 3 3 3 3	0 2 0 2 0 0 3 0 0 0 0 0 0 0 0 0 0 0 0 0	3 1 2 1 3 3 0 3 2 3 3 0 3 0 3 0 3 0 3 0 3 3 2 3 3 3 3	$\begin{array}{c} 0 \\ 0 \\ 1 \\ 0 \\ 0 \\ 0 \\ 0 \\ 0 \\ 0 \\ 0 \\$		18 18 18 18 18 18 18 18 18 18	
42t) 42t) 42t) 42t) 42t) 42t) 42t) 42t)	<pre>Freeman, Atl. (RB) *Fuller, Hou. (WR) Gillislee, Buf. (RB) Goodwin, Buf. (WR) Green, Cin. (WR) Gurley, L.A. (RB) *Henry, S.D. (TE) Heyward-Bey, Pit. (WR) *Hill, K.C. (WR) Hopkins, Hou. (WR) James, Pit. (TE) Jones, Was. (RB) Miller, Chi. (TE) *Prescott, Dal. (QB) Quick, L.A. (WR) A. Robinson, Jac. (WR) Roberts, Oak. (WR) A. Robinson, Jac. (WR) Rudolph, Min. (TE) Sanders, Den. (WR) Stills, Mia. (WR) Tamme, Atl. (TE) *Michael Thomas, N.O. (WI) Walker, Ten. (TE)</pre>	3 3 3 3 3 3 3 3 3 3 3 3 3 3 3 3 3 3 3	0 2 0 2 0 0 0 0 0 0 0 0 0 0 0 0 0	3 1 2 1 3 3 0 3 2 3 3 0 3 0 3 0 3 0 3 0 3 0 3 3 2 3 3 3 3	$\begin{array}{c} 0 \\ 0 \\ 1 \\ 0 \\ 0 \\ 0 \\ 0 \\ 0 \\ 0 \\ 0 \\$		18 18 18 18 18 18 18 18 18 18	

NFL / LEADING SCORERS, KICKERS

Rank	Player, Team	PAT		Pct		
	Lambo, S.D.			.944		
1t)	Vinatieri, Ind.			1.000		
3)	Bryant, Atl.			.938		
	Hopkins, Was.			.889		
4t)	Tucker, Bal.			1.000		63
6t)	McManus, Den.			.875		57
6t)	Novak, Hou.	9/10	16/19	.842	53	57
8t)	Nugent, Cin.			.778		
8t)	Sturgis, Phi.	14/15	14/15	. 933	53	
10)	Janikowski, Oak.			.800		
11)	Bailey, Dal.	18/18	11/13	.846	56	51
12t)	Crosby, G.B.	14/15	12/13	.923	46	50
12t)	Prater, Det.	17/18	11/13	.846	50	50
14t)	Carpenter, Buf.	20/22	9/11	.818	45	47
14t)	Folk, NY-J	11/12	12/14	.857	48	47
16t)	Gostkowski, N.E.	19/21	9/12	.750	53	46
16t)	Santos, K.C.	13/14	11/13	.846	54	46
18t)	Hauschka, Sea.	9/11	12/14	.857	53	45
18t)	Myers, Jac.	12/12	11/13	.846	50	45
20t)	Brown, NY-G	9/9	11/12	.917	48	42
20t)	Franks, Mia.	15/15	9/12	.750	41	42
20t)	*Lutz, N.O.	21/21	7/11	.636	57	42
20t)	Zuerlein, L.A.	12/12	10/10	1.000	54	42
24t)	Catanzaro, Ariz	17/18	8/11	.727	60	41
24t)	Gano, Car.	14/16	9/12	.750	54	41
24t)	Walsh, Min.	11/13	10/13	.769	50	41
27t)	Boswell, Pit.	19/19	7/10	.700	49	40
27t)	Dawson, S.F.	16/16	8/9	.889	48	40
29)	Barth, Chi.	12/12	9/12	.750	49	39
30)	Succop, Ten.	14/15	8/10	.800	48	38
31)	Parkey, Cle.	8/8	8/11	.727	51	32
32)	*Aguayo, T.B.	12/13	6/11	.545	43	30
33)	Murray, Cle.		1/ 2			6
34)	Gould, NY-G	2/2	1/ 1	1.000	29	5
35)	Bullock, NY-G	2/ 3	0/ 0			2

NFL	/ TOUCHBACKS ON KICKOFFS	
Rank	Player, Team	TB
1)	Lambo, S.D.	37
2)	Bosher, Atl.	32
3)	McAfee, Ind.	31
4)	Hopkins, Was.	30
5)	Martin, Det.	26
6)	Boswell, Pit.	25
7t)	Catanzaro, Ariz	24
	Gano, Car.	24
7t)	McManus, Den.	24
10t)	Bailey, Dal.	22
10t)	Hauschka, Sea.	22
10t)	Myers, Jac.	22
10t)	Sturgis, Phi.	22
10t)	Succop, Ten.	22
15t)	*Lutz, N.O.	21
15t)	Zuerlein, L.A.	21
17t)	*Aguayo, T.B.	20
17t)	Tucker, Bal.	20
19t)	Franks, Mia.	19
19t)	Gostkowski, N.E.	19
	Janikowski, Oak.	19
22)	Parkey, Cle.	18
23t)	Folk, NY-J	17
23t)	Nugent, Cin.	17
25t)	Crosby, G.B.	16
25t)	Santos, K.C.	16
27)	Brown, NY-G	15
28)	Walsh, Min.	14
29t)	Barth, Chi.	12
29t)	Pinion, S.F.	12
31)	Carpenter, Buf.	10
32)	Gay, Buf.	5
	Murray, Cle.	4
	Novak, Hou.	4
	Bullock, NY-G	3
35t)	Dawson, S.F.	3
37)	Gould, NY-G	1

NFL / MOST YARDS FROM SCRIMMAGE

ME H	, MODI IMADO INOM DENIMANDE		Total		D11	shinq		Paca	iving
Pank	Player, Team	Varde	Att+Rec	λτια		_			2
1)	D. Johnson, Ariz (RB)	1004				146	4.7	323	28 11.5
2)	J. Jones, Atl. (WR)	830		20.8	0	0		830	40 20.8
3)	Murray, Ten. (RB)	825	166			139	4.6	192	27 7.1
4)	*Elliott, Dal. (RB)	801	148			137	5.1	98	11 8.9
5)	Ware, K.C. (RB)	777					5.2	285	15 19.0
6)	Green, Cin. (WR)	775		15.5	4 J Z 0			775	50 15.5
7)	L. Miller, Hou. (RB)	698	156			136	4.3	117	20 5.9
8)	McCoy, Buf. (RB)	695	132			112	5.3	97	20 4.9
9)	Hilton, Ind. (WR)	689		15.3	0	0		689	45 15.3
10)	Freeman, Atl. (RB)	677				105	4.8	169	22 7.7
11)	Gordon, S.D. (RB)	636		4.0		138	3.3	175	20 8.8
12)	Beckham, NY-G (WR)	630		15.8	401			630	40 15.8
13)	M. Jones, Det. (WR)	626		18.4	3		3.0	623	33 18.9
14)		614		15.4	0			614	40 15.4
15)	Cooper, Oak. (WR) Brown, Pit. (WR)	611		12.2	19		9.5	592	48 12.3
16)	Olsen, Car. (TE)	610		15.6	19		9.J	610	40 12.3 39 15.6
17)	Forte, NY-J (RB)	607	150			132	3.5	147	18 8.2
18)	Crowell, Cle. (RB)	602	107		400	95	5.2	107	12 8.9
19)	Blount, N.E. (RB)	597	149	4.0		143	4.0	31	6 5.2
20)	Landry, Mia. (WR)	590		12.0	18	3	6.0	572	46 12.4
,	Bell, Pit. (RB)	589	49 99		344		5.0	245	30 8.2
	Gore, Ind. (RB)	589	137			117	4.2	24J 94	20 4.7
23)	Ajayi, Mia. (RB)	584	92		495 535	84	4.2	94 49	20 4.7 8 6.1
23) 24)	Gurley, L.A. (RB)	571	155			04 134	3.0	168	21 8.0
24) 25)		565	135			110	4.0	128	16 8.0
26)	C. Anderson, Den. (RB) Coleman, Atl. (RB)	564	78		234	59	4.0	330	10 0.0
20) 27)	Evans, T.B. (WR)	545		13.6			4.0	545	40 13.6
28)	Britt, L.A. (WR)	535		16.2	0	0		535	33 16.2
29)	Jones, Was. (RB)	533			460		4.6	73	8 9.1
30)	Ty. Williams, S.D. (WR)	526		17.0	400	0	4.0	526	31 17.0
31)	Jeffery, Chi. (WR)	520		16.3	0	0		520	32 16.3
32)	Bernard, Cin. (RB)	510	96		247		3.7	263	30 8.8
33)	Wallace, Bal. (WR)	509		13.4	19		6.3	490	35 14.0
34)	Cooks, N.O. (WR)	505		14.4	19	3	6.3	486	32 15.2
35)	Hill, Cin. (RB)	503	90		439		5.2	400 64	6 10.7
36)	Sanders, Den. (WR)	499		12.5	0	0		499	40 12.5
37)	Michael, Sea. (RB)	496	115		406	97	4.2	90	18 5.0
38)	Hyde, S.F. (RB)	495	122			109	3.9	66	13 5.1
39)	Ingram, N.O. (RB)	488		4.5	334	86	3.9	154	22 7.0
40)	Fitzgerald, Ariz (WR)	485		10.1	5	2	2.5	480	46 10.4
41)	West, Bal. (RB)	483	106		424		4.4	-00 59	10 5.9
42)	*Howard, Chi. (RB)	480	87		352	73	4.8	128	14 9.1
43)	B. Marshall, NY-J (WR)	472		15.7	0			472	30 15.7
43) 44)	Benjamin, S.D. (WR)	472		12.9	-1		-1.0	472	35 13.3
44) 45)	Crabtree, Oak. (WR)	461		11.8	-1		-1.0	465	39 11.8
43) 46)	Thomas, Den. (WR)	451		12.3	0			451	39 11.0
40) 47)	Pryor, Cle. (WR)	450		12.5	21	8	2.6	430	35 12.3
47) 48)	*Michael Thomas, N.O. (WR)	432		10.5	21		2.0	431	36 12.3
40) 49)	Coates, Pit. (WR)	437		19.5	5		2.5	437	20 21.3
49) 50)	Baldwin, Sea. (WR)	430		19.5	-4		-4.0	425	20 21.3 34 12.6
50)	Daruwill, Sea. (WK)	420	20	12.2	-4	Ť	4.0	400	J4 12.0

NFL	/ LEADERS IN FIRST DOWNS			
	Player, Team	Rush	Rec	Tot
1)	D. Johnson, Ariz (RB)	35	12	47
2)	Murray, Ten. (RB)	33	11	44
3t)	*Elliott, Dal. (RB)	37	2	39
3t)	Gordon, S.D. (RB)	30	9	39
5)	Freeman, Atl. (RB)	28	8	36
6t)	Evans, T.B. (WR)	0	34	34
6t)	Evans, T.B. (WR) Ware, K.C. (RB) Blount, N.E. (RB)	25	9	34
8t)	Blount, N.E. (RB)	32	1	33
8t)	Gore, Ind. (RB)	28	5	33
	Jones, Was. (RB)	28	4	32
10t)	J. Jones, Atl. (WR)	0	32	32
10t)	L. Miller, Hou. (RB)	27	5	32
13t)	Brown, Pit. (WR)	1	30	31
	Green, Cin. (WR)	0	31	31
	Gurley, L.A. (RB)	23	8	31
	McCoy, Buf. (RB)	26	5	31
	Ajayi, Mia. (RB)	27		30
	Crabtree, Oak. (WR)	0	30	30
	Crowell, Cle. (RB)	24		30
	Fitzgerald, Ariz (WR)	0		30
	Hilton, Ind. (WR)	0		30
	C. Anderson, Den. (RB)	22	6	28
	Olsen, Car. (TE)	0		28
	Cobb, G.B. (WR)	4	23	27
	Forte, NY-J (RB)	21		27
	Landry, Mia. (WR)	1		27
	Sanders, Den. (WR)	0		27
	Beckham, NY-G (WR)	0	26	26
	Hopkins, Hou. (WR)	0		26
	*Howard, Chi. (RB)	21		26
	Jeffery, Chi. (WR)	0		26
	Pryor, Cle. (WR)	2		26
	Wallace, Bal. (WR)	1		26
	Bell, Pit. (RB)	12		25
	Britt, L.A. (WR)	0		25
	Cooper, Oak. (WR)	0		25
	Michael, Sea. (RB)	22		25
	Hyde, S.F. (RB)	21		24
	M. Jones, Det. (WR)	0		24
	Benjamin, Car. (WR)	0		23
	Bernard, Cin. (RB)	11		23
	Coleman, Atl. (RB)	13		23
	Ingram, N.O. (RB)	14		23
	B. Marshall, NY-J (WR)	0		23
	*Michael Thomas, N.O. (WR)	0		
	West, Bal. (RB)	21		23
	Beasley, Dal. (WR)	21		23
	Hill, Cin. (RB)	19		22
	Enunwa, NY-J (WR)	19		22
	Ty. Williams, S.D. (WR)	0		
コノレ)	iy. Williams, S.D. (WR)	0	2 I	2 I

NFL / LEADING PUNTERS

										Opp	Ret	In	Net
Rank	Player, Team	No	Yards	Lg	Avg	ΤB	Blk	Dwn	OB	Ret	Yds	20	Avg
1)	Morstead, N.O.	24			50.9	3	0	5	4	11	87	10	44.8
2)	King, Oak.	34	1721	72	50.6	3	0	4	6	16	221	15	42.4
3)	McAfee, Ind.	26			50.5	6	0	3	5	9	67	10	43.3
4)	Martin, Det.	24	1208	63	50.3	1	0	2	2	11	64	11	46.8
5)	Lee, Car.	26	1287	76	49.5	3	0	7	0	10	184	14	40.1
6)	Nortman, Jac.	27	1336	78	49.5	2	0	7	1	13	94	9	44.5
7)	C. Jones, Dal.	17	820	63	48.2	2	0	1	2	8	115	7	39.1
8)	Lechler, Hou.	34	1637	62	48.1	1	0	1	4	23	309	12	38.5
9)	Koch, Bal.	37	1779	68	48.1	2	0	3	7	20	293	12	39.1
10)	Wing, NY-G	34	1633	63	48.0	5	0	5	5	14	148	9	40.7
11)	Colquitt, Cle.	34	1587	65	46.7	2	0	3	2	16	139	8	41.4
12)	Bosher, Atl.	22	1024	68	46.5	1	0	3	0	8	54	13	43.2
13)	Kern, Ten.	33	1529	71	46.3	2	0	4	1	17	274	15	36.8
14)	Darr, Mia.	37	1713	66	46.3	3	0	3	3	15	146	13	40.7
15)	Anger, T.B.	30	1388	59	46.3	2	0	1	1	10	59	13	43.0
16)	*Dixon, Den.	34	1565	62	46.0	3	0	6	2	14	99	12	41.4
17)	Berry, Pit.	30	1374	63	45.8	1	0	4	5	13	126	13	40.9
18)	Pinion, S.F.	43	1964	65	45.7	2	0	5	1	20	217	13	39.7
19)	Hekker, L.A.	38	1724	64	45.4	0	0	3	4	14	73	22	43.4
20)	D. Jones, Phi.	27	1222	72	45.3	4	0	5	1	7	90	9	39.0
21)	Way, Was.	20	889	61	44.5	4	0	3	3	8	72	8	36.9
22)	Ryan, Sea.	34	1511	58	44.4	2	0	5	2	15	111	12	40.0
23)	Huber, Cin.	32	1415	58	44.2	3	0	4	3	17	142	10	37.9
24)	Allen, N.E.	32	1406	57	43.9	2	0	7	3	9	63	13	40.7
25)	Locke, Min.	32	1401	62	43.8	2	0	9	0	8	63	15	40.6
26)	Colquitt, K.C.	28	1224	60	43.7	4	0	4	1	12	59	12	38.8
27)	Schmidt, Buf.	35	1516	58	43.3	2	0	4	10	15	59	12	40.5
28)	O'Donnell, Chi.	32	1380	51	43.1	2	0	2	1	9	161	11	36.8
29)	*Edwards, NY-J	31	1316	54	42.5	2	0	3	4	15	130	10	37.0
30)	*Kaser, S.D.	24	992	60	41.3	0	0	2	3	13	73	7	38.3
31)	Schum, G.B.	17	699	56	41.1	0	0	2	5	4	36	3	39.0
32)	Quigley, Ariz	24	980	55	40.8	2	1	5	0	5	47	12	35.7

NFL / LEADING PUNTERS, NET AVERAGE

NEL	/ LEADING FUNIERS,	NET	AVEN	AGE											
											Opp	Ret	In	Net	
Ranl	c Player, Team		No	Yards	Lg	Avg	ТΒ	Blk	Dwn	OB	Ret	Yds	20	Avg	
1)	Martin, Det.		24	1208	63	50.3	1	0	2	2	11	64	11	46.8	
2)	Morstead, N.O.		24	1221	66	50.9	3	0	5	4	11	87	10	44.8	
3)	Nortman, Jac.		27	1336	78	49.5	2	0	7	1	13	94	9	44.5	
4)	Hekker, L.A.		38	1724	64	45.4	0	0	3	4	14	73	22	43.4	
5)	McAfee, Ind.		26	1312	74	50.5	6	0	3		9	67	10	43.3	
6)	Bosher, Atl.		22	1024	68	46.5	1	0	3	0	8	54	13	43.2	
7)	Anger, T.B.		30	1388	59	46.3	2	0	1	1	10	59	13	43.0	
8)	King, Oak.		34	1721	72	50.6	3	0	4	6	16	221	15	42.4	
9)	Colquitt, Cle.		34	1587	65	46.7	2	0	3	2	16	139	8	41.4	
10)	*Dixon, Den.		34	1565	62	46.0	3	0	6		14	99	12	41.4	
11)	Berry, Pit.		30	1374	63	45.8	1	0	4	5	13	126	13	40.9	
12)	Wing, NY-G		34	1633				0	5		14	148	9	40.7	
13)	Darr, Mia.		37	1713	66	46.3	3	0	3		15	146	13	40.7	
14)	Allen, N.E.		32	1406	57	43.9	2	0	7	3	9	63	13	40.7	
15)	Locke, Min.		32	1401	62	43.8	2	0	9	0	8	63	15	40.6	
16)	Schmidt, Buf.		35	1516	58	43.3	2	0	4	10	15	59	12	40.5	
17)	Lee, Car.		26	1287	76	49.5	3	0	7	0	10	184	14	40.1	
18)	Ryan, Sea.		34	1511	58	44.4	2	0	5		15	111	12	40.0	
19)	Pinion, S.F.		43	1964	65	45.7	2	0	5	1	20	217	13	39.7	
20)	C. Jones, Dal.		17	820	63	48.2	2	0	1	2	8	115	7	39.1	
21)	Koch, Bal.		37	1779	68	48.1	2	0	3	7	20	293	12	39.1	
22)	Schum, G.B.		17			41.1			2	5	-		-	39.0	
23)	D. Jones, Phi.		27			45.3			5	1	-			39.0	
24)	Colquitt, K.C.		28			43.7			4	1	12			38.8	
25)	Lechler, Hou.		34			48.1		0	1	4	23			38.5	
26)	*Kaser, S.D.		24			41.3			2	3	13	73	7	38.3	
27)	Huber, Cin.		32			44.2	3		4	3	17	142			
28)	*Edwards, NY-J		31			42.5	2	0	3	4	15			37.0	
29)	Way, Was.		20			44.5	4	-	3	3	8	72		36.9	
30)	O'Donnell, Chi.		32			43.1	2	-	2	1	9			36.8	
31)	Kern, Ten.		33			46.3			4	1	17			36.8	
32)	Quigley, Ariz		24	980	55	40.8	2	1	5	0	5	47	12	35.7	

NFL	/ PUNT RETURN LEADERS						
Rank	Player, Team	Ret	FC	Yards	Avg	Long	TD
1)	Crowder, Was.	10	4	207	20.7	85t	1
2)	*Hill, K.C.	13	2	197	15.2	50	0
3)	Sherels, Min.	13	8	190	14.6	79t	2
4)	*Lewis, N.O.	8	1	112	14.0	59	0
5)	Weems, Atl.	10	10	138	13.8	73	0
6)	*Richard, Oak.	13	1	157	12.1	47	0
7)	Royal, Chi.	13	8	153	11.8	65t	1
8)	*Grant, Mia.	11	0	129	11.7	74t	1
9)	Lockett, Sea.	12	13	139	11.6	62	0
10)	Sproles, Phi.	10	5	112	11.2	40	0
11)	Norwood, Den.	13	8	141	10.8	17	0
12)	Tate, Buf.	12	6	130	10.8	31	0
13)	Humphries, T.B.	13	12	133	10.2	25	0
14)	Austin, L.A.	16	9	144	9.0	47	0
15)	*Ervin, Hou.	15	17	125	8.3	18	0
16)	Whitehead, Dal.	8	1	61	7.6	14	0
17)	Greene, Jac.	15	2	106	7.1	42	0
18)	Mariani, Ten.	17	7	117	6.9	17	0
19)	Amendola, N.E.	9	4	61	6.8	19	0
20)	Benjamin, S.D.	9	0	59	6.6	18	0
21)	Jo. Brown, Ariz	11	10	70	6.4	19	0
22)	Ginn, Car.	15	7	94	6.3	16	0
23)	Harris, NY-G	11	6	68	6.2	17	0
24)	Hester, Bal.	12	8	74	6.2	20	0
25)	*Erickson, Cin.	10	11	57	5.7	15	0

Rank	Player, Team	Ret	Yards	Avg	Long	ΤC
1)	Hester, Bal.	9	259	28.8	60	0
2)	Harris, NY-G	9	258	28.7	44	0
3)	Bray, Ind.	9	231	25.7	39	С
4)	Cunningham, L.A.	9	230	25.6	44	С
5)	*J. Marshall, NY-J	11	274	24.9	65	С
6)	*Grant, Mia.	9	218	24.2	45	C
7)	*Hill, K.C.	8	188	23.5	33	C
8)	Tate, Buf.	12	276	23.0	45	C
9)	Mariani, Ten.	12	275	22.9	33	C
10)	Weems, Atl.	9	202	22.4	42	C
11)	Ginn, Car.	15	335	22.3	59	C
12)	*Ervin, Hou.	11	240	21.8	33	C
13)	Grant, Jac.	12	256	21.3	32	C
14)	Thompson, Chi.	14	297	21.2	32	C
15)	Roberts, Det.	12	248	20.7	31	(

NFL / LEADERS IN INTERCEPTIONS

<u></u>		- ·	,	-	-	
	Player, Team		Yards			
1)	Peters, K.C.	5		9.4		0
2t)	Cooper, Ariz	3		31.7		1
2t)	Talib, Den.	3		28.7		
2t)	Hayward, S.D.	3		16.7		0
2t)	Mosley, Bal.	3		4.0		0
2t)	McLeod, Phi.	3		1.7		0
7t)	*D. Jones, Atl.	2		66.0		1
7t)	Collins, NY-G	2		31.0		1
7t)	Nelson, Oak.	2		26.0		0
7t)	Gilmore, Buf.	2		24.0		0
7t)	Sorensen, K.C.	2	48	24.0	48t	1
7t)	Robey-Coleman, Buf.	2		22.0		1
7t)	Alford, Atl.	2		17.0		1
7t)	Collins, N.E.	2		15.5		0
7t)	Rhodes, Min.	2	29	14.5	29	0
7t)	Porter, Chi.	2		14.0		0
7t)	S. Smith, Oak.	2		13.5		0
7t)	Jenkins, NY-G	2	26	13.0	23	0
7t)	Taylor, Cle.	2	26	13.0	29	0
7t)	Peterson, Ariz	2	25	12.5	25	0
7t)	*Young, Bal.	2	22	11.0	16	0
7t)	Sendejo, Min.	2	18	9.0	16	0
7t)	Abdul-Quddus, Mia.	2	16	8.0	9	0
7t)	Church, Dal.	2	14	7.0	14	0
7t)	M. Williams, NY-J	2	14	7.0	14	0
7t)	Swearinger, Ariz	2	12	6.0	12	0
7t)	Haden, Cle.	2	9	4.5	9	0
7t)	Barron, L.A.	2	8	4.0	7	0
7t)	McCourty, Ten.	2	7	3.5	6	0
7t)	Sherman, Sea.	2	6	3.0	6	0
7t)	Thomas, Sea.	2	5	2.5	5	0
7t)	Waynes, Min.	2	4	2.0	4	0
7t)	Cox, Ten.	2	3	1.5	3	0
7t)	Amerson, Oak.	2	0	0.0	0	0
7t)	Rodgers-Cromarti, NY-G	2	0	0.0	0	0

NFL	/ LEADERS IN SACKS	
Rank	Player, Team	Sacks
1)	Alexander, Buf. (LB)	9.0
2)	Miller, Den. (LB)	7.5
3)	Orakpo, Ten. (LB)	7.0
4t)	Avril, Sea. (DE)	6.5
4t)	Avril, Sea. (DE) Beasley, Atl. (LB) M. Golden, Ariz (LB)	6.5
		6.0
6t)	Kerrigan, Was. (LB) Murphy, Was. (DE)	6.0
6t)	Murphy, Was. (DE)	6.0
6t)	Young, Chi. (LB)	6.0
10)	Young, Chi. (LB) Perry, G.B. (LB)	5.5
11t)	Dunlap, Cin. (DE)	5.0
11t)	Hyder, Det. (DE)	5.0
11t)	Jones, Ariz (LB)	5.0
11t)	Jones, Ariz (LB) Suggs, Bal. (LB)	5.0
11t)	Walden, Ind. (LB)	5.0
	L. Williams, NY-J (DT)	5.0
17t)	Clark, Sea. (DE)	4.5
17t)	Mercilus, Hou. (LB)	4.5
	Morgan, Ten. (LB)	4.5
	Wolfe, Den. (DE)	4.5
	*Bosa, S.D. (DE)	4.0
21t)		4.0
	Graham, Phi. (DE)	4.0
	Griffen, Min. (DE)	4.0 4.0
	Hughes, Buf. (LB) Hunter, Min. (DE)	4.0
21+)	Ingram, S.D. (LB)	4.0
21+)	Jernigan, Bal. (DE)	4.0
	*Ngakoue, Jac. (DE)	4.0
	Ray, Den. (LB)	4.0
	Robison, Min. (DE)	4.0
32+)	Fairley, N.O. (DT)	3.5
	Ford, K.C. (LB)	3.5
	Sheard, N.E. (DE)	3.5
	Suh, Mia. (DT)	3.5
,	Taylor, Det. (DE)	3.5
37t)		3.0
37t)		3.0
	*Brown, S.D. (LB)	3.0
	Casey, Ten. (DE)	3.0
37t)	Clarke, Cin. (DE)	3.0
37t)	Donald, L.A. (DT)	3.0
37t)	Freeney, Atl. (DE)	3.0
37t)	Heyward, Pit. (DE)	3.0
37t)	Joseph, Min. (DT)	3.0
37t)	Mack, Oak. (DE)	3.0
37t)	Matthews, G.B. (LB)	3.0
	McCoy, T.B. (DT)	3.0
	McKinney, Hou. (LB)	3.0
	*Ogbah, Cle. (LB)	3.0
37t)	Wake, Mia. (DE)	3.0

	/ FUMBLE RECOVERIES			
Rank	Player, Team	TotRec	OffRec	DefRec
1)	Palmer, Ariz	4	4	0
2t)	Cousins, Was.	3	3	0
2t)	Fitzpatrick, NY-J	3	3	0
2t)	Keenum, L.A.	3	3	0
	Luck, Ind.	3	3	0
2t)	*Wentz, Phi.	3	3	0
2t)	Winston, T.B.	3	3	0
8t)	Alonso, Mia.	2	0	2
8t)	*Booker, Den.	2	2	0
8t)	P. Brown, Buf.	2	0	2
8t)	Cutler, Chi.	2	2	0
8t)	Dalton, Cin.	2	2	0
8t)	*Garnett, S.F.	2	2	0
8t)	Glowinski, Sea.	2	2	0
8t)	Thompson, Car.	2	0	2
8t)	Hester, Bal.	2	2	0
8t)	Hoyer, Chi.	2	2	0
8t)	Humphries, T.B.	2	2	0
8t)	D. Jackson, Ind.	2	0	2
8t)	Jones, Ariz	2	0	2
8t)	*C. Jones, N.E.	2	2	0
8t)	Jones, Was.	2	2	0
8t)	Keo, Den.	2	0	2
8t)	*Kessler, Cle.	2	2	0
8t)	*Louis, Cle.	2	2	0
8t)	L. Miller, Hou.	2	2	0
8t)	Nelson, Oak.	2	0	2
8t)	Orr, Bal.	2	0	2
8t)	Osweiler, Hou.	2	2	0
8t)	Rivers, S.D.	2	2	0
8t)	Roethlisberger, Pit.	2	2	0
8t)	Sendejo, Min.	2	0	2
8t)	A. Smith, K.C.	2	2	0
8t)	H. Smith, Min.	2	1	1
8t)	Sproles, Phi.	2	2	0
8t)	Taylor, Buf.	2	2	0
	*Michael Thomas, N.O.	2	2	0
8t)	Watford, Ariz	2	2	0

NFL / OFFENSIVE FUMBLE RECOVERIES

Rank	Player, Team	Ret	Yards	Avg	Long	ТD
1)	Palmer, Ariz	4	0	0.0	0	0
2t)	Cousins, Was.	3	0	0.0	0	0
2t)	Fitzpatrick, NY-J	3	0	0.0	0	0
2t)	Keenum, L.A.	3		0.0	0	0
2t)	*Wentz, Phi.	3	0	0.0	0	0
2t)	Winston, T.B.	3	0	0.0	0	0
2t)	Luck, Ind.	3	-1	-0.3	0	0
8t)	*Michael Thomas, N.O.	2	10	5.0	10	0
8t)	*Louis, Cle.	2	1	0.5	1	0
8t)	*Booker, Den.	2	0	0.0	0	0
8t)	Cutler, Chi.	2	0	0.0	0	0
8t)	Dalton, Cin.	2	0	0.0	0	0
8t)	*Garnett, S.F.	2	0	0.0	0	0
8t)	Glowinski, Sea.	2	0	0.0	0	0
8t)	Hester, Bal.	2	0	0.0	0	0
8t)	Hoyer, Chi.	2	0	0.0	0	0
8t)	Humphries, T.B.	2	0	0.0	0	0
8t)	*C. Jones, N.E.	2	0	0.0	0	0
8t)	Jones, Was.	2	0	0.0	0	0
8t)	*Kessler, Cle.	2	0	0.0	0	0
8t)	L. Miller, Hou.	2	0	0.0	0	0
8t)	Osweiler, Hou.	2	0	0.0	0	0
8t)	Rivers, S.D.	2	0	0.0	0	0
8t)	Roethlisberger, Pit.	2	0	0.0	0	0
8t)	A. Smith, K.C.	2	0	0.0	0	0
8t)	Sproles, Phi.	2	0	0.0	0	0
8t)	Watford, Ariz	2	0	0.0	0	0
8t)	Taylor, Buf.	2	-3	-1.5	0	0

NFL / DEFENSIVE FUMBLE RECOVERIES

Rank	Player, Team	Ret	Yards	Avg	Long	TD
1t)	Thompson, Car.	2	9	4.5	9t	1
1t)	Sendejo, Min.	2	5	2.5	3	0
1t)	Alonso, Mia.	2	2	1.0	2	0
1t)	P. Brown, Buf.	2	0	0.0	0	0
1t)	D. Jackson, Ind.	2	0	0.0	0	0
1t)	Jones, Ariz	2	0	0.0	0	0
1t)	Keo, Den.	2	0	0.0	0	0
1t)	Nelson, Oak.	2	0	0.0	0	0
1t)	Orr, Bal.	2	0	0.0	0	0

Team/Offense Rank (Within League)

BAL BUF CIN CLE DEN HOU IND JAX KC MIA NE NYJ OAK PIT SD TEN ARI ATL CAR CHI DAL DET GB LA MIN NO NYG PHI SF SEA TB WAS 24 25 5 16t 26 29 9 27 19 15 7 23 11 10 13 14 **TYds/G** 8 1 4 16t 3 16t 21 30 31 2 20 28 32 22 12 6 5 16 26 30 18 24 19 3 22 8 11 12 14 **TYds/P** 21 9t 4 9t 25 28 31 6 15 20 32 23 27 29 17 7 1 13 2 26 2 10 8 16 12 22 30 18 9 6 21 13 20 23 3 **RYds/G** 5 14 7 25 1 24 19 29 31 28 32 17 4 27 11 15 1 10 3 22 21 24 16 30 32 27 25 2 18 13 17 26 12 7 8 28 4 **RshAvg** 14 11 9 15 5 29 20 19 31 23 6 2 8 11 19 12 26 29 18 31 4 24 28 30 7 17 21 23 10 22 13 9 5 27 PsYd/G 15 20 25 1 6 32 14 16 3 30 29 5 27 24 31 18 26 21 9 2 22 14 15 4 17 PasAvg 23 1 13 12 3 8 28 20 19 6 10 16 32 11 25 7 18 7 4 24 16 25 9 29 6 26t 1 32 8 22 11 23 **%HdInt** 21 13 31 10 3 14 15 30 2 17 19 12 26t 5 28 20 6 30 31 28 24 8 32 17 20 29 13 15 1 4 22 12 Sac/PP 16 25 18 10 9 26 7 21 23 2 5 19 27 11 14 3 20t 2 30t 32 1 20t 29 10t 22t 16t 28 7t 19 15 30t 13 26 16t 18 12 14 1D/Gm 3 5 4 10t 6 22t 25 27 24 9 7t 31 24 28 18 22 19 12 32 14 27 6 20 21 8 10 4 **3D Eff** 9 17 13 30 3 5 1 16 11 2 26 29 23 25 15 7 **4D Eff** 31t 11t 11t 29 1t 1t 21t 27 21t 5 14t 1t 18 24 6 8t 19t 4 30 14t 7 8t 31t 11t 19t 14t 25t 14t 28 8t 21t 25t 6 19 26 4 8t 18 25 PR Avg 30 5 27 7 21 2 22 17 29 14 32 28 16 8t 11 23 24 3 13 31 12 20 10 15 1 2 20 24 31 7 25 17 19 12 22t 30 4 22t 15t 29 13 **KR Avg** 14 15t 10 21 6 18 11 8 27 3 1 28 26 32 5 9 1 9 27 23 11 16 8 3 6 26 14 24 29 2 17 30 13 **GPntAv** 32 12 5 28 7 4 31 19 25 10 20 18 22 15 21 9 10 25 6 17 30 20 2 12 23 19 18 21 16 27 5 3 24 13 14 28 8 11 26 31 NPntAv 32 1 22 4 15 7 29 25t 6 23 27 13 31 4 24 17 20t 10 30 8 11t 2 20t Pts/Gm 15t 1 5 32 7 11t 14 29 18 3 25t 9 22 28 19 15t 1t 19 22 30 11 18 1t 14t 14t 24t 24t 12t 20t 29 4 20t FG% 28 5 24t 24t 14t 14t 7t 1t 23 31 7t 6 9t 12t 32 9t

Opponent/Defense Rank (Within League)

BAL	BUF	CIN	CLE	DEN	HOU	IND	JAX	KC	MIA	NE	NYJ	OAK	PIT	SD	TEN		ARI	ATL	CAR	CHI	DAL	DET	GB	LA	MIN	NO	NYG	PHI	SF	SEA	тв	WAS
4	18	15	31	3	8	28	9	23	22	14	16	32	27	21	10	TYds/G	2	26	24	12	17	25	7	11	1	29	19	5	30	6	13	20
7	16	25	31	2	9	29	4	20	14	13	22	32	28	15	18	TYds/P	3	19	24	11	23	30	12	10	1	27	6	8	21	5	17	26
4	27	24	31	22	29	25	18	21	30	11	2	28	16	8	6	RYds/G	13	9	7	17	10	19	1	15	3	23	12	14	32	5	20	26
5	18	25	29	17	22	28	11	23	20	8	2	30	27	16	12	RshAvg	10	9	3	14	21	26	1	13	7	19	6	24	32	4	15	31
7	11	12	29	1	2	25	6	19	10	20	27	32	28	24	18	PsYd/G	3	31	26	16	21	23	15	14	4	30	22	5	8	9	13	17
10	17	23	31	1	8	26	4	21	14	13	29	32	25	11	19	PasAvg	3	18	30	12	20	27	22	9	2	28	7	5	16	6	24	15
4	9	8	12	16	26	32	27	1	28	20	23	6	30	7	13	%HdInt	3	18	5	24	21	29	10t	25	2	31	19	10t	15	14	17	22
12	4	14	23	2	9	25	20	29	13	27	21	30	32	19	7	Sac/PP	8	22	17	16	24	15	5	28	6	26	31	1	18	3	11	10
1	21t	12	29	6	3	31	20	10t	16	14	15	28	17t	19	7	1D/Gm	2	30	10t	25	23	27	8	21t	5	32	17t	9	26	4	13	24
4	9	15	31	11	8	24	27	30	1	21	12	7	14	17	13	3D Eff	10	20	23	16	29	32	3	22	6	18	25	19	26	5	2	28
29	4t	7t	7t	16	1	17t	17t	11t	17t	4t	3	11t	15	23t	23t	4D Eff	11t	30	23t	32	11t	7t	26t	31	2	22	26t	6	7t	17t	26t	21
29	1	15	17	9	26	12	10	2	21	8	16	27	20	4	30	PR Avg	22	7	32	31	28	5	18t	3	13	14	23	25	24	11	6	18t
12	5	25	22t	1	19	15	29	30	10	4	7	20	16	17	28	KR Avg	9	11	2	22t	21	6	26	18	32	13	8	3	14	27	24	31
14	3	18	20	32	16	27	23	9	1	8	6	19	4	12	24	GPntAv	10	29	26	31	7	15	5	17	21	28	22	30	11	2	13	25
19	5	24	21	32	13	29	27	6	2	11	28	9	4	14	18	NPntAv	22	26	31	30	7	1	20	16	8	12	25	23	17	3	15	10
9	8	18t	30	6	14t	28	26	11t	16	4	23	22	13	24	17	Pts/Gm	5	27	29	20	7	21	11t	14t	1t	32	10	3	31	1t	25	18t
1	29t	19t	2	29t	31t	22t	31t	5	7t	3	25t	12t	12t	7t	15	FG%	14	16t	11	21	19t	9	28	16t	10	25t	24	6	16t	4	22t	27

EAGLES CARE COMMUNITY MONDAY



HOMETOWN HUDDLE: KICKING OFF CHESS AND SCRABBLE SEASON MONDAY, OCTOBER 24, 2016

Location:

Eagles Participation:

The School District of Philadelphia P Donnie Jones, K Caleb Sturgis

Research indicates that the hours between 3-6 pm is the most dangerous time for children as nearly 40,000 youth are left unsupervised. This period of time is highly critical for young people to develop and cultivate hobbies through a variety of organized after-school activities. However, too many families in the region simply cannot afford quality after-school programs on their own.

In conjunction with the NFL's 18th annual Hometown Huddle, the Eagles and United Way of Greater Philadelphia and Southern New Jersey joined ASAP/After School Activities Partnership in a kick-off to celebrate its chess and Scrabble season.

On Monday, children from ASAP's enrichment program convened at the School District of Philadelphia for friendly competitions of chess and Scrabble. Donnie Jones and Caleb Sturgis were also on hand to provide welcoming remarks and to challenge students in games of chess and Scrabble throughout the afternoon.

ASAP's mission is to develop high quality after-school activities and resources to empower youth and strengthen communities in Philadelphia. ASAP facilitates weekly after-school clubs in schools, libraries, and community and recreation centers throughout Philadelphia. For more info, please visit www.PhillyASAP.org.





During the NFL season, Monday is typically reserved as a day off for the team. Many Eagles players, however, use this opportunity to enhance the quality of life for residents in the Delaware Valley through the **Eagles Care Community Monday** initiative.

EAGLES CARE COMMUNITY TUESDAY



YOGA CLINIC WITH LIVING BEYOND BREAST CANCER **TUESDAY, OCTOBER 18, 2016**

Location:

NovaCare Complex

TE Trey Burton, TE Zach Ertz, K Caleb Sturgis **Eagles Participation:**

annual campaign that generates funds for breast cancer research and reminds women about the importance of having a regular mammogram.

To continue their mission of creating awareness during National Breast Cancer Awareness Month, the Eagles hosted a private yoga class for members of Living Beyond Breast Cancer (LBBC) at the NovaCare Complex on Tuesday. Trey Burton, Zach Ertz, Caleb Sturgis, team employees and friends from LBBC participated

Since 2009, the NFL and its 32 clubs have collectively raised \$15 in an hour of yoga as a way to promote an active and healthy million for the American Cancer Society's A Crucial Catch, an lifestyle for those affected by breast cancer. In addition, the Eagles presented LBBC with a \$5,000 check to go towards their mission of supporting individuals diagnosed with breast cancer.

> LBBC connects people with trusted breast cancer information and a community of support through local and national programming. As one of five Eagles Care partners in 2016, LBBC will work closely with the Eagles in an effort to jointly increase their positive impact on the community. Please visit www.LBBC.org for more information.





During the NFL season, Monday is typically reserved as a day off for the team. Many Eagles players, however, use this opportunity to enhance the quality of life for residents in the Delaware Valley through the **Eagles Care Community Monday** initiative.

EAGLES CARE COMMUNITY TUESDAY





FALL STUDENT REFLECTIONS WITH SUMMER SEARCH PHILADELPHIA **TUESDAY, OCTOBER 18, 2016**

Location:

Mariana Bracetti Academy Charter School (Northeast Philadelphia)

Eagles Participation: WR Jordan Matthews

needed to become college educated leaders, Summer Search's school seniors and has guided 89% of students to college.

On Tuesday, Summer Search's high school students shared their summer experiences with one another, Summer Search staff, volunteers and Jordan Matthews at the Fall Student Reflections event at Mariana Bracetti Academy Charter School. During the event's first segment, students visited with Jordan and Summer Search supporters at eight different "Meaningful Mingle" stations,

With a mission of helping low-income students cultivate the skills where they were able to connect with each other in fun ways and share their summer experiences. Following the "Meaningful inspirational leadership nationwide has graduated 98% of high Mingle" session, Jordan addressed the crowd about overcoming obstacles and the many experiences that defined his life as a youth.

> The evening was designed to bring the Summer Search community together; to celebrate what students have accomplished over the summer at their wilderness, academic and international community service programs; and to learn how their summer experiences will shape their futures.





During the NFL season, Monda<u>y is typically reserved as a day off for the team. Many</u> Eagles players, however, use this opportunity to enhance the quality of life for residents in the Delaware Valley through the **Eagles Care Community Monday** initiative.

EAGLES IN THE COMMUNITY

As proud Philadelphians who take their responsibility to the community seriously, the Eagles believe there is no offseason to good citizenship. Between the team's year-round community efforts and Eagles Charitable Foundation, the Eagles work with a number of organizations in the Philadelphia region to strengthen and support a high quality of life for generations of fans because they believe that strong non-profits build strong communities.

The Eagles host a variety of events and campaigns that aim to inspire, motivate and educate. As a professional football team, the Eagles have a unique platform to reach the community and have long-lasting effects.

The team takes great pride in serving the fans, local non-profits and the region at large, because to the Eagles, making the Delaware Valley proud is just as important off the field as it is on it.



SOARING TO NEW HEIGHTS IN THE DELAWARE VALLEY



This family-fun day at Lincoln Financial Field sets out to educate, raise awareness and fundraise for CHOP's Center for Autism Research, all while creating a carnival-like atmosphere for families living with autism.



Eagles players use their day off during the season to positively impact the region by visiting local children's hospitals, elementary schools, retirement and environmental centers, food pantries and more.

Youth Football



Serves as a presence to all youth football constituencies, promotes sportsmanship and participation, stems the tide of youth football players abandoning the game and grows the team's connection to the community.

Eagles Care



Season-long strategic partnerships are cultivated each year with five local nonprofits as a way to strengthen their core work, while jointly increasing the positive impact that both the Eagles and each partner has on the community.

NFL Play 60



The Eagles support the NFL's Play 60 program by encouraging healthy eating, fitness and 60 minutes of physical activity a day. In partnership with the American Heart Association, the Eagles aim to keep kids happy and healthy.

Chess Tournament



Due to the critical and strategic thinking skills that the game of chess develops, the Eagles and After-School Activities Partnership collaborate annually on a day-long chess tournament for children at Lincoln Financial Field.

Playground Build



The entire Eagles organization teams up with a local elementary school and helps revitalize its playground. What was once a barren school yard transforms into a beautiful new space for play and recreation through this initiative.

Tackling Breast Cancer (TBC)



Through awareness and fundraising efforts over the years, the team's TBC initiative has raised more than \$1.4 million for breast cancer research. All proceeds support the Sidney Kimmel Cancer Center at Jefferson University.

Sacking the Hunger Epidemic




With one in four Philadelphians suffering from food insecurity, the Eagles' healthy online food drive and Kick Hunger Campaign set out to create a world where every family and child has the proper food sources at their disposal.

EAGLES CHARITABLE FOUNDATION







Jermane Mayberry



CHARITABLE FOUNDATION

Founded in 1995, Eagles Charitable Foundation (ECF) is a 501(c)(3) public charity that serves thousands of low-income children in the Greater Philadelphia region every year with a focus on improving their health and overall quality of life.

Formally known as Eagles Youth Partnership, ECF leverages the star power of the Philadelphia Eagles and uses its unique platform to focus on two specific areas of need in the community:

- Access to vision care for children who need it most
- Investing in autism research and services

In order to accomplish the great work that ECF is achieving each and every day, public and individual donors are called upon to lend a helping hand. The Eagles, corporations, foundations and kindhearted individuals have all played a vital role in supporting the more than one million children in the tri-state region that ECF has assisted since its inception.

ECF will continue to maximize every possible resource in its power so that children in the Delaware Valley have the ability to reach their full potential.

EAGLES EYE MOBILE

Travels to a different school each day to make free comprehensive vision care accessible to under-insured and uninsured children in the region.











FAN EXPERIENCES

Whether it is in-season or out, the Eagles are always searching for unique ways to create lifelong memories and once-in-a-lifetime experiences for generations of Eagles fans.

The organization works diligently to engage with people of all ages. From adults to the youngest fan, the Eagles offer exclusive events and opportunities on a year-round basis that set out to leave a lasting smile on the face of every single person.

Annual events like Junior Pro Day, Junior Cheer Clinic, Football Festival for Women, Training Camp open practices and the Draft Party, among others, have allowed fans to connect with their favorite team, players and franchise legends like never before. Many of these programs have even developed into family traditions for some, & bringing together loved ones from all over the country.

The Eagles will continue to use its unique platform as a professional sports team in a way that caters to every fan in the City of Philadelphia and beyond.

Junior Cheer Clinic





GO GREEN! PROGRAM







The Eagles believe the path to sustainability is a journey, not a With the help of partners and fans, the Eagles have been able to destination, which is why they developed their Go Green! program develop a multi-year curriculum and action plan that incorporates in 2003 with the opening of Lincoln Financial Field.

What started with a blue recycling bin under each employee's desk has grown into a company-wide sustainability initiative that aims The Eagles, who wear the color "green" with pride, view it as their to reduce the organization's overall impact on the environment in responsibility to be leaders both on and off the football field. a financially-responsible manner.

green energy production, recycling, composting, energy efficiency and reforestation, among other ventures.

SOLAR & WIND ENERGY									
In March 2012, the Eagles and NRG announced a sustainable energy partnership, which made the organization's vision of clean power at Lincoln Financial Field a reality. When the project because fully operational in February 2013, it	• 14 total	nrg*							
allowed the Eagles' home in Philadelphia to be among the greenest major sports facilities in the world.	• Width: 9.8 feet								
SOLAR & WIND STATISTICS • Largest solar power system in the NFL	Weight: 1,016 pounds Olinoon Financial Field SOLAR PANEL FACTS	SOLUTIONS							
 Produces around four megawatts of energy annually Four megawatts equates to roughly 30% of the team's annual energy usage and is about six times the amount 	 11,108 total 274,848 total square feet 	aramark							
of power needed for all of the team's 10 home games each season • Through the purchase of renewable energy credits, 100%	 North Parking Lot: 8,096 panels Roof: 1,452 panels Solar Wing: 1,380 panels 	Flík							

SUSTAINABILITY & ENVIRONMENTAL EFFORTS

Lincoln Financial Field's annual electricity usage has been cut by more than 50% since 2003

of the team's operations are powered by the sun and wind • 11th Street Pavilion: 180 panels

- Through the team's energy-from-waste program, the Eagles are able to divert more than 99% of their waste from landfills
- The removal of all waste and recycling products is managed by Waste Masters Solutions, a leading environmental provider
- Cooking oils are converted into bio-diesel fuel which powers the team's field maintenance vehicles
- With the help of The Conservation Fund, the Eagles offset 100% of all team travel through the "Go Zero" program
- Cups and flatware are created from bio-plastics which biodegrade in just 45 days
- The team supports reforestation projects by planting trees in various cities, including the "Eagles Forest" in Bensalem, PA
- To conserve energy, lower-wattage light bulbs and automatic sensors/timers have been installed in team buildings
- Corporate offices are stocked with paper made from 100% chlorine-free post-consumer fibers

LINCOLN FINANCIAL FIELD



Home to the Philadelphia Eagles, Lincoln Financial Field is a prime destination for world-class entertainment, providing the highest-quality sports and entertainment experience for fans in a safe, clean and friendly environment.

In addition to 10 Eagles home games each season, Lincoln Financial Field continues to showcase high-profile sporting events and unique experiences year-round.

Since opening in August 2003, Lincoln Financial Field has hosted 25 sold-out concerts, has welcomed some of the world's most distinguished soccer clubs and serves as the home to Temple University football and the historic Army-Navy game. Additionally, the stadium has hosted multiple NCAA Lacrosse Championships, as well as Monster Jam and many other marquee events.

A state-of-the-art facility located in the heart of Philadelphia, Lincoln Financial Field will continue to provide an electrifying atmosphere for the public in its effort to become one of the world's most admired stadiums for sports and entertainment.

BY THE NUMBERS									
Broke Ground	May 7, 2001								
Opened	August 3, 2003								
Revitalized	Feb. '12 - Aug. '14								
Capacity	69,596								
Executive Suites	172								
Concessions	62								
HD Televisions	1,185								
Wi-Fi Connections	45,000								
North End Zone HD Video Board	5,184 square feet								
South End Zone HD Video Board	4,320 square feet								
Concerts	25								
Soccer Matches	18								
Home Record (Regular Season + Playoffs)	62-49 (.559)								
Twitter	@LFFStadium								



STAYING AHEAD OF THE GAME

The Eagles are always striving for new ways to dramatically enhance the gameday experience for its fans. In August 2014, the organization completed a \$125 million revitalization project to ensure that guests of Lincoln Financial Field are enjoying their in-stadium experience through enhanced convenience, comfort and connectivity.

NEW ELEMENTS INTRODUCED TO LINCOLN FINANCIAL FIELD

- Two HD video boards (9,504 total square feet)
- LED ribbon-board installation for 360° of video and animation
- 1,626 added seats in lower, middle and upper level bowls
- Two bridges for easier access around stadium
- 1,185 HD TVs installed in clubs, suites and on concourse
- Integrated Wi-Fi system
- Touchdown Club and suite level enhancements
- Upgraded team imagery around stadium

LINCOLN FINANCIAL FIELD

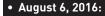
HOME TO THE PHILADELPHIA EAGLES







WORLD TOURS & CONCERTS



- July 14, 2016:
- June 25, 2016:
- June 5, 2016:
- September 1, 2015:
- August 30, 2015:
- July 11, 2015:
- June 13, 2015:
- June 12, 2015:
- August 15, 2014:
- August 14, 2014:
- August 13, 2014:
- July 20, 2013:
- July 19, 2013:
- June 8, 2013:
- June 16, 2012:
- August 6, 2011:
- July 14, 2011:
- June 18, 2011:
- June 27, 2009:
- July 19, 2008:
- June 23, 2007:
- August 11, 2003:
- August 9, 2003:
- August 8, 2003:

Beyoncé **One Direction Kevin Hart** Kenny Chesney **Taylor Swift Taylor Swift** Luke Bryan **One Direction One Direction Taylor Swift Taylor Swift** Kenny Chesney Kenny Chesney **Taylor Swift** U2 Kenny Chesney Kenny Chesney Kenny Chesney Kenny Chesney **Bruce Springsteen Bruce Springsteen Bruce Springsteen**

Coldplay


Guns N' Roses

Kenny Chesney









THE ARMY-NAVY GAME

ARMY-NAVY HISTORY (I FE)

,	December 12, 2015:	Navy, 21-17
,	December 14, 2013:	Navy, 34-7
,	December 8, 2012:	Navy, 17-13
,	December 11, 2010:	Navy, 31-17
,	December 12, 2009:	Navy, 17-3
,	December 6, 2008:	Navy, 34-0
,	December 2, 2006:	Navy, 26-14
,	December 3, 2005:	Navy, 42-23
,	December 4, 2004:	Navy, 42-13
,	December 6, 2003:	Navy, 34-6



LINCOLN FINANCIAL FIELD

NATIONAL & INTERNATIONAL SOCCER MATCHES



- June 14, 2016:
- June 11, 2016: • June 9, 2016:
- July 26, 2015:
- August 2, 2014:
- August 11, 2012:
- August 10, 2011:
- July 23, 2011:
- May 29, 2010:
- May 15, 2010:
- April 10, 2010:
- September 13, 2008:
- November 6, 2004:
- August 2, 2004:
- July 28, 2004:
- September 25, 2003:
- September 20, 2003:
- August 3, 2003:



USA vs. Paraguay (Copa America) Uruguay vs. Venezuela (Copa America) **CONCACAF Gold Cup Final** Mexico vs. Jamaica A.S. Roma vs. Inter Milan Real Madrid vs. Celtic USA vs. Mexico (men) Philadelphia Union vs. Real Madrid USA vs. Turkey (men) Philadelphia Union vs. FC Dallas Philadelphia Union vs. DC United USA vs. Ireland (women) USA vs. Denmark (women) A.C. Milan vs. Chelsea Manchester United vs. Glasgow Celtic Women's World Cup Women's World Cup Manchester United vs. FC Barcelona

Chile vs. Panama (Copa America)



STADIUM ENTERTAINMENT & FAN ENGAGEMENT

-USA 2016









PAVING THE ROAD TO VICTORY!

In May 2016, the "Eagles FanWalk" was constructed outside of the Northeast entrance gate at Lincoln Financial Field. This honorary walkway, which showcases the passion that fans have for the Eagles and their families, features more than 3,800 personally engraved pavers that line the way for guests entering the stadium. The "Eagles FanWalk" ensures that each member engraved across the pathway will have a special place in Eagles history.

