


BRIAN PATTERSON SPORTS PERFORMANCE CENTER



An exciting new chapter in the storied history of Rice Stadium and Rice Athletics debuts this fall when the Owls move into their sparkling new end zone facility, the Brian Patterson Sports Performance Center.

The fully-funded \$33 million project includes a 60,000-square-foot, two-story structure that houses a weight room, a home team locker room, coaching and staff offices, an auditorium, a football team lounge and areas for training and sports medicine that include hydrotherapy, plunge pools and exam rooms. The weight room and sports medicine areas will be available to student-athletes from all sports at Rice.

The new building features a glass wall on the side facing the football field that offers a view of the weight rooms on the ground and second floors. The other three sides will be made of brick that complements the color of the brick on the rest of the stadium. White columns supporting the roof will be similar to the columns in other parts of the stadium. A concrete ramp will provide access to the football field.

Fans will also benefit from the dramatic upgrade in facilities with the installation of a new Daktronics video system

Rice Stadium will also feature two acoustically transparent video displays in front of the venue's speaker systems. These free-form LED stick applications will measure 29 feet high by 10 feet wide to provide additional video and graphics capabilities in a space typically used for fixed signage. These displays will provide flexibility to show multiple sponsorship messages throughout an event or additional graphics to pump up the crowd at key moments during the game.

Rice is the second school in the country to implement the new technology and this installation is the largest of its kind.

Rice alumnus and three-year football letterman Brian Patterson provided the naming gift for the facility.

Patterson joined the Rice football program from Fort Worth Paschal High School in 1980 and graduated in 1984. He twice led the Owls in interceptions, and his nine career interceptions are tied for seventh best in school history. In 1983 he was named to the Academic All-America Division I football team by the College Sports Information Directors of America.

The architect for the project was HKS, which built the AT&T Stadium in Arlington, Texas, and the Lucas Oil Stadium in Indianapolis. Anslow Bryant has served as the general contractor.

UNIVERSITY INFORMATION Location | Houston, Texas 77251 Founded | 1891 Enrollment | 6,469 Nickname | Owls Mascot | Sammy the Owl Colors | Blue (pms 281c) and Gray (pms 424c) Conference | Conference USA Stadium | Rice Stadium (47,000) Plaving Surface | AstroTurf President | David W. Leebron (Harvard, '76) Athletics Director | Joe Karlgaard (Stanford, '96) Athletics Phone Number | 713.348.6920 Ticket Office Number | 713.348.0WLS (6957) Mailing Address | P.O. Box 1892, MS 548 Houston, TX 77251-1892 Physical Address | Tudor Fieldhouse 6100 Main Street Houston, TX 77005

COACHING STAFF

Head Coach | David Bailiff Alma Mater | Texas State, '81 Record at Rice | 56-69 (.448) | 10 Seasons Career Record | 77-84 (.478) | 13 Seasons

Assistant HC/Special Teams Coordinator/LB Darrell Patterson Alma Mater | TCU, '84 DC/Cornerbacks | Brian Stewart Alma Mater | Northern Arizona, '95 OC/Wide Receivers | Billy Lynch Alma Mater | Ball State, '02 QBs | Wesley Beschorner Alma Mater | South Dakota, '05 Defensive Line | Frank Okam Alma Mater | Texas, '08 Tight Ends | David Sloan Alma Mater | New Mexico, '95 Running Backs | Anthony Steward Alma Mater | Kansas, '12 Safeties | Scott Vestal Alma Mater | Texas A&M, '03 Offensive Linemen | Ronnie Vinklarek Alma Mater | Southwest Texas, '81 Strength & Conditioning | Ryan Tedford Alma Mater | Sam Houston State, '95 Assistant AD/Football Operations | Jerry Pickle Alma Mater | Delta State, '76

TEAM INFORMATION

2016 Record I **3-9** C-USA Record/Finish I **2-6 / T-5th West** Starters Returning/Lost I **18/9** Offense I **7/5** Defense I **9/3** Specialists I **2/1** Lettermen Returning/Lost I **52/17** Offense I **21/7** Defense I **29/9** Special Teams I **2/1**

MEDIA RELATIONS

Football Contact I **Chuck Pool** Office Number I **713.348.5775** Cell Number I **832.244.6476** Email Address I **cpool@rice.edu** SID Fax Number I **713.348.6019** Rice Press Box I **713.348.5638**

RICE DIGITAL & SOCIAL MEDIA

Rice Website | **RiceOwls.com** Rice Facebook | **facebook.com/riceowlsfootball** Rice Twitter | @**ricefootball**

RICE FACT BOOK CONTENTS

Rice Football Rosters	2
Rice Pronunciation Guide	5
Rice Player Biographies	6
Rice Coaching Staff Biographies	72
2016 Statistics	88
2016 Review	108
Rice Record Book	132
Post-Season Honors	169
eam Awards	174
Rice Letterman List	180
All-Time Results	190
Series Records	203
Rice Bowl History	205
2016-17 C-USA Bowls	206

Rice University is committed to affirmative action and equal opportunity in education and employment. Rice does not discriminate on the basis of race, color, religion, sex, sexual orientation, national or ethnic origin, age, disability or veteran status.

No	Name	Ht	Wt	Pos	CI-Exp	Hometown/Last School	53	Elms, Cole	6-2	270	OL	RS SO	College Station, Texas/Brazos Christian
96	Abercrumbia, Zach	6-2	300	DT	RS SO-1L	Dallas, Texas/Skyline	33	Esukpa, Emmanuel	5-11.5	230	RB	RS SO-1L	Grand Prairie, Texas/Mansfield
36	Adams, Myles	6-2	280	DL	SO-1L	Arlington, Texas/Mansfield Summit		Fox, Jack	6-1.5	215	Κ	JR-2L	St. Louis, Missouri/Ladue Horton Watkins
15	Akunebu, Uzoma	5-11	230	LB	SO-1L	Austin, Texas/St. Stephens Episcopal	92	Garcia, Elijah	6-5	305	DL	RS FR	San Antonio, Texas/Stevens
66	Anderson, Calvin	6-5	285	OL	RS JR-2L	Austin, Texas/Westlake	4	Glaesmann, Sam	6-3	210	QB	RS FR	Waco, Texas/Midway
58	Baker, Shea	6-1	29 5	OL	FR	Round Rock, Texas/Cedar Ridge	51	Godber, Peter	6-3	300	OL	RS SR-3L	Toronto, Ontario/St. Andrew's
34	Ballard, Joe	6-0	205	LB	SR-2L	Manhattan, Kan./Manhattan	99	Gordon, Preston	6-0	280	DT	RS JR-12	McKinney, Texas/Frisco Heritage
19	Banks, V.J.	6-1	195	CB	SR-3L	Bryan, Texas/Bryan	46	Grammer, Garrett	6-0	217	LB	FR	Rosenberg, Texas/Richmond Foster
86	Barnes, Chris	6-1	255	Р	RS SO	The Woodlands, Texas/College Park	37	Grams, Jacob	6-0	190	SAF	FR	Houston, Texas/Episcopal[
14	Bertrand, Christian	5-11	200	DB	JR-1L	Missouri City, Texas/Hightower	15	Granato, J.T.	6-3.5	220	QB	RS SO-1L	Houston, Texas/Kinkaid
7	Bickham, Justin	6-1	195	CB	SO-1L	Pflugerville, Texas/Pflugerville	18	Granson, Kylen	6-3	220	WR	SO-1L	Austin, Texas/Westlake
16	Blosser, Robbie	6-0	180	QB	FR	Thousand Oaks, Calif./Bishop Mora Salesian	49	Green, D.J.	6-2	220	LB	GS-3L	Mesquite, Texas/Horn
6	Boudreaux, Chris	5-11	155	WR	FR	Beaumont, Texas/Central	74	Greene, Jack	6-4	345	OL	RS FR	Missouri City, Texas/Ridge Point
82	Bull, Jaegar	6-4	213	TE	FR	Corpus Christi, Texas/Flour Bluff	93	Hanusa, Parker	6-4	260	DL	RS JR-1L	Austin, Texas/Westwood
83	Cardwell, Rhett	6-1	200	WR	RS FR	Houston, Texas/Kinkaid School	25	Harrison, Will	5-11	175	Κ	FR	Westfield, Ind./Westfield
28	Cephus, Aaron	6-4	205	WR	RS FR	Houston, Texas/Dekaney	52	Hubbard, JaVante	6-2	245	DL	RS FR	Houston, Texas/Elsik
22	Cimino, Lawrence	5-10	180	CB	RS JR-1L	Plano, Texas/West	9	Hudak, Jesse	5-9	170	WR	RS JR	Pearland, Texas/Dawson
9	Clark, Jorian	5-10	185	CB	RS JR-2L	Mesquite, Texas/Horn	17	Ibe, J.T.	6-0	200	SAF	RS JR-2L	Mansfield, Texas/Mansfield
12	Conrad, Austin	5-11	174	WR	FR	Spring, Texas/Klein	42	James, Dylan	6-4	215	LB	RS FR	San Antonio, Texas/Johnson
4	Corbett, Ford	5-8	185	SAF	RS JR-1L	Ft. Worth, Texas/All Saints Episcopal	81	Johnson, Cameron	6-1	185	WR	RS SO-1L	Spring, Texas/Klein Collins
16	Cummings, Josh	5-9.5	190	CB	RS SO-1L	Murphy, Texas/Dallas Jesuit	56	Klingler, Cory	6-4	305	OL	RS JR-2L	Alvin, Texas/New Caney
79	Dill, Joseph	6-4	330	OL	SO	Bayton, Texas/Lee	84	Long, Trevor	6-5	240	WR	RS JR-2L	East Bernard, Texas/East Bernard
3	Douglas-Dotson, Brando	n 5-9.5	180	CB	JR-2L	Hutton, Texas/Hutto	68	MacKeller, Gregor	6-5	350	OL	FR	Timberlea, Nova Scotia/St. Andrew's
33	Ekpe, Anthony	6-0	225	LB	RS FR	Pflugerville, Texas/Hendrickson	39	Malcomb, Clayton	6-0	220	DS	RS JR-1L	Tomball, Texas/Concordia Lutheran
25	Ellerbe, Nahshon	5-9	205	RB	RS SO-1L	Frisco, Texas/Trinity Christian Academy	19	Marshman, Evan	5-11	193	QB	FR	Austin, Texas/Houston Christian
58	Ellerbee, Emmanuel	6-1	235	LB	SR-3L	Houston, Texas/Strake Jesuit	54	Martin, Trey	6-2	300	OL	RS SR-3L	El Campo, Texas/El Campo
12	Ellis D Angelo	5-11	165	DB	SO-1L	Houston, Texas/Cy Ridge	36	Matiscik, Paine	5-8	230	FB	RS SR-1L	McKinney, Texas/Boyd

39	Miller, Camden	5-10	181	LB	FR	Houston, Texas/Episcopal	32	Spencer, Nolan	6-3	183	WR	FR	Arnhem, The Netherlands
			45	Stewart, Samuel	5-9	205	RB	RS JR-2L	Cypress, Texas/Cy Woods				
00	Montgomery, Camero		155	WR	FR	Stafford, Texas/Stafford	75	Terrill, Matt	6-6.5	305	OL	RS SO-1L	Austin, Texas/Hyde Park
59	Morris, Matt	6-1	220	LB	RS SO-1L	Boerne, Texas/Champion	28	Thomas, Cole	6-0.5	200	SAF	GS-3L	Katy, Texas/Cinco Ranch
7	Myers, Jordan	6-2	225	WR	RS FR	Dickinson, Texas/Dickinson	20 91	Thompson, Carl	6-3	310	DT	JR-2L	Denton, Texas/Guyer
, 5	Newsome, Dasharm	5-11	185	DB	RS FR	Houston, Texas/Cy Ridge	70	Thompson, Kenneth	6-4	320	OL	RS SR-2L	Houston, Texas/Langham Creek
31	Nwakamma, Martin	6-1	210	SAF	RS JR-2L	Leander, Texas/Leander	18	Thornton, Tyrae	5-10	171	DB	FR	Houston, Texas/Cy Ridge
20	Nyakwol, George	6-0	176	DB	FR	Houston, Texas/Aldine Eisenhower	18	Tobola, Haden	6-1	190	K	JR-2L	West, Texas/West
10	Orji, Kenneth	6-2	218	DE	FR	Missouri City, Texas/Elkins	10	Trammell, Austin	5-10	174	WR	FR	Spring, Texas/Klein
77	Osuji, Uzoma	6-6	280	OL	RS FR	Coppell, Texas/Coppell	14	Tyner, Jackson	6-5	245	QB	RS SO-1L	1 5,
90	Padgett, Blain	6-5	250	DE	JR-2L	Sour Lake, Texas/Hardin Jefferson	21	Uretsky, Nick	6-0	240	LB	RS SR-3L	San Antonio, Texas/Alamo Heights
89	Peterson, Brandt	6-7	250	TE	FR	Austin, Texas/Hyde Park Baptist	1	Walter, Aston	5-8	210	WR	RS JR-2L	Crosby, Texas/Crosby
55	Phan, Jae	6-2	220	DE	RS JR-1L	Missouri City, Texas/Ridge Point	2	Walter, Austin	5-8	200	RB	RS JR-2L	Crosby, Texas/Crosby
35	Phillips, Will	6-4	250	DL	RS FR	Franklin, Texas/Franklin	88	Wells III, Robby	6-6	260	TE	RS SR-3L	Katy, Texas/Taylor
76	Pierce, Sam	6-6	300	OL	RS JR-2L	Cypress, Texas/St. Pius X	13	Whitaker, Collin	5-10	195	DB	RS FR	Plano, Texas/Prestonwood Christian
30	Rahman, Josh	6-0	215	DE	RS SR-2L	Sugar Land, Texas/Ft. Bend Austin	6	White, Destri	6-0	215	SAF	SR-3L	Mesquite, Texas/Horn
23	Richardson, Isaiah	6-1	195	DB	FR	Richmond, Texas/Foster	95	Wilkins, Roe	6-3	265	DT	RS SO-1L	Sour Lake, Texas/Hardin Jefferson
29	Robert, Houston	6-0	185	SAF	RS SO-1L	Baton Rouge, La./Parkview Baptist	44	Womac, Brian	6-3	250	DE	RS SR-2L	Houston, Texas/Memorial
41	Royall, Randall	6-1	225	LB	FR	Houston, Texas/Stratford	40	Wright, Brady	6-3	250	DE	RS JR-2L	Cypress, Texas/Cy Fair
80	Sanchez, Jonathan	6-6	225	TE	FR	McAllen, Texas/Memorial	5	Wright, Lance	6-3	205	WR	RS JR-2L	Fairbanks, Alaska/North Pole
94	Schantz, Graysen	6-3	230	DE	RS SR-2L	Hickory Creek, Texas/Lake Dallas							
53	Schuman, Trey	6-2	265	DL	FR	Burleson, Texas/Burleson							
8	Silcox, Dylan	6-2	200	DB	RS FR	Winnie, Texas/East Chambers							
3	Smalls, Miklo	6-0	202	QB	FR	Plano, Texas/East							
50	Smith, Corbin	6-4	323	OL	FR	Port Neches, Texas/Nederland							
11	Smith, Parker	6-3	210	WR	GS-2L	Richmond, Texas/Travis							
26	Sorensen, Nicholas	6-0	180	WR	FR	Cypress, Texas/Cy Ranch							

Aston Walter WR 12 D Angelo Ellis DB WR 49 D.J. Green LB 28 Aaron Cephus Jack Fox Κ 13 Collin Whitaker DB 28 Cole Thomas SAF 50 Corbin Smith OL 2 Austin Walter RB 14 Christian Bertrand DB 29 Houston Robert SAF 51 Peter Godber OL 2 Brandon Douglas-Dotson CB 14 OB 30 Josh Rahman DE 52 JaVante Hubbard DL 3 Jackson Tyner Miklo Smalls OB 15 Uzoma Akunebu I B 31 Martin Nwakamma SAF 53 Cole Flms OL 3 Ford Corbett SAF 15 J.T. Granato OB 32 Nolan Spencer WR 53 Trey Schuman DI 4 Sam Glaesmann OB 16 **Robbie Blosser** QB 33 Anthony Ekpe LB 54 **Trey Martin** OL Dasharm Newsome DB 16 Joshua Cummings CB 33 Emmanuel Esukpa RB 55 Jae Phan DF Joe Ballard Cory Klingler 5 Lance Wright WR 17 J.T. Ibe SAF 34 LB 56 OL WR 18 WR 35 DL 58 Shea Baker OL 6 Chris Boudreaux Kylen Grayson Will Phillips Destri White SAF 18 **Tvrae Thornton** DB 36 Myles Adams DI 58 **Emmanuel Ellerbee** I B 6 Justin Bickham CB 18 Haden Tobola 36 Paine Matiscik FB 59 Matt Morris LB Κ Jordan Myers WR 19 V.J. Banks CB 37 Jacob Grams SAF OL 60 Crockett Mokry DS Calvin Anderson Cameron Montgomery WR 19 Evan Marshman OB 39 Clayton Malcomb 66 OL 8 Dylan Silcox DB 20 Nyakwol, George DB 39 Camden Miller LB 68 Gregor MacKellar OL 8 Jorian Clark CB 21 Nick Uretsky LB 40 **Brady Wright** DE Kenneth Thompson OL 9 70 Jesse Hudak WR 22 Lawrence Cimino CB 41 Randall Rovall IB 74 Jack Greene OL 9 Kenneth Orii DF 23 Isaiah Richardson DB 42 Dvlan James I B 75 Matt Terrill OL 10 Austin Trammell WR 25 Nahshon Ellerbe RB 44 **Brian Womac** DE Sam Pierce OL 10 76 Parker Smith WR 25 Will Harrison Κ 45 Samuel Stewart RB Uzoma Osuii OL 11 77 12 Austin Conrad WR 26 Nicholas Sorensen WR 46 Garrett Grammer LB 79 Joseph Dill OL

NUMERICAL ROSTER

		<u>ienic</u>
80	Jonathan Sancez	TE
81	Cameron Johnson	WR
82	Jaegar Bull	TE
83	Rhett Cardwell	WR
84	Trevor Long	WR
86	Chris Barnes	TE
88	Robby Wells III	TE
89	Brandt Peterson	TE
90	Blain Padgett	DE
91	Carl Thompson	DT
92	Elijah Garcia	DL
93	Parker Hanusa	DL
94	Graysen Schantz	DE
95	Roe Wilkins	DT
96	Zach Abercrumbia	DT
99	Preston Gordon	DT

NUMERICAL ROSTER

PRONUNCIATION GUIDE

No	Name	Pronunciation	No	Name	Pronunciation
96	Zach Abercrumbia A	ber-crumb-bee-uh	36	Paine Matiscik	Mat-is-sick
15	Uzoma Akunebu	Oo-zo-mah	60	Crocket Mokry	Moe-cree
		Ah-koo-neyboo	31	Martin Nwakamma	Wa-kah-ma
20	Jorian Clark	Jorr-ian	29	Houston Robert	Roe-bear
25	Nahshon Ellerbe	El-er-bee	11	James Sanft	San-fit
33	Emmanuel Esukpa	Uh-soup-ah	18	Haden Tobola	Ta-bowl-ah
93	Parker Hanusa	Hah-new-sa	21	Nick Uretsky	You-rett-ski
52	JaVante Hubbard	Ja-von-tay			
17	J.T. Ibe	Ee-bay			



ZACH ABERCRUMBIA DT, 6-2, 300, SOPHOMORE DALLAS, TEXAS SKYLINE HS

Rice

Preseason second team selection by Phil Steele... Enjoyed a strong start to his sophomore year before an injury cut season short... Granted a medical hardship and returns as a sophomore this year... 2016 Commissioner's Honor Roll... Honoring former All-SWC nose guard Matt Sign as part of the Owls' Honor Jersey program.

2016

Started the first four games before seeing his season end due to an upper body injury that required surgery... Matched his career-high with four tackles twice (Army and North Texas)... Credited with his first career sack vs. Baylor.

2015

True freshman who saw action in 11 of 12 games... Had the

best game of young career vs. LA Tech, finishing with four tackles including sharing his first TFL... Set up the Owls' 1st TD at UTEP with his first career forced fumble... Blocked a PAT vs. Southern Miss... Credited with his first career tackle at Texas.

Skyline High School

All-District 9-6A, All-Area and second-team APSE All-State selection as a senior at Skyline High for coach Reggie Samples... Led Skyline to the 6A D1 semifinals... Team captain... Finished with 81 tackles, 22 of which were for loss (14 sacks), 1 forced fumble, 1 fumble recovery and 20 quarterback hurries... Ranked by Dave Campbell's Texas Football as the #6 defensive tackle in its postseason edition and at #87 in their final Texas 150...Member of Dave Campbell's Texas Football's Texas Top 300 and listed as one of the top 25 defensive tackles... Member of the National Honor Society... Who's Who in High School... Ranked in the top 15% of his graduating class.

Personal

Full name: Zachary Lamont Abercrumbia... Born: June 30 at Dallas, Texas. ... Parents: Billy and Sherry Abercrumbia (two brothers, two sisters)... Sister, Sherena, played basketball at Lon Morris and Hampton... Rice major: Sports Management...Rice College: Sid Richardson.

Zach Ambercrumbia's Career Stats

DEFENSE	UT	AT	TOT	TFL	SACK	FF	FR	PD	QBH
2015	6	5	11	1.5/3	-	1	-	-	1
2016	4	10	14	1.5/7	1.0/4	-	-	-	-
TOTAL	10	15	25	3 0/10	1 0/4	1	-	-	1

Single Game Highs Tackles: 4 two times Sacks: 1.0 vs. Baylor (S 16, 2016) Tackles for Loss: 1.0 two times





MANSFIELD SUMMIT HS

Rice

Saw immediate action as a true freshman and looks to build on that momentum in 2017

2016

True freshman who made his debut in opener at WKU and had nine tackles on the season... Credited with three tackles vs. Baylor and added two vs. North Texas... Credited with a sack and forced fumble vs. North Texas.

Mansfield Summit High School

Second team All-State on offense and All-District 14-5A on both offense and defense as the Jaguars finished 10-2 and were Bi-District champions ... Second-team Academic All-State as well ... Credited with 93 knockdown blocks as a senior on offense while also recording 84 tackles, including 15 for loss

(nine sacks) and an interception...Second team DFW Super Team by the Ft. Worth Star Telegram ... Dual regional gualifier in shot and discus and a regional qualifier in powerlifting as a junior... Member of the National Honor Society.

Personal

Full name: Myles Jordan Adams... Born: Mar. 9 ... Parents: Lish and Valerie Adams...Rice Major: Undecided (Socal sciences division)...Rice College: McMurtry.

Myles Adams' Career Stats

DEFENSE	UT	AT	тот	TFL	SACK	FF	FR	PD	QBH
2016	7	2	9	1.0/10	1.0/10	1	-	-	1

Single Game Highs Tackles: 3 vs. Baylor (S 16, 2016) Sacks: 1.0 vs. North Texas (S 24, 2016) Tackles for Loss: 1.0 vs. North Texas (S 24, 2016)



Uzoma **AKUNEBU** LB, 5-11, 230, SOPHOMORE **AUSTIN, TEXAS**

Rice

Looks to build on experience gained from playing time as a true freshman.

2016

Saw action in six games as a true freshman... Made his debut at Army and picked up his first career tackle... Added a second at Southern Miss.

St. Stephens Episcopal High School

Four-year starter for coach Ed Wolkind and the Spartans who finished 2015 with a 6-4 record... Team captain... Honored by the Austin American Statesman with one of their weekly game ball awards after recording four sacks, blocking a punt and scoring three touchdowns on offense in a victory over St. Dominic Savio... Two-time winner of the Spartans "Hardest Hitter" award.... Plays the guitar and active in the school's guitar ensemble and jazz band.

Personal

Full name: Uzoma Anthony Akunebu, Jr. ... Born: Nov. 21... Parents: Uzoma and Helen Akunebu...Rice Major: Undecided (Engineering division)...Rice College: Richardson.

Uzoma Akunebu's Career Stats

DEFENSE	UT	AT	TOT	TFL	SACK	FF	FR	PD	QBH
2016	2	0	2	-	-	-	-	-	-

Single Game Highs Tackles: 1 two times



Rice

Honorable Mention All C-USA pick after starting all 12 games in 2016 and a preseason second team selection by Athlon and Phil Steele.

2016

Honorable Mention All C-USA by league coaches... Closed season strongly, earning lineman of the game honors vs. Charlotte and UTEP and grading out over 90% in each game... Credited with 26 knockdowns and five pancake blocks... Made his 24th consecutive start vs. Stanford and heads into 2017 as the Owls' active leader among linemen with his starts and consecutive starts.

2015

Stepped into starting role in the opener against Wagner and

was one of three returners who started all 12 games, but the only one to do so at the same position.

Westlake High School

All-Centex selection as a senior at Austin Westlake for coach Darren Allman after earning All-District 17-4A as a junior at Georgetown for coach Jason Dean as the Eagles reached the finals of the 4A D-I state title game against Denton Guyer... Area qualifier in the discus as a junior and finished fourth... Member of National Society of High School Scholars and the National Honor Society... Boys State delegate.

Personal

Full name: Calvin Lee Anderson... Born: March 25 at Philadelphia, Pa. ... Parents: DeVry and Keika Anderson (two sisters)... Father, DeVry, played football at Army... Grandfather played professional tennis...Rice Major: Mathematical Economic Analysis)... Rice College: Brown.



SHEA BAKER OL, 6-1, 295, FRESHMAN ROUND ROCK, TEXAS CEDAR RIDGE HS

Cedar Ridge High School

Second team All-State, All-CenTex and two-time District 13-6A Offensive Lineman of the Year for coach Shawn Bell at Cedar Ridge as the Raiders captured the district and bi-district titles in his senior year, finishing with an 11-1 record before falling to eventual Region II champ Klein Collins... Did not allow a sack as a senior... District 13-6A Offensive Newcomer of the Year as a sophomore... A member of the National Honor Society and an honorable mention Academic All-State selection.

Personal

Full name: Shea Baker... Born: September 25 at Austin, Texas ... Parents: Brian and Stephanie Lendecky... (three brotheers, two sisters).... Rice Major: Undeclared... Rice College: Sid Richardson.



JOE BALLARD LB, 6-0, 205, SENIOR MANHATTAN, KAN. MANHATTAN HS

Rice

Former walk-on and steady performer on special teams who looks to bounce back after missing last year with an injury.

2016

Missed the season after sustaining an injury at the start of training camp.

2015

Saw action in all 12 games... Recorded two tackles on the season... Picked up tackles at Texas and against Louisiana Tech.

2014

Tied for fifth on the team with three special teams tackles, all of them on kickoff coverage... Saw action in all 13 games... Picked up first career tackle at Marshall and added stops on kickoffs

vs. UTEP and at Marshall.

2013

Redshirted... Earned one Scout Team Player of Week honor.

Manhattan High School

Defensive MVP of the Centennial Conference as a senior... Also lettered four times in golf and led his team to the Kansas state tournament as a senior.

Personal

Born: Feb. 28... Parents: Steve and Becky Ballard... (two sisters).. Grandfather (Ross Ballard) played basketball at Kansas State... Rice College: Baker... Mechanical Engineering major.

Joe Ballard's Career Stats

DEFENSE	UT	AT	тот	SACK	TFL	FF	FR	PD	INT
2014	3	0	3	-	-	-	-	-	-
2015	1	1	2	-	-	-	-	-	-
TOTAL	4	1	5	-	-	-	-	-	-

Single Game Highs

Tackles: 1 five times



V.J. BANKS CB, 6-1, 195, SENIOR BRYAN, TEXAS BRYAN HS

Rice

Most experienced of the Owls corners heading into his senior year... 2016 Conference USA Commissioner's Honor Roll.

2016

Started 11 of 12 games and was credited with a career-high 37 tackles... Graded 100% vs. UTEP... Picked off his second career pass on a deflection at Southern Miss and added a TFL, a forced fumble and a PBU vs. the Golden Eagles... Returned to the starting lineup at corner in the opener at WKU and was credited with a career-high six tackles.

2015

Credited with a career-best five tackles at Baylor and matched that at UTEP... Tied for team lead with four tackles vs. Texas... Made his first career start vs. Wagner and was credited with



2014

Shook off an injury in fall camp to move into the cornerback rotation as a true freshman...Played in the last 10 games and was credited with three tackles, a pair of pass breakups and one interception... Also returned a pair of kickoffs for 33 yards... Made his debut at Southern Miss and then picked off his first career pass the following week vs. Hawai'i... Credited with two tackles at FIU... Broke up passes at Army and Marshall.

Travis Bryan High School

First team All-District 14-5A as a senior for coach Ross Rogers and also named district return specialist MVP... Second-team All Brazos Valley... Finished senior year with 50 tackles (two for loss), broke up six passes and intercepted another... Hauled in five career interceptions on defense while catching 45 passes for 731 yards and five scores on offense... All-district selection in basketball and regional qualifier in high jump... Academic All-State in basketball as a freshman and in football as a senior.

Personal

Full name: Vernon James Banks... Born: May 2 in Baton Rouge, La. ... Parents: Vernon and Mary Banks (one sister)... Rice Major: Kinesiology...Rice College: Jones.

V.J. Banks' Career Stats

DEFENSE	UT	AT	TOT	SK/Y	TFL/Y	FF	FR	PBU	INT/Y
2014	3	0	3	-	-	-	-	3	1/28
2015	20	8	28	-	-	-	-	1	-
2016	28	9	37	-	1.0/1	1	-	5	1/0
TOTAL	51	17	68	-	1.0/1	1	-	9	2/28
KICK RETU	RNS		NO	YDS	AVG		TD		LG
2014			2	33	16.5		0		19

Single Game Highs

Tackles: 6 @ WKU (S 1, 2016) Solo tackles: 4 two times Kickoff Return (long): 19 @ Louisiana Tech (N 29, 2014) Punt Return (long): 22 vs. Charlotte (N 28, 2015)



CHRIS BARNES P, 6-1, 255, SOPHOMORE THE WOODLANDS, TEXAS COLLEGE PARK HS

Rice

Made the switch to punter in the spring... Conference USA Commissioner's Honor Roll (2016 & 2017).

2016

Reserve tight end.

College Park High School

Preseason All-State as a senior and First team All-District as a punter... Member of the Student Leadership.

Personal

Full name: Christopher Patrick Barnes... Born: Aug. 8 ... Parents: Bill and Jane Barnes... Brother Matt (McMurry) and uncles Glenn (Wake Forest) and Robert (SMU) all played college football... Brother Kevin (UT-Permian Basin) played college baseball... Rice major: Undeclared (social sciences division)... Rice College: Baker.



CHRISTIAN BERTRAND DB, 5-11, 200, SOPHOMORE MISSOURI CITY, TEXAS HIGHTOWER HS

Rice

Looks to expand role after seeing extensive action in 2016.

2016

Credited with 18 tackles in his first extensive action... Tied for second on team with five special teams tackles overall and tied for team lead with five on kickoffs... Made his first career start at KAT in the opener at WKU... Credited with five tackles and broke up a pass in his starting debut.

2015

Saw only action of the year against Wagner before redshirting.

Hightower High School

Missed most of his senior season because of an injury... A member of the Houston Chronicle's Houston Top 100 and the

Vype Magazine preseason Top 100 for coach Padriac McGinnis for the Hurricanes... Also earned two letters in track... Fourtime Academic All-District selection... Carries a 3.6 GPA.

Personal

Full name: Christian Bertrand... Born: August 27 at Beaumont ... Parents: Christopher Bertrand and Ivonne Lander (one sister)... Rice Major: Kinesiology....Rice College: Martel

Christian Bertrand's Career Stats

DEFENSE	UT	AT	TOT	TFL	SACK	FF	FR	PD	QBH
2016	11	7	18	-	-	-	-	2	-

Single Game Highs Tackles: 5 @ WKU (S 1, 2016) Unassisted Tackles: 4 vs. Baylor (S 16, 2016)



JUSTIN BICKHAM CB, 6-1, 195, SOPHOMORE PFLUGERVILLE, TEXAS PFLUGERVILLE HS

Rice C-USA Commissioner's Honor Roll (2016 & 2017).

2016

Saw his hopes to build on a solid freshman campaign end early in fall camp when he suffered a lower leg injury that required surgery and forced him to redshirt.

2015

One of two true freshmen corners to see extensive action and named to the C-USA All-Freshman team... Led the team with five PBU while finishing with 13 tackles... Made his first career start vs. LA Tech and started the last five games... Credited with a season-best three pass breakups at FAU, including one on FAU's final possession of the game.

Pflugerville High School

First team All-District 13-6A as a junior as a cornerback and as a kick returner after earning all-district honors as a safety in his junior year for coach George Herrmann... Three-year letterman and two-year starter... Credited with 29 tackles and had one interception as a senior... National Honor Society member with a 3.70 GPA... Also a member of PALS.

Personal


Full name: Justin Gerard Bickham. Born: May 9 at Austin, Texas. ... Parents: Willie "Gerard" and Ivone (one sister)... Father played football at Southwest Texas (now Texas State) and led the Bobcats in KO returns in 1987... Nephew of former NBA player Travis Mays (King and Hawks).... Rice Major: Kinesiology....Rice College: Baker

Justin Bickham's Career Stats

DEFENSE	UT	AT	TOT	SK/Y	TFL/Y	FF	FR	PD	INT/Y
2015	10	3	13	-	0.5/1	-	-	5	-

Single Game Highs

Tackles: 4 vs. Charlotte (N 28, 2015) Solo tackles: 2 (four times) last vs. Charlotte (N 28, 2015) Pass Breakups: 3 @ Florida Atlantic (O 10, 2015)



CHRIS BOUDREAUX WR, 5-11, 155, FRESHMAN BEAUMONT, TEXAS CENTRAL HS

Central High School

Versatile athlete who starred at QB for Beaumont Central and coach Toby Foreman, leading the Jaguars to the District 22-5A title and a berth in the 5A-D1 playoffs where they fell to New Caney, 31-28 in overtime... Threw 26 touchdown passes for over 1,500 yards and added seven rushing touchdowns and 670 yards on the ground... Competes in the hurdles and high jump for the Jaguars, helping lead team three district titles... Beaumont Central Honor Roll honoree.

Personal

Full name: Christopher Boudreaux.. Born: November 21 at Lafayette, La. ... Parents: Toby and Crystal Foreman... (two sisters)... Rice Major: Undeclared... Rice College: Hanszen.



JAEGER BULL TE, 6-4, 213, FRESHMAN CORPUS CHRISTI, TEXAS FLOUR BLUFF HS

Flour Bluff High School

Standout in both football and basketball at Flour Bluff... MVP of District 30-5A as a senior quarterback for coach Chris Steinbruck, leading the Hornets to the area finals... Threw for 1,638 yards and 19 touchdowns and ran for 758 and 12 scores... Played receiver as a junior after transferring from Coronado (CA) HS where he led the Islanders to the CIF quarterfinals as a sophomore QB... Earned all-district honors as a power forward in basketball and earned THSCA Academic All-State honors in both football and basketball... National Honor Society member and Vice President of Flower Bluff's FCA chapter... Islander Achievement Award in Mathematics and Physical Education.

Personal

Full name: Jager Stone Bull.. Born: January 25 at Virginia Beach, Va... Parents: Dell and Kari Bull... (two brothers, one sister)... Father (Rear Admiral Dell Bull) is the currently the commander, Carrier Strike Group 3, Naval Base Kitsap, Washington and played foothball at Idaho... Great grandfather (Lester Stone) played for the Chicago Bears (1931-33), grandfather (Lyle Bull) played at Iowa State and four uncles also played college football... Rice Major: Undeclared... Rice College: Duncan.



CARDWELL WR, 6-1, 200, FRESHMAN HOUSTON, TEXAS KINKAID SCHOOL

Rice

Looks to make an impression in the spring after a redshirt year. 2017 C-USA Commissioner's Honor Roll.

Kinkaid School

Helped lead the Falcons to the SPC Championship...Accumulated over 800 total yards and seven touchdowns as a receiver and kick returner...Also contributed 47 tackles and six pass breakups as a free safety...Was named Kinkaid's Player of the Year.

Personal

Full name: Rhett Cardwell... Born: Aug. 6... Parents: Jeffrey and Debra Cardwell...Rice major: Undeclared (social sciences division)...Rice College: Martel.



WR, 6-4, 205, FRESHMAN HOUSTON, TEXAS **DEKANEY HS**

Rice

Looks to build upon a strong spring effort after missing last fall with an injury... Preseason fourth-team, All C-USAselection by Phil Steele.

AARON

CEPHUS

2016 Redshirted

Dekaney High School

Two-sport star at Dekaney earning All District 15-6A honors in both football and basketball ... A member of the Houston Chronicle and Vype Magazine's Houston Top 100 ... Finished his season strongly, scoring 13 touchdowns in district play, including eight in the last three games while averaging 32 yards per catch over that stretch Averaged 16 points per game in basketball as a junior for the regional finalists.

Full name: Aaron Cephus... Born: May 20 ... Parents: Rodney and Trenesa Cephus... Uncle (Marvin Cephus) played wide receiver at Tulane and had stints in several NFL training camps ... Father (Rodney) played football at Texas Southern... Rice Major: Undecided (humanities division)...Rice College: Lovett.



LAWRENCE CIMINO



CB, 5-10, 180, JUNIOR PLANO, TEXAS WEST HS

Rice

Walk-on who has seen action in games the last two years. C-USA Commissioner's Honor Roll (2015, 2016, 2017).

2016

Played in a pair of games (Army & FAU)

2015

Played in a pair of games (Wagner & Southern Miss)

Plano West High School

Won the National Army Reserves Scholar Athlete Award... Selected as a member of the First Team Academic All-State team... Led the Wolves to a 6-4 record in his senior season... Also competed in long jump for the track and field squad.

Personal

Full name: Peter Lawerence Cimino... Born: August 9 at Dallas... Son of Diana McMorris (one sister)... Served as a youth track and field volunteer coach...Rice Maior: Mathamatical Economic Analysis... Rice College: McMurtry.



JORIAN CLARK CB, 5-10, 185, JUNIOR

MESQUITE, TEXAS HORN HS

Rice Conference USA Commissioner's Honor Roll (2016, 2017).

2016

Saw action in seven games, finishing with six tackles including a career-best four vs. FAU.

2015

Saw action in 10 games as a freshman... Recorded 12 tackles, including 1.5 for loss... Had a season-high two tackles six times.

Dr. John Horn High School

First team All-District 12-5A as a junior safety, for coach Mike Overton and the Bi-District champs as a corner... One of two Jaguars to sign with the Owls (Destri White)... Ranked by *Dave Campbell's Texas Football* as the No. 10 corner and a member of its Texas Top 300... Three-year letterman... Finished with 85 tackles, 8 pass breakups and two interceptions... Also ran track and played soccer... Graduated with a 4.0 GPA... First team Academic All-State... A member of the NHS and Student Council.

Personal

Full name: Jorian Taylor McMillion Clark... Born: Jan. 9 at Dallas... Parents: Wendell and Renee Clark... Rice Major: Sport Managament... Rice College: Jones

Jorian Clark's Career Stats

DEFENSE	UT	AT	тот	SACK	TFL	FF	FR	PD	INT
2015	6	6	12	-	1.5/3	-	-	-	-
2016	5	1	6	-	0.5/1	-	-	-	-
TOTAL	11	7	18	-	2.0/4	-	-	-	-

Single Game Highs

Tackles: 4 vs. Florida Atlantic (N 5, 2016) Tackles for Loss: 1.0 vs. Southern Miss (N 14, 2015)



FORD CORBETT



SAF, 5-8, 185, JUNIOR FT. WORTH, TEXAS ALL SAINTS EPISCOPAL HS

Rice

Looks to build upon increased playing time in 2016.... Conference USA Commissioner's Honor Roll (2015, 2016 & 2017)... 2017 Rice Honor Athlete.

2016

Saw action in a career-high eight games and credited with his first three career tackles... Picked up his first career tackle in the opener at WKU and added a pair of stops at Stanford in the season finale.

2015

Saw action in four games.

All Saints Episcopal High School

Three-year letterman and two-year starter at All Saints Epis-

copal for coach Aaron Beck as the Saints were unbeaten in his last two years and sent 12 of 14 seniors in his class on to play college football.

Personal

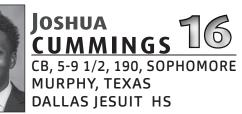
Full name: Bradford Gary Corbett III... Born: October 7 at Fort Worth... Parents: Brad and Jennifer Corbett... (one brother)... Rice Major: History, Business minor

Ford Corbett's Career Stats

DEFENSE	UT	AT	тот	SACK	TFL	FF	FR	PD	INT	
2015	-	-	-	-	-	-	-	-	-	1
2016	3	-	3	-	-	-	-	-	-	
TOTAL	3	-	3	-	-	-	-	-	-	2

Single Game Highs

Tackles: 2 @ Stanford (N 26, 2016)



Rice

Looks to expand role after picking up initial playing experience in 2016... Conference USA Commissioner's Honor Roll (2016 & 2017).

2016

Saw action in 10 games and credited with a pair of tackles... Made his debut in the opener at WKU... Credited with first career tackles vs. Prairie View and added a second vs. LA Tech.

Dallas Jesuit High School

All-District 9-6A as senior for coach Brandon Hickman at Dallas Jesuit Prep... Two-year starter for the Rangers... Father, Billy, played football at Texas Tech... National Achievement participant.... Rotary Youth Leadership Award winner... American African Outreach Society... High Ground Mission trips... Serves as a youth usher at his church.

Personal

Full name: Joshua Cummings. Born: April 7 at Dallas.. Parents: Billy Cummings and Dr. Tena Patterson (one brother)... Father played football at Texas Tech... Rice Major: Psychology... Rice College: Will Rice.

Joshua Cumming's Career Stats

DEFENSE	UT	AT	TOT	SACK	TFL	FF	FR	PD	INT
2016	2	-	2	-	-	-	-	-	-

Single Game Highs Tackles: 1 two times





OL, 6-4, 330, SOPHOMORE BAYTON, TEXAS LEE HS

Rice

Looks to expand on initial experience while bouncing back from an injury that shortened his initial campaign.. Conference USA Commissioner's Honor Roll (2017).

OSEPH

2016

Saw action in for games, including one start as a true freshman... Made his debut vs. Army after an injury to Connor Patterson created an immediate need for his services... Made a start at Southern Miss but was injured in the game and missed the remainder of the year.

Lee High School

Unanimous All District 22-5A as a senior after earning district honors as a sophomore and junior at Pasadena HS... Honorable mention All-State as a junior and senior... Houston Chronicle's Houston 100 and as one of Texas best 32 offensive linemen in Dave Campbell's Texas Football's "Texas Rising" postseason recruiting guide... Two-time Academic All-District selection.

Personal

Full name: Joseph Scott Dill. Born: Feb. 27 in Omaha, Neb. ... Parents: Raul Garcia and Maria Maya...Rice Major: Undecided (engineering division)... Rice College: Martel.



BRANDON DOUGLAS-DOTSON CB, 5-9 1/2, 180, JUNIOR HUTTO, TEXAS HUTTO HS

Rice

One of the Owls most experienced corners...2016 C-USA Commissioner's Honor Roll member.

2016

Saw action in 11 games and made a pair of starts, finishing the year with seven tackles and a pair of PBUs... Made his second career start at Army and was credited with a pair of stops.

2015

One of two true freshmen corners that saw extensive action in 2015, playing in 11 games and making his first career start vs. Charlotte... Finished with 11 tackles and one breakup... Had five of his tackles in his last two games, including a career-best three in his start vs. Charlotte... Credited with a season-best three tackles vs. LA Tech... Credited with two tackles vs. WKU and broke up his first pass in the opener vs. Wagner.

Hutto High School

First team All-District 17-5A as a senior wide receiver for coach Steve Van Meter, leading the Hippos to the state 5A Division II quarterfinals... Carries a 3.56 GPA... Also lettered in track and was a regional finalist in the 100 meters... Coached church league youth basketball.

Personal

Full name: Brandon Hamilton Douglas.. Born: Jan. 20, 1997 at Austin... Parents: Jeff Douglas and Melanie Dixon (one brother)... Rice Major: Sport Management... Rice College: Baker

Brandon Douglas' Career Stats

DEFENSE	UT	AT	тот	SACK	TFL	FF	FR	PD	INT/Y
2015	10	1	11	-	-	-	-	1	-
2016	7	-	7	-	-	-	-	2	-
TOTAL	17	1	18	-	-	-	-	3	-

Single Game Highs Tackles: 3 (twice) last vs. Charlotte (N 28, 2015) Solo tackles: 3 vs. Louisiana Tech (O 30, 2015)



ANTHONY EKPE

LB, 6-0, 215, FRESHMAN PFLUGERVILLE, TEXAS HENDRICKSON HS

Rice

Looks to move into the playing rotation after redshirting last year... Conference USA Commissioner's Honor Roll (2017).

Hendrickson High School

First team All-State (TAPSE) and District 13-6A Defensive MVP as the Hawks finished 9-3 and won the district title ... Compiled 78 tackles as a senior, 18 for loss (15 sacks) while forcing four fumbles and blocking three field goals as a senior ... Finished his career with 199 tackles with 30 for loss (27 sacks) ... Also ran the 400 meters in track ... National Honor Society member and Academic All-State honorable mention ... Served as an officer in FCS and active in the Business Professionals of America and the Texas Alliance for Minorities in Engineering.

Personal

Full name: Jude-Anthony Ekpe. Born: Apr. 1... Parents: Jude and Stella Ekpe (1 brother, 3 sisters)... Rice Major: Undecided (Social sciences division)...Rice College: Sid Richardson.



NAHSHON ELLERBE RB, 5-9, 205, SOPHOMORE FRISCO, TEXAS TRINITY CHRISTIAN ACADEMY

Rice

Earned his first playing time and enjoyed productive moments in 2016... C-USA Commissioner's Honor Roll (2016 & 2017).

2016

Led the Owls with a 27.8 average on six kickoff returns and with eight punt returns, including a long return of 19 yards against UTEP... Scored his first career touchdown vs. FAU on a seven-yard run... Caught three pass for six yards... Credited with three tackles on special teams, including a pair on punts.

2015

Redshirted

Trinity Christian Academy

TAPPS Division 1 All-State and All-District for coach Steve

Hayes at Trinity Christian Academy... Offensive MVP... Rushed for 2,046 yards with 27 rushing touchdowns and caught 55 passes for 781 yards as a senior... Ran for 4,912 yards and scored 76 rushing touchdowns on the ground in his career and added 1,871 yards and 15 touchdowns receiving... Ran track as a freshman and was named team MVP... National Honor Society member... National Art Honor Society... Academic All-State... Addison Rotary Club Student of the Month.

Personal

Full name: Nahshon Thomas Ellerbe... Born: Jan. 5 at San Jose, Ca. Parents: Shon and Roshounda Ellebe (one sister).. Father played football at San Jose State University... Rice Major: Sport-Management... Rice College: Wiess

Nahshon Ellerhe's Career Stats

	Nulls	non Encro	es career stats
KICK RETURNS	RET	YARDS	TD LONG
2013	6	167	0 34
PUNT RETURNS	RET	YARDS	TD LONG
2013	8	33	0 19

Long Kick Return: 34 two times Long Punt Return: 19 vs. UTEP (N 19, 2016)



EMMANUEL ELLERBEE



LB, 6-1, 235, SENIOR HOUSTON, TEXAS STRAKE JESUIT

Rice

Preseason C-USA Defensive Player of the Year and a consensus preseason All Conference USA selection... Preseason first-team All Texas College pick by Dave Campbell's Texas Football... Nagurski Award Watch List... Conference USA Commissioner's Honor Roll (2015 & 2017)

2016

First-team All-Conference USA selection by league coaches and Phil Steele after leading the conference in tackles per game (10.7) and solo tackles (70) and finishing second in total tackles (118)... One of two players to earn both first-team All C-USA and C-USA All-Academic honors (3.23 GPA in Civil Engineering)... Ranked sixth nationally with 10.7 tackles and tied for fourth in solos... Third on team with 8 TFL... Season tackle total matches Brian Raines' 2006 mark as the 10th most in

school history and his 70 solo tackles are the most since Travis Bradshaw (90) in 2009... Combined with fellow linebacker Alex Lyons for 209 tackles the most for a duo at Rice since Izzo (122) and Jay Lamy (97) combined for 219 in 1995... Had 7 doubledigit tackle games, matching the most in a season since Larry Izzo had seven in 1995... Had a career-high 16 tackles at Charlotte, the most by an Owl since Cameron Nwosu was credited with 16 at Marshall in 2011... Picked off his first career pass vs. Prairie View... Topped double-figures in tackles four straight weeks (Baylor, UNT, Southern Miss, UTSA)... First Owl to have four consecutive double-digit tackle totals since Bradshaw ran off a streak of six games to end the 2009 season and added a seventh to open 2010... Credited with a career-best 2.5 TFL, including his first career sack and a fumble recovery vs. North Texas. Leads the active Owls with four career fumble recoveries.

2015

Saw action in 12 games... Tied for C-USA lead and for seventh nationally with three fumble recorveries... Shared first career TFL at UTEP... Credited with a career-high six tackles at Baylor.

2014

Saw action in all 13 games and finished with 11 tackles...

20 | RICE FOOTBALL | PLAYER BIOGRAPHIES

Credited with a season-best three stops vs. Hawai'i... Broke up passes in the last two games.

Strake Jesuit

Second team All-District 19-5A as a junior and senior for coach James Clancy, finishing his career with 236 tackles (164 solos), five sacks, 10 hurries, four forced fumbles, three recoveries, five pass breakups while also blocking a pair of field goal attempts... Team MVP as a senior... Member of Dave Campbell's Texas Football's Texas Top 300 and the Houston Chronicle's Houston Top 100... Honorable Mention Academic All-State... Served on the Student Council as a senior and a member of the Black Student Union all four years at Strake.

Personal


Full name: Emmanuel Aben Ellerbee... Born: Nov. 20 at Houston... Parents: Aben and Latanga Ellerbee... Father, Aben, played football at Grambling State University... Rice Major: Civil Engineering... Rice College: Baker.

Emmanuel Ellerbee's Career Stats

DEFENSE	UT	AT	тот	TFL	SACK	FF	FR	PD	QBH
2014	7	4	11	-	-	-	-	2	-
2015	15	11	26	2.0/4	-	-	3	1	1
2016	70	48	118	8.0/26	3.5/13	-	1	2	3
TOTAL	92	63	155	10.0/30	3.5/13	-	4	5	4

Single Game Highs

Tackles: 16 @ Charlotte (N 12, 2016) Solo tackles: 13 vs. Baylor (S 16, 2016) Sacks: 1.5 @ Southern Miss (O 1, 2016) TFL: 2.5 vs. North Texas (S 24, 2016)



DANGELO ELLIS DB, 5-11, 165, SOPHOMORE HOUSTON, TEXAS

Personal


Full name: D Angelo Ellis...Born: Apr. 9 ... Parents: Andre and Felicia Ellis (4 brothers)...Mother, Felicia, played volleyball and ran track at Prairie View A&M... Rice Major: Undecided (Social sciences division)...Rice College: Baker.

D Angelo Ellis' Career Stats

DEFENSE	UT	AT	тот	SACK	TFL	FF	FR	PD	INT/Y
2016	15	1	16	-	-	-	-	5	1/0

Single Game Highs

Tackles: 5 vs. Prairie View A&M (O 22, 2016) Solo tackles: 4 two times



53

OL, 6-2, 270, SOPHOMORE COLLEGE STATION, TEXAS BRAZOS CHRISTIAN HS

Rice

C-USA Commissioner's Honor Roll (2016 & 2017)

2016

Reserve

Brazos Christian High School

First Team All-State on both the offensive and defensive line... Helped lead the Eagles to the State Semifinals in both 2013 and 2011... First Team All-State Academics... Member of National Honor Society.

Personal

Full name: Coleman James Elms. Born: Jan. 16... Parents: Troy and Caren Elms... Rice Major: Undecided (engineering division)...Rice College: Martel

2016

Rice

Made his debut in the opener at WKU and was pressed into the starting lineup vs. North Texas... Credited with two tackles and broke up a pass vs. the Mean Green and added a pair at Southern Miss... Picked off his first career pass vs. Prairie View and deflected a second that was also picked, setting up a pair of touchdowns... Also credited with a career-high five tackles.

True freshman who was pressed into immediate playing time

Cy Ridge High School

and responded with 16 tackles.

All District 17-6A as well as on the all district academic team ... On Dave Campbell's Texas Football Hot 300 as well as the Houston Chronicle and Vype Magazine's Houston Top 100.



EMMANUEL 3

RB, 5-11 1/2, 230, SOPHOMORE GRAND PRAIRIE, TEXAS MANSFIELD HS

Rice

Saw first career action, playing in 10 games... C-USA Commissioner's Honor Roll (2016 & 2017).

2016

Scored a pair of rushing touchdowns this year while battling injuries... Rushed for a career-high 24 yards at USM, including a career-long carry of 15... Saw his first action in the backfield against Baylor, rushing for 16 yards on six carries and scoring his first career touchdown... Scored in his second consecutive game with a one-yard run at North Texas.

2015

Redshirt.

Mansfield High School

First team All-District 8-6A as a senior at Mansfield for coach

Jeff Hulme ... Ran for 743 yards on 125 attempts (5.9 per carry) and scored 10 touchdowns... Added a 61-yard TD on his lone pass reception...Two-year starter... Also participated in track... Member of state qualifying 4x200 relay as a sophomore.

Personal

Full name: Emmanuel Ukelabuchi Esukpa... Born: Nov. 28 at Dallas... Parents: Stanley and Millicent Esukpa (one brother, one sister)... Rice Major: SportManagement... Rice College: Sid Richardson

Emmanuel Esukpa's Career Stats

RUSHING	ATT	YARDS	YDS/ATT	LONG	TD
2016	17	56	3.3	15	2

Single Game Highs

Rushing Attempts: 6 vs. Baylor (S 16, 2016) Rushing Yards: 24 @ Southern Miss (O 1, 2016) Touchdowns: 1 two times





K, 6-1 1/2, 215, JUNIOR ST. LOUIS, MO. LADUE HORTON WATKINS HS

Rice

Preseason All C-USA pick by Athlon and second-team selection by Phil Steele... C-USA Commissioner's Honor Roll (2016 & 2017).

2016

Honorable Mention All-C-USA selection by the coaches after leading C-USA punters with 27 punts inside the 20 (75 punts) and third with 13 of 50 yards or longer... Averaged a seasonhigh 45.2 on five punts vs. North Texas including two inside the 20 and a pair over 50... Average took a hit with a 29-yarder that was downed at the Mean Green 14... Enjoyed a stellar debut as the Owls' punter, averaging 44.7 on seven kicks in the opener at WKU... First punt of the year was downed at the WKU five... Hilltoppers attempted to return two punts, both for lost yards (-4 total).

2015

True freshman who handled kickoffs all year and handled placements in the first two... Averaged 65 yards and had four touchbacks on five kickoffs at FAU... Converted his first career field goal at North Texas (20 yards)... Averaged 62.6 yards on nine kickoffs, including three touchbacks and was 5x5 on PATs in his debut vs. Wagner.

Ladue Horton Watkins High School

All-State selection as a punter (first team) and placekicker (second team) as a senior for coach Mike Tarpey... Averaged 45.9 yards on 47 punts, while converting 49/50 PATs and 17/23 field goals as a senior... Set a Missouri state record with his 17 field goals... Threw for 1,900 yards and 18 touchdowns and ran for three more as the Rams starting quarterback... Ranked by Kohls as the 13th best punter and 15th best kicker in the nation... Suburban Central Conference Player of the Year as a catcher in baseball as a junior, batting .489... AP Scholar.

Personal

Full name: John Edward Fox ... Born: Sept. 1 at Dallas... Parents: Pat and Beth Fox... Rice Major: Economics... Rice College: Brown

Jack Fox's Career Stats

PUNTIN	G	NO	YDS	AVG	LG	FC	тв	120	50+	BLK
2015		-	-	-	-	-	-	-	-	-
2016		75	3051	40.7	58	28	3	27	13	1
TOTAL		75	3051	40.7	58	28	3	27	13	1
FG	FG	PCT	1-19	20-29	30-3	9 40	-49	50+	LG	BLK
2015	1-2	.500) –	1-2		-	-	-	20	-
2016	1-1	1.00	0 -	1-1		-	-	-	29	-
TOTAL	2-3	.667	- '	2-3		-	-	-	29	-
КО			NO.	YARDS	AV	G	тв	OB		
2015			51	3248	63.	7	25	1		
2016			59	3591	60.	9	25	3		
TOTAL			110	6839	62.	2	50	4		

Single Game Highs

Most Punts: 10 vs. Baylor (S 16, 2016) Long: 58 @ Army West Point (S 10, 2016) Avg. Yards: 47.0 vs. UTEP (N 19, 2016)



92

DL, 6-5, 305, FRESHMAN SAN ANTONIO, TEXAS STEVENS HS

Rice

2016

Looks to make an impact after redshirting in 2016... C-USA Commissioner's Honor Roll (2017).

Redshirt

Stevens High School

All-District 27-6A selection as a senior... Second-team All-San Antonio area and named one of San Antonio's top ten recruits by the San Antonio Express News... Credited with 100 tackles as a senior, including six sacks and eight hurries... Team captain as a senior.... Three-year letterman... Played in the San Antonio Sports All-Star game in January.

Personal

Full name: Elijah Garcia. Born: Mar. 11... Parents: Candido and Stephanie Garcia (1 sister)... Rice Major: Undecided (Social sciences division)...Rice College: McMurtry.



SAM GLAESMANN QB, 6-3, 210, FRESHMAN WACO, TEXAS MIDWAY HS

Rice

Looks to compete for playing time at quarterback after redshirting... C-USA Commissioner's Honor Roll (2017).

2016

Redshirted in the fall and then led the Owls with 178 total yards and three touchdowns in the Spring Game... He was three-of-five for 95 yards while connecting on touchdowns passes to Robby Wells III and Aaron Cephus. He also rushed five times for 83 yards, including a 70-yard touchdown.

Midway High School

Offensive MVP in All-District 12-6A as the Panthers won the district and advanced to the regional semifinals ...Third team All State by TSWA... Honorable Mention Subway Super Team by *Dave Campbell's Texas Football* ... All-CenTex second team by

the Waco Tribune and Centex Top 25 ... One of Texas' best 32 quarterbacks in DCTF's postseason recruiting guide... Threw for 3,017 yards and 29 touchdowns and added 605 yards and four scores on the ground... Second-team Academic All-State ... Member of the National Honor Society, PALS, Spanish Club and Business Professionals of America.

Personal

Full name: Sam Glaesmann. Born: Sept. 19... Parents: Ronnie and Mary Lou Glaesmann (1 brother)... Brother Todd was a third round pick of Tampa Bay in the 2009 Major League Draft and currently is in the Chicago Cubs farm system ... Uncle (Don McIntosh) played offensive line at Houston... Rice Major: Undecided (Social sciences division)... Rice College: Martel.



PETER GODBER OL, 6-3, 300, SENIOR TORONTO, ONT. ST. ANDREW'S COLLEGE

Rice

One of the veterans along the offensive line who has played in 36 games in his first three years , the last 23 as a starter... C-USA Commissioner's Honor Roll (2014, 2015, 2016 & 2017)... Joined fellow offensive lineman Trey Martin and linebacker D. J. Green as 2017 Rice Scholar-Athletes for football... Carl Isgren Iron Owl Award for his work in the weightroom.

2016

Switched to No. 73 for the year as part of the Owls' Honor Jersey program to honor former Owl head coach Ray Alborn... Saw his streak of 16 consecutive starts end when he missed the Southern Miss game with an injury, but returned the following game and started 11 of 12 on the year.

2015

Started all 12 games in his first year as a starter (9 at LG/3 RG)... Recovered a fumble on an interception return vs. Texas to set up the Owls first touchdown.

2014

Saw action in all 13 games as a redshirt freshman.

2013

Redshirted.

St. Andrew's College

Named a city and provincial all-star as a senior for coach Len Gurr at St. Andrew's College... A three-year starter for the Saints and was ranked as the No. 2 player in Canada as a senior... Led St. Andrews to the Canadian Independent School Athletic Association title at the Rogers Center in Toronto... Played for the World Team in the 2012 IFAF International Bowl.

Personal

Full name: Peter Clark Godber... Born: July 17... Parents: Mike Godber and Elizabeth Werry (one brother, one sister)... Rice major: Kinesiology, and SportManagement... Rice College: Jones.



PRESTON GORDON



DT, 6-0, 280, JUNIOR McKINNEY, TEXAS FRISCO HERITAGE HS

Rice

Delivered a solid and productive sophomore season for the Owls at defensive tackle.

2016

Active career leader with 16 starts on the defensive line, including 10 in 2016... Tied for the team lead with 3.5 sacks and led interior linemen with 31 tackles and 6.5 TFLs... Has been credited with at least one TFL in 12 of his last 18 games... Credited with four stops, including a sack, vs. UNT.

2015

Redshirt freshman made six starts at DT... Finished strongly, picking up a TFL in six of last seven games to finish second on squad with 6.5... Led interior line with his TFL and 2.5 sacks... Shared sack of FAU quarterback Jaquez Johnson on 4th down to clinch win... Finished day with career bests in sacks (1.5) and TFL (2)... Credited with a career-best six tackles vs. WKU.

Frisco Heritage High School

First team All-District 9-4A as a senior and a second team selection as a junior for coach Che Hendrix... Finished his career with 209 tackles, including 17 sacks, 24 total tackles for loss and four forced fumbles while also rushing for two touchdowns... Lettered one season in basketball... Participated in the Boys 2 Men Leadership Program and also worked as a youth volunteer at his church.

Personal

Full name: Preston DeWayne Gordon... Born: Nov. 8 at Irving... Son of Veanneitta Gordon... Rice Major: SportManagement ...Rice College: Martel

Preston Gordon's Career Stats

DEFENSE	UT	AT	тот	TFL	SACK	FF	FR	PD	QBH
2015	16	6	22	6.5/25	2.5/13	-	-	-	-
2016	19	12	31	6.5/32	3.5/25	-	-	-	1
TOTAL	35	18	53	13.0/57	6.0/38	-	-	-	1

Single Game Highs

Tackles: 6 vs. WKU (O 3, 2015) Sacks: 1.5 at Florida Atlantic (O 10, 2015) Tackles for Loss: 1.5 at Florida Atlantic (O 3, 2015)



Richmond Foster High School

Second-team, All-state selection as both a junior and senior for coach Shawn McDowell, teaming with fellow Rice signee Isaiah Richardson to anchor a Falcons defense that sparked a berth in the 5A-D1 semifinals and 14-1 record... District 27-5A Defensive MVP and a finalist for the Touchdown Club of Houston's Defensive Player of the Year... Dave Campbell's Texas Football's preseason Texas Top 300 and DCTFB's 2016 Subway Super Team and Class of 2017... Posted 131 tackles, 30 TFL, 10 sacks, five fumble recoveries and three fumbles forced and a senior and concluded his career with 353 tackles, 74 TFL, 34 sacks, seven fumble recoveries, six fumbles forced, six blocked field goals and a pair of interception returns for touchdowns... Honorable mention THSCA Academic All-State.

Personal

Full name: Garrett Grammer... Born: December 18 at Corpus Christi, Texas... Parents: John and Lana Grammer... (two sisters).... Father played Basketball at Oklahoma in 1981, cousins Shane (Oklahoma State DL) and Korey (UTEP LB) Jarka played D1 football... Rice Major: Undeclared... Rice College: Lovett.



Rice

Saw action in four games as a redshirt freshman... C-USA Commissioner's Honor Roll (2016 & 2017).

2016

Threw for a season-best 56 yards (5-11-0) against Stanford in the season finale, leading the Owls on a 92-yard scoring drive in the 4th quarter...Completed his first passes against FAU (2-5-1, 27 yards).... Made his debut vs. Prairie View, leading a scoring drive that was capped by his first career touchdown, a four-yard run on his only carry.

Kinkaid High School

Three-time All Southwest Preparatory Conference selection and the player of the year as a senior for coach Nathan Larned... Completed 62% of his passes as a senior and

compiled a 115.1 quarterback rating...Threw for over 9,000 yards and 81 touchdowns in his three seasons with the Falcons... Led them to the SPC title as a junior... A member of the Houston Chronicle's Houston Top 100 ... Ranked by Dave Campbell's Texas Football as the #10 quarterback in its postseason edition ... Member of DCTF's Texas Top 300 and listed as one of the top 30 guarterbacks heading into his senior year... Also lettered in basketball and baseball... Plays the guitar and piano.

Personal

5

Full name: John Tyler Granato.. Born: March 18 at Houston... Parents: John and Wendy Granato (two sisters)... Rice Major: SportManagement... Rice College: Duncan.

J.T. Granato's Career Stats

PASSING	COMP	ATT	РСТ	YDS I	ONG	TD	INT
	8						

Single Game Highs

Pass Completions: 5 @ Stanford (N 26, 2016) Pass Attempts: 11 @ Stanford (N 26, 2016) Passing Yards: 56 @ Stanford (N 26, 2016)





Rice

Looks to build on an outstanding campaign as a true freshman... Preseason All C-USA (fourth team) by Athlon... C-USA Commissioner's Honor Roll (2017).

2016

Finished second on the team with 33 receptions and 381 yards while playing in just eight games as a true freshman... Had been ticketed to for a redshirt year, but averaged 4.1 catches and 47.6 yards per game after taking the field... Compiled 32 catches, 377 yards and a pair of touchdowns in his last seven games, including a career-best 11 for 90 at Charlotte... Ran for a career-best 41 yards on four carries vs. UTEP... Joined with Zach Wright (12) to become the first pair of Owls to reach double figures in catches in a game since the Owls switched to the spread attach in 2006... Found the end zone for the first

time in his career with a 50-yard catch and run vs. Prairie View... finished with a career-best four catches for 75 yards vs. the Panthers... Made his debut against Southern Miss and caught his first pass (four yards).

Westlake High School

Second team All-District 14-6A, helping spark Westlake to the 6A D1 state title game ... Caught 39 passes for 630 yards and 10 touchdowns and rushed for 100 more after missing the first seven games with an ankle injury ... Caught seven passes for 136 yards and two touchdowns as Westlake ended Allen's 57game winning streak in the state semifinals ... Caught 48 passes for 739 yards and 11 touchdowns in his career ... Regional qualifier in the 4x200 relay in track ... Academic All-State Honorable Mention ... Member of the National Honor Society and FCA.

Personal

Full name: Kylen Granson. Born: Mar. 27... Parents: David and Heather Granson... Rice Major: Undecided (natural sciences division)... Rice College: Duncan.

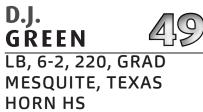
Kylen Granson's Career Stats

RECEIVING	REC	YARDS	YDS/REC	LONG	TD
2016	33	381	11.5	50	2
RUSHING	ATT	YARDS	YDS/ATT	LONG	TD
2016	4	41	10.2	19	0

Single Game Highs

Receptions: 11 @ Charlotte (N 12, 2016) Receiving yards: 90 @ Charlotte (N 12, 2016) Receiving Touchdowns: 1 two times





Rice

Standout on special teams and in the classroom who looks to increase playing time after a solid spring that moved him to the top of the depth chart at the Mike LB spot... One of three Owls enroleld in grad school this fall after recieving his degree in Sport Management this past spring... The first Rice football player to be a four-time recipient of the C-USA Commissioner's medal (3.75 GPA or higher)... Recipient of the 2017 Dr. Hubert E. Bray Scholar Athlete of the Year award... Two-time Rice Scholar-Athlete for football.

2016

Played in the final three games after missing the first nine with an injury... Helped key the Owls rally from a 21-0 deficit at Charlotte by forcing a fumble on a punt return to set up a score to cut the margain to 21-16.

2015

Played in all 12 games and was credited with a career-best 11 tackles... Led team with six special teams stops.

2014

Played in all 13 games as a reserve and on special teams... Credited with three tackles, all on special teams... Credited with his first tackle at Notre Dame.

2013

Redshirted while earning a pair of Scout Team Player of the Week honors.

Mesquite Horn High School

Co-Defensive MVP of District 12-5A as a senior for coach Rodney Webb and the Jaguars... Led Horn to its most successful season to date, finishing with an 8-4 record and a Bi-District title... Honorable mention All-State pick... Two-year starter who set the career tackles record by averaging 10.3 tackles per game (228 total)... Named to the *Dave Campbell's Texas Football's* Top 20 Linebackers prior to his senior year... Ranked by ESPN as the nation's 39th best outside linebacker and the state's 59th best player... Second-team Academic all - state selection... Played in the school orchestra.

Personal

Full name: David Dwayne Green Jr. ... Born: July 12... Parents: David and Karen Green (one sister)... Rice major: Masters of Accounting... Rice College: Jones.

D.J. Green's Career Stats

DEFENSE	UT	AT	TOT	SACK	TFL	FF	FR	PD	INT/Y
2014	1	2	3	-	-	-	-	-	-
2015	4	7	11	-	-	-	-	-	-
2016	1	1	2	-	-	1	-	-	-
TOTAL	6	10	16	-	-	1	-	-	-

Single Game Highs

Tackles: 3 vs. Wagner (S 5, 2015)



JACK GREENE OL, 6-4, 345, FRESHMAN MISSOURI CITY, TEXAS RIDGE POINT HS

Rice

2016 Redshirt who looks to move into the playing rotation

Ridge Point High School

Three-year starter who was an All-District 23-5A selection as the Panthers reached the semifinals of the 5A Division II playoffs ... Member of the RPHS Honor Roll.

Personal

Full name: Jack Greene. Born: Nov. 30... Parents: James and Aysha Greene... Rice Major: Undecided (natural sciences division)... Rice College: Martel.



Rice

2013 signee who enrolled in spring of 2014, then redshirted after an injury... C-USA Commissioner's Honor Roll (2015, 2016 & 2017)... 2017 Rice Honor Athlete.

PARKER

2016

Recorded 11 tackles on the year, including one sack... Twice recorded three tackles (at Army, at Louisiana Tech)... Recorded a sack vs. UTEP.

2015

Recorded four tackles on the year, including one sack... Had a career-best three tackles at North Texas, including his first career sack.



HANUSA DT, 6-4, 260, JUNIOR AUSTIN, TEXAS WESTWOOD HS

Westwood High School

Defensive MVP of District 16-5A after a standout senior season for coach Anthony Wood... Led the Warriors to a 10-3 record... Credited with 18 sacks as a senior and named the team's Defensive MVP... Named All-CenTex first team and honorable mention All-State... Second-team Academic All-State selection... Also plays basketball... A member of the German Club.

Personal

Full name: Parker Jeffrey Hanusa... Born: April 23 at Houston ... Parents: Paul and Mary Ellen Hanusa (one sister, one brother)... Rice major: Mathematical Economic Analysis... Rice College: Lovett.

Parker Hanusa's Career Statistics

DEFENSE	UT	AT	тот	TFL	SACK	FF	FR	PD	QBH
2015	3	1	4	1.5/6	1.0/6	-	-	-	-
2016	5	6	11	1.0/3	1.0/3	-	-	-	-
TOTAL	8	7	15	2.5/9	2.0/9	-	-	-	-

Single Game Highs

Tackles: 3 three times



WILL HARRISON 25 K, 5-10, 176, FRESHMAN WESTFIELD, IND. WESTFIELD HS

Westfield High School

Standout kicker who helped lead Westfield to its first Indiana 5A state championship for coach Jake Gilbert... Kohl's Kicking Camp second-team, All-America selection... Booted a pair of field goals and also pinned top-seed Fort Wayne Snyder deep with his punts in the state semifinals, then added three field goals and a PAT in a 16-13 win over Columbus East at Lucas Oil Stadium in Indianapolis... Converted on 17 of 24 attempts as a senior, with a long of 53 yards, and produced 43 touchbacks in 68 kickoffs... Averaged 38 yards per punt and placed 14 inside the 20.

Personal

Full name: William Harrison ... Born: October 22 at Chattanooga, TN.. Parents: Trey and Katherine Harrison... (one brother, one sister).... Rice major: Undeclared... Rice College: McMurtry.



HUBBARD DL, 6-2, 245, FRESHMAN HOUSTON, TEXAS ELSIK HS

Rice

2016 redshirt who looks to break into the rotation... C-USA Commissioner's Honor Roll (2017).

Elsik High School

All District 23-6A and a team captain as the Rams captured the district title... Credited with 109 tackles as a senior, 45 for loss (19 sacks) while forcing four fumbles and breaking up three passes... Member of the Houston Chronicle's Houston 100... Academic All-District and plays in the school orchestra.

Personal

Full name: JaVante Hubbard. Born: Mar. 10... Parents: Mark and Tameiska Frank... Rice Major: Undecided (Social sciences division)... Rice College: Martel.



HUDAK WR, 5-9, 170, JUNIOR PEARLAND, TEXAS DAWSIN HS

Rice

Walk-on who looks to expand role... C-USA Commissioner's Honor Roll (2015 & 2016).

2015

Made his debut vs. Wagner.

Dawson High School

Won one Varsity Letter... Academic MVP... Also competed in track... National Honor Society member.

Personal

Full name: Jesse Andrew Hudak... Born: March 20, at Derby, Conn. ... Parents: Thomas and Amy Hudak (three sisters)... Rice major: Mechanical Engineering... Rice College: Brown.





. . .

BE SAF, 6-0, 200, JUNIOR MANSFIELD, TEXAS MANSFIELD HS

Rice

One of the veterans of the defensive backfield, with 17 career starts... C-USA Commissioner's Honor Roll (2015, 2016 & 2017)... 2017 Carl Isgren Iron Owl Award winner for his efforts in the weightroom.

2016

Fifth on the team with a career-high 42 tackles despite missing a pair of games... Credited with six tackles at Southern Miss in addition to forcing one fumble and recovering a second. Credited with six tackles and two pass breakups vs. Baylor... Tied for the team lead with eight tackles in the opener at WKU... Missed spring drills while recovering from surgery.

2015

Sixth on the team with 37 tackles and tied for the lead

among DBs with 2.5 TFL... Led team with a career-high nine tackles (six unassisted) at North Texas... Made his first career start vs. Wagner and was credited with three tackles and one pass breakup... Picked up his first career TFL vs. Texas.

Mansfield High School

First team All-District 7-5A as a senior, second team selection as a junior and co-district defensive sophomore of the year in 2011 for coach Jeff Hulme... One of two Tigers to sign with the Owls, joining offensive lineman Hunter Ponder... Ended his career with eight interceptions, including one returned for a touchdown... Forced four fumbles and recovered three others, returning one for a score... Standout triple jumper as well... Academic All-District honoree.

Personal

Full name: Jon-Timothy Chukwuka Ibe... Born: June 13 at Fort Worth... Parents: Ray and Franca Ibe (two brothers, three sisters)... Rice Major: Kinesiology and SportManagement...Rice College: Duncan.

J.T. Ibe's Career Statistics

DEFENSE	UT	AT	TOT	TFL	SACK	FF	FR	PBU	QBH
2015	28	9	37	2.5/9	-	-	-	1	-
2016	32	10	42	1.5/3	-	1	1	4	-
TOTAL	60	19	79	4.0/12	-	1	1	5	-

Single Game Highs

Tackles: 9 @ North Texas (S 19, 2015) Solo Tackles: 6 two times





Rice

A 2016 walk-on who looks to move into the playing rotation.

Johnson High School

All District 26-6A at linebacker for coach Ron Rittimann ... Credited with 75 tackles, including six sacks as a senior and finished with 118 tackles, 9 sacks and 10 PBU in his career... Selected to play in the San Antonio All-Star game after his senior year.. Academic All-State., National Merit Scholar and a member of the National Honor Society.

Personal:

Full name: Dylan James... Born: December 24 at Baltimore, Maryland... Parents: Ronald and Theresa James (one brother, James who plays golf at Texas Lutheran)... Rice Major: Undeclared... Rice College: Jones



Rice

Former walk-on earned a scholarship in the spring and looks to see more action... C-USA Commissioner's Honor Roll (2016 & 2017).

CAMERON

OHNSON

SPRING, TEXAS

KLEIN COLLINS HS

WR, 6-1, 185, SOPHOMORE

2016

Saw action in three games ... Made first career catch at Charlotte.

Klein Collins High School

All-District Honorable Mention... Led the Tigers to an 11-2 record and a runner-up finish in the District 15-6A Champion-ship... Member of National Honor Society.

Personal

(0

Full name: Cameron Johnson. Born: July 7... Parents: Tommy and Lori Johnson... Rice Major: Psychology)... Rice College: Hanszen.

RICE FOOTBALL | PLAYER BIOGRAPHIES | 33





ALVIN, TEXAS NEW CANEY HS

Rice

Looks to build on first experiences as a starter after stepping into a variety of roles due to injuries in 2016.

2016

Came into season looking to re-establish himself after missing spring while rehabbing from surgery, but was thrust into an immediate tarting role after senior Connor Patterson was injured in the season opener and went on to make 11 starts at three positions... Made his first career start at Army and started three games at left guard before moving to center against Southern Miss when Trey Martin was injured... Made four starts at center until Martin returned vs. FAU and then started final four games at right guard.

2015

Saw action in all 12 games last year as a reserve on the line and on special teams.

New Caney High School

First team All-District 19-4A as a senior at New Caney for coach Brady Pennington after earning 2nd team All-District 22-5A accolades as a junior at Manvel... Member of *Dave Campbell's Texas Football's* Texas Top 300 and listed as one of the top 25 offensive linemen and a preseason All-State selection... A member of the *Houston Chronicle's* Houston Top 100... Finalist for the Houston Touchdown Club preseason Player of the Year award... All Greater Houston... Father, Jimmy, is the Offensive Coordinator at Blinn JC and played quarterback at Houston as did his uncle, David.

Personal

Full name: Cory James Klingler... Born: May 16 at Houston... Parents: Jimmy and Tracey Klingler (two sisters)... Sister, Courtney, plays softball at Campbell University... Rice Major: Kinesiology and SportManagement...Rice College: Hanszen



Trevor LONG



WR, 6-5, 240, JUNIOR EAST BERNARD, TEXAS EAST BERNARD HS

Rice

Looks to expand is opportunties in the Owls offensive attack... C-USA Commissioner's Honor Roll (2015, 2016 & 2017).

2016

Saw action in six games last year, mostly on special teams.

2015

Saw action in five games last year, mostly on special teams.

East Bernard High School

Multi-talented performer for his father, Jerry Long, at East Bernard who missed his senior year because of an injury... A member of *Dave Campbell's Texas Football's* Texas Top 300 as an athlete... Second team All-State as a linebacker as a junior while also catching 19 passes for 380 yards and five touchdowns for the 2A Division I State Champions... Also a standout in track, running on the Brahmas' state champion 4x400 relay as a sophomore and junior and finishing third in the 300 meter hurdles as a sophomore... Earned all-district honors in basketball as a junior... A member of the National Honor Society and an Academic All-State selection as a senior.

Personal

Full name: Trevor Don Long... Born: Dec. 21... Parents: Jerry and Shelley Long (one brother)... Rice Major: Economics...Rice College: Jones.



MACKELLAR OL, 6-3, 318, FRESHMAN TIMBERLEA, NOVA SCOTIA ST. ANDREW'S HS

St. Andrew's High School

Latest in long line of Owls recruits from Canada... Helped pave the way for St. Andrews (Ontario, Canada) to reach the CISAA title game as a senior for coach Len Gurr... St. Andrews also sent two-year starter and Rice senior Peter Godber to Rice... Four-year starter and two-time team captain... Tabbed as the top offensive line prospect and #8 overall prospect by Canada Football Chat... First-team All Canadians by CFC... Starter on Team Football Canada's U18 team in the International Bowl in Arlington, Texas, defeating both Team USA U18 and U19... Also played Rugby at St. Andrews College... Has played the bagpipes since age six and competes at Grade 1 (highest amateur level)... Played with the 78th Highlander's Halifax Citadel Grade 1 Pipe and Drum Band and competed in the World Pipe Band Championships in Glasgow, Scotland in 2013 (youngest member of the band at age 15)... Elected Head of Flavelle House

(residential unit at St. Andrews) for the 16-17 school term... Has maintained a Scholar's Designation at St. Andrews in each of his three years at the school.

Personal

Full name: Gregor Bruce MacKellar... Born: July 22 at Halifax, Nova Scotia... Parents: Bruce and Kelly MaKellar... (one sister).... Rice major: Undeclared... Rice College: Sid Richardson.





Rice

Earned his first letter after making his debut in 2016... C-USA Commissioner's Honor Roll (2016 & 2017)... Co-captained a team from Rice who participated in the 2017 Earthquake Engineering Research Institute (EERI) Seismic Design Competition in Portland, Oregon.

2016

Made his debut as the deep snapper at Louisiana Tech and also saw action against FAU and at Stanford.

Concordia Lutheran High School

Won two varsity letters and was a two-year varsity starter for the Crusaders... Was an All-District Tight End in 2013... Recorded eight receptions for 119 yards and one touchdown in his senior season... Earned four letters in track and field as a two-time state finalist in the discus.

Personal

Full name: Clayton Douglas Malcomb... Born: Nov. 1 at Houston... Parents: Doug and Carol Malcomb (one sister)... Father, Doug, played football at Rice from 1981-82... Sister, Hannah, currently lifts for the Texas A&M powerlifting team... Rice Major: Civil engineering... Rice College: Wiess



OL, 6-2,300, SENIOR **EL CAMPO, TEXAS** EL CAMPO HS

Rice

Leader of the offensive line who will contend for honors as a senior... Rimington Award Watch List... Preseason All C-USA by conference coaches... Preseason All-Texas College second team by Dave Campbell's Texas Football and second team allconference by Athlon... Has graded at 90% or better in 19 of 20 games over the last two years, while allowing only one sack... Named Rice Lineman of the Week nine times, C-USA Commissioner's Honor Roll (2014, 2015, 2016 & 2017)... Joined fellow offensive lineman Peter Godber and linebacker D. J. Green as 2017 Rice Scholar-Athletes for football.

2016

Honorable Mention All C-USA by conference coaches whose return from a mid-season injury sparked Owl to three consecutive games with over 430 yards on offense.... Voted by teammates as a team captain at the conclusion of seasons.... Graded at at 90% in each of his eight starts and was named Lineman of the Game five times... Saw his consecutive starts streak end at 16 when he missed the Southern Miss game with an injury... Missed four games before returning vs. FAU and closed out the year strongly... Started his second consecutive opener at center... Has 20 career starts, 12 at center and eight at guard.

2015

Started all 12 games last year, the first four at center and the last eight at guard.

2014

Played in 11 games at defensive tackle and finished with 19 tackles, which ranked sixth among linemen and third among interior players... Made his debut vs. ODU... Credited with first TFL at Army... Credited with season-high five tackles at Marshall.

2013 Redshirted.

El Campo High School

All-State selection while teaming with fellow Owl signee Cole Hunt to lead El Campo to the 3-A Division I State Championship game under coach Bob Gillis... Joined El Campo and Rice teammate Cole Hunt on *Dave Campbell's Texas Football's* All-Texas High School second team at the conclusion of the season... Earned All-District 25-3A honors on both offense and defense as well as Victoria Area Lineman of the Year and second-team All-Greater Houston... Credited with 81 pancake blocks and did not allow a sack as a senior... Credited with 64 tackles and five sacks on defense... Academic All-District selection.

Personal

Full name: Rocondric Martin... Born: Feb. 9 at Wharton... Parents: Rishiki Baylor and the late Rodderick Martin (one brother, one sister)... Rice major: Kinesiology and SportManagement.. Rice College: Lovett.

Trey Martin's Career Statistics

DEFENSE	UT	AT	TOT	TFL	SACK	FF	FR	PBU	QBH
---------	----	----	-----	-----	------	----	----	-----	-----

2014 9 10 19 1/2 -

Single Game Highs

Tackles: 5 @ Marshall (N 15, 2014) Unassisted Tackles: 2 (three times) Assisted Tackles: 5 @ Marshall (N 15, 2014)



Rice

Walk-on originally at linebacker who earned a letter while playing on the defensive line and will move to fullback for his final season... C-USA Commissioner's Honor Roll (2014, 2015, 2016 & 2017)... 2017 Rice Honor Athlete.

2016

Earned a letter after appearing in 10 games on the defensive line and being credited with four tackles... Credited with a pair of stops vs. Baylor and matched that total with two tackles at Louisiana Tech.

2015

Saw action in five games... Made two tackles... Picked up first career TFL against Wagner.

2014

Picked up his first career tackle in the Hawai'i Bowl vs. Fresno State.

2013

Redshirted and earned one Special Teams Player of the Week honor.

Boyd High School

All-District 10-5A as a junior and second team as a senior... All-Collin County as a senior, finishing with 102 tackles, six tackles for loss, two sacks, two caused fumbles and two fumble recoveries... Boyd closed out with five straight wins.

Personal

Born: Sept. 8 at Youngstown, Ohio... Parents: Marty and Audra Matiscik... Rice major: Sport Management ... Rice College: Wiess.

Paine Matisik's Career Statistics

DEFENSE	UT	AT	TOT	TFL	SACK	FF	FR	PD	QBH
2014	1	0	1	-	-	-	-	-	-
2015	1	1	2	1.0/2	-	-	-	-	-
2016	2	2	4	-	-	-	-	-	-
TOTAL	4	3	7	1.0/2	-	-	-	-	-



OL, 6-4, 290, SOPHOMORE MCCOY, TEXAS PLEASANTON HS

Rice

Found the field for the first time in 2016 and looks to build on that experience this spring.

2016

Made his debut as a spot starter against Prairie View but left the game early because of an injury... Returned to action against UTEP.

Pleasanton High School

All-District 15-4A D1 pick as a senior for coach Tab Dumont... Earned first-team 3A APSE All-State honors as a junior before Pleasanton moved up a classification... Lined up in the backfield occasionally, scoring a touchdown and rushing for 45 yards... Three year starter... District champ in discus... On the A-B Honor Roll for three years.

Personal

Full Name: Crockett Wylier Mokry... Born: Dec. 23 at Lubbock... Parents: Brian and Tamara Mokry (one brother)... Brother (Boone) pitched at McLennan JC and UTSA... Rice major: History... Rice College: Jones



CAMERON MONTGOMERY WR, 5-5, 150, FRESHMAN STAFFORD, TEXAS STAFFORD HS

Stafford High School

Speedy second-team, all-district 12-4A selection for coach Ron Counter at Stafford, leading the Spartans to the 4A-D1 Region 3 finals... Averaged better than 10 yards per carry, finishing with 870 yards and eight touchdowns on the ground and finished with 1,267 all-purpose yards as a senior... State champion in the 4A 100 meters in track as a junior... Member of the Stafford honor roll.

Personal

Full name: Cameron Montgomery ... Born: March 28 at Houston, TX... Parents: Troy and Ava Montgomery... (one sister).... Rice major: Undeclared... Rice College: Will Rice.



MORRIS LB, 6-1, 220, SOPHOMORE BOERNE, TEXAS CHAMPION HS

Rice

Looks build on first playing experience and letter in 2016.

ΜΑΤΤ

2016

Made his debut on special teams in the opener at WKU and saw action in five games to earn his first letter... Credited with his first career tackle vs. Prairie View.

Champion High School

Named First Team All-Area Sub-6A as a senior... Named District 27-5A Defensive lineman MVP by the San Antonio Statesman...Compiled 51 tackles, nine tackles for loss and 7.5 sacks... Helped the Chargers to the District 27-5A Championship.

Personal

Full Name: Matthew Ryan Morris... Born: Sept. 22... Parents: Mark and Nancy Morris...Rice major: Mechanical Engineering.. Rice College: McMurtry



MYERS WR, 6-2, 225, FRESHMAN DICKINSON, TEXAS DICKINSON HS

Rice

Looks to join the offensive options after a redshirt initial year... C-USA Commissioner's Honor Roll (2017).

Dickinson High School

Four-year starter who scored 101 touchdowns in his career... MVP of district as a senior as the Gators advanced to the 6A Division I semifinals... Three-time All-District 24-6A while playing both running back and tight end... Totaled 2,132 yards and 33 touchdowns on the ground and another 1,450 and five TDs in receiving... Earned All-State honors as a junior tight end (TSWA)... Vype Magazine and Houston Chronicle Houston Top 100... Houston Touchdown Club All Greater Houston preseason team and one of 10 finalists for their Offensive Player of the Year... Houston Touchdown Club Academic Award nominee and second-team Academic All-State.

Personal

Full name: Jordan Cameron Myers. Born: Aug. 22... Parents: Christopher and Christina Myers...Rice major: Undecided (social sciences division)...Rice College: Lovett.



DASHARM NEWSOME DB, 5-11, 185, FRESHMAN HOUSTON, TEXAS CY RIDGE HS

Rice

Looks to move into the playing rotation after a redshirt year.

Cy Ridge High School

One of two Cy Ridge standouts to sign with the Owls, joining D'Angelo Ellis... All District 17-6A as well as on the all district academic team... Member of the Houston Chronicle and Vype Magazine's Houston Top 100.

Personal

Full name: Dasharm Marquise Newsome...Born: Sept. 4... Parents: Shellie and Katrina Newsome (six brothers, two sisters)... Rice major: Undecided (social sciences division)... Rice College: Baker.



MARTIN NWAKAMMA SAF, 6-0, 210, JUNIOR LEANDER, TEXAS LEANDER HS

Rice

Two-year letterman who looks to find an increased role as a junior... Enters fall camp at the top of the depth chart at the SAM LB position... C-USA Commissioner's Honor Roll (2016).

2016

Played in all 12 games and was credited with a career-high six tackles on the season, including a single-game best three at Army... Shared his first career TFL at Charlotte for a loss of two yards.

2015

Saw action in eight games... Made first career tackle at Florida Atlantic.

Leander High School

Three-time All-District 25-4A pick at linebacker for coach Lee Bridges... Finished his career with 241 tackles, four sacks and three interceptions, including 108 stops as a senior... A member of *Dave Campbell's Texas Football's* Texas Top 300 and in the Top 25 Linebackers... Qualified for state as a member of Leander's 4x200 relay... Three-time Academic All-District pick... Brother (Mark) plays basketball at Hartford.

Personal

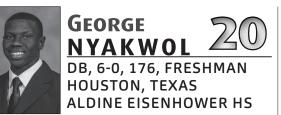
Full name: Martin Onyebuchi Nwakamma... Born: Sept. 19 at Austin... Parents: Mark and Blessing Nwakamma (three brothers)... last name pronounced "Wa-Kah-Ma" ... Rice major: Kinesiology...Rice College: Duncan.

Martin Nwakamma's Career Stats

DEFENSE	UT	AT	тот	TFL	SACK	FF	FR	PBU	INT
2015	1	0	1	-	-	-	-	-	-
2016	3	3	6	0.5/2	-	-	-	-	-
TOTAL	4	3	7	0.5/2	-	-	-	-	

Single Game Highs

Tackles: 3 @ Army West Point (S 1, 2016) Unassisted Tackles: 2 @ Army West Point (S 1, 2016)



Alief Eisenhower High School

Two-time, All-District 16-6A selection for coach Kerry Bamburg in football, helping lead the Eagles to a bi-district title as a junior... Picked off four passes, returning two for touchdowns, as senior along with 43 tackles and three forced fumbles... Picked off 11 passes in his career (five for TDs) and recorded 121 tackles and eight forced fumbles... Dave Campbell's Texas Football's preseason Subway Super team (3rd team) and Texas Top 300 and part of DCTF's Class of 2017... Houston Chronicle's Houston 100... Touchdown Club of Houston's Preseason All-Greater Houston Defensive MVP and recognized as a TCH Scholar Athlete... Three-time state gualifier in the triple jump, earning All-State honors each year... Also a member of the Eagles two-time district champion 4x400 relay... Completed in the UIL Math and Spelling Competitions, finishing fifth in the later in 2016.

Personal

Full name: George Nyakwol ... Born: December 6 at Beirut, Lebanon.. Parents: Shan Nyakwol and Veronica Ajak... (one brother, three sisters)... Rice major: Undeclared... Rice College: Jones.



KENNETH ORI DE, 6-2, 218, FRESHMAN **MISSOURI CITY, TEXAS ELKINS HS**

Elkins High School

Two-time, All-District 23-5A selection, including a unanimous selection as a senior for coach Dennis Brantley and the Knights who finished second in the district and advance to the second round of the playoffs... Featured as part of Dave Campbell's Texas Football's postseason "Class of 2017"... Three-year starter for Fort Bend Elkins... Credited with 142 tackles, 22 TFL's, 15 hurries, 10.5 sacks, five passes defended four fumble recoveries and two fumbles forced as a senior... Compiled 302 tackles, 68 hurries, 50 TFLs, 27 sacks, nine fumble recoveries, eight passes defended, four forced fumbles and two touchdowns in his career... Also competes in track... Second cousin is former Texas Longhorn and NFL star Brian Orakpo... Four-time academic alldistrict... Active in African Students Association, FCA and in his church youth group.



OSUI OL, 6-6, 280, FRESHMAN COPPELL, TEXAS **COPPELL HS**

Rice

Looks to challenge for playing time after a redshirt season in his first year on campus... C-USA Commissioner's Honor Roll (2017).

Coppell High School

Second-team All-District 7-6A for coach Mike Dewitt as a senior for the Cowboys ... Second team Academic All-State selection and member of the A-B Honor Roll.

Personal

Full name: Uzoma Osuji... Born: Mar. 6... Parents: Okenna and Stella Osuji... Rice major: Undecided (natural sciences division)... Rice College: Wiess.



DE, 6-5, 250, JUNIOR SOUR LAKE, TEXAS HARDIN JEFFERSON HS

Rice

Commanding presence along the defensive front... Preseason All C-USA third team by Athlon and Phil Steele on defense and a first-time pick by Steele at deep snapper... C-USA Commissioner's Honor Roll (2016 & 2017).

2016

True sophomore who led the defensive line with 41 tackles and was second with 5.5 TFL... Also served as the deep snapper on punts and led team with six tackles on punt returns in addition to setting up the Owls' second TD at Charlotte by recovering a fumbled punt... Shared his career first sack vs. North Texas and finished with two on the year.... Credited with a career-high seven tackles (six unassisted) at Army.... Made his second career start in the opener at WKU and was credited with five tackles.

2015

True freshman who was pressed into immediate duty after injuries on the line and contributed tackles in seven of eight games... Recorded 14 tackles including two TFL... Made his first career start vs. Southern Miss... Credited with a season-best three tackles vs. Army.

Hardin Jefferson High School

Defensive MVP and All-District 9-4A Dll pick for coach Dwayne Dubois... Named to the Beaumont Enterprise Super Gold Team... One of two Hawks to sign with the Owls, joining defensive tackle Roe Wilkins... Credited with 145 tackles as a senior, including 20 for loss (eight sacks)... Had 417 tackles, 24 sacks, blocked four punts and two PATs in his career... Four-year starter... District champion in shot and discus as a junior... National Honor Society member.

Personal

Full name: Blain Michael Padgett.. Born: January 27 at Beaumont... Parents: Mical and Wyndi Padgett (two sisters)... Father was a linebacker at Texas from 1987-91 and returned a fumbled punt for a touchdown vs. Oklahoma in 1989... Rice major: SportManagement... Rice College: Lovett

Blain Padgett's Career Stats

DEFENSE	UT	AT	тот	TFL	SACK	FF	FR	PBU	QBH
2015	8	6	14	2.0/3	-	-	-	1	-
2016	23	18	41	5.5/17	2.0/11	-	1	-	2
2015	34	21	55	7.5/20	2.0/11	-	1	1	2

Single Game Highs

Tackles: 7 @ Army West Point (S 1, 2016) Solo Tackles: 6 @ Army West Point (S 1, 2016) Sacks: 1.0 @ Stanford (N 26, 2016)



BRANDT PETERSON TE, 6-6, 237, FRESHMAN AUSTIN, TEXAS

HYDE PARK BAPTIST HS

Hyde Park Baptist High School

First-team TAPPS All-State as a senior at Hyde Park Baptist as a senior for coach Dean Campbell, leading the Panthers to a 7-3 record... Three-year starter at tight end and defensive end who will be making the switch to offensive line with the Owls... First began playing six-man football while being home schooled before enrolling at Hyde Park as a sophomore... Also played soccer and used his kicking skills to kick field goals for the Panthers... Competes in track... Has studied classical guitar since age 9 and also plays electric guitar and the piano... Sang in the school choir.

Personal

Full name: Brandt Peterson... Born: November 12 at Austin, Texas. Parents: David and Susan Peterson... (one sister).... Rice major: Undeclared... Rice College: Hanszen.



DE, 6-2, 220, JUNIOR **MISSOURI CITY, TEXAS RIDGE POINT HS**

Rice

Standout on special teams who earned his first letter in 2016... C-USA Commissioner's Honor Roll (2015, 2017).

AE

PHAN

2016

Credited with a career-best five tackles in 2016, all on special teams which tied for second overall... All five stops were on kickoffs, which tied Brian Womac and Christian Bertrand for the team lead... Credited with a pair of stops against FAU.

2015

Saw only action of the year against Wagner, making one tackle.

Ridge Point High School

All-District 22 4A and team MVP for coach Brett Sniffin at Ridge Point... Was a letterman on the first two varsity units for the

Panthers... Also lettered in track.

Personal

Full name: Jae Lee Phan... Born: June 20 at Los Angeles, California... Parents: Jack Phan and Danielle Magio (four brothers)... Rice major: Kinesiology...Rice College: Hanszen

Jae Phan's Career Stats

DEFENSE	UT	AT	тот	TFL	SACK	QBH	FR	PBU	INT
2015	1	0	1	-	-	-	-	-	-
2016	3	2	5	-	-	-	-	-	-
TOTAL	4	2	6	-	-	-	-	-	-

Single Game Highs

Tackles: 2 vs. Florida Atlantic (N 5, 2016)



DL, 6-4, 250, FRESHMAN FRANKLIN, TEXAS **FRANKLIN HS**

Rice

Looks to join the playing rotation after a redshirt year... C-USA Commissioner's Honor Roll (2017).

Franklin High School

Co-MVP of District 12-3A as a senior while leading Franklin to the 3A D-II state title game... Credited with 115 tackles, three fumble recoveries, 19 quarterback hurries, 15 PBU and two interceptions as a senior... Listed as one of Texas best 32 linebackers in Dave Campbell's Texas Football's" Texas Rising" postseason recruiting guide... Three-time all-district performer... Honorable mention All-State as a sophomore, second team All-State as a junior and preseason All-State as a senior... Four-year starter... District and area champion in the discus as a junior and area runner-up in shot the same year... Second team Academic All-State selection ... Active in his church youth group and coaches youth basketball and football.

Personal

Full name: William Phillips. Born: Dec. 1... Parents: Scott and Elin Phillips... Grandfather (Thomas Phillips) played football at Texas while his father (Scott) played tennis at Texas A&M ... Rice College: Brown.



PIERCE DL, 6-6, 300, JUNIOR CYPRESS, TEXAS ST. PIUS X

Rice

Enjoyed a solid first campaign as a fulltime starter in 2016... C-USA Commissioner's Honor Roll (2015).

2016

Started all 12 games at right tackle, matching Calvin Anderson on the left side and has played in all 24 games over the last two years.

2015

Saw action in all 12 games... Made his first career start vs. Southern Miss at right tackle and also started vs. Charlotte.

St. Pius X

TAPPS All-State selection as a senior for coach Blake Ware at St. Pius X and a member of the *Houston Chronicle's* Houston Top

100... Finalist for the Houston Touchdown Club Lineman of the Year... Moved to the offensive line as a senior & recorded 75 pancakes... Played DT in his first three years and recorded over 100 tackles... Four-time member of the Dean's List at St. Pius X.

Personal

Full name: Samuel O'neal Pierce... Born: Aug. 3 at Houston... Parents: Samuel and Anne-Marie (one brother, one sister)... Father, Samuel, played golf at Texas A&M... Rice major: Sport Management... Rice College: Will Rice



JOSH RAHMAN 30 DE, 6-0, 215, SENIOR MISSOURI CITY, TEXAS AUSTIN HS

Rice

Former walk-on who earned a scholarship with his steady play on special teams...C-USA Commissioner's Honor Roll (2017).

2016

Saw action in 10 games, making two tackles ... Made first career tackle at Army.

2015 Saw action in eight games.

2014

Made his debut on special teams at Southern Miss and went on to see action in eight games.

2013 Redshirted.

Ft. Bend Austin High School

All-District 23 5A selection and a team captain as a senior for coach Daniel Schreiber, leading the Bulldogs to their first district title and first playoff apperaance in 13 years... Secondteam All Greater Houston... Second team Academic All-State.

Personal

Born: August 12 at Houston... Parents: Noor and Debbie Rahman... Rice major: Kinesiology... Rice College: Baker.



RICHARDSON DB, 6-1, 195, FRESHMAN RICHMOND, TEXAS FOSTER HS

Foster High School

All-District 27-5A for coach Shawn McDowell, teaming with fellow Rice signee Garett Grammer to anchor a Falcons defense that sparked a berth in the 5A-D1 semifinals and 14-1 record... Picked off a pair of passes on the year and finished with seven interceptions in his career... Dave Campbell's Texas Football's preseason Texas Top 300 and 2016 Subway Super Team... Houston Chronicle's Houston 100... Also played basketball for the Falcons... THSCA Academic All-District selection.

Personal

Full name: Isaiah Richardson... Born: August 12 at Aurora, Ill. Parents: Lincoln and Vikki Richardson... ... (one brother, two sisters). Mother ran track at Lamar... Brother, Jamal, plays football at Iowa State; sister, Amara, plays volleyball at Louisiana-Lafayette ... Rice major: Undeclared... Rice College: Lovett.





Rice

Looks to build on his first playing time in 2016... C-USA Commissioner's Honor Roll (2017).

2016


Saw action in seven games, mostly on special teams.

Parkview Baptist High School

Second team All-State selection as a senior for coach Jay Mayet at Parkview Baptist... Led team to state title game as a senior after winning state crown as a junior... Two-time, alldistrict second team selection.

Personal

Full Name: Houston Robert... Born: Nov. 27 at Dallas.. Parents: Boyd and Jackie Robert (one brother)... Rice major: Undecided (humanities division)... Rice College: Duncan.



ROYALL LB, 6-1, 215, FRESHMAN HOUSTON, TEXAS STRATFORD HS

Stratford High School

Two-time All-District 19-6A selection for coach Elliot Allen at Stratford, including unanimous honors as a senior... Finished with 85 tackles, five TFL, three sacks and forced three fumbles as a senior... Spartans were the district runner's up in his senior year after winning the title in his first two years on the team... Dave Campbell's Texas Football's Class of 2017... Houston Chronicle's Houston 100... National Honor Society member and also active in FCA... Member of the Interact Club... Reached the world finals of the annual Odyssey of the Mind problem solving competition.

Personal

Full name: Randall Lee Royal ... Born: may 30 at Houston, Texas... Parents: Roland and Sharon Royal... (two brothers, one sister)... Grandfather played at Tulane and great uncle played at Rice... Rice major: Undeclared... Rice College: Hanszen.



JONATHAN SANCHEZ



TE, 6-6, 225, FRESHMAN MCALLEN, TEXAS MEMORIAL HS

Rice:

A 2016 signee who enrolled in January of 2017 and began the transition from HS guarterback to tight end during spring drills.

Memorial High School:

All District 30-6A at quarterback for Memorial and coach Bill Littleton ... 30-6A Athlete of the Year as a junior after earning all-district honors in basketball and honorable mention honors in football ... Academic All-State Honorable Mention

Personal:

Full name: Jonathan Jacob Sanchez... Born: March 10 at McAllen... Parents: Juan and Eliza Sanchez (two brothers, one sister)... Rice Major: Undeclared... Rice College: Baker



GRAYSEN SCHANTZ DE, 6-3, 230, SENIOR

HICKORY CREEK, TEXAS LAKE DALLAS HS

Rice

Enjoyed a productive and healthy junior season... C-USA Commissioner's Honor Roll (2015, 2017)... 2017 Rice Honor Athlete.

2016

Saw action in a career-high 12 games and finished with 26 tackles this including 5 TFL... Credited with a career-high seven tackles at LA Tech, including 1.5 for loss and sharing a sack with Connor Johnson and blocking a PAT which was returned for the Owls first defensive return points since 2007... Returned to action for the first time in nearly at year in the opener at WKU.

2015

Recorded five tackles including 1.5 TFL and also blocking a punt against Wagner before an injury forced him to miss the rest of the season.

2014

2014 C-USA All-Freshman team selection by coaches... Just under half his tackles resulted in losses... Played in the first 11 games before missing the final two with an injury... Leading returner with seven tackles for loss and tied with Alex Lyons as the top returner in sacks with three... Recorded a career-best two sacks vs. Hawai'i... Made his first career start vs. ODU.

2013

Earned immediate playing time in the opener at Texas A&M but was injured during the game and was not able to return to action again.

Lake Dallas High School

Defensive MVP of District 5-4A as a senior for coach Mike Young at Lake Dallas HS... All-State honorable mention selection and a finalist for the Dallas-Ft. Worth First Down Club Defensive Player of the Year... Credited with 65 tackles as senior, including 20 for loss (17 sacks) as well as 40 quarterback hurries and three blocked kicks... Finished his career with 150 tackles, including 42 for loss (30 sacks) and 100 hurries... Earned Defensive Newcomer of the Year as a junior... Honorable Mention Academic All State honoree.

Personal

Full name: Graysen Conner Schantz... Born: Feb. 25 at Norman, Okla. ... Parents: Conan and Tamara Schantz (one brother, one sister)... Rice major: Kinesiology... Rice College: Brown.

Graysen Shantz 's Career Stats

DEFENSE	UT	AT	тот	TFL	SACK	FF	FR	PBU (QBH
2014	13	2	15	7.0/14	3.0/7	2	-	-	3
2015	4	1	5	1.5/3	-	-	-	-	-
2016	16	10	26	5.0/18	2.0/13	1	-	1	1
TOTAL	36	16	52	13.5/35	5.0/20	3	-	1	4

Single Game Highs

Tackles: 7 @ Louisiana Tech (N 5, 2016) Solo Tackles: 4 (three times) vs. Wagner (S 5, 2015) Tackles for loss: 2.0 (three times) at Army (O 11, 2014) Sacks: 2 vs. Hawaii (O 4, 2014)



DYLAN SILCOX DB, 6-2, 200, FRESHMAN WINNIE, TEXAS EAST CHAMBERS HS

Rice

Looks to earn his first playing time after a redshirt year.

East Chambers High School

Offensive MVP of District 12-3A D1 as the Buccaneers were bi-district champions in his senior year... Compiled 21 touchdowns and over 1,200 yards on offense while being credited with over 60 tackles, five interceptions and one forced fumble as a senior... Named to the Beaumont Enterprise's Super Gold team... Had seven interceptions in his career as a three-year starter... Named the Defensive MVP of the district in basketball while leading the Bucs to the state title game... Also an all-district performer in baseball... Second team Academic All-State and a member of the National Honor Society... Regional finalist in the UIL Spelling competition... Coaches youth basketball and participates in bible study in his spare time.

Personal

Full name: Dylan Michael Silcox. Born: Apr. 18... Parents: Rusty and Christi Silcox... Father (Rusty) played baseball at Arizona State and in the San Diego Padres organization ... Rice College: Brown.



SCHUMAN DL, 6-2, 265, FRESHMAN BURLESON, TEXAS BURLESON HS

Burleson High School

Two-time All-District 9-5A selection and a three-year starter for coach Gary McElroy at Burleson... Two-time All Johnson County and 2016 Subway Super Team... Finished with 70 tackles, 22 hurries, 12 TFL and eight sacks as a senior and 190 tackles, 54 hurries, 27 TFL, 21 sacks, five PBU and four forced fumbles in his career... National Honor Society member and THSCA Academic All-State selection.

Personal

Full name: Harold Cecil Shuman III ... Born: December 22 at St. Louis, Mo... Parents: Harold and Elizabeth Schuman... (one brother, one sister)... Father played at Graceland University and great uncle (Tracey Mack) played at Missouri and for two years in the CFL with Winnipeg, Saskatchewan and Ottawa... Rice major: Undeclared... Rice College: Hanszen.



SMALLS QB, 6-0, 202, FRESHMAN

PLANO, TEXAS EAST HS

East High School

MVP of District 6-6A as a guarterback for coach Joey Mc-Cullough at Plano East, leading the Panthers to back-to-back city championships and berths in the state playoffs... DCTF Class of 2017... Combined for 3,500 y`ards and 34 touchdowns as a senior, passing for 2,357 and 16 scores and rushing for 1,143 and 18 TDs... Totaled 7,660 combined yards and was responsible for 84 touchdowns in 27 games in his career... Earned Offensive Player of the Year for the district as a junior... Led basketball team to District, Bi-District and Area titles as a junior and competed it the hurdles in track... Serves as a Youth Usher at his church.

Personal

Full name: MarQui Miklo Maurice Smalls... Born: November 6 at Dallas, Texas... Parents: Mario and Annette Smalls... (two

brothers)... Father played at Eastern New Mexico... Brother, Riko, played at Virginia before transfering to Texas Southern... Rice major: Undeclared... Rice College: Wiess.



SMITH OL, 6-4, 323, FRESHMAN PORT NECHES, TEXAS NEDERLAND HS

Nederland High School

Three-time, All-District 22 5-A selection for coach Larry Neumann and the Bulldogs... Two-time Beaumont Enterprise Super-Gold team... Three-time Port Author News Area Super-Team... Dave Campbell's Texas Football's preseason Texas Top 300 and their postseason 2016 Subway Super Team and Class of 2017... Three-time member of the NHS Honor Roll... Serves on the Governor's board as a teen ambassador for Texas CrimeStoppers.

Personal

Full name: Corbin Lawson Smith... Born: at. Parents: .. Rice major: Undeclared... Rice College: McMurty.



PARKER SMITH WR, 6-3, 210, GRAD **RICHMOND, TEXAS TRAVIS HS**

Rice

Looks to bounce back after an injury-shortened 2016 campaign... One of three Owls who will are enrolled in graduate school, earned his degree in Economics last spring... C-USA Commissioner's Honor Roll (2015, 2017)... 2017 Rice Honor Athlete.

2016

Played in eight games, making four starts... Caught nine passes for 144 yards... Had three catches for a career-best 60 yards at WKU.

2015

Played in eight games including two starts... Played in last five and started last two... Caught 15 passes for 135 yards... Earned his first start at UTSA and responded with a career-best 7

catches for 50 yards.

Travis High School

All-District 23-5A and All Region III selection as a senior as both a wide receiver and punter... Led team to the Region III championship game... Finished his career with 80 receptions for 1,456 yards and 12 touchdowns, including 45 for 1,006 and nine scores as a senior... Second team Academic All-State.

Personal

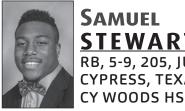
Full name: Parker James Smith... Born: Feb. 23 at Houston... Parents: Robert and Debbie Smith (one brother)... Father played football and baseball at LA Tech and brother, Conner, is a senior quarterback at Colorado State... Rice major: Master of Accounting ... Rice College: Hanszen.

Parker Smith's Career Stats

RECEIVING	REC	YARDS	YDS/REC	LONG	TD
2015	16	135	8.4	15	-
2016	9	144	16.0	45	-
TOTAL	25	279	11.2	45	-

Single Game Highs

Receptions: 7 @ UTSA (N 21, 2015) Receiving yards: 60 @ WKU (S 1, 2016)



SAMUEL STEWAR1 RB, 5-9, 205, JUNIOR CYPRESS, TEXAS

Rice

Limited to action in five full games, but showed great production... Preseason All C-USA fourth team (Athlon)... C-USA Commissioner's Honor Roll (2015, 2016 & 2017).

2016

Led the Owls in rushing (479 yds), touchdown receptions (3), tied for team lead with six total touchdowns and second in all-pupose yards (721) despite missing nearly seven complete games... Hurt early in the opener at WKU and missed the next three before returning to rush for 325 yards on 47 carries (6.9 per carry) with three TDs and catch 11 passes for 85 yards and three scores in games against Southern Miss, UTSA and Prairie View... Ran for a career-high 132 yards and a pair of touchdowns and caught five passes for 14 yards and a third score at Southern Miss... Three touchdowns were a career high.... Ran

for 116 on 11 carries and a touchdown, and added a 38-yard touchdown on his only pass reception of the day against Prairie View.

2015

Tied for second on team with six touchdowns and third in rushing (388) and all-purpose yards (685)... Made his first career start at Baylor... Topped 100 yards rushing (130) for the first time and scored a spectacular pair of touchdowns vs. Texas... Opened the game with a 46-yard return of the opening kickoff and added two receptions for 17 yards to finish with 193 all purpose yards... Made his debut vs. Wagner... Found the end zone on his first career reception, a 35-yarder from Driphus Jackson and added a 21-yard run on his only carry.

Cypress Woods High School

Second team All-District 17-5A pick for coach Trenton Faith who ran for 1,780 yards and 23 touchdowns and caught 52 passes for 947 yards and 12 scores in his career... Also returned one punt for a score and threw a pair of touchdown passes... Member of *Dave Campbell's Texas Football's* Texas Top 300 and listed as one of the top 25 running backs... A member of the *Houston Chronicle's* Top 100... Academic All-District and Honorable mention Academic All-State... Also lettered in track and

field. Personal

Full name: Samuel Hubert Stewart II... Born: Oct. 6 at Houston... Parents: Samuel and Tracy Stewart (two sisters)... Rice major: Economics and Managerial Studies... Rice College: Baker.

Samuel Stewart's Career Stats

RUSHING	ATT	YAR	os	YDS/ATT	LONG	TD
2015	95	3	88	4.1	22	4
2016	76	4	79	6.3	42	3
TOTAL	171	8	57	5.1	42	7
RECEIVING	REC	: YA	RDS	YDS/REC	LONG	TD
2015	8	3	93	11.6	35	2
2016	15	5	107	7.1	38	3
TOTAL	23	3	200	8.7	38	5
KICK RETURN	IS	RET	YAF	DS	TD	LONG
2015		5	13	37	-	46
2016		2	3	3	-	22
TOTAL		7	17	' 0	-	46
PUNT RETUR	NS	RET	YAF	DS	TD	LONG
2015		9	6	7	-	26
2016		4	2	1	-	10
TOTAL		13	8	-		26

Single Game Highs

Rushing Attempts: 25 @ Texas (S 12, 2015) Rushing Yards: 132 @ Southern Miss (O 1, 2016) Receptions: 5 (twice) last vs. UTSA (O 15, 2016) Receiving yards: 38 vs. Prairie View A&M (O 22, 2016) Kickoff Returns: 3 vs. Louisiana Tech (O 30, 2015) Kickoff Return Yards: 65 vs. Louisiana Tech (O 30, 2015) Touchdowns: 3 @ Southern Miss (O 1, 2016)



ΜΑΤΤ TERRILL OL, 6-6 1/2, 305, SOPHOMORE AUSTIN, TEXAS **HYDE PARK HS**

Rice

Made his debut in 2016 and looks to challenge for a greater role in the spring.

2016

Made his debut vs. Charlotte wearing #83 on placements and also played against UTEP.

2015

Redshirted and made the move to offensive tackle in the spring.

Hyde Park High School

TAPPS All-State selection as a junior for coach Dean Campbell and a two-time, all-district selection... Two-year starter who helped lead the Panthers to the state semifinals as a junior...

Twice named to the TAPPS Academic All-State squad... Eagle Scout.

Personal

Full name: Paul Matthews Terrill IV... Born: July 22 at Austin... Parents: Paul and Lisa Terrill (one brother, one sister)... Rice major: History... Rice College: Sid Richardson



SAF, 6-1, 200, SENIOR **KATY, TEXAS CINCO RANCH HS**

Rice

Looks to build on the mometum built after a productive end to 2016... One of three Owls who will play this season enrolled in the Master of Accounting program after picking up his degree in Economics last spring... C-USA Commissioner's Honor Roll (2014, 2015, 2016 & 2017)...2017 Rice Honor Athlete.

2016

Stepped into the starting role down the stretch and enjoyed great productivity, finishing with a career-best 23 tackles... Started the last five games.... Credited with a career-best six tackles at LA Tech in his first start of year... Returned a blocked PAT for the first defensive return for the Owls since Brandon King in 2007 for the Owls first two points at LA Tech.

2015

Saw action in five games... Made nine tackles with one pass breakup... Had a season-high four tackles against Army.

2014

Earned his first playing time as a redshirt freshman and enjoyed increasing productivity as year progressed... Picked up 12 of his 18 tackles in the last four games... Helped spark the Owls second-half explosion vs. North Texas, forcing a fumble on the opening kickoff of the second half.... Credited with a seasonhigh three solo stops vs. UTSA.

2013

Redshirted and earned one Scout Team Player of the Week.

Cinco Ranch High School

Second team All-District 19-5A selection at quarterback as a senior for coach Don Clayton at Cinco Ranch, which has produced a number of current Owls including LB James Radcliff and DE Tanner Leland... A member of *Dave Campbell's Texas Football's* Top 300 as an athlete... Named to the *Houston Chronicle's* Top 100... Threw for nearly 1,500 yards and 14 touchdowns as a senior while setting a school record for completion percentage (66.5 percent) and over 3,000 yards and 29 TDs in two seasons... Also credited with 91 tackles on defense... Team captain as a senior... Academic All-State and Academic All-District selection... Elected to the Superintendent's Round Table and received the school's Outstanding Academic Achievement Award... Member of the National Honor Society and volunteers with Katy Christian Ministries... Started in the outfield for the baseball team as a sophomore.

Personal

Full name: Cole Andrew Thomas... Born: Dec. 15 at Houston... Parents: David and Lisa Thomas (two brothers)... Rice major: Master of Accounting... Rice College: Baker.

Cole Thomas' Career Stats

DEFENSE	UT	AT	тот	TFL	SACK	FF	FR	PBU	INT
2014	15	3	18	-	-	2	-	2	-
2015	8	1	9	-	-	-	-	1	-
2016	15	8	23	-	-	-	-	2	-
TOTALS	38	12	50	-	-	2	-	5	-

Single Game Highs

Tackles: 6 @ Louisiana Tech (O 29, 2016) Solo Tackles: 5 vs. Florida Atlantic (N 5, 2016)



Rice

Talented interior player looking to expand his role in 2017.

2016

Saw action in eight games, making two starts... Made first career start vs. Baylor... Twice recorded career-high seven tackles (at Army West Point, vs. UTSA).

2015

Saw action in 10 games as a true freshman... Made his debut at North Texas... Credited with four tackles, 2.5 TFL and his first career sack at UTSA.

Gueyer High School

All-District selection for three consecutive years for coach John Walsh as Guyer won state titles in his sophomore and junior seasons... Ranked by *Dave Campbell's Texas Football* as the #8 defensive end in its postseason edition and at #130 in their final Texas 150... Member of DCTF's Texas Top 300 and listed as one of the top 25 defensive linemen... Limited to five games as a senior, but was credited with 46 tackles, including six sacks, forced two fumbles, recovered one and broke up three passes... Credited with 210 tackles in his career, including 34 sacks, forced five fumbles, recovered three, broke up 25 passes and intercepted four.

Personal

Full name: Carl Anthony Thompson Jr... Born: Nov. 17 at Kingston, Jamaica... Carl and Pauline Thompson (one sister)... Rice major: Kinesiology.. Rice College: Martel. Carl Thompson Career Stats

DEFENSE	UT	AT	TOT	TFL	SACK	FF	FR	PBU	QBH
2015	7	3	10	2.5/11	1.0/6	-	-	-	1
2016	11	11	22	2.5/7	0.5/3	-	-	1	-
TOTAL	18	14	32	5.0/18	1.5/9	-	-	1	1

Single Game Highs

Tackles: 7 (twice) last vs. UTSA (O 15, 2016) Solo Tackles: 5 vs. UTSA (O 15, 2016) Sacks: 1 @ UTSA (N 21, 2015) Tackles for Loss: 2.5 @ UTSA (N 21, 2015)



Rice Veteran on the offensive line who has 22 career games under his belt, but need to bound back after missing last season with an injury.

2015

Saw action in nine games as both a reserve and on special teams.

2014

Saw action in all 13 games.

2013 Redshirted.

Langham Creek High School

Three-time all-District 17-5A selection and a three-year starter for coach Todd Thompson at Langham Creek HS... Led team to district title as a senior... Honorable mention All-State honoree... Tabbed by *Dave Campbell's Texas Football* Top 300 as one of the top 30 line prospects heading into 2012... Named to the *Houston Chronicle's* Top 100... Named Offensive Line MVP at the Next Athlete Texas Top 100 Showcase in 2012... Team captain as a junior and senior... Became the first to win Langham Creek's best offensive lineman award in back-to-back seasons... Touchdown Club of Houston 2012 Preseason team... Eagle Scout... Competed in the shot put and discus three seasons and advanced to regionals as a junior and senior.

Personal

Full name: Kenneth Jon Thompson... Born: Sept. 28 at Houston... Parents: Danny and Emily Thompson (one brother, one sister)... Father, Danny Thompson, was a member of the football squad at the University of Houston... Rice College: Jones... Rice major: Kinesiology and SportManagement



TYRAE THORNTON DB, 5-10, 171, FRESHMAN HOUSTON, TEXAS CY RIDGE HS

Cy Ridge High School

All-District 17-6A for coach Gary Thiebaud at Cy Ridge, helping spark the Rams to the Region 3 championship game as a senior... Credited with 68 tackles, 10 PBU, two TFL and interceptions while scoring three times as a senior... Completed his career with 132 tackles, 17 PBUs and two interceptions... Also scored three touchdowns in his career... Dave Campbell's Texas Football's preseason Subway Super team (3rd team) & Texas Top 300... DCTF's Class of 2017... Comes from the same program that produced Rice current Owls DeAngelo Evans and Dasharm Newsome... Also competed in wrestling, finishing second in the district as a junior, and track in and field... THSCA Academic All-State.

Personal

Full name: TyRae Thornton... Born: December 31 at Bellaire, Texas... Parents: Darryl Bush and LaVonda Thornton... (one brother, one sister)... Stepfather played at Tulsa... Rice major: Undeclared... Rice College: Wiess.



TOBOLA K, 6-1, 190, JUNIOR WEST, TEXAS WEST HS

Rice

Handled the Owls placekicking duties for a second straight year... C-USA Commissioner's Honor Roll (2016 & 2017).

2016

Converted on 8-9 PATs vs. Prairie View to match the second best single-game mark in school history... Third Owl to kick eight in a game, joining Derek Crabtree, Clark Fangmeier (3 times) and Chris Boswell... Has converted 59/62 PATs to rank eighth in school history... Wes Hansen (1976-79) is seventh with 62... Field goal at UTEP was his 15th (in 24 tries), to move into ninth on the Rice career list...Alan Pringle is eighth with 19... Matched his career-best with two field goals vs. North Texas, hitting from 40 and 36 yards.

2015

Joined team at the start of camp as a walk-on and earned immediate playing time... Handled placements in 11 of 12 games.... Drilled a career-best 45 yarder at UTSA and converted both his attempts from 40-49... Converted his first career field goal attempt, a 37-yarder at Baylor... Had a 51-yard attempt just before haltime blocked... Converted both PATs vs. Wagner and Texas.

West High School

Two-time All-Centex and All-District 9-3A, selection for coach David Woodard at West High... District Special Teams Player of the Year as a senior... Converted all seven field goal attempts as a senior and averaged 66 yards on kickoffs... Also lettered for four years and basketball and three years in track... National Honor Society member , senior class vice presidents as well as vice president of the West Student Council.

Personal

Full Name: Haden Josef Tobola... Born: September, 27 at Waco, Texas. ... Parents: Jeff and Terri Tobola (one brother, Mason who is a kicker for Houston)... Rice major: Kinesiology and Psychology... Rice College: Martel

Hayden Tobola's Career Stats

FG	FG	РСТ	1-19	20-29	30-39	40-49	50+	LG	BLK
2015	8-13	.615	1-1	3-4	2-5	2-2	0-1	45	2
2016	7-11	.636	-	2-3	3-3	2-4	0-1	44	1
TOTAL	15-24	.625	1-1	5-7	5-8	4-6	0-2	45	3

PATS	MADE-ATT	
2015	28-28	
2016	31-34	
TOTAL	59-62	

Single Game Highs

Field Goals: 2 (twice) last vs. North Texas (S 24, 2016) Long: 45 @ UTSA (N 21, 2015) Most PATs: 8 vs. Prairie View A&M (O 22, 2016)



Klein High School

Two-time unanimous All-District 15-6A for coach Shane Hallmark at Klein, as the Bearkats finished second in the district in his senior year... Caught 25 passes for 380 yards and nine touchdowns in five games before an injury as a senior and finished with 76 receptions for 1,105 yards and 16 touchdowns in his career... Also returned 27 kickoffs for 521 yards and touchdown in his career... Two-time team captain... Also plays baseball and was named the 2016 15-6A Newcomer of the Year after hitting .543 with 12 stolen bases as a centerfielder... National Honor Society member and three-time academic all-district selection... Treasurer for the KHS Student Council... Father, Stephen Trammell, is the Executive Pastor at Champion Forest Baptist Church and Austin is a member of the church's Youth Ministry team.

Personal

Full name: Stephen Austin Trammell ... Born: July 4 at Alexandria, La... Parents: Stephen and Tonya Trammell... (one sister)... Rice major: Undeclared... Rice College: Duncan.



JACKSON TYNER

QB, 6-5, 245, SOPHOMORE EDGEWOOD, TEXAS EDGEWOOD HS

Rice

Redshirt freshman who saw extensive playing time in last two games after Tyler Stehling was injured... C-USA Commissioner's Honor Roll (2016 & 2017).

2016

Made his first career start at Stanford in season finale and was 10-37 for 68 yards through the air and added a 19 on the ground... Came on in relief of Tyler Stehling early against UTEP, throwing for 196 yards (18-25-1) with two touchdowns and adding a third on a 24-yard reception... Made his debut at LA Tech, coming on in the fourth quarter and marching the Owls 88 yards to their final touchdown... Completed 4-5 passes for 54 yards and carried the ball three times for 14 yards, including the final two for his first career touchdown.

2015

Enjoyed a productive first spring after missing most of fall time on scout team while rehabbing an injury.... Finished spring drills by throwing for 121 yards (8-16) and a touchdown in the spring game.

Edgewood High School

Multi-talented All-District 6-3A selection at Edgewood for coach Ryan Simmons...Ranked by Dave Campbell's Texas Football as the #10 tight end in its postseason edition... Member of Dave Campbell's Texas Football's Texas Top 300 and listed as one of the top 30 quarterbacks... All-District pick in basketball and state qualifier in the discus... Carries a 4.0 GPA and received the Superintendent's Award... Participated in the Model UN and Academic Pentathlon.

Personal

Full Name: Jackson Tyner... Born: Dec. 6... Parents: Matt and Marci Tyner (one brother, one sister)... Father was recruited by David Bailiff to play football at New Mexico where he was a member of the Lobos' 1997 WAC Champions... Grandfather, Tom Tyner, was a three-year letterman at Rice and led the Owls in receiving (27/285/3) in 1965... Uncle, Scott Tyner was a punter at Oklahoma State and played for the Atlanta Falcons... Rice major: SportManagement...Rice College: WIII Rice

Jackson Tyner's Career Stats

PASSING	COMP	ATT	РСТ	YDS	LONG	TD	INT
2016	32	67	47.8	318	41	2	1
RUSHING	ATT	YARDS	YDS	ATT	LONG	TD)
2016	20	44	2	2.2	11	1	

Single Game Highs

Pass Completions: 18 vs. UTEP (N 19, 2016) Pass Attempts: 37 @ Stanford (N 26, 2016) Passing Yards: 196 vs. UTEP (N 19, 2016) Passing Touchdowns: 2 vs. UTEP (N 19, 2016) Rushing Attempts: 7 @ Stanford (N 26, 2016) Rushing Yards: 19 @ Stanford (N 26, 2016)



Rice

Solid contributor in his first three seasons who looks to establish a greater role in his senior season... C-USA Commissioner's Honor Roll (2017).

2016

Finished with a career-best 13 tackles, including three each tackles vs. UTSA and at LA Tech... Credited four special teams tackles (2 each on kickoffs and punts.

2015

Worked at both linebacker and also as a rush end in passing situations... Recovered blocked punt vs. FAU... Credited with a career-high five tackles at Baylor.

2014

Made his debut at Notre Dame on special teams... Credited with his first career tackle vs. NT and added his second vs. UTEP and third at LA Tech.

2013

Redshirted while earning a pair of Scout Team Player of the Week honors.

Alamo Heights High School

All-State, All-Area and District 27-4A Defensive MVP selection as a senior for coach Mike Norment in his final season at Alamo Heights, which also produced former Rice standout Chase Clement... Also named the Sub 5A Defensive Player of the Year by the San Antonio Quarterback Club... Credited with 182 tackles as a senior while leading the Mules to an 8-3 record... Credited with 454 tackles in his career... Joined fellow incoming Owl Cole Hunt as a member of the South squad at the Texas High School All Star Game... Also ran track and a member of the Mules' 4x100 relay that was a regional finalist and was named team captain... National Hispanic Merit Scholar and an Eagle Scout... A member of Young Life and FCA.

Personal

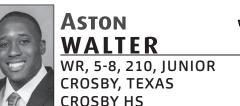
Full name: Nicholas Caleb Uretsky... Born: Jan. 21 at San Antonio... Parents: Gerry Uretsky and Janis and Phil Laws (one brother, one sister)... Father, Gerry, was a member of the football squad at Air Force... Stepfather Phil Laws played baseball at Blinn JC, Arkansas and St. Mary's and was drafted in the 9th round of the 1983 MLB draft by the Yankees... Rice major: Economics, ManagerialStudies, Policy Studies and a Business minor. Rice College: McMurtry.

Nick Uretsky's Career Stats

DEFENSE	UT	AT	тот	TFL	SACK	QBH	FR	PBU	INT	<u>_</u>
2014	3	0	3	-	-	-	-	-	-	
2015	6	3	9	-	-	-	-	-	-	Sa
2015	7	6	13	-	-	-	-	-	-	l tł
TOTALS	16	٩	25	-	-	-	-	-		

Single Game Highs

Tackles: 5 @ Baylor (S 26, 2015) Solo Tackles: 4 @ Baylor (S 26, 2015)



Rice

Looks to move into rotation at wide receiver after a solid spring.

2016

Saw action in 10 games, mostly on special teams... Returned three kickoffs for 56 yards at Southern Miss.

2015

Saw action in five games as a reserve.

Crosby HS

Joins his twin brother Austin at Rice after dominating District 19-4A... District 19-4A MVP while playing quarterback at Crosby for coach Jeff Riordan... Ranked by *Dave Campbell's Texas Football* as the No. 4 athlete in its postseason edition... Threw for 2,301 yards and 31 touchdowns and ran for 1,996 and 10 more scores... Finished his career with 6,100 yards passing and 62 touchdowns and ran for 2,778 and 26 more scores... A member of *DCTF's* Texas Top 300 and the *Houston Chronicle* Top 100 as an athlete.

Personal

Full name: Aston Ryan Walter... Born: Aug. 17 at Houston... Parents: Anthony and Dian Walter (one brother)... Rice major: Sport Management... Rice College: Lovett.

Aston Walter's Career Stats

KICK RETURNS	RET	YARDS	TD	LONG
2016	5	93	-	23



AUSTIN WALTER RB, 5-8, 200, JUNIOR CROSBY, TEXAS CROSBY HS

Rice

Explosive threat who enjoyed a productive sophomore season.. C-USA Commissioner's Honor Roll (2015).

2016

Only running back to see action in all 12 games... Tied for team lead with six touchdowns, led with 327 yards in kick returns and with 721 all-purpose yards and third with 343 yards rushing... Sixth on the Rice career list with 47 kickoff returns and seventh with 979 return yards... James Sykes (52) is fifth on the return chart, while Shane Turner (1,021) is next on the yardage list... Posted season highs with 74 yards rushing and 180 all-purposes yards at LA Tech... Scored a career-high three touchdowns against Prairie View, catching his first two career TD passes and adding a third on the ground... Scored a career-long, 37-yard TD run at Army... Returned three kicks for 65 yards vs. Baylor and has 205 career returns vs. the Bears in two games.

2015

Led Owls with 1,097 all-purpose yards , 652 kickoff return yards, 5.8 rushing yards per carrry and was second with 437 yards rushing... Recorded 241 all-purpose yards vs. Southern Miss, including 176 KO return yards (seventh best in school history)... Returned nine kickoffs (tied for second at Rice)... Eighth in C-USA in kickoff returns with a 21.4 average... Ranks fifth on the Rice season chart with 622 KO return yards... Averaged 35 yards on 4 returns vs. Baylor including a long of 74, the longest return by an Owl since Jeremy Eddington took one back 97 yards at UTEP in 2013... Topped 100 yards rushing and compiled 189 all-purpose yards in his collegiate debut vs. Wagner.

Crosby High School

Joined his twin brother Aston at Rice after dominating District 19-4A for three years... District 19-4A Player of the Year and a member of *Dave Campbell's Texas Football's* All Texas High School Team... Two-time, All-State selection... Ran for 2,704 yards on just 201 carries and scored 34 touchdowns as a senior and completed his career with 6,062 yards rushing (on 613 carries) and 71 touchdowns in addition to catching 66 passes for 860 yards and seven scores... A member of *DCTF's* Texas Top 300 and on the *Houston Chronicle* Top 100 as a running back.

Personal

Full name: Austin Rashad Walter... Born: Aug. 17 at Houston... Parents: Anthony and Dian Walter (one brother)... Rice major: Psychology and Managerial Studies... Rice College: Lovett.

Austin Walter's Career Stats

RUSHING	ATT	YARD	s	YDS/A	TT	LON	G	TD
2015	75	43	7		5.8	3	2	1
2016	68	34	3		5.0	3	7	4
TOTAL	143	78	0		5.5	3	7	5
RECEIVING	REC	YAF	RDS	YDS	/REC	LON	G	TD
2015	5		8		1.6	1	1	-
2016	12		51		4.2	1	4	2
TOTAL	17		59		3.5	1	4	2
KICK RETURN	IS	RET	YAF	RDS		TD		LONG
2015		30	65	52		-		74
2016		17	32	27		-		33
TOTAL		47	97	79		-		74

Single Game Highs

Rushing Attempts: 14 vs. Florida Atlantic (N 5, 2016) Rushing Yards: 107 vs. Wagner (S 5, 2015) Kickoff Returns: 9 vs. Southern Miss (N 14, 2015) Kickoff Return Yards: 176 vs. Southern Miss (N 14, 2015) Receptions: 3 (twice) last @ Charlotte (N 12, 2016) Receiving yards: 25 @ Army West Point (S 10, 2016)





TE, 6-6, 260, SENIOR KATY, TEXAS TAYLOR HS

Heads into senior year as the starter after picking up valuable experience as a reserve... C-USA Commissioner's Honor Roll (2014, 2015, 2016 & 2017)... 2017 Rice Honor Athlete.

2016

Matched his career-high with three catches on the season... Caught his third pass of the year, for nine yards, at LA Tech... Scored the first points of his career by catching a pass from Tyler Stehling for two points and send the North Texas game into overtime... Picked up his first catch of the year, good for three yards, at Army.

2014

Played in all 13 games and caught his first three career passes... Stepped into the starting lineup for the first two games... First career catch was a 36-yard completion vs. UTSA... Caught a career-high two passes at LA Tech.

2013

Made his debut in the opener at Texas A&M and saw action in 12 of 14 games.

Taylor High School

All District 19-5A selection for coach Flint Risien at Katy Taylor HS after catching 48 passes for 510 yards and 11 touchdowns... A former quarterback, Wells completed 11 of 17 passes for 109 yards and a touchdown in spot duty and also rushed for 44 yards on 15 carries... Named to *Dave Campbell's Texas Football's* Top 300 as one of top 10 tight ends and as the seventh best tight end in Texas in their postseason edition... Closed out his career with 50 receptions for 520 yards and 11 TDs, 515 yards rushing with three touchdowns and 939 yard passing (102/188) with five TDs... Also lettered in baseball... A member of the National Honor Society and a second-team Academic All-State selection... Four-time Academic All-District choice... A member of Young Life and Best Buddies... Performed in Taylor's presentation of "Seussical, The Musical".

Personal

Full name: Robert Alan Wells III... Born: Jan. 16 at Houston... Parents: Robert and Donna Wells (two sisters)... Second cousin, Jim Nantz, is a long-time sportscaster for CBS... Rice major: Sport Management and Managerial Studies... Rice College: Baker.

Robby Wells' Career Stats

RECEIVING	REC	YARDS	YDS/REC	LONG	TD
2014	3	45	15.0	36	-
2016	3	20	6.7	9	-
TOTAL	6	65	10.8	36	-



Rice

COLLIN WHITAKER 13 DB, 5-10, 195, FRESHMAN PLANO, TEXAS PRESTONWOOD CHRISTIAN

Looks to earn playing time after a redshirt season... C-USA Commissioner's Honor Roll (2017).

Prestonwood Academy

All-State selection on both offense and defense as a senior for Prestonwood Christian, which took home the TAPPS D1-1 state title... Ran for 1,566 yards and 27 touchdowns and added another 501 yards and four scores as a receiver while compiling 45 tackles (five for loss), breaking up 11 passes, interception two others and adding a pair of defensive touchdowns to his total... Scored 39 touchdowns and accounted for 3,272 yards in his career on offense while piling up 131 tackles, 32 pass breakups, five interceptions and three defensive scores in his career... Placed third in the 110m hurdles at the TAPPS state track meet as a junior... Eagle Scout... A member of Jack and Jill of America and Future Doctors of America... Participated in mission trips locally as well as to San Francisco and Costa Rica.

Personal

Full name: Collin Whitaker... Born: July 2... Parents: Thomas and Kim Whitaker... Rice major: Undecided (social sciences division)... Rice College: Wiess.



WHITE SAF, 6-0, 215, SENIOR MESQUITE, TEXAS HORN HS

Rice

Veteran of the Owls' safeties who has played in 36 games... Second team All-Texas College preseason pick by *Dave Campbell's Texas Football*... C-USA Commissioner's Honor Roll (2015, 2016 & 2017).

2016

Finished third on the squad with a career-high 59 tackles, starting the last eight games at KAT... Returned his first career interception for a 23-yard touchdown vs. UTEP... First Owls' Pick Six since 2014... Credited with a career-high eight tackles vs. FAU... Credited with a career-best 2.5 TFL vs. North Texas... Credited with six tackles, including 1.5 for loss and sharing his first career sack at Southern Miss... Tied his career-high with eight tackles vs. Baylor... Also forced a pair of fumbles against Baylor.

2015

O

Second on the Owls with 34 unassisted tackles and fourth with 41 total tackles... Set up the Owls's second TD with a fumble recovery vs. Army... Set a career high with eight tackles (all solos) and broke up a pass at Baylor... Credited with his first career TFL, sharing a stop with Brian Womac, and a pass breakup at Texas.

2014

Played in 12 of 13 games and made one start (ODU)... Was credited with 18 tackles, including four on kickoffs to lead the team... Opened his career with three tackles at Notre Dame and matched that total three other times during the year.

Dr. John Horn High School

Two time All-District 12-5A selection at Mesquite Horn for coach Mike Overton... District MVP as a junior... One of two Jaguars to sign with the Owls (Jorian Clark)... Ranked by Dave Campbell's Texas Football as the No. 8 athlete in its postseason edition... Completed 160-of-280 passes as a senior for 2,479 yards and 28 touchdowns and threw for 6,644 yards and 72 touchdowns in his career... A member of *Dave Campbell's Texas Football's Texas Top* 300 as a quarterback... Father (Donald) played football at North Texas... Academic All-State selection.

Personal

Full name: Destri Travon White... Born: Nov. 21 at Amarillo... Parents: Donald White and Erica Butler (two brothers, one sister)... Uncle, Patrick Cannon, played football at UTEP... Rice major: Sport Management... Rice College: Martel.

Destri White's Career Stats

DEFENSE	UT	AT	TOT	TFL	SACK	FF	FR	PBU	INT
2014	15	3	18	-	-	-	-	-	-
2015	34	7	41	2.5/6	-	1	1	2	-
2016	41	18	59	4.0/8	0.5/1	2	-	1	1
TOTAL	90	28	1186	5.5/14	0.5/1	3	1	3	1

Single Game Highs

Tackles: 8 (four times) last @ Stanford (N 26, 2016) Solo Tackles: 8 (twice) last vs. Florida Atlantic (N 5, 2016) Tackles for Loss: 2.0 vs. North Texas (S 24, 2016)



ROE WILKINS DT, 6-3, 265, SOPHOMORE SOUR LAKE, TEXAS HARDIN JEFFERSON HS

Rice

Enjoyed a productive first season along the Owls' defensive front line... - USA Commissioner's Honor Roll (2017).

2016

High school teammate of Blain Padgett at 3A Hardin Jefferson HS who made his debut at WKU and had a tackle in each game this year, finishing with 20... Led the interior linemen with a pair of pass breakups... Credited with his first career sack vs. UTSA... Made his starting debut at Southern Miss and recorded a pair of stops... Credited with a TFL on his first career tackle in the opener at WKU.

2015 Redshirt

Hardin Jefferson High School

All-District 9-4A DII selection on both offense and defense at Sour Lake for coach Dwayne Dubois... Named to the Beaumont Enterprise Super Gold Team... Credited with 68 tackles, including 14.5 sacks and four pass breakups on defense in addition to 48 pancake blocks on offense... Credited with 180 tackles, 24 sacks, eight PBUs and 106 pancake blocks in his career... Area finalist in the shot in track... Competed in powerlifting... National Honor Society member...Served on the HJHS Student Council.

Personal

Full name: Roe Douglas Wilkins... Born: Jan. 16 at Beaumont... Parents: William and Diana Wilkins (two sisters)... Rice major: Kinesiology... Rice College: Lovett.

Roe Wilkins' Career Stats

DEFENSE	UT	AT	TOT	TFL	SACK	FF	FR	PBU	QBH
2016	13	7	20	2.0/3	1.0/2	-	-	2	2

Single Game Highs Tackles: 5 @ Baylor (S 26, 2015) Solo Tackles: 4 @ Baylor (S 26, 2015)



Brian WOMAC



DE, 6-3, 250, SENIOR HOUSTON, TEXAS **MEMORIAL HS**

Rice

Disruptive force along the Rice front wall who will look to climb the Owls' career charts as a senior... C-USA Commissioner's Honor Roll (2014, 2015, 2016 & 2017).

2016

Led the defensive front with nine TFL and added seven guarterback hurries... Active career leader with 22.5 TFL and needs five more to crack the Rice career top ten... Credited with a pair of tackles, including a sack for a loss of 12 and a pair of hurries vs. UTEP... Most disruptive effort of the year came at Charlotte, where he was credited with four tackles (all for loss), forced a fumble and had two guarterback hurries... Tied for the team lead with five tackles on kickoffs.

2015

Tied for 9th in C-USA with 1.04 TFL per game... Led Rice with 12.5 TFL and four sacks... Set up Owls" second TD vs. Army by forcing a fumble at the Army 24 on the Black Knights' first snap... Credited with a career-high five tackles at FAU, including three in the fourth guarter as Owls held FAU to 57 yards on 15 plays... Led the Owls with four tackles for loss vs. Wagner and followed that up with 2.5 vs. Texas... Each of his first five tackles were for loss... Capped spring with an impressive showing in Spring Game, recording a pair of sacks.

2014

Picked up a tackle in his debut at Notre Dame but was held out of the next seven because of injury... Returned to action vs. UTSA and picked up a tackle on kickoff coverage... Credited with his first career sack vs. UTEP.

2013

Redshirted while earning one Scout Team Player of the Week honor.

Memorial High School

Defensive Player of the Year in District 19-5A for coach Gary Koch at Memorial HS... All-district as a senior and a second team selection as a junior... Four-year letterman... Named to Dave Campbell's Texas Football's Top 300 linebackers heading into his senior year and as the eighth best LB in Texas in their postseason edition... Named to the Houston Chronicle's Top 100 Academic All-District selection.

Personal

Full name: Brian Douglas Womac II... Born: Jan. 19 at Houston... Parents: Brian and Nanette Womac (three sisters)... Rice major: Political Science and SportManagement... Rice College: Jones.

Brian Womac's Career Stats

DEFENSE	UT	AT	тот	SACK	TFL	FF	FR	PBU	QBH
2014	5	0	5	1/9	1/9	0	-	1	-
2015	23	12	34	4/32	12.5/51	2	-	1	2
2016	15	8	23	2/20	9/52	1	1	-	7
TOTAL	43	20	63	7/61	22.5/112	3	1	2	9

Single Game Highs

Tackles: 5 (twice) last @ Army West Point (S 10, 2016) Solo Tackles: 4 (twice) last @ Army West Point (S 10, 2016) Sacks: 1 (seven times) last vs. UTEP (N 19, 2016) Tackles for Loss: 4.0 vs. Wagner (S 5, 2015)



DE, 6-3, 250, JUNIOR CYPRESS, TEXAS CY FAIR HS

Rice

Steady perfomer who has been a productive member of the defensive line rotation his first two years... C-USA Commissioner's Honor Roll (2015 & 2017).

2016

Saw action in all 12 games, making 13 tackles.

2015

Made three starts at DE... Made his first career start at Baylor and was credited with first two tackles, including one for a loss of three.

Cy-Fair High School

All-District 17-5A selection at Cy-Fair for coach Ed Pustejovsk, leading the Bobcats to the 5A Division 1 guarterfinals... Houston Chronicle's Top 100 and VYPE Magazine's Top 100... Finished with 85 tackles, 24 tackles for loss (nine sacks) and had an interception and blocked field goal... Also lettered in track for two years... Two-time, Academic All-District selection.

Personal

Full name: Brady Jack Wright... Born: Feb. 9 at Houston... Parents: Len and Robin Wright (one brother, one sister)... Father was a two-year starter and an All-SWC selection at Texas Tech... Sister, Emily, played volleyball at Texas Tech... Rice major: History... Rice College: Will Rice.

Brady Wright's Career Stats

DEFENSE	UT	AT	тот	SACK	TFL	FF	FR P	PBU	QBH
2015	10	1	11	-	1.0/3	-	-	-	-
2016	8	5	13	-	1.0/1	-	-	-	2
TOTAL	18	6	24	-	2.0/4	-	-	-	4

Single Game Highs

Tackles: 2 (Seven times) last @ Southern Miss (O 1, 2016) Solo Tackles: 2 (Five times) last @ Southern Miss (O 1, 2016) Tackles for Loss: 1.0 (twice) last @ Southern Miss (O 1, 2016)



LANCE WRIGHT WR, 6-3, 205, JUNIOR FAIRBANKS, ALASKA NORTH POLE HS

Looks to continue making strides after bouncing back from injury last year... C-USA Commissioner's Honor Roll (2016 & 2017).

2016

Rice

Played in nine games, making three starts... Caught 10 passes for 136 yards... Caught first career touchdown vs. North Texas and finished with a career-high 55 yards receiving.

2015

Caught six passes in the first three games before suffering an injury and missing the remainder of the year... Five of his six catches came in his college debut vs. Wagner.

North Pole HS

Rice's first football recruit from Alaska, Wright was born in Texas

(Irving)... Named Mr. Football in Alaska as a senior... Caught 29 passes for 605 yards and nine touchdowns... Completed his career with 90 receptions for 1873 yards and 26 touchdowns... 4A All-State selection as a senior after earning similar 3A honors as a junior... Finished third at the state track meet in the 400 meters as a sophomore and fourth in the 200 meters... A member of the NHS and received the Presidential Excellence Award.

Personal

Full name: Lance Avery Wright... Born: Nov. 19 at Irving... Parents: Daniel and Stacy Wright (one brother, one sister)... Brother, Steven, played football at West Texas A&M and Valley City State University...Rice major: Sport Management...Rice College: Sid Richardson.

Lance Wright's Career Stats

RECEIVING	REC	YARDS	YDS/REC	LONG	TD
2015	6	49	8.2	14	-
2016	10	136	13.6	29	1
TOTALS	16	185	11.6	29	1

Single Game Highs

Receptions: 5 vs. Wagner (S 5, 2015) Receiving yards: 55 vs. North Texas (S 24, 2016) Touchdowns: 1 vs. North Texas (S 25, 2016)



DAVID BAILIFF HEAD COACH 11TH SEASON

As he enters his second decade helm of the Rice Owls, David Bailiff continues to deliver an unparalleled standard of success on the field and in the classroom.

Bailiff is just the fourth head coach to lead the Owls for more than a decade, joining Jess Neely (27 years), Ken Hatfield (12 years) and Phillip Arbuckle (11 years) and his 56 career wins on South Main rank second to Neely in school history. He has led the Owls to two of the three 10-win seasons in school history and has won eight or more games three times, matching Jess Neely for the most at Rice while his three bowl victories also match Neely's mark during his Hall of Fame career.

In 10 seasons on South Main, Bailiff has built a program that has become one of the most consistent in Conference USA. Under his watch, the Owls have earned four bowl berths and won three bowl championships and have produced the most wins in school history over a two (18), three (25) and four (30) year periods. Rice's 18-9 mark from 2013-14 was the second best of any FBS program in Texas.

Bailiff has twice been honored by his peers as C-USA Coach of the Year (2008 & 2013) and after leading the Owls to their first outright conference championship in 56 years in 2013, he joined Art Briles (Baylor), Mark Dantonio (Michigan State), Gus Malzahn (Auburn) and David Shaw (Stanford) as Bear Bryant Coach of the Year award finalists. He was also honored by the San Antonio Express News as its Co-Sportsman of the Year.

While reaching new heights on the field, Bailiff's teams continue to excel in the classroom while also making a profound impact on the Houston community. Last year, football contributed 59 of the 255 Rice student-athletes to earn a spot on the C-USA Commissioner's Honor Roll. Twice in his tenure, the Owls were honored by the American Football Coaches Association with its Academic Achievement Award, having posted a 100 percent graduation rate. Rice has led Conference USA football teams in GPA in seven of his 10 seasons and has dominated Texas on the conference in the NCAA's annual graduation rate studies.

Four of his players (David Berken, Travis Bradshaw, Gabe Baker and Darik Dillard) have been honored with the Bob Quin Award as Rice's top male student-athlete.

He was honored with the Greater Houston Football Coaches Association's John Kelley Distinguished Service Award and by the Conference USA Student-Athlete Advisory Committee (SAAC) Coaches Choice Award winner for 2011-12. He was also cited by the Houston Press as "Houston's Best Sports Role Model" in its 2013 Best of Houston edition.

Bailiff's staff has made the state of Texas a priority in recruiting, solidifying relationships with high school coaches throughout the state and the result has shown itself both in the team success and in the number of players reaching the NFL as well as in his successful efforts to bring the Texas High School Coaches Association Convention to Houston in 2015. The Owls have had eight players taken in the NFL Draft during Bailiff's tenure, matching the output of the previous 23 years prior to his arrival. A

total of six players from his first six recruiting classes have been selected. A record nine Owls recruited by Bailiff saw action in the NFL in 2015 and a 10th, Jordan Taylor, was on the practice squad with Denver and became the second Bailiff recruit in the last four years to win a Super Bowl ring (Luke Willson, Seattle, 2014). Nine Owls were active in 2016.

He has also made good on his promise to keep the Owls active in community work, as the Owls have been tireless in their efforts with local schools as well as reaching out to Rice's diverse student population through an annual International Students' Clinic each August. In July of 2009, Bailiff accepted an invitation to join with four other college football coaches on a goodwill tour to visit military personnel stationed in Afghanistan and again honored our troops in 2011 by participating as a driver in the "Crossing of America" tour. The Owls also are regular participants in efforts to send care packages to members of the armed forced deployed overseas.

The Rice football team was honored by the Texas Association of Partners in Education with their TAPE's Crystal Award for the program the Owls conducted in 2007 with the students at Arizona Fleming Elementary School in Houston. The Owls support of Big Brothers helped Rice Athletics be honored in 2012 as one of the Houston chapter's Community Partners of the Year.

In 2008, the Owls endured a series of challenges as well as the aftermath of Hurricane Ike and produced the first 10-win season for Rice since 1949 and the Owls' first victory in a bowl game since their memorable win over Alabama in the 1954 Cotton Bowl. For his efforts, Bailiff was honored by his conference peers with his first Conference USA Coach of the Year honor.

Bailiff came to Rice after three seasons as the head coach at Texas

State University in San Marcos where he posted a 21-15 record while leading the Bobcats to their first Southland Conference championship and the semifinals of the NCAA Division 1-AA playoffs in 2005.

He produced a total of 14 All Southland Conference first team selections, and 13 players who were named to the academic all-conference squad in his last two years. The 2005 season was truly a magical one. The Bobcats went 9-2 during the regular season and earned the school's first berth in the Division I-AA playoffs.

In their first game, the Bobcats stormed back from a 35-16 deficit against Division I-AA national power Georgia Southern to score 34 unanswered points and beat the Eagles 50-35. The Cats then defeated Cal Poly 14-7 to move on to the national semifinals. Only a 40-37 overtime loss to Northern Iowa stood between Texas State and an appearance in the Division I-AA title game.

Bailiff was named the American Football Coaches Association's Region 5 Coach of the Year and finished third in the voting for the Eddie Robinson Award presented annually to the top coach in Division I-AA. Prior to being named Texas State head coach, Bailiff spent three seasons on the staff at TCU. He served as the Horned Frogs' defensive coordinator in both 2002 and 2003 while working with the team's defensive linemen.

The 2003 Horned Frogs posted an 11-2 record and were ranked 25th in the final Associated Press writer's poll and 24th in the ESPN/USA Today Coaches Poll. Bailiff was part of a staff which built a tradition on defense at TCU. During his three seasons in Fort Worth, the Horned Frogs were ranked 24th, 1st and 38th in the country in total defense and 10th, first and ninth against the run.

In 2002, TCU allowed just 240.2 yards of total offense per game which led the country. The Horned Frogs surrendered an average 64.8 yards on the ground. During the year, the Frogs held Tulane to a school-record -53 yards

rushing. TCU also ranked second in the country in pass efficiency defense, allowing opponents to complete less than 39 percent of their passes.

Six TCU defensive players earned all-conference accolades in 2002 including Conference USA Defensive Player of the year and Second-Team All-American LaMarcus MacDonald.

While at TCU, the Horned Frogs played in a bowl game every season - the galleryfurniture.com Bowl (2001), AXA Liberty Bowl (2002) and the Plains Capital Fort Worth Bowl (2003).

He began his coaching career as the defensive line coach at New Braunfels High School (1982-84). He went into private business from 1984-88 before returning to the coaching ranks as a defensive graduate assistant coach at Texas State in 1988. He was elevated to the Bobcats' defensive line coach in 1989.

Bailiff left Texas State in 1992 for an assistant coaching position at New2008Mexico. He returned to Texas State in 1997 as defensive coordinator and added2009ed assistant head coach responsibilities to his role in 1999.2010

It was in 1999 that Bailiff was selected the NCAA Division I-AA Assistant Coach of the Year by the American Football Coaches Association. While at TCU, Bailiff was also honored as the Top Assistant Football Coach by the All-American Football Foundation following the Horned Frogs' 2002 season. As a player Bailiff was no for Conference as well as All 2013

As a player, Bailiff was named All-Lone Star Conference as well as All-America honorable mention while playing at Texas State from 1977-80. He served as a team captain in 1980 and was named honorable mention to the Lone Star Team of the Decade.

Bailiff is married to the former Angie Daniels of Versailles, Mo. He has a daughter, Brooke and the couple has twin 20-year-old sons, Grayson and Gregory.

-	YEA	R-	BY-	YE	Af	R HEAD COACHING
า- -	TEX					
1-		Οv	erall	SL	C	
	Year	w	L	W	L	Post-Season
-	2004	5	6	3	2	
IS	2005	11	3	5	1	Semifinals, NCAA FCS Playoffs
	2006	5	6	3	3	
w						
1-	RIC	E				
nt		Ov	erall	C-L	JSA	
e	Year	w	L	W	L.	Post-Season
	2007	3	9	3	5	

	Ove	erall	C-L	JSA	
Year	W	L	W	L	Post-Season
2007	3	9	3	5	
2008	10	3	7	1	Texas Bowl Champion
2009	2	10	2	6	
2010	4	8	3	5	
2011	4	8	3	5	
2012	7	6	4	4	Armed Forces Bowl Champion
2013	10	4	7	1	C-USA Champion, Liberty Bowl
2014	8	5	5	3	Hawai'i Bowl Champion
2015	5	7	3	5	
2016	3	9	2	6	

HEAD COACHING RECORD

		Overall		Conference	
School	Years	w	L	W	L
Texas State	3	21	15	11	6
Rice	10	56	69	39	41
Overall	13	77	84	50	47



DARRELL PATTERSON ASST. HEAD COACH/RUN GAME COORD. LINEBACKERS 11TH SEASON

Darrell Patterson is back for his 11th season at Rice University and his sixth as Assistant Head Coach and his eighth year of coaching the Owl's linebackers. He also serves as Special Teams Coordinator (seven years) and Run Game Coordinator (fourth year).

Patterson enters the 2017 with a linebacking corps led by 2016 All Conference USA pick Emmanuel Ellerbee and a host of experienced players looking to step into the void created by the graduation of three-year starter Alex Lyons at linebacker. His special teams lineup is highlighted by junior punter Jack Fox, who also handles the kickoff duties, while incoming freshman Will Harrison and two-year letterman Haden Tobola come into camp competing for the placekicking duties.

Ellerbee led C-USA and finished sixth nationally in tackles last year and enters his senior year as a candidate for a number of national honors.

In his seven seasons overseeing the Owls special teams, Patterson has produced one All-American (punter Kyle Martins) and one freshman All-American (kick returner Mario Hull) in addition to the most productive kicker in school history, Chris Boswell who departed with

all the school records for field goals and kick scoring. Boswell took over as the Pittsburgh Steelers kicker in 2015 and set a club record for field goals by a first-year player (29) as well as records for more postseason field goals (7).

In addition to his coaching duties, Patterson also continues to spearhead Rice's recruiting efforts in Canada, where he had a playing career in the CFL for seven seasons (1984-90). The Owls have signed a total of eight Canadians in the past nine years, including All C-USA offensive tackle Scott Mitchell and All C-USA tight end Luke Willson. Two of those signees (Willson and Christian Covington) were drafted into the NFL. In 2016, Canadian product Peter Godber will enter his second year as one of the starters at offensive guard.

Patterson joined the Rice coaching staff on February 20, 2007 after two seasons coaching the linebackers at Stanford University.

Patterson's collegiate playing experience took place at Texas Christian University, where he was a standout linebacker from 1979-82. He is a member of the TCU Hall of Fame and remains the school's all-time leader in tackles (544), unassisted tackles (286), and assisted tackles (258).

He was selected in the sixth round of the 1983 NFL Draft by the New York Giants, but made his way to the Canadian Football League (CFL) for a seven-year career-playing for the Winnipeg Blue Bombers from 1984-88 and the Hamilton Tiger Cats from 1988-90. Patterson won a Grey Cup championship with Winnipeg in 1984 and was on the runner-up team with Hamilton in 1989.

Following his playing days, Patterson began his coaching career as an intern for the British Columbia Lions in 1991. His coaching career has, since then, led him to Akron (1992-94), Temple (1995-96), Kentucky (1997-00), Arkansas State (2001), Baylor (2002), Southern Methodist (2003-04), and Stanford (2005-07). He also had a coaching stint with Ottawa of the CFL in 1995 as the defensive line and special teams coach.



BILLY LYNCH OFFENSIVE COORDINATOR WIDE RECEIVERS SEVENTH SEASON

BBilly Lynch enters his first year as the Owls' Offensive Coordinator after sharing the assignment the previous three years and his seventh coaching Owls' wide receivers. 2017 will also mark his second year Lynch has called the Owls plays on offense.

This season, Lynch has an exciting array of weapons on the outside to call upon including Kylen Granson, who led the team with 381 receiving yards was second on the team with 33 receptions after his redshirt was pulled in the fifth game of the year.

In his first six seasons at Rice, Lynch has developed a productive unit of wideouts, including a four who found their way into NFL camps (Mario Hull, Donte Moore, Dennis Parks and Jordan Taylor). Taylor enjoyed his first playing time with Denver in 2016 after earning a Super Bowl ring with Denver while spending the year on the practice squad and earning national acclaim from Peyton Manning as his training partner while the future Hall of Famer rehabbed from an injury before leading the Broncos to the NFL title. Taylor completed his career as the Owls ranked second in receiving yards (2,585) and receiving touchdowns (20) and third in receptions (175) while Parks finished his career ranked 10th in yards (1,507) and Hull ranked in a tie for sixth with his eight touchdown catches in 2014.

Rice's drive to the 2013 C-USA Championship was highlighted by the big play production of Taylor and Parks. Three of Taylor's eight touchdown receptions

were from 60 yards out or longer, including a 75-yard bomb from Taylor McHargue that set a C-USA Championship game record. Parks led the team by averaging 17.5 yards per catch while finishing second to Taylor in catches and receiving yards.

Taylor emerged as a vital component of the Owls 2012 air attack, punctuated by his record-setting effort in the Armed Forces Bowl. He set a Rice bowl game record with 153 yards and three touchdowns on nine receptions to earn Rice MVP honors in the game. Lynch also guided the transition of Sam McGuffie from running back to receiver and the senior responded with 54 receptions and five touchdowns.

Lynch joined the Rice coaching staff on Feb. 22, 2011 after six seasons at Indiana where he developed some of the most productive receivers in Hoosiers' history.

In 2010 his top three receivers, Damarlo Belcher (78/832/4), Terrance Turner (67/681/3) and Doss (63/706/7 touchdowns) topped 60 catches and 700 yards and the unit set a school record with 3,446 total yards.

In 2009, Tandon Doss became Lynch's second All-Big Ten receiver as he earned first team honors (media) and second team recognition from the league's coaches.

As sophomores in 2009, Doss and Belcher became the first duo in IU history to each collect 60-plus receptions and 700-plus yards in a season. Their 138 combined catches rank first in Hoosier lore and 1,732 yards sit second.

Doss finished second in the Big Ten in yards per game (80.2) and third in the league and tied for 22nd nationally in catches per game (6.64). He closed out the year second on IU's single-season receptions list and fifth in the school's single-season yardage rankings.

The 2008 corps, led by Ray Fisher and Andrew Means, saw four receivers reach 25 receptions and post over 275 yards. It also featured one of the top true freshman duos in IU history - Belcher and Doss.

Fisher and Means, who signed a professional baseball contract with the Cin-

cinnati Reds in 2008, became the 13th and 14th Hoosiers, respectively, to go over 100 career receptions and 1,000 career yards, joining Hardy as wideouts under Lynch to enter the elite club. Belcher (25/337/2) and Doss (14/186/1) combined for the second-highest receiving yardage total by a true freshman duo in school history.

The 2007 season saw Lynch's wide receivers re-write the IU record books, as they recorded a school-record 3,073 yards. Hardy, who was selected in the second round (41st pick) by the Buffalo Bills, set new school marks with 16 receiving TDs and 79 catches. He finished his career as the school's all-time receiving yardage (2,740), receptions (191) and receiving touchdowns (36) leader. Hardy was a semi-finalist for the Biletnikoff Award, named All-America by five publications and selected first team All-Big Ten.

The 2006 Hoosiers finished third in the Big Ten in receiving yards per game. Hardy was second team All-Big Ten (51/722/10).

In 2005, Lynch tutored Hardy to one of the most prolific debut seasons IU has seen at wide receiver. Hardy finished with 61 receptions (fourth in school history), 10 touchdowns (tied for third all-time) and 893 yards (seventh all-time). In addition, his five 100-yard games were tied for the second most in a season in school history. One of five assistant coaches that came from Miami (Ohio) University to Indiana, Lynch was the RedHawks' tight ends coach in 2004 and offensive graduate assistant in 2002-03. During his tenure in Oxford, Lynch assisted with a potent offense that led the nation at 43.0 points per game in 2003.

He spent his undergraduate years as a wide receiver and three-year letter winner at Ball State University, where he graduated with a bachelor's degree in education in 2002. He led the Cardinals with 40 receptions his senior year. He also lettered three years in basketball, including the 2000-01 and 2001-02 seasons for then-BSU head coach and current Indiana assistant basketball coach Tim Buckley.

Billy and his wife, Carla, have four children, daughter Lindsey (11), and sons, Max (9), Ryan (8) and Michael (4)



BRIAN STEWART DEFENSIVE COORDINATOR CORNERBACKS FIRST SEASON

Brian Stewart was named Rice's new Defensive Coordinator on January 18, 2017, returning to a region he knows well from previous stops in his coaching career. He brings seven years of experience in coordinating defensive effort at both the FBS and NFL levels in addition to 25 years of coaching acumen to South Main.

Stewart was a member the Houston Texans inaugural coaching staff (2002-03), then after three seasons with the San Diego Chargers, he returned to Texas to become the DC of the Dallas Cowboys for two years (2007-08) and later served as the defensive coordinator at the University of Houston (2010-11).

He came to Rice after spending the previous two seasons coaching secondary at the University of Nebraska. He coached the entire secondary in 2015 before concentrating on the cornerbacks the following year.

Last season, his corners led the way as the Huskers improved 78 spots to finish 30th in the nation in pass efficiency defense while closing the year tied for 14th with 16 interceptions. Junior cornerback Chris Jones earned honorable-mention All-Big Ten honors and was named to Pro Football's Focus' early-season All-America team.

In his first season in Lincoln, Stewart coached an NU secondary that had seven different starters in 2015, including 23 starts from freshmen or sophomores. Safety Nate Gerry led the Huskers in tackles and interceptions and earned third-team All-Big Ten honors, while cornerback Joshua Kalu was an honorable-mention all-conference pick.

Stewart joined the Nebraska staff after three seasons as the defensive coordinator and secondary coach at the University of Maryland where he helped the Terrapins to a pair of bowl appearances. The attacking Terrapin defense tallied more than 30 sacks each of his last two seasons.

Defensive back Will Likely was a standout under Stewart's guidance, leading the Big Ten in interceptions in 2014 en route to first-team allconference honors. In Stewart's first year at Maryland in 2012, his defense finished in the top three in the ACC in total defense, rushing defense and pass defense and was 21st nationally in total defense.

Stewart re-joined the college ranks as the defensive coordinator at the University of Houston in 2010 and 2011. Stewart's stingy defense played a key role in the Cougars' 13-1 record and No. 14 final national ranking in 2011, ending the year ranked in the top 15 nationally in red zone scoring, interceptions, tackles for loss, takeaways and opponent completion percentage.

Prior to joining the Cougars, he spent the previous eight years in the NFL, including a two-year stint as the Dallas Cowboys defensive coordinator in 2007 and 2008. As the Cowboys' defense coordinator, Stewart guided Dallas to two top-10 rankings in fewest yards allowed. He helped the Cowboys to a 13-3 record and NFC East divisional title in 2007 and saw an NFL-best five defenders make the Pro Bowl that year--DeMarcus Ware,

Roy Williams, Greg Ellis, Ken Hamlin and Terrence Newman.

Stewart also served as an assistant coach with the Philadelphia Eagles (2009), San Diego Chargers (2004-06) and the Houston Texas (2002-03). Each of the teams Stewart coached in his final six NFL seasons won at least nine games, including three division champions and four playoff teams. During his time in the NFL, Stewart helped 14 players make Pro Bowl appearances.

Before his stint in the National Football League, Stewart had college assistant coaching stops at Syracuse, Missouri, San Jose State, Northern Arizona and Cal Poly. Stewart serves as the president of the Urban Football Coaches Association, conducting an annual coaches' clinic in Los Angeles. Stewart graduated from Nogales High School in La Puente, Calif., and remains active there, conducting a free youth football camp there.

He is a graduate of Northern Arizona where he played defensive back.

He and wife Kimberly are the parents of three daughters, Leila, Mya and Zara.



WESLEY BESCHORNER QUARTERBACKS FIRST SEASON

Wesley Beschorner was named the new Rice quarterbacks coach on January 25, 2017 after spending the 2016 season helping spark the Pitt Panthers to a record setting offensive output as an offensive quality control assistant.

In his one season with the Panthers, working with senior quarterback Nate Peterman , Pitt finished 10th nationally, scoring a schoolrecord 532 points and Peterman led the ACC in passing efficiency (163.4), throwing for 2,855 yards and 27 TDs while completing 60.5 percent and throwing only seven interceptions.

Beschorner came to Pitt after spending 10 seasons coaching at the University of South Dakota, where he also starred on the field, earning All-American honors and was a runner-up as the national player of the year.

He worked his way up the coaching ladder at USD taking over as offensive coordinator in 2008 and being elevated to associate head coach in 2012. Over his decade on the sidelines, he crafted an offensive attack that rivaled the one he led on the field from 2001-05.

A three-year starting quarterback, Beschorner is one of the most accomplished players in USD history. He set 33 school records, including career standards for passing yards (6,240), passing touchdowns (64) and touchdown accountability (87).

As a senior in 2005, Beschorner was a first team All-American and finished as the runner-up for the prestigious Harlon Hill Trophy, annually presented to the Division II College Football Player of the Year. That season he passed for more than 3,000 yards and accounted for 47 touchdowns against just four interceptions.

Beschorner is a 2005 graduate of South Dakota with a bachelor's degree in history education. He went on to receive his master's degree in athletic administration from USD in 2008.

He and his wife, Kiki, have three sons, Burke, Rhett and Troy. .



FRANK OKAM DEFENSIVE LINE SECOND SEASON

Frank Okam enters his second season as the Owls defensive line coach, a position he assumed in March of 2016 after spending two years as a graduate assistant with the Owls.

In his first year with Rice, Okam guided a youthful corps to a productive campaign of development allowing him to welcome a deep and experienced group in 2017.

Okam was a four-year letterman at defensive tackle at Texas, where he earned All-America and All Big 12 honors. He earned freshman All-America honors from The Sporting News in 2004 and was an All Big 12 selection in 2006 (first team) and 2007 (second team). He was a starter for the Longhorn's 2005 BCS Champions and was credited with a pair of tackles, including a sack, in the National Championship game vs. USC in the Rose Bowl.

He was drafted in the fifth round of the 2008 draft by the Houston Texans and played with them for three seasons. He was waived during the 2010 season and was signed by Seattle. He also played with Tampa Bay and saw his final league action when he

was in training camp with the New York Giants in 2013.

Okam graduated from Texas in 3 1/2 years with a degree in Sport Management while minoring in Business. He attended Lake Highlands High School in Dallas where he was a Parade and US Army All-American and graduated in the top 5 percent of his class.

Is one course from completing work on a Masters in liberal studies from Rice.



DAVID SLOAN TIGHT ENDS RECRUITING COORDINATOR SEVENTH SEASON

Former All-Pro tight end David Sloan enters his seventh season of coaching the Owls tight ends in 2016, and his fourth year of overseeing the Owls recruiting efforts.

In 2017, Sloan will rely on senior Robby Wells and a host of exciting younger talents to handle the varied demands the position. In his six seasons at Rice, Sloan has sent two of his players on to successful careers in the NFL.

In his initial campaign as tight ends coach, Sloan oversaw a loaded lineup that included a pair of draftees (Vance McDonald and Luke Willson) along with third (Taylor Cook) who earned a tryout with the Dallas Cowboys . McDonald and Willson allowed Rice to match Stanford as the only schools to have a pair of tight ends taken in the 2013 NFL Draft.

Willson helped spark Seattle to a return trip to the Super Bowl in 2015. He caught a game-winning touchdown in the final minute vs. Carolina and then a game-tying, two-point conversion from Russell Wilson during the Seahawks comeback playoff win over Green Bay. Willson became the sixth Owl to win a Super Bowl ring, starting for Seattle in Super Bowl XLVIII and catching a pair of passes for 17 yards against Denver. Willson met McDonald in the NFC title game. McDonald was taken in the second round (55th overall) by the 49ers, the highest draft selection for Rice since Bert Emanuel (a former teammate of Sloan's) in 1994.

McDonald, who saw his 2014 playing time with San Francisco limited by an injury, finished his career ranked in the Owls top ten in receptions, receiving yards and receiving touchdowns and became the first Owl since ND Kalu in 1996 to be invited to play in the Senior Bowl. Willson was a four-year starter who was drafted by the Toronto Argos of the CFL prior to his senior year and was a standout in the NFLPA Collegiate Bowl.

Sloan is in his eighth season overall at Rice, having come to campus as a graduate assistant and also serving in a quality control position. When Sloan joined the Owls in 2010, he reunited with Rice head coach David Bailiff, who was on the staff at the University of New Mexico in 1993 when Sloan signed with the Lobos out of junior college.

A two-time Academic All-Conference selection while playing basketball at Fresno City College from 1990-91, Sloan made the jump to football in the fall of 1992.

He caught the eye of Bailiff after catching 13 passes for 254 yards and 4 touchdowns. He signed with New Mexico and earned All-WAC Honorable Mention as a junior in 1993. He improved on that effort

as a senior, earning first-Team All-WAC honors and was named one of the Lobos' team co-captains after catching 24 receptions for 320 yards and 1 touchdown during his senior campaign.

After his senior year, he played in the Blue Gray All-Star Game, Senior Bowl and participated in NFL Scouting combine in Indianapolis.

Sloan was selected in the third round of the 1995 by the Detroit Lions and became a starter midway through his rookie season and the Lions won seven straight to earn a playoff spot. He enjoyed his best season in 1999, when he earned a spot in the Pro Bowl after catching 47 passes for 591 yards and four touchdowns as the Lions again reached the playoffs. Sloan started for the NFC in the 2000 Pro Bowl and was named as an alternate in 2001. He led the Lions with seven touchdown passes in 2001.

He was signed by New Orleans in 2002 and retired after the 2003 season. He finished his NFL career with 199 receptions, for 2251 yards and 17 touchdowns including seven catches for 100 yards and two touchdowns in three playoff games.

He has two daughters: Trinity (13) and Bentley (11) while he and wife Angela welcomed a daughter, Braxton, to the family during the 2016 season.



A.J. STEWARD RUNNING BACKS FOURTH SEASON

Steward was a four-year letterman at Kansas. Originally recruited as a quarterback, Steward found his first playing time as a wide receiver before switching to tight end. He was a member of the 2008 Orange Bowl Championship team, earning the Otto Schnellbacher Scout Team Player of the Year as a quarterback, as well as the 2008 Insight Bowl champions.

He was a four-time member of the Athletic Director's Honor Roll. Steward and wife Virginia make their home in Houston.

A.J. Steward enters his fourth year of coaching the Rice running backs. He was promoted to running backs coach on March 7, 2014 after spending the previous two seasons as an offensive graduate assistant.

Steward once again has a deep corps of running backs at his disposal in 2017, led by juniors Samuel Stewart and Austin Walter and sophomores Emmauel Esupka and Nashon Ellerbe who averaged a combined 5.6 yards per carry (159/892) while scoring 10 times on the ground.

In his time at Rice, he has already seen two of his backs move in the Rice career rushing lists, with Darik Dillard finishing seventh with 2,198 and Jowan Davis tied for eighth (2,028) while becoming just the second set of running backs to top 2,000 career yards in the same season.

Steward originally joined the staff prior to the 2012 season as a GA after graduating from the University of Kansas with a BSE in Health and Physical Education.



SCOTT VESTAL SAFETIES FIRST SEASON

Texas native Scott Vestal was named Rice's new safeties coach on January 18, 2017, after spending the 2016 season at Maryland where he was a Defensive Assistant/Quality Control and worked with the Terrapin safeties as Maryland advanced to the Quick Lane Bowl against Boston College.

Prior to joining the staff at Maryland, he spent three seasons with the Kansas Jayhawks , the last two as the safeties coach. Vestal, who also worked closely with the Jayhawk special teams, spent the 2012 season as the assistant director of football operations for KU.

Under Vestal's guidance, KU safety Isaiah Johnson was named the 2013 Big 12 Defensive Newcomer of the Year after finishing his sophomore season with five interceptions, which ranked second in the conference. Johnson also finished second on the KU defense with 73 tackles. Additionally, Johnson picked up honorable mention All-Big 12 honors from the conference coaches.

Vestal joined the Kansas program from the University of Florida. He was the quality control coach for defense for the Gators in 2011 and served in the same role at Texas during the 2010 season.

Prior to his work with the Longhorns, Vestal was a graduate assistant

at Louisiana Tech, North Texas and SMU. Overall, Vestal spent four years at SMU, including a year as an assistant to the Director of Football Operations in 2003 before becoming the video graduate assistant in 2004. He also spent one year coaching in the Texas high school ranks, serving as an assistant coach at Berkner High School in Richardson, Texas.

He played safety at Arlington Lamar High School. Vestal earned his bachelor's degree in kinesiology with a minor in history from Texas A&M in 2003 and a master's degree in liberal arts at SMU.



RONNIE VINKLAREK OFFENSIVE LINE NINTH SEASON

Ronnie Vinklarek enters his ninth season of coaching the Rice offensive line, having joined the Owls' football staff on February 28, 2009.

Vinklarek welcomes a veteran unit in 2017 led by four starters in seniors Peter Godber and Trey Martin and juniors Calvin Anderson and Sam Pierce along with junior Corey Klingler who made a total of eight starts last year between center and guard.

Two of Vinklarek's three graduating 2014 seniors, Ian Gray (Bears) and Nico Carlson (Cowboys), found their way into NFL rookie camps while 2015 senior Caleb Williams earned a tryout with the Denver Broncos.

Vinklarek is no stranger to the Houston area or Conference USA. He coached the linemen at the University of Houston from 1988-93 and at SMU from 2004-07. He also coached at the high school level in Houston, coaching the defensive line at Spring Branch High School in 1983 and was the offensive coordinator at Clear Lake High School 1994 in a district championship season and at Conroe High School in 1996.

While at Houston, he mentored the offensive line that protected Andre Ware during his Heisman Trophy winning season (1989) and was selected to coach in the 1990 Blue-Gray Game after helping UH to a 10-1 season. He originally came to Houston as a graduate assistant under former Houston Oilers and Washington Redskins head coach Jack Pardee and was promoted to full-time assistant in 1990.

Vinklarek coached in the NFL for three seasons. He broke into the league in 2000 with the Tennessee Titans as their defensive quality control, linebackers and special teams coach. He moved on to the Buffalo Bills in 2001 and coached their offensive line for two seasons. In 2002 the Bills offensive line paved the way for a 4,359yard passer in Drew Bledsoe, a 1,439-yard rusher in Travis Henry and two 1,200-yard-plus receivers in Eric Moulds and Peerless Price.

Prior to joining the Owls, he coached the offensive line for the Edmonton Eskimos of the CFL. He broke into the coaching ranks as the seventh and eighth grade coach at Hill Country Middle School after graduating from Southwest Texas in 1981. From 1983 to 1984, was the defensive line coach for Spring Branch High School in Houston before becoming the defensive coordinator at Marble Falls (Texas) High School from 1984-86.

He also served as offensive line coach at Oklahoma State (1998 & 1999), Valdosta State (1997), Middle Tennessee State (2003) as well as with the CFL's Birmingham Barracudas (1995).

A Flatonia, Texas, native, Vinklarek is married to the former Marianne Britz. The couple has two sons, Trevor, who is a sophomore at Rice, and Trent.



JOE FOTEH QUALITY CONTROL SECOND SEASON

Joe Foteh is in his second season as a quality control coach for the Owls.

Foteh comes to Rice after serving as an offensive assistant at West Texas A&M last spring.

Foteh earned his Masters at Northwestern Oklahoma State in 2015 while coaching the Rangers' wide receiver corps to the NCAA Division II lead in completions. He coached the cornerbacks in his first year with Northwestern Oklahoma.

Foteh is a graduate of the University of Houston where he was a student manager from 2010-2013 where he earned his Bachelor's degree in Kinesiology - Exercise Science.

The Missouri City, Texas native graduated from Elkins High School in 2009. He played cornerback all four seasons and was named the 2008 Gridiron Player of the Year as a senior.



Mike Hudson joined the Rice staff in 2017 as a quality control coach for special teams.

He brings 29 years of coaching experience to South Main, including a total of 18 years at Texas State working on the defensive side of the ball.

Most recently he coached the Bobcats defensive line from 2011-15 and previously coached the linebackers from 1995-2000 before becoming defensive coordinator in 2001-02. He began his coaching career in San Marcos as a student coach (1997-98) and graduate assistant (1990-91). During his combined time with the Bobcats, Hudson's pupils earned numerous all-conference honors as well as second-team All-Americans Ypres Thomas in 1995 and Myron Coleman in 2000 and Greg Pitts in 2002. Pitts also earned third team honors in 2001.

In 2012, Hudson tutored Joplo Bartu, who earned second-team All-WAC honors as a defensive end and linebacker before playing in the NFL with the Atlanta Falcons in 2013 and 2014.

Hudson returned to Texas State as an assistant coach for the third time in his career in 2011 after serving on the staff at Montana for six seasons.

He coached several positions during his six-year stint at Montana. He spent the 2010 season coaching linebackers after serving as Montana's secondary coach for two seasons. He also was the football director of operations in 2009, and was Montana's associate head coach while coaching running backs and secondary from 2005-08. During his tenure there, the Grizzlies were FCS Playoff finalists in 2008 and 2009. Montana also won or shared the Big Sky Conference from 2005-09.

Hudson went to Montana from Sam Houston State, where he was the defensive coordinator in 2003 and 2004 after serving one year as a defensive line coach. While at Sam Houston State, the Bearkats advanced to the semifinals of the 2004 NCAA FCS Playoffs.

In between his first two stints at Texas State, Hudson was an assistant coach at Trinity University in San Antonio for two seasons before moving to New Mexico as the defensive line coach in 1994.

Hudson earned a bachelor's degree in kinesiology at UTSA in 1994. Born in Bryan, Texas and raised in San Antonio, Hudson played collegiate football at Angelo State University in 1983 and 1984. The Rams won a Lone Star Conference championship in 1984. He and his wife, Dyan, have two children, Lee and Loryn.



BLAIR PETERSON QUALITY CONTROL FIRST SEASON

Blair Peterson is in his first season with the Rice Owls. Peterson spent the 2016 season with the FIU football program. For FIU, Peterson started the season as a defensive graduate assistant coach, but was quickly moved the offensive side of the ball to coach the tight ends.

Peterson, who began his collegiate playing career at New Mexico, later transferred to Towson University where he was a two-year letter winner and played quarterback before graduating with a Bachelors of Liberal Arts degree in Spanish in 2010.

Peterson walked the sidelines from 2010-13, while serving as an offensive quality control assistant at the University of Texas where he worked directly with the Longhorns' offensive coordinator, breaking down game film and assisting with play selection and in-game adjustments. He worked with Texas' tight ends and quarterbacks in 2011 and 2012 and the Longhorn running backs and wide receivers in 2010.

During the 2012 season, Peterson served as running backs coach during Texas' 31-27 win in the Alamo Bowl against Oregon State. He also has coaching experience in the 2011 Holiday Bowl when the Longhorns defeated California, 21-10.



Billy Riebock joined the Rice football staff in 2017 after spending the previous three season as the wide receivers coach at Elon.

While at Elon, Riebock coached wide receiver Kierre Brown to All-CAA Football honors in the Phoenix's first season in the league (2015). Brown also represented Elon at the FCS Senior Scout Bowl.

Riebock served as an offensive grad assistant at Ball State for two years In that time, the Cardinals reached the 2012 Beef O'Brady's Bowl as well as the 2013 GoDaddy Bowl.

From 2008-11, Riebock served as the offensive coordinator and quarterbacks coach at his alma mater, Quincy University. At Quincy, he helped to develop all-league quarterbacks in 2008, 2010 and 2011 as the squad broke numerous team and individual offensive records.

Riebock spent the 2007 season as an offensive quality control coach at Indiana University after beginning his coaching career as the wide receivers coach at the University of St. Francis in 2006.

Riebock was an academic all-conference selection as a quarterback during his senior season at Quincy. He earned his bachelor's degree in criminal justice in 2006 and received a master's degree from Quincy in 2011. Riebock was married in 2012 to his wife, Emina and they have two children, Emilia and James.



Cameron Davis joined the Owls in August of 2017 as a defensive graduate assistant.

Davis came to Rice after one year as a defensive GA at Texas A&M under John Chavis.

Davis graduated from Cal State East Bay in 2012 with a degree in sociology. He interned in the Oakland Raiders Public Relations Department in 2012-13 and began the pursuit of a coaching career at Diablo Valley College (2013-14) as an assistant defensive line coach.

He entered graduate school at the Univeristy of La Vern in La Vern, California and coached the defensive line and defensive backs for one season each and also served as the equipment manager from 2014-15.

He earned a Masters in Leadership and Management from La Vern in 2016.



JAYLON FINNER DEFENSIVE GRADUATE ASSISTANT SECOND SEASON

A standout on three Rice bowl teams and the 2013 C-USA Champions, Jaylon Finner is in his second year as a defensive graduate assistant.

Finner was a four-year letterman for the Owls (2011-14) and started all 13 games at KAT for the Hawai'i Bowl Champions in 2014, finishing second on the squad with 68 tackles. He was credited with 124 tackles in his career.

He graduated from Rice in 2015 with a degree in Kinesiology and coached and taught at Houston's Episcopal High School in the fall of 2015.

Finner is single and lives in Houston.



Caleb Haynes is in his second year with the Owls and serves as a graduate assistant on offense.

Haynes joined the Owls after spending the last two years at Central Methodist (Mo.) University as the running back coach and the coordinator of the run game and special teams. He began his coaching career at Central Methodist in 2012 where he was a graduate assistant as well as the equipment manager, earning his Graduate Degree in Education (emphasis on Athletic Administration).

He played football at CMU from 2008-12, earning his degree in Physical Education & Health K-12.

Haynes is singles and lives in Houston.



Caleb Kindall is in his second year with the Owls and serves as a graduate assistant on offense.

Kindall joined the Owls spending the last two years as a Defensive Analyst at Baylor where he assisted the defensive staff and graduate assistants with day-to-day operations.

Originally from Minneapolis, Kansas, Kindall is a 2014 graduate of the University of Kansas with a double major in in American Studies and Sociology. He was the Jayhawks' head student equipment manager for three years and also as a volunteer in the KU football office.

Kindall is single and lives in Houston.



JOHN SIMMONS EVENTS SPECIALIST/ ASST. RECRUITING COORDINATOR FOURTH SEASON

John Simmons joined the Rice Football staff on August 1 as the Owls' Assistant Recruiting Coordinator and Events Specialist.

Simmons serves as David Bailiff's assistant, handling all special events for the football team while also assisting David Sloan in the execution of the Owls recruiting efforts.

A 2014 graduate of UTSA with a degree in Public Relations, he was a member of the Roadrunners football team in their initial seasons. He was a walk-on quarterback who played in four games during UTSA's inaugural campaign and in two games in 2012 as a quarterback. He shifted to wide receiver after earning a scholarship in his final season.

Simmons earned second-team All-District 26-5A honors as a senior after throwing for 2,150 yards and rushing for another 978 at New Braunfels High School while leading the team to an 11-4 record and a spot in the Class 5A Division II semifinals that fall. He was coached by Chuck Caniford. Simmons also played basketball and was a state qualifier in track & field.

Simmons is single and makes his home in Houston.



Ryan Tedford is in his first year with the Owls as their Strength & Conditioning Coach.

Tedford joins the Owls after spending the last four years at the University of Virginia, including the last two as the Cavaliers Director of Football Training and Player Development.

A four-year letterman in football at Sam Houston State in Huntsville, Tedford graduated from the school in 1995 and began his career as a graduate assistant at Texas from 1995-97, earning his master's degree in kinesiology in 1998. While in Austin, he also served an internship with the NFL's Los Angeles Rams.

He directed strength and conditioning efforts for all 16 sports at Kent State from 1996-2006 and then returned home in 2006, serving as the head strength and conditioning coach at McKinney (TX) North High School.

Tedford returned to the collegiate ranks in 2011 when he joined the Virginia football strength and conditioning staff and was promoted to Director in 2014.

He is a certified member of the Collegiate Strength and Conditioning Coaches Association, a member of the National Strength and Conditioning Association and a sports performance coach certified through USA Weightlifting.



JERRY PICKLE ASSISTANT AD/ FOOTBALL OPERATIONS 10TH SEASON

Jerry Pickle joined the Rice staff in June of 2008 as the Assistant AD for Football Operations.

He came to Rice after 24 years at Baylor, including the last 13 as the director of football operations. He joined the Baylor program full-time in 1986 as recruiting coordinator and administrative assistant to Hall of Fame coach Grant Teaff.

In his current role, Pickle handles administrative responsibilities for the Rice football program.

His broad range of responsibilities include team travel, on-campus recruiting, roster upkeep, compliance, camps/ clinics, golf tournaments, coaches/players tickets, academics, banquets, walk-on programs and game-day duties. Pickle also serves as the NFL liaison and is a liaison for the program with various athletic and university departments. Pickle began his coaching career at the high school level and then coached five years in the college ranks in Mississippi and Missouri before going to Baylor.

He has both bachelor's (1976) and master's (1980) degrees in health, physical education and recreation from Delta State in Cleveland, Miss., where he lettered in football and track.

Pickle is married to the former Julie Turner and they have two sons, Matthew and Jonathan.



A veteran of 30 years on the Houston sports scene, Chuck Pool heads into his 12th year at the head of the Owls' publicity efforts.

He assumed his duties on August 23, 2006 when he became the third person to hold the Sports Information Director title at Rice, following Bill Whitmore (1950-84) and Bill Cousins (1984-2006). Pool guides athletic communications and publicity efforts for the Owls while serving as the primary contact for football as well as men's and women's tennis.

Pool and his staff were honored in 2014 by the Football Writers' Association of America as one of their Super 11 Sports Information staffs.

In his time at Rice, he has coordinated the Owls efforts to move their media information away from printed materials as well as developing a broader overall reach through sport-specific Facebook and Twitter initiatives with a heavy emphasis on video.

In 2011, he oversaw the redesign and relaunch of Riceowls.com while also writing and co-producing a five-part documentary on the 100th season of Rice Football. In 2010, he assumed administrative responsibility of the Owls' video productions and oversaw the creative aspects of *Owls Insider*, a half-hour show on Fox Sports Houston. That same year he was responsible for the expansion of OwlVision's baseball webcast production as well as the first-ever webcast of the C-USA outdoor track and field championship.

In 2006, his publicity efforts enabled a previously unknown sophomore wide receiver, Jarett Dillard, to become one of three finalists for the Biletnikoff Award finalist. In 2008 Dillard became Rice's first Football Writers All American in 50 years. He served as Media Coordinator for the 2010 and 2015 NCAA Men's South Basketball Regionals at in Houston. He was Local Media Coordinator for the 2011& 2016 Men's Final Four in Houston.

Pool, 59, joined the Owls after spending the previous four years running his own public relations company, Laysan Communications, which specialized in proactive sports-related public and media relations. His primary clients included the Rotary Lombardi Award, which honors the top linemen in college football, and the Roger Clemens Award, which was presented to the top pitcher in college baseball. Laysan also provided media services to the Houston Super Bowl Host Committee, the Harris County-Houston Sports Authority and USA Football.

He first came to Houston in 1985 when he joined the Houston Astros as the assistant director of public relations. He remained with the Astros through the spring of 1992 when he was selected to create the media relations department of the expansion Florida Marlins. He returned to the Astros in 1998 before entering private business in 1999.

Pool is a 1980 graduate of the University of Nebraska where he played freshman football (1977). He joined the Huskers'SID department as a student assistant and was named Publications Coordinator/ Sports Information Assistant upon graduation.

During his time at Nebraska, he was part of publicity efforts that garnered a Heisman Trophy, three Outland, two Rotary Lombardi Award winners and 10 consensus All-America selections in football. He also headed up publicity efforts for the Huskers' gymnastics and swimming programs, and served as media coordinator for three NCAA men's gymnastics and one NCAA women's swimming and diving championship.

He is a member of the FWAA and the College Sports Information Directors of America (CoSIDA. He is a past president of Pearland Little League and has served on the Advisory Council of the Rotary Lombardi Award.

Pool and wife Laura reside in Pearland. They have four children, Kevin (28, who received his degree from Rice in 2011 and coaches football at Pearland Dawson HS), Cameron (24, who is serving his country as a Corporal in the Marines) Kelli (23, who attends Lamar University where she is a student athletic trainer) and Courtney (20, who attends Texas State University) and one grandlson, Kaleb (1)



BRAD KIMBALL ASST. AD; HEAD FOOT-BALL ATHLETIC TRAINER FIRST SEASON

Brad Kimble, MEd, LAT, ATC, CES, PES, is in his first year as Head Football Athletic Trainer at Rice University. He is responsible for overseeing the football program and all aspects of the sports medicine operations in the Brian Patterson Sports Performance Center.

Kimble came to Rice after serving as an assistant athletic trainer at Syracuse University for the last six years working primarily as the lead assistant for the Orange football program. While at Syracuse, the Orange played in two bowl games and won the 2012 Big East Championship. In addition to his time with football, he also coordinated the care of the women's field hockey and men's soccer programs during the 2016 - 2017 school year. His duties also included the implementation of Functional Movement Screening in multiple sports and coordinating corrective exercise programming.

Prior to his time at Syracuse, Kimble served as the associate athletic trainer at Baldwin Wallace University in Berea, Ohio from 2006 - 2011. At Baldwin Wallace, Kimble served as the head athletic trainer for the football, men's basketball and tennis programs and worked as a clinical instructor

in the athletic training education program. Kimble has an extensive background in sports medicine, including stints as a training camp intern with the Cleveland Browns and New York Jets. In addition to his experience in the NFL, he completed internships in minor league hockey in the American Hockey League with the Cleveland Barons and in minor league baseball with the Mahoning Valley Scrappers, a short-season affiliate of the Cleveland Indians.

A native of Columbiana, Ohio, Kimble earned his bachelor's degree in athletic training and fitness management from Baldwin Wallace in 2003. After graduation, Kimble served as a graduate assistant athletic trainer at the Cleveland Clinic working as an outreach athletic trainer at Mentor High School and John Carroll University while also completing his master's degree in exercise science at Cleveland State University in 2006.

Kimble is a certified member of the National Athletic Trainers Association (NATA) and the College Athletic Trainers Society. In addition to holding certification in athletic training, Kimble is also a certified National Academy of Sports Medicine (NASM) Corrective Exercise Specialist (CES) and Performance Enhancement Specialist (PES). He also holds certification in Functional Movement Screening (FMS) and Sound-Assisted Soft Tissue Mobilization (SASTM). His special interests include injury prevention strategies, exercise recovery and performance therapy and rehabilitation.

Brad resides in Houston and is engaged to be married to his fiancé, Faith early next year.



Obie Benavides is in his third year as an athletic trainer at Rice University, working with the football program.

Prior to Rice, he was a student athletic trainer at Texas Tech University- Health Sciences Center in Lubbock, TX, working with two local high schools and Texas Tech football. He also did a summer internship with Texas A&M football. He earned a master's of athletic training in May of 2014, and is currently working towards a Doctorate of Athletic Training.

Benavides earned his bachelor's degree in kinesiology from the University of North Texas in May of 2012. He is trained in Systemic Dry Needling and is a Certified Speed and Agility Coach. Obie is certified by the National Athletic Trainers' Association Board of Certification, as well as licensed by the state of Texas.

	2016 RICE FO	OT	BAL	RE!	SULT	S	TEAM STATISTICS SCORING	Rice 303	Opp 448	
Date	Opponent	W/L	Score	Record		Attend.	Points Per Game	25.2	37.3	
S1 *	at WKU	1	14-46		0-1	19,286	Points Off Turnovers	34	57.5	
S 10		L	14-40	• •	0-1	27,013	FIRST DOWNS	261	258	
S 10 S 16	at Army West Point #21 BAYLOR	L			• •		Rushing	123	120	
		L	10-38		0-1	27,047	Passing	113	124	
524	NORTH TEXAS	Lot	35-42	• •	0-2	20,792	Penalty	25	14	
01 *	at Southern Miss	L	28-44		0-3	28,325	RUSHING YARDAGE	2036	2602	
015 *	UTSA	L	13-14		0-4	20,134	Yards gained rushing	2338	2864	
0 22	PRAIRIE VIEW A&M	W	65-44	1-6	0-4	21,538	Yards lost rushing	302	262	
0 29 *	at Louisiana Tech	L	16-61	1-7	0-5	22,058	Rushing Attempts	483	477	
N 5 *	FLORIDA ATLANTIC	L	25-42	1-8	0-6	19,892	Average Per Rush	4.2	5.5	
N 12 *	at Charlotte	W	22-21	2-8	1-6	14,306	Average Per Game	169.7	216.8	
N 19 *	UTEP	W	44-24	3-8	2-6	19,148	TDs Rushing	23	30	
N 26	at Stanford	L	17-41	3-9	2-6	36,171	PASSING YARDAGE	2582	3452	
							Comp-Att-Int	241-412-10	214-338-5	
							Average Per Pass	6.3	10.2	
*	Denotes Conference	~ I IC /	Cama				Average Per Catch	10.7	16.1	
	Denotes Conterenco	e 03F	Game				Average Per Game	215.2	287.7	
							TDs Passing	16	25	
							TOTAL OFFENSE	4618	6054	

Total Plays

Average

Average Per Play

Average Per Game

KICK RETURNS: #-Yards

Average
PUNT RETURNS: #-Yards

895

5.2

384.8

19.6 **18-47**

2.6

33-648

815

7.4

504.5

23.3

6.2

31-722

20-124

EAM STATISTICS	Rice	Орр
NT RETURNS: #-Yards	5-23	10-120
Average	4.6	12.0
UMBLES-LOST	20-8	15-6
PENALTIES-Yards	69-566	91-800
Average Per Game	47.2	66.7
PUNTS-Yards	79-3135	57-2296
Average Per Punt	39.7	40.3
Net punt average	37.4	38.8
(ICKOFFS-Yards	59-3591	78-4779
Average Per Kick	60.9	61.3
Net kick average	38.0	40.1
TIME OF POSSESSION/Game	30:25	29:35
BRD-DOWN Conversions	67/182	62/157
3rd-Down Pct	.368	.395
TH-DOWN Conversions	11/17	10/17
4th-Down Pct	.647	.588
SACKS BY-Yards	21-122	32-201
MISC YARDS	0	94
OUCHDOWNS SCORED	40	58
IELD GOALS-ATTEMPTS	8-12	13-19
ON-SIDE KICKS	1-1	0-2
RED-ZONE SCORES	35-39	40-48
Percent	.897	.833
RED-ZONE TOUCHDOWNS	28-39	29-48
Percent	.718	.604
PAT-ATTEMPTS	33-36	57-58
Percent	.917	.983

RUSHING	GP	ATT	GAIN	LOSS	NET	AVG	TD	LONG	AVG/G	RECEIVING	GP	NO	YDS	AVG	TD	LG	AVG/G
Samuel Stewart	8	79	481	2	479	6.3	3	42	59.9	Zach Wright	11	38	346	9.1	1	29	31.5
Darik Dillard	11	95	470	18	452	4.8	3	53	41.1	Kylen Granson	8	33	381	11.5	2	50	47.6
Austin Walter	12	68	355	12	343	5.0	4	37	28.6	Connor Cella	12	31	302	9.7	1	64	25.2
Tyler Stehling	11	101	464	155	309	3.1	4	41	28.1	Temi Alaka	12	28	458	16.4	2	46	38.2
Jowan Davis	11	71	311	12	299	4.2	4	26	27.2	James Mayden	9	16	232	14.5	0	34	25.8
Emmanuel Esukpa	10	17	57	1	56	3.3	2	15	5.6	Samuel Stewart	8	15	107	7.1	3	38	13.4
Nate German	12	14	67	16	51	3.6	0	15	4.2	Nate German	12	13	157	12.1	0	36	13.1
Jackson Tyner	5	20	67	23	44	2.2	1	11	8.8	Austin Walter	12	12	51	4.2	2	14	4.2
Kylen Granson	8	4	41	0	41	10.2	0	19	5.1	Lance Wright	9	10	136	136	1	29	15.1
Nahshon Ellerbe	10	2	7	5	2	1.0	1	7	0.2	Parker Smith	8	9	144	16.0	0	45	18.0
Darrion Pollard	4	2	1	2	-1	-0.5	0	1	-0.2	Darik Dillard	11	8	51	6.4	1	17	4.6
J.T. Granato	4	7	17	23	-6	-0.9	1	7	-1.5	Jowan Davis	11	8	45	5.6	0	15	4.1
Team	8	6	0	33	-33	-5.5	0	0	-4.1	Darrion Pollard	4	7	29	4.1	0	19	7.2
Total	12	483	2338	302	2036	4.2	23	53	169.7	Cameron Decell	12	4	53	13.2	1	41	4.4
Opponents	12	477	2864	262	26.2	5.5	30	75	216.8	Robby Wells III	12	3	20	6.7	0	9	1.7
										Nahshon Ellerbe	10	3	6	2.0	0	6	0.6
PASSING	GP	EFFIC	COMF	P-ATT-IN	т рст	YDS	TD	LG	AVG/G	Tyler Stehling	11	1	27	27.0	1	27	2.5
Tyler Stehling	11	123.96	194	-316-7	61.4	2049	12	64	186.3	Jackson Tyner	5	1	24	24.0	1	24	4.8
Jackson Tyner	5	94.50	32	2-67-1	47.8	318	2	41	63.6	Cameron Johnson	3	1	13	13.0	0	13	4.3
J.T. Granato	4	63.49	8	-19-2	42.1	96	0	18	24.0	Total	12	241	2582	10.7	16	64	215.2
Nate German	12	133.90	5	5-8-0	62.5	68	0	37	5.7	Opponents	12	214	3452	16.1	25	93	287.7
Temi Alaka	12	631.60	1	-1-0	100.0	24	1	24	2.0								
James Mayden	9	656.80	1	-1-0	100.0	27	1	27	3.0								
Total	12	119.10	241	412-10	58.5	2582	16	64	215.2								
Opponents	12	170.55	214	-338-5	63.3	3452	25	93	287.7								

PUNT RETURNS	NO	YDS	AVG	TD	LG
Nahshon Ellerbe	8	33	4.1	0	19
Samuel Stewart	4	21	5.2	0	10
V.J. Banks	3	-1	-0.3	0	2
Houston Robert	2	-5	-2.5	0	0
Temi Alaka	1	-1	-1.0	0	0
Total	18	47	2.6	0	19
Opponents	20	124	6.2	0	33
KICK RETURNS	NO	YDS	AVG	TD	LG
Austin Walter	17	327	19.2	0	33
Nahshon Ellerbe	6	167	27.8	0	34
Aston Walter	5	93	18.6	0	23
Samuel Stewart	2	33	16.5	0	22
Cameron Decell	1	2	2.0	0	2
Connor Cella	1	10	10.0	0	10
Emmanuel Esukpa	1	16	16.0	0	16
Total	33	648	19.6	0	34
Opponents	31	722	23.3	1	93

INTERCEPTION	RETUI	RNS N	0	YDS	A۱	/G	TD		LG
D Angelo Ellis			1	0	0.	.0	0		0
J.T. Blasingame			1	0	0.	.0	0		0
V.J. Banks			1	0	0.	.0	0		0
Emmanuel Eller	bee		1	0	0.	.0	0		0
Destri White			1	23	23	.0	1		23
Total		!	5	23	4.	.6	1		23
Opponents		1	0	120	12	.0	1		48
FUMBLE RETUR	RNS	N	0	YDS	A۱	/G	TD		LG
Tabari McGaske	-		1	17	17	.0	0		17
Emmanuel Eller			1	5	5.	.0	0		5
Total		2	2	22	11	.0	0		17
Opponents			1	27	27	.0	1		27
PUNTING	NO	YDS	AVG	LG	тв	120	50+	BL	
Jack Fox	75	3051	40.7	58	3	27	13	1	
Haden Tobola	1	38	38.0	38	0	1	0	0	
Team	1	0	0.0	0	0	0	0	0	
Nate German	1	5	5.0	5	0	0	0	0	
Tyler Stehling	1	41	41.0	41	0	1	0	0	
Total	79	3135	39.7	58	3	29	13	1	
Opponents	57	2296	40.3	59	2	22	6	0	

KICKOFFS	NO	YDS AVG	ΤВ	OB	RET	NET YDLN
Jack Fox	59	3591 60.9	25	3	23.3	38.0 26
Total	59	3591 60.9	25	3	23.3	38.0 26
Opponents	78	4779 61.3	40	4	19.6	40.1 24

				POINT	AFTER	TRIES					ALL-PURPOSE LEADE	RS G	RUSH	RCV	PR	R KR	IR	тот	AVG/G
SCORING		TD	FG	KICK	RUSH	RCV	PASS	DXP	SAF	PTS	Austin Walter	12	343	51	0	327	0	721	60.1
Haden Tobola		0	7-11	31-34	0-0	0	0-0	0	0	52	Samuel Stewart	8	479	107	21	33	0	640	80.0
Austin Walter		6	0-0	0-0	0-0	1	0-0	0	0	38	Darik Dillard	11	452	51	0	0	0	503	45.7
Samuel Stewart		6	0-0	0-0	0-0	0	0-0	0	0	36	Temi Alaka	12	0	458	-1	0	0	457	38.1
Tyler Stehling		5	0-0	0-0	0-0	0	2-4	0	0	30	Kylen Granson	8	41	381	0	0	0	422	52.8
Darik Dillard		4	0-0	0-0	0-0	0	0-0	0	0	24	Zach Wright	11	0	346	0	0	0	346	31.5
Jowan Davis		4	0-0	0-0	0-0	0	0-0	0	0	24	Jowan Davis	11	299	45	0	0	0	344	31.3
Temi Alaka		2	0-0	0-0	0-0	0	0-0	0	0	12	Tyler Stehling	11	309	27	0	0	0	336	30.5
Kylen Granson		2	0-0	0-0	0-0	0	0-0	0	0	12	Connor Cella	12	0	302	0	10	0	312	26.0
Jackson Tyner		2	0-0	0-0	0-0	0	0-0	0	0	12	James Mayden	9	0	232	0	0	0	232	25.8
Emmanuel Esukpa		2	0-0	0-0	0-0	0	0-0	0	0	12	Nate German	12	51	157	0	0	0	208	17.3
Lance Wright		1	0-0	0-0	0-0	0	0-0	0	0	6	Nahshon Ellerbe	10	2	6	33	3 137	0	208	20.8
Destri White		1	0-0	0-0	0-0	0	0-0	0	0	6	Parker Smith	8	0	144	0	0	0	144	18.0
Zach Wright		1	0-0	0-0	0-0	0	0-0	0	0	6	Total	12	2036	2582	47	648	23	5336	444.7
J.T. Granato		1	0-0	0-0	0-0	0	0-0	0	0	6	Opponents	12	2602	3452	124	4 722	2 120	7020	585.0
Nahshon Ellerbe		1	0-0	0-0	0-0	0	0-0	0	0	6									
Cameron Decell		1	0-0	0-0	0-0	0	0-0	0	0	6	TOTAL OFFENSE LEAD	DERS	G PL/	AYS RU	SH	PASS	TOT	AVG/G	
Connor Cella		1	0-0	0-0	0-0	0	0-0	0	0	6	Tyler Stehling		11 4	17 3	09	2049	2358	214.4	
Jack Fox		0	1-1	2-2	0-0	0	0-0	0	0	5	Samuel Stewart		8 7	65	79	0	479	59.9	
Cole Thomas		0	0-0	0-0	0-0	0	0-0	1	0	2	Darik Dillard		11 9	5 4	52	0	452	41.1	
Robby Wells III		0	0-0	0-0	0-0	1	0-0	0	0	2	Jackson Tyner		5 8	7 4	4	318	362	72.4	
Total		40	8-12	33-36	0	2	2-4	1	0	303	Austin Walter		12 6	8 3	43	0	343	28.6	
Opponents		58	13-19	57-58	0	0	0-0	1	1	448	Jowan Davis		11 7	1 2	99	0	299	27.2	
				L							Nate German		12 2	2 5	51	68	119	9.9	
FIELD GOALS	FG	PCT	1-	19 20-2	29 3	30-39	40-49	50+	LG	BL	Total	1	12 8	95 20	36	2582	4618	384.8	
Haden Tobola	7-11	63.6	50	-0 2-3	3	3-3	2-4	0-1	44	1	Opponents	1	12 8	15 26	02	3152	6054	504.5	
Jack Fox	1-1	100.	0 0	-0 1-1		0-0	0-0	0-0	29	0									

DEFENSE

			T/	ACKLI	S	I	SACKS	PASS DE	FENSE	FUMBL	.ES				ТА	CKL	ES	1	SACKS	PASS DEF	ENSE	FUMB	BLES
NO	DEFENDER	GP	UA	Α	тот	TFL-YDS	NO-YDS	INT-YDS	BrUP	RCV-YDS	FF	NO	DEFENDER	GP	UA	Α	тот	TFL-YDS	NO-YDS	INT-YDS	BrUP	RCV-YD	S FF
58	Emmanuel Ellerbee	e 11	70	48	118	8.0-26	3.5-13	1-0	1	1-5		20	Jorian Clark	6	5	1	6	0.5-1					
4	Alex Lyons	12	48	43	91	5.5-17	1.0-8		4	1-0	1	31	Martin Nwakamma	12	3	3	6	0.5-2					
6	Destri White	12	41	18	59	4.0-8	0.5-1	1-23			2	55	Jae Phan	10	3	2	5						
9	Tabari McGaskey	11	36	15	51	11.0-34	1.0-4		6	1-17	1	46	Cody Henessee	3		4	4						
17	J.T. Ibe	10	32	10	42	1.5-3			4	1-0	1	36	Paine Matiscik	10	2	2	4						
90	Blain Padgett	12	23	18	41	5.5-17	2.0-11			1-0		37	Ford Corbett	8	3		3						
19	V.J. Banks	12	28	9	37	1.0-1		1-0	4		1	25	Nahshon Ellerbe	10	3		3						
14	J.T. Blasingame	9	22	12	34	1.0-1		1-0	4		1	30	Josh Rahman	10	1	1	2						
57	Preston Gordon	11	19	12	31	6.5-32	3.5-25					15	Uzoma Akunebu	6	2		2						
94	Graysen Schantz	12	16	10	26	5.0-18	2.0-13		1		1	2	Jack Fox	12	2		2						
44	Brian Womac	12	15	8	23	9.0-52	2.0-20			1-0	1	16	Josh Cummings	10	1	1	2						
28	Cole Thomas	12	15	8	23				2			86	Reid Mitchell	3	2		2						
91	Carl Thompson	8	11	11	22	2.5-7	0.5-3.0		1			49	D.J. Green	3	1	1	2						1
95	Roe Wilkins	12	13	7	20	2.0-3	1.0-2		2			59	Matt Morris	5	1		1						
32	Christian Bertrand	12	11	7	18				2			10	Tyler Stehling	11	1		1						
12	D Angelo Ellis	12	15	1	16			1-0	4			2	James Mayden	9	1		1						
96	Zach Abercrumbia	4	4	10	14	1.5-7	1.1-4					12	Temi Alaka	12	1		1						
10	J.P. Thompson	11	10	4	14	1.0-5			1			54	Trey Martin	8	1		1						
21	Nick Uretsky	12	7	6	13							17	Zach Wright	11	1		1						
40	Brady Wright	12	8	5	13	1.0-1						3	Jowan Davis	11	1		1						
93	Parker Hanusa	12	5	6	11	1.0-3	1.0-3					1	Darik Dillard	11		1	1						
3	Derek Brown	5	7	3	10	0.5-3	0.5-3					33	Emmanuel Esukpa	10		1	1						
64	Myles Adams	10	7	2	9	1.0-10	1.0-10				1		Total	12	509	292	801	70-253	21-122	5-23	38	6-22	11
26	Brandon Douglas	11	7		7				2	.			Opponents	12	516	334	850	73-301	32-201	10-120	59	8-27	15
98	Connor Johnson	12	3	3	6	0.5-2	0.5-2	•	•	•													

GAME-BY-GAME TACKLES

	UA-A	тот	wкu	ARMY	BU	NT	USM	UTSA	PVAM	TECH	FAU	СНА	UTEP	STAN	1	UA-A	тот	WKU	ARMY	BU	NT	USM	UTSA	PVAM	TECH	FAU	CHA	UTEP	STAN
E Ellerbee	70-48	118	2-6	7-2	13-1	4-7	8-2	6-6	3-4	4-3	DNP	11-5	4-6	8-6	M Nwakamm	ia 3-3	6	-	2-1	-	-	0-1	-	-	-	1-0	0-1	-	-
A Lyons	48-43	91	2-5	5-5	5-2	5-4	5-2	3-3	2-3	4-5	5-3	5-3	3-5	4-3	J Clark	5-1	6	-	DNP	1-0	DNP	DNP	DNP	1-0	DNP	3-1	DNP	-	-
D White	41-18	59	1-1	-	7-1	6-1	2-2	1-2	5-1	3-3	8-0	3-1	3-0	2-6	C Johnson	3-3	6	-	1-0	-	-	-	-	-	1-3	-	-	-	1-0
T McGaskey	36-15	51	2-3	DNP	2-0	2-1	5-0	8-2	4-2	2-2	3-1	4-1	2-1	2-2	J Phan	3-2	5	DNP	-	0-1	DNP	1-0	-	-	-	2-0	-	0-1	-
J lbe	32-10	42	6-2	4-0	5-1	3-1	5-1	1-2	3-1	DNP	DNP	1-2	3-0	1-0	C Henessee	0-4	4	0-3	0-1	-	DNP	DNP	DNP	DNP	DNP	DNP	DNP	DNP	DNP
B Padgett	23-18	41	1-4	6-1	1-0	3-2	1-0	1-4	1-0	1-1	3-1	2-1	0-1	3-3	P Matiscik	2-2	4	DNP	-	2-0	DNP	-	-	-	0-2	-	-	-	-
V Banks	28-9	37	3-3	3-1	3-0	3-0	2-0	2-0	3-0	2-0	4-0	1-2	2-0	0-3	F Corbett	3-0	3	1-0	-	-	-	-	DNP	-	DNP	-	DNP	DNP	2-0
J Blasingam	e 22-12	34	3-1	-	6-0	DNP	5-0	2-4	-	1-0	DNP	DNP	3-0	2-7	N Ellerbe	3-0	3	-	DNP	DNP	-	-	-	-	-	1-0	-	-	2-0
P Gordon	19-12	31	-	4-1	DNP	2-2	1-0	2-2	2-0	1-3	4-0	2-2	0-1	1-1	R Mitchell	2-0	2	DNP	-	1-0	DNP	DNP	DNP	1-0	DNP	DNP	DNP	DNP	DNP
G Schantz	16-10	26	1-0	3-1	2-0	1-2	2-0	2-0	1-0	2-5	1-0	0-1	1-0	0-1	U Akunebu	2-0	2	DNP	1-0	DNP	-	1-0	DNP	DNP	DNP	DNP	-	-	-
CThomas	15-8	23	-	2-0	-	-	0-1	0-3	1-0	4-2	5-0	2-1	0-1	1-0	J Fox	2-0	2	-	-	-	2-0	-	-	-	-	-	-	-	-
B Womac	15-8	23	0-2	4-1	1-0	-	-	2-0	1-3	1-0	1-0	3-1	1-1	1-0	J Rahman	1-1	2	DNP	1-0	-	-	-	-	-	DNP	-	-	0-1	-
CThompson	า 11-11	22	0-2	3-4	0-1	0-2	DNP	5-2	-	1-0	2-0	DNP	DNP	DNP	D Green	1-1	2	DNP	DNP	DNP	DNP	DNP	DNP	DNP	DNP	DNP	1-0	0-1	-
R Wilkins	13-7	20	1-0	1-0	1-0	1-0	2-0	1-1	1-0	0-2	2-0	1-1	0-2	2-1	J Cummings	2-0	2	-	-	-	-	DNP	-	1-0	1-0	-	-	-	DNP
C Bertrand	11-7	18	3-2	0-1	4-0	0-2	1-0	-	0-1	-	2-0	-	1-1	-	T Alaka	1-0	1	-	-	-	-	-	-	-	-	-	-	1-0	-
D Ellis	15-1	16	2-0	-	-	2-0	2-0	1-0	4-1	1-0	-	-	-	-	J Mayden	1-0	1	-	-	-	-	-	-	-	-	1-0	DNP	DNP	DNP
JThompsor	10-4	14	2-0	2-2	2-0	-	-	1-0	1-0	DNP	-	1-0	0-1	1-0	J Davis	1-0	1	-	-	-	-	-	-	-	-	-	DNP	1-0	-
Z Abercrum	bia4-10	14	0-3	1-3	3-0	0-4	DNP	DNP	DNP	DNP	DNP	DNP	DNP	DNP	D Dillard	0-1	1	0-1	-	-	-	DNP	-	-	-	-	-	-	-
B Wright	8-5	13	0-1	1-1	1-0	2-0	2-0	0-1	1-0	0-1	1-0	-	-	0-1	M Morris	1-0	1	-	DNP	-	DNP	DNP	DNP	1-0	-	-	DNP	DNP	DNP
N Uretsky	7-6	13	1-0	-	2-0	-	0-1	1-2	1-0	1-2	-	-	1-1	-	E Esukpa	0-1	1	-	-	-	DNP	-	-	-	-	-	-	DNP	DNP
P Hanusa	5-6	11	-	1-2	1-1	-	-	-	0-1	1-2	1-0	-	1-0	-	Z Wright	1-0	1	-	-	-	-	-	-	DNP	-	-	-	-	1-0
D Brown	7-3	10	1-1	2-1	2-0	1-1	1-0	DNP	DNP	DNP	DNP	DNP	DNP	DNP	T Stehling	1-0	1	-	-	-	-	-	-	-	-	-	1-0	-	DNP
M Adams	7-2	9	-	DNP	3-0	2-0	1-0	-	-	DNP	1-0	-	0-2	-	T Martin	1-0	1	-	-	1-0	-	DNP	DNP	DNP	DNP	-	-	-	-
B Douglas	7-0	7	1-0	2-0	1-0	DNP	1-0	-	-	-	1-0	-	1-0	-															

PASSING

Tyler Stehling	Comp	Att	Int	Pct	Yards	TD	LG	Sack-Yds.	Effic.	J.T. Granato	Att	Comp	Int	Pct	Yards	TD	Long	Sack-Yds	Effic
WKU	23	38	2	60.5	186	0	26	0-0	91.12	Florida Atlantic	2	5	1	40.0	27	0	16	0-0	45.36
Army West Point	16	30	1	53.3	197	1	64	2-9	112.83	Charlotte	1	3	1	33.3	13	0	13	0-0	3.07
Baylor	8	25	0	32.0	33	0	12	2-10	43.09	Stanford	5	11	0	45.5	56	0	19	2-23	42.46
North Texas	22	38	1	57.9	232	1	29	2-9	112.60	TOTALS	8	19	2	42.1	96	0	19	2-23	63.49
Southern Miss	14	18	0	77.8	100	2	28	7-44	161.11										
UTSA	23	37	0	62.2	237	1	37	1-5	124.89	Nate German	Att	Comp	Int	Pct	Yards	TD	Long	Sack-Yds	Effic
Prairie View A&M	22	31	0	71.0	407	5	50	1-6	234.48	Baylor	1	2	0	50.0	-2	0	0	0-0	41.60
Louisiana Tech	11	20	1	55.0	98	0	22	5-31	86.16	North Texas	2	2	0	100.0	4	0	6	1-15	116.80
Florida Atlantic	18	28	1	64.3	254	1	37	5-21	145.13	Southern Miss	2	2	0	100.0	66	0	37	0-0	377.20
Charlotte	35	49	1	71.7	279	1	20	1-8	121.91	Louisiana Tech	0	2	0	0.0	0	0	0	0-0	0.00
UTEP	2	2	0	100.0	26	0	24	0-0	209.20	TOTALS	5	8	0	62.5	68	0	37	1-15	133.90
TOTALS	194	316	7	61.4	2049	12	64	26-143	123.96										
										Temi Alaka	Att	Comp	Int	Pct	Yards	TD	Long	Sack-Yds	Effic
Jackson Tyner	Att	Comp	Int	Pct	Yards	TD	Long	Sack-Yds	Effic	UTEP	1	1	0	100.0	24	1	24	0-0	631.60
Louisiana Tech	4	5	0	80.0	54	0	19	0-0	170.72	TOTALS	1	1	0	100.0	24	1	24	0-0	631.60
UTEP	18	25	1	72.0	196	2	41	2-17	156.26										
Stanford	10	37	0	27.0	68	0	15	1-3	42.46	James Mayden	Att	Comp	Int	Pct	Yards	TD	Long	Sack-Yds	Effic
TOTALS	32	67	1	47.8	318	2	41	3-20	94.50	Prairie View A&M	1	1	0	100.0	27	1	27	0-0	656.80
										TOTALS	1	1	0	100.0	27	1	27	0-0	656.80

		Alaka	Granson	Z Wright	Cella	Mayden	German	Smith	L Wright	Stewart	Decell	Dillard	Au Walter	Davis	Pollard	Stehling
	WKU	2-4/0	DNP	3-16/0	-	4-56/0	3-25/0	3-60/0	1-8/0	1-3/0		2-(-1)/0	-	1-15/0	3-0/0	-
	Army West Point	2-22/0	DNP	-	2-69/1	2-27/0	2-11/0	1-6/0	1-5/0	DNP	-	1-5/0	2-25/0	-	2-24/0	-
	Baylor	-	DNP	2-3/0	2-11/0	-	-	1-12/0	-	DNP	-	1-8/0	3-(-3)/0	-	-	-
5	North Texas	-	DNP	10-120/0	2-8/0	-	1-7/0	3-21/0	3-55/1	-	-	-	-	2-12/0	2-5/0	-
4	Southern Miss	2-65/0	1-4/0	3-34/1	1-14/0	1-5/0	-	-	1-29/0	5-14/1	-	DNP	-	2-1/0	DNP	-
>	UTSA	4-59/0	3-58/0	2-12/0	6-42/0	1-30/0	-	-	-	5-33/1	-	-	2-3/0	-	DNP	-
	Prairie View A&M	6-143/1	4-75/1	DNP	2-14/0	1-8/0	4-56/0	1-45/0	1-9/0	1-38/1	-	-	2-19/2	-	DNP	1-27/1
U	LA Tech	1-6/0	2-22/0	2-27-0	1-5/0	5-61/0	-	DNP	1-20/0	1-6/0	-	-	-	-	DNP	-
	Florida Atlantic	3-70/0	7-87/1	-	3-11/0	2-45/0	3-58/0	DNP	DNP	DNP	-	-	-	-	DNP	-
	Charlotte	6-39/1	11-90/0	12-111/0	3-32/0	DNP	-	DNP	DNP	DNP	-	-	3-7/0	DNP	DNP	-
	UTEP	2-50/0	5-45/0	2-16/0	4-40/0	DNP	-	-	DNP	-	4-53/1	2-11/1	-	1-7/0	DNP	-
	Stanford	-	-	2-7/0	5-56/0	DNP	-	DNP	2-10/0	2-13/0	-	2-28/0	-	2-10/0	DNP	DNP

	Stewart	Dillard	Au. Walter	Stehling	Davis	Esukpa	German	Tyner	Granson	Ellerbe	Pollard	Granato	Team	
WKU	3-14/0	9-19/0	3-1/0	11-85/1	6-10/1	-	-	DNP	DNP	-	-	DNP	1-(-24)/0	
Army West Point	DNP	8-52/0	6-44/1	6-(-4)/0	1-0/0	-	-	DNP	DNP	DNP	-	DNP	-	
Baylor	DNP	14-124/0	5-30/0	7-28/0	3-7/0	6-16/1	5-30/0	DNP	DNP	DNP	2-(-1)/0	DNP	-	
North Texas	-	19-67/2	5-19/0	13-92/0	15-68/0	5-13/1	3-(-4)/0	DNP	DNP	-	-	DNP	-	
Southern Miss	19-132/2	DNP	2-0/0	9-(-26)/0	7-30/0	4-24/0	4-20/0	DNP	-	-	DNP	DNP	-	
UTSA	17-77/0	2-7/0	5-20/0	4-0/1	3-11/0	-	1-(-1)/0	DNP	-	-	DNP	DNP	-	
Prairie View A&N	111-116/1	12-43/0	8-48/1	3-(-2)/0	1-(-6)/0	-	-	DNP	-	-	DNP	1-(-3)/0	1-(-3)/0	
LA Tech	6-23/0	9-35/1	10-74/0	8-(-16)/0	6-17/0	-	1-6/0	3-14/1	-	-	DNP	DNP	-	
Florida Atlantic	DNP	-	14-75/1	17-47/0	8-29/0	2-3/0	-	-	-	2-2/1	DNP	1-4/0	1-(-1)/0	
Charlotte	DNP	11-33/0	6-5/0	20-93/2	DNP	-	-	4-13/0	-	-	DNP	-	1-(-3)/0	
UTEP	7-40/0	7-36/0	4-27/1	3-12/0	11-84/1	DNP	-	6-(-2)/0	4-41/0	-	DNP	DNP	2-(-2)/0	
Stanford	13-77/0	4-36/0	-	DNP	10-49/2	DNP	-	7-19/0	-	-	DNP	5-(-14)/0	-	

RUSHING

GAME SUMMARIES

	FIRST DOWNS				RUSHING	G		PASSIN	G			PENALTIES	POSS			
	GAME	SCORE	RUSH	PASS	PEN	тот	ATT	YDS	TD	C-A-I	YDS	TD	PLAYS-YDS	TURNOVERS	NO-YDS	TIME
S 1	Rice	14	7	11	3	21	33	105	2	23-38-2	186	0	71-291	2	10-62	27:45
	WKU	46	4	17	2	23	30	97	2	26-35-0	552	3	65-649	0	8-74	32:15
S 10	Rice	14	4	8	0	12	21	92	1	16-30-1	197	1	51-289	2	6-55	19:48
	Army West Point	31	18	4	1	23	69	348	4	4-6-0	66	0	75-414	0	5-50	40:12
S 16	Baylor	38	16	15	0	31	54	296	2	23-42-1	342	3	96-638	1	8-85	30:27
	Rice	10	8	3	3	14	42	234	1	9-27-0	31	1	69-265	1	3-21	29:33
S 24	North Texas	42	8	9	2	19	42	215	5	17-29-0	224	1	71-439	1	10-70	23:25
	Rice	35	16	8	4	28	60	255	3	24-40-1	236	1	100-491	3	8-65	36:35
01	Rice	28	12	7	0	19	45	180	2	16-20-0	166	2	65-346	0	8-81	31:06
	Southern Miss	44	6	15	2	23	34	111	1	25-36-1	591	4	70-702	3	7-52	28:54
0 15	UTSA	14	8	8	0	16	38	125	0	17-25-0	209	2	63-334	1	8-60	30:55
	Rice	13	9	11	2	22	32	114	1	23-37-0	237	1	69-351	1	3-20	29:05
0 22	Prairie View A&M	44	7	10	3	20	32	179	3	18-29-2	278	2	61-457	2	11-107	29:16
	Rice	65	9	14	5	28	37	200	3	23-32-0	434	6	69-634	0	10-86	30:44
O 29	Rice	16	10	7	1	18	43	153	2	15-27-1	152	0	70-305	2	1-6	31:13
	Louisiana Tech	61	13	15	0	28	39	301	5	24-31-0	434	3	70-735	1	3-25	28:47
N 5	Florida Atlantic	42	15	10	1	26	42	336	4	16-26-0	321	0	68-657	0	13-122	28:37
	Rice	25	10	10	3	23	45	159	2	20-33-2	281	1	78-440	3	6-61	31:23
N 12	Rice	22	9	18	1	28	42	141	2	36-52-2	292	1	94-433	2	6-57	36:10
	Charlotte	21	9	6	2	17	36	158	1	13-27-0	105	1	63-263	1	5-45	23:50
N 19	UTEP	24	3	9	1	13	18	63	0	19-34-1	169	2	52-232	1	5-51	25:58
	Rice	44	15	10	2	27	44	236	2	21-28-1	246	3	72-482	2	3-17	34:02
N 26	Rice	17	14	6	1	21	39	167	2	15-48-0	124	0	87-291	0	5-35	27:40
	Stanford	41	13	6	0	19	43	373	3	12-18-0	161	2	61-534	0	8-59	32:20

	RICE IN THE RED ZONE								OPPONENTS IN THE RED ZONE										
	GAME	SCORE		Times Scored	TOT PTS	TDs	Rush TDs	Pass TDs	FGs MADE		GAME	SCORE		Times Scored	TOT PTS	TDs	Rush TDs	Pass TDs	FGs MADE
S 1	at WKU	L 14-46	2	1	7	1	1	0	0	S 1	at WKU	L 14-46	8	7	37	4	2	2	3
S 10	at Army West Point		0	0	0	0	0	0	0	S 10	at Army West Point		5	5	31	4	4	0	1
S 16	Baylor	L 10-38	2	2	10	1	1	0	1	S 16	Baylor	L 10-38	5	3	17	2	1	1	1
S 24	North Texas	L 35-42	7	6	35	4	3	1	2	S 24	North Texas	L 35-42	5	5	35	5	4	1	0
01	at Southern Miss	L 28-44	3	3	21	3	1	2	0	01	at Southern Miss	L 28-44	5	4	20	2	1	1	2
O 15	UTSA	L 13-14	2	2	13	2	1	1	0	O 15	UTSA	L 13-14	1	0	0	0	0	0	0
O 22	Prairie View A&M	W 65-44	4	4	28	4	2	2	0	O 22	Prairie View A&M	W 65-44	1	1	7	1	1	0	0
O 29	at Louisiana Tech	L 16-61	2	2	14	2	2	0	0	O 29	at Louisiana Tech	L 16-61	5	5	30	4	3	1	1
N 5	Florida Atlantic	L 25-42	5	4	25	3	2	1	1	N 5	Florida Atlantic	L 25-42	5	3	21	3	3	0	0
N 12	at Charlotte	W 22-21	4	4	22	3	2	1	1	N 12	at Charlotte	W 22-21	2	2	14	2	1	1	0
N 19	UTEP	W 44-24	5	4	23	3	2	1	1	N 19	UTEP	W 44-24	2	2	10	1	0	1	1
N 26	at Stanford	L 17-41	3	3	17	2	2	0	1	N 26	at Stanford	L 17-41	4	3	13	1	1	0	2
	Totals		39	35	215	28	19	9	7		Totals		48	40	235	29	21	8	11
	35 of 39 (89.7%)										40 of 48 (83.3%)								
Field Dowr Intere		JTEP (1)	tlantic (1)							Field Down Inter Fuml	d to Score in the Re Goal Attempts: 4; V ns: 2; Baylor (1), UTS, ceptions: 0 bles: 0 2; Southern Miss (1) e: 0	VKU (1), Bay A (1)		orida Atlaı	ntic (2)				

RICE IN THE RED ZONE

OPPONENTS IN THE RED ZONE

RICE SCORING DRIVES

WKU 46, RICE 14

Q	Time	Scoring Play	Р	YDS	TOP	Score	
2	12:24	Davis 2-yd run	12	80	4:07	WKU 16-7	
3	2:10	Stehling 22-yd run	6	65	2:21	WKU 36-14	

ARMY WEST POINT 31, RICE 14

Q	Time	Scoring Play	Ρ	YDS	TOP	Score
1	14:00	Stehling 64-yd pass to Cella	3	75	1:00	RICE 7-0
3	8:02	Walter 37-yd run	1	37	0:08A	RMY 21-14

BAYLOR 38, RICE 10 Q Time Scoring Play P YDS TOP 13:31 Tobola 24-yd field goal 14 74 5:36 Esukpa 1-yd run 9 75 3:16

NORTH TEXAS 42, RICE 35

4:11

Q	Time	Scoring Play	Ρ	YDS	ТОР	Score
1	9:31	Tobola 40-yd field goal	13	51	5:29	RICE 3-0
1	3:17	Stehling 14-yd pass to L. Wrigh	t 13	77	5:21	RICE 10-0
2	13:02	Esukpa 1-yd run	10	62	3:22	RICE 17-0
3	7:35	Tobola 36-yd field goal	8	53	2:20	RICE 20-14
4	2:34	Dillard 1-yd run	8	74	2:27	Tied 28-28
OT	0:00	Dillard 3-yd run	7	25	0:00	RICE 35-28

SOUTHERN MISS 44, RICE 28

Q	Time	Scoring Play	Ρ	YDS	TOP	Score
2	9:03	Stehling 7-yd pass to Stewart	9	56	2:42	RICE 7-3
3	10:41	Stewart 24-yd run	3	63	1:01	USM 20-14
4	14:52	Stehling 11-yd pass to Z. Wright	t6	68	2:39	USM 34-21
4	10:59	Stewart 17-yd run	5	65	1:38	USM 41-28

UTSA 14, RICE 13

Score

RICE 3-0

BU 14-10

Q	Time	Scoring Play	Ρ	YDS	ТОР	Score
1	10:17	Stehling 13-yd run 1	13	75	4:43	RICE 6-0
3	7:49	Stehling 13-yd pass to Stewart	9	84	3:08	UTSA 14-13

RICE SCORING DRIVES

RICE 65, PRAIRIE VIEW A&M 44

Q	Time	Scoring Play P	YDS	ТОР	Score
1	12:25	Stehling 12-yd pass to Au. Walter6	65	2:35	RICE 7-0
1	4:56	Stewart 31-yd run 3	75	1:13	RICE 14-7
2	12:37	Mayden 27-yd pass to Stehling9	91	3:53	RICE 21-7
2	10:37	Stehling 46-yd pass to Alaka 1	46	0:09	RICE 28-7
2	9:07	Stehling 50-yd pass to Granson1	50	0:11	RICE 35-7
2	5:24	Granato 4-yd run 4	52	1:34	RICE 42-7
2	1:17	Tobola 44-yd field goal 7	38	2:10	RICE 45-7
3	10:57	Stehling 38-yd pass to Stewart 2	38	0:15	RICE 51-21
3	7:27	Au. Walter 4-yd run 7	64	2:24	RICE 58-30
4	14:54	Stehling 7-yd pass to Au. Walter 12	86	5:21	RICE 65-30

LOUISIANA	TECH 61,	, RICE 16
-----------	----------	------------------

Q	Time	Scoring Play	Р	YDS	TOP	Score
3	10:55	Thomas 98-yd PAT return	-	-	-	TECH 47-2
3	3:06	Dillard 3-yd run	10	78	4:35	TECH 54-9
4	3:27	Tyner 2-yd run	11	88	4:10	TECH 61-16

FLORIDA ATLANTIC 42, RICE 25

Q	Time	Scoring Play	Ρ	YDS	TOP	Score
1	10:24	Stehling 13-yd pass to Granso	on1() 56	3:17	RICE 7-0
2	5:03	Ellerbe 7-yd run	9	80	3:00	Tied 14-14
3	2:13	Tobola 32-yd field goal	11	61	4:39	FAU 28-17
4	11:32	Au. Walter 1-yd run	6	72	2:00	FAU 35-25

RICE 22, CHARLOTTE 21

Q	Time	Scoring Play	Ρ	YDS	TOP	Score
2	4:58	Tobola 24-yd field goal	10	66	3:49	CHA 21-3
2	0:52	Stehling 3-yd pass to Alaka	12	46	3:03	CHA 21-10
3	4:26	Stehling 17-yd run	1	17	0:09	CHA 21-16
4	2:53	Stehling 1-yd run	13	71	4:38	RICE 22-21

RICE 44, UTEP 24

Q	Time	Scoring Play	Ρ	YDS	TOP	Score
1	6:03	Au. Walter 9-yd run	7	75	3:07	RICE 6-3
2	12:59	Davis 1-yd run	9	46	3:09	RICE 13-3
2	9:23	Alaka 24-yd pass to Tyner	4	84	1:09	RICE 20-3
2	1:51	Tyner 9-yd pass to Dillard	9	64	4:07	RICE 27-3
2	1:30	White23-yd interception retu	rn			RICE 34-3
3	5:50	Tyner 41-yd pass to Decell	4	66	1:55	RICE 41-10
4	13:04	Tobola 35-yd field goal	8	46	3:20	RICE 44-10

STANFORD 41, RICE 17

Q	Time	Scoring Play	Р	YDS	тор	Score
1	0:13	Fox 29-yd field goal	19	63	5:59	STAN 20-3
3	5:00	Davis 6-yd run	13	75	4:04	STAN 27-10
4	1:17	Davis 3-yd run	16	92	6:03	STAN 41-17

OPPONENT SCORING DRIVES

WKU 46, RICE 14

Q	Time	Scoring Play	Ρ	YDS	TOP	Score
1	13:24	Safety	-	-	-	WKU 2-0
1	4:00	Wales 5-yd run	4	86	1:35	WKU 9-0
1	1:31	White 87-yd pass to Norris	2	87	0:44	WKU 16-0
2	9:37	White 6-yd pass to Fant	6	65	2:47	WKU 23-7
2	7:03	Wales 1-yd run	6	46	2:01	WKU 30-7
3	10:24	Simcox 29-yd field goal	9	76	4:36	WKU 33-7
3	4:30	Nuss 26-yd field goal	7	73	3:09	WKU 36-7
4	14:01	White 19-yd pass to Norris	6	45	3:09	WKU 43-7
4	5:12	Nuss 31-yd field goal	6	35	3:05	WKU 46-7

ARMY WEST POINT 31, RICE 14

Q	Time	Scoring Play	P)	YDS	TOP	Score
1	11:02	Woolfolk 6-yd run	6	5	75	2:50	Tied 7-7
1	0:43	Davidson 13-yd run	1	3	84	7:02	ARMY 14-7
2	4:16	Davidson 3-yd run	7	7	35	3:30	ARMY 21-7
3	4:21	Davidson 3-yd run	8	3	75	3:41/	ARMY 28-14
4	8:23	Howard 23-vd field goal	4	ŀ	7	1:58/	ARMY 31-14

B/	BAYLOR 38, RICE 10								
Q	Time	Scoring Play	Ρ	YDS	TOP	Scor			
1	11:07	Hasty 16-yd run	8	84	2:24	BU 7-			
2	7:27	Russell 10-yd pass to Cannon	7	32	2:09	BU 14-			
2	1:45	Williams 24-yd run	9	65	2:26	BU 21-1			
3	4:08	Callahan 23-yd field goal	11	46	2:59	BU 24-1			
3	0:45	Russell 22-yd pass to Feuerbach	er4	76	1:07	BU 31-1			
4	9:54	Russell 28-yd pass to Cannon	5	58	1:09	BU 38-1			

NORTH TEXAS 42, RICE 35

Q	Time	Scoring Play	Р	YDS	TOP	Score
2	10:28	Fine 16-yd pass to lvory	9	75	2:34	RICE 17-7
2	0:45	Wilson 1-yd run	6	90	1:46	RICE 17-14
3	7:27	Wilson 75-yd run	1	75	0:08	UNT 21-20
4	7:31	lvery 1-yd run	9	86	3:44	UNT 28-20
OT	0:00	Wilson 5-yd run	3	25	0:00	Tied 35-35
201	Г 0:00	lvery 4-yd run	6	25	0:00	UNT 42-35

SOUTHERN MISS 44, RICE 28

Q	Time	Scoring Play	Ρ	YDS	TOP	Score
1	3:55	Shaunfield 22-yd field goal	11	78	3:54	USM 3-0
2	8:52	Mullens 75-yd pass to Stagger	s1	75	0:11	USM 10-7
2	1:13	Shaunfield 42-yd field goal	6	72	1:55	USM 13-7
3	14:09	Mullens 81-yd pass to Stagger	s3	74	0:51	USM 20-7
3	9:46	Mullens 93-yd pass to Stagger	s2	92	0:55	USM 27-14
3	2:31	Smith 2-yd run	9	48	3:43	USM 34-14
4	12:37	Mullens 9-yd pass to Thompsor	۱6	67	2:15	USM 41-21
4	6:11	Shaunfield 43-yd field goal	12	56	4:58	USM 44-28

UTSA 14, RICE 13

Q	Time	Scoring Play	Ρ	YDS	TOP	Score
1	5:01	Sturm 75-yd pass to Stewart	3	81	1:27	UTSA 7-6
2	13:29	Sturm 28-yd pass to Stewart	1	28	0:08	UTSA 14-6

OPPONENT SCORING DRIVES

RICE 65, PRAIRIE VIEW A&M 44

Q	Time	Scoring Play	Ρ	YDS	ТОР	Score
1	12:11	Simmons 93-yd kickoff return				Tied 7-7
2	3:27	Morton 39-yd run	6	75	1:57	RICE 42-14
3	13:48	Morton 42-yd pass to Morton	3	82	1:12	RICE 45-21
3	10:57	Single 98-yd two-point return				RICE 51-23
3	9:51	Morton 47-yd pass to Bell	3	79	1:06	RICE 51-30
4	8:35	Tucker 2-yd run	10	78	6:19	RICE 65-37
4	1:37	Tucker 32-yd run	7	83	3:15	RICE 65-44

Q	Time	Scoring Play	Ρ	YDS	ТОР	Score
1	11:23	Higgins 26-yd pass to Henders	on8	76	2:15	TECH 7-0
1	6:51	Scott 3-yd run	5	83	1:45	TECH 14-0
1	4:05	Craft 1-yd run	8	70	2:31	TECH 21-0
1	1:15	Higgins 71-yd run	3	78	1:11	TECH 28-0
2	12:08	Higgins 7-yd pass to McKnig	ht 2	23	0:21	TECH 35-0
2	4:38	Barnes 43-yd field goal	12	54	4:45	TECH 38-0
2	0:00	Barnes 32-yd field goal	4	58	0:25	TECH 41-0
3	10:55	Scott 6-yd run	10	75	4:05	TECH 47-0
3	07:41	Smith 89-yd pass to Oliver	1	89	0:13	TECH 54-2
4	14:42	Scott 70-yd run	1	70	0:11	TECH 61-9

FLORIDA ATLANTIC 42, RICE 25								
Q	Time	Scoring Play	Ρ	YDS	TOP	Score		
1	4:39	Singletary 1-yd run	5	73	2:36	Tied 7-7		
1	1:25	Driskel 33-yd pass to Mitchell	3	50	1:04	FAU 14-7		
2	0:53	Singletary 13-yd run	6	67	0:50	FAU 21-14		

1.25	Drisker 55 yu pass to mitchen	5	50	1.04	140 147
0:53	Singletary 13-yd run	6	67	0:50	FAU 21-14
6:52	Howell, Jr. 1-yd run	12	98	5:08	FAU 28-14
13:38	B Driskel 84-yd pass to Bussey	1	84	0:13	FAU 35-17
10:30) Singletary 66-yd run	3	77	0:57	FAU 42-25

RICE 22, CHARLOTTE 21

3 4

Q	Time	Scoring Play	Ρ	YDS	TOP	Score
1	6:57	Phillips 14-yd run	8	71	2:54	CHA 7-0
2	13:19	Klugh 4-yd pass to Kofa	13	75	5:59	CHA 14-0
2	8:47	Winchester 41-yd interception	<u>ר</u> ו			CHA 21-0

RICE 44, UTEP 24

Q	Time	Scoring Play	Ρ	YDS	ТОР	Score
1	9:10	Mattox 37-yd field goal	4	7	1:40	UTEP 3-0
3	7:45	Metz 11-yd pass to Redix	9	75	5:23	RICE 34-10
4	11:04	Metz 42-yd pass to Jones	4	74	1:51	RICE 44-17
4	1:47	Beverly 80-yd blockd field g	joal			RICE 44-24

STANFORD 41, RICE 17

Q	Time	Scoring Play	Ρ	YDS	TOP	Score
1	12:17	Chryst 62-yd run	3	62	1:30	STAN 7-0
1	8:12	Ukropina 28-yd field goal	7	56	3:10	STAN 10-0
1	00:08	Ukropina 23-yd field goal	14	63	7:37	STAN 13-0
2	6:12	Chryst 23-yd pass to McCaffre	ey1	23	0:07	STAN 20-0
3	9:04	McCaffrey 19-yd run	4	42	1:48	STAN 27-3
3	3:34	Love 50-yd run	3	62	1:20 \$	STAN 34-10
3	1:54	Chrvst 45-vd pass to Owusu	2	52	0:42	STAN 41-10

20-YARD PLUS PLAYS

	Yds Tv	ype Players	Opponent	29 Pas	Zach Wright from Tyler Stehling	North Texas	22	KR	Samuel Tewart	WKU
		ass Connor Cella from Tyler Stehling	Army		h Tyler Stehling	Baylor	22	Pass	James Mayden from Tyler Stehling	WKU
		ush Darik Dillard	Baylor	28 Pas	Fremi Alaka from Tyler Stehling	Southern Miss	22	KR	Austin Walter	Baylor
*	50 Pa	ass Kylen Granson from Tyler Stehling	Prairie View A&M	28 KR	Austin Walter	Florida Atlantic	22	Pass	Zach Wright from Tyler Stehling	Louisiana Tech
		ass Temi Alaka from Tyler Stehling	Prairie View A&M	27 Pas	Zach Wright from Tyler Stehling	North Texas	* 22	Rush	Tyler Stehling	WKU
	45 Pa	ass Parker Smith from Tyler Stehling	Prairie View A&M	* 27 Pas	Tyler Stehling from James Mayder	Prairie View A&M	21	Pass	Kylen Granson from Tyler Stehling	UTSA
	42 R	ush Samuel Stewart	Prarie View A&M	27 Rus	n Samuel Stewart	Prairie View A&M	21	Pass	Kylen Granson from Tyler Stehling	Florida Atlantic
	41 R	ush Tyler Stehling	North Texas	27 KR	Austin Walter	Stanford	21	Pass	James Mayden from Tyler Stehling	Army
	41 Pa	ass Temi Alaka from Jackson Tyner	UTEP	26 Pas	5 Temi Alaka from Tyler Stehling	Prairie View A&M	21	Pass	Nate German from Tyler Stehling	Prairie View A&M
*	41 Pa	ass Cameron Decell from Jackson Tyne	r UTEP	26 Rus	h Jowan Davis	UTEP	21	Rush	Darik Dillard	North Texas
*	38 Pa	ass Samuel Stewart from Tyler Stehling	Prairie View A&M	26 KR	Nahshon Ellerbe	Southern Miss	20	Rush	Tyler Stehling	WKU
	37 Pa	ass Temi Alaka from Nate German	Southern Miss	26 Pas	Parker Smith from Tyler Stehling	WKU	20	KR	Austin Walter	Army
	37 Pa	ass Kylen Granson from Tyler Stehling	Florida Atlantic	26 Pas	Temi Alaka from Tyler Stehling	Florida Atlantic	20	Pass	Connor Cella from Tyler Stehling	Charlotte
	37 Pa	ass Temi Alaka from Tyler Stehling	Floridia Atlanic	26 Pas	Parker Smith from Tyler Stehling	WKU	20	Rush	Darik Dillard	Army
*	37 R	ush Austin Walter	Army	25 KR	Austin Walter	Charlotte	20	Rush	Tyler Stehling	WKU
	37 Pa	ass Temi Alaka from Tyler Stehling	Prairie View A&M	* 24 Pas	Jackson Tyner from Temi Alaka	UTEP	20	Pass	Lance Wright from Tyler Stehling	Louisiana Tech
	37 Pa	ass Temi Alaka from Tyler Stehling	UTSA	24 Pas	E Lance Wright from Tyler Stehling	North Texas				
	36 Pa	ass Nate German from Tyler Stehling	Florida Atlantic	* 24 Rus	h Samuel Stewart	Southern Miss	* to	ichdo	wn scored on play	
	34 Pa	ass James Mayden from Tyler Stehling	Florida Atlantic	24 Pas	Kylen Granson from Tyler Stehling	UTEP				
	34 K	R Nahshon Ellerbe	Prairie View A&M	24 KR	Austin Walter	Baylor				
	34 K	R Nahshon Ellerbe	UTSA	*23 INT	Destri White	UTEP				
	34 R	ush Austin Walter	Louisiana Tech	23 KR	Aston Walter	Southern Miss				
	33 K	R Austin Walter	Louisiana Tech		James Mayden from Tyler Stehling	j WKU				
*	31 R	ush Samuel Stewart	Prairie View A&M	* 22 Rus	h Tyler Stehling	WKU				
	31 K	R Nahshon Ellerbe	Southern Miss	22 KR	Nahshon Ellerbe	UTEP				
	30 Pa	ass James Mayden from Tyler Stehling	UTSA	22 KR	Aston Walter	Charlotte				
	29 Pa	ass Lance Wright from Nate German	Southern Miss	22 KR	Samuel Stewart	WKU				

LONG PLA	YS		25+ YARD PLAYS	BY PLA	YER						
			Player	No.	TD	R	Р	KR	PR	IR	FR
BY THE NUM	BER	S	Temi Alaka	9	1	0	9	0	0	0	0
Long Plays by Yards	No.	TD	Austin Walter	9	1	2	0	7	0	0	0
100+	0	0	Samuel Stewart	7	3	4	1	2	0	0	0
90-99	0	0	Tyler Stehling	7	3	6	1	0	0	0	0
80-89	0	0	Kylen Granson	5	1	0	5	0	0	0	0
70-79	0	0	James Mayden	5	0	0	5	0	0	0	0
60-69	1	1	Nahshon Ellerbe	5	0	0	0	5	0	0	0
50-59	2	1	Darik Dillard	3	0	3	0	0	0	0	0
40-49	6	2	Parker Smith	3	0	0	3	0	0	0	0
30-39	16	3	Zach Wright	3	0	0	3	0	0	0	0
20-29	44	6	Lance Wright	3	0	0	3	0	0	0	0
			Connor Cella	2	1	0	2	0	0	0	0
20+ Yard Plays by Type	No.	TD	Aston Walter	2	0	0	0	2	0	0	0
Rushing	16	5	Nate German	2	0	0	2	0	0	0	0
Passing	36	7	Cameron Decell	1	1	0	1	0	0	0	0
Punt returns	0	0	Jackson Tyner	1	1	0	1	0	0	0	0
Kick returns	16	0	Destri White	1	1	0	0	0	0	1	0
Interceptions	1	1	Jowan Davis	1	0	1	0	0	0	0	0
Fumble returns	0	0	TOTAL	69	13	16	36	16	0	1	0
Other	0	0									
TOTAL	69	13									

LONG	EST PLAYS OF THE YEAR
Rushii	ng
53	Darik Dillard vs. Baylor (9/16/2016)
Rushii	ng Touchdown
37	Austin Walter vs Army (9/10/2016)
Passin	lg
64	Connor Cella from Tyler Stehling
	vs Army (9/10/2016)
Passin	ig Touchdown
64	Connor Cella from Tyler Stehling
	vs Army (9/10/2016)
Punt F	Return
19	Nahshon Ellerbe vs UTEP (11/19/2016)
Kick R	eturn
34	Nahshon Ellerbe vs Prairie View A&M (10/22/2016)
34	Nahshon Ellebe vs UTSA (10/15/2016)
Interc	eption Return
23	Destri White vs UTEP (11/19/2016)
Fumb	le Return
17	Tabari McGaskey vs. UTSA (10/15/2016)
Punt	
58	Jack Fox vs Army (9/10/2016)
Field C	Goal
44	Haden Tobola vs Prairie View A&M (10/26/2016)

RICE SUPERLATIVES

TD Passes	6	vs. Prairie View A&M (Oct 22)
Total Plays	100	vs. North Texas (Sep 24)
Total Offense	634	vs. Prairie View A&M (Oct 22)
Yards Per Play	9.2	vs. Prairie View A&M (Oct 22)
Points	65	vs. Prairie View A&M (Oct 22)
Sacks By	5	vs. North Texas (Sep 24)
First Downs	28	at Charlotte (Nov 12)
		vs. Prairie View A&M (Oct 22)
		vs. North Texas (Sep 24)
Penalties	10	vs. Prairie View A&M (Oct 22)
		at WKU (Sep 1)
Penalty Yards	86	vs. Prairie View A&M (Oct 22)
Turnovers	3	vs. North Texas (Sep 24)
Interceptions By	/ 2	vs. Prairie View A&M (Oct 22)
Punts	10	vs. Baylor (Sep 16)
Punting Avg	47.0	vs. UTEP (Nov 19)
Long Punt	58	at Army West Point (Sep 10)
Punts inside 20	5	at WKU (Sep 1)
Long Punt Retu	rn 19	vs. UTEP (Nov 19)

Long Punt Return	10	Samuel Stewart vs. UTSA (Oct 15)
Long Kickoff Return	n 34	Nahshon Ellerbe vs. Prairie View A&M (Oct 22)
		Nahshon Ellerbe vs. UTSA (Oct 15)
Tackles	16	Emmanuel Ellerbee at Charlotte (Nov 12)
Sacks	1.5	Emmanuel Ellerbee at Southern Miss (Oct 1)
Tackles For Loss	3.0	Tabari McGaskey vs. UTSA (Oct 15)
Interceptions	1	Destri White vs. UTEP (Nov 19)
	E	mmanuel Ellerbee vs. Prairie View A&M (Oct 22)
		D Angelo Ellis vs. Prairie View A&M (Oct 22)
		V.J. Banks at Southern Miss (Oct
1)		J.T. Blasingame vs. Baylor (Sep 16)
TEAM		
Rushes	60	vs. North Texas (Sep 24)
Yards Rushing	255	vs. North Texas (Sep 24)
Yards Per Rush	5.6	vs. Baylor (Sep 16)
TD Rushes	3	vs. Prairie View A&M (Oct 22)
		vs. North Texas (Sep 24)
Pass attempts	52	at Charlotte (Nov 12)
Pass completions	36	at Charlotte (Nov 12)
Yards Passing	434	vs. Prairie View A&M (Oct 22)
Yards Per Pass	18.9	vs. Prairie View A&M (Oct 22)

INDIVIDU	ΔΙς	
Rushes	20	Tyler Stehling at Charlotte (Nov 12)
Yards Rushing	132	Samuel Stewart at Southern Miss (Oct 1)
TD Rushes	2	Tyler Stehling at Charlotte (Nov 12)
		Samuel Stewart at Southern Miss (Oct
1)		Darik Dillard vs. North Texas (Sep 24)
Long Rush	53	Darik Dillard vs. Baylor (Sep 16)
Pass attempts	49	Tyler Stehling at Charlotte (Nov 12)
Pass completion:	s 35	Tyler Stehling at Charlotte (Nov 12)
Yards Passing	407	Tyler Stehling vs. Prairie View A&M (Oct 22)
TD Passes	5	Tyler Stehling vs. Prairie View A&M (Oct 22)
Long Pass	64	Tyler Stehling at Army West Point (Sep 10)
Receptions	12	Zach Wright at Charlotte (Nov 12)
Yards Receiving	143	Temi Alaka vs. Prairie View A&M (Oct 22)
TD Receptions	2	Austin Walter vs. Prairie View A&M (Oct 22)
Long Reception	64	Connor Cella at Army West Point (Sep 10)
Field Goals	2	Haden Tobola vs. North Texas (Sep 24)
Long Field Goal	44	Haden Tobola vs. Prairie View A&M (Oct 22)
Punts	10	Jack Fox vs. Baylor (Sep 16)
Punting Avg	47.0	Jack Fox vs. UTEP (Nov 19)
Long Punt	58	Jack Fox at Army West Point (Sep 10)
Punts inside 20	5	Jack Fox at WKU (Sep 1)

OPPONENT SUPERLATIVES

INDIVIDU	ALS		Punts	7	Alan Luna vs. UTEP (Nov 19)	Yards Per Pass	23.6	at Southern Miss (Oct 1)
Rushes	23	A.J. Schurr vs. Army (Oct 24)			Arthur Hart at Charlotte (Oct 22)	TD Passes	4	at Southern Miss (Oct 1)
Rushes	23	Devin Singletary vs. Florida Atlantic (Nov 5)			Yannis Routsas vs. UTSA (Oct 15)	Total Plays	96	vs. Baylor (Sep 16)
i labileb	20	Andy Davidson at Army West Point (Sep 10)			Eric Keena vs. North Texas (Sep 24)	Total Offense	735	at Louisiana Tech (Oct 29)
Yards Rushing	252	Devin Singletary vs. Florida Atlantic (Nov 5)	Punting Avg	52.5	Gerald Shouse at Louisiana Tech (Oct 29)	Yards Per Play	10.5	at Louisiana Tech (Oct 29)
TD Rushes	3	Devin Singletary vs. Florida Atlantic (Nov 5)	Long Punt	59	Yannis Routsas vs. UTSA (Oct 15)	Points	61	at Louisiana Tech (Oct 29)
	5	Boston Scott at Louisiana Tech (Oct 29)	Punts inside 20	3	Arthur Hart at Charlotte (Nov 12)	Sacks By	7	at Southern Miss (Oct 1)
		Jeffrey Wilson vs. North Texas (Sep 24)			Nick Schrange at Army West Point (Sep 10)	First Downs	31	vs. Baylor (Sep 16)
		Andy Davidson at Army West Point (Sep 10)	Long Punt Retur	n 19	Jalen Young vs. Florida Atlantic (Nov 5)	Penalties	13	vs. Florida Atlantic (Nov 5)
Long Rush		75Jeffrey Wilson vs. North Texas (Sep 24)	Long Kickoff Retu	ırn 93 Jo	oshua Simmons vs. Prairie View A&M (Oct 22)	Penalty Yards	122	vs. Florida Atlantic (Nov 5)
Pass attempts		38Seth Russell vs. Baylor (Sep 16)	Tackles	16	Alvin Jones vs. UTEP (Nov 19)	Turnovers	3	at Southern Miss (Oct 1)
Pass Completion	is 25	Nick Mullens at Southern Miss (Oct 1)	Sacks	3.5	Dylan Bradley at Southern Miss (Oct 1)	Interceptions	2	at Charlotte (Nov 12)
russ completion	5 25	Mike White at WKU (Sep 1)	Tackles For Loss	3.0	Travon Blanchard vs. Baylor (Sep 16)			vs. Florida Atlantic (Nov. 5)
Yards Passing	591	Nick Mullens at Southern Miss (Oct 1)	Interceptions	1	10 Times			at WKU (Sep 1)
TD Passes	4	Nick Mullens at Southern Miss (Oct 1)				Punts	7	vs. UTEP (Nov 19)
Long Pass	93	Nick Mullens at Southern Miss (Oct 1)	TEAM					vs. UTSA (Oct 15)
Receptions	9	KD Cannon vs. Baylor (Sep 16)	Rushes	69	at Army West Point (Sep 10)			vs. North Texas (Sep 24)
Yards Receiving	292	Allenzae Staggers at Southern Miss (Oct 1)	Yards Rushing	348	at Army West Point (Sep 10)	Punting Avg	52.5	at Louisiana Tech (Oct 29)
TD Receptions	3	Allenzae Staggers at Southern Miss (Oct 1)	Yards Per Rush	8.0	vs. Florida Atlantic (Nov 5)	Long Punt	56	at WKU (Sep 1)
Long Reception	93	Allenzae Staggers at Southern Miss (Oct 1)	TD Rushes	5	vs. North Texas (Sep 24)	Punts inside 20	3	at Army West Point (Sep 10)
Field Goals	3	Parker Shaunfield at Southern Miss (Oct 1)	Pass attempts	42	vs. Baylor (Sep 16)	Long Punt Retu	rn 19	vs. Florida Atlantic (Nov 5)
Long Field Goal	43	Jonathan Barnes at Louisiana Tech (Oct 29)	Pass completion		at WKU (Sep 1)			
	10	Parker Shaunfield at Southern Miss (Oct 1)	Yards Passing	591	at Southern Miss (Oct 1)			
				571		1		

RICE OFFENSIVE STARTERS

Opponent	LT	LG	с	RG	RT	WR	WR	WR	TE	RB	QB
at WKU	Anderson	Patterson	Martin	Godber	Pierce	Alaka	Z. Wright	Pollard	Davis (WR)	Stewart	Stehling
at Army West Point	Anderson	Klingler	Martin	Godber	Pierce	German	Z. Wright	Smith	Cella	Dillard	Stehling
Baylor	Anderson	Klingler	Martin	Godber	Edwards	German	Z. Wright	Smith	Cella	Dillard	Stehling
North Texas	Anderson	Klingler	Martin	Godber	Edwards	German	Z. Wright	Smith	Cella	Dillard	Stehling
at Southern Miss	Anderson	Dill	Klingler	Edwards	Pierce	Alaka	Z. Wright	L. Wright	Cella	Davis	Stehling
UTSA	Anderson	Godber	Klingler	Edwards	Pierce	Alaka	Z. Wright	L. Wright	Cella	Stewart	Stehling
Prairie View A&M	Anderson	Godber	Klingler	Mokry	Pierce	German	Smith	As. Walter	Cella	Au. Walter	Stehling
at Louisiana Tech	Anderson	Godber	Klinger	Edwards	Pierce	Alaka	Z. Wright	L. Wright	Cella	Stewart	Stehling
Florida Atlantic	Anderson	Godber	Martin	Klingler	Pierce	Alaka	Z. Wright	Granson	Cella	Au. Walter	Stehling
at Charlotte	Anderson	Godber	Martin	Klingler	Pierce	Alaka	Johnson	Granson	Cella	Au. Walter	Stehling
UTEP	Anderson	Godber	Martin	Klingler	Pierce	Davis	Z. Wright	Decell	Cella	Dillard	Stehling
at Stanford	Anderson	Godber	Martin	Klingler	Pierce	Alaka	Z Wright	As. Walter	Cella	Stewart	Tyner

RICE DEFENSIVE STARTERS

Opponent	DE	NT	DT	DE	SLB	WLB	СВ	СВ	KAT	SS	FS
at WKU	Womac	Abercrumbia	Gordon	Padgett	Ellerbee	Lyons	Banks	Blasingame	Bertrand	McGaskey	lbe
at Army West Point	Womac	Abercrumbia	Gordon	Padgett	Ellerbee	Lyons	Banks	Douglas	Bertrand	Thompson	lbe
Baylor	Schantz	Abercrumbia	Thompson	Padgett	Ellerbee	Lyons	Banks	Blasingame	Bertrand	McGaskey	lbe
North Texas	Schantz	Abercrumbia	Thompson	Padgett	Ellerbee	Lyons	Banks	Ellis	Bertrand	McGaskey	lbe
at Southern Miss	Schantz	Wilkins	Gordon	Padgett	Ellerbee	Lyons	Banks	Blasingame	White	McGaskey	lbe
UTSA	Schantz	C. Thompson	Gordon	Padgett	Ellerbee	Lyons	Banks	Blasingame	White	McGaskey	lbe
Prairie View A&M	Schantz	C. Thompson	Gordon	Padgett	Ellerbee	Lyons	Banks	Blasingame	White	McGaskey	lbe
at Louisiana Tech	Womac	C. Thompson	Gordon	Padgett	Ellerbee	Lyons	Ellis	Blasingame	White	McGaskey	Thomas
Florida Atlantic	Womac	C. Thompson	Gordon	Padgett	McGaskey	Lyons	Banks	Douglas	White	J. Thompson	Thomas
at Charlotte	Womac	Wilkins	Gordon	Padgett	Ellerbee	Lyons	Banks	Ellis	White	McGaskey	Thomas
UTEP	Womac	Wilkins	Gordon	Padgett	Ellerbee	Lyons	Banks	Blasingame	White	McGaskey	Thomas
at Stanford	Womac	Wilkins	Gordon	Padgett	Ellerbee	Lyons	Banks	Blasingame	White	McGaskey	Thomas

STARTING WITH THE COIN TOSS

			Coin K		Kick/	First Off.	First Def.				
Opponent	Captain	Captain	Captain	Captain	Toss	Receive	Possession	Possession	Jersey	Pants	Outcome
at WKU	Z. Wright	Lyons	Blasingame	Dillard	Rice	Receive	Safety	Downs	White	White	L, 46-14
at Army West Poin	t Z. Wright	Lyons	Brown	Stehling	Army	Kick	Touchdown	Touchdown	White	White	L, 31-14
Baylor	Z. Wright	Lyons	Henessee	Dawkins	Baylor	Receive	Punt	Punt	Blue	White	L, 38-10
North Texas	Z. Wright	Lyons	McGaskey	Cella	Rice	Receive	Field Goal	Punt	Blue	White	L, 42-35/2ot
at Southern Miss	Z. Wright	Lyons	McGaskey	Davis	USM	Kick	Punt	Fumble	White	White	L, 44-28
UTSA	Z. Wright	Lyons	Blasingame	Decell	UTSA	Kick	Touchdown	Punt	Blue	Blue	L, 14-13
Prairie View A&M	Dillard	Lyons	McGaskey	Stehling	PVAMU	Kick	Touchdown	Touchdown	Blue	Blue	W, 65-44
at Louisiana Tech	Z. Wright	Lyons	Ellerbee	Stehling	Rice	Receive	Punt	Touchdown	White	Blue	L, 61-16
Florida Atlantic	Z. Wright	Lyons	McGaskey	Alaka	FAU	Receive	Touchdown	Punt	Blue	Blue	L, 42-25
at Charlotte	Z. Wright	Lyons	Dillard	Ellerbee	Charlotte	Receive	Punt	Touchdown	White	Blue	W, 22-21
UTEP	Z. Wright	Lyons	Dillard	Blasingam	e UTEP	Kick	Fumble	Field Goal	Blue	White	W, 44-24
at Stanford	Z. Wright	Lyons	Stehling	Blasingam	e Rice	Receive	Punt	Touchdown	White	White	L, 41-17

WKU 46, RICE 14 SEPT. 1, 2016 • L.T. SMITH STADIUM • BOWLING GREEN, KY.

Rice was outgained 649-to-288, as the Owls dropped their season and conference opener, 46-14, to Western Kentucky, Thursday night.

Tyler Stehling, making his first career start, threw for 183 yards on 22-of-37 passing. He also rushed for a career-high 85 yards and his first career touchdown.

On their first possession, the Owls were held to a three-and-out. But, on the punt, the snap went over punter Jack Fox's head and out the back of the end zone for a safety. The Hilltoppers then scored a pair of touchdowns to take a 16-0 lead late in the first quarter. Rice finally got on the board in the second quarter on a Jowan Davis two-yard rushing touchdown, the 11th of his career. But, WKU scored 20 straight points to put the game out of reach.

Parker Smith led the Owls receiving, catching three pass for a career-high 60 yards.

			SCORING SUMMARY							TEAM ST	INDIVIDUAL STATISTICAL LEADERS									
			1		2	3		4	F	FIRST DOWNS	RICE 20	WKU 23	RUSHING	ATT	YDS	TD	RECEIVING	REC	YDS	TD
Rice O	wls		0		7	7		0	14	Rushing	20	4	RICE	11	05	1	RICE	4	50	0
	lilltoppe	rc	16		, 14	6		0	46	Passing	10	17	Tyler Stehling	11	85	1	James Mayden	4	56	0
WING	intoppe	5	10		17	0			-10	Penalty	3	2	Darik Dillard	9	19	0	Parker Smith	3	60	0
SCOR	SCORING SUMMARY 1st 11:15 RICE									Rushing Attempts	33	30	Samuel Stewart	3	14	0	Nate German	3	25	0
1st			Dillard	Dillard 11-yd run (Fox kick)						Yds Gained Rushing	139	110	14/1/21 1							
1st	13:24	WKU	Team S	afe	ety					Yds Lost Rushing	34	13	WKU	15	50	2	WKU Nicholas Narris	7	1 4 7	h
	4:00	WKU	Wales 5	5-у	d ru	n (Nı	JSS	kick)		NET YDS RUSHING	105	97	Anthony Wales	15	58	2	Nicholas Norris	7	147	2
	1:31	WKU	Norris 8	37-	-yd p	bass	ror	n White	e (Simcox kick)	NET YDS PASSING	183	552	Quinton Baker	9	42	0	Taywan Taylor	5	165	0
2nd	12:24	RICE	Davis 2	-yo	d rui	n (To	bol	a kick)		Comp-Att-Int	22-37-2	26-35-0	Nicholas Norris	1	2	0	Nacarius Fant	5	44	I
	9:37	WKU	Fant 6-y	yd	pas	s froi	ηV	Vhite (N	luss kick)	TOTAL PLAYS-YDS	70-288	65-649	DACCINC	C A 1	VDC	TD		DC		
	7:03	WKU	Wales 1	-y	d ru	n (Si	mco	ox kick))	Fumbles-Lost	2-0	0-0	PASSING RICE	C-A-I	YDS	TD	LEADING TACKLE RICE	KS		
3rd	10:24	WKU	Simcox							Penalties-Yards	10-62	8-77	-	22.27	102	0	-			
	4:31	WKU	Nuss 26	5-у	/d fie	eld g	oal			Punts-Avg	7-44.7	2-47.5	Tyler Stehling	22-37-2	2 183	0	J.T. Ibe 6-2-8	- 2 < 0		
	2:10	RICE	Stehlin	g 2	22-y	d rur	ı (To	obola k	(ick)	Punt Ret-Yds-TD	1-2-0	2-(-4)-0	wкu				Emmanuel Ellerbe	e 2-6-0		
4th	14:01	WKU	Norris 1	19-	-yd p	bassi	ror	n White	e (Simcox kick)	KO Ret-Yds-TD	6-89-0	3-111-0	-	25 21 (17	2	Alex Lyons 2-6-8			
	5:12	WKU	Nuss 31	1-y	/d fie	eld g	bal			INT Ret-Yds-TD	0-0-0	2-0-0	Mike White	25-31-0		3	wкu			
										Possession Time	27:45	32:15	Tyler Ferguson	1-3-0		0	-	12		
										Third Down Conv	7 of 14	3 of 10	Nacarius Fant	0-1-0	0	0	T.J. McCollum 5-7-	12		
										Fourth Down Conv	0 of 1	0 of 1					Joe Brown 6-1-7	~		
										Red Zone Scores-Att	1-2	7-8					Tanner Reeves 1-5	-6		
										Sacks-Yds	0-0	0-0								
										Field Goals	0-0	3-4								
											0.0	57								

ARMY WEST POINT 31, RICE 14 SEPT. 10, 2016 • MICHIE STADIUM • WEST POINT, N.Y.

Rice struck early, but was not able to sustain the lead as the Owls fell, 31-14, at Army West Point, Saturday afternoon.



On the third play of the game, Tyler Stehling hit Connor Cella for a 64-yard touchdown to give the Owls an early 7-0 lead. However, it would be short-lived.

Army immediately drove down the field, going 75 yards in just six plays to tie the game. Rice then drove to the Army 36 before being forced to punt and the Black Knights used up more than seven minutes in taking a 14-7 lead late in the first quarter. Army tacked on another touchdown to take a 21-7 lead into halftime. Rice cut the deficit to 21-14 in the third quarter when Austin Walter took the ball 37-yards for a touchdown. However, Army answered on the ensuing possession, going 75 yards in eight plays to push its lead back to 14 points.

Stehling was 16-for-30 and a career-high 197 yards.

			S	CORING	G SU	MM	AR	Y		TEAM ST	ATISTICS		1	IND	IVIDUA		FISTICAL LEADERS			
											RICE	ARMY	RUSHING	ATT	YDS	TD	RECEIVING	REC	YDS	TC
				1	2	3		4	F	FIRST DOWNS	12	20	RICE				RICE			
Rice O				7	0	7		0	14	Rushing	4	18	Darik Dillard	8	52	0	Connor Cella	2	69	1
۹rmy ۱	Nest Poir	nt Black K	nig	hts 14	7	7		3	31	Passing	8	4	Austin Walter	6	44	1	James Mayden	2	27	C
COD	NG SUN									Penalty	0	1					Austin Walter	2	25	C
					ud "			m Ctablin	a (Tabala kick)	Rushing Attempts	21	69	ARMY							
st	14:00	RICE ARMY							g (Tobola kick)	Yds Gained Rushing	105	366	Andy Davidson	23	107	3	ARMY			
	11:02							loward k		Yds Lost Rushing	13	18	Ahmad Bradshaw	17	71	0	Edgar Poe	2	46	C
	0:43	ARMY						(Howard		NET YDS RUSHING	92	348					Jeff Ejekam	2	20	C
nd	4:16	ARMY				·		Howard k		NET YDS PASSING	197	66	PASSING	C-A-I	YDS	TD				
rd	8:02	RICE						ı (Tobola		Comp-Att-Int	16-30-1	4-6-0	RICE				LEADING TACKLE	RS		
	4:21	ARMY						Howard k	(ICK)	TOTAL PLAYS-YDS	51-289	75-414	-	16-30-1	197	1	RICE			
	8:23	ARMY	1	Howard	123-)	/α πε	Ia g	goai		Fumbles-Lost	2-1	1-0					Alex Lyons 5-5-10			
										Penalties-Yards	6-55	5-50	ARMY				Emmanuel Ellerbe	e 7-2-9		
										Punts-Avg	7-37.9	6-33.8	Ahmad Bradshaw	3-5-0	55	0	Blain Padgett 6-1-7			
										Punt Ret-Yds-TD	0-0-0	3-22-0	Chris Carter	1-1-0		0	Dianti dagetto 17			
										KO Ret-Yds-TD	2-22-0	1-25-0				-	ARMY			
										INT Ret-Yds-TD	0-0-0	1-0-0					Andrew King 5-2-7	,		
										Possession Time	19:48	40:12					Jeremy Timpf 2-4-6			
										Third Down Conv	1 of 10	6 of 14					Xavier Moss 3-1-4	, ,		
										Fourth Down Conv	1 of 2	2 of 2								
										Red Zone Scores-Att	0-0	5-5								
										Sacks-Yds	1-6	2-9								
										Field Goals	0-0	1-1								

BAYLOR 38, RICE 10 SEPT. 16, 2016 • RICE STADIUM • HOUSTON, TEXAS

GAME 3

Rice Stadium opened a new era with a familiar old foe as 19th ranked Baylor withstood a strong challenge from the Owls in the first half to post a 38-10 win over Rice in front of 27,047 in house and a national audience on ESPN.

The largest crowd to see a game at Rice Stadium since the University celebrated its Centennial in 2012 were treated to the dazzling debut of the new Daktronics video and audio system that was part of the \$33 million Brian Patterson Center project as well as to a spirited defensive effort by the Owls against the vaunted Baylor attack.

Rice held the Bears scoreless in the first quarter, forcing as many punts in a half (3) as they had needed in the three previous meetings with Rice and headed to the locker room trailing just 21-10. But the Bears clamped down in the second half, holding the Owls to just 74 yards over the final two stanzas to beat Rice for the eighth straight time in the series. Darik Dillard cracked into the Rice career rushing top 10 by rushing for 124 yards on 14 carries, increasing his career total to 1,941 yards, surpassing Kosse Johnson (1,917 yards) into the top ten and moving to just 59 yards from becoming the ninth Owl to top 2,000 yards in a career.

He piled up 53 of those yards on a career-best carry that seemed to have Rice in position to answer Baylor's third score of the day, but Baylor's Tion Wright knocked the ball free from Dillard as he was tackled at the Baylor 15 with just 52 seconds left in the half.

For the second straight year, Rice opened the scoring against Baylor on the leg of kicker Haden Tabola, who capped 14-play, 74-yard march with a 24-yard field goal. The Bears answered right back with an 84 yard drive in eight plays, then took advantage of an errant rugby punt by Nate German to extend the lead to 14-3. Rice struck back with a 75-yard march that ended with redshirt freshman Emmanuel Esupka's first career touchdown. Baylor answered to regain its 11-point edge before Dillard's dash near the end of the half.

The Owls (0-3) will open Conference USA play in earnest next week when they open a stretch of three consecutive league games when they host North Texas at Rice Stadium at 5 p.m. on September 24.

			SCORIN	G SU	мма	RY		TEAM ST	ATISTICS		1	IND	IVIDUA		TISTICAL LEADERS	;		
									BU	RICE	RUSHING	ATT	YDS	TD	RECEIVING	REC	YDS	TD
			1	2	3	4	F	FIRST DOWNS	31	14	BAYLOR				BAYLOR			
Baylor	r Bears		0	21	10	7	38	Rushing	16	8	JaMycal Hasty	14	105	1	KD Cannon	9	213	2
Rice O	wls		0	10	0	0	10	Passing	15	3	Terence William	12	79	1	Chris Platt	5	45	0
CCOR								Penalty	0	3	Shock Linwood	13	57	0	Blake Lynch	5	26	0
	ING SUN		T - I - I -	24				Rushing Attempts	54	42								
2nd	13:31	RICE	Tobola			0	- 1.: -1.)	Yds Gained Rushing	306	250	RICE				RICE			
	11:07	BU	Hasty 1					Yds Lost Rushing	10	16	Darik Dillard	14	124	0	Austin Walter	3	-3	0
	7:27	BU			•		Russell (Callahan kick)	NET YDS RUSHING	296	234	Austin Walter	5	30	0	Connor Cella	2	11	0
	4:11	RICE	Esukpa					NET YDS PASSING	342	31	Nate German	5	30	0	Zach Wright	2	3	0
~ '	1:45	BU			·		han kick)	Comp-Att-Int	23-42-1	9-27-0				Ũ	Lacintingia	-	0	0
3rd	4:08	BU	Callaha					TOTAL PLAYS-YDS	96-638	69-265	PASSING	C-A-I	YDS	TD	LEADING TACKL	FRS		
	0:45	BU					m Russell (Callahan kick)	Fumbles-Lost	2-0	1-1	BAYLOR	•			BAYLOR	2110		
4th	9:54	BU	Canno	n 28-y	/d pas	s from	Russell (Callahan kick)	Penalties-Yards	8-85	3-21	Seth Russell	22-38-1	1 337	3	Aiavion Edwards	9-2-11		
								Punts-Avg	4-42.2	32.9	Zach Smith	1-3-0		0	Davion Hall 8-1-9			
								Punt Ret-Yds-TD	2-5-0	0-0-0	Zach Shindi	150	5	Ū	Travon Blanchard			
								KO Ret-Yds-TD	7-446-0	3-177-0	RICE				The voir blanchare	., 2,		
								INT Ret-Yds-TD	0-0-0	1-0-0	Tyler Stehling	8-25-0	33	0	RICE			
								Possession Time	30:27	29:33	Nate German	1-2-0		0	Emmanuel Ellerb	مم 13_1_ [*]	14	
								Third Down Conv	7 of 17	6 of 18	Nate German	120	2	0	Destri White 7-1-		17	
								Fourth Down Conv	3 of 4	0 of 0					Alex Lyons 5-2-7	0		
								Red Zone Scores-Att	3-5	2-2					Alex Lyons J-2-7			
								Sacks-Yds	2-10	1-4								
								Field Goals	1-3	1-1								

NORTH TEXAS 42, RICE 35 SEPT. 24, 2016 • RICE STADIUM • HOUSTON, TEXAS

GAME 4

Tyler Stehling threw for 232 yards and added 92 on the ground, but the Rice Owls saw their hopes for a comeback win thwarted on a fourth down stop in double overtime and North Texas took a 42-35 decision at Rice Stadium on Saturday night in front of a crowd of 20,792.

After sprinting out to a 17-0 lead, UNT fought back to take a 28-20 lead midway through the fourth quarter. Rice had rallied from an eight point deficit in the final five minutes to send the game into extra time, but North Texas scored game's final 14 points to emerge with its first win at Rice Stadium as a member of Conference USA.

Stehling and Zach Wright, who finished with a careerhigh 10 receptions for 120 yards, combined on a pair of completions for 22 yards to move the ball near midfield before Stehling bolted 41 yards up the middle to set the Owls up at the Mean Green two-yard line. Darik Dillard slammed into the end zone two plays later and then Stehling connected with Robby Wells on the two-point conversion to tie game. After losing the coin toss, the Owls opened on offense in the first overtime and needed a fourth down conversion by Dillard at the UNT 16 to sustain their first possession. Three plays later, he gave Rice its last lead of the night on a three-yard run.

Dillard's two scores allowed him to move into seventh on the Rice career touchdown list with 24 while his 67 yards rushing allowed him to become the ninth Owl to rush for 2,000 yards in his career.

North Texas struck back with scores on the next two possession, the second aided by a crucial roughing penalty on the Owls on third down at the Rice nine. Moments later, the Owls were again faced with a fourth and one from the UNT 16 in overtime, but this time the Mean Green stopped Dillard for a loss to clinch the win.

Rice dominated the opening quarter, taking a 10-0 lead on a Haden Tobola connected on a 40-yard field goal and Stehling connected with Lance Wright on a 14-yard touchdown pass, the first score of Wright's career. Emmanuel Esukpa's one-yard run early in the second quarter extended the lead to 17-0, but UNT closed to 17-14 at the half.

Tobola's second field goal of the night extended the Rice lead to 20-14 before the Mean Green struck right back on a 75-yard run by Jeffrey Wilson to take their first lead of the night with 7:27 in the third.

Emmanuel Ellerbee led the Owls defense with 11 tackles, his second consecutive game in double figures and the Owls defense was credited five sacks and 12 tackles for loss, their best marks since the 2014 season.

Rice fell to 6-5 all-time in overtime games, including a 3-2 mark at Rice Stadium in extra frames. This was the first double overtime game in Rice Stadium history and the third in school history.

	SCORING SUMMARY									TEAM ST	ATISTICS		1	IND	IVIDUA		TISTICAL LEADERS			
			1	2	3	4	от	20Т	F	FIRST DOWNS	UNT 19	RICE 28	RUSHING NORTH TEXAS	ATT	YDS	TD	RECEIVING NORTH TEXAS	REC	YDS	TD
North	Texas Me	ean Green	0	14	7	7	7	7	42	Rushing	8	16	Jeffrey Wilson	18	157	3	Kenny Buyers	4	102	0
Rice O	wls		10	7	3	8	7	0	35	Passing	9	8	Willy Ivery	9	30	2	Willy Ivery	4	15	1
										Penalty	2	4	Mason Fine	14	28	0	Thaddeous Thom		36	0
	ING SUN									Rushing Attempts	42	60	Masonnine	14	20	0	Thaddeous Thom	1930113	50	0
1st	19:31	RICE	Tobola			5	_			Yds Gained Rushing	267	286	RICE				RICE			
	3:17	RICE			•				Tobola kick)	Yds Lost Rushing	52	31	Tyler Stehling	13	92	0	Zach Wright	10	120	0
2nd	13:02	RICE	Esukpa							NET YDS RUSHING	215	255	Jowan Davis	15	68	0	Lance Wright	3	55	1
	10:28	UNT	lvery 16						kick)	NET YDS PASSING	224	236	Darik Dilard	19	67	2	Parker Smith	3	21	0
	0:45	UNT	Wilson				kick)			Comp-Att-Int	17-29-0	24-40-1	Darik Dilaru	19	07	Z	Farker Striitt	5	21	0
3rd	7:35	RICE	Tobola			5				TOTAL PLAYS-YDS	71-439		PASSING	C A 1	YDS	TD	LEADING TACKL	EDC		
	7:27	UNT	Wilson					()		Fumbles-Lost	3-1	3-2	NORTH TEXAS	C-A-I	105	ιυ	NORTH TEXAS	ERS		
4th	7:31	UNT	lvery 1-	·						Penalties-Yards	10-70	8-65	Mason Fine	17-29-0	1 224	1	-	4 1 2		
	2:34	RICE	Dillard	1-yd ri	un (N	/ells II	l pass	from	Stehling)	Punts-Avg	7-43.6	5-45.2	IVIdSON FINE	17-29-0) 224	I	Cortney Finney 8 Kishawn McClain			
OT	15:00	RICE	Dillard 3	3-yd ri	un (To	obola	kick)			Punt Ret-Yds-TD	0-0-0	2-(-3)-0	RICE				Ashton Preston 7			
	15:00	UNT	Wilson	5-yd r	un (N	loore	kick)			KO Ret-Yds-TD	3-100-0	0-0-0	-	22.20.1	222	1	ASTION Presion /	-5-10		
20T	15:00	UNT	lvery 4-	yd rur	ח (Mo	ore ki	ck)			INT Ret-Yds-TD	1-0-0	0-0-0	Tyler Stehling	22-38-1		1	DICE			
										Possession Time	23:25	36:35	Nate German	2-2-0	4	0	RICE	4 7 11		
										Third Down Conv	5 of 14	9 of 21					Emmanuel Ellerb	ee 4-/-11		
										Fourth Down Conv	0 of 1	2 of 3					Alex Lyons 5-4-9			
										Red Zone Scores-Att	5-5	2 01 3 6-7					Destri White 6-1-7	/		
										Sacks-Yds	3-24	5-38								
										Field Goals	0-0	2-2								
										Field Goals	0-0	2-2								

SOUTHERN MISS 44, RICE 28 OCT. 1, 2016 • M.M. ROBERTS STADIUM • HATTIESBURG, MISS.

GAME 5

Sam Stewart rushed for a career-high 132 yards and scored three touchdowns, but Rice could not hold off the big play proficiency of Southern Miss as the Golden Eagles took a 44-28 win in Hattiesburg on Saturday night.

Southern Miss quarterback Nick Mullens threw for a school-record 591 yards, 292 of them to Allenzae Staggers to set another school mark to hold off the Owls. The duo connected on touchdowns of 75, 81 and 93 yards, continually thwarting the Owls challenges.

Stewart, who had been missing in action since suffering an injury early the season opener at WKU, gave Rice and early 7-3 lead, combining with Tyler Stehling on a seven-yard touchdown pass with 9:03 in the second quarter. That lead was short-lived, as Mullens and Staggers combined on a 75-yard scoring strike on the first play from scrimmage after the Stewart score. Stewart added a pair of touchdowns on the ground from 24 and 17 yards and Stehling hit Zach Wright with an 11-yard touchdown pass to close out the scoring for Rice. Stehling completed 14 of 18 passes on the night for 100 yards and a pair of touchdowns.

While Stewart returned to action on Saturday, the Owls were without five starters, including running back Darik Dillard, center Trey Martin and guard Peter Godber on offense and defensive linemen Zach Abercrumbia and Carl Thompson on defense. True freshman Joseph Dill stepped into the void left by Godber, becoming the first true frosh to start for Rice on the offensive line since Scott Mitchell in 2007. Corey Klingler, who took over as a starter at guard in week two, moved to center in place of Martin. Isaiah Edwards shifted from tackle to guard and Sam Pierce returned to the starting lineup at tackle. On the defensive side, redshirt freshman Roe Wilkins joined his Hardin Jefferson HS teammate Blain Padgett in the starting lineup along with Preston Gordon. Stewart also led the Owls in receiving, finishing with five receptions. Temi Alaka led in receiving yardage with a season-high 65 yards on a pair of catches.

Emmanuel Ellerbee led the Rice defense, reaching double figures for the third consecutive game (10) and also was credited with 1.5 sacks.

Junior corner V.J. Banks picked off a pass, broke up another and forced a fumble while his fellow corner J.T. Blasingame broke up three passes.

			sc	ORIN	G SU	мма	RY		TEAM ST	ATISTICS		1	IND	IVIDUA	L STAT	TISTICAL LEADERS			
										RICE	USM	RUSHING	ATT	YDS	TD	RECEIVING	REC	YDS	TD
				1	2	3	4	F	FIRST DOWNS	19	23	RICE				RICE			
Rice O	wls			0	7	7	14	28	Rushing	12	6	Samuel Stewart	19	132	2	Samuel Stewart	5	14	1
South	ern Miss	Golden E	agle	s 3	10	21	10	44	Passing	7	15	Jowan Davis	7	30	0	Zach Wright	3	34	1
									Penalty	0	2	Emmanuel Esukpa	4	24	0	Temi Alaka	2	65	0
			~			2 10			Rushing Attempts	45	34				-		_		-
1st	3:55	USM					ield go		Yds Gained Rushing	226	127	SOUTHERN MISS				SOUTHERN MISS			
2nd	9:03	RICE				•		ehling (Tobola kick)	Yds Lost Rushing	46	16	Ito Smith	19	77	1	Allenzae Staggers	6	292	3
	8:52	USM				•		ullens (Shaunfield kick)	NET YDS RUSHING	180	111	George Payne	5	24	0	D.J. Thompson	5	62	1
	1:13	USM					ield go		NET YDS PASSING	166	591	Nick Mullens	7	13	0	Ito Smith	4	64	0
3rd	14:09	USM						ullens (Shaunfield kick)	Comp-Att-Int	16-20-0	25-36-1		,	15	Ū			01	Ŭ
	10:41	RICE					(Tobola		TOTAL PLAYS-YDS	65-346	70-702	PASSING	C-A-I	YDS	TD	LEADING TACKLE	25		
	9:46	USM				•		ullens (Shaunfield kick)	Fumbles-Lost	3-0	3-2	RICE	CAI	105		RICE			
	2:31	USM					aunfiel		Penalties-Yards	8-81	7-52	Tyler Stehling	14-18-0	100	2	Emmanuel Ellerbee	8-7-10)	
4th	14:52	RICE						Stehling (Tobola kick)	Punts-Avg	9-40.4	2-38.0	Nate German	2-2-0	66	0	Alex Lyons 5-2-7	.0210	, ,	
	12:37	USM				•		Iullens (Shaunfield kick)	Punt Ret-Yds-TD	0-0-0	1-6-0		220	00	0	J.T. Ibe 5-1-6			
	10:59	RICE					(Tobola		KO Ret-Yds-TD	5-113-0	4-83-0	SOUTHERN MISS				5.1.160 5 1 0			
	6:11	USM	S	haunfi	eld 4	3-yd f	ield go	al	INT Ret-Yds-TD	1-0-0	0-0-0		25-36-1	591	4	SOUTHERN MISS			
									Possession Time	31:06	28:54	The Woners	25 50 1	571	-	D'Nerius Antoine 9	.2_11		
									Third Down Conv	3 of 13	7 of 13					Curtis Mikell 8-0-8	2-11		
									Fourth Down Conv	0 of 0	0 of 0					Dylan Bradley 4-3-7	,		
									Red Zone Scores-Att	3-3	4-5					Dylan Drauley 4-3-7			
									Sacks-Yds	2-9	7-44								
									Field Goals	0-0	3-3								
										00									

UTSA 14, RICE 13 OCT. 15, 2016 • RICE STADIUM • HOUSTON, TEXAS

Looking to break into the win column for the first time in 2016, the Rice Owls seemed poised to write their own miraculous addition to a college football script already brimming with improbable endings, only to see a furious final five minutes end in disappointment as UTSA held on for a 14-13 win at Rice Stadium on Saturday night.

The Owls moved inside the UTSA 30 twice in the game's final moments, only to see one field goal attempt go astray and then the game end when a receiver was tackled inbounds and they were unable to kill the clock.



Rice stopped the Roadrunners on fourth down at the Rice five with five minutes left and drove to the UTSA 24, but when Haden Tobola's 42-yard field goal attempt drifted wide to the right, the game appeared over until the Rice defense made three stops and used its timeouts to force a punt and take possession at its own 36 with 20 seconds left. Tyler Stehling hit Kylen Granson for a 18-yard gain to the UTSA 46 and one play later, he found the true freshman

again for 19 yards, but he was hauled down inbounds and the clock ran out on the Owls' hopes.

Rice came flying out of the gate, fashioning the longest scoring drive of the year on its first possession, an 84-yard march capped by a 13-yard run by Stehling. But Tobola's extra point was wide to the right and when UTSA's Josh Stewart broke free for a 75-yard touchdown, it gave the Roadrunners a lead they would never relinguish.

Other than Stewart's play, the Owls held a UTSA offense which had scorched Southern Miss for school records of 532 yards of total offense and 339 yards on the ground in check. Led by linebacker Emmanuel Ellerbee's fourth consecutive double digit tackle game (12) and safety Tabari McGaskey's career-high 10, the Owls held UTSA to an average of 3.3 yards on the ground and just 334 yards on the night.

McGaskey and friends rose up most dramatically

when the game was on the line.

He made back-to-back stops on third and fourth down to set up the Owls with 5:00 left and then sophomore defensive tackle Carl Thompson was credited with three of his seven tackles on the final series to give the Owls on last gasp.

Stehling threw for a career-high 237 yards and one touchdown in addition to his first-quarter touchdown run. Connor Cella caught a career-high six passes while Samuel Stewart ran for 78 yards (63 in the second half) and also caught five passes for 33 yards.

			SCORIN	G SU	мма	ARY		TEAM ST	ATISTICS		1	IND	IVIDUA	L STA	TISTICAL LEADERS			
									UTSA	RICE	RUSHING	ATT	YDS	TD	RECEIVING	REC	YDS	т
			1	2	3	4	F	FIRST DOWNS	16	22	UTSA				UTSA			-
JTSA	Roadrun	ners	7	7	0	0	14	Rushing	8	9	Jalen Rhodes	18	79	0	Jalen Rhodes	4	24	
Rice O)wls		6	0	7	0	13	Passing	8	11	Jarveon Williams	13	40	0	Brady Jones	3	29	
								Penalty	0	2	Dalton Sturm	7	6	0	Josh Stewart	2	103	
	ING SUN		C 1 11	10		/ T		Rushing Attempts	38	32	Buiton Btuin		•	Ū	Josh Dterrait	-		
lst	10:17	RICE					ola kick failed)	Yds Gained Rushing	146	129	RICE				RICE			
	5:01	UTSA			•		Sturm (Falcon kick)	Yds Lost Rushing	21	15	Samuel Stewart	17	77	0	Connor Cella	6	42	(
2nd	13:29	UTSA			•		Sturm (Falcon kick)	NET YDS RUSHING	125	114	Austin Walter	5	20	0	Samuel Stewart	5	33	
Brd	7:49	RICE	Stewart	t 13-y	d pas	ss from	n Stehling (Tobola kick)	NET YDS PASSING	209	237	Jowan Davis	3	11	0	Temi Alaka	4	59	
								Comp-Att-Int	17-25-0	23-37-0	Jonandanis	0		· ·				
								TOTAL PLAYS-YDS	63-334	69-351	PASSING	C-A-I	YDS	TD	LEADING TACKLE	RS		
								Fumbles-Lost	1-1	3-1	UTSA	•			UTSA			
								Penalties-Yards	8-60	3-20	Dalton Sturm	17-25-0	209	2	La'Kel Bass 2-10-12	2		
								Punts-Avg	7-41.9	6-40.3				_	Josiah Tauaefa 5-5			
								Punt Ret-Yds-TD	2-0-0	5-21-0	RICE				Nate Gaines 7-1-8			
								KO Ret-Yds-TD	1-21-0	1-34-0	Tyler Stehling	23-37-0) 237	1	Michael Egwuagu	4-4-8		
								INT Ret-Yds-TD	0-0-0	0-0-0	i jiei oteining	20 07 0	207	•	intender Eghtadga			
								Possession Time	30:55	29:05					RICE			
								Third Down Conv	7 of 15	8 of 17					Emmanuel Ellerbe	e 6-6-12	,	
								Fourth Down Conv	0 of 1	0 of 0					Tabari McGaskey 8		-	
								Red Zone Scores-Att	0-1	2-2					Carl Thompson 5-2			
								Sacks-Yds	1-5	4-10								
								Field Goals	0-0	0-2								

RICE 65, PRAIRIE VIEW A&M 44 OCT. 22, 2016 • RICE STADIUM • HOUSTON, TEXAS

GAME 7

Tyler Stehling threw for five touchdowns and caught a sixth while becoming the fourth quarterback in school history to throw for more than 400 yards in a game to lead Rice to a 65-44 Homecoming win over Prairie View A&M

Rice won for the first time in 2016 while winning its Homecoming game for the 11th time in the last 12 years to improve its all-time mark in Homecomings to 47-47-3.

Stehling hit on 22 of 31 passes for 407 yards and added a touchdown reception of 27 yards to lead an Owl offense that piled up 634 yards, the most in a game since they totaled 647 in an overtime loss to Marshall in 2012. Temi Alaka exploded for a career-high 143 yards on six catches while Samuel Stewart piled up 116 yards on the ground to pace the offensive explosion that generated the most points ever in a Homecoming game and the most since Rice beat North Texas 77-20 in 2008. He joined Tommy Kramer, Chase Clement and Nick Fanuzzi as the only Rice quarterbacks to top 400 yards passing in a game and his 407 yards were the fourthbest in school history. Fanuzzi's 405 yard effort vs. UTEP in 2011 also came in a Homecoming win.

The Owls came blazing in the first half, scoring on seven of eight possessions and scored 31 points in the second quarter to take a 45-14 lead into the locker room at halftime.

Stehling opened the scoring by hitting Austin Walter out of the backfield for a 12-yard score. After Prairie View returned the ensuing kickoff of a touchdown, Stewart put the Owls ahead to stay on a 31-yard run. One play after a D'Angelo Ellis interception, the Owls dipped into their bag of tricks as James Mayden took a pitch on a reverse and tossed touchdown pass to the wide open Stehling. Stehling returned to his more familiar, hitting Alaka from 46 yards and true freshman Kylen Granson from 50 yards out and then redshirt freshman J.T. Granato ran in from four yards out on his first career series to extend the lead to 42-7. A Haden Tobola field goal just before halftime sent the Owls to the locker room with a 45-14 cushion.

The second half was more of a back and forth affair and the two teams traded scores on their way to scoring the most points ever in a Homecoming game (109).

Stehling's five touchdown passes were the most of his career and the most by a Rice quarterback since Chase Clement tossed five in the Owls 2008 Bayou Bucket win over Houston. The six total touchdown passes matched the school record, the sixth time in school history they have reached that mark--but the first time that Clement had not been at the controls.

		9	CORIN	G SU	мма	RY		TEAM ST	ATISTICS		1	IND	IVIDUA	L STA	TISTICAL LEADERS			
									PVAM	RICE	RUSHING	ATT	YDS	TD	RECEIVING	REC	YDS	TD
			1	2	3	4	F	FIRST DOWNS	20	28	PRAIRIE VIEW A8	kΜ			PRAIRIE VIEW A&I	N		
Prairie	View A&	M Panthers	7	7	16	14	44	Rushing	7	9	Caleb Broach	12	91	0	Darius Floyd	6	139	1
Rice O	wls		14	31	13	7	65	Passing	10	14	Jalen Morton	7	47	1	Joshua Simmons	6	30	0
COD								Penalty	3	5	Dawonya TUcker	6	45	2	Demarquo Lastra	4	51	0
			A) A / - I				Chaldin a (Tala ala bial)	Rushing Attempts	32	37								
1st	12:25	RICE					n Stehling (Tobola kick)	Yds Gained Rushing	203	216	RICE				RICE			
	12:11	PVAM					rn (Hoolihan kick)	Yds Lost Rushing	24	16	Samuel Stewart	11	116	1	Temi Alaka	6	143	1
	4:56	RICE	Stewart					NET YDS RUSHING	179	200	Austin Walter	8	48	1	Kylen Granson	4	75	1
2nd	12:37	RICE			•		Mayden (Tobola kick)	NET YDS PASSING	278	434	Darik Dillard	12	43	0	Nate German	4	56	0
	10:37	RICE					ehling (Tobola kick)	Comp-Att-Int	18-29-2	23-32-0	Duniconara	12	15	Ū	Austi nWalter	2	19	2
	9:07	RICE					Stehling (Tobola kick)	TOTAL PLAYS-YDS	61-457	69-634	PASSING	C-A-I	YDS	TD		-		-
	5:24	RICE	Granato					Fumbles-Lost	0-0	2-0	PRAIRIE VIEW A&		100		LEADING TACKLE	RS		
	3:27	PVAM	Morton				ne kick)	Penalties-Yards	11-107	10-86	Jalen Morton	18-29-2	2 278	2	PRAIRIE VIEW A&I			
	1:17	RICE	Tobola					Punts-Avg	4-39.2	2-37.5	Juler Morton	10 27 1	2,0	-	Raleigh Johnson 7-			
3rd	13:48	PVAM					orton (Martine kick)	Punt Ret-Yds-TD	0-0-0	0-0-0	RICE				Reginald Stubblefie		8	
	10:57	RICE				om Steh	ling (Tobola kick blocked)	KO Ret-Yds-TD	5-165-1	4-69-0	Tyler Stehling	22-31-(1 407	5	Terrence Single 6-1		0	
	10:57	PVAM	Single I					INT Ret-Yds-TD	0-0-0	2-0-0	James Mayden	1-1-0		1	lenence single o r	,		
	9:51	PVAM		· ·			ton (Martine kick)	Possession Time	29:16	30:44	James Mayaen	110	27		RICE			
	7:27	RICE			/	•	ola kick)	Third Down Conv	4 of 13	3 of 10					Emmanuel Ellerbee	3_1_7		
4th	14:54	RICE			· ·		Stehling (Tobola kick)	Fourth Down Conv	2 of 3	1 of 2					Destri White 5-1-6	: J-4-7		
	8:35	PVAM					ne kick)	Red Zone Scores-Att	1-1	4-4					Tabari McGaskey 4-	2-6		
	1:37	PVAM	Tucker	32-yc	l run (l	Martin	e kick)	Sacks-Yds	1-6	0-0						2-0		
								Field Goals	0-0	1-1								

LOUISIANA TECH 61, RICE 16 OCT. 29, 2016 • JOE AILLET STADIUM • RUSTON, LA.

 $\mathbf{0}$

Louisiana Tech gained 735 yards of total offense, as Rice fell to the Bulldogs, 61-16, Saturday night at Joe Aillet Stadium.



La Tech scored on its first four drives to take a 28-0 lead into the second quarter. The Owls were held scoreless through the first 30 minutes as the Bulldogs took a 41-0 lead into halftime.

Louisiana Tech then opened the second half with a touchdown. But, Graysen Schantz blocked the extra point and Cole Thomas returned the ball 98 yards for a two-point conversion to get Rice on the board.

Darik Dillard then scored on a three-yard touchdown, giving him 25 touchdowns in his career to take sole possession of seventh-place all-time in school history.

Jackson Tyner, in his first career action, also scored on a two-yard run.

Rice, who saw 38 players miss time in practice this week due to a virus and began the game without safety J.T. Ibe, saw things get worse as they lost running back Samuel Stewart, defensive end Blain Padgett, defensive tackle Carl Thompson, linebacker Emmanuel Ellerbee, cornerback J.T. Blasingame and offensive lineman Isaiah Edwards.

			SCORIN	G SU	MMA	RY		TEAM ST	ATISTICS		1	IND	IVIDUA	L STAT	TISTICAL LEADERS			
									RICE	TECH	RUSHING	ATT	YDS	TD	RECEIVING	REC	YDS	TD
			1	2	3	4	F	FIRST DOWNS	18	28	RICE				RICE			
Rice O)wls		0	0	9	7	16	Rushing	10	13	Austin Walter	10	74	0	James Mayden	5	61	0
Louisi	ana Tech	Bulldogs	28	13	13	7	61	Passing	7	15	Darik Dillard	9	35	1	Zach Wright	2	27	0
SCOP								Penalty	1	0	Samuel Stewart	6	23	0	Kylen Granson	2	22	0
	11:23	TECH	Linging	76.1	dinacc	to Ho	darcan (Parnackick)	Rushing Attempts	43	39					· ·			
1st	6:51	TECH	Scott 3-		•		nderson (Barnes kick)	Yds Gained Rushing	186	328	LOUISIANA TECH	1			LOUISIANA TECH			
	4:05	TECH	Craft 1-					Yds Lost Rushing	33	27	Boston Scott	15	139	3	Trent Taylor	7	131	0
	4:05	TECH	Higgins					NET YDS RUSHING	153	301	Ryan Higgins	5	106	1	Oliver DeJuawn	4	117	1
2nd	1:15	TECH					night (Barnes kick)	NET YDS PASSING	152	434	Jarred Craft	8	23	1	Rhashid Bonnette	4	40	0
znu	4:38	TECH	Barnes		•		night (barnes kick)	Comp-Att-Int	15-27-1	24-31-0					Carlos Henderson	3	83	1
	4:38 0:00	TECH	Barnes			0		TOTAL PLAYS-YDS	70-305	70-735	PASSING	C-A-I	YDS	TD				
3rd	10:55	TECH				-	(blocked)	Fumbles-Lost	1-1	1-1	RICE				LEADING TACKLEF	RS		
510			Thomas				k blocked)	Penalties-Yards	1-6	3-25	Tyler Stehling	11-20-1	98	0	RICE			
	10:55 7:41	RICE TECH						Punts-Avg	8-43.6	2-52.5	Jackson Tyner	4-5-0	54	0	Alex Lyons 4-5-9			
	3:06	RICE			•		r (Barnes kick)	Punt Ret-Yds-TD	0-0-0	2-21-0	Nate German	0-2-0	0	0	Emmanuel Ellerbee	4-3-7		
1+b	3:06 14:42	TECH	Dillard					KO Ret-Yds-TD	4-84-0	0-0-0					Graysen Schantz 2-	5-7		
4th	3:27	RICE	Scott 7					INT Ret-Yds-TD	0-0-0	1-0-0	LOUISIANA TECH	4						
	5:27	RICE	Tyner 2	-yu ru	111 (101		_K)	Possession Time	31:13	28:47	Ryan Higgins	18-25-0) 292	2	LOUISIANA TECH			
								Third Down Conv	6 of 15	7 of 11	J'Mar Smith	6-6-0	142	1	Jordan Harris 3-4-7			
								Fourth Down Conv	0 of 0	1 of 1	Price Wilson	0-0-0	0	0	Brandon Durman 4	-2-6		
								Red Zone Scores-Att	2-2	5-5					DaMarion King 4-1-	-5		
								Sacks-Yds	2-12	5-31					Elliot Blankenship 3			
								Field Goals	0-1	2-2								

FLORIDA ATLANTIC 42, RICE 25 NOV. 5, 2016 • RICE STADIUM • HOUSTON, TEXAS

LU

Florida Atlantic exploded for its top offensive output of the year to hand a battered Rice football team only its second November home loss in the last 18 games, 42-25 at Rice Stadium on Saturday afternoon.

Tyler Stehling threw for 254 yards and true freshman Kylen Granson caught a career-high eight for 87 yards for Rice, but FAU repeatedly answered Rice's attempt s to rally with a series of quick strikes to post its first win the fledgling series between the liked-named schools.



Rice opened the game by taking advantage of a short field to drive 56 yards to take a 7-0 lead when Stehling waited for Granson to clear into the middle and hit him with a 13-yard touchdown. That lead held for two additional possessions before FAU quarterback Jason Driskel used a pair of long completions to drive his Owls 73 yards to the tying score.

FAU took a 14-7 lead late in the first guarter, but Rice found its offensive momentum after four stalled series. Stehling moved them 80 yards to tie the game, with redshirt freshman Nahshon Ellerbe darting around the left end and diving into the end zone for his first career touchdown.

FAU scored on late in the half to take a 21-14 lead but Rice appeared to be poised with an immediate answer when Stehling hit Nate German in stride at the FAU 40, but as German turned towards the FAU goal, he lost control of the ball and FAU recovered.

FAU added to its advantage with a touchdown on its first possession of the third. Rice answered with a Haden Tobola field goal late in the guarter, but Driskel answered with a long touchdown pass to extend the lead to 35-18.

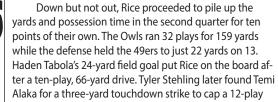
Stehling moved the Owls down the field again, with Austin Walter scoring from one yard out and then taking a toss from Stehling for a two-point conversion to close the gap to 10. However FAU's Devin Singletary put any hopes of a third consecutive Rice rally to win the series to an end by dashing 66 yards for a score.

			SCORIN	G S	UМ	MAF	RY		TEAM ST	ATISTICS			IND	IVIDUA	L STAT	TISTICAL LEADERS			
										FAU	RICE	RUSHING	ATT	YDS	TD				
			1	2	2	3	4	F	FIRST DOWNS	26	23	FLORIDA ATLAN	TIC			RECEIVING	REC	YDS	TD
Florida	a Atlantic	Owls	14	7	7	7	14	42	Rushing	15	10	Devin Singletary	23	252	3	FLORIDA ATLANT			
Rice O	wls		7	7	7	3	8	25	Passing	10	10	Greg Howell	13	74	1	Henry Bussey	4	132	1
									Penalty	1	3	Daniel Parr	2	16	0	Kalib Woods	3	25	0
									Rushing Attempts	42	45		_		-	Devin Singletary	3	11	0
			6				<i>,</i>		Yds Gained Rushing	344	188	RICE					-		-
st	10:24	RICE			-	•		Stehling (Tobola kick)	Yds Lost Rushing	8	29	Austin Walter	14	75	1	RICE			
	4:39	FAU	Singlet						NET YDS RUSHING	336	159	Tyler Stehling	17	47	0	Kylen Granson	7	87	1
	1:25	FAU			-	•		Driskel (Joseph kick)	NET YDS PASSING	321	281	Jowan Davis	8	29	0	Temi Alaka	3	70	0
nd	5:03	RICE	Ellerbe						Comp-Att-Int	16-26-0	20-33-2	Jonan Davis	0	27	Ŭ	Nate German	3	58	0
	0:53	FAU						ph kick)	TOTAL PLAYS-YDS	68-657	78-440	PASSING	C-A-I	YDS	TD		5	50	Ŭ
rd	6:52	FAU	Howell,					oh kick)	Fumbles-Lost	0-0	1-1	FLORIDA ATLAN				LEADING TACKLE	RS		
	2:13	RICE	Tobola		·		,		Penalties-Yards	13-122	6-61	Jason Driskel	15-23-0	317	2	FLORIDA ATLANT			
th	13:38	FAU						riskel (Joseph kick)	Punts-Avg	5-41.6	7-41.6	Daniel Parr	1-3-0		0	Azee Al-Shaair 9-3-			
	11:32	RICE						ot conversion to Au. Walter)	Punt Ret-Yds-TD	1-19-0	4-13-0	Damerran	150	-	0	Ocie Rose 9-1-10	12		
	10:30	FAU	Singlet	ary	66-y	/d ru	n (Jose	eph kick)	KO Ret-Yds-TD	4-93-0	1-28-0	RICE				Jalen Young 6-1-7			
									INT Ret-Yds-TD	2-31-0	0-0-0	Tyler Stehling	18-28-	1 254	1	Jacob Douglas 5-2-	.7		
									Possession Time	28:37	31:23	J.T. Granato	2-5-1	27	0	Jucob Douglus 5 2	,		
									Third Down Conv	3 of 12	6 of 15	J.I. Clanato	2-3-1	27	0	RICE			
									Fourth Down Conv	0 of 0	1 of 1					Destri White 8-0-8			
									Red Zone Scores-Att	3-5	4-5					Alex Lyons 5-3-8			
									Sacks-Yds	5-21	0-0					Cole Thomas 5-0-5			
									Field Goals	0-3	1-1								

RICE 22, CHARLOTTE 21 NOV. 12, 2016 • JERRY RICHARDSON STADIUM • CHARLOTTE, N.C.

The Rice football team rallied from a 21-0 deficit to claim a 22-21 Conference USA road victory over Charlotte Saturday afternoon in North Carolina.

Charlotte opened the day's scoring in the first quarter, moving 71 yards in eight plays. The 49ers then drove 75 yards late in the first quarter for another touchdown scored early in the second before an interception returned 41 yards for a touchdown. The 49ers made the right move by interfering with a long Rice pass attempt to Temi Alaka inside the 10-yard line, sacrificing the penalty yards at midfield before a Rice turnover on very next snap.



drive that made it 21-10 at the intermission.

Rice opportunistically converted a turnover into six points in the third quarter. Brandon Douglas forced a 49er fumble on punt return and Blain Padgett pounced on the ball inside the Charlotte red zone. On the next play Stehling dashed 17 yards around the left side into the endzone to make it a five-point game, 21-16.

The Blue & Gray took their first lead of the game with less than three minutes left in regulation. Stehling, with what seemed all 10 other Owls on the field and the sheer will of the entire team behind him, plunged into the endzone from a yard out to move in front 22-21. The defense held the rest of the way to improve to 2-8 on the season and 1-6 in Conference USA league play.

			SCORIN	IG SI	ли	MAR	Y		TEAM ST	ATISTICS			IND	IVIDUA	L STA	TISTICAL LEADERS			
										RICE	CHA	RUSHING	ATT	YDS	TD	RECEIVING	REC	YDS	т
			1	2		3	4	F	FIRST DOWNS	28	17	RICE				RICE			•
Rice C	Owls		0	10)	6	6	22	Rushing	9	9	Tyler Stehling	20	93	2	Zach Wright	12	111	(
Charlo	otte 49ers	5	7	14	1	0	0	21	Passing	18	6	Darik Dillard	11	33	0	Kylen Granson	11	90	(
									Penalty	1	2	Jackson Tyner	4	13	0	Temi Alaka	6	39	
									Rushing Attempts	42	36	Jueison ijnei			Ū			07	
			DI			(5		1 . 1 .	Yds Gained Rushing	160	191	CHARLOTTE				CHARLOTTE			
1st	6:57	CHA	Phillips						Yds Lost Rushing	19	33	Kalif Phillips	20	87	1	Austin Duke	5	34	0
2nd	13:19	CHA		· ·				n (Brewer kick)	NET YDS RUSHING	141	158	Hasaan Klugh	9	66	0	T.L. Ford II	3	21	C
	8:47	CHA					•	on return (Brewer kick)	NET YDS PASSING	292	105	Robert Washingto		13	0	Nate Mullen	2	13	C
	4:58	RICE	Tobola			-			Comp-Att-Int	36-52-2	13-27-0	nobere masningeo		15	Ū		2	15	
~ .	0:52	RICE						ling (Tobola kick)	TOTAL PLAYS-YDS	94-433	63-263	PASSING	C-A-I	YDS	TD	LEADING TACKLI	RS		
3rd	4:26	RICE		-	-			ng pass failed)	Fumbles-Lost	1-0	2-1	RICE	•			RICE			
4th	2:53	RICE	Stehlin	g 1-y	/d ru	un (S	tehlin	g pass failed)	Penalties-Yards	6-57	5-45	Tyler Stehling	35-49-	279	1	Emmanuel Ellerbe	e 11-5-1	6	
									Punts-Avg	6-36.7	7-38.9	J.T. Granato	1-3-1	13	0	Alex Lyons 5-3-8			
									Punt Ret-Yds-TD	1-1-0	2-9-0	5.11 Granato	151	15	Ū	Tabari McGaskey	4-1-5		
									KO Ret-Yds-TD	3-63-0	2-29-0	CHARLOTTE				labarmedusitey			
									INT Ret-Yds-TD	0-0-0	2-89-1	Hasaan Klugh	11-25-0) 94	1	CHARLOTTE			
									Possession Time	36:10	23:50	Matt Johnson	2-2-0		0	Ed Rolle 10-2-12			
									Third Down Conv	9 of 19	4 of 13	Mate Sonnison	220		0	Ben Deluca 11-0-1	1		
									Fourth Down Conv	2 of 3	1 of 2					Nick Cook 3-6-9			
									Red Zone Scores-Att	4-4	2-2					Nick COOK 5 0 5			
									Sacks-Yds	1-7	1-8								
									Field Goals	1-1	0-0								

RICE 44, UTEP 24 NOV. 19, 2016 • RICE STADIUM • HOUSTON, TEXAS

The future of Rice Football presented their outgoing seniors with the perfect going away present, packaging their most effective four quarters of the year into a 44-24 victory over UTEP on Senior Day at Rice Stadium on Saturday.

The win extended the Owls (3-8/2-6) winning streak on Senior Day to nine years and also allowed head coach David Bailiff to move past Ken Hatfield for second on the Rice coaching chart with his 56th win.

Redshirt freshman quarterback Jackson Tyner stepped into the void created by an injury to Tyler Stehling on the game's first series, weathered a potentially confidence crushing sack and fumble on his second snap and then expertly lead an balanced Owl attack that totaled 246 yards passing and 236 yards on the ground on their way to their highest point total against a C-USA foe since a 52-14 win over Louisiana Tech in 2013.

Looking to build on the momentum of a comeback win spurred by a standout effort by their senior quarterback last week at Charlotte, the Owls were suddenly faced with chasing a Senior Day win without Stehling, who was injured on a short run to the UTEP 40 on the game's first possession.

Enter Tyner, whose primary playing time had been in the "Wild Owl" package this season, as fellow redshirt freshman J.T. Granato had not practiced all week due to an illness.

On his second snap from scrimmage, Tyner had the ball stripped from his hands by UTEP's Gene Hopkins and picked up by Skye Hopkins who was tackled at the Rice 25 by Jowan Davis. But the Rice defense, itself flush from a suffocating performance at Charlotte, held to force a field goal.

Tyner and the Owls responded with a seven-play, 75 yard drive which ended with Austin Walter's nine yard touchdown run. UTEP blocked the extra point, but the three-point margin was as close as the Miners would be the rest of the day

Tyner found his footing in the second quarter, igniting a 28-point explosion by hitting on 9-10 passes for 105 yards. A short run by Davis on the Owls' first possession of the second extended the lead to 13-3 and on the their next possession, Tyner and Temi Akala combined for 65 yards on two plays, with each completing a pass to the other.

Alaka made a spectacular adjustment on a 41-yard throw by Tyner, then took a pitch on a reverse and found Tyner alone for a 24-yard touchdown.

Back to back sacks by Brian Womac and Parker Hanusa on the following series forced another punt and after Darik Dillard carried the ball five times to put the Owls in the red zone and Tyner rewarded the senior for his efforts by connecting with him on a nine-yard touchdown.

It was Dillard's 26th career touchdown allowing him to tie

Chase Clement for sixth on the Rice career list.

Tyner completed 18 of 25 passes for 196 yards and a pair of touchdowns in addition to his touchdown reception.

While Tyner stepped into Stehling's shoes and kept the Owls offense rolling, the linebackers Emmanuel Ellerbee and Alex Lyons spearheaded an effort that for the second straight week shackled one of the conference's top running backs. Ellerbee finished with 10 tackles, the sixth time this year he had reached double figures this season while Lyons added eight to increase his career total to 264.

Rice held UTEP to 63 yards on the ground, 115 under its average and bottled up the Miners Aaron Jones to just 75 yards on 14 carries, 44 of those yards coming after the outcome had been handily decided. Safety Destri White added to the defensive highlights by picking off a Ryan Metz pass and returning it 23 yards for a score to close out the second-quarter blitz.

Davis led the balanced ground attack, finishing with 84 yards to creep to 21 yards from joining Dillard in the 2,000 yard rushing club.

The Owls won for the 17th time in the last 19 home games in November or later and won the sixth straight over UTEP at Rice Stadium.

			SCORIN	G SU	мма	RY		TEAM ST	ATISTICS			IND	IVIDUA	L STA	TISTICAL LEADERS			
									UTEP	RICE	RUSHING	ATT	YDS	TD	RECEIVING	REC	YDS	TD
			1	2	3	4	F	FIRST DOWNS	13	27	UTEP				UTEP			
UTEP I	Miners		3	0	7	14	24	Rushing	3	15	Aaron Jones	5	51	1	Aaron Jones	5	51	1
Rice O	wls		6	28	7	3	44	Passing	9	10	Hayden Plinke	3	32	0	Hayden Plinke	3	32	0
								Penalty	1	2	Kavika Johnson	3	32	0	Kavika Johnson	3	32	0
	ING SUN							Rushing Attempts	18	44								
	9:10	UTEP	Matta	27.00	الحماط	امما		Yds Gained Rushing	78	255	RICE				RICE			
1st	9:10 6:03	RICE	Mattox				ala kick blackad)	Yds Lost Rushing	15	19	Jowan Davis	11	84	1	Kylen Granson	5	45	0
ام ما	12:59	RICE					ola kick blocked)	NET YDS RUSHING	169	246	Kylen Granson	4	41	0	Cameron Decell	4	53	1
2nd	9:23	RICE	Davis 1	/	•		laka (Tobola kick)	NET YDS PASSING	169	246	Samuel Stewart	7	40	0	Connor Cella	4	40	0
	9:25	RICE						Comp-Att-Int	19-34-1	21-28-1								
	1:51	RICE					ner (Tobola kick) return (Tobola kick)	TOTAL PLAYS-YDS	52-232	72-482	PASSING	C-A-I	YDS	TD	LEADING TACKLE	RS		
3rd	7:45	UTEP				•	letz (Mattox kick)	Fumbles-Lost	0-0	1-1	UTEP				UTEP			
510	7:45 5:50	RICE		· ·			yner (Tobola kick)	Penalties-Yards	5-51	3-17	Ryan Metz	19-34-1	169	2	Alvin Jones 11-5-1	5		
4th	13:04	RICE	Tobola		•		yner (Tobola Kick)	Punts-Avg	7-39.9	2-47.0					Dante Lovilette 5-4	l-9		
401	11:04	UTEP					letz (Mattox kick)	Punt Ret-Yds-TD	2-2-0	5-13-0	RICE				Devin Cockrell 4-3-	7		
	1:47	UTEP					goal return (Matton kick)	KO Ret-Yds-TD	4-51-0	1-22-0	Jackson Tyner	18-25-1	196	2	Dashone Smith 3-4	1-7		
	1.47	UTEP	beveny	ou-yu	DIOCKE	eu neiu	goal return (matton kick)	INT Ret-Yds-TD	1-0-0	1-23-1	Tyler Stehling	2-2-0	26	0	Kalon Beverly 1-6-2	7		
								Possession Time	25:58	34:02	Temi Alaka	1-1-0	24	1				
								Third Down Conv	3 of 12	4 of 10					RICE			
								Fourth Down Conv	0 of 1	0 of 0					Emmanuel Ellerbe	4-6-10		
								Red Zone Scores-Att	2-2	4-5					Alex Lyons 3-5-8			
								Sacks-Yds	2-17	2-15					J.T. Ibe 3-0-3			
								Field Goals	1-1	1-2					J.T. Blasingame 3-0	-3		
															Destri White 3-0-3			

STANFORD 41, RICE 17 NOV. 26, 2016 • STANFORD STADIUM • STANFORD, CALIF.



Jowan Davis scored twice but it was not enough as Rice dropped its season finale at 24th-ranked Stanford, 41-17.



Davis rushed 10 times for 49 yards. The senior closed his career with 2,028 rushing yards, moving into a tie for eighth-place on the school's career rushing record.

Keller Chryst rushed for a 62-yard touchdown on Stanford's third play of the game. The Cardinal then drove into the red zone its next two possessions. But the Owls stopped them both times to force field goals.

After a Stanford touchdown pushed the lead to 20-0, the Owls got on the board, driving 63 yards in a season-long 19 plays and finishing when Davis scored on fourth down from two yards out just before the half. However, Rice was called for holding and was forced to settle for a field goal. Rice was outgained 534-to-291 despite running 26 more plays.

The Cardinal opened the second half with a Christian McCaffery touchdown. Rice answered right back, driving 75 yards in 13 plays, capped off by a six-yard run by Davis. But, Stanford added two touchdowns late in the third quarter to put the game away.

The Owls close the season with a 3-9 record.

			SCORIN	G	SUN	има	RY			TEAM ST	ATISTICS			IND	IVIDUA		TISTICAL LEADERS			
											RICE	STAN	RUSHING	ATT	YDS	TD	RECEIVING	REC	YDS	TD
			1		2	3		4 F		FIRST DOWNS	21	19	RICE				RICE			
Rice C)wls		0		3	7		7 17		Rushing	14	13	Samuel Stewart	13	77	0	Connor Cella	5	56	0
Stanfo	ord Cardi	nal	13		7	21		0 41		Passing	6	6	Jowan Davis	10	49	1	Darik Dillard	2	28	0
										Penalty	1	0	Darik Dillard	4	36	0	Samuel Stewart	2	13	0
										Rushing Attempts	39	43	Burnebillara	·	50	Ū	Sumuerstewart	-	15	0
	ING SUI		<u> </u>							Yds Gained Rushing	198	398	STANFORD				STANFORD			
1st	12:17	STAN			-			opina kick)		Yds Lost Rushing	31	25	Christian McCaffree	/ 30	204	1	Michael Rector	3	30	1
	8:12	STAN	Ukropii			·		5		NET YDS RUSHING	167	373	Bryce Love	7	111	1	Francis Owusu	2	43	1
	0:08	STAN	Ukropi							NET YDS PASSING	124	161	Keller Chryst	6	49	1	Dalton Schultz	2	41	0
2nd	6:12	STAN				· ·		rom Chryst (L	Ikropina kick)	Comp-Att-Int	15-48-0	12-18-0	Relief Chiryst	0	77		Christian McCaffrey		23	1
	0:13	RICE	Fox 29-							TOTAL PLAYS-YDS	87-291	61-534	PASSING	C-A-I	YDS	TD	Christian McCanrey	2	25	
3rd	9:04	STAN				-		Ukropina kic	k)	Fumbles-Lost	0-0	0-0	RICE	C-A-1	105	10	LEADING TACKLER	s		
	5:00	RICE	Davis 6	-						Penalties-Yards	5-35	8-59	Jackson Tyner	10-37-0	68	0	RICE			
	3:34	STAN						pina kick)		Punts-Avg	9-37.1	4-33.5	J.T. Granato	5-11-0		0	Emmanuel Ellerbee	8-6-14		
	1:54	STAN			-	•		m Chryst (Uk	(ropina kick)	Punt Ret-Yds-TD	0-0-0	3-44-0	J.I. Granato	J-11-0	50	0	J.T. Blasingame 2-7-		r	
4th	1:17	RICE	Davis 3	-yc	d rui	n (Fo:	x ki	ck)		KO Ret-Yds-TD	2-44-0	3-28-0	STANFORD				Destri White 2-6-8	9		
										INT Ret-Yds-TD	0-0-0	0-0-0		11-16-0	154	2	Desti White 2-0-0			
										Possession Time	27:40	32:30	Ryan Burns	1-2-0	7	0	STANFORD			
										Third Down Conv	5 of 20	6 of 13	nyan burns	1-2-0	/	0	Dallas Love 2-5-7			
										Fourth Down Conv	4 of 5	1 of 1					Peter Kalambayi 3-3	6		
										Red Zone Scores-Att	3-3	3-4					Three with 5	-0		
										Sacks-Yds	3-21	3-26					Three with 5			
										Field Goals	1-1	2-2								
												~ ~ ~								

RICE FOOTBALL RECORDS

RUSHING	PAS	SING	TOTAL OFFENSE	RECEIVING
ATTEMPTS	ATTEMPTS	TOUCHDOWN COMPLETIONS	PLAYS (Rush/Pass)	RECEPTIONS
Game 42 Trevor Cobb	Game 66 Chase Clement vs. Tulsa	Game 6 Chase Clement vs. UTEP	Game 83 Chase Clement vs. Tulsa	Game 14 David Houser at Florida
vs. Iowa St. S 28, 1991	N 24, 2007	N 3, 2007	(14/58) N 24, 2007	N 20, 1976
Season 360 Trevor Cobb 1991	Season 508 Chase Clement 2007	6 Chase Clement vs. SMU	Season 652 Chase Clement 2007	Season 111 James Casey 2008
Career 1,091 Trevor Cobb 1989-92	Career 1,387 Chase Clement 2005-08	A 29, 2008	(144/508)	Career 292 Jarett Dillard 2005-08
		6 Chase Clement vs. USM	Career 1,857 Chase Clement 2005-08	
YARDS	COMPLETIONS	O 18, 2008	(470/1,387)	YARDS
Game 265 Dicky Maegle vs. Alabama	Game 40 Chase Clement vs. Tulsa	Season 44 Chase Clement 2008		Game 208 James Casey at Memphis
J 1, 1954	N 24, 2007	Career 99 Chase Clement 2005-08	YARDS	S 6, 2008
Season 1,692 Trevor Cobb 1991	Season 326 Chase Clement 2008		Game 601 Chase Clement vs. Tulsa	Season 1,329 James Casey 2008
Career 4,948 Trevor Cobb 1989-92	Career 832 Chase Clement 2005-08	INTERCEPTIONS THROWN	(60/541) N 24, 2007	Career 4,138 Jarett Dillard 2005-08
		Game 5 Joel Armstrong vs. Troy	Season 4,812 Chase Clement 2008	
YARDS PER CARRY	YARDS	D 23, 2006	(693/4,119)	TOUCHDOWNS
Game 24.1 Dicky Maegle vs. Alabama	Game 541 Chase Clement vs. Tulsa	Season 24 Randy Hertel 1977, 79	Career 11,526 Chase Clement 2005-08	Game 4 Jarett Dillard vs. N. Texas
J 1, 1954	N 24, 2007	Career 68 Randy Hertel 1977-80	(1,741/9,785)	S 27, 2008
Season 7.3 Dicky Maegle 1953	Season 4,119 Chase Clement 2008			Season 21 Jarett Dillard 2006
Career 6.6 Dicky Maegle 1952-54	Career 9,785 Chase Clement 2005-08	LONGEST PASS PLAY	TOUCHDOWNS	Career 60 Jarett Dillard 2005-08
		88 Driphus Jackson to	Game 8 Chase Clement vs. UTEP	
TOUCHDOWNS	COMPLETION PERCENTAGE	Sam McGuffie	(2/6) N 3, 2007	
*Game 4 Jeremy Eddington	Game 91.7 Josh LaRocca vs. Baylor	vs. Houston S 29, 2012	Season 56 Chase Clement 2008	
vs. E. Carolina N 20, 2010	N 12, 1994	Driphus Jackson to	(12/44)	
Season 14 Trevor Cobb 1991	Season 66.5 Chase Clement 2008	Jordan Taylor	Career 124 Chase Clement 2005-08	
Career 38 Trevor Cobb 1989-92	Career 60.0 Chase Clement 2005-08	vs. N. Texas O 25, 2014	(25/99)	

RICE FOOTBALL RECORDS

ALL-PURPOSE	SCORING	KIC	KING	PUNTING
YARDS	TOTAL POINTS	FIELD GOALS MADE	PATs MADE	ATTEMPTS
TOTAL Yards (Rush/Pass/Return)	Game 36 Griff Vance vs. SMU (6 TDs) N 17, 1916	*Game 5 Chris Boswell vs. SMU N 17, 2012	Game 11 Clark Fangmeier vs. NT S 27, 2008	*Game 12 Bobby Schrader vs. Houston D 2, 1989
Game 295 Trevor Cobb vs. Iowa State	Season 126 Jarett Dillard 2006	Season 23 Chris Boswell 2012	Season 73 Clark Fangmeier 2008	Season 86 Steve Gleaves 1977
(240/39/16) S 28, 1991	Career 360 Jarett Dillard 2005-08	Career 65 Chris Boswell 2010-13		Career 287 Dale Walters 1980-83
Season 1,844 Trevor Cobb (1692/136/16) 1991	TOUCHDOWNS			YARDS
Career 6,512 Trevor Cobb		FIELD GOALS ATTEMPTED	PATs ATTEMPTED	
(4948/892/672) 1989-92	Game 6 Griff Vance vs. SMU	Season 27 Mark Williams 1972	Season 73 Clark Fangmeier 2008	Season 3,452 Dale Walters 1983
(4940/092/072) 1909-92	N 17, 1916	Career 67 Chris Boswell 2010-13	Career 181 Clark Fangmeier 2006-09	Career 11,242 Dale Walters 1980-83
	Season 21 Jarett Dillard 2006			
TOTAL PLAYS	Career 60 Jarett Dillard 2005-08	FIELD GOAL PERCENTAGE		AVERAGE
Game 47 Trevor Cobb vs. Iowa State		Season 88.9 Derek Crabtree 1999		Game 52.4 Jared Scruggs vs. Tulsa
(42/0/5) S 28, 1991		(8-9)		N 8, 2003
Season 375 Trevor Cobb		Career 81.8 Derek Crabtree		Season 45.98 Kyle Martens 2010
(360/14/1) 1991		(27-33) 1998-01		Career 43.0 Kyle Martens 2008-11
Career 1,223 Trevor Cobb				· · · · · · · · · · · · · · · · · · ·
(1,091/94/38) 1989-92		LONGEST FIELD GOAL		LONGEST PUNT
		Game 57 James Hamrick at Texas Tech		Game 84 Dale Walters vs. Arkansas
		0 19, 1985		O 31, 1981
		Chris Boswell at LA Tech		
		S 15, 2012		
				1

PUNT R	ETURNS		TEAM OFFENSIVE RECORDS											
PUNT RETURNS		TOTAL OFFER	NSE YARDAG	E	NET RUSH	NG YARDS		FEWEST TUR	NOVERS (Fumbles/INTs)	FEWEST INT	ERCEPTION	s		
Game 8 Ho	rton Nesrsta at UCLA	Game 733	at LA Tech	N 27, 2003	Game 672	2 at La Tech	N 27, 2003	Season 12 (4,	/8) 2014	Season 2		1998		
	O 11, 1952	Season 6,122		2008	Season 3,8	00 2003		14 (9,	/5) 1996	2		2015		
Mario Hull	vs. Memphis							14 (1	2/2) 1998					
	O 8, 2011	FIRST DOWN	IS		YARDS PER	CARRY (Att/	Yds)	14 (8,	/6) 2001	MOST PENA	LTIES			
Season 44 Ho	rton Nesrsta 1952	Game 38	vs. Tulsa	N 24, 2007	Game 8.3	at New Me	xico 0 5, 2006			Game 16	at Texas Tec	h 0 17, 1981		
Career 81 Hu	ey Keeney 1945-48	Season 337		2008	(58	/481)		FEWEST FUN	ABLES LOST	Season 81		1984		
					Season 5.5	(687/3800)	2003	*Season 4	2014					
PUNT RETURN YA	RDS	MOST RUSH	ING ATTEMP	TS				7	2006	MOST PENA	LTY YARDS			
Game 142 Rex	Procter vs. New Mexico	Game 89	at La Tech	N 27, 2003	PASSING C	OMPLETIONS				Game 146	vs. Baylor	N 17, 1984		
	O 8, 1949	Season 752		2001	Game 40	vs. Tulsa	N 24, 2007	MOST FUMB	LES	Season 720		1987		
Season 536 Ho	rton Nesrsta 1952				Season 339	2008		Game 9	vs. Pittsburgh N 3, 1951					
Career 893 Ho	rton Nesrsta 1951-53	FEWEST RUS	HING ATTEN	APTS				Season 46	1951	FEWEST PEN	IALTY YARD	S		
		Game 12	vs. Baylor	N 13, 1976	PASSING A	TTEMPTS				Season 258		1961		
LONGEST PUNT R	ETURN	Season 305		1976	Game 66	vs. Tulsa	N 24, 2007	MOST FUMB	LES LOST					
Game 92 Fre	ed Jacobs vs. TCU	-			Season 526	5	2007	Game 7	vs. Pittsburgh N 3, 1951	CONSECUTIV	/E VICTORIE	S		
	N 21, 1942							Season 27	1951	Overall 12		1949-50		
POINTS					NET PASSI	NG YARDS				C-USA 7		2006-07		
Game 146 vs.	SMU N 17, 1916				Game 541	vs. Tulsa	N 24, 2007	MOST INTER	CEPTIONS					
Season 537	2008				Season 4,2	54	2008	*Game 6	at Texas A&M	CONSECUTIV	/E LOSSES			
									O 23, 1982	Overall 18		1987-88		
PLAYS					TOUCHDO	VN PASSES		Season 31	1977	C-USA 6		2016		
Game 104 vs.	Tulsa N 24, 2007				*Game 6	vs. Prairie V	iew O 22, 2016							
Season 1026	2012				Season 48		2008							

DEFENSE	KICK RETURNS	TEA	M DEFENSIVE RECO	RDS
TACKLES	KICKOFF RETURNS	FEWEST POINTS ALLOWED	FEWEST PASSING YARDS	MOST FUMBLES FORCED
Season 196 Robert Williamson 1980	Game 11 Trevor Cobb vs. Houston	*Game 0 vs. UNLV S 2, 1995	*Game 0 vs. SMU O 20, 1973	Game 11 vs. Arkansas N 5, 1949
Career 367 O.J. Brigance 1987-90	D 2, 1989	Season 62 (Since 1937) 1946	Season 637 1946	Season 42 1978
	Season 41 Ja'Corey Shepherd 2008			
SACKS	Career 109 Michael Perry 1995-98	MOST POINTS ALLOWED	MOST PASSING YARDS	MOST FUMBLES RECOVERED
Season 12 Brandon Green 2001		Game 81 at Austin College N 28, 1912	Game 654 at Houston N 28, 1992	*Game 6 vs. TCU N 25, 1950
Career 24 Brandon Green 1999-02	KICKOFF RETURN YARDS	Season 517 2009	Season 3,749 2007	Season 33 1978
Scott Solomon 2007-11	Game 261 Charles Ross at Tulane			
	N 13, 2010	TOTAL DEFENSE (Fewest Yards)	MOST TOUCHDOWN PASSES	FEWEST FUMBLES RECOVERED
TACKLES FOR LOSS (Includes Sacks)	Season 885 Ja'Corey Shepherd 2008	Game 81 vs. Southwestern O 5, 1946	Game 9 at Houston O 27, 2011	Season 5 2005
Season 21 Brandon Green 2001	Career 2,366 Michael Perry 1995-98	Season 1,670 1946	Season 37 2007	
Career 46 Larry Izzo 1992-95				
	LONGEST KICKOFF RETURN	TOTAL DEFENSE (Most Yards)	MOST INTERCEPTIONS	
INTERCEPTIONS	*Game 99 James Sykes vs. Montana	Game 793 at Baylor S 26, 2015	Game 9 vs. Sam Houston O 4, 1941	
*Game 3 Dan Dawson vs. Hawai'i	O 22, 1973	Season 6,130 2007	Season 24 1953	
O 21, 2000				
Season 7 Dan Dawson 7		FEWEST RUSHING YARDS		
Career 15 Bruce Henley 1971-73		Game 0 vs. Tulane N 3, 2012		
		Season 1,264 1953		
INTERCEPTION RETURN YARDS				
Game 113 Dan Dawson vs. SMU		MOST RUSHING YARDS		
N 4, 2000		Game 526 at Texas A&M 0 23, 1976		
Season 206 Dan Dawson 2000		Season 3,644 1978		
Career 352 Dan Dawson 1998-01				
*Denotes last time				*Denotes last time

FEWEST POINTS		NTS SCORED			OTAL PL	AYS		OFFENSIVE	_		ST DOWNS
ALLOWED	SEASON			EAS		2012		YARDS	SI	EASON	2000
SEASON	<u>1 537</u> 3 415		$\frac{1}{2}$		1,046 1,026	2013 2012	SE/	EASON	$\frac{1}{2}$	<u>337</u> 306	<u>2008</u> 2012
1 14 1913	4 414		3		965	2008	1	6,122 2008	. 3	302	2012
2 28 1920	5 377	2007	4		946	2001	2	5,678 2013	. 4	279	2007
3 42 1917	6 374		5	ç	923	2014	3	5,556 2012	5	273	2015
4 44 1934	7 350		6	ç	909	2007	4	5,190 2014	6	261	2016
5 53 1916	350	2006	7	ç	905	2015	5	4,848 2007	. 7	260	2001
	9 344	2010	8	8	895	2016	6	4,843 2001	. 8	254	2006
SEASON SINCE 1937	10 343	2003	9	8	873	2006	7	4,828 2015	. 9	252	2014
1 62 1946			10	3 0	859	2009	8	4,486 2006	10) 247	2003
2 72 1960	GAME						9	4,764 2003	. -		
3 73 1940	1 146	SMU N 17, 1916	GA	АМІ	E		10	4,618 2016	G	AME	
4 74 1942	2 77	North Texas S 27, 2008	1	1	104 Tulsa	N 24, 2007			1	38	vs. Tulsa N 24, 2007
74 1947	3 65	Prairie View A&M O 22, 2016	2	1	100 at San Jose Sta	ate 02,2004	GA	AME	2	35	at Louisiana Tech N 27, 2003
	4 63	at San Jose State O 2, 2004			North Texas	S 24, 2016	1	733 at Louisiana Tech N 27, 2003	.	35	vs. Marshall S 22, 2012
GAME	5 62	ECU 2010	4	ç	98 Texas Tech	O 15, 1988	2	700 vs. Tulsa N 24, 2007	.	35	vs. Louisiana Tech N16, 2013
Rice has recorded 125 shutouts in its	6 59	Tulsa N 10, 2001	5	ç	94 at La. Tech	N 27, 2003	3	671 vs. UTEP N 5, 2011	. 4	33	at San Jose State 0 2, 2004
football history, the last coming on Sept.	7 57	Galveston AAF S 23, 1944		ç	94 at Charlotte	N 12, 2016	4	653 vs. Tulsa N 10, 2001	5	32	vs. Texas Tech O 15, 1988
2, 1995, against UNLV (38-0).	8 56	Six Times				,	5	647 vs. Marshall S 22, 2012	.	32	at Northwestern S 20, 1997
2, 1999, against on 24 (30 0).		Last: Houston N 29, 2008							-		
		···· · ··· · · · · · · · · · · · · · ·									
							1				

ATTEMPTS	R	USHING YA	RDS	Y	ARDS PER C	ARRY	P/	ASS	5 COMPL	ETIONS	P	ASS	SING ATT	EMPTS
	SEAS	ON		SE/	ASON (ATT/YDS)		SE/	SON			SE	ASON		
2001	1	3,800	2003	1	5.5 (687/3800)	2003	1	339		2008	1	526		2007
2013	2	3,660	1997	2	5.30 (690/3660)	1997	2	311		2007	2	516		2008
1997	3	3,375	2001	3	5.27 (637/3359)	1996	3	270		1976	3	504		1976
2004	4	3,372	2004	4	5.0 (538/2735)	1953	4	248		2006	4	435		2006
2003	5	3,359	1996	5	4.9 (688/3372)	2004		248		2009	5	417		1984
1996	6	3,183	2013	6	4.6 (699/3183)	2013	6	241		2016	6	412		2016
1999	7	2,835	1999	7	4.496 (606/2725)	2002	7	236		2012	7	408		1977
1998	8	2,829	1998	8	4.488 (752/3375)	2001	8	222		2011	8	405		1989
2000	9	2,735	1953	9	4.462 (634/2829)	1998	9	218		2010	9	401		2012
2012	10	2,725	2002	10	4.457 (475/2117)	1987	10	216		1989	10	384		2011
	GAM	E		GA	ME (ATT/YDS)		GA	ME			GA	ME		
siana Tech N 27, 2003	1	672 at Louisiana Tecl	n N 27, 2003	1	8.3 at New Mexico	O 5, 1996	1	40	vs. Tulsa	N 24, 2007	1	66	vs. Tulsa	N 24, 2007
Jose State O 2, 2004	2	570 at San Jose State	e O 2, 2004		(58/481)		2	36	Charlotte	N 12, 2016	2	61	at Texas A&M	O 23, 1976
se State 0 6, 2001	3	505 vs. Arkansas	N 7, 1953	2	7.5 at Louisiana Tech	n N 27, 2003	3	35	vs. Troy	D 23, 2006	3	58	vs. UTEP	N 3, 2007
Jose State O 16, 1999	4	498 vs. Tulsa	N 10, 2001		(89/672)			35	vs. UTEP	N 3, 2007	4	57	vs. Texas	O 2, 1976
thwestern S 20, 1997	5	496 vs. Utah	N 2, 1996	3	7.4 vs. Wagner	S 5, 2015		35	vs. Tulane	N 17, 2007				
U 0 9, 2004		496 vs. SMU	O 9, 2004		(54/401)									
I				4	7.3 vs. Nevada	N 1, 2003								
					(53/387)									
		ΑΤΤΓΛΛΟΤΟ		5	7.1 vs. Utah	N 2, 1996								
WEDI KUSHII	DV	ALLEMPIS			(70/496)									
1	GAM	E		6	7.0 vs. UTEP	N 22, 2003								
1976	1	12 vs. Baylor	N 13, 1976		(64/450)									
i	2001 2013 1997 2004 2003 1996 1999 1998 2000 2012 isiana Tech N 27, 2003 Jose State 0 2, 2004 ise State 0 6, 2001 n Jose State 0 16, 1999 thwestern \$ 20, 1997 U 0 9, 2004	2001 1 2013 2 1997 3 2004 4 2003 5 1997 3 2004 4 2003 5 1996 6 1998 8 2000 9 2012 10 isiana Tech N 27, 2003 Jose State 0 2, 2004 2 2 ise State 0 6, 2001 1 Jose State 0 16, 1999 4 5 U 0 9, 2004	2001 SEASON 2013 3,800 2013 3,660 1997 3,375 2004 4,3,372 2003 5,3,359 1996 6,3,183 1999 7,2,835 1998 2,829 2000 2,735 2012 10,2,725 isiana Tech N 27, 2003 6672 at Louisiana Tech Jose State 0,2,004 505 vs. Arkansas 1 Jose State 0,2,004 505 vs. Arkansas 4 498 vs. Tulsa 505 vs. SMU SWEST RUSHING ATTEMPTS GAME	SEASON 2001 3,800 2003 2013 3,660 1997 3,375 2001 4,3,372 2004 2003 5,3,359 1996 6,3,183 2013 1999 1999 7,2,835 1999 1998 9,2,735 1953 2000 2012 10,2,725 2002 2002 2002 2002 isiana Tech N 27, 2003 10,2,725 2002 2002 2002 2002 2004 3,555 1953 10,2,725 2002 2004 3,555 5,55 1953 10,2,725 2002 2004 3,555 vs. Arkansas N,7, 1953 1,953 1,955 1,953 1,955 1,953 1,955 1,955 1,953 1,956 1,996 4,986 vs. Tulsa N 10, 2001 5,496 vs. SMU 0,9,2004 2,496 vs. SMU 0,9,2004 2,496 vs. SMU 0,9,2004 3,496 vs. SMU 0,9,2004 3,496 vs. SMU 0,9,2004 3,496 <	2001 SEASON SE/ 2013 1 3,800 2003 1 2013 2 3,660 1997 2 1997 3,375 2001 3 2004 4 3,372 2004 4 2003 5 3,359 1996 5 1996 6 3,183 2013 6 7 2,835 1999 7 8 10 2,725 1002 10 2,725 2002 10 2,725 2004 1 2 1 10 2,725 2002 10 1 2 10 2,725 2002 10 1 2 10 2,725 2002 10 2 1 10 2,725 2002 10 2 1 10.58 State 0 6,2001 3 505 vs. Arkansas N 7, 1953 3 10 0 9,2004 <	SEASON SEASON 2001 3,800 2003 1 3,800 2003 2 3,660 1997 3 3,375 2001 4 3,372 2004 5 3,359 1996 6 3,183 2013 7 2,835 1999 8 2,829 1998 9 2,735 1953 10 2,725 2002 2012 1 672 at Louisiana Tech N 27, 2003 1 672 at Louisiana Tech N 27, 2003 505 vs. Arkansas 10 2,725 2002 10 4.457 (475/2117) GAME 1 672 at Louisiana Tech N 27, 2003 1 8.3 at New Mexico 10 Jose State 0 2, 2004 505 vs. Arkansas N 7, 1953 1 8.4482 (752/3375) 9 4.462 (634/2829) 10 4.457 (475/2117) 1 8.3 at New Mexico 10/se State <td>SEASON SEASON 2001 3,800 2003 2013 3,660 1997 3,375 2001 4 3,372 2003 5 3,359 1996 4 3,372 2004 5 2003 5 3,359 1996 6 3,183 2013 5 4.9 (688/3372) 2004 1 9999 2,835 1999 5 4.9 (688/3372) 2002 1 0.2,725 1993 2,735 1953 5 4.496 (606/2725) 2002 1 672 at Louisiana Tech N 27, 2003 9 2,735 1953 10 4.457 (475/2117) 1987 1 672 at Louisiana Tech N 27, 2003 2 7.5 at Louisiana Tech N 27, 2003 10 4.498 vs. Tulsa N 10, 2001 5 4.998 vs. Tulsa N 10, 2001 5 (58/481) 2 7.5 at Louisiana Tech N 27, 2003 (89/672) 1 0.9, 2004 4.996 vs. SMU</td> <td>SEASON SEASON 2001 3,800 2003 2 3,660 1997 3 3,375 2001 2 3,660 1997 3 3,375 2001 4 3,372 2004 5 3,359 1996 6 3,183 2013 7 2,835 1999 8 2,829 1998 9 2,735 1953 10 2,725 2002 8 4,488 (752/3375) 2001 9 4,452 (634/2829) 1998 9 2,735 1953 10 2,725 2002 8 4,488 (752/3375) 2001 10 2,725 2002 10 2,725 2002 10 4,498 vs. Tulsa N 10,2001 5 505 vs. Arkansas N 7,1953 4 498 vs. SMU 0 9,2004 10 2 7.5 at Lou</td> <td>SEASON SEASON Season<</td> <td>SEASON SEASON 2001 3,800 2003 2013 3,660 1997 3,375 2001 4 3,372 2004 5 3,359 1996 5 3,359 1996 6 3,183 2013 7 2,835 1999 8 2,829 1998 9 2,735 1953 10 2,725 2002 2 570 at San Jose State 0,2,2004 3 505 vs. Arkansas N.7, 2003 2 570 at San Jose State 0,2,2004 3 505 vs. Arkansas N.7, 2003 1 627 at Louisiana Tech N.2, 2003 2 570 at San Jose State 0,2,2004 3 505 vs. Arkansas N.7, 1923 1 498 vs. Tulsa 10 216 3 498 vs. SMU 0,9,2004 35</td> <td>SEASON SEASON Season<</td> <td>2001 SEASON SEASON (ATT/YDS) SEASON <th< td=""><td>SEASON SEASON Season<</td><td>SEASON SEASON SEASON<</td></th<></td>	SEASON SEASON 2001 3,800 2003 2013 3,660 1997 3,375 2001 4 3,372 2003 5 3,359 1996 4 3,372 2004 5 2003 5 3,359 1996 6 3,183 2013 5 4.9 (688/3372) 2004 1 9999 2,835 1999 5 4.9 (688/3372) 2002 1 0.2,725 1993 2,735 1953 5 4.496 (606/2725) 2002 1 672 at Louisiana Tech N 27, 2003 9 2,735 1953 10 4.457 (475/2117) 1987 1 672 at Louisiana Tech N 27, 2003 2 7.5 at Louisiana Tech N 27, 2003 10 4.498 vs. Tulsa N 10, 2001 5 4.998 vs. Tulsa N 10, 2001 5 (58/481) 2 7.5 at Louisiana Tech N 27, 2003 (89/672) 1 0.9, 2004 4.996 vs. SMU	SEASON SEASON 2001 3,800 2003 2 3,660 1997 3 3,375 2001 2 3,660 1997 3 3,375 2001 4 3,372 2004 5 3,359 1996 6 3,183 2013 7 2,835 1999 8 2,829 1998 9 2,735 1953 10 2,725 2002 8 4,488 (752/3375) 2001 9 4,452 (634/2829) 1998 9 2,735 1953 10 2,725 2002 8 4,488 (752/3375) 2001 10 2,725 2002 10 2,725 2002 10 4,498 vs. Tulsa N 10,2001 5 505 vs. Arkansas N 7,1953 4 498 vs. SMU 0 9,2004 10 2 7.5 at Lou	SEASON Season<	SEASON SEASON 2001 3,800 2003 2013 3,660 1997 3,375 2001 4 3,372 2004 5 3,359 1996 5 3,359 1996 6 3,183 2013 7 2,835 1999 8 2,829 1998 9 2,735 1953 10 2,725 2002 2 570 at San Jose State 0,2,2004 3 505 vs. Arkansas N.7, 2003 2 570 at San Jose State 0,2,2004 3 505 vs. Arkansas N.7, 2003 1 627 at Louisiana Tech N.2, 2003 2 570 at San Jose State 0,2,2004 3 505 vs. Arkansas N.7, 1923 1 498 vs. Tulsa 10 216 3 498 vs. SMU 0,9,2004 35	SEASON Season<	2001 SEASON SEASON (ATT/YDS) SEASON Season <th< td=""><td>SEASON SEASON Season<</td><td>SEASON SEASON SEASON<</td></th<>	SEASON Season<	SEASON SEASON<

134 · RICE FOOTBALL · TEAM PERFORMANCE LISTS

NET PASSING YARDS	GAME			GAMI	E		FFWF	ST FUMBL	FS LOST	N	105	T FUMBLE	S LOST
SEASON	1 6	vs. UTEP	N 3, 2007	1 (5 vs. Houston	N 28, 1981	SEASO				ASON		
1 4,254 2008	6	vs. SMU	A 29, 2008		6 at Texas A&N	O 23, 1982	1 4	-	2014	1	27		1951
2 3,517 2007	6	vs. North Texas	S 27, 2008				2 7		1960	2	25		1978
3 3,357 1976	6	vs. Southern Mis		EEV	VEST INTS	ΔΕΒ ΥΤΙ	7		2006	-			
4 3,009 2014	6	vs. Houston	N 29, 2008	SEAS		TIO (INT/ATT)	4 8		1992.	GA	ME		
5 2,933 2012	6	vs. Prairie View	O 22 2016		0125 (5/401)		8		2001	1	7	vs. Pittsburgh	N 3, 1951
6 2,783 2006					, ,	2012 2008	8		2016	2	6	vs. Cincinnati	S 21, 1974
7 2,691 2015	FFWFS	ST INTERCE	PTIONS		0135 (7/516)					3	5	vs. Texas Tech	O 18, 1980
8 2,582 2016	SEASON				0182 (7/384)	2011					5	vs. Texas A&M	O 23, 1993
9 2,581 2010			1998		0193 (3/155)	2000	N	OST FUM	BLES		5	at Houston	S 4, 1999
10 2,550 1984	$\frac{1}{2}$ $\frac{2}{3}$		2000		0194 (2/103)	1998	SEASO	N		-		utriouston	0 1, 1999
10 2,550	$\frac{2}{3}$ 5		1996		0227 (8/352)	2014	1 46		1951				
GAME			1990	/	0241 (9/373)	2015	2 39		1971		M	DST PENA	LTIES
1 541 Tulsa N 24, 2007	5		2012							SE	ASON		
	$\frac{5}{5}$			FEW	VEST TURN	OVERS	GAME			1	84		2015
	5 6		2001	SEAS	ON TOTAL	Fumbles/INT)	1 9	vs. Pittsburgh	N 3, 1951	2	81		1984
TOUCHDOWN PASSES					12 (4/8)	2014	2 8	vs. Cincinnati	S 21, 1974		81		1988
SEASON	MOST	INTERCEF	PTIONS		14 (9/5)	1996	8	at Houston	S 4, 1999				
1 48 2008	SEASON				14 (12/2)	1998	4 7	at SMU	N 5, 1983	GA	ME		
2 29 2006	1 31		1977		14 (8/6)	2001				1	16	at Texas Tech	O 17, 1981
29 2007	$\frac{1}{2}$ 30		1971		17 (10/7)	1997				2	13	at TCU	O 9, 1976
4 25 2014	3 28		1986		16 (7/9)	2008					13	vs. Baylor	N 17, 1984
5 21 1976	$\frac{3}{4}$ 27		1979		18 (4 times) last (1						13	at UL-Lafavette	S 24, 1988
21 1981	5 25		1962	'		2010							,
	<u> </u>		1902										

MOST PENALTY YARDS		FE	EWEST PU	NTS	MOST	I PUNT R	ETURNS	KICKOFF RE	TURN YDS.		WINS	
SEASON	SE	ASON			SEASON			SEASON		1	10	1948-4
1 752 2015	1	40		2004	1 53		1953	1 1,723	2010			
2 720 1987	2	42		1960				2 1,653	2009	WAC	WINS	
3 703 1984	3	45		1997	GAME			3 1,278	1987	1	5	199
					1 9	at UCLA	O 11, 1952	5 1,223	2007		5	200
GAME	GA	ME						5 1,182	1986			
1 146 vs. Baylor N 17, 1984	1	0	vs. San Jose Sta	ate O 16, 1999		-	NINDC	1,182	2008	C-US	A WINS	
2 144 at TCU 0 9, 1976	2	1	at TCU	O 9, 1982		T RETUR	<u>N YUS.</u>			1	7	2006-0
3 128 at Texas Tech 0 17, 1981					SEASON			GAME		2	5	200
		-			1 604		1946	1 344 at Tulane	N 13, 2010			
		<u> </u>	<u>NOST PUR</u>	NTS				2 223 vs. Navy	O 8, 2009	OVE	RALL LOSSES	
FEWEST PENALTY YDS.	SE	ASON			GAME			3 221 vs. Baylor		1	18	1987-8
SEASON	1	89		1951	1 164	vs. Southwest	tern O 5, 1946	4 215 at UAB	S 5, 2009	2	15	1981-8
1 258 1961	2	87		1977					se State O 2, 2004	3	14	200
2 264 1965	3	86		1973					Se State 0 2, 2004			
3 292 1966						Т КІСКО	FF KEI.			swc	LOSSES	
	GA	ME			SEASON			STRE	AKS	1	26	1981-8
	1	12	at TCU	N 24, 1951	1 77		2009	OVERALL WIN STR	EAK			
MOST FIELD GOALS		12	vs. LSU	O 4, 1952	77		2010	1 12	1949-50	WAC	LOSSES	
		12	vs. LSU	S 27, 1969	3 70		1987	$\frac{1}{2}$ 8	1916-17		6	1999-200
SEASON		12	at Texas	O 25, 1969				$\frac{2}{3}$ 7	1919-20	<u>·</u>	•	
1 23 2012		12	at TCU	0 9, 1976	GAME			7	1919 20	C-US	A LOSSES	
2 17 1985		12	vs. Houston	D 2, 1970	1 11	vs. Houston	D 2, 1989	7	1953-54		5 (four time	es) last 201
		12	vs. Houston	D 2, 1969	11	at Houston	N 28, 1992	7	2008	'	5 (IOUI LIIIIE	201
GAME							.,		2008			
1 5 vs. SMU N 17, 2012												

MOST POINTS ALLOWED	FEWEST PLAYS ALLOWED	FEWEST YARDS ALLOWED	FEWEST FIRST DOWNS	FEWEST RUSHING ATT.
SEASON	SEASON	SEASON	SEASON	SEASON
<u>1 517 2009</u>	<u>1 528 1948</u>	<u>1 1,670 1946</u>	<u>1 88 1948</u>	<u>1 351 1999</u>
2 515 2007	<u>2 548 1960</u>		<u>2 117 1960</u>	<u>2 357 1941</u>
3 462 2010		GAME	<u>3 126 1963</u>	<u>3 385 1960</u>
4 458 1977	GAME	1 81 vs. Southwestern 0 5, 1946		
5 448 2016	1 42 vs. Southwestern O 5, 1946		GAME	GAME
<u>6 447 2005</u>	2 43 at Houston S 4, 1999		1 0 vs. Austin College O 19, 1917	<u>1 11 vs. Houston N 16, 1991</u>
7 433 2008		MOST YARDS ALLOWED	2 4 vs. Southwestern 0 5, 1946	2 13 vs. Hawai'i S 18, 2004
8 432 2006	MOST PLAYS ALLOWED	SEASON	4 vs. Sam Houston St.S 25, 1948	<u>3 15 at Hawai'i O 9, 1999</u>
9 430 2015		1 6,130 2007		
10 427 1987	SEASON	2 6,054 2016		MOST RUSHING ATT.
	<u>1 957 2013</u>	3 5,879 2008	MOST FIRST DOWNS	SEASON
GAME	2 939 2007	4 5,568 2009	SEASON	1 701 1977
1 81 at Austin College N 28, 1912	939 2008	5 5,545 2011	1 307 2008	2 696 1979
2 77 at LSU S 24, 1977	<u>3 910 1977</u> 4 898 1976		2 289 2007	3 692 1976
3 76 at La Tech N 29, 2014	4 898 1976 5 884 2012	GAME	3 283 1978	4 668 1974
4 72 at Texas O 1, 1977	<u>5 884 2012</u>	1 793 at Baylor S 26, 2015	4 273 2015	5 667 1973
5 73 at Houston N 28, 2009	GAME	2 777 at Houston N 28, 1992	273 2009	667 1978
73 at Houston 0 27, 2011		3 748 at Houston 0 13, 1907	6 272 2003	
7 70 at Ohio State S 7, 1996	1 107 vs. Arkansas O 31, 1981	4 735 at Louisiana Tech O 29, 2016	7 271 1979	GAME
70 at San Jose State O 2, 2004	2 103 vs. Baylor N 13, 1976	5 702 at So Miss 0 1, 2016		<u>1 86 vs. Houston D 1, 1979</u>
70 at Baylor S 26, 2015			GAME	2 81 vs. Arkansas O 31, 1981
10 66 at Oklahoma S 23, 1978			1 35 vs. Houston D 1, 1979	81 at Texas 0 23, 1971
			35 at Houston N 28, 1992	<u>4 80 vs. SMU O 20, 1973</u>
			3 34 vs. Arkansas O 31, 1981	80 vs. Navy O 10, 2009

MOST INTERCEPTIONS	GAME	[OPPONENT RECORDS	
SEASON	1 11 vs. Arkansas N 5, 1949 2 10 vs. Baylor N 29, 1975			MOST FIELD COALS
<u>1 24 1953</u>	10 vs. Texas Tech 0 18, 1980	MOST PENALTIES	MOST PENALTY YARDS	MOST FIELD GOALS
<u>2 20 1958</u>		SEASON	SEASON	GAME
<u>3 19 1970</u>		1 110 2006	1 940 1981	1 5 vs. Tulane S 10, 1994
	FEWEST FUMBLES FORCED	2 97 1983	940 1983	<u> </u>
GAME	SEASON	<u>3 96 1981</u>	<u>3 880 2007</u>	
1 9 vs. Sam Houston St.O 4, 1941	1 9 2015			MOST PUNTS
	2 11 2005	GAME	GAME	SEASON
FEWEST INTERCEPTIONS	3 13 2000	<u>1 22 vs. TCU 0 8, 1977</u>	1 183 vs. Texas Tech S 15, 2007	1 102 1941
SEASON	4 14 1997	2 19 vs. Texas S 16, 2006	2 181 vs. Houston N 28, 1992	
		3 17 vs. Texas S 16, 1978	<u>3 174 vs. TCU 08, 1977</u>	GAME
$\frac{1}{2}$ 2015		17 at Texas A&M O 27, 1984		1 14 at Arkansas N 9, 1946
<u>2 3 1988</u>	MOST FUMBLES RECOVERED		FEWEST PENALTY	14 vs. Texas Tech S 27, 1952
3 5 1979	SEASON	FEWEST PENALTIES	_	
5 1994	<u>1 33 1978</u>	SEASON	YARDS	
52016_	2 22 1949	1 43 1961	SEASON	FEWEST PUNTS
	22 1951	43 1966	1 392 1966	SEASON
MOST FUMBLES FORCED	22 1954	43 1968	2 400 1961	<u>1 28 1978</u>
SEASON			3 410 1963	GAME
1 42 1978	GAME			1 0 vs. Houston D 1, 1979
$\frac{1}{2}$ 41 1972	1 6 vs. TCU N 25, 1950			0 vs. Texas 01, 1988
41 1977	6 vs. LSU O 4, 1952			
	6 vs. LSU S 28, 1974			
	6 vs. Northwestern S 14, 1991			
	1	I		

		OPPONENT RECORDS	
LOWEST PUNTING	GAME		VEST KICKOFF FEWEST KO RETURN
AVERAGE	1 57.0 vs. SMU N 8, 1980 2 51.5 vs. Arkansas O 31, 1981	2 7 at Texas Tech O 19, 1985	RETURNS YARDS
SEASON	3 51.2 vs. Arkansas N 8, 1975	FEWEST PUNT	SEASON
<u>1 33.9 1954</u> 2 34.5 1955	51.2 at Air Force S 21, 1985	1 10	1974 1 344 198 1983 2 406 197
<u>2 34.3 1933</u> 3 35.6 1970	FEWEST PUNT RETURNS	$\frac{\textbf{RETURN YARDS}}{\textbf{SEASON}} = \frac{16}{3 - 20}$	$\begin{array}{c ccccccccccccccccccccccccccccccccccc$
	SEASON	1 48 2012 <u>20</u>	1997
GAME 1 0.0 at Texas O 2, 1993	<u>1 14 2012</u> 2 15 1962	2 74 1980 2 102 1966 MOST R	KICKOFF RETURNS
2 14.0 at Tulsa 04, 1997	15 1962	3 121 1993 SEASON	TAKUS
3 19.8 at Baylor N 12, 1983	4 16 1963	<u>1 86</u>	2008 SEASON 1 1,603 200
HIGHEST PUNTING	16 1972 16 2004	MOST PUNT RETURN $\begin{bmatrix} 2 & 52 \\ 3 & 50 \end{bmatrix}$	$\frac{2007}{2003}$ 2007 2003 200
AVERAGE		YARDS 50	$\frac{2003}{2006} \frac{3 1,082}{4 996} 200$
SEASON	MOST PUNT RETURNS	SEASON	
1 44.4 1985	SEASON	$ \begin{array}{cccccccccccccccccccccccccccccccccccc$	GAME
2 43.2 1977	1 51 1985	$\begin{vmatrix} \frac{2}{3} & \frac{434}{437} & \frac{1970}{1977} \end{vmatrix}$	$\frac{1}{2}$ 222 vs. North Texas S 27, 200
3 42.4 2012	2 49 1977 3 42 1971		2 194 vs. San Jose State O 2, 200
<u>4 42.1 2011</u>	$\frac{5}{42}$ $\frac{1971}{1983}$		<u>3 183 at UTEP N 1, 20</u> 4 173 vs. SMU A 29, 20
5 41.9 2013			5 168 vs. LaLafayette S 11, 198
	GAME		

ADDONENT DECODOC

140 • RICE FOOTBALL • TEAM PERFORMANCE LISTS

	RUSHING ATTEMPTS	GA	ME	15	Chase Clement (2005-08)	1,741	5	Chad Richardson vs. Colorado St.	224
CA	REER	1	Trevor Cobb vs. Iowa State (S 28, 1991) 42	16	Ed Bailey (2001-04)	1,700		(O 31, 1998)	
1	Trevor Cobb (1989-92) 1.091	2	Trevor Cobb at SMU (N 9, 1991) 41	17	Stahle Vincent (1969-71)	1,675	6	Trevor Cobb vs. Sam Houston State	223
2	Chad Richardson (1996-99) 493	3	Trevor Cobb vs. Houston (N 16, 1991) 40	18	Yoncy Edmonds (1992-95)	1,647		(S 26, 1992)	
3	Charles Ross (2009-13) 487	4	Stahle Vincent vs. Baylor (N 27, 1971) 39	19	Jamie Tyler (1998-2001)	1,642	7	Trevor Cobb at Tulane (S 21, 1991)	216
4	Chad Nelson (1994-97) 486	·	Trevor Cobb at Arkansas (N 3, 1990) 39	20	Earl Cooper (1976-79)	1,583	8	Larry Cardwell vs. TCU (N 21, 1970)	215
5	Jowan Davis (2013-16) 482	6	Butch Robinson at Baylor (N 30, 1968) 38	21	Tyler Smith (2007-11)	1,573		Charles Ross vs. La Tech (N16, 2013)	215
$\frac{5}{6}$	Chase Clement (2005-08) 470	·	Trevor Cobb vs. Texas Tech (O 20, 1990) 38	22	John Coleman (1972-75)	1,548	10	Trevor Cobb vs. SMU (O 10, 1992)	210
	Darik Dillard (2013-16) 446	8	Trevor Cobb at Tulane (S 21, 1991) 36	23	Lorenzo Cyphers (1985-88)	1,506	11	Trevor Cobb vs. Texas Tech (O 20, 1990)	203
8	Robbie Beck (2000-03) 443	·						Trevor Cobb at SMU (N 9, 1991)	203
9	Kyle Herm (2000-03) 439	·	RUSHING YARDS	SE	ASON				
10	John Coleman (1972-75) 436			- 1	Trevor Cobb (1991)	1,692		YARDS PER CARRY	
			REER (Minimum of 1,500 Yards)	2	Trevor Cobb (1992)	1,386			
SE/	ASON		Trevor Cobb (1989-92) 4,948	- 3	Trevor Cobb (1990)	1,325		REER (Minimum 150 Attempts)	
1	Trevor Cobb (1991) 360	2	Charles Ross (2009-12) 2,689	- 4	Charles Ross (2013)	1,270	1	Dicky Maegle (1952-54)	6.6
$\frac{1}{2}$	Trevor Cobb (1990) 283	3	Quinton Smith (2003-06) 2,505		Quinton Smith (2006)	1,096	2	Todd Jones (1984-87)	6.2
3	Trevor Cobb (1992) 279	4	Michael Perry (1995-96) 2,496	- 1 0	Michael Perry (1997)	1,034	3	Anthony Griffin (1997-2000)	5.9
	Jowan Davis (2014) 245	5	Chad Nelson (1994-97) 2,415	- /	Ed Bailey (2004)	1,021		Quinton Smith (2003-06)	5.9
5	Stahle Vincent (1971) 243	6	Robbie Beck (2000-03) 2,218 Robbie Beck (2000-03) 2,218	- 0	Jowan Davis (2014	956	5	Michael Perry (1995-98)	5.8
	Ouinton Smith (2006) 211	· <u>/</u>	Darik Dillard (2013-16) 2,198	- 1 2	Chad Nelson (1997)	953	6	Leroy Bradley (1998-2001)	5.6
_	Charles Ross (2013) 211	8	Kyle Herm (2000-03) 2,028		Stahle Vincent (1971)	945	7	Charles Ross (2009-13)	5.5
8	Ed Bailey (2004) 208	·	Jowan Davis (2013-16) 2,028	-			8	Benji Wood (1996-97)	5.3
	Kyle Herm (2001) 205	10	Chad Richardson (1996-99) 2,024		AME (200 Yards or More)		9	Chad Nelson (1994-97)	5.2
10	Chad Richardson (1999) 203	<u> 11</u>	Greg Henderson (2001-04) 1,995	-	Dicky Maegle vs. Alabama (J 1, 19	54) 265	10	Vincent Hawkins (1999-2002)	5.1
10	Chau Michalusofi (1999) 203	12	Kosse Johnson (1951-53) 1,917	- 1 2	Antonio Brinkley vs. Lamar (S 28,				
		13	Spencer George (1993-96) 1,790	- 1 2	Trevor Cobb vs. Iowa State (S 28, 1	1991) 240			
		14	Dicky Maegle (1952-54) 1,773	4	Ed Bailey vs. Hawai`i (S 18, 2004)	234			

RUSHING

RICE FOOTBALL | INDIVIDUAL RECORDS | 141

SEA	SON (Minimum 75 Attempts)	SE	ASON		LONGEST RUNS	5	EASON	
1	Dicky Maegle (1953) 7.31	1	Trevor Cobb (1991)	9	1 Tyler Smith at Houston (O 27, 2011) 97	7 1	Benjie Wood (1997)	16
2	Thomas Lott (2003) 7.29	2	Trevor Cobb (1992)	8	2 (*)Dicky Maegle vs. Alabama (J 1, 1954) 95	- I n	Charles Ross (2013)	15
3	Todd Jones (1987) 7.1	3	Charles Ross (2013)	7	Kyle Herm vs. Nevada (N 1, 2003) 95	2	Trevor Cobb (1991)	14
4	Michael Perry (1997) 6.4	4	Trevor Cobb (1990)	6	3 King Hill at TCU (N 23, 1957) 93		Ed Bailey (2004)	12
	Quinton Smith (2005) 6.4	5	Yoncy Edmonds (1993)	5	4 Bob Nemir vs. Southwestern (O 6, 1945) 88		Chase Clement (2008)	12
6	Samuel Stewart (2016) 6.30		Michael Perry (1997)	5	5 Byron Coston at Iowa State (S24, 1994) 87	- 6	Dicky Maegle (1954)	11
7	Dicky Maegle (1954) 6.29		Ed Bailey (2004)	5	6 Marcus Rucker at San Jose State 86	- 1	Trevor Cobb (1992)	11
8	Chad Nelson (1996) 6.26		Quinton Smith (2005)	5	(O 2, 2004)	´	Chad Nelson (1996)	11
9	Charles Ross (2013) 6.1		Quinton Smith (2006)	5	7 George Walmsley at Arkansas 85	-	Chad Richardson (1999)	11
10	Kyle Herm (2003) 5.9				(N 11, 1944)	í	Chad Richardson (1999)	11
		СО	NSECUTIVE		((((((((((((((((((((((((((((((((((-	Kyle Herm (2001)	11
GAME (Minimum 8 Attempts) 1 Trevor Cobb (1991			Trevor Cobb (1991)	6	(*) - This is the famous bench tackle in which		Taylor McHargue (2012)	11
1	Dicky Maegle vs. Alabama (J 1, 1954) 24.1	2	Trevor Cobb (1992)	5	Maegle was awarded distance to goal and a			
2	Vincent Hawkins vs. Tulsa (N 10, 2001) 14.4	3	Trevor Cobb (1990)	4	touchdown.	0	SAME	
3	Chad Nelson vs. SMU (O 19,1996) 14.1					1	Charles Ross (N 16, 2013)	5
4	Byron Coston at Iowa State (S 24, 1994) 14.0		AOST 200-YARD GAME	c		2	Dicky Maegle vs. Cornell (O 2, 1	954) 4
5	Benji Wood at Tulane (S 13, 1997) 13.6				RUSHING TOUCHDOWNS		Butch Blume at Texas Tech (N 4,	1961) 4
6	Tyler Smith at Houston (O 27, 2011 13.1	SE/	ASON	2	CAREER		Lester Lehman vs. Baylor (D 2, 1	967) 4
		$\frac{1}{2}$	Trevor Cobb (1991)	3	1 Trevor Cobb (1989-92) 38		Donald Hollas vs. Texas Tech (O 20), 1990) 4
	NOST 100-YARD GAMES	2	Trevor Cobb (1992)	2	2 Charles Ross (2009-13) 36		Benji Wood at Tulane (S 13, 199	7) 4
						_	Robbie Beck at Fresno State (O 25	, 2003) 4
CAF	REER	CO	NSECUTIVE				Ed Bailey vs. SMU (O 9, 2004)	4
1	Trevor Cobb (1989-92) 24	1	Trevor Cobb (1991)	2			Jeremy Eddington vs. ECU (N 20, 20	10) 4
		CA	REER Trevor Cobb (1989-92)	6				

Α	TEMPTS	GA	ME		SEA	SON		YARDS	
CAREER		· <u>1</u>	Chase Clement vs. Tulsa (N 24, 2007)	66	1	Chase Clement (2008)	326	CAREER	
1 Chase Cleme	nt (2005-08) 1,387	2	Tommy Kramer at Texas A&M (O 23, 1976)	60	2	Chase Clement (2007)	300	1 Chase Clement (2005-08)	9,785
2 Randy Herte		3	Tommy Kramer vs. Texas (O 2, 1976)	57	3	Tommy Kramer (1976)	269	2 Tommy Kramer (1973-76)	6,197
/	ier (1973-76) 1,036	4	Randy Hertel vs. Houston (N 26, 1977)	52	4	Taylor McHargue (2012)	194	3 Randy Hertel (1977-80)	6,161
	que (2010-13) 881	5	Tommy Kramer vs. Houston (N 27, 1976)	51	5.	Tyler Stehling (2016)	192	4 Taylor McHargue (2010-13)	6,122
5 Mark Comal	nder (1984-87) 753	·	Randy Hertel at Houston (D 2, 1978)	51	6	Driphus Jackson (2014)	191	5 Driphus Jackson (2012-15)	5,912
6 Driphus Jack	son (2012-15) 732	· <u>7</u>	Mark Comalander vs. (N 28, 1987)	50	7	Driphus Jackson (2015)	185	6 Mark Comalander (1984-87)	4,810
7 Nick Fanuzz	(2009-11) 704	·			8	Bruce Gadd (1972)	170	7 Nick Fanuzzi (2009-11)	4,402
8 Quentis Rop	er (1985-88) 643		COMPLETIONS		9	Taylor McHargue (2013)	169	8 Donald Hollas (1987-90)	4,039
9 Donald Holl	s (1987-90) 606		AREER		10	Nick Fanuzzi (2009)	162	9 Quentis Roper (1985-88)	3,895
10 Bruce Gadd	1970-72) 580			832	_			10 Bruce Gadd (1970-72)	3,454
SEASON		$\frac{1}{2}$	Randy Hertel (1977-80)	561 507	GA 1	Chase Clement vs. Tulsa (N 24, 2007)	40	SEASON	
1 Chase Cleme	nt (2007) 508			496	2	Joel Armstrong vs. Troy (D 23, 2006)	35	1 Chase Clement (2008)	4,119
2 Tommy Krar	er (1976) 501	-	1 8 .	425		Chase Clement at SMU (N 10, 2007)	35	2 Chase Clement (2007)	3,377
3 Chase Cleme	nt (2008) 490	6		420		Tyler Stehling at Charlotte (N 12, 2016)		3 Tommy Kramer (1976)	3,317
4 Randy Herte	(1977) 356			391	5	Tommy Kramer vs. Texas (O 2, 1976)	34	4 Driphus Jackson (2014)	2,842
5 Driphus Jack	son (2014) 331	$\frac{7}{8}$		343	_	Chase Clement vs. Tulane (N 17, 2007)		5 Driphus Jackson (2015)	2,348
6 Taylor McHa	gue (2012) 325	9		301	/	Bruce Gadd vs. Clemson (S 23, 1972)	31	6 Taylor McHargue (2013)	2,345
7 Taylor McHa	gue (2013) 324	$\frac{1}{10}$		287	8	Chase Clement vs. Southern Miss (O18, 200		7 Taylor McHargue (2012)	2,209
8 Bruce Gadd	1972) 322		51466 5444 (1776 72)	207		Chase Clement vs. Western Mich. (D 30, 200		8 Bruce Gadd (1972)	2,064
9 Driphus Jack	son (2015) 316					Nick Fanuzzi vs. UTEP (N 5, 2011)		9 Tyler Stehling (2016)	2,049
Tyler Stehlin	g (2016) 316							10 Donald Hollas (1989)	1,815

GA	ME		SEA	SON (Minimum 75 Attempts)	
1	Chase Clement vs. Tulsa (N 24, 2007)	541	1	Chase Clement (2008)	66.5
2	Chase Clement vs. Southern Miss (O 18, 2008)) 444	2	Nick Fanuzzi (2010)	62.7
3	Tommy Kramer vs. Houston (N 27, 1976)	409	3	Tyler Stehling (2016)	61.4
4	Tyler Stehling vs. Prairie View (O 22, 2016)	407	4	Nick Fanuzzi (2009)	60.0
5	Nick Fanuzzi vs. UTEP (N 5, 2011)	405	5	Taylor McHargue (2012)	59.7
6	Tommy Kramer vs. Texas (O 2, 1976)	397	6	Chase Clement (2007)	59.1
7	Chase Clement vs. UTEP (N 3, 2007)	395	7	Joel Armstrong (2006)	58.6
8	Tommy Kramer vs. SMU (N 6, 1976)	386	8	Driphus Jackson (2015)	58.5
9	Chase Clement vs. Army (N 8, 2008)	384	9	Bert Emanuel (1993)	57.8
10	Chase Clement vs. Houston (N 29, 2008)	381	10	Chase Clement (2006)	57.7
-	i i i			Driphus Jackson (2014)	57.7
c 0		СГ			
	MPLETION PERCENTA	IGE	GAN	ME (Minimum 10 Attempts)	
CAF	REER (Minimum 100 Attempts)		1	Josh LaRocca vs. Baylor (N 12,1994)	91.7
1	Nick Fanuzzi (2009-11)	60.3			(11-12)
2	Tyler Stehling (2013-16)	60.1			
3	Chase Clement (2005-08)	60.0			ГС
4	Driphus Jackson (2012-15)	57.4		TOUCHDOWN PASS	ES
5	Donald Hollas (1987-90)	56.6	CAF	REER	
6	Taylor McHargue (2010-13)	56.3	1	Chase Clement (2005-08)	99
7	Frank Ryan (1955-57)	56.2	2	Driphus Jackson (2012-15)	48
8	Bert Emanuel (1992-93)	55.2	3	Taylor McHargue (2010-13)	43
9	King Hill (1955-57)	52.0	4	Randy Hertel (1977-80)	38
10	Mark Comalander (1984-87)	51.9	5 6	Tommy Kramer (1973-76)	37
			6	Driphus Jackson (2012-)	30
			7	Mark Comalander (1984-87)	27

8	Michael Calhoun (1981-82)	26	1
9	Quentis Roper (1985-88)	23	
-	Josh LaRocca (1991-95)	23	
SE/	ASON		
1	Chase Clement (2008)	44	
2	Chase Clement (2007)	29	
3	Driphus Jackson (2014)	24	-
2 3 4 5 6 7 8	Michael Calhoun (1981)	21	
5	Tommy Kramer (1976)	21	1
6	Chase Clement (2006)	21	
7	Driphus Jackson (2015)	18	
8	Taylor McHargue (2013)	17	4
9	Randy Hertel (1978)	12	1
	Bert Emanuel (1993)	12	
	Taylro McHargue (2012)	12	
	Tyler Stehling (2016)	12	6
GA	ME		
1	Chase Clement vs. UTEP (N 3, 2007)	6	
	Chase Clement vs. SMU (A 29, 2008)	6	-
	Chase Clement vs. Southern Miss (O 18, 200		5
4	Chase Clement at Army (S 30, 2006)	5	
	Chase Clement vs. UTEP (N 1, 2008)	5	1
	Chase Clement vs. Houston (N 29, 2008	'	
	Tyler Stehling vs. Prairie View (O 22, 20		3
7	Vernon Glass vs. Santa Clara (S 30, 195	0) 4	4

Tommy Kramer vs. Utah (S 18, 1976) 4 Michael Calhoun vs. TCU (O 10, 1981) 4 Michael Calhoun at Texas Tech (O 17, 1981) 4 Michael Calhoun vs. Texas A&M (O 24, 1981) 4 Chase Clement vs. Marshall (N 22, 2008) 4 Taylor McHargue vs. UTEP (026, 2013) 4 Driphus Jackson vs. La Tech (N29, 2014) 4

INTERCEPTIONS THROWN CAREER

1	Randy Hertel (1977-80)	68
2	Tommy Kramer (1973-76)	52
3	Bruce Gadd (1970-72)	45
4	Mark Comalander (1984-87)	37
5	Quentis Roper (1985-88)	36
6	Chase Clement (2005-08)	34
7	Robert Hailey (1965-67)	30
8	Donald Hollas (1987-90)	29
9	Josh LaRocca (1991-95)	25
10	Michael Calhoun (1981-82)	22

SEASON

1	Randy Hertel (1977)	24
	Randy Hertel (1979)	24
3	Bruce Gadd (1972)	22
4	Tommy Kramer (1976)	19

5	Bruce Gadd (1971)	18
	Donald Hollas (1990)	18

GAME

Tommy Kramer at TCU (N 22, 1975) 5 Randy Hertel vs. Houston (N 26, 1977) 5 Mark Comalander vs. Texas State (S 20, 1986) 5 Joel Armstrong vs. Troy (D 23, 2006)

L

LONGEST PASS PLAYS Driphus Jackson-Sam McGuffie vs. Houston (S 29, 2012) 88 Driphus Jackson-Jordan Taylor vs. NT (O 25, 2014) 88 Kerry Overton-Elliston Stinson at Air Force (S 21, 1985) 86 Kyle Herm-Ben Wiggins at SMU (N 15, 2003) 82 King Hill-Buddy Dial vs. Stanford (O 5, 1957) 81 Driphus Jackson-James Mayden vs. Hawai'i (O 25, 2014) 81 80 Seven Times Tommy Kramer-James Sykes vs. Houston (N 27, 1976)

Mark Comalander-Chris Nixon at TCU (O 11, 1986) Bert Emmanuel-Louis Balady vs. Sam Houston St. (S 26, 1992) Joel Armstrong-Mike Falco vs. UCF (N 19, 2005) C. Clement-Quinton Smith vs. Houston (S 2, 2006) Chase Clement-Jarett Dillard vs. Army (N 8, 2008)

Nick Fanuzzi-Toren Dixon at ECU (O 17, 2009)

	RECEPTIONS		GA			GA	ME	
	REER (100 or More Receptions)		1	David Houser at Florida (N 20, 1976)	14	1	James Casey at Memphis (S 6, 2008)	208
	•	202				2	David Houser at Florida (N 20, 1976)	196
2	Jarett Dillard (2005-08)	292		YARDS		3	Jordan Taylor vs. UTEP (O 26, 2013)	185
2	Eric Henley (1988-91)	186				4	Doug Cunningham at TCU (O 9, 1976) 175
3	Jordan Taylor (2011-14)	175		REER	4 1 2 0	5	James Casey vs. Houston (N 29, 2008)) 172
4	Toren Dixon (2006-09)	161	$\frac{1}{2}$	Jarett Dillard (2005-08)	4,138	6	Jarett Dillard at Army (S 30, 2006)	171
5	James Casey (2007-08)	157	2 3	Jordan Taylor (2011-14)	2,585	7	David Houser at Texas A&M (O 23, 1976)	170
5	David Houser (1974, 1976-78)	152		David Houser (1974, 1976-78)	2,358	8	Ben Wiggins at SMU (N 15, 2003)	168
7	Vance McDonald (2009-12)	119	4 5	Eric Henley (1988-91)	2,199		Jarett Dillard vs. UTEP (N 3, 2007)	168
8	Doug Cunningham (1975-78)	117	<u>5</u> 6	James Casey (2007-08) Toren Dixon (2006-09)	1,914 1,746	10	Dennis Parks at North Texas (S 19, 20	15)163
9	Ed Lofton (1973-75)	112	7	· · · ·	,			
10	Larry Davis (1967-69)	103	<u>/</u> 8	Doug Cunningham (1975-78) Vance McDonald (2009-12)	1,522		TOUCUDOWNIC	
11	Sam McGuffie (2010-12)	102	<u> </u>	Dennis Parks (2012-15)	1,513 1,507		TOUCHDOWNS	
	Zach Wright (2013-16)	102	10	Melvin Robinbson (1981-84)	1,409	CAI	REER	
			10	Mervin Robinoson (1981-84)	1,409	1	Jarett Dillard (2005-08)	60
SEA	SON		CE/	ASON		2	Jordan Taylor (2011-14)	20
1	James Casey (2008)	111		James Casey (2008)	1,329	3	David Houser (1974, 1976-78)	18
2	Jarett Dillard (2006)	91	2	Jarett Dillard (2008)	1,310	4	James Casey (2007-08)	17
3	Jarett Dillard (2008)	87	3	Jarett Dillard (2006)	1,247	5	Eric Henley (1988-91)	16
4	Eric Henley (1989)	81	$\frac{3}{4}$	Jarett Dillard (2007)	1,057	6	Kenneth Roy (1973-76)	15
5	Jarett Dillard (2007)	79	5	David Houser (1976)	931		Vance McDonald (2009-12)	15
6	James Sykes (1976)	76	6	Eric Henley (1989)	900	8	Buddy Dial (1956-58)	13
7	Doug Cunningham (1976)	57	7	Jordan Taylor (2013)	848		Froggy Williams (1946-49)	13
	Jordan Taylor (2012)	57	8	Jordan Taylor (2014)	842		Toren Dixon (2006-09)	13
9	David Houser (1977)	55	9	Jordan Taylor (2012)	826			
-	Jordan Taylor (2013)	55	10	David Houser (1977)	795			
	Jonaan 10,101 (2013)							

JEA	13011	
1	Jarett Dillard (2006)	21
2	Jarett Dillard (2008)	20
3	Jarett Dillard (2007)	14
1 2 3 4 5 6	James Casey (2008)	13
5	Kenneth Roy (1976)	
6	Vance McDonald (2010)	<u>9</u> 8
	Jordan Taylor (2013)	8
	Mario Hull (2014)	8
9	Bill Howton (1951)	7
	David Houser (1978)	7
	Jordan Taylor (2014)	7
GA	ME	
1	Jarett Dillard vs. North Texas (S 27, 2008)	4
2	Bill Howton at SMU (O 20, 1951)	4
	Kenneth Roy vs. Utah (S 18, 1976)	3
	Jarett Dillard at Army (S 30, 2006)	3
	Jarett Dillard vs. UAB (O 14, 2006)	3
	Jarett Dillard at Tulsa (N 11, 2006)	3

Jarett Dillard vs. SMU (N 25, 2006)

Jarett Dillard vs. SMU (A 29, 2008) Jarett Dillard vs. Southern Miss (O 18, 2008) James Casey vs. UTEP (N 1, 2008) James Casey vs. Houston (N 1, 2008)

Jarett Dillard vs. Memphis (O 20, 2007)

Vance McDonald vs. Tulane (N 11, 2010) 3 Jordan Taylor vs. Air Force (D 29, 2012)

CAI	REER	
1 2	O.J. Brigance (1987-90)	3
2	Dan Dawson (1998-2001)	3
	Andrew Sendejo (2006-09)	3
4	Danny Burgess (1983-86)	3
4 5 6 7	Richard Gray (1980-82)	3
6	Larry Izzo (1992-95)	3
7	Jason Hebert (1998-2001)	3
8 9 10	Paul Porras (2010-13)	2
9	Joe Davis (1992-95)	2
10	Travis Ortega (1997-2000)	2
10	, , , , , , , , , , , , , , , , , , ,	
	Travis Bradshaw (2008-11)	2
SE <i>A</i>	5	
SE <i>A</i>	Travis Bradshaw (2008-11)	1
SE <i>A</i>	Travis Bradshaw (2008-11) SON Robert Williamson (1980)	1
SE <i>A</i>	Travis Bradshaw (2008-11) SON Robert Williamson (1980) Wayne Harpold (1982)	1 1 1
SEA	Travis Bradshaw (2008-11) SON Robert Williamson (1980) Wayne Harpold (1982) Randy Piel (1974)	2 1 1 1 1 1 1
SE <i>A</i>	Travis Bradshaw (2008-11) SON Robert Williamson (1980) Wayne Harpold (1982) Randy Piel (1974) O.J. Brigance (1988)	1 1 1 1 1
SE <i>A</i>	Travis Bradshaw (2008-11) SON Robert Williamson (1980) Wayne Harpold (1982) Randy Piel (1974) O.J. Brigance (1988) Rodney Norton (1974)	1 1 1 1 1 1
SE <i>A</i>	Travis Bradshaw (2008-11) Robert Williamson (1980) Wayne Harpold (1982) Randy Piel (1974) O.J. Brigance (1988) Rodney Norton (1974) Richard Gray (1982)	1 1 1 1 1 1 1 1
SE 1 2 3 4 5	Travis Bradshaw (2008-11) Robert Williamson (1980) Wayne Harpold (1982) Randy Piel (1974) O.J. Brigance (1988) Rodney Norton (1974) Richard Gray (1982) Tony Barker (1991)	1 1 1 1
SE 1 2 3 4 5	Travis Bradshaw (2008-11) Robert Williamson (1980) Wayne Harpold (1982) Randy Piel (1974) O.J. Brigance (1988) Rodney Norton (1974) Richard Gray (1982) Tony Barker (1991) Larry Izzo (1995)	1 1 1 1 1 1 1 1 1 1

LU

للللا

3

3

3

3

CA	QUARTERBACK SAC	
1	Brandon Green (1999-2002)	2
	Scott Solomon (2007-11)	2
3	Ndukwe Kalu (1993-96)	2
3 4 5 6	John Syptak (2002-05)	1
5	Scott Solomon (2007-10)	15.
6	Matt Sign (1989-92)	1
	Courtney Gordon (2003-06)	1
C.F.	ASON	
3E/		1
<u> </u>	Brandon Green (2001)	9.
2 3 4	Zach Patt (2014) Scott Solomon (2011)	<u> </u>
<u>></u> ⊿	Ndukwe Kalu (1994)	
4	John Syptak (2004)	
	Courtney Gordon (2006)	
<u>7</u> 8	Brian Nordstrom (2014)	7.
0	Tim Fitzpatrick (1989)	
	Alonzo Williams (1991)	
	Ndukwe Kalu (1995)	
	Brandon Green (2002)	
10	Scott Solomon (2009)	6.

	ITTELED I OIL LOUD	
	(INCLUDING SACKS)	
CAF	REER	
	Larry Izzo (1992-95)	46
2	Scott Solomon (2007-11)	43.5
3	Brandon Green (1999-2002)	42
1	John Syptak (2002-05)	38
5	Matt Sign (1989-92)	36
5	Alonzo Williams (1989-92)	35
7	Dan Dawson (1998-2001)	33
3	Thomas Benford (1995-98)	32
)	Rashad Reynolds (1995-98)	28
0	Courtney Gordon (2003-06)	27

TACKLES FOR LOSS

SEASON

1	Brandon Green (2001)	21
2	Brian Nordstrom (2014)	19.5
3	Larry Izzo (1995)	18
4	Clenzie Pierson (1981)	16
	Larry Izzo (1994)	16
6	Rashad Reynolds (1997)	15
	John Syptak (2004)	15
	Courtney Gordon (2006)	15
9	Scott Solomon (2011)	13.5
10	Brian Raines (2006)	12.5
	Brian Womac (2015)	12.5

INTERCEPTIONS	SEASON 1 Bruce Henley (1972) 7	PLAYS	GAME (Rush-Pass)
CAREER 1 Bruce Henley (1971-73) 15 2 Huey Keeney (1945-48) 13 Dan Dawson (1998-2001) 13 Bryce Callahan (2011-14) 13 5 Nathan Bennett (1990-93) 11 LaDouphyous McCalla (1994-98) 11 7 Jason Hebert (1998-2001) 10 8 Michael Downs (1977-80) 9 Brian Patterson (1981-83) 9 Andrew Sendejo (2006-09) 9	1 Bruce Henley (1972) 7 Dan Dawson (2000) 7 3 Rex Procter (1950) Bruce Henley (1971) 6 Larry Brune (1975) 6 David Griffin (1989) 6 Bryce Callahan (2011) 6 8 Chris Hale (1970) 5 Dwayne Holmes (1984) 5 Tony Barker (1991)	2 Randy Hertel (1977-80) 1,363 (242-1,121) 3 Tommy Kramer (1973-76) 1,357 (321-1,036) 4 Taylor McHargue (2010-13) 1,322 (442-881) 5 Driphus Jackson (2012-15) 1,035 (303-732) 6 Quenti Roner (1985-88) 970 (327-643)	1 Chase Clement vs. Tulsa (N 24, 2007) 83 (14-58) (14-58) 2 Chase Clement vs. UTEP (N 3, 2007) 72 (17-66) (17-66) 3 Joel Armstrong vs. Troy (N 23, 2006) 70 (16-54) (16-54) YARDS CAREER (Rush-Pass) 1 Chase Clement (2005-08) 11,526
	LaDouphyous McCalla (1997) 5 Andrew Sendejo (2007) 5 GAME 1 Don Anderson vs. Texas A&M (N 15, 1947) 3 Gerald Weatherly vs. Clemson (S 24, 1949) 3 Carl Johnson vs. TCU (N 22, 1952) 3 Dicky Maegle vs. Baylor (N 28, 1953) 3 Pinky Nesbit vs. Texas A&M (N 14, 1953) 3 Bucky Allshouse vs. TCU (N 21, 1970) 3 Michael Downs at TCU (O 14, 1978) 3 William McClay vs. Texas State (S 26, 1987) 3 Dan Dawson vs. Hawai'i (O 21, 2000) 3	SEASON (Rush-Pass) 1 Chase Clement (2007) 652 (144-508) 2 Chase Clement (2008) 644 (154-490) 3 Tommy Kramer (1976) 562 (61-501) 4 Taylor McHargue (2012) 489 (164-325) 5 Taylor McHargue (2013) 481 (157-324) 6 Driphus Jackson (2014) 452 (121-331) 7 Driphus Jackson (2015) 424 (108-316) 8 Tyler Stehling (2016) 417 (101-316) 9 Randy Hertel (1977) 403 (56-357) 10 Michael Calhoun (1981) 401(168-233)	(1,741-9,785) 2 Taylor McHargue (2010-13) 7,533 (1,411-6,122) (1,411-6,122) 3 Driphus Jackson (2012-15) 6,722 (810-5,912) (810-5,912) 4 Tommy Kramer (1977-76) 6,336 (139-6,197) 5 Randy Hertel (1977-80) 5,751 (-410-6,161) 6 Trevor Cobb (1989-92) 4,948 (4,948-0) 7 Quentis Roper (1985-88) 4,924 (1,029-3,895) (1,029-3,895) 8 Donald Hollas (1987-90) 4,832 (793-4,039) 9 Mark Comalander (1984-87) 4,561 (-219-4,780) 10 Nick Fanuzzi (2009-11) 4,486 (84-4,402)

CA		sh-Rec-Return)
1	Trevor Cobb (1989-92)	6,512
		(4948-892-672)
2	Michael Perry (1995-98)	5,582
		(2496-219-2867)
3	Jarett Dillard (2005-08)	4,169
		(-2-4138-33)
4	Charles Ross (2009-13)	3,772
		(2580-277-915)
5	Eric Henley (1988-91)	3,405
		(337-2199-869)
6	James Sykes (1973-76)	3,284
		(1099-785-1400)
7	Quinton Smith (2003-06)	3,055
		(2505-448-102)
8	Earl Cooper (1976-79)	2,784
		(1583-802-399)
9	Dicky Maegle (1952-54)	2,747
		(1771-317-659)

ΕA	SON	(Rush-Pass)	SEA	SON	(Rush-Pass)
	Chase Clement (2008)	4,812 (693-4,119)	1	Chase Clement (2008)	56 (12-44)
2	Chase Clement (2007)	3,912 (538-3,377)	2	Chase Clement (2007)	37 (8-29)
;	Tommy Kramer (1976)	3,272 (-45-3,317)	3	Tommy Kramer (1976)	25 (4-21)
Ļ	Driphus Jackson (2014)	3,243 (401-2,842)		Chase Clement (2006)	25 (4-21)
;	Taylor McHargue (2012)	2,874 (665-2,209)		Driphus Jackson	25 (1-24)
;	Taylor McHargue (2013)	2,809 (464-2,345)	6	Taylor McHargue (2012)	23 (11-12)
'	Tyler Stehling (2016)	2,358 (308, 2049)	7	Michael Calhoun (1981)	22 (1-21)
;	Donald Hollas (1989)	2,246 (431-1,815)		Taylor McHargue (2013)	22 (5-17)
)	Bert Emanuel (1992)	2,238 (680-1,558)	9	Donald Hollas (1990)	19 (11-8)
0	Kyle Herm (2001)	2,018 (897-1,121)		Kyle Herm (2001)	19 (11-8)
	TOUCHDO	WNS	GAN 1		(Rush-Pass)
	REER	(Rush-Pass)	1	Chase Clement vs. UTEP (N 3	
	Chase Clement (2005-08)	. ,	2	Griff Vance vs. SMU (N 17, 1	
	Taylor McHargue (2010-)		3	Donald Hollas vs. Texas Tech (, , , ,
-	Tommy Kramer (1973-76			Greg Henderson vs. Hawai`i (
ŀ	Randy Hertel (1977-80)	42 (5-37)		Chase Clement at Army (S 30 Chase Clement vs. Memphis (C	
;	Trevor Cobb (1989-92)	38 (38-0)		Chase Clement vs. Memphis (C Tyler Stehling vs. Prairie View (
;	Mark Comalander (1984-			Tyler Steriling vs. Prairie view (J ZZ, Z010/5 (0-5)
	Charles Ross (2009-13)	36 (36-0)			
;	Kyle Herm (2000-03)	35 (18-17)			
)	Donald Hollas (1987-90)	34 (19-15)			
	Bert Emanuel (1992-93)	34 (11-23)			
	Robbie Beck (2000-03)	34 (34-0)			

GA	ME (Rush-Pass)	SEA	SON
1	Chase Clement vs. Tulsa (N 24, 2007)	1	Chase Clement (
	601 (60-541)	2	Chase Clement (
2	Chase Clement vs. UTEP (N 3, 2007)	3	Tommy Kramer (
	491 (103-395 <u>)</u>	4	Driphus Jackson
3	Chase Clement vs. Memphis (O 20, 2007)	5	Taylor McHargue
	488 (124-364)	6	Taylor McHargue
4	Taylor McHargue vs. Marshall (S 22, 2012)	7	Tyler Stehling (20
	467 (153-314)	8	Donald Hollas (1
5	Chase Clement vs. USM (O 18, 2008)	9	Bert Emanuel (19
	466 (22-444)	10	Kyle Herm (2001
6	Chase Clement vs. Army (N 8, 2008)		* · · · ·
	459 (87-372)		TOUCH
7	Chase Clement vs. Houston (N 29, 2008)		
	439 (58-381)	CAI	REER
8	Tyler Stehling vs. Prairie View (O 22, 2016)	1	Chase Clement (
	405 (-2-407)	2 3	Taylor McHargue
9	Tommy Kramer vs. SMU (N 6, 1976)		Tommy Kramer (
	398 (12-386)	4 5 6	Randy Hertel (19
	Chase Clement vs. Memphis (S 6, 2008)	5	Trevor Cobb (198
	398 (318-80)	6	Mark Comalande
	576 (516 66)		Charles Ross (200
		8	Kyle Herm (2000
		9	Donald Hollas (1
			Bert Emanuel (19
			Robbie Beck (200

SEA	SON	(Rush-Rec-Return)	8	Michael Perry at Texas (O 7, 1995)	SE/	ASON	(Rush-Rec-Return	n)
1	Trevor Cobb (1991)	1,844 (1692-136-16)		252 (123-7-122)	1	Trevor Cobb (1991)	375 (360-14-	-1)
2	Michael Perry (1997)	1,784 (1034-44-706)	9	Michael Perry vs. Utah (N 2, 1996)	2	Trevor Cobb (1990)	321 (283-36-	-2)
3	Trevor Cobb (1990)	1,674 (1325-312-37)		246 (84-0-162)	3	Trevor Cobb (1992)	301 (279-22-	-0)
4	James Casey (2008)	1,682 (241-1329-112)	10	Trevor Cobb vs. Houston (D 2, 1989)	4	Stahle Vincent (1971)	260 (243-17-	0)
5	Trevor Cobb (1992)	1,669 (1386-283-0)		244 (78-0-166)	5	Quinton Smith (2006) 257 (211-40-	-6)
6	Quinton Smith (2006)	1,608 (1096-410-102)			6	Trevor Cobb (1989)	226 (169-22-3	5)
7	Michael Perry (1996)	1,561 (656-9-896)			7	Charles Ross (2013)	216 (211-5-	<u>·0)</u>
8	James Sykes (1976)	1,550 (435-653-462)		TOTAL PLAYS	8	Calvin Fance (1980)	211 (192-19-	.0)
9	Dicky Maegle (1954)	1,512 (905-198-409)	CAF	REER (Rush-Rec-Return)	9	Kevin Trigg (1983)	209 (198-10-	$\frac{1}{1}$
10	Trevor Cobb (1989)	1,325 (545-161-619)	1	Trevor Cobb (1989-92) 1,223 (1091-94-38)	10	Kyle Herm (2001)	205 (205-0-	-0)
			$\frac{1}{2}$	Michael Perry (1995-98) 598 (428-14-156)				
GAI	ME	(Rush-Rec-Return)	3	Charles Ross (2009-13) 549 (477-35-37)	GA	ME		
1	Trevor Cobb vs. lowa	State, (S 28, 1991)	4	Earl Cooper (1976-79) 529 (407-101-21	1	Trevor Cobb vs. lowa	State (S 28, 1991)	47
		295 (240-39-16)	5	Quinton Smith (2003-06) 478 (422-50-6)	2	Trevor Cobb vs. Hous	ton (D 2, 1989)	46
2	Jeremy Eddington at	UTEP (N 24, 2012)	6	Lorenzo Cyphers (1985-88) 477 (401-75-1)	3	Trevor Cobb at SMU	(N 9, 1991) 4	41
		279 (59-10-210)	7	John Coleman (1972-75) 460 (436-24-0)	4	Trevor Cobb at Arkar	isas (N 3 1990)	40
3	Trevor Cobb vs. Wake	e Forest (S 1, 1990)	8	Stahle Vincent (1969-71) 450 (430-20-0)		Trevor Cobb vs. Hous	ton (N 16, 1991) 🧳	40 40
		271 (175-75-21)		Spencer George (1993-96) 450 (419-24-7)		Trevor Cobb at TCU (O 24, 1992)	40
4	Michael Perry vs. Texa	as (S 27, 1997)	10	Kosse Johnson (1951-53) 423 (400-14-9)				
		269 (211-0-58)	<u> </u>	10550 50111501 (1551 55) 125 (100 11 5)				
5	Dicky Maegle vs. Alal	oama (J 1, 1954)						
		265 (265-0-0)						
6	Charles Ross at Tulan	e (N 13, 2010)						
		264(3-0-261)						
7	Antonio Brinkley vs. I	_amar (S 28, 1985)						
		255 (244-11-0)						

KICKOFF RETURNS CAREER Michael Perry (1995-98) 109 Quentis Roper (1985-88) 73 Ja'Corey Shepherd (2005-08) 68 62 52 47 Sean White (1999-2002) James Sykes (1973-76) Austin Walter (2015-6 Chuck Latourette (1964-66) 45 44 41 39 Shane Turner (2009-10) Mike Falco (2003-06) 9 10 Andray Downs (2003-06)

SEASON

1	Ja'Corey Shepherd (2008)	41
2	Shane Turner (2009)	37
3	Quentis Roper (1986)	34
4	Trevor Cobb (1989)	33
5	Michael Perry (1997)	31
	Michael Perry (1998)	31
7	Austin Walter (2015)	30
8	Ja'Corey Shepherd (2007)	27
	Andy Erickson (2010)	27
10	Vince Courville (1982)	26

150 · RICE FOOTBALL · INDIVIDUAL RECORDS

GAME

1Trevor Cobb vs. Houston (D 2, 1989)112Clint Hatfield at Fresno State (N 3, 2001)9Austin Walter vs. Southern Miss (N 14, 2015)94Andray Downs at San Jose St. (O 2, 2004)8Shane Turner vs. Navy (O 10, 2009)8

KICKOFF RETURN YARDS

CAREER

1	Michael Perry (1995-98)	2,366
2	Quentis Roper (1985-88)	1,683
3	James Sykes (1973-76)	1,398
4	Ja'Corey Shepherd (2005-08)	1,358
5	Sean White (1999-2002)	1,155
6	Shane Turner (2009-10)	1,021
7	Austin Walter (2015-)	979
8	Carl Swierc (1971-73)	910
9	Gene Fleming (1962-64)	885
10	Chuck Latourette (1964-66)	872

SEA	SON		L
1	Ja'Corey Shepherd (2008)	885	GA
2	Shane Turner (2009)	881	1
3	Quentis Roper (1986)	795	<u> </u>
4	Michael Perry (1997)	680	
1 2 3 4 5 5 7 7 8 9	Michael Perry (1998)	669	4
б	Austin Walter (2015)	622	
7	James Sykes (1973)	601	
8	Trevor Cobb (1989)	598	
9	Michael Perry (1996)	596	
10	Andy Erickson (2010)	564	CA
			1
GAI	ME		
1	Charles Ross at Tulane (N 13, 2010)	261	2 3
2	Jeremy Eddington at UTEP (N 24, 2012)	210	4
2 3	Shane Turner at UAB (S 5, 2009)	200	5
4 5 6 7	Shane Turner vs Navy (O 10, 2009)	196	6
5	Andray Downs at San Jose State (O 2, 2004)	189	
6	Clint Hatfield at Fresno State (N 3, 2001)	182	
7	Austin Walter vs. Southern Miss (N14, 2015	5) 176	SE/
8	Michael Perry at Texas (S 26, 1998)	170	1
9	Trevor Cobb vs. Houston (D 2, 1989)	166	
10	Quentis Roper vs. Texas State (S 20, 1986)	162	2 3
	Michael Perry at Ohio State (S 7, 1996)	162	4
	· · · · ·		

CEACON

LONGEST KICKOFF RETURN

GA	ME	
1	Macon Hughes vs. TCU (N 21, 1970)	99
	Carl Swierc at TCU (N 24, 1973)	99
	James Sykes vs. Montana (S 22, 1973)	99
4	Gene Fleming vs. Texas A&M (N 16, 1963)	98
	James Sykes vs. Montana (S 22, 1973)	98

PUNT RETURNS

CA	CAREER					
1	Huey Keeney (1945-48)	81				
2	Horton Nesrsta (1951-53)	69				
3	Eric Henley (1988-91)	61				
4	Michael Perry (1995-98)	47				
5	David Ferguson (1963-65)	43				
6	Bruce Henley (1971-73)	40				
	LaDouphyous McCalla (1994-98)	40				
SE	ASON					
1	Horton Nesrsta (1952)	44				

David Ferguson (1964)

Chuck Latourette (1966)

Michael Perry (1996)

GAME

Horton Nesrsta at UCLA (O 11, 1952)8Mario Hull vs. Memphis (O 8, 2011)8

PUNT RETURN YARDS

1	Horton Nesrsta (1951-53)	893
2	Huey Keeney (1945-48)	893
3	Michael Perry (1995-98)	501
4	David Ferguson (1963-65)	487
5	Bruce Henley (1971-73)	442

SEASON

1	Horton Nesrsta (1952)	536
2	David Ferguson (1964)	381
3	Hoston Nesrsta (1951)	315
4	Michael Perry (1996)	300
5	Dicky Maegle (1954)	293

GAME

34

25 23 Rex Procter vs. New Mexico (O 8, 1949) 142

ONGEST PUNT RETURI Fred Jacobs vs. TCU (N 21, 1942)	92	CAI	REER		
Dicky Maegle at Baylor (N 27, 1954)	91	1	Dan Dawson (1998-2001)	352	
LaDouphyous McCalla vs. TCU (N 8, 199	7) 84	2	Huey Keeney (1945-48)	200	
		3	Sean Washington (1991-93)	199	
		4	Bruce Henley (1971-73)	197	
ONGEST INTERCEPTIO	Ν	5	Nathan Bennett (1990-93)	190	
			LaDouphyous McCalla (1994-98)	190	U
RETURN		7	Brian Patterson (1981-83)	179	
Preston Anderson at Ga. Tech (S 30, 1972)	99	8	Pinky Nesbit (1952-54)	176	
W.E. Brown vs. TCU (O 30, 1915)	92	9	Rex Procter (1949-50)	170	
Larry Brune at Houston (S 13, 1975)	86				
Brian Patterson vs. Texas A&M (O 22, 1983)	85	SE/	SON		
		1	Dan Dawson (2000)	206	
		2	Sean Washington (1992)	153	
		3	Rex Procter (1950)	150	C
		4	Nathan Bennett (1993)	123	Ĭ
		5	Bruce Henley (1971)	109	
		6	Larry Brune (1975)	104	
		7	Jason Hebert (1999)	103	
		8	Brian Patterson (1983)	102	
		9	Pinky Nesbit (1953)	94	
		GA	ME		
		1	Dan Dawson vs. SMU (N 4, 2000)	113	

	TOTAL POINTS		GAI	ИЕ	
CAI	REER		1	Griff Vance vs. SMU (N 17, 1916)	
1	Jarett Dillard (2005-08)	360	2	Butch Blume at Texas Tech (N 4, 196	
2	Chris Boswell (2010-13)	359		(4T	Ds, 6 PATs)
3	Trevor Cobb (1989-92)	260			
4	Clark Fangmeier (2006-2009)	254		TOUCHDOWNS	
5	Charles Ross (2009-13)	216	CAR	REER	
6	Robbie Beck (2000-03)	210	1	Jarett Dillard (2005-08)	60
7	Brennan Landry (2002-05)	184	2	Trevor Cobb (1989-92)	43
8	Derek Crabtree (1998-2001)	167	3	Charles Ross (2009-13)	36
9	Chase Clement (2005-08)	162	4	Robbie Beck (2000-03)	35
10	Froggy Williams (1947-49)	156	5	James Casey (2007-08)	28
	Darik Dillard (2013-16)	156	6	Chase Clement (2005-08)	26
			<u> </u>	Darik Dillard (2013-16)	26
SEA	SON		8	Chad Nelson (1994-97)	24
1	Jarett Dillard (2006)	126	<u>8</u> 9	Ed Bailey (2001-04)	23
2	Jarett Dillard (2008)	120	10	Dicky Maegle (1952-54)	22
3	James Casey (2008)	116		Benji Wood (1996-97)	22
4	Chris Boswell (2012)	114			
5	Benji Wood (1997)	96	SEA	SON	
6	Trevor Cobb (1992)	92	1	Jarett Dillard (2006)	21
	Charles Ross (2013)	92	2	Jarett Dillard (2008)	20
8	Clark Fangmeier (2008)	91	3	James Casey (2008)	19
9	Chris Boswell (2013)	89	4	Benji Wood (1997)	16
10	Trevor Cobb (1991)	84		Charles Ross (2013)	16
	Jarett Dillard (2007)	84	6	Trevor Cobb (1992)	15

RICE FOOTBALL | INDIVIDUAL RECORDS | 151

7	Trevor Cobb (1991)	14
	Jarett Dillard (2007)	14
9	Ed Bailey (2004)	13
	Chase Clement (2008)	13

GAME

1	Griff Vance vs. SMU (N 17, 1916)	6
2	Charles Ross vs. La Tech (N 16, 2013)	5
3	Dicky Maegle vs. Cornell (O 2, 1954)	4
	Butch Blume at Texas Tech (N 4, 1961)	4
	Lester Lehman vs. Baylor (D 2, 1967)	4
	Donald Hollas vs. Texas Tech (O 20, 1990)	4
	Benji Wood at Tulane (S 13, 1997)	4
	Robbie Beck at Fresno State (O 25, 2003)	4
	Ed Bailey, vs. SMU (O 9, 2004)	4
	Jarett Dillard vs. North Texas (S 27, 2008)	4
	Jeremy Eddington vs. ECU (N 20, 2010)	4

Z

CKI

F	FIELD GOALS ATTEMPTED CAREER 1 Chris Boswell (2010-13) 88 2 Mark Williams (1970-72) 57 3 Clark Fangmeier (2006-09) 48 4 James Hamrick (1983-85) 47 5 Brennan Landry (2002-05) 40 5 Clint Parsons (1987-90) 36 7 Derek Crabtree (1998-2001) 33 3 Alan Pringle (1973-74) 27 SEASON 1 Chris Boswell (2012) 29 2 Mark Williams (1972) 27 3 Mark Williams (1971) 22 James Hamrick (1985) 22 FIELD GOALS MADE CAREER 1 Chris Boswell (2010-13) 65 2 James Hamrick (1983-85) 33 3 Mark Williams (1970-72) 30 4 Clark Fangmeier (2006-09) 28 5 Derek Crabtree (1998-2001) 27 5 Derek Crabtree (1998-2001) 27		
CA	REER		1
1	Chris Boswell (2010-13)	88	-
2	Mark Williams (1970-72)		\$
3	Clark Fangmeier (2006-09)	48	
4	James Hamrick (1983-85)	47	1
5	Brennan Landry (2002-05)	40	2
6	Clint Parsons (1987-90)	36	7
7	Derek Crabtree (1998-2001)		5
8	Alan Pringle (1973-74)		4 5 6
SE/	ASON		8
1		29	
2	Mark Williams (1972)	27	1
3	Mark Williams (1971)	22	
	James Hamrick (1985)	22	
			C
	FIFID GOALS MAD	F İ	1 2
CA			2
1	Chris Boswell (2010-13)	65	
2			
3	Mark Williams (1970-72)	30	6
4	Clark Fangmeier (2006-09)	28	
5	Derek Crabtree (1998-2001)	27	
6	Clint Parsons (1987-90)	24	

1 4

9 Haden Tobola (2015-16) 15 10 Darrell Richardson (1991-92) 14 SEASON 1 Chris Boswell (2012) 23 2 James Hamrick (1985) 17 Chris Boswell (2011) 17 4 Mark Williams (1972) 15 5 Chris Boswell (2013) 14 6 Mark Williams (1971) 13 Clint Parsons (1990) 13 8 Alan Pringle (1973) 12 Matt Huelsman (1994) 12 10 James Hamrick (1984) 11 Chris Boswell vs. SMU (N 17, 2012) 5 2 Joel Baxter vs.TCU (0 10, 1981) 4 Matt Huelsman at TCU (0 29, 1994) 4 Chris Boswell at North Texas (S 11, 1994) 4 Chris Boswell at Kansas (S 8, 2012) 4 6 James Hamrick at Texas Tech (0 19, 1985) 3 James Hamrick xt Texas Tech (0 19, 1985) 3 James Hamrick vs. Arkansas (N 2, 1985) 3 James Hamrick vs. Arkansas (N 2, 1985) 3 Clint Parsons at Notre Dame	8	Alan Pringle (1973-74)	19	
10 Darrell Richardson (1991-92) 14 SEASON 1 Chris Boswell (2012) 23 2 James Hamrick (1985) 17 Chris Boswell (2011) 17 4 Mark Williams (1972) 15 5 Chris Boswell (2013) 14 6 Mark Williams (1971) 13 Clint Parsons (1990) 13 8 Alan Pringle (1973) 12 Matt Huelsman (1994) 12 10 James Hamrick (1984) 11 Chris Boswell (2010) 11 GAME 1 1 Chris Boswell vs. SMU (N 17, 2012) 5 2 Joel Baxter vs.TCU (0 10, 1981) 4 Matt Huelsman at TCU (0 29, 1994) 4 Chris Boswell at North Texas (S 11, 1994) 4 Chris Boswell at Kansas (S 8, 2012) 4 6 James Hamrick at Texas (O 5, 1985) 3 James Hamrick at Texas (O 5, 1985) 3 James Hamrick vs. Arkansas (N 2, 1985) 3 James Hamrick vs. Arkansas (N 2, 1985) 3 Clint Parsons	9			
SEASON 1 Chris Boswell (2012) 23 2 James Hamrick (1985) 17 Chris Boswell (2011) 17 4 Mark Williams (1972) 15 5 Chris Boswell (2013) 14 6 Mark Williams (1971) 13 1 Clint Parsons (1990) 13 8 Alan Pringle (1973) 12 10 James Hamrick (1984) 11 Chris Boswell (2010) 11 GAME 1 Chris Boswell vs. SMU (N 17, 2012) 5 2 Joel Baxter vs.TCU (0 10, 1981) 4 Matt Huelsman at TCU (0 29, 1994) 4 Chris Boswell at North Texas (S 11, 1994) 4 Chris Boswell at Kansas (S 8, 2012) 4 6 James Hamrick at Texas (O 5, 1985) 3 James Hamrick xt Texas (O 5, 1985) 3 James Hamrick vs. Arkansas (N 2, 1985) 3 Clint Parsons at Notre Dame (N 5, 1988) 3				
1 Chris Boswell (2012) 23 2 James Hamrick (1985) 17 Chris Boswell (2011) 17 4 Mark Williams (1972) 15 5 Chris Boswell (2013) 14 6 Mark Williams (1971) 13 Clint Parsons (1990) 13 8 Alan Pringle (1973) 12 Matt Huelsman (1994) 12 10 James Hamrick (1984) 11 Chris Boswell (2010) 11 GAME 1 Chris Boswell vs. SMU (N 17, 2012) 2 Joel Baxter vs.TCU (0 10, 1981) 4 Matt Huelsman at TCU (0 29, 1994) 4 Chris Boswell at North Texas (S 11, 1994) 4 Chris Boswell at Kansas (S 8, 2012) 4 6 James Hamrick at Texas (0 5, 1985) 3 James Hamrick at Texas Tech (0 19, 1985) 3 James Hamrick vs. Arkansas (N 2, 1985) 3 Clint Parsons at Notre Dame (N 5, 1988) 3			<u> </u>	-
Chris Boswell (2011) 17 4 Mark Williams (1972) 15 5 Chris Boswell (2013) 14 6 Mark Williams (1971) 13 Clint Parsons (1990) 13 8 Alan Pringle (1973) 12 Matt Huelsman (1994) 12 10 James Hamrick (1984) 11 Chris Boswell (2010) 11 GAME 1 Chris Boswell vs. SMU (N 17, 2012) 5 2 Joel Baxter vs.TCU (0 10, 1981) 4 Matt Huelsman at TCU (0 29, 1994) 4 Chris Boswell at North Texas (S 11, 1994) 4 Chris Boswell at Kansas (S 8, 2012) 4 6 James Hamrick at Texas (0 5, 1985) 3 James Hamrick vs. Arkansas (N 2, 1985) 3 James Hamrick vs. Arkansas (N 2, 1985) 3 Lames Hamrick vs. Arkansas (N 2, 1985) 3 Clint Parsons at Notre Dame (N 5, 1988)	SEA	SON		
Chris Boswell (2011) 17 4 Mark Williams (1972) 15 5 Chris Boswell (2013) 14 6 Mark Williams (1971) 13 Clint Parsons (1990) 13 8 Alan Pringle (1973) 12 Matt Huelsman (1994) 12 10 James Hamrick (1984) 11 Chris Boswell (2010) 11 GAME 1 Chris Boswell vs. SMU (N 17, 2012) 5 2 Joel Baxter vs.TCU (0 10, 1981) 4 Matt Huelsman at TCU (0 29, 1994) 4 Chris Boswell at North Texas (S 11, 1994) 4 Chris Boswell at Kansas (S 8, 2012) 4 6 James Hamrick at Texas (0 5, 1985) 3 James Hamrick vs. Arkansas (N 2, 1985) 3 James Hamrick vs. Arkansas (N 2, 1985) 3 Lames Hamrick vs. Arkansas (N 2, 1985) 3 Clint Parsons at Notre Dame (N 5, 1988)	1	Chris Boswell (2012)	23	_
4 Mark Williams (1972) 15 5 Chris Boswell (2013) 14 5 Mark Williams (1971) 13 6 Mark Williams (1971) 13 7 Clint Parsons (1990) 13 8 Alan Pringle (1973) 12 Matt Huelsman (1994) 12 10 James Hamrick (1984) 11 Chris Boswell (2010) 11 GAME 1 Chris Boswell vs. SMU (N 17, 2012) 5 2 Joel Baxter vs.TCU (0 10, 1981) 4 Matt Huelsman at TCU (0 29, 1994) 4 Chris Boswell at North Texas (S 11, 1994) 4 Chris Boswell at Kansas (S 8, 2012) 4 6 James Hamrick at Texas (0 5, 1985) 3 James Hamrick vs. Arkansas (N 2, 1985) 3 James Hamrick vs. Arkansas (N 2, 1985) 3 Clint Parsons at Notre Dame (N 5, 1988) 3	2			C
4 Mark Williams (1972) 15 5 Chris Boswell (2013) 14 5 Mark Williams (1971) 13 6 Mark Williams (1971) 13 7 Clint Parsons (1990) 13 8 Alan Pringle (1973) 12 Matt Huelsman (1994) 12 10 James Hamrick (1984) 11 Chris Boswell (2010) 11 GAME 1 Chris Boswell vs. SMU (N 17, 2012) 5 2 Joel Baxter vs.TCU (0 10, 1981) 4 Matt Huelsman at TCU (0 29, 1994) 4 Chris Boswell at North Texas (S 11, 1994) 4 Chris Boswell at Kansas (S 8, 2012) 4 6 James Hamrick at Texas (0 5, 1985) 3 James Hamrick vs. Arkansas (N 2, 1985) 3 James Hamrick vs. Arkansas (N 2, 1985) 3 Clint Parsons at Notre Dame (N 5, 1988) 3		Chris Boswell (2011)	17	1
5 Chris Boswell (2013) 14 6 Mark Williams (1971) 13 Clint Parsons (1990) 13 8 Alan Pringle (1973) 12 Matt Huelsman (1994) 12 10 James Hamrick (1984) 11 Chris Boswell (2010) 11 GAME 1 Chris Boswell vs. SMU (N 17, 2012) 5 2 Joel Baxter vs.TCU (0 10, 1981) 4 Matt Huelsman at TCU (0 29, 1994) 4 Chris Boswell at North Texas (S 11, 1994) 4 Chris Boswell at Kansas (S 8, 2012) 4 6 James Hamrick at Texas (0 5, 1985) 3 James Hamrick vs. Arkansas (N 2, 1985) 3 James Hamrick vs. Arkansas (N 2, 1985)	4	Mark Williams (1972)	15	1 2 3 4 5 6
Clint Parsons (1990 13 8 Alan Pringle (1973) 12 Matt Huelsman (1994) 12 10 James Hamrick (1984) 11 Chris Boswell (2010) 11 GAME 1 Chris Boswell vs. SMU (N 17, 2012) 5 2 Joel Baxter vs.TCU (O 10, 1981) 4 Matt Huelsman at TCU (O 29, 1994) 4 Chris Boswell at North Texas (S 11, 1994) 4 Chris Boswell at Kansas (S 8, 2012) 4 6 James Hamrick at Texas (O 5, 1985) 3 James Hamrick vs. Arkansas (N 2, 1985) 3 James Hamrick vs. Arkansas (N 2, 1985) 3 Clint Parsons at Notre Dame (N 5, 1988) 3	5	Chris Boswell (2013)	14	3
8 Alan Pringle (1973) 12 Matt Huelsman (1994) 12 10 James Hamrick (1984) 11 Chris Boswell (2010) 11 GAME 1 Chris Boswell vs. SMU (N 17, 2012) 5 2 Joel Baxter vs.TCU (O 10, 1981) 4 Matt Huelsman at TCU (O 29, 1994) 4 Chris Boswell at North Texas (S 11, 1994) 4 Chris Boswell at Kansas (S 8, 2012) 4 6 James Hamrick at Texas (O 5, 1985) 3 James Hamrick vs. Arkansas (N 2, 1985) 3 James Hamrick vs. Arkansas (N 2, 1985) 3 Clint Parsons at Notre Dame (N 5, 1988) 3	б	Mark Williams (1971)	13	4
Matt Huelsman (1994) 12 10 James Hamrick (1984) 11 Chris Boswell (2010) 11 GAME 1 Chris Boswell vs. SMU (N 17, 2012) 5 2 Joel Baxter vs.TCU (O 10, 1981) 4 Matt Huelsman at TCU (O 29, 1994) 4 Chris Boswell at North Texas (S 11, 1994) 4 Chris Boswell at Kansas (S 8, 2012) 4 5 James Hamrick at Texas (O 5, 1985) 3 James Hamrick at Texas (C 19, 1985) 3 James Hamrick vs. Arkansas (N 2, 1985) 3 Clint Parsons at Notre Dame (N 5, 1988) 3				5
10 James Hamrick (1984) 11 Chris Boswell (2010) 11 GAME 1 Chris Boswell vs. SMU (N 17, 2012) 5 2 Joel Baxter vs.TCU (O 10, 1981) 4 Matt Huelsman at TCU (O 29, 1994) 4 Chris Boswell at North Texas (S 11, 1994) 4 Chris Boswell at Kansas (S 8, 2012) 4 6 James Hamrick at Texas (O 5, 1985) 3 James Hamrick at Texas (O 19, 1985) 3 James Hamrick vs. Arkansas (N 2, 1985) 3 Clint Parsons at Notre Dame (N 5, 1988) 3	8	Alan Pringle (1973)	12	6
10 James Hamrick (1984) 11 Chris Boswell (2010) 11 GAME 1 Chris Boswell vs. SMU (N 17, 2012) 5 2 Joel Baxter vs.TCU (O 10, 1981) 4 Matt Huelsman at TCU (O 29, 1994) 4 Chris Boswell at North Texas (S 11, 1994) 4 Chris Boswell at Kansas (S 8, 2012) 4 6 James Hamrick at Texas (O 5, 1985) 3 James Hamrick at Texas (O 19, 1985) 3 James Hamrick vs. Arkansas (N 2, 1985) 3 Clint Parsons at Notre Dame (N 5, 1988) 3		Matt Huelsman (1994)	12	
GAME 1 Chris Boswell vs. SMU (N 17, 2012) 5 2 Joel Baxter vs.TCU (O 10, 1981) 4 Matt Huelsman at TCU (O 29, 1994) 4 Chris Boswell at North Texas (S 11, 1994) 4 Chris Boswell at Kansas (S 8, 2012) 4 6 James Hamrick at Texas (O 5, 1985) 3 James Hamrick vs. Arkansas (N 2, 1985) 3 Clint Parsons at Notre Dame (N 5, 1988) 3	10		11	S
1 Chris Boswell vs. SMU (N 17, 2012) 5 2 Joel Baxter vs.TCU (O 10, 1981) 4 Matt Huelsman at TCU (O 29, 1994) 4 Chris Boswell at North Texas (S 11, 1994) 4 Chris Boswell at Kansas (S 8, 2012) 4 6 James Hamrick at Texas (O 5, 1985) 3 James Hamrick vs. Arkansas (N 2, 1985) 3 Clint Parsons at Notre Dame (N 5, 1988) 3		Chris Boswell (2010)	11	1
1 Chris Boswell vs. SMU (N 17, 2012) 5 2 Joel Baxter vs.TCU (O 10, 1981) 4 Matt Huelsman at TCU (O 29, 1994) 4 Chris Boswell at North Texas (S 11, 1994) 4 Chris Boswell at Kansas (S 8, 2012) 4 6 James Hamrick at Texas (O 5, 1985) 3 James Hamrick vs. Arkansas (N 2, 1985) 3 Clint Parsons at Notre Dame (N 5, 1988) 3				1 2 3 4
2Joel Baxter vs.TCU (O 10, 1981)4Matt Huelsman at TCU (O 29, 1994)4Chris Boswell at North Texas (S 11, 1994)4Chris Boswell at Kansas (S 8, 2012)46James Hamrick at Texas (O 5, 1985)3James Hamrick at Texas Tech (O 19, 1985)3James Hamrick vs. Arkansas (N 2, 1985)3Clint Parsons at Notre Dame (N 5, 1988)3	GAN	1E		3
Matt Huelsman at TCU (O 29, 1994) 4 Chris Boswell at North Texas (S 11, 1994) 4 Chris Boswell at Kansas (S 8, 2012) 4 James Hamrick at Texas (O 5, 1985) 3 James Hamrick at Texas Tech (O 19, 1985) 3 James Hamrick vs. Arkansas (N 2, 1985) 3 Clint Parsons at Notre Dame (N 5, 1988) 3		Chris Boswell vs. SMU (N 17, 2012)	5	4
Chris Boswell at North Texas (S 11, 1994) 4 Chris Boswell at Kansas (S 8, 2012) 4 James Hamrick at Texas (O 5, 1985) 3 James Hamrick at Texas Tech (O 19, 1985) 3 James Hamrick vs. Arkansas (N 2, 1985) 3 Clint Parsons at Notre Dame (N 5, 1988) 3	2	Joel Baxter vs.TCU (O 10, 1981)		-
Chris Boswell at Kansas (S 8, 2012)45James Hamrick at Texas (O 5, 1985)3James Hamrick at Texas Tech (O 19, 1985)3James Hamrick vs. Arkansas (N 2, 1985)3Clint Parsons at Notre Dame (N 5, 1988)3		Matt Huelsman at TCU (O 29, 1994)	4	6
James Hamrick at Texas Tech (O 19, 1985) 3 James Hamrick vs. Arkansas (N 2, 1985) 3 Clint Parsons at Notre Dame (N 5, 1988) 3		Chris Boswell at North Texas (S 11, 1994)	4	/
James Hamrick at Texas Tech (O 19, 1985) 3 James Hamrick vs. Arkansas (N 2, 1985) 3 Clint Parsons at Notre Dame (N 5, 1988) 3		Chris Boswell at Kansas (S 8, 2012)	4	6 7 8 9
James Hamrick vs. Arkansas (N 2, 1985) 3 Clint Parsons at Notre Dame (N 5, 1988) 3	б			9
Clint Parsons at Notre Dame (N 5, 1988) 3		James Hamrick at Texas Tech (O 19, 1985)) 3	
		James Hamrick vs. Arkansas (N 2, 1985)		-
Sammy Hartman vs. TCU (O 14, 1989) 3		Clint Parsons at Notre Dame (N 5, 1988)		
		Sammy Hartman vs. TCU (O 14, 1989)	3	-

Johnny Bagwell vs. Houston (N 26, 1993) 3 Derek Crabtree at Air Force (N 21, 1998) 3 Luke Juist at Tulsa (O 30, 2004) 3

FIELD GOAL PERCENTAGE

CA	REER (Minim	um 20 Att.)
1	Derek Crabtree (1998-2001)	81.8 (27-33)
2	Chris Boswell (2010-)	73.9 (65-88)
3	Alan Pringle (1973-74)	70.4 (19-27)
4	James Hamrick (1983-86)	70.2 (33-47)
5	Clint Parsons (1987-90)	66.7 (24-36)
6	Darrell Richardson (1991-92)	63.6 (14-22)

SEA	SON	(Minimum 10 Att.)
1	Derek Crabtree (1999)) 88.9 (8-9)
2	Clint Parsons (1990)	86.7 (13-15)
2 3	Chris Boswell (2011)	81.0 (17-21)
4	Alan Pringle (1973)	80.0 (12-15)
	Alvaro Arenas (1975)	80.0 (8-10)
6	Chris Boswell (2012)	79.3 (23-29)
7	James Hamrick (1985)) 77.3 (17-22)
8	Joel Baxter (1981)	75.0 (9-12)
9	Sammy Hartman (198	39) 72.7 (8-11)
	Darrell Richardson (19	992) 72.7 (8-11)
	Clark Fangmeier (200	6) 72.7 (8-11)

	LONGEST FIELD GOALS		23 Max Webb vs. TCU (N 19, 1960)	50	SE/	ASON		SEASON
	(50 Yards or More)		Chris Boswell at North Texas (S 11, 2010)	50	1	Clark Fangmeier (2008)	73	1 Clark Fangmeier (2008) 73
1	James Hamrick at Texas Tech (O 19, 1985)	57	Chris Boswell at North Texas (S 11, 2010)	50	2	Chris Boswell (2013)	49	2 Chris Boswell (2013) 47
	Chris Boswell at La. Tech (S 15, 2012)	57	Chris Boswell at NMSU (O 19, 2013)	50	3	Clark Fangmeier (2007)	47	3 Clark Fangmeier (2007) 46
3	Chris Boswell vs. SMU (N 17, 2012)	56				Chris Boswell (2012)	47	4 Chris Boswell (2012) 45
5	Chris Boswell vs. Kansas (S14, 2013)	56	PATS ATTEMPTED		5	Chris Boswell (2010)	44	5 Chris Boswell (2010) 41
5	James Hamrick at SMU (N 5, 1983)	55			6	Scott Grimes (1997)	39	<u>6 Mike Ruff (1996) 36</u>
6	James Hamrick at Air Force (S 21, 1985)	54	CAREER		7	Mike Ruff (1996)	36	7 Johnny Bagwell (1993) 35
0	Chris Boswell vs. Tulane (N 19, 2011)	54	1 Clark Fangmeier (2006-09)	181	8	Darrell Richardson (1992)	35	Clark Fangmeier (2006) 35
8	Joel Baxter vs. Baylor (N 13, 1982)	53	2 Chris Boswell (2010-13)	172		Johnny Bagwell (1993)	35	9 Darrell Richardson (1992) 34
0	James Hamrick at Texas (O 5, 1985)	53	3 Brennan Landry (2002-05)	124		Clark Fangmeier (2006)	35	10 Brennan Landry (2003) 34
	Luke Juist vs. Navy (O 22, 2005)	53	4 Derek Crabtree (1998-2001)	89				
	Chris Boswell vs. UCLA (A 30, 2012)	53	5 (*) Froggy Williams (1946-49)	75		PATS MADE		GAME
	Chris Boswell vs. SMU (N 17, 2012	53	6 Darrell Richardson (1991-92)	65				1 Clark Fangmeier vs. North Texas (S 27, 2008)11
13	Robert Hubble vs. LSU (S 27, 1980)	52	7 Wes Hansen (1976-79)	62		REER	170	2 Derek Crabtree vs. Tulsa (N 10, 2001) 8
15	Mike Ruff at Texas Tech (O 21, 1995)	52	Haden Tobola (2015-16)	62	$\frac{1}{2}$	Clark Fangmeier (2006-09)	179	Clark Fangmeier vs. UTEP (N 3, 2007) 8
	Scott Grimes at Houston (S 4, 1999)	52	9 Mike Ruff (1994-96)	55	$\frac{2}{2}$	Chris Boswell (2010-13)	164	Clark Fangmeier vs. SMU (A 29, 2008) 8
	Derek Crabtree at SMU (N 24, 2001)	52	10 Scott Grimes (1996-99)	53	3	Brennan Landry (2002-05)	118	Clark Fangmeier vs. Houston (N 29, 2008) 8
17	James Hamrick at Houston (D 1, 1984)	51			4	Derek Crabtree (1998-2001)	86	Chris Boswell, vs. ECU, (N 20, 2010) 8
17	Glen Ray Hines at Indiana (S 12, 1987)	51	(*) - PAT attempts unavailable.		5	Froggy Williams (1946-49)	75	Haden Tobola vs. Prairie View (O 22, 2016) 8
	Chris Boswell at Houston (O 27, 2011)	51	Only PATs Made included.		6	Darrell Richardson (1991-92)	62	7 Johnny Bagwell vs. Iowa State (S 25, 1993) 7
	Chris Boswell vs. Tulane (N 19, 2011)	51			/	Haden Tobola (2015-16)	59	Derek Crabtree vs. San Jose State (O 16, 1999) 7
	Chris Boswell vs. SMU (N 17, 2011)	51			8	Wes Hansen (1976-79)	58	Brennan Landry vs. Nevada (N 1, 2003) 7
	Chris Boswell at UTEP (N 24, 2012)	51			9	Mike Ruff (1994-96)	55	Brennan Landry at LA Tech (N 27, 2003) 7
	CHIIS DOSWEII AL OTEP (IN 24, 2012)				10	Mark Williams (1970-72)	49	Brennan Landry at San Jose State (O 2, 2004) 7
								Clark Fangmeier at UTEP (N 1, 2008) 7
								Chris Boswell vs. LA Tech (N 16, 2013) 7

	PUNTS			YARDS			PUNTING AVERAG	jΕ	GA	ME (Minimum 5 Attempts)	
CA	REER		CA	REER		CA	REER		1	Jared Scruggs vs. Tulsa (N 8, 2003)	52.4
1	Dale Walters (1980-83)	287	1	Dale Walters (1980-83)	11,242	1	Kyle Martens (2008-11)	43.0	2	Tucker Phillips at BYU (N 9, 1996)	51.4
2	Huey Keeney (1945-48)	236	2	Kyle Martens (2008-11)	9,890	2	James Farrimond (2012-15)	42.4	3	James Farrimond at UTEP (N 6, 2015)	51.2
3	Kyle Martens (2008-11)	230	3	Travis Hale (1999-2002)	9,387	3	Jared Scruggs (2003-06)	41.4	4	Kyle Martens vs. Purdue (S 9, 2011)	50.1
4	Travis Hale (1999-2002)	231	4	Mike Landrum (1973-75)	9,043	4	Tucker Phillips (1992-96)	40.9	5	Kyle Martens vs. Tulsa (O 3, 2009)	50.0
5	Mike Landrum (1973-75)	228	5	Tucker Phillips (1992-96)	9,002	5	Travis Hale (1999-2002)	40.6		Kyle Matrens vs. Northwestern (S 18, 2010	
6	Tucker Phillips (1992-96)	220	6	Huey Keeney (1945-48)	8,949	6	Steve Kidd (1983-86)	40.4	7	Steve Kidd at Texas (O 5, 1985)	49.7
7	Steve Gleaves (1977-79)	217	7	Steve Gleaves (1977-79)	8,506	7	Mark Williams (1970-72)	40.0		Jared Scruggs vs. UTEP (O 29, 2005)	49.7
8	Kosse Johnson (1951-53)	205	8	James Farrimond (2012-15)	8,386	8	Mike Landrum (1973-75)	39.7	9	Travis Hale at Boise State (N 9, 2002)	49.6
			9	Jared Scruggs (2003-06)	8,276	9	Steve Gleaves (1977-79)	39.20	10	Huey Keeney vs. Baylor (N 30, 1946)	49.4
SE/	ASON		10	Kosse Johnson (1951-53)	7,347	10	Dale Walters (1980-83)	39.17			
1	Steve Gleaves (1977)	86								LONGEST PUNTS	
2	Mike Landrum (1973)	84	SE/	ASON		SE/	SON		1	Dale Walters vs. Arkansas (O 31, 1981)	84
3	Bucky Allshouse (1969)	83	1	Dale Walters (1983)	3,452	1	Kyle Martens (2010)	45.98	2	Tommy Lewis at Texas A&M (O 23, 197	
4	Kosse Johnson (1951)	82	2	Kyle Martens (2011)	3,403	2	Steve Kidd (1985)	45.94	2	Dale Walters at Arkansas (O 30, 1982)	
	Kosse Johnson (1952)	82	3	Mike Landrum (1973)	3,323	3	Tucker Phillips (1996)	45.91		Clint Parsons at TCU (O 13, 1990)	80
	Dale Walters (1983)	82	4	Steve Gleaves (1977)	3,296	4	Jared Scruggs (2003)	45.90			00
			5	Bucky Allshouse (1969)	3,182	5	Mark Bundage (2009)	44.2			
GA	ME					6	Tucker Phillips (1995)	43.6			
1	Kosse Johnson at TCU (N 24, 1951)	12					Kyle Martens (2009)	43.6			
	Kosse Johnson vs. LSU (O 4, 1952)	12					Kyle Martens (2011)	43.6			
	Bucky Allshouse vs. LSU (S 27, 1969)	12				9	James Farrimond (2015)	43.1			
	Bucky Allshouse at Texas (O 25, 1969)	12				10	Jared Scruggs (2005)	42.8			
	Bobby Schrader vs. Houston, (D 2, 1989) 12									

Year Play	yer	Att.	Yards	Avg.	TD	LP	Year Player	Att.	Yards	Avg.	TD	LP	Year Player	Att.	Yards	Avg.	TD	LP
1951 Ted	dy Riggs	114	639	5.6	4		1978 Earl Cooper	95	350	3.7	3	24	2004 Ed Bailey	208	1021	4.9	12	41
1952 Koss	se Johnson	108	592	5.5	-		1979 Earl Cooper	146	536	3.7	5	70	2005 Quinton Smith	140	902	6.4	5	58
1953 Koss	se Johnson (*)	187	944	5.1	-	_	1980 Calvin Fance	192	730	3.8	4	35	2006 Quinton Smith	211	1096	5.2	10	69
1954 Dick	ky Maegle (*)	144	905	6.3	11		1981 Tim Sanders	116	408	3.5	0	15	2007 Chase Clement	144	535	3.7	8	59
1955 Jerry	y Hall	55	255	4.6	1		1982 Tim Sanders	111	379	3.4	0	16	2008 C.J. Ugokwe	167	809	4.8	2	47
1956 Rayı	mond Chilton	92	405	4.4	2	_	1983 Kevin Trigg	198	579	2.9	3	29	2009 Charles Ross	97	491	5.1	11	54
1957 King	g Hill	90	446	5.0	5	_	1984 Larry Collins	88	358	4.1	1	16	2010 Sam McGuffie	197	883	4.5	6	50
1958 Pat l	Bailey	63	342	5.4	2	_	1985 Antonio Brinkley	168	860	5.1	4	73	2011 Tyler Smith	155	860	5.5	5	97#
1959 Bill B	Bucek	117	511	4.3	4		1986 Marc Scott	94	325	3.5	2	23	2012 Charles Ross	147	800	5.4	5	64
1960 Rob	ert Wayt	83	392	4.7	2	21	1987 Lorenzo Cyphers	170	751	4.4	5	48	2013 Charles Ross	211	1280	6.1	15+	48
1961 Rola	and Jackson	88	415	4.4	5	18	1988 Lorenzo Cyphers	163	516	3.2	3	16	2014 Jowan Davis	245	956	3.9	6	54
1962 Paul	l Piper	85	387	4.5	3		1989 Trevor Cobb	169	545	3.2	3	32	2015 Darik Dillard	135	698	5.2	5	34
1963 Paul	l Piper	128	475	3.7	3	_	1990 Trevor Cobb	283	1325	4.7	10	62	2016 Samuel Stewart	76	479	6.3	3	42
1964 Gen	e Fleming	103	395	3.8	1	81	1991 Trevor Cobb (*)	360	1692	4.7	14	79						
1965 Lest	ter Lehman	101	422	4.2	1		1992 Trevor Cobb (*)	279	1386	5.0	11	64	(*) Led SWC in rushing					
1966 Rob	by Shelton	150	607	4.1	6	51	1993 Yoncy Edmonds	199	941	4.7	7	50	(^) Led WAC in rushing					
1967 Terr	y Shelton	133	651	4.9	5	42	1994 Spencer George	185	804	4.3	4	54	(#) School and C-USA record					
1968 Terr	y Conley	182	681	3.8	8	20	1995 Yoncy Edmonds	84	490	5.8	2	75						
1969 Mike	e Spruill	101	440	4.4	8	64	1996 Chad Nelson	128	801	6.3	11	56						
1970 Stah	nle Vincent	91	453	5.0	1	55	1997 Michael Perry (^)	162	1034	6.4	10	66						
<u>1971 Stah</u>	nle Vincent	243	945	3.9	3	53	1998 Chad Richardson	181	746	4.1	6	60						
1972 Gary	y Ferguson	160	639	4.0	1	37	1999 Chad Richardson	203	831	4.1	11	60						
1973 Gary	y Ferguson	99	385	3.9	1	21	2000 Jamie Tyler	95	400	4.2	5	39						
1974 Gary	y Ferguson	117	417	3.8	1	30	2001 Kyle Herm	205	897	4.4	11	42						
1975 Johr	n Coleman	172	782	4.6	3	22	2002 Robbie Beck	120	601	5.0	8	47						
1076 Jam	ies Sykes	100	435	4.4	5	39	2003 Thomas Lott	98	714	7.3	3	49						

Year Player	CompAtt.	Pct.	Yds.	TD-Int.	LP	Year Player	CompAtt.	Pct.	Yds.	TD-Int.	LP	Year Player	CompAtt.	Pct.	Yds.	TD-Int.	LP
1951 Dan Drake	51-109	48.8	859	11-9	_	1977 Randy Hertel	156-356	43.8	1620	9-24	_	2003 Greg Henderson	37-81	45.7	485	2-7	69
1952 Dan Drake	49-129	38.0	630	4-9	_	1978 Randy Hertel	156-279	55.9	1677	12-11	_	2004 Greg Henderson	33-76	43.4	487	3-8	55
1953 Leroy Fenstemaker	21-58	36.2	328	0-3	_	1979 Randy Hertel (*)	147-294	50.0	1652	7-24	68	2005 Chase Clement	53-124	42.7	582	5-6	51
1954 Pinky Nisbet	37-62	59.7	419	3-4	_	1980 Randy Hertel	102-192	53.1	1212	10-9	41	2006 Chase Clement	153-265	57.7	1707	21-5	80
1955 Pinky Nisbet	25-49	51.0	339	1-4	_	1981 Michael Calhoun	98-233	42.1	1480	21-15	45	2007 Chase Clement	300-508	59.1	3277	29-16	61
1956 Frank Ryan	60-109	55.0	704	4-7	_	1982 Doug Johnson	79-162	.48.8	936	6-14	45	2008 Chase Clement	326-490	66.5	4119	44-7	80
1957 King Hill	44-82	53.7	798	4-5	_	1983 Philip Money	97-197	49.2	1131	4-11	42	2009 Nick Fanuzzi	162-270	60.0	1598	11-8	80
1958 Alvin Hartman	22-51	43.1	429	5-5	_	1984 Kerry Overton (*)	117-271	43.2	1593	7-16	75	2010 Nick Fanuzzi	151-241	62.7	1681	11-9	59
1959 Bill Bucek	20-55	36.4	259	1-4	_	1985 Mark Comalander	100-182	55.0	1232	7-6	63	2011 Nick Fanuzzi	112-193	58.0	1123	7-2	67
1960 Billy Cox	45-80	56.3	510	3-7	_	1986 Mark Comalander	116-219	53.0	1430	8-15	80	2012 Taylor McHargue	194-325	59.7	2209	12-5	50
1961 Randall Kerbow	37-79	46.8	505	3-6	_	1987 Mark Comalander	102-214	47.7	1191	7-13	53	2013 Taylor McHargue	169-324	52.2	2345	17-8	75
1962 Randall Kerbow	53-143	37.1	703	7-14	_	1988 Quentis Roper	135-271	49.8	1607	7-9	63	2014 Driphus Jackson	191-331	57.7	2842	24-8	88
1963 Walter McReynolds	53-117	45.3	728	7-7	65	1989 Donald Hollas	156-276	56.5	1815	5-9	53	2015 Driphus Jackson	185-316	58.5	2348	18-7	60
1964 Walter McReynolds	58-111	52.2	675	8-8	34	1990 Donald Hollas	151-265	57.0	1808	8-18	62	2016 Tyler Stehling	194-316	61.4	2049	12-7	64
1965 David Ferguson	44-109	40.4	584	1-7	_	1991 Greg Willig	75-141	53.2	974	5-5	46						
1966 Robert Hailey	72-149	48.3	859	2-12	42	1992 Bert Emanuel	94-180	52.2	1558	11-6	80	(*) Led SWC and NCAA in	passing				
1967 Robert Hailey	111-222	50.0	1437	6-16	_	1993 Bert Emanuel	118-204	57.8	1521	12-4	69	(^) Led SWC in passing					
1968 Robby Shelton	53-109	48.6	594	2-10	_	1994 Josh LaRocca	65-130	50.0	806	9-8	47						
1969 Stahle Vincent	51-100	51.0	556	3-7	_	1995 Josh LaRocca	59-118	50.0	807	4-5	77						
1970 Philip Wood	39-112	34.8	489	5-9	_	1996 Chad Richardson	9-43	20.9	259	2-1	69						
1971 Bruce Gadd	87-180	48.3	1061	6-18	53	1997 Chad Nelson	20-50	40.0	526	2-3	76						
1972 Bruce Gadd (*)	171-323	52.6	2075	11-22	37	1998 Chad Richardson	34-91	37.4	598	2-3	52						
1973 Tommy Kramer	58-139	41.7	705	2-7	53	1999 Chad Richardson	36-88	41.9	563	7-5	39						
1974 Tommy Kramer	67-170	39.4	857	6-10	55	2000 Ben Wulf	30-66	45.5	449	4-3	68						
1975 Tommy Kramer (*)	113-226	50.0	1328	8-16	41	2001 Kyle Herm	72-142	50.7	1121	8-2	64						
1976 Tommy Kramer (^)	269-501	53.7	3317	21-19	80	2002 Kyle Herm	42-86	48.8	685	4-3	69						

Year Player	Rec.	Yds.	Avg.	TD	LP	Year Player	Rec.	Yds.	Avg.	TD	LP	Year Player	Rec.	Yds.	Avg.	TD	LP
1951 Bill Howton	33	747	22.6	7	_	1975 Ed Lofton	31	261	8.4	0	33	Jason Blackwell	4	113	28.3	1	69
1952 Jack Day	20	301	15.0	-		Kenneth Roy	26	351	13.5	2	41	1997 Jason Blackwell	14	210	15.0	0	26
1953 Dan Hart	15	239	15.9	1		1976 James Sykes (*)	76	653	8.6	2	80	1998 Jason Blackwell	22	422	19.2	2	52
1954 Dicky Maegle	18	198	11.0	0	_	David Houser	52	931	17.8	5	52	1999 Raphael Tillman	14	218	15.6	3	29
1955 Marshall Crawford	11	172	15.6	1		1977 David Houser	55	795	14.5	5		2000 Gavin Boothe	18	313	17.4	3	32
1956 Buddy Dial	21	357	17.0	5	_	1978 Doug Cunningham	39	430	11.0	1	44	2001 Gilbert Okoronkwo	23	439	19.1	2	40
1957 Buddy Dial (*)	21	508	24.2	4	_	David Houser	38	481	12.7	7	41	2002 Marcus Battle	26	430	16.5	2	54
1958 Buddy Dial	19	264	13.9	4	_	1979 Earl Cooper (*)	47	463	9.9	2	68	2003 Marcus Battle	19	333	17.5	1	69
1959 Thomas Stellman	7	108	15.4	0	_	1980 Robert Hubble	38	482	12.7	2	24	2004 Marcus Battle	15	213	14.2	0	55
Bill Bucek	7	69	9.9	1	_	1981 Hosea Fortune	29	489	16.9	6	39	2005 Jarett Dillard	35	524	15.0	5	51
1960 Johnny Burrell	20	266	13.3	3	30	1982 Melvin Robinson	34	584	17.2	1	54	2006 Jarett Dillard	91	1247	13.7	21 (#)	65
1961 Johnny Burrell	7	133	19.0	1	34	1983 Ricky Askew	25	337	13.5	0	28	2007 Jarett Dillard	79	1058	13.4	14	60
1962 Gene Raesz	29	363	12.5	2	_	1984 Melvin Robinson	46	593	12.9	3	34	2008 James Casey (+)	111	1329	12.0	13	47
1963 Jerry Kelley	17	225	13.2	3	_	1985 Darrick Wells	36	612	17.0	5	67	Jarett Dillard	87	1310	15.1	20	80
John Sylvester	15	251	16.7	2	_	1986 Kenny Major	38	409	10.8	3	39	2009 Toren Dixon	60	660	11.0	6	80
1964 Billy Hale	14	170	12.1	1	_	1987 Lorenzo Cyphers	31	187	6.0	1	28	2010 Sam McGuffie	39	384	9.8	3	64
1965 Tommy Tyner	27	295	10.9	1	20	Mike Boudousquie	30	394	13.1	1	40	2011 Vance McDonald	44	541	12.3	5	49
1966 Glen Hine	29	323	11.1	1	28	1988 Mike Boudousquie	38	657	17.3	4	63	2012 Jordan Taylor	57	826	14.5	3	46
1967 Larry Davis	54	708	13.1	-	38	1989 Eric Henley	81	900	11.1	5	53	2013 Jordan Taylor	55	848	15.4	8	75
1968 Larry Davis	31	410	13.2	4	39	1990 Eric Henley	48	607	12.7	5	38	2014 Jordan Taylor	54	842	15.6	7	88
1969 Bob Brown	35	375	10.7	3	46	1991 Eric Henley	31	410	13.2	4	27	2015 Zach Wright	39	554	14.2	5	36
1970 Macon Hughes	13	116	8.9	1	_	1992 Louis Balady	31	552	17.8	4	80	2016 Zach Wright	38	348	9.1	1	29
Mike Phillips	12	192	16.0	0	_	1993 Jimmy Lee	36	365	10.1	2	25						
1971 Gary Butler	27	397	14.7	2	52	Ed Howard	32	431	13.5	3	69	(*) Led SWC					
1972 Gary Butler (*)	45	708	15.7	1	34	1994 Ed Howard	19	315	16.6	6	47	(+) Led Conference USA					
1973 Ed Lofton	39	534	13.7	3	53	1995 Jeff Venghaus	22	371	16.9	1	47	(#) Led NCAA					
1974 Ed Lofton (*)	42	483	11.5	2	56	1996 Thad Bridges	15	103	6.9	0	11						

Year	Player 1	TDs (R-P-RT)	PAT	PAT2	FG	TP	Year	Player	TDs (R-P-RT)	PAT	PAT2	FG	TP	Year	Player	TDs (R-P-RT)	PAT	PAT2	FG	TP
1951	Bill Howton	0-7-0				42	1976	Kenneth Roy	0-9-0				54	2002	Brennan Landry		31-33		8-15	55
1952	Kosse Johnson	5-0-0				30	1977	Earl Cooper	7-1-0		1-1		50	2003	Robbie Beck	12-0-0				72
1953	Kosse Johnson (*)	10-0-0		2		62	1978	David Houser	0-7-0		1-1		44	2004	Ed Bailey	12-1-0				78
1954	Dicky Maegle (*)	11-0-1				72	1979	Earl Cooper	5-2-0				42	2005	John Wall	7-0-0				42
1955	Jerry Hall	1-1-1				18	1980	Stanley Sam		20-21		6-12	38	2006	Jarett Dillard	0-21-0				126
1956	Buddy Dial	0-5-0				30	1981	Joel Baxter		16-17		9-12	43	2007	Jarett Dillard	0-14-0				84
1957	King Hill (*)	5-0-0	17-22			47	1982	Joel Baxter		14-16		4-7	26	2008	Jarett Dillard	0-20-0				120
1958	Bill Bucek	1-0-0	12-14		4-7	30	1983	Kevin Trigg	3-0-0		1-1		20	2009	Charles Ross	11-0-0				66
1959	Bill Bucek	4-1-0	2-4		0-3	32	1984	James Hamrick		20-23		11-16	53	2010	Chris Boswell	0-0-0	41-44		11-17	74
1960	Billy Cox	6-0-0				30	1985	James Hamrick		18-20		17-22	69	2011	Chris Boswell	0-0-0	31-32		17-21	82
1961	Butch Blume (*)	5-1-0	20-22		6-9	74	1986	Darrell Goolsby	0-4-0				24	2012	Chris Boswell	0-0-0	45-47		23-29	114
1962	Randall Kerbow	2-0-0	15-15		1-2	30	1987	Glen Ray Hines		19-25		10-17	49	2013	Charles Ross	15-1-0+				96
1963	Larry Rice		13-19		4-6	25	1988	Clint Parsons		14-16		9-17	41	2014	Darik Dillard	11-1-0				72
1964	Gene Fleming	1-4-0				30	1989	Donald Hollas	7-0-0				42	2015	Haden Tobola		28-28		8-13	52
1965	Chuck Latourette	5-0-1				36	1990	Donald Hollas	11-0-0				66	2016	Haden Tobola		31-34		7-11	52
1966	Robby Shelton	6-0-0		1		38	1991	Trevor Cobb	14-0-0				84							
1967	Lester Lehman	5-0-0				30	1992	Trevor Cobb	11-4-0		1-1		92	(*) Leo	SWC					
	Terry Shelton	5-0-0				30	1993	Johnny Bagwell		35-35		10-16	65	(#) Leo	JAW b					
1968	Terry Conley	8-0-0				48	1994	Matt Huelsman		17-18		12-18	53	(+) Le	d Conference US/	A				
1969	Mike Spruill	8-0-0				48	1995	Mike Ruff		19-19		9-14	46							
1970	Mark Williams		22-22		2-8	28	1996	Chad Nelson	11-0-0				66							
1971	Mark Williams		9-10	1	3-22	48	1997	Benji Wood (#)	16-0-0				96							
1972	Mark Williams		18-18	1	5-27	63	1998	Jamie Tyler	8-0-0				48							
1973	Alan Pringle		14-14	1	2-15	50	1999	Chad Richardsor	n 11-0-0		1-2		68							
1974	Alan Pringle		8-9	7	7-12	29	2000	Derek Crabtree		26-28		8-12	50							
1975	Alvaro Arenas		20-20	8	3-20	44	2001	Kyle Herm	11-0-0				66							

	-		_				-	
Year	Player	Rush	Pass	Yards	G/Avg.	Year	Player	Rush
1951	Dan Drake	-151	859	708	70.8	<u>1977</u>	Randy Hertel	-159
1952	Kosse Johnson	592	11	603	60.3	<u>1978</u>	Randy Hertel	-58
1953	Kosse Johnson	944	1	945	94.5	1979	Randy Hertel	-195
1954	Dicky Maegle	905	0	905	90.5	1980	Randy Hertel	-8
1955	Pinky Nisbet	83	339	422	42.2	1981	Michael Calhoun	338
1956	Frank Ryan	101	704	805	80.5	1982	Doug Johnson	72
1957	King Hill (*)	446	78	1244	124.4	1983	Philip Money	-33
1958	Alvin Hartman	85	429	514	51.4	1984	Kerry Overton	27
1959	Bill Bucek	511	259	770	77.0	1985	Mark Comalander	-76
1960	Billy Cox	106	510	616	61.6	1986	Mark Comalander	-47
1961	Randall Kerbow	249	505	754	75.4	1987	Quentis Roper	306
1962	Randall Kerbow	27	703	730	73.0	1988	Quentis Roper	315
1963	Walter McReynolds	81	728	809	80.9	1989	Donald Hollas	431
1964	Walter McReynolds	37	675	712	71.2	1990	Donald Hollas	195
1965	David Ferguson	408	584	992	99.2	1991	Trevor Cobb	1692
1966	Robby Shelton	607	328	935	93.5	1992	Bert Emanuel	680
1967	Robert Hailey	8	1437	1445	144.5	1993	Bert Emanuel	476
1968	Robby Shelton	479	594	1073	107.3	1994	Josh LaRocca	323
1969	Stahle Vincent	277	556	833	83.3	1995	Josh LaRocca	198
1970	Philip Wood	356	489	845	84.5	1996	Chad Nelson	801
1971	Stahle Vincent	945	38	983	89.4	1997	Chad Nelson	953
1972	Bruce Gadd (*)	-74	2075	2001	181.9	1998	Chad Richardson	746
1973	Tommy Kramer	4	705	709	64.5	1999	Chad Richardson	831
1974	Tommy Kramer	-37	847	810	73.6	2000	Corey Evans	395
1975	Tommy Kramer (*)	217	1328	1545	140.5	2001	Kyle Herm	897
1976	Tommy Kramer (^)	-45	3317	3272	297.5	2002	Kyle Herm	416

Year	Player	Rush	Pass	Yards	G/Avg.
2003	Greg Henderson	615	485	1100	100.0
2004	Greg Henderson	566	487	1053	117.0
2005	Joel Armstrong	555	554	1109	100.8
2006	Chase Clement	481	1707	2188	273.5
2007	Chase Clement	535	3377	3912	326.0
2008	Chase Clement	693	4119	4812	370.2
2009	Nick Fanuzzi	-1	1598	1597	159.7
2010	Nick Fanuzzi	13	1681	1694	169.4
2011	Taylor McHargue	124	1072	1196	132.9
2012	Taylor McHargue	667	2209	2876	239.7
2013	Taylor McHargue	464	2345	2809	200.6
2014	Driphus Jackson	401	2842	3243	249.5
2015	Driphus Jackson	167	2348	2515	209.6
2016	Tyler Stehling	309	2049	2358	214.4
1					

(*) Led NCAA and SWC in total offense (^) Led SWC in total offense

Pass Yards

 G/Avg.

132.8

147.2

132.5

120.4

165.3

168.0 99.8

147.3

192.7

125.7

108.2 174.7

249.6

182.1

153.8

203.5

181.6

112.9

143.6

96.2

134.5

134.4

126.7

83.2

168.2

100.1

Year	Player	Yards	Rush	Rec.	Ret. P	lays	Year	Player	Yards	Rush	Rec.	Ret.	Plays	Year	Player	Yards	Rush	Rec.	Ret.	Plays
1953	Kosse Johnson	1316	944	129	243	202	1979	Earl Cooper	999	536	463	0	193	2005	Quinton Smith	942	902	40	0	147
1954	Dicky Maegle	1512	905	198	409	183	1980	Calvin Fance	907	730	177	0	211	2006	Quinton Smith	1608	1096	410	102	257
1955	Jerry Hall	360	255	3	102	67	1981	Hosea Fortune	489	0	489	0	29	2007	Jarett Dillard	1057	0	1057	0	79
1956	Raymond Chilton	516	405	63	48	101	1982	Melvin Robinson	794	11	584	199	53	2008	James Casey	1682	241	1329	112	182
1957	King Hill	529	446	0	83	97	1983	Kevin Trigg	638	579	39	20	209	2009	Shane Turner	901	24	4	881	49
1958	Gordon Speer	491	241	91	159	77	<u>1984</u>	Melvin Robinson	706	81	593	32	62	2010	Sam McGuffie	1277	883	382	0	236
1959	Bill Bucek	737	511	69	157	135	1985	Antonio Brinkley	1299	860	164	275	193	2011	Tyler Smith	1169	860	309	0	194
1960	Bob Wayt	739	392	132	215	113	1986	Quentis Roper	1071	230	0	841	115	2012	Charles Ross	898	800	98	0	157
1961	Butch Blume	653	308	77	268	82	1987	Lorenzo Cyphers	938	751	187	0	202	2013	Charles Ross	1317	1280	37	0	216
1962	Ronnie Graham	743	202	66	475	90	1988	Eric Henley	1150	330	283	537	132	2014	Jowan Davis	1064	956	108	0	258
1963	Gene Fleming	988	270	85	633	101	1989	Trevor Cobb	1325	545	161	619	226	2015	Austin Walter	1097	437	8	652	110
1964	Gene Fleming	748	395	87	266	125	1990	Trevor Cobb (*)	1674	1325	312	37	321	2016	Austin Walter	727	343	51	327	97
1965	Chuck Latourette	1005	408	138	459	130	1991	Trevor Cobb (*)	1844	1692	136	16	375	(*) Led	SWC					
1966	L.V. Benningfield	831	597	71	163	148	1992	Trevor Cobb (*)	1669	1386	283	0	301	(^) Lec	WAC in All-Purpose	yards				
1967	Terry Shelton	820	651	146	23	145	1993	Yoncy Edmonds	1027	941	86	0	209							
1968	Tony Conley	757	681	76	0	190	1994	Spencer George	936	804	132	0	199							
1969	Mike Spruill	561	440	44	77	107	1995	Michael Perry	931	282	53	596	86							
1970	Macon Hughes	655	79	116	460	45	1996	Michael Perry	1561	656	9	896	172							
1971	Stahle Vincent	1041	945	96	0	260	1997	Michael Perry (^)	1784	1034	44	706	197							
1972	Gary Ferguson	861	639	191	31	186	1998	Michael Perry	1306	524	113	669	143							
1973	James Sykes	819	204	12	603	62	1999	Chad Richardson	831	831	0	0	203							
1974	James Sykes	555	246	17	292	79	2000	Sean White	577	134	24	396	59							
1975	John Coleman	861	782	79	0	179	2001	Clint Hatfield	974	361	19	594	94							
1976	James Sykes (*)	1550	435	653	462	194	2002	Robbie Beck	623	601	22	0	121							
1977	David Houser	801	0	795	6	56	2003	Thomas Lott	831	714	15	102	109							
1978	Earl Cooper	959	350	210	399	140	2004	Ed Bailey	1050	1021	27	2	232							

I	Year	Player	No.	Yds.	Avg.	LP	TD	Year	Player
	1953	Kosse Johnson	8	224	28.0	_	-	1979	Frank Wilso
	1954	Morris Stone	7	145	20.7	_	-	1980	Alvin Runn
	1955	Virgil Mutschink	5	116	23.2	_	-	1981	Melvin Rob
	1956	Bobby Williams	8	155	19.4	_	-	1982	Vince Cour
	1957	Larry Dueitt	5	180	36.0	_	-	1983	Marc Scott
	1958	Larry Dueitt	7	146	20.9	_	-	1984	Antonio Br
	1959	Robert Wayt	8	156	19.5	—	-	1985	Antonio Br
1	1960	Robert Wayt	6	158	26.3	_	-	1986	Quentis Ro
	1961	Robert Wayt	9	205	22.8	_	-	1987	Quentis Ro
	1962	Ronnie Graham (*)	20	418	20.9	—	-	1988	Eric Henley
	1963	Gene Fleming	13	391	30.3	98	-	1989	Trevor Cob
l	1964	Gene Fleming	12	201	16.7	—	0	1990	Nathan Bei
	1965	Chuck Latourette	21	459	21.8	76	-	1991	Nathan Bei
	1966	Chuck Latourette	18	297	16.5	31	-	1992	Donald All
Ι	1967	Macon Hughes	14	325	23.2	—	-	1993	Jimmy Lee
	1968	Charles Robinson (*)	21	425	20.2	32	0	1994	Kris Armstr
	1969	Dale Bernauer	19	352	10.5	24	0	1995	Michael Pe
	1970	Macon Hughes (*)	15	460	30.7	_	-	1996	Michael Pe
	1971	Carl Swierc	12	279	23.3	_	-	1997	Michael Pe
	1972	Carl Swierc	11	220	20.0	—	-	1998	Michael Pe
	1973	James Sykes (*)	21	601	28.6	99	1	1999	Sean White
	1974	James Sykes (*)	11	292	26.6	97	1	2000	Sean White
	1975	Ardie Segars	14	237	16.9	34	0	2001	Clint Hatfie
	1976	James Sykes (*)	18	462	25.7	98	1	2002	Sean White
	1977	Charlie Taylor (*)	18	412	22.9	—	0	2003	Marcus Bat
l	1978	Earl Cooper	21	399	19.0	_	0	2004	Andray Do

ì	Year	Player	No.	Yds.	Avg.	LP	TD	Year	Player
	1979	Frank Wilson	12	188	15.7		0	2005	Andray Downs
	1980	Alvin Runnells	11	221	20.1		0	2006	Mike Falco
	1981	Melvin Robinson	9	160	17.8	_	0	2007	Ja'Corey Sheph
	1982	Vince Courville	26	524	20.2	68	0	2008	Ja'Corey Sheph
	1983	Marc Scott	11	182	16.5	35	0	2009	Shane Turner
	1984	Antonio Brinkley	19	383	20.2	90	1	2010	Andy Erickson
	1985	Antonio Brinkley	12	275	22.9	73	0	2011	Jeremy Edding
	1986	Quentis Roper (*)	34	795	23.4	45	0	2012	Jeremy Edding
	1987	Quentis Roper	19	438	23.1	39	0	2013	Malcolm Hill
	1988	Eric Henley	24	410	17.1	32	0	2014	Brandon Hamil
	1989	Trevor Cobb	33	598	18.1	30	0	2015	Austin Walter
	1990	Nathan Bennett	22	471	21.4	55	0	2016	Austin Walter
	1991	Nathan Bennett	16	331	20.7	38	0	(*) Leo	SWC in kickoff
	1992	Donald Allen	17	358	21.1	42	0		
	1993	Jimmy Lee	16	318	19.9	47	0		
	1994	Kris Armstrong	11	240	21.8	30	0		
	1995	Michael Perry	23	421	18.3	31	0		
	1996	Michael Perry	24	596	24.8	41	0		
	1997	Michael Perry	31	680	21.9	39	0		
	1998	Michael Perry	31	669	21.6	45	0		
	1999	Sean White	19	400	21.1	49	0		
	2000	Sean White	22	359	16.3	27	0		
	2001	Clint Hatfield	23	551	24.0	78	0		
	2002	Sean White	18	359	19.9	39	0		
	2003	Marcus Battle	16	289	18.1	31	0		
ļ	2004	Andray Downs	18	437	24.3	53	0		

ear	Player	No.	Yds.	Avg.	LP	TD
005	Andray Downs	18	338	18.8	34	0
006	Mike Falco	21	461	22.0	45	0
007	Ja'Corey Shepherd	27	473	17.5	39	0
800	Ja'Corey Shepherd	41	885	21.6	43	0
009	Shane Turner	37	881	23.8	52	0
010	Andy Erickson	27	546	20.9	43	0
011	Jeremy Eddington	21	435	20.7	41	0
012	Jeremy Eddington	9	306	34.0	97	1
013	Malcolm Hill	11	237	21.5	33	0
014	Brandon Hamilton	16	365	22.8	43	0
015	Austin Walter	30	652	21.7	74	0
016	Austin Walter	17	327	19.2	33	0
()]	SWC in kickoff roturns					

f returns

Year Player No. Yds. Avg. LP T 315 1951 Horton Nesrsta 15.0 21 ____ 1952 Horton Nesrsta (#) 44 526 12.2 _ 1953 Dicky Maegle 17 194 11.4 / _ 1954 Dicky Maegle (#) 15 293 19.5 _ URI 1955 Page Rogers 7 55 7.9 _ 1956 Dan Shuford 2 53 26.5 _ 138 17.3 1957 **Bobby Williams** 8 _ 1958 Gordon Speer 8.1 6 49 ____ 1959 Gordon Speer (*) 13 178 13.7 _ 1960 Robert Wayt 9 57 6.3 _ Ψ **Butch Blume** 6 86 14.3 _ 1961 Butch Blume 14 142 10.1 _ 1962 Ron Hatfield 149 13.5 11 _ 1963 Gene Fleming 242 44 23 10.5 1964 David Ferguson 34 381 11.2 71 1965 Ronnie Cervenka 11 72 6.5 14 Ζ 1966 Chuck Latourette 297 60 23 12.9 1967 Ronnie Sollock 15 159 10.6 ____ **Dickie Phillips** 22 1968 9 2.4 6 7 17 2.7 13 1969 Gilbert King Philip Wood 79 19.8 43 4 Δ 1970 Chris Hale 17 146 8.6 _ 1971 Gilbert Kina 22 222 10.1 _ 1972 Bruce Henley 21 263 12.5 ____

18

13

88

153

4.9

11.8

24

61

ГВ	Year	Player	No.	Yds.	Avg.	LP	TD
-	1975	Gary Cox	8	106	13.3	70	0
-	1976	David Houser	8	30	3.8	18	0
-	1977	Cedrick Johnson	12	87	7.3	_	0
-	1978	David Houser	3	-6	-2.0	_	0
-	1979	Steve Pasterchick	17	81	4.8	—	0
-	1980	Mike Firestone	10	35	3.5	_	0
1	1981	Brian Mica	10	24	2.4	—	0
-	1982	Melvin Robinson	12	152	12.7	38	0
1	1983	Melvin Robinson	12	57	4.8	20	0
-	1984	Todd Jones	15	73	4.9	13	0
-	1985	Todd Jones	16	84	7.6	12	0
-	1986	Darrell Goolsby	11	48	4.4	21	0
-	1987	Darrell Goolsby	11	60	5.5	11	0
-	1988	Eric Henley	15	127	8.5	24	0
1	1989	Eric Henley	21	109	5.2	22	0
-	1990	Eric Henley	21	162	7.7	36	0
1	1991	Nathan Bennett	16	83	5.2	12	0
-	1992	Donald Allen	21	252	12.0	40	0
0	1993	Nathan Bennett	15	83	5.5	46	0
0	1994	Byron Coston	4	79	19.8	38	0
0		Emerson Allen	13	99	7.6	21	0
0	1995	Michael Perry	19	175	9.2	19	0
-	1996	Michael Perry	25	300	12.0	67	1
-	1997	LaD. McCalla	22	194	8.8	84	1
0	1998	LaD. McCalla	16	178	11.1	52	0
0	1999	Jason Hebert	16	96	6.0	12	0

Year	Player	No.	Yds.	Avg.	LP	TD
2000	Kyle Herm	9	50	5.6	27	0
2001	Dan Dawson	11	58	5.3	13	0
2002	Kevin Ford	15	100	6.7	18	0
2003	Will Galusha	17	116	6.8	22	0
2004	Lance Byrd	12	98	8.2	24	0
2005	Brandon King	14	80	5.7	37	0
2006	Brandon King	13	115	8.8	19	0
2007	Ja'Corey Shepherd	22	120	5.5	20	0
2008	James Casey	14	112	8.0	32	0
2009	Andrew Sendejo	9	129	14.3	47	0
2010	Andy Erickson	8	58	7.2	14	0
2011	Mario Hull	16	163	10.2	28	0
2012	Dennis Parks	13	42	3.2	18	0
2013	Bryce Callahan	18	114	6.3	23	0
2014	Bryce Callahan	10	77	7.7	25	0
2015	Samuel Stewart	9	67	7.4	26	0
2016	Nahshon Ellerbe	8	33	4.1	19	0

(*) Led SWC (#) Led NCAA and SWC in punt returns

1974

1973 Bruce Henley

David Houser (*)

S S шC Ζ

Year	Player	No.	Yds.	Avg.	Long	TD	Year	Player	No.	Yds.	Avg.	Long	TD	Year	Player	No.	Yds.	Avg.	Long	TD
1953	Pinky Nisbet	4	94	23.5	—	-	1978	Michael Downs	5	76	15.2	—	0	1999	Jason Hebert	4	103	25.8	46	0
1954	Morris Stone	3	39	13.0	_	-	1979	Rickey Thomas	2	6	3.0	_	0	2000	Dan Dawson (#)	7	206	29.4	68	1
1955	Jerry Hall	3	28	9.3	_	-	1980	Michael Downs	3	58	19.3	_	0	2001	Jason Hebert	4	0	0.0	0	0
	Pinky Nisbet	2	78	39.0	_	-	1981	Brian Patterson	4	77	19.3	_	0	2002	Antwan Shell	2	2	1.0	5	0
1956	Bobby Williams	2	7	3.5	_	-	1982	Alvin Rettig	4	43	10.8	_	0		Corey Evans	2	0	0.0	0	0
1957	King Hill	4	49	12.3	_	-	1983	Brian Patterson	4	102	25.5	85	1	2003	Terry Holley	2	55	27.5	33	1
1958	Bill Bucek	5	84	16.8	_	-	1984	Dwayne Holmes	5	69	13.8	43	1		Adam Herrin	2	35	17.5	35	1
1959	Gordon Speer	4	54	13.5	_	-	1985	Ed Freeny	2	37	18.5	19	0	2004	Terry Holley	3	11	3.7	10	0
1960	Butch Blume	2	54	27.0	_	-	1986	William McClay	4	37	9.3	32	0	2005	Ja'Corey Shepherd	2	0		0	0
1961	Butch Blume (*)	4	94	23.5	_	-	1987	William McClay	3	13	4.3	13	0	2006	Andray Downs	2	72	36.0	72	1
1962	Billy Hale	2	43	21.5	_	-	1988	Otha Latin	1	25	25.0	25	0	(Brando	n King 2/37; Terrance Gar	mon 2/2	0; Ja'Coi	rey Sheph	nerd 2/2)	
1963	Gene Fleming	2	45	22.5	_	-	(Terry	Thornton 1/5; Everett Col	eman 1	1/0)				2007	Andrew Sendejo	5	92	18.4	30	1
1964	David Ferguson	4	45	11.3	_	-	1989	David Griffin	6	10	1.7	10	0	2008	Andrew Sendejo	3	55	18.3	55	1
1965	Ronnie Cervenka	2	10	5.0	_	-	1990	Robert Summerlin	3	26	8.7	19	0		Chris Douglas	3	50	16.7	40	1
1966	Chuck Latourette	3	68	22.7	_	-		Greg King	3	0	0.0	0	0	2009	Jarrett Ben	2	14	7.0	14	0
1967	Hugo Hollas	5	62	12.4	_	0	1991	Tony Barker	5	90	18.0	34	0	2010	Travis Bradshaw	2	11	5.5	8	0
1968	Randy Jinks	3	18	6.0	_	0	1992	Sean Washington	4	153	38.3	60	2	2011	Xavier Webb	2	52	26.0	29	0
1969	David Keys	4	18	4.5	10	0	1993	Nathan Bennett (*)	6	123	20.5	39	1		Paul Porras	2	75	37.5	75	1
1970	Chris Hale	5	73	14.6		-	1994	Aaron Stanley	1	23	23.0	23	0	-	on Nwosu 2/27; Bryce Co	allahan	& Julius	White 2/	/0)	
1971	Bruce Henley	6	109	18.2	_		(Joe Da	vis 1/12; Derrick Williams 1/8	; Warric	k Franklin	& Jeff Sov	vells 1/0)		2013	Phillip Gaines	4	2	0.5	1	0
1972	Bruce Henley (*)	7	88	12.6	_	-	1995	Warrick Franklin	3	25	8.3	22	1		Ryan Pollard	2	66	33.0	60	1
1973	Preston Anderson	4	25	6.3	_	0	1996	Jason Winship	1	60	60.0	60	1	<u> </u>	allahan 2/43)					
1974	Randy Piel	2	15	7.5	15	0		IcCalla 1/39; Tony Washin				1/27; Aaro	n		Zach Espinosa	2	37	18.5	37	0
1975	Larry Brune (*)	6	104	17.3	86	1		1/17; Warrick Franklin 1/		,		27			Destri White	1	23	23.0	23	1
1976	Ardie Segars	2	26	13.0	26	0	1997	LaD. McCalla	5	81	16.2	37	0	· · · · · · · · · · · · · · · · · · ·	ks, JT Blasingame, D'Ang	/			erbee 1/0	
1977	Don Parrish	4	2	0.5		0	1998	LaD. McCalla	4	44	11.0	27	0	(*) Leo	SWC (#) Led WAC i	n inter	ceptio	ns		

Year	Player	No.	Yds.	Avg.	LP	Blk	Year	Player	No.	Yds.	Avg.	LP	Blk	Year Player	No.	Yds.	Avg.	LP	Blk
1951	Kosse Johnson	82	3056	37.3	_	-	1977	Steve Gleaves	86	3296	38.3	_	1	2003 Jared Scruggs (^)	51	2341	45.9	73	0
1952	Kosse Johnson	82	2886	35.2	—	3	1978	Steve Gleaves	60	2339	39.0	73	0	2004 Jared Scruggs	38	1433	37.7	55	1
1953	Kosse Johnson	41	1405	34.3	_	-	<u>1979</u>	Steve Gleaves	71	2871	40.4	61	0	2005 Jared Scruggs	48	2056	42.8	57	1
1954	Pinky Nisbet	30	1135	37.8	—	-	<u>1980</u>	Dale Walters	64	2274	35.5	71	1	2006 Jared Scruggs	63	2444	38.8	61	1
1955	King Hill (*)	28	1108	39.6	_	-	<u>1981</u>	Dale Walters	78	3045	39.4	84	2	2007 Luke Juist	67	2618	39.1	74	1
1956	King Hill	28	972	34.7	_	-	<u>1982</u>	Dale Walters	63	2471	39.2	80	2	2008 Kyle Martens	51	1953	38.3	57	0
1957	King Hill	29	1042	35.9	_	-	<u>1983</u>	Dale Walters	82	3452	42.1	67	1	2009 Mark Brundage	26	1149	44.2	63	0
1958	Pat Bailey	31	1192	38.5	_	-	<u>1984</u>	DeWayne Burnett	47	1845	39.3	59	0	Kyle Martens	48	2094	43.6	63	0
1959	Gordon Speer	32	1199	37.4	_	-	<u>1985</u>	Steve Kidd (*)	55	2527	46.0	67	0	2010 Kyle Martens	52	2391	46.0	71	0
1960	Roland Jackson	22	839	37.6	_	-	1986	Steve Kidd	56	2072	37.0	63	0	2011 Kyle Martens	78	3403	43.0	65	0
1961	Robert Wayt	40	1541	38.5	_	-	<u>1987</u>	Glen Ray Hines	52	1852	35.6	56	3	2012 Taylor Cook	39	1419	36.4	65	0
1962	Gene Fleming	60	2040	34.0	—	-	<u>1988</u>	Clint Parsons	51	1965	38.5	61	1	2013 James Farrimond	71	2989	42.1	66	0
1963	Gene Fleming	45	1663	36.9	65	-	1989	Bobby Schrader	63	2366	37.6	55	1	2014 James Farrimond	68	2853	42.2	67	0
1964	Chuck Latourette	71	2682	37.7	_	-	<u>1990</u>	Clint Parsons	52	2148	41.3	80	2	2015 James Farrimond	59	2544	43.1	69	0
1965	Chuck Latourette	57	2134	37.4	58	-	<u>1991</u>	Darrell Richardson	58	2280	39.3	66	0	2016 Jack Fox	75	3053	40.7	58	1
1966	Chuck Latourette	60	2251	37.5	78	-	<u>1992</u>	Darrell Richardson	60	2257	37.6	52	0						
1967	Dan Van Winkle	30	1130	37.3	—	-	<u>1993</u>	Tucker Phillips	57	2050	36.0	55	1	(*) Led SWC					
1968	Dan Van Winkle	25	935	37.4	54	-	1994	Tucker Phillips	48	1855	38.7	64	0	(^) Led WAC in punting					
1969	Bucky Allshouse	83	3182	38.3	62	-	<u>1995</u>	Tucker Phillips (*)	57	2487	43.6	70	0						
1970	Bucky Allshouse	57	2090	36.7	—	-	1996	Tucker Phillips	53	2433	45.9	62	1						
1971	Mark Williams (*)	63	2602	41.3	53	0	<u>1997</u>	Scott Grimes	45	1796	39.9	63	0						
1972	Mark Williams (*)	58	2254	38.8	59	-	1998	Victor Young	25	962	38.5	65	1						
1973	Mike Landrum	84	3323	39.6	79	0	1999	Travis Hale	53	2198	41.5	64	2						
	Mike Landrum	77	2976	38.7	70	1		Travis Hale (^)	54	2256	41.8	55	0						
1975	Mike Landrum	67	2744	41.0	64	0	2001	Travis Hale	66	2581	39.1	77	0						
1976	Tommy Lewis	68	2435	35.8	80	3	2002	Travis Hale	58	2052	40.6	57	2						

EADERS

UNTING

S	
ш	
G	
7	
\mathbf{X}	

Vear	Diavar	Duimenut	Assist	Total	Veer	Р
Year	Player	Primary			Year	
1974	Randy Piel	83	48	131	1999	J
1975	Larry Brune	64	44	108	2000	D
1976	NA					R
1977	NA				2001	J
1978	NA				2002	Je
1979	Lamont Jefferson	51	55	106	2003	T
1980	Robert Williamson	131	65	196	2004	A
1981	Dan Foster	68	42	110	2005	J
	Richard Gray	67	43	110	2006	В
1982	Wayne Harpold	88	48	136	2007	Α
1983	Joel Rios	47	35	82	2008	Α
1984	Danny Burgess	51	38	89	2009	Т
1985	Danny Burgess	52	43	95	2010	C
1986	Danny Burgess	73	36	109	2011	C
1987	Kyle Falk	64	19	83	2012	Р
1988	O.J. Brigance	90	38	128	2013	Ν
1989	O.J. Brigance	58	46	104	2014	A
1990	O.J. Brigance	49	60	109	2015	A
1991	Tony Barker	78	49	127	2016	Ε
1992	Emmett Waldron	38	64	102		
1993	Emmett Waldron	67	36	103		
1994	Joe Davis	79	34	113		
1995	Larry Izzo	80	41	121		
1996	Thomas Benford	59	20	79		
1997	Rashad Reynolds	60	23	83		
1998	Dan Dawson	52	29	81		

Year	Player	Primary	Assist	Total
1999	Jason Hebert	53	30	83
2000	Dan Dawson	33	55	88
	Rashard Pittman	25	63	88
2001	Jason Hebert	68	35	103
2002	Jeff Vanover	59	33	92
2003	Terry Holley	68	24	92
2004	Adam Herrin	51	23	74
2005	John Syptak	42	30	72
2006	Brian Raines	85	33	118
2007	Andrew Sendejo	73	34	107
2008	Andrew Sendejo	61	33	94
2009	Travis Bradshaw	90	31	121
2010	Corey Frazier	61	22	83
2011	Cameron Nwosu	58	50	108
2012	Paul Porras	64	29	93
2013	Michael Kutzler	52	44	96
2014	Alex Lyons	44	27	71
2015	Alex Lyons	39	38	77
2016	Emmanuel Ellerbee	70	48	118

DOAK WALKER AWARD	FRESHMAN ALL-AMERICA	1997Benji Wood (RB)2000Travis Ortega (DB)	1990 Donald Hollas, Bill Stone, Trey Teichelman	1998 Matt Baldwin, Mike Gingrich, Billy Harvin, Andrew Hughes,
Trevor Cobb (RB) ALL-AMERICA 1934Bill Wallace (B)1944H.J. Nichols (G)1945Weldon Humble (G)1946Weldon Humble (G)1949Froggy Williams (E)1949Joe Watson (C)1951Bill Howton (E)1953John Hudson (T)1953Kosse Johnson (B)1954Dicky Maegle (HB)1957King Hill (QB)	1996 Rod Beavan (OL) 2007 James Casey (WR) 2008 Travis Bradshaw (DB) 2011 Bryce Callahan (CB) Mario Hull (KR) CFA SCHOLAR-ATHLETE TEAM 1991 Trey Teichelman (OG) 1992 Joey Wheeler (LB) 1995 Jay Lamy (DB) COSIDA ACADEMIC AMERICA	2000 ITavis Ortega (DB) 2000 James Casey (TE) 2010 Travis Bradshaw (DB) 2014 Brian Nordstrom (DL) FORT WORTH KIWANIS SPORTSMANSHIP AWARD 1958 Buddy Dial (E) 1976 Tommy Kramer (QB) 1980 Randy Hertel (QB) 1990 Donald Hollas (QB)	1991 Joel Dawson, Trey Teichelman, Joey Wheeler 1992 Joey Wheeler, Tom Hetherington, Charles Gulbronson 1993 Tom Hetherington, Jeff Mercer, Jeffrey Sowells 1994 Bobby Dixon, Brynton Goynes, Josh LaRocca 1995 Bobby Dixon, Josh LaRocca, Jeremy Thigpen	 billy Harvin, Andrew Hughes, Jake Jackson, Travis Ortega, Judd Smith, Adam Williams, Joe Bob Thompson, Victor Young 1999 Matt Baldwin, Mike Gingrich, Billy Harvin, Jake Jackson, Travis Ortega, Judd Smith, Matt Webber, Adam Williams, Joe Bob Thompson, Victor Young 2000 Billy Harvin, Evan Meeks, Jake Jackson, Travis Ortega, Joe Bob Thompson,
1958Buddy Dial (E)1964Malcolm Walker (C)1976Tommy Kramer (QB)1985Steve Kidd (P)1991Trevor Cobb (RB)1992Trevor Cobb (RB)1997Charles Torello (OG)2006Jarett Dillard (WR)2008Jarett Dillard (WR)2010Kyle Martens (P)	1952Richard Chapman (DG)1953Richard Chapman (DG)1954Dicky Maegle (B)1960Boyd King (G)1969Steve Bradshaw (DG)1979LaMont Jefferson (LB)1983Brian Patterson (DB)1988Mike Boudousquie (WR)1992Joey Wheeler (LB)1995Jay Lamy (DB)1996Jason Winship (DT)	1987 Danny Burgess (LB) 1988 Courtney Hall (C) 1991 Trey Teichelman (OG) 1992 Trevor Cobb (RB) SWC ACADEMIC HONOR TEAM 1987 Mike Boudousquie, Jeff Hood, Brent Knapton 1988 Donald Hollas, Jeff Hood, John Isaac 1989 Paul Brotze, Donald Hollas, Allen Koch	ALL-CONFERENCE 1996 David Grenardo, Mike Ruff Larry Thompson, Jason Winship, Benji Wood 1997 Matt Baldwin, Jeremy Bates, Blair Brown, David Grenardo, Travis Ortega, Judd Smith, Paul Thomas, Benji Wood, Victor Young	Matt Webber 2001 Rene Aninao, Jonathan Chism, Dan Dawson, Billy Harvin, Evans Meeks, Joe Bob Thompson, Matt Webber 2002 Jonathan Chism, Rob Daniel, Chris DeMunbrun, Vincent Hawkins, Ross Huebel, Michael Merrick, Brandon Skeen, Edgar Vega, Ben Wiggins

2003	John Brock, David Carter,	2012	Tanner Leland	1940	Moose Hartman (T)*	1953	Richard Chapman (T)*	1967	Jay Collins (DE)*
	Andrew Cates,	2013	Tanner Leland, Paul Porras		Ken Whitlow (C)*		Kosse Johnson (B) *		Hugo Hollas (LB) *
	Jonathan Chrism	2014	James Farrimond, James	1941	Art Goforth (G)*	_	Kenny Paul (G)*		Leland Winston (OT)*
	Rob Daniel, Chris DeMunbrun,		Hairston, Brian Nordstrom	1942	Dick Dwelle (B)*	_	Leo Rucka (C)*	1969	Roger Roitsch (DT)*
	Matt Ginn, Ross Huebel,	2015	Darik Dillard		Weldon Humble (G)*	1954	Dicky Maegle (B)*	1970	Bucky Allshouse (DB)*
	Michael Merrick, Brandon	2016	Emmanuel Ellerbee		Carl Russ (B)	_	Kenny Paul (G) *		Roger Roitsch (DT)*
	Skeen, John Syptak, Edgar Vega,	A11-C	OUTHWEST CONFERENCE	1943	Charles Malmberg (T)*	_	Eddie Rayburn (T)	1971	Rodrigo Barnes (LB)*
	Ben Wiggins			1944	H.J. Nichols (G)*	1957	Buddy Dial (E)*		Stahle Vincent (RB)*
2004	Joel Armstrong, Raymorris				George Walmsley (B)*	_	Matt Gorges (G)*	1972	Rodrigo Barnes (LB)
	Barnes, Bio Bilaye-Benibo,	<u>1919</u>	Shirley Brick (E)*	1945	Bob Nemir (B)*	_	King Hill (QB)*		Gary Butler (TE)*
	David Carter, Jonathan Cary,	1920	John Underwood (G) *	1946	Weldon Humble (G)*	_	Larry Whitmire (T)*		Bruce Henley (DB)*
	Buck Casson, Rob Daniel,		Eddie Dyer (B)*		Huey Keeney (B) *	1958	Buddy Dial (E)*		Ron Waedemon (OT)*
	Matt Ginn, Andy Hall, Robby	<u>1921</u>	John Underwood (G)*		Carl Russ (B)*	_	J.D. Smith (T)*		Mark Williams (PK)*
	Heos, Ross Huebel, John Syptak,	1922	John Underwood (G)*	1947	J.W. Magee (G)*	1959	Rufus King (G)*	1973	Bruce Henley (DB)*
	Edgar Vega, Joe Don Wood	1925	Wash Underwood (G)*		Joe Watson (C)*	1960	Johnny Burrell (E)*		Cornelius Walker (NG)*
		1926	Wash Underwood (G)*	1948	Joe Watson (C)*		Rufus King (G)*	1976	Tommy Kramer (QB)*
ALL-	CONFERENCE USA	<u>1930</u>	Bill Morgan (G)*		Froggy Williams (E)*	1961	Johnny Burrell (E)*		Kenneth Roy (E)*
	DEMIC TEAM	<u>1931</u>	Lou Hassell (T)*	1949	Ralph Murphy (T)*		Roland Jackson (B)*	1980	Robert Hubble (TE)*
		<u>1933</u>	Fred Lauterbach (T)*		Joe Watson (C)*		Robert Johnston (T)*		Robert Williamson (LB)*
2007	Robbie Heos, Andrew Sendejo	1934	John McCauley (B) *		Froggy Williams (E)*	1962	Gene Raesz (E)*	1982	Deron Miller (TE)*
2008	James Casey, Andrew Sendejo		Ralph Miller (T)*		Gerald Weatherly (LB)	1963	Johnny Nichols (G)*	1985	Antonio Brinkley (RB)
2009	Travis Bradshaw, Clark		Leche Sylvester (E)*	1950	Paul Giroski (T)*		Malcolm Walker (C)*		Steve Kidd (P)*
010	Fangmeier, Andrew Sendejo		Bill Wallace (B)*	1951	Bill Burkhalter (DB)*	1964	Dale Calihan (DE)*		Darrick Wells (WR)
2010	Travis Bradshaw,	1935	John McCauley (B)*		Bill Howton (E)*	_	Malcolm Walker (C)*	1986	Quentis Roper (KR)
2011	Brandon Long, Cheta Ozougwu		Leche Sylvester (E)	1952	Bill Crockett (OT)*	1965	Jim Vining (OT)*		Dwain Turner (DT)
2011	Scott Solomon, Matt Nordstrom		Bill Wallace (B)*		Richard Chapman (DG)*	1966	Chuck Latourette (DB)*	1987	Courtney Hall (C)
	Matt Nordstrom	1939	Olie Cordill (B)*		Don Rhoden (LB)*				Donald Hollas (DB)

1988 1989	Courtney Hall (C)* Donald Hollas (DB) O.J. Brigance (LB)	1993	Nathan Bennett (DB) Chris Cooley (OT) Bobby Dixon (DB)	HOU 1940	STON POST SWC MVP Bob Brumley (B) Kenneth Whitlow (C)	1998	Terrence Melton (DE) Charles Torello (OG) Rashad Reynolds (LB)	2004	Terry Holley (DB) Scott Mayhew (OL) John Syptak (DL)
	David Griffin (DB) Eric Henley (WR)*		Mike Ecklund (OG) Yoncy Edmonds (RB)*	1946	Carl Russ (B) Weldon Humble (G)	1999	LaDouphyous McCalla (DB) Derek Crabtree (PK) Dan Dawson (LB)		-CONFERENCE USA
1990	O.J. Brigance (LB)* Trevor Cobb (RB)* Clint Parsons (PK) Richard Segina (C)		Bert Emanuel (QB) Jimmy Golden (OT) Tom Hetherington (C) Jimmy Lee (WR)	1949 1951 1953 1954	Joe Watson (C) Bill Howton (E) Kosse Johnson (B) Dicky Maegle (B)	2000	Neal Gray (OG) Jason Hebert (DB) Judd Smith (DT) Rod Beavan (OT)	2005 2006	John Syptak (DL) Quinton Smith (RB) Jarett Dillard (WR) Brian Raines (LB)
1991	Trey Teichelman (OG) Trevor Cobb (RB)* Trey Teichelman (OG) * Eric Henley (WR)	1994	Corey Seymour (DT) Emmett Waldron (LB) Sean Washington (DB) Chris Cooley (OG)*	<u>1957</u> <u>1958</u> <u>1961</u> <u>1976</u> 1992	King Hill (QB) Buddy Dial (E) Robert Johnston (G) Tommy Kramer (QB) Trevor Cobb (RB)		Dan Dawson (LB) Travis Hale (P) Jason Hebert (DB) Travis Ortega (DB)		Robby Heos (OG) Courtney Gordon (DE) Andray Downs (DB) Quinton Smith (RB)
	Matt Sign (NG) Tony Barker (LB) Alonzo Williams (LB)		Bobby Dixon (DB) Spencer George (RB) Brynton Goynes (DT)		-WAC Warrick Franklin (DB)	2001	Dan Dawson (LB) Heath Fowler (OT) Brandon Green (DE)	2007	Chase Clement (QB) Jarett Dillard (WR) Robbie Heos (OG)
1992	Donald Allen (PR) Mike Appelbaum (OG) Billy Baldwin (OT) Trevor Cobb (RB) *		Ed Howard (WR) Larry Izzo (LB) Ndukwe Kalu (DE) Jeff Sowells (DB)		Spencer George (RB) Ndukwe Kalu (DE) Michael Perry (KR) Tucker Phillips (P)	2002	Billy Harvin (OT) Jason Hebert (DB) Joe Bob Thompson (LB) Greg Gatlin (DB)	2008	Brian Raines (LB) Chase Clement (QB) C-USA Most Valuable Player David Bailiff
	Chris Cooley (OG) Bert Emanuel (QB) * Tom Hetherington (C) Jimmy Lee (WR) Matt Sign (NG)* Emmett Waldron (LB)	1995	Warrick Franklin (DB) Brynton Goynes (DT) Larry Izzo (LB) Tucker Phillips (P) Jeremy Thigpen (C)	1997	Jeremy Thigpen (C) Charles Torello (OG) Andy Clifton (DE) Chad Nelson (QB) Michael Perry (RB) Charles Torello (OG)	2003	Brandon Green (DE) Keith Meyer (OL) Chris DeMunbrun (OL) Jared Scruggs (P) Ben Stephens (OL)	2008	C-USA Coach of the Year David Berken (OL) James Casey (WR) Chase Clement (QB) Jarett Dillard (WR) Brian Raines (LB)
	Sean Washington (DB)				LaDouphyous McCalla (DB)				

2009	Scott Mitchell (OT) Scott Solomon (DT)		ALL-STAR P	ARTICIPANTS	
2010	Travis Bradshaw (SAF) Brandon Long (DS) Kyle Martens (P) Cheta Ozougwu (DE) Kyle Martens (P)	EAST-WEST SHRINE GAME Year Player (Position) 1936 Bill Wallace (B) Leche Sylvester (E) 1940 Olie Cordill (B)	2002 Dan Dawson (DB) 2009 Jarett Dillard (WR) 2010 Cheta Ozougwu (DE) 2013 Phillip Gaines (DB) 2014 Bryce Callahan (DB)	2005 Jeremy Calahan (DL) Greg Wilson (OL) 2006 John Syptak (LB) 2007 Jared Scruggs (P)	BLUE-GRAY GAME Year Player (Position) 1940 Ken Whitlow (C) 1944 H.J. Nichols (G) 1947 Jim Spruill (T)
2012	Scott Solomon (DE) Vance McDonald (TE) Phillip Gaines (DB) Chris Boswell K)	1941Moose Hartman (T)1942Bob Brumley (B)1948Virgil Eikenberg (QB)1949Jake McBride (E)	Jordan Taylor (WR) AFCA HULA BOWL Year Player (Position)	SENIOR BOWL Year Player (Position) 1962 Roland Jackson (RB) 1964 Malcolm Walker (C)	J.W. Magee (G) Harold Stockbridge (B) 1948 Nick Lanza (E) Huey Keeney (B)
2013	Christian Covington (DL) Phillip Gaines (DB) Trevor Gillette (DS) Nate Richards (OL) Charles Ross (RB) Chris Boswell (K) Bryce Callahan (DB) Michael Kutzler (LB) Turner Petersen (TE) Jordan Taylor (WR)	1950Lee Stonestreet (C)1951Sonny McCurry (E)Bill Howton (E)1952Don Rhoden (LB)1955Dicky Maegle (RB)1958Buddy Dial (E)1960Bill Bucek (QB)1962Gene Raesz (E)1965Malcolm Walker (C)	1954 Dicky Maegle (RB) 1957 King Hill (QB) 1960 Bill Bucek (QB) 1961 Rufus King (G) 1962 Johnny Burrell (E) 1963 Johnny Nichols (G) 1973 Bruce Henley (DB) 1982 Robert Hubble (TE) 1986 James Hamrick (PK)	Russell Wayt (DB) 1972 Gary Butler (TE) 1976 Tommy Kramer (QB-MVP) Kenneth Roy (TE) 1980 Earl Cooper (RB) 1982 Robert Hubble (TE) 1986 James Hamrick (PK-DNP) 1989 Courtney Hall (C) 1991 Donald Hollas (QB) 1992 Eric Henley (WR)	Interfective 1952 Bill Crockett (OT) 1955 Eddie Rayburn (T) 1958 Gene Jones (E) J.D. Smith (T) J959 1961 Butch Blume (B) Larry Anthony (B) Tommy Minter (LB) 1964 Gene Fleming (B) 1965 Jim Vining (T)
2014 2015 2016	Brian Nordstrom (DL) Bryce Callahan (DB) Nico Carlson (OL) Jordan Taylor (WR) Andrew Reue (OL) Emmanuel Ellerbee (LB)	1966Chuck Latourette (DB)1979Doug Cunningham (E)1980Earl Cooper (RB)1993Trevor Cobb (RB)1994Nathan Bennett (DB)1999LaDouphyous McCalla (DB)	1987Steve Kidd (DB-P)1998Andy Clifton (DE)Benji Wood (RB)1999LaDouphyous McCalla (DB)2000Chad Richardson (RB)2003Brandon Green (DE)	1993 Trevor Cobb (RB) 1994 Bert Emanuel (QB-WR) 1996 Ndukwe Kalu (DE-South Defensive MVP) 2013 Vance McDonald (TE) 2014 Chris Boswell (K)	1970 Bucky Allshouse (DB) 1971 Stahle Vincent (RB) Bob Brown (E) 1972 1972 Mark Williams (PK) Ron Waedemon (OT) Rodrigo Barnes (LB)

			AL	<u>L-ST</u>	<u>AR PARTICIPA</u>	<u>NTS</u>			
<u>1973</u> 1975	Preston Anderson (DB) Alan Pringle (PK) Jody Medford (DT)	-	RTH-SOUTH RINE GAME		CAGO COLLEGE -STAR GAME	CAN BOW		COL	THAM ENERGY LEGE ALL-STAR
1976 1979 1981 1985 1990	Tommy Kramer (QB) Danny Johnson (OT) Kenneth Roy (TE) Earl Cooper (RB) Robert Hubble (TE) James Hamrick (PK) Donald Hollas (QB-DNP)	Year 1959 1960 1961 1962	Player (Position) Gordon Speer (HB) Johnny Burrell (E) George Karam (T) Randy Kerbow (QB) Roland Jackson (RB) Johnny Cole (C)	Year 1946 1950 1951 1953 1954	Player (Position) Bill Blackburn (C) Joe Watson (C) Tobin Rote (QB-DNP) Froggy Williams (E-DNP) Bill Howton (E) Ron Rhoden (T) Disherd Changen (T DND)		Player (Position) Jim Frith (DE) AJUICE NORTH- ITH CLASSIC Player (Position) Quinton Smith (RB)		ME Player (Position) Brandon Long (DS) SINO DEL SOL ALL R GAME Player (Position)
2000 2001	Richard Segina (C) Travis Ortega (LB) Adrian Sadler (DB) Dan Dawson (DB) A ALL-AMERICA BOWL	<u>1963</u> 1964 <u>1965</u> 1970	Gene Raesz (E) Johnny Nichols (G) John Mims (T) Dale Calihan (E) Ronnie Cervenka (DB) Roger Roitsch (DT)	<u>1954</u> <u>1955</u> <u>1958</u> <u>1959</u> 1965	Richard Chapman (T-DNP) Dicky Maegle (B) King Hill (QB) Buddy Dial (E) Malcolm Walker (C) Russell Wayt (DB)	_ _ _ VILI	Marcus Rucker (LB)	2011	Tyler Smith (RB) Chris Jammer (CB) PA COLLEGIATE
Year 1960 1961 1962 1963 1964 1971 1973 1976	Player (Position) Gordon Speer (HB) Rufus King (G) Roland Jackson (RB) Gene Raesz (E) John Mims (T) Stahle Vincent (RB) Sammy Johnson (OT) Larry Brune (DB)	1970 1972 <u>1973</u> <u>1975</u> <u>1976</u>	Brownie Wheless (OT) Gary Butler (TE) Bart Goforth (OG) Preston Anderson (DB) Alan Pringle (PK) Rodney Norton (LB)	JAP Year 1982	AN BOWL Player (Position) Joel Baxter (PK) Michael Calhoun (QB)		Player (Position) Terry Holley (DB) AS VS. THE NATION -STAR GAME Player (Position) Quinton Smith (RB) George Chukwu (DT)	BO Year 2013 MEI BO Year 2014	Player (Position) Sam McGuffie (WR) Luke Willson (TE)

ALL CTAD DADTICIDANTC

TEAM AWARDS

GEORGE MARTIN AWARD	1939 Olie Cordill (B)	1964 Malcolm Walker (C)	1988 Courtney Hall (C)	2012 Philip Gaines (CB)	1982 Alvin Rettig (DB)
The George Martin Award, recog-	1940 Ken Whitlow (C)	1965 Jim Vining (T)	1989 Donald Hollas (QB)	2013 Charles Ross (RB)	1983 Dwain Turner (DT)
nizing a long-time Houston res-	1941 Art Goforth (G)	David Ferguson (HB)	1990 Trevor Cobb (RB)	2014 Jordan Taylor (WR)	1984 Mark Comalander (QB)
tauranteur, began honoring Rice's	1942 Weldon Humble (G)	1966 Chuck Latourette (DB)	1991 Trevor Cobb (RB)	2015 Luke Turner (RB)	1985 Quentis Roper (QB)
most valuable player in 1925. He	1943 Charles Malmberg (T)	1967 Hugo Hollas (DB)	1992 Trevor Cobb (RB)	2016 Emmanuel Ellerbee (LB)	1986 Everett Coleman (DB)
directed the annual selection until	1944 George Walmsley (B)	1968 Leland Winston (OT)	1993 Bert Emanuel (QB)		1987 Nigel Codrington (DB)
his death in 1962. The recipient is	1945 Bob Nemir (B)	1969 Steve Bradshaw (DG)	1994 Byron Coston (RB)	JOE F. LIPSCOMB AWARD	1988 Terry Thornton (DB)
now chosen by team members via secret ballot.	1946 Weldon Humble (G)	1970 Bucky Allshouse (DB)	1995 Larry Izzo (LB)	Awarded annually to the team's	1989 Trevor Cobb (RB)
secret ballot.	1947 J.W. Magee (G)	1971 Stahle Vincent (RB)	1996 Chad Nelson (QB)	most outstanding freshman, the	Matt Sign (NG)
Year Player (Position)	1948 Gerald Weatherly (C)	1972 Gary Butler (TE)	1997 Chad Nelson (QB)	Joe F. Lipscomb Award is decided	1990 Nathan Bennett (RB)
1925 Wash Underwood (C)	1949 Joe Watson (C)	1973 Carl Swierc (WR)	1998 LaDouphyous McCalla (DB)	by a squad vote.	Kolis Crier (TE)
1926 Wash Underwood (C)	1950 Bill Howton (E)	1974 Jody Medford (DT)	1999 Chad Richardson (QB)		1991 Josh LaRocca (QB)
1927 Merle Comstock (B)	1951 Bill Howton (E)	1975 John Coleman (RB)	2000 Dan Dawson (LB)	Year Player (Position)	1992 Larry Izzo (LB)
1928 Danny Allnoch (B)	1952 Don Rhoden (C)	1976 Tommy Kramer (QB)	2001 Kyle Herm (QB)	1971 Jake Smitherman (LB)	Emerson Allen (WR)
1929 Bush Jones (G)	1953 Kosse Johnson (B)	1977 David Houser (WR)	2002 Brandon Green (DE)	1972 Ken Doucette (LB)	1993 Ndukwe Kalu (DE)
1930 Bill Morgan (G)	1954 Kenny Paul (G)	1978 David Houser (WR)	2003 Kyle Herm (QB)	1973 Mark Roquemore (LB)	1994 Chad Nelson (QB-PK)
1931 Lou Hassell (T)	1955 Lew Harpold (G)	1979 Earl Cooper (RB)	2004 Ed Bailey (RB)	1974 David Houser (WR)	1995 Michael Perry (RB)
1932 Joe Lagow (G)	1956 Jerry Harris (C)	1980 Robert Williamson (LB)	2005 Quinton Smith (RB)	1975 Tony Hackebeil (RB)	1996 Judd Smith (NG)
1933 Harry Witt (B)	1957 King Hill (QB)	1981 Michael Calhoun (QB)	2006 Jarett Dillard (WR)	1976 Robert Williamson (LB)	1997 Jake Jackson (NG)
1934 John McCauley (B)	1958 Gene Jones (E)	1982 Melvin Robinson (WR)	2007 Chase Clement (QB)	1977 Michael Downs (DB)	1998 B.J. Forguson (DT)
1935 Bill Wallace (B)	1959 Bill Bucek (QB)	1983 Phillip Money (QB)	2008 Chase Clement (QB)	1977 Randy Hertel (QB)	1999 Brandon Green (DE)
1936 Buck Friedman (B)	1960 Jim Stroud (C)	1984 Melvin Robinson (WR)	2009 Andrew Sendejo (DB)	1978 Weldon Meeks (RB)	2000 Robbie Beck (RB)
1937 Ernie Lain (B)	1961 Butch Blume (HB)	1985 Antonio Brinkley (RB)	2010 Travis Bradshaw (SAF)	1979 Tim Sanders (RB)	2001 Clint Hatfield (RB)
1938 Walter Williams (E)	1962 Gene Raez (E)	1986 Quentis Roper (QB-KOR)	Cheta Ozougwu (DE)	1980 Doug Johnson (QB)	2002 Marcus Battle (WR)
····· (=)	1963 Johnny Nichols (G)	1987 Courtney Hall (C)	2011 Tyler Smith (RB)	1981 Kevin Trigg (RB)	2003 Chad Price (DB)

2004 Joel Armstrong (QB)	Year	Player (Position)		Michael Calhoun (B)	1990	Richard Segina (L)		Michael Perry (B)
2005 Jarett Dillard (WR)	1971	Ron Waedemon (L)		Hosea Fortune (R)		Trevor Cobb (B)		Jason Blackwell (R)
2006 Andrew Sendejo (DB)		Stahle Vincent (B)	1982	Donny Martin (L)		Courtney Cravin (R)	1999	Neal Gray (L)
2007 James Casey (WR)	1972	Bart Goforth (L)		Tim Sanders (B)		Eric Henley (R)		Chad Richardson (B)
2008 Chris Jammer (DB)		Bruce Gadd (B)		Melvin Robinson (R)	1991	Trey Teichelman (L)		Raphael Tillman (R)
2009 Charles Ross (DB)	1973	David Vandiver (L)	1983	Scott McLaughlin (L)		Trevor Cobb (B)	2000	Rod Beavan (L)
2010 Jeremy Eddington (RB)		Gary Ferguson (B)		Kevin Trigg (B)		Eric Henley (R)	_	Jamie Tyler (B)
2011 Bryce Callahan (CB)	1974	Randy Eggemeyer (L)		Ricky Askew (R)	1992	Chris Cooley (L)		Gavin Boothe (R)
2012 Christian Covington (DT)		Gary Ferguson (B)	1984	Scott McLaughlin (L)		Trevor Cobb (B)	2001	Billy Harvin (L)
2013 Jowan Davis (RB)	1975	James Liska (L)		Marc Scott (B)		Jimmy Lee (R)	_	Kyle Herm (B)
2014 James Mayden (WR)		Ed Lofton (B)		Melvin Robinson (R)	1993	Chris Cooley (L)		Gilbert Okoronkwo (R)
2015 Justin Bickham (CB)	1976	Danny Johnson (L)	1985	Bobby Nunez (L)		Yoncy Edmonds (B)	2002	Keith Meyer (L)
2016 Kylen Granson (WR)		James Sykes (B)		Antonio Brinkley (B)		Byron Coston (B)		Vincent Hawkins (B)
		Doug Cunningham (R)		Darrick Wells (R)		Jimmy Lee (R)		Marcus Battle (R)
GEORGE R. BROWN	1977	John Joyce (L)	1986	Russell Moses (L)	1994	Chris Cooley (L)	2003	Chris DeMunbrun (L)
OFFENSE AWARDS		Earl Cooper (B)		Quentis Roper (B)		Jimmy Lee (B)		Robbie Beck (B)
Originated in 1971, the George R. Brown		David Houser (R)		Kenny Major (R)		Ed Howard (R)	_	Thomas Lott (B)
Offense Awards are given annually to the	1978	Dwayne Moyer (L)	1987	Courtney Hall (L)	1995	Jeremy Thigpen (L)		Marcus Battle (R)
outstanding lineman, back and receiver.		Earl Cooper (B)		Lorenzo Cyphers (B)		Yoncy Edmonds (B)	2004	Greg Wilson (L)
The receiver was not added to the award		Doug Cunningham (R)		Todd Jones (B)		Jeff Venghaus (R)	_	Ed Bailey (B)
until 1976. Brown, chairman of Brown &	1979	Keith Kveton (L)		Darrell Goolsby (R)	1996	Jeremy Thigpen (L)		Ryan Simonak (R)
Root Contractors, was a Rice graduate and		Earl Cooper (B)	1988	Courtney Hall (L)		Spencer George (B)	2005	Cory Laxen (L)
former chairman of the university's Board of Trustees. He was one of the most active		Robert Hubble (R)		Quentis Roper (B)		Jason Blackwell (R)	_	Quinton Smith (B)
supporters of the university until his death	1980	Darryl Grant (L)		Mike Boudousquie (R)	1997	Charles Torello (L)		Jarett Dillard (R)
in 1983.		Calvin Fance (B)	1989	Allen Koch (L)		Michael Perry (B)	2006	Robbie Heos (L)
		Hosea Fortune (R)		Richard Williams (B)		Jason Blackwell (R)	_	Quinton Smith (B)
	1981	Donny Martin (L)		Eric Henley (R)	1998	Charles Torello (L)		Jarett Dillard (R)

2007	Robbie Heos (L)	2016 Trey Martin (L)		Chris Hale (B)		Michael Downs (B)		William McClay (B)
	Chase Clement (B)	Samuel Stewart (B)	1971	Larry Walling (L)	1980	Tom Adams (L)	1989	Tim Fitzpatrick (L)
	Jarett Dillard (R)	Temi Alaka (R)		Rodrigo Barnes (LB)		Robert Williamson (LB)		O.J. Brigance (LB)
2008	David Berken (L)			Bruce Henley (B)		Michael Downs (B)		David Griffin (B)
	CJ Ugokwe (B)	JESS NEELY DEFENSE	1972	Larry Walling (L)	1981	Clenzie Pierson (L)	1990	Tim Fitzpatrick (L)
	Jarett Dillard (R)			LaRay Brashers (LB)		Don Foster (LB)		O.J. Brigance (LB)
2009	Scott Mitchell (L)	AWARDS		Bruce Henley (B)		Richard Crayton (B)		Greg King (B)
	Tyler Smith (B)	The Jess Neely Defense Awards were	1973	Cornelius Walker (L)	1982	Clenzie Pierson (L)	1991	Shawn Alberding (L)
	Toren Dixon (R)	started in 1966 in honor of the retired Rice head coach and athletic director. Ben		Richard Hollas (LB)		Richard Gray (LB)		Tony Barker (LB)
2010	Jake Hicks (L)	Woodson, a long-time Rice booster and		Preston Anderson (B)		Brian Mica (B)		Nathan Bennett (B)
	Sam McGuffie (B)	former chairman of the American General	1974	Cornelius Walker (L)	1983	Joel Rios (L)	1992	Shawn Alberding (L)
	Vance McDonald (R)	Companies, arranged for the presenta-		Rodney Norton (LB)		Doug Johnson (LB)		Corey Seymour (L)
2011	Jake Hicks (L)	tion of two awards in Neely's name every		Larry Brune (B)		Richard Crayton (B)		Emmett Waldron (LB)
	Tyler Smith (B)	year to the top Owl lineman and back. An	1975	Brent Barnes (L)	1984	Dwain Turner (L)		Sean Washington (B)
	Vance McDonald (R)	award for the top linebacker was added in		Rodney Norton (LB)		Danny Burgess (LB)	1993	Corey Seymour (L)
2012	Nate Richards (L)	1971. Neely passed away in 1983.		Larry Brune (B)		Dwayne Holmes (B)		Emmett Waldron (LB)
	Charles Ross (B)	Year Player (Position)	1976	Jeff Rose (L)	1985	Dwain Turner (L)		Nathan Bennett (B)
	Jordan Taylor (R)	1966 Harlon Dearing (L)		Mark Bockeloh (LB)		Danny Burgess (LB)	1994	Ndukwe Kalu (L)
2013	Nate Richards (L)	Chuck Latourette (B)		Don Parrish (B)		Steve Kidd (B)		Joe Davis (LB)
	Charles Ross (B)	1967 Hugo Hollas (L)	1977	Joey Bevill (L)	1986	Dwain Turner (L)		Bobby Dixon (B)
	Jordan Taylor (R)	Jay Collins (B)		Robert Williamson (LB)		Danny Burgess (LB)	1995	Ndukwe Kalu (L)
2014	Matt Simonette (L)	1968 Gene Auldridge (L)		Don Parrish (B)		Steve Kidd (B)		Larry Izzo (LB)
	Jowan Davis (B)	Pascual Piedfort (B)	1978	Dwight Moyer (L)	1987	Jeff Thomas (L)		Warrick Franklin (B)
	Jordan Taylor (R)	1969 Steve Bradshaw (L)		Lamont Jefferson (LB)		Kyle Falk (LB)	1996	Ndukwe Kalu (L)
2015	Trey Martin (L)	Bucky Allshouse (B)		Don Parrish (B)	_	Donald Hollas (B)		Rashad Reynolds (LB)
	Darik Dillard (B)	1970 Roger Roitsch (L)	1979	Tom Adams (L)	1988	Ted Humphreys (L)		Warrick Franklin (B)
	Zach Wright (R)			Robert Williamson (LB)		O.J. Brigance (LB)	1997	Andy Clifton (L)

	Rashad Reynolds (LB)	2005	John Syptak (L)	Phillip Gaines (B)		1998 Judd Smith (DT)	longtime supporter of the university and
	LaDouphyous McCalla (B)		Adam Herrin (LB)			1999 Mike Gingrich (RB)	former letterman (1950-52) who passed away in 1990.
1998	Terrence Melton (L)		Chad Price (B)	2014 Brian Nordstrom (L)		2000 Travis Ortega (DB)	away III 1990.
	Rashad Reynolds (LB)	2006	Courtney Gordon (L)	James Radcliffe (LB)		2001 Joe Bob Thompson (LB)	Year Player (Position)
	LaDouphyous McCalla (B)		Brian Raines (LB)	Bryce Callahan (B)		2002 Brandon Green (DE)	1990 Shane Hollas (TE)
1999	Judd Smith (L)		Andray Downs (B)	2015 Derek Brown (L)		2003 Chris DeMunbrun (OL)	1991 Pio Hocate (DB)
	Wesley Kubesch (LB)	2007	George Chukwu (L)	Alex Lyons (LB)		2004 Raymorris Barnes (DB)	1992 Greg Willig (QB)
	Dan Dawson (LB)		Brian Raines (LB)	J.T. Blasingame (B)		2005 John Syptak (DL)	1993 Randy Garcia (DE)
	Jason Hebert (B)		Andrew Sendejo (B)	2016 Blain Padgett (L)		2006 Andray Downs (DB)	
2000	Jake Jackson (L)	2008	Scott Solomon (L)	Alex Lyons (LB)		2007 Bio Bilayae Benibo (RB)	
	Rashard Pittman (LB)		Brian Raines (LB)	J.T. Blasingame (B)		2008 James Casey (WR)	1995 Jeff Sowells (DB)
	Travis Ortega (B)		Andrew Sendejo (B)	_		2009 Travis Bradshaw (DB)	1996 Kevin Masek (LB)
	Dan Dawson (B)	2009	Scott Solomon (L)	JAMES W. GLANVI	LLE	2010 Travis Bradshaw (DB)	1997 Mark Spinner (OT)
2001	Brandon Green (L)		Terrance Garmon (LB)	ÁWARD		2011 Travis Bradshaw (DB)	1998 Keilone Gordon (RB)
	Dan Dawson (LB)		Travis Bradshaw (B)	Named after the former Rice treasu	ırer	2012 Michael Kutzler (LB)	1999 Judd Smith (DT)
	Joe Bob Thompson (LB)	2010	Cheta Ozougwu (L)	and member of the board of gover		2013 Michael Kutzler (LB)	2000 Ben Wulf (QB-RB)
	Jason Hebert (B)		Justin Hill (LB)	the Glanville Award goes to the pla	ayer	2014 Brian Nordstrom (DL)	2001 Dan Dawson (LB)
2002	Brandon Green (L)		Travis Bradshaw (B)	who has achieved excellence in ath	nletics,	2015 Darik Dillard (RB)	Jason Hebert (DB)
	Jeff Vanover (LB)	2011	Scott Solomon (L)	academics and integrity.		2016 Darik Dillard (RB)	2002 Vincent Hawkins (RB)
	Greg Gatlin (B)		Justin Allen (LB)			<u> </u>	2003 Chris DeMunbrun (OL)
2003	John Syptak (L)		Bryce Callahan (B)	Year Player (Position)		BILLY ED DANIELS	2004 Scott Mayhew (OL)
	Jeff Vanover (LB)	2012	Christian Covington (L)	1992 Trevor Cobb (RB)			2005 Adam Herrin (LB)
	Terry Holley (B)		Cameron Nwosu (LB)	1993 Josh LaRocca (QB)		AWARD	2006 Dietrich Davis (LB)
2004	Jeremy Calahan (L)		James Radcliffe (LB)	1994 Josh LaRocca (QB)		The Daniels Award is given to the player	2007 Marcus Knox (RB)
	John Syptak (L)		Phillip Gaines (B)	1995 Chris Cooley (OG)		who exhibits the qualities most desired in a teammate: hustle, devotion and at-	2008 Andrew Sendejo (DB)
	Adam Herrin (LB)	2013	Christian Covington (L)	1996 Jason Winship (DT)		titude. The award is selected by a vote of	2009 Marcux Knox (RB)
	Terry Holley (B)	2015	Michael Kutzler (LB)	1997 Andy Clifton (DE)		the coaching staff and is named after the	2010 Kevin Pool (RB)

2011	Turner Petersen (RB)
2012	Luke Willson (TE)
2013	Turner Petersen (RB)
2014	Matt Simonette (OL)
2015	Caleb Williams (OL)
2016	Cameron Johnson (WR)

"BLOODY JOE" DAVIS AWARD

The "Bloody Joe" Davis Award goes to the player or players who most display the competitive spirit of the legendary Rice assistant coach, rising above pain and injury to be the best player possible.

Year	Player (Position)
1991	Matt Sign (NG)
	Charles Gulbronson (DT)
1992	Joey Wheeler (LB)
1993	Jimmy Lee (WR)
1994	Jimmy Lee (RB)
1995	Joe Davis (LB)
	Jay Lamy (DB)
1996	Chad Nelson (QB)
1997	Benji Wood (RB)
1998	Judd Smith (DT)
1999	Clint Leschber (RB)

.	2000	Larry Brown (DT)
		Jason Hebert (DB)
	2001	Dan Dawson (LB)
	2002	B.J. Forguson (DL)
	2003	Kyle Herm (QB)
		Jeff Vanover (LB)
	2004	Jeremy Calahan (DL)
		Cotey-Joe Cswaykus (DL)
	2005	Cory Laxen (OL)
	2006	Andray Downs (DB)
	2007	Andrew Sendejo (DB)
	2008	Brian Raines (LB)
	2009	Terrance Garmon (LB)
	2010	Eric Ball (OG)
	2011	Scott Solomon (DE)
	2012	Julius White (DB)
	2013	Cody Bauer (DE)
	2014	Matt Simonette (OL)
	2015	Stuart Mouchantaf (DT)
	2016	DJ Green (LB)
	BILL	WHITMORE
	AW/	ARD
	Selecte	d by the coaching staff, the Bill
		pre Award goes to the most
-	improve	ed offensive player during spring

drills. The award is named after the uni-

versity's first full-time sports information director (1950-84) who passed away in August, 2002. Year Player (Position) 1987 Lorenzo Cyphers (RB) 1988 Mike Boudousquie (WR) 1989 Scott Reeves (OL) 1990 Mike Appelbaum (OL) 1991 Herschel Crowe (WR)

Jimmy Lee (WR)

Pat Callahan (RB)

Mike Jones (TE)

Clemente Torres (TE)

Yoncy Edmonds (RB)

Anthony Griffin (RB)

Evans Meeks (WR)

Jeremy Hurd (QB)

Ed Bailey (RB)

Ed Bailey (RB) Ryan Simonak (WR)

Joe Moore (RB)

Joe Don Wood (RB)

Chase Clement (QB)

John Thomas Shepherd (QB)

Trey Hopson (RB)

Tony Washington (WR)

Gilbert Okoronkwo (WR)

1992

1993

1994

1995

1996

1997

1998

1999

2000

2001

2002

2003

2004

2005

2006

2007

2008

2009	Keshawn Carrington (C)
2010	Pierre Beasley (WR)
2011	Andre Gautreaux (WR)
2012	Taylor McHargue (QB)
2013	Luke Turner (RB)
2014	lan Gray (OL)
2015	Trey Martin (OL)
2016	Aston Walter (WR)

JOE DAVIS AWARD

Also selected by the coaching staff, the Davis Award winner is the most improved defensive player in the spring. Joe Davis was the legendary Rice assistant fooball (1940-70) and head basketball (1943-49) coach. He passed away in January, 1990.

Year	Player (Position)
1987	Stephen Holmes (DB)
1988	David Alston (DT)
1989	Bill Stone (LB)
1990	Brian Symonette (LB)
1991	Nathan Bennett (DB)
1992	Emmett Waldron (LB)
1993	Deric Rutherford (DE)
1994	Derrick Williams (LB)
1995	Jay Lamy (DB)

1996	Rashad Reynolds (LB)						
1997	Terrence Melton (DE)						
1998	David Grenardo (DB)						
1999	Wes Kubesch (LB)						
2000	Justin Engler (LB)						
2001	Ross Lassley (DE)						
2002	Corey Evans (DB)						
2003	Adam Herrin (LB)						
	William Wood (DL)						
2004	Omeke Alikor (LB)						
2005 Vernon James (LB)							
2006	Victor Brooks (DL)						
	Marcus Rucker (LB)						
2007	Courtney Gordon (DE)						
2008	Willie Garley (LB)						
2009	Cheta Ozougwu (DE)						
2010	Justin Hill (LB)						
2011	Bryce Callahan (CB)						
2012	Christian Covington (DL)						
2013	Stuart Mouchantaf (DL)						
2014	Brian Nordstrom (DL)						
2015	D.J. Green (LB)						
2016	Emmanuel Ellerbee (LB)						

BRIGANCE COURAGE AWARD Created in 2009 to honor former linebacker O.J. Brigance, the The award recognizes a Rice football player who exhibits the qualities that Brigance employed during his career at Rice.

Year	Player (Position)
2008	Brian Raines (LB)
2009	Andrew Sendejo (SAF)
2010	Cheta Ozougwu (DE)
2011	Tyler Smith (RB)
2012	Gabe Baker (SAF)
2013	Michael Kutzler (LB)
2014	Gabe Baker (SAF)
2015	Stuart Mouchantaf (DT)
2016	Darik Dillard (RB)

BOB QUIN AWARD

One of Rice's highest honors, the Bob Quin Award is given to the University's most outstanding all-around senior male student-athlete. It is given in memory of Bob Quin, a well-respected Rice studentathlete who passed away during a trip across the Atlantic Ocean in 1930. A group of Quin's friends felt that there would be no more suitable memorial to him than to establish an award at Rice to be given each year to the male student-athlete who exemplifies distinction in athletics, academics and leadership.

Year	Player	Sport
1931	E.J. (Dick) Jamerson	Footbal
1933	Gordon Nicholson	Footbal
1934	Fred Alter	Tennis
1935	Harry Fouke	Footbal
1936	Harry Witt Football, E	Basketbal
1937	Howard Nicholls	Footbal
1938	James Nance	Footbal
1939	Douglas Sullivan	Footbal
1943	Bob Tresch	Footbal
1947	Vince Buckley	Footbal
1948	Don Anderson	Footbal
1950	J.A. (Froggie) Williams	Footbal
1951	Charles L.Tighe	Footbal
1952	Billy Burkhalter	Footbal
1953	Dickie Bob Haddox	Footbal
1954	Dick Chapman	Footbal
1955	Kenny A.Paul	Footbal
1958	Matt D.Georges	Footbal
1959	Raymond Chilton	Footbal
1960	Charles O.Pollard, Jr.	Footbal
1961	Boyd King	Footbal

962	Bob Johnson	Football
964	John Sylvester	Football
965	Walter McReynolds	Football
967	Chuck Latourette	Football
968	Jay Collins	Football
969	Leland Winston Footb	all & Track
972	Stahle Vincent	Football
977	Mark Bockeloh	Football
1981	Lamont Jefferson	Football
986	Michael Lee	Football
987	Danny Burgess	Football
996	Jay Lamy	Football
1997	Larry Thompson	Football
999	Thomas N. Benford	Football
2000	Juddson "Judd" Smith	Football
2003	Brandon Green	Football
2005	Raymorris Barnes	Football
2006	John Syptak	Football
2009	David Berken	Football
2012	Travis Bradshaw	Football
2015	Gabe Baker	Football
2017	Darik Dillard	Football

NATIONAL FOOTBALL FOUNDATION HALL OF FAME							
Year		Player					
1961	Weldo	on Humble					
1965	James "Frogg	y" Williams					
1978	[Bill Wallace					
1979	Dic	ky Maegle					
1993		Buddy Dial					
2012	Tom	my Kramer					
Year		Coach					
1954	John V	V. Heisman					
1971		Jess Neely					
OF F	AS SPORTS AME						
Year	Player	Sport					
1956	Jimmy Kitts	Football					
1961	Pete Cawthon	Football					
1962	Cecil Grigg	Football					
1969	Weldon Humble	Football					
1970	Jess Neely	Football					
1978	Bill Wallace	Football					
1980	Dicky Maegle	Football					

1985James "Froggy" WilliamsFootball2009Tommy KramerFootball2011Tobin RoteFootball

RICE LETTERMAN LIST

Zach Abercrumbia 2015 Travis Allen 1930 Tryman Ash 1956 Brent Barnes 1973-74-75 John Belton 1936 Bernie Blaschke 1979-90-81 Justin Abt 2004-05-06-07 John Melton 1000-01 Ridryd Akwew 1992-39-49-83 Newtro Barnes 2001-02-03-04 Thomas Benford 1995-96-97-98 Bitch Blume 1960-197-2 Jack Blume 1977-77-77-7 Jack Blume 1977-77-77-77 Jack Blume 1977-77-77 Jack Blume 1977-77-77 Jack Blume 1977-77 Jack Blume 1977-77 Jack Blume 1977-77-77 Jack Blume 1977-77 Jack Blume Jack Blume J	• AAA •		Robert Allen	1950	Percy Arthur	1933-34	Eric Barkett	1983	H.W. Bell	1945	Dennis Blair	1975-76-77-78
Nation Moder Mark 1995-96-95-96 Batc Allison 2000-01 Ricky Askew 1981-82-83 Raymoris Barnes 2010-02-03-04 Thomas Benford 1995-96-97-98 Butth Blume 1960-61 Bert Adams 1985-86 J.D. Allnoch 1927-28 Gene Auldridge 1966-67-68 Jean Barras 1955 Mark Bockeloh 1973-74-75-76 Doug Adams 1997,197-98 Kevin Ancell 1985-86-87-88 Carlel Adams 1977,197-980 Mark Bockeloh 1973-74-75-76 Myles Adams 1977,1979-80 Kevin Ancell 1985-46-47 Berta Barras 1963-64-55 Aaron Berger 1926-27 FC. Boettcher 1918, 1920-21-22 Joseph Agnew 2001 On Anderson 1945-46-47 Mark Naryiam 2007-08-091 David Bernauer 1960-67-78 Milton Bohannon 193-34 Tolu Akinwumi 1935-60-61 James Marnau 1993, 1993 1993, 1993 1993, 1993 1997, 197-98 Doe Bernauer 1960-67-68 James Bonmarito 1987-86-77 Bay Alborn 1955-60-61 Gary Anderson 2005-60-67 Honmy Bagwel	Zach Abercrumbia	2015										
Justin Kuc Low Hunch 1927-28 Jesse Atkins 1933-343 Rodrigo Barnes 1969, 1971-72 Jason Benjamin Coul Charles Boatman 1960 Garroll Adams 1981-82 Jack (Bucky) Allshouse 1968-69-70 Gene Auldridge 1966-67-68 Jean Barras 1955 Nathan Bennett 1990-19-29-33 Marke Bockelon 1977-72-73 Myles Adams 2016 David Alston 1985-86-87-88 Charles Avants 1973-74 Kensley Barrett 1999 Bubba Berg 1971-72 Lir Wae Boode 1977-72-73 Joseph Agnew 2006 Caivin Anderson 2015-16 Gary Anderson 2015-16-70 Marka Delmanett 1993-199 Joe Barron 1966-69-70 Warket 2005-06-07-08 Milton Bohanono 1932-35 Tem Alaka 2014-15-16 John Anderson 1945-464 Aaron Bassett 1993-490 Livy Bassett 1939-400 Christian Bertrand 2016 Gary Anderson 1977-77-777 Gavin Boothe 2000-01 Jasseth 1939-40 Livy Bassett 1939-40 Jasseth 1932-40	Rayford Abraham	1983-84-85-86										
Dent Name 1931-32 Jack (Bucky) Allshouse 1966-69-70 Gene Auldridge 1966-67-68 Janna Nathan Bennett 1990-91-92-93 Mark Bockeloh 1973-74-75-76 Doug Adams 1984-85 G.F. Alsbrook 1955 G.F. Alsbrook 1955 Scott Austin 2005-06-07 Kensley Barrett 1999 1965-66-67 Lary Boehnemann 1973-74-75-76 Tom Adams 1977, 1979-80 Kevin Ancell 1985-86-87-86 Andresson 1945-46-47 Kensley Barrett 1999 1965-66-67 Barron 1965-66-67 Barron 1965-66-67 Barron 1968-69 Daie Barron 1968-69 Daie Barron 1968-69 Daie Barron 1971-72-73 Henry Bollmann 1930-31 Temi Alaka 2014-15-16 Don Anderson 1945-46-47 BBB • Barron 1968-69-70 Daie Bernauer 1966 1971-72-73 Henry Bollman 1933-31 Temi Alaka 2014-15-16 John Anderson 1971-72-73 William Bagwell 1991, 1993 Iyee Barron 1966-69-70 Ware Boetring 1977-77-77 Barro	Justin Abt	2004-05-06-07			Ricky Askew		.,	2001-02-03-04		1995-96-97-98		1960-61
Claim Adams 193-12 G.F. Alsbrook 1956 Scott Austin 2005-06-07 C.A. Barrett 1921 LV. Benningfield 1965-66-67 Wade Bode 1971-72-73 Myles Adams 2016 David Alston 1985-86-87-88 Charles Avants 1973-74 Kensley Barrett 1999 Bubba Berg 1971-72 LV. Benningfield 1965-66-67 Wade Bode 1971-72 Larry Boenneman 1975-76 Tom Adams 1977, 1979-80 Kevin Ancell 1985 On Aderson 2015-16 Max Anyiam 2007-08-09-10 Joe Barron 1965-66-70 David Berken 2005-06-07-08 Milton Bohannon 1930-31 Termi Alaka 2011-15-16 John Anderson 1948-49 Johnny Bagwell 1993, 1995 Livy Bassett 1939-40 Christan Bertrand 2016 Gavia Mootne 1975-76-7778 Shaw Alberding 1985-90-91-92 Larry Anthony 1966-67 Gavia Bootne 200-01-02-03-04 Jeremy Bates 1997, 1997 Wayne Bertsch 1962-63-64 Guy Booker 1975-76-7778 Shaw Alberding 1985-90-91-92 </td <td>Bert Adams</td> <td>1985-86</td> <td></td> <td></td> <td></td> <td></td> <td></td> <td> , .</td> <td>Jason Benjamin</td> <td></td> <td></td> <td></td>	Bert Adams	1985-86						, .	Jason Benjamin			
Doug Adams 1984-85 G.F. Alsbrook 1955-86-87-88 Cott Ausin 2005-06-07 C.A. Barrett 1921 L.V. Benningfield 1965-66-78 Wade Bode 1977-72-73 Joseph Agnew 2016 Kevin Ancell 1985 Howrad Ayers 1963-64 Bert Barron 1963-64-65 Bubba Berg 1971-72-73 Larry Boehnemann 1975-76 Joseph Agnew 2006 Calvin Anderson 2015-16 Max Anyiam 2007-08-09-10 Joe Barron 1963-64-65 David Berken 2005-06-07 Milton Bohannon 1930-31 Luzoma Akenebu 2016 Gary Anderson 1945-46-47 BBB B Aaron Barget 1977-72-73 Henry Bolinan 1930-31 Luzoma Akenebu 2016-15 John Anderson 1943-49 Johnny Bagwell 1931, 1955 Livy Bassett 1939-40 Christan Bertrand 2016 Gavin Boothe 2000-01 Dennis Alexander 1985-66-67 Rene Aninao 2001 20-32-45 Herry Bolinantito 1987-76 Gavin Boothe 2000-01 Dennis Alexander 1985-66-67<	Carroll Adams	1931-32	Jack (Bucky) Allshous	se 1968-69-70	Gene Auldridge	1966-67-68		1955	Nathan Bennett	1990-91-92-93		1973-74-75-76
Myles Adams 2016 David Alston 1985-86-87-88 Charles Avants 1973-74 Kensley Barrett 1999 Bubba Berg 1971-72 Larry Boehnemann 1975-76 Tom Adams 1977, 1979-80 Calvin Anderson 2015-16 Max Anyiam 2007-08-09-10 Joeaph Agnew 2005-06-07-08 Milton Bohannon 1932-31 Joseph Agnew 2011 Don Anderson 1945-46-47 Max Anyiam 2007-08-09-10 Joe Barron 1963-66-65 David Berken 2005-06-07-08 Milton Bohannon 1930-31 Tomi Alaka 2014-15-16 John Anderson 1944-44-47 Johnny Bagwell 1993,1995 Livy Bassett 1939-40 Christian Bertraud 2016 James Bommarito 1987-77-77-78 Shawn Alberding 1989-90-91-92 Larry Anthony 1960-66 Gabe Baker 2010-12-13-14 Warle Baucham 1987-75-76-77 Gay Roderse 1975-76-77-78 Gay Roderse 1975-76-77-78 Gay Roderse 1975-76-77-78 Marcus Batte 2002-03-04 Exemp Batese 1962-63-64 Guy Roderse 1975-76-77-78 Gay Roderse	Doug Adams		G.F. Alsbrook							1965-66-67	Wade Bode	
Tom Adams 1977, 1979-80 Kevin Ancell 1985 Howard Ayers 1963-64 Bert Barron 1963-64-65 Aaron Berger 1926-27 F.C. Boettcher 1918, 1920-21-22 Joseph Agnew 2006 Calvin Anderson 2015-16 Max Anyiam 2007-08-09-10 Jose Barron 1963-64-65 Aaron Berger 1926-27 Milton Bohannon 1930-31 Tolu Akinwumi 2011 Don Anderson 1945-46-47 • • BBB • Jose Barron 1963-64-65 Aaron Bessett 1989 Dail Bernauer 1909 Milton Bohannon 1930-31 Uzoma Akenebu 2014-15-16 John Anderson 1948-49 Milton Bagwell 1931, 1927 Villam Bagwell 1931, 1927 Villam Bagwell 1931, 1927 Villam Bagwell 1931, 1927 Villam Bagwell 1941, 1937 Bill Batchelor 1968-69-70 Wave Bertsch 1926-27-16 Guy Booker 1927-77-77 Shawn Alberding 1989-90-91-92 Kera Aninao 2001 Ed Baley 2001-02-03-04 Jeremy Bats 1997, 1999 Joey Bevill 1977-75-77 <		2016	David Alston	1985-86-87-88	Charles Avants		Kensley Barrett	1999	Bubba Berg			
Joseph Agnew 2006 Calvin Anderson 2015-16 Max Anyiam 2007-08-09-10 Joe Barron 1986-69 David Berken 2005-06-70-80 Milton Bohannon 1930-31 Tolu Akinwumi 2011 Con Anderson 1945-46-47 Gary Anderson 2005-06-70 Mat Bolding 2003-04-05 Temi Alaka 2014-15-16 John Anderson 1948-49 Johnny Bagwell 1993, 1995 Livy Bassett 1997-78-79-80 Dale Bernauer 1971-72-73 Humy Bollman 1933-35 Ray Alborn 1959-60-61 Preston Anderson 1917-72-73 William Bagwell 1993, 1995 Livy Bassett 1939-40 Christian Bertrand 2016 Guy Booker 1975-76-777 Shawn Alberding 1989-90-91-92 Rene Antil 1957 (Manager) Pat Balley 1957-56 Marcus Battle 2002-03-04 R.S. Bickford 1920-21-22 Mike Boudousquie 1985-86-87-88 George Alexander 1918-19, 1921 Antotine Arbuckle 1981-90-91-92 Cody Bauer 2009-10-12-13 Bob Biering 1934-35 Greg Boston 1975-77			Kevin Ancell	1985	Howard Ayers	1963-64	Bert Barron	1963-64-65	Aaron Berger	1926-27	F.C. Boettcher	1918, 1920-21-22
Tolu Akinwumi 2011 Don Anderson 1945-46-47 Den Anderson 2005-06-07 BBB • Dale Bernauer 1969 Matt Bolding 2003-04-05 Uzoma Akenebu 2014 John Anderson 1945-46-47 Gary Anderson 2005-06-07 Henry Bollman 1934-35 Temi Alaka 2014 John Anderson 1971-72-73 William Bagwell 1993, 1993 Livy Bassett 1998 Don Bernshausen 1971-72-77 Henry Bollman 1934-35 Shawn Alberding 1989-90-91-92 Rene Aninao 2001 2001-02-03-04 Jeremy Bates 1997, 1999 Joya Bertsch 1962-63-64 Guy Booker 1975-76-77 M.H. Alexander 1916-56-67 Larry Anthony 1960-61 Gabe Baker 2010-12-13-14 Vodie Baucham 1989 Justin Bickham 2015 Greg Boston 1975-77 M.H. Alexander 1966-66-70 Mike Appelbaum 1989-90-91-92 Louis Balady 1989-90-			Calvin Anderson	2015-16	Max Anyiam	2007-08-09-10	Joe Barron	1968-69	David Berken	2005-06-07-08	Milton Bohannon	1930-31
Uzoma Akenebu 2016 Gary Anderson 2005-06-07 BBB Aaron Bassett 1998 Don Bernshausen 1971-72-73 Henry Bollman 1934-35 Temi Alaka 2014-15-16 John Anderson 1948-49 Johnny Bagwell 1993, 1995 Livy Bassett 1939-40 Christian Bertrand 2016 James Bommarito 1987 Ray Alborn 1989-00-19.2 Preston Anderson 1971-72-73 Henry Kollman 1987 James Bommarito 1987 Shawn Alberding 1989-00-19.2 Gene Antil 1957 (Manager) Pat Bailey 2001-02-03-04 Jerny Battehelor 1986-66-70 Wayne Bertsch 1920-21-22 Mike Boudousquie 1985-86-87-88 George Alexander 1986-66-70 Mike Apelbaum 1989-90-19-92 Louis Balady 1989-90-91-92 Cody Bauer 2009-10-12-13 Bob Beiring 1934-35 Christons Bertsch 1976-87-87 M.H. Alexander 1976-71-72 Rand Afford 1970-71-72 Mart Baldwin 1989-90-91-92 Louis Balady 1989-90-91-92 Louis Balady 1989-90-91-92 John Biggs <t< td=""><td></td><td></td><td>Don Anderson</td><td>1945-46-47</td><td></td><td></td><td>Dennis Barry</td><td>1977-78-79-80</td><td>Dale Bernauer</td><td>1969</td><td>Matt Bolding</td><td>2003-04-05</td></t<>			Don Anderson	1945-46-47			Dennis Barry	1977-78-79-80	Dale Bernauer	1969	Matt Bolding	2003-04-05
Temi Alaka2014-15-16John Anderson1948-49Johnny Bagwell1993, 1995Livy Bassett1939-40Christian Bertrand2016James Bommarito1987Ray Alborn1959-60-61Preston Anderson1971-72-73William Bagwell1941Bill Batchelor1968-69-70Wayne Bertsch1962-63-64Guy Booker1975-76-77-78Shawn Alberding1989-90-91-92Rene Aninao2001Ed Bailey2001-02-03-04Jeremy Bates1997,1999Joes Pittor1962-63-64Guy Booker1975-76-77Dennis Alexander1965-66-67Larry Anthony1960-61Gabe Baker2010-12-13-14Vodie Baucham1989Justin Bickham2015Greg Boston1975-77M.H. Alexander1918-19, 1921Mike Appelbaum1989-90-91-92Louis Balady1989-90-91-92Cody Bauer2009-10-12-13Bob Biering1934-35Chris Boswell2010-11-12-13Tommy Alexander1968-69-70Antoine Arbuckle1981-82Billy Baldwin1989-90-91-92Larry Baugh1971-72Brad Biering1979-80-81-82Al Boughton1952-66-67Randy Alford1970-71-72Ron Arceneaux1971-72Matt Baldwin1989-90-91-92Larry Baugh1971-72Brad Biering1974-85-81-82Al Boughton1962-63-64Omeke Alikor2003-04-05-06William Ard1934-35-36A.M. (Red) Bale1934-35J.E. Beall1915Bio Bilaye-Benibo2005-06-07Charles Bowen1962-63-64Donald Allen1985-96-97.94			Gary Anderson	2005-06-07	• BI	BB •	Aaron Bassett	1998	Don Bernshausen	1971-72-73	Henry Bollman	1934-35
Ray Alborn 1959-60-61 Preston Anderson 1971-72-73 William Bagwell 1941 Bill Batchelor 1968-69-70 Wayne Bertsch 1962-63-64 Guy Booker 1975-76-77-78 Shawn Alberding 1989-90-91-92 Gene Antia 1957 (Manager) Pat Bailey 2001-02-03-04 Jerry Batts 1997, 1999 Joey Bevill 1974-75-76-77 Gavin Boothe 2000-01 Dennis Alexander 1966 George Alexander 1966-667 Larry Anthony 1960-61 Gabe Baker 2010-12-13-14 Voddie Baucham 1989 Just Bill Baldwing 1987-77 M.H. Alexander 1918-19, 1921 Mike Appelbaum 1989-90-91-92 Louis Balady 1989-90-91-92 Cody Bauer 2009-10-12-13 Bob Biering 1934-35 Chris Boswell 2010-11-12-13 Tommy Alexander 1968-69-70 Natoine Arbuckle 1981-82 Bill Baldwin 1989-90-91-92 Lary Baugh 1971-72 Bob Biering 1934-35 Al Boughton 1951 Randy Alford 1970-71-72 Ron Arceneaux 1971-72 Matt Baldwin 1996-97-98-97			John Anderson	1948-49	Johnny Bagwell	1993, 1995	Livy Bassett	1939-40	Christian Bertrand	2016	James Bommarito	1987
Shawn Alberding Dennis Alexander1989-90-91-92 1968Rene Aninao2001Ed Bailey2001-02-03-04 Pat BaileyJeremy Bates1997, 1999 1957-58Joey Bevill1974-75-76-77 1920-21-22Gavin Boothe2000-01 Mike BoudousquieDennis Alexander1965-66-67 George Alexander1957 (Manager) 198-19, 1920Pat Bailey1957-58 Gabe BakerMarcus Battle2002-03-04 Vodie BauchamR.S. Istickford1920-21-22 BisckfordMike Boudousquie1985-86-87-88 Mike BoudousquieM.H. Alexander1918-19, 19201965-66-67 Mike AppelbaumLarry Anthony1960-61 Gabe BakerCody Bauer2009-10-12-13 Larry BaughBob Biering1934-35 Brad BieringChris Boswell2010-11-12-13 Al BoughtonM.H. Alexander1968-69-70 Pat BaleyAntoine Arbuckle1981-82 Billy BaldwinBilly Baldwin1989-90-91-92 Larry BaughLarry Baugh1971-72 Brad BieringBrad Biering1979-80-81-82 Pat-88-89 Al BoughtonAl Boughton1951 Pat-86Marcus Allen2003-04-05-06 Davon AllenWilliam Ard1934-35-36 Pat-84A.M. (Red) Bale1934-35 Pat-84J.E. Beall1915Bio Bilaye-Benibo Bio Bilaye-Benibo2005-06-07 Pat-86Charles Bowen1960-61 Lindsay BowenDonald Allen1998-99-90-97 Pat-86 Pat-861982-93-94-97 Pat-86Herry Armstrong1942 Pat-84Larry Ballard2014-15 Pat-86Rob Beavan1996-98-99-200 Pat-86Charles Blackburn1997 Pat-86Boby Bowman1941-42 Pat-88-8			Preston Anderson	1971-72-73	William Bagwell	1941	Bill Batchelor	1968-69-70	Wayne Bertsch	1962-63-64	Guy Booker	1975-76-77-78
Dennis Alexander 1968 Gene Antil 1957 (Manager) Pat Bailey 1957-58 Marcus Battle 2002-03-04 R.S. Bickford 1920-21-22 Mike Boudousquie 1985-86-87-88 George Alexander 1965-66-67 Larry Anthony 1960-61 Gabe Baker 2010-12-13-14 Voddie Baucham 1989 Justin Bickham 2015 Greg Boston 1975-77 M.H. Alexander 1918-19, 1921 Mike Appelbaum 1989-90-91-92 Louis Balady 1989-90-91-92 Cody Bauer 2009-10-12-13 Bob Biering 1934-35 Greg Boston 1975-77 Randy Alford 1970-77 Ron Arceneaux 1971-72 Matt Baldwin 1989-90-91-92 Larry Baugh 1971-72 Brad Bierstedt 1979-80-81-82 Al Boughton 1962-63-64 Omeke Alikor 2003-04-05-06 William Ard 1934-35-36 A.M. (Red) Bale 1934-35 J.E. Beall 1915 Bio Bilaye-Benibo 2005-06-07 Charles Bowen 1960-61 Davon Allen 2008-09-10-11 Alvaro Arenas 1975 Eric Ball 2010+17 Andy Beard <td< td=""><td>,</td><td></td><td></td><td></td><td>Ed Bailey</td><td>2001-02-03-04</td><td>Jeremy Bates</td><td>1997, 1999</td><td>Joey Bevill</td><td>1974-75-76-77</td><td>Gavin Boothe</td><td>2000-01</td></td<>	,				Ed Bailey	2001-02-03-04	Jeremy Bates	1997, 1999	Joey Bevill	1974-75-76-77	Gavin Boothe	2000-01
George Alexander 1905-06-07 Milk Appelbaum 1989-90-91-92 Louis Balady 1989-90-91-92 Cody Bauer 2009-10-12-13 Bob Biering 1934-35 Chris Boswell 2010-11-12-13 M.H. Alexander 1986-69-70 Antoine Arbuckle 1981-82 Billy Baldwin 1989-90-91-92 Larry Baugh 1977-72 Bob Biering 1934-35 Al Boughton 1951 Randy Alford 1970-71-72 Ron Arceneaux 1971-72 Matt Baldwin 1996-97-98-99 Joel Baxter 1981-82 John Biggs 1994 Richard Bowe 1962-63-64 Omeke Alikor 2003-04-05-06 William Ard 1934-35-36 A.M. (Red) Bale 1934-35 J.E. Beall 1915 Bio Bilaye-Benibo 2005-06-07 Charles Bowen 1962-63-64 Davon Allen 2008-09-10-11 Alvaro Arenas 1975 Eric Ball 2019-11-17 Andy Beard 1995-96-97-98 Gui Blaye-Benibo 2005-06-07 Charles Bowen 1962-63-64 Davan Allen 1998-90-91-92 George Armstrong 1942 Larry Ball 1977-78 Pierre Beasley	5	1968	Gene Antil	1957 (Manager)	Pat Bailey	1957-58	Marcus Battle	2002-03-04	R.S. Bickford	1920-21-22	Mike Boudousquie	985-86-87-88
M.H. Alexander 1918-19, 1921 Mike Appelbaum 1989-90-91-92 Louis Balady 1989-90-91-92 Cody Bauer 2009-10-12-13 Bob Biering 1934-35 Chris Boswell 2010-11-12-13 Tommy Alexander 1968-69-70 Antoine Arbuckle 1981-82 Billy Baldwin 1989-90-91-92 Larry Baugh 1971-72 Brad Bierstedt 1979-80-81-82 Al Boughton 1951 Randy Alford 1970-71-72 Ron Arceneaux 1971-72 Matt Baldwin 1996-97-98-99 Joel Baxter 1981 Billy Baldwin 1996-97-98-99 Joel Baxter 1981 Billy Baldwin 1962-63-64 All Boughton 1962-63-64 Davon Allen 2008-09-10-11 Alvaro Arenas 1975 Eric Ball 2009-10-11 Andy Beard 1995-96-97-98 Goug Billaye-Benibo 2005-06-07 Charles Bowen 1960-61 Davan Allen 1995-96-97 Henry Armstrong 1942, 1946-47 Joe Ballard 2014-15 Rod Beavan 1996-98-99-2000 Charles Blackburn 1997 Donald Bowers 1987-88-89-90 Chase Allen 1992-93-94-95 <	George Alexander	1965-66-67	Larry Anthony	1960-61	Gabe Baker	2010-12-13-14	Voddie Baucham	1989	Justin Bickham	2015	Greg Boston	1975-77
Tommy Alexander 1968-69-70 Randy Alford Antoine Arbuckle 1981-82 Billy Baldwin 1989-90-91-92 Matt Baldwin Larry Baugh 1971-72 Brad Bierstedt 1979-80-81-82 Al Boughton 1951 Randy Alford 1970-71-72 Ron Arceneaux 1971-72 Matt Baldwin 1996-97-98-99 Joel Baxter 1981-82 John Biggs 1994 Richard Bowe 1962-63-64 Davon Allen 2003-04-05-06 William Ard 1934-35-36 A.M. (Red) Bale 1934-35 J.E. Beall 1915 Bio Billyae-Benibo 2005-06-07 Charles Bowen 1960-61 Davon Allen 2008-09-10-11 Alvaro Arenas 1975 Eric Ball 2009-10-11 Andy Beard 1995-96-97-98 Guy Billups 2012-13-14 Lindsay Bowen 1941-42 Donald Allen 1995-96-97 Henry Armstrong 1942, 1946-47 Joe Ballard 2014-15 Rod Beavan 1996-98-99-2000 Charles Blackburn 1997 Bobby Bowman 1949 Emerson Allen 1992-93-94-55 Joel Armstrong 1993-94 VJ Banks 2014-15 Rod Beavan <td></td> <td></td> <td>Mike Appelbaum</td> <td>1989-90-91-92</td> <td>Louis Balady</td> <td>1989-90-91-92</td> <td>Cody Bauer</td> <td>2009-10-12-13</td> <td>Bob Biering</td> <td>1934-35</td> <td>Chris Boswell</td> <td>2010-11-12-13</td>			Mike Appelbaum	1989-90-91-92	Louis Balady	1989-90-91-92	Cody Bauer	2009-10-12-13	Bob Biering	1934-35	Chris Boswell	2010-11-12-13
Randy Alford 1970-71-72 Ron Arceneaux 1971-72 Matt Baldwin 1996-97-98-99 Joel Baxter 1981-82 John Biggs 1994 Richard Bowe 1962-63-64 Omeke Alikor 2003-04-05-06 William Ard 1934-35-36 A.M. (Red) Bale 1934-35 J.E. Beall 1915 Bio Bilaye-Benibo 2005-06-07 Charles Bowen 1960-61 Davon Allen 2008-09-10-11 Alvaro Arenas 1975 Eric Ball 2009-10-11 Andy Beard 1995-96-97-98 Guy Billups 2012-13-14 Lindsay Bowen 1941-42 Donald Allen 1995-96-97-9 Henry Armstrong 1942, 1946-47 Joe Ballard 2014-15 Rod Beavan 1996-98-99-200 Charles Blackburn 1997 Bobby Bowman 1949 Emerson Allen 1992-93-94-55 Joel Armstrong 2004-05-06-07 Van Ballard 2014-15 Rod Beavan 1996-97-98-99 William Blackburn 1941-42 Roland Boyce 1972-73, 1975 Frank Allen 1949-50 Kris Armstrong 1993-94 VJ Banks 2014-15-16 Nathan Beck 1980,		, .	Antoine Arbuckle	1981-82	Billy Baldwin	1989-90-91-92	Larry Baugh	1971-72	Brad Bierstedt	1979-80-81-82	Al Boughton	1951
Omeke Alikor 2003-04-05-06 William Ard 1934-35-36 A.M. (Red) Bale 1934-35 J.E. Beall 1915 Bio Bilaye-Benibo 2005-06-07 Charles Bowen 1960-61 Davon Allen 2008-09-10-11 Alvaro Arenas 1975 Eric Ball 2009-10-11 Andy Beard 1995-96-97-98 Guy Billups 2012-13-14 Lindsay Bowen 1941-42 Donald Allen 1988, 1992 George Armstrong 1942 Larry Ball 1977-78 Pierre Beasley 2008-09-10 Bio Bilaye-Benibo 2012-13-14 Lindsay Bowen 1941-42 Donald Allen 1995-96-97-91 Henry Armstrong 1942, 1946-47 Joe Ballard 2014-15 Rod Beavan 1996-98-99-2000 Charles Blackburn 1941 2000-01-02-03 William Blackburn 1941-42 Roland Boyce 1972-73, 1975 Frank Allen 1949-50 Kris Armstrong 1993-94 VJ Banks 2014-15-16 Nathan Beck 1980, 1982 F.B. Blackstone 1926-27-28 Brandon Boyd 2000-01-02-03 Justin Allen 2010-11 G.L. Arnold 1945 <t< td=""><td></td><td>1970-71-72</td><td>Ron Arceneaux</td><td>1971-72</td><td>Matt Baldwin</td><td>1996-97-98-99</td><td>Joel Baxter</td><td>1981-82</td><td>John Biggs</td><td>1994</td><td>Richard Bowe</td><td>1962-63-64</td></t<>		1970-71-72	Ron Arceneaux	1971-72	Matt Baldwin	1996-97-98-99	Joel Baxter	1981-82	John Biggs	1994	Richard Bowe	1962-63-64
Davon Allen 2008-09-10-11 Alvaro Arenas 1975 Eric Ball 2009-10-11 Andy Beard 1995-96-97-98 Guy Billups 2012-13-14 Lindsay Bowen 1941-42 Donald Allen 1988, 1992 George Armstrong 1942, 1946-47 Joe Ballard 1977-78 Pierre Beasley 2008-09-10 Brent Bishop 1997 Donald Bowers 1987-88-89-90 Chase Allen 1995-96-97-95 Joel Armstrong 1942, 1946-47 Joe Ballard 2014-15 Robbie Beck 2000-01-02-03 William Blackburn 1977 Boby Bowman 1995-96-97, 1975 Frank Allen 1992-93-94-95 Joel Armstrong 2004-05-06-07 Van Ballard 1949 Robbie Beck 2000-01-02-03 William Blackburn 1941-42 Roland Boyce 1972-73, 1975 Frank Allen 1949-50 Kris Armstrong 1933-94 VJ Banks 2014-15-16 Nathan Beck 1980, 1982 F.B. Blackstone 1926-27-28 Brandon Boyd 2000-01-02-03 Justin Allen 2010-11 G.L. Arnold 1945 Lute Barber 2005-06-07 Karlon Bedford <td></td> <td></td> <td>William Ard</td> <td>1934-35-36</td> <td>A.M. (Red) Bale</td> <td>1934-35</td> <td>J.E. Beall</td> <td>1915</td> <td>Bio Bilaye-Benibo</td> <td>2005-06-07</td> <td>Charles Bowen</td> <td>1960-61</td>			William Ard	1934-35-36	A.M. (Red) Bale	1934-35	J.E. Beall	1915	Bio Bilaye-Benibo	2005-06-07	Charles Bowen	1960-61
Donald Allen 1988, 1992 George Armstrong 1942 Larry Ball 1977-78 Pierre Beasley 2008-09-10 Brent Bishop 1997 Donald Bowers 1987-88-89-90 Chase Allen 1995-96-97 Henry Armstrong 1942, 1946-47 Joe Ballard 2014-15 Rod Beavan 1996-98-99-2000 Charles Blackburn 1977 Bobby Bowman 1949 Emerson Allen 1992-93-94-95 Joel Armstrong 2004-05-06-07 Van Ballard 1949 Robbie Beck 2000-01-02-03 William Blackburn 1941-42 Roland Boyce 1972-73, 1975 Frank Allen 1949-50 Kris Armstrong 1993-94 VJ Banks 2014-15-16 Nathan Beck 1980, 1982 F.B. Blackstone 1926-27-28 Brandon Boyd 2000-01-02-03 Justin Allen 2010-11 G.L. Arnold 1945 Lute Barber 2005-06-07 Karlon Bedford 1996-97-98-99 Jason Blackwell 1995-96-97-98 Kevin Braham 1994-95-96-97		2008-09-10-11	Alvaro Arenas	1975	Eric Ball	2009-10-11	Andy Beard	1995-96-97-98	Guy Billups	2012-13-14	Lindsay Bowen	1941-42
Chase Allen 1995-96-97 Henry Armstrong 1942, 1946-47 Joe Ballard 2014-15 Rod Beavan 1996-98-99-2000 Charles Blackburn 1970 Bobby Bowman 1949 Emerson Allen 1992-93-94-95 Joel Armstrong 2004-05-06-07 Van Ballard 1949 Robbie Beck 2000-01-02-03 William Blackburn 1941-42 Roland Boyce 1972-73, 1975 Frank Allen 1949-50 Kris Armstrong 1993-94 VJ Banks 2014-15-16 Nathan Beck 1980, 1982 F.B. Blackstone 1926-27-28 Brandon Boyd 2000-01-02-03 Justin Allen 2010-11 G.L. Arnold 1945 Lute Barber 2005-06-07 Karlon Bedford 1996-97-98-99 Jason Blackwell 1995-96-97-98 Kevin Brabham 1994-95-96-97			George Armstrong	1942	Larry Ball	1977-78	Pierre Beasley	2008-09-10	Brent Bishop	1997	Donald Bowers	1987-88-89-90
Emerson Allen 1992-93-94-95 Joel Armstrong 2004-05-06-07 Van Ballard 1949 Robbie Beck 2000-01-02-03 William Blackburn 1941-42 Roland Boyce 1972-73, 1975 Frank Allen 1949-50 Kris Armstrong 1993-94 VJ Banks 2014-15-16 Nathan Beck 1980, 1982 F.B. Blackstone 1926-27-28 Brandon Boyd 2000-01-02-03 Justin Allen 2010-11 G.L. Arnold 1945 Lute Barber 2005-06-07 Karlon Bedford 1996-97-98-99 Jason Blackwell 1995-96-97-98 Kevin Brabham 1994-95-96-97		,	Henry Armstrong	1942, 1946-47	Joe Ballard	2014-15	Rod Beavan	1996-98-99-2000	Charles Blackburn	1970	Bobby Bowman	1949
Frank Allen 1949-50 Kris Armstrong 1993-94 VJ Banks 2014-15-16 Nathan Beck 1980, 1982 F.B. Blackstone 1926-27-28 Brandon Boyd 2000-01-02-03 Justin Allen 2010-11 G.L. Arnold 1945 Lute Barber 2005-06-07 Karlon Bedford 1996-97-98-99 Jason Blackwell 1995-96-97-98 Kevin Braham 1994-95-96-97			Joel Armstrong	2004-05-06-07	Van Ballard	1949	Robbie Beck	2000-01-02-03	William Blackburn	1941-42	Roland Boyce	1972-73, 1975
Justin Allen 2010-11 G.L. Arnold 1945 Lute Barber 2005-06-07 Karlon Bedford 1996-97-98-99 Jason Blackwell 1995-96-97-98 Kevin Brabham 1994-95-96-97			Kris Armstrong	1993-94	VJ Banks	2014-15-16	Nathan Beck	1980, 1982	F.B. Blackstone	1926-27-28	Brandon Boyd	2000-01-02-03
			G.L. Arnold	1945	Lute Barber	2005-06-07	Karlon Bedford	1996-97-98-99	Jason Blackwell	1995-96-97-98	Kevin Brabham	1994-95-96-97
			Harry Arthur	1936-37-38	Tony Barker	1990-91	H.L. Bell	1916-17-18	Calvin Blair	1981	Andre Brackens	2010-11

B.H. Bradbaer	1943-44-45	Derek Brown	2012-13, 15	• ແແ	•	Harmon Carswell	1950	Chase Clement	2005-06-07-08	Taylor Cook	2010-11-12
F.S. Braden	1927-28	E.V. Brown	1918-19-20	Leon Caddell	1959-60-61	David Carter	2003-04	Scott Clements	1981-82	Chris Cooley	1992-93-94-95
Emmanuel Braden	1948-49-50	Jeff Brown	1940-41	Ted Cain	1942	Jayson Carter	2014	Steve Clements	1989-90	Don Coontz	1981
	98-99-2000-01		1998-99-2000-01	Jeremy Calahan	2001-02-03-04	Ty Carter	2016	Andy Clifton	1994-95-96-97	DeJaun Cooper	2003-04-05-06
Steve Bradshaw	1967-68-69	Spencer Brown	1960-61	Larry Caldwell	1969-70-71	Jonathan Cary	2005-06-07	Billy Cline	1938	Earl Cooper	1976-77-78-79
	2008-09-10-11	Bob Brown	1969-70-71	Jonathan Calhoun	2006	James Casey	2007-08	Henry Clore	1932-33	Vaquero Cooper	1972
Carmen Brandon	1933-34-35	W.E. Brown	1913-14-15-16	Michael Calhoun	1981-82	Buck Casson	2004-05	W.P. Clyce	1914-15	Ford Corbett	2016
Robert Brandon	1937-38-39	Bob Brumley	1939-40-41	Robert Calhoun	2006-07-08-09	Alex Castano	1992	Coan	1914-15	Paxton Corder	2000
William Brandon	1936-37	Mark Brundage	2008-09	Dale Calihan	1963-64	Andrew Cates	2003-04-05	Trevor Cobb	1989-90-91-92	Olie Cordill	1937-38-39
Dick Brannon	1938-39	Larry Brune	1973-74-75	Bryce Callahan	2011-12-13-14	Troy Cates	1980-81-82-83	James Cochran	1963	John Cornett	1960-61
Ted Brannon	1941-42	Billy Bucek	1957-58-59	Pat Callahan	1992-93-94-95	James Cauley	1957	Nigel Codrington	1987-88-89-90	Don Costa	1954
Neal Branscum	1964-65	Joe Buck	1970-71-72	Aubrey Calvin	1929	Connor Cella	2013-14-15-16	Dan Coffee	1936-37-38	Byron Coston	1991-92-93-94
Daniel Brast	1960	Donald Bulanek	1973-74	Dean Ćalvin	1922	Ronnie Cervenka	1963-64-65	John Coffee	1930-31	Kayne Coulter	1986-87-88-89
Jeff Brast	1977-78	Stanley Burge	1976	Charles Campbell	1984-85-86	Danny Cestero	2001	Frank Cogdell	1935	Pat Courtney	1989
LaRay Brashers	1970-71-72	Danny Burgess	1983-84-85-86	Donald Campbell	1950	R.E. (Roy) Chamber		Johnny Cole	1961-62	Vince Courville	1981-82
C.A. Brett	1920	Eddie Burgoyne	1983, 1985-86	J.I. Campbell	1921-22-23	Richard Chapman	1951-52-53	Everett Coleman	1986-87-88-90	Christian Covingto	
Ray Brewster	1986-87	Sammie Burk	1950, 1953	Jerry Candler	1960-61-62	David Cherry	1974-75-76	John Coleman	1972-73-74-75	Billy Cox	1960-61-62
,	5-16-17, 1919	Percy Burke	1930-31-32	Anthony Canady	2013	Bill Chilivetis	1971-72	Trey Coleman	2003	Gary Cox	1973-74-75
Blois Bridges	1952-53	Bill Burkhalter	1949-50-51	Greg Cannady	1976	Raymond Chilton	1956-57-58	Mike Collier	1975-76-77-78	John L. Cox	1943-44
Thad Bridges	1995-96	DeWayne Burnett		Douglas Canter	1977	Jonathan Chism	2000-01-02-03	Eddy Collins	1973-74-75-76	LaVon Cox	1953-54
	987-88-89-90	Max Burnett	1960	John Cardwell	1970	T.F. Chmelik	1945	Edwin Collins	1971-72-73	Clif Crabtree	1969, 1971-72
James Briggs	1955-56	Tony Burnett	1983-84	Gary Carley	1969-70	Rick Christon	1983	Jay Collins	1965-66-67		1998-99-2000-01
Trey Briggs	2009-10-12	Johnny Burrell	1959-60-61	Nico Carlson	2011-12-13-14	Craig Christopher	1963-64-65	Larry Collins	1981-82-83-84	Ryan Craig	2006-07-08
Antonio Brinkley 198	31, 1983-84-85	Michael Burt	1981-82-83-84	Dan Carlton	1970-71	George Chukwu	2004-05-06-07	Mike Collins	1978, 1980-81	W.O. Crain	1926
John Brock	2003	Gary B. Butler	1970-71-72	Eddy Carnes	1970	Lawrence Cimino	2016	Roger Collins	1968-69-70	Courtney Cravin	1987-88-89-90
Rondel Brock	1973-74-75	Gary O. Butler	1981-82-83-84	Dan Carpenter	2016	Tommy Clanton	1970-71-72	Mark Comalander	1984-85-86-87	J. F. Crawford	1937
Bo Broeren	1977-78-79	Everett Burton	1993-94-95	Keshawn Carringtor	1 2008-09-10-11	Drew Clardy	2003-04-05-06	Merle Comstock	1926-27	Marshall Crawford	1953-54-55
Victor Brooks	2006-07-08	Charles Buxton	1966	Drew Carroll	2011-12-13	Derek Clark	2010	Herman Conklin	1930-31-32	Richard Crayton	1981, 1983
Ward Broom	1983-84	Judson Byars	1966	F.R. Carroll	1916	Jeff Clark	1914-15	Tony Conley	1968-69	Cleo Creamer	1937
Paul Brotze	1988-89-90	James Byrd	1933	Edward Carson	1974	Jorian Clark	2015-16	Quin Connelley	1933	Kolis Crier	1990-91-92
Blair Brown	1996-97	Lance Byrd	2003-04-05-06	Carson	1920	Rand Clark	1974	Kevin Conrad	1995	Clint Crisp	2001-02

Bill Crockett 1950-51-52	Larry Davis 1967-68-69	Andray Downs 2003-04-05-06	Nahshon Ellerbe 2016	David Falgout 2008-09	Walter Ford 1977-78-79
Ernest Crockett 1977-78-79	Tim Davis 1969	Michael Downs 1977-78-79-80	Emanuel Ellerbee 2014-15-16	Kyle Falk 1984-85-86-87	B.J. Forguson 1998-99-2000-02
Herschel Crowe 1990-91-92-93	W.R. Davis 1927	James Doyle 1964-65-66	Alfred Ellis 1979	Calvin Fance 1977-78-79-80	Robert Forrester 1998
L.C. Crutchfield 1943	Brandon Dawkins 2013-14-16	Dan Drake 1951-52	Baron Ellis 1940-41	Clark Fangmeier 2006-07-08-09	Hosea Fortune 1979-80-81
Cotey-Joe Cswaykus 2002-04	Dan Dawson 1998-99-2000-01	Ronald Dreyer 1962	D Angelo Ellis 2016	Nick Fanuzzi 2009-10-11	Lawrence Fortuné 1995
Cullie Culpepper 1972-73-74	Joel Dawson 1988-89-90-91	Thomas Driscoll 1930-31-32	Ron Ellis 1990, 1991-93	Steve Farabee 1977	Dan Foster 1980-81
Joshua Cummings 2016	Jack Day 1950-51-52	Victor Driscoll 1930-31-32	Donald Elsik 1963-64	Tanyan Farley 2012-13-14	Harry Fouke 1933-34
R.E. Cummings 1913-14	Harlon Dearing 1963, 1964-66	Drummond 1919	Bert Emanuel 1992-93	James Farrimond 2013-14-15	Heath Fowler 1998-99-2000-01
Doug Cunningham 1975-76-77-78	Cameron Decell 2014-15-16	Larry Dueitt 1957-58	Kody Emmert 2008-09-10	Jack Faubion 1968-69-70	J.J. Fox 1945
W.B. Cunningham 1920	Ricardo Deckard 1990-91	Darryl Duffie 1983	David England 1979-80	F.T. Fendley 1913-14-15	Jack Fox 2015-16
Lorenzo Cyphers 1985-86-87-88	Chris DeMunbrun 2001-02-03	E.R. Duggan 1918-19-20-21	Justin Engler 2000-01-02	Leroy Fenstemaker 1952-53	Alex Francis 2011-12-13
	Patrick Dendy 2000-01-02-03	Richard Duggan 1988-89-90-91	Terry English 1970	David Ferguson 1963-64-65	Johnnie Frankie 1934-35-36
• DDD •	E.W. DePrato 1918-19-20-21	Julian Duncan 1995-96-97-98	Andy Erickson 2010	Gary Ferguson 1972-73-74	Warrick Franklin 1993-94-95-96
J.W. Dain 1916, 1919-20	Craig Desmond 1989	Frank Dunnigan 1948-49 (Manager)	Eddie Enriquez 1988-89-90	Hap Feuerbacher 1971-72	Bill Frazier 1951-52
David Damer 1981-82	Marvin DeWoody 1939-40	Taylor Dupree 2007-08-09-10	Jeff Epp 1994	Kenny Fields 1987	Corey Frazier 2009-10-11-13
Rob Daniel 2002-03-04-05	Carlton Derrett 1976-77-78	J.R. Dutton 1921	Augie Erfurth 1945	Paul Fields 1966-67	Ed Freeny 1985
Billy Ed Daniels 1950-51-52	Buddy Dial 1956-57-58	Dick Dwelle 1940-41-42	David Erwin 1981	Lanny Fife 1955	Joseph Friedman 1934-35-36
Larry Darling 1965-66-67	Albert Dickey 1930-31-32	E.H. (Eddie) Dyer 1918-19-20-21	Ed Erwin 1969-70	Jaylon Finner 2011-12-13-14	Pat Friend 1972
David Darr 1977-78-79-80	J.E. Dickson 1941-42	Raymon Dyer 1960-61 (Manager)	Jarrett Erwin 1997-98-99-2000	Mike Firestone 1979-80	Jim Frith 1975-76
Eldon Daunoy 1934	Darik Dillard 2013-14-15-16		John Eskridge 1962	Chris Fisher 1973-74-75	Michael Fritsch 1961
F.M. Daugherty, Jr. 1935	Jarett Dillard 2005-06-07-08	• EEE •	Zach Espinosa 2012-13-14-15	Billy Fisk 1951-52	Jack Frye 1931
Bryan Davenport 1971-72-73	Joey DiQuinzo 1977-78	Jim Earthman 1977-78-79	Emmanuel Esukpa 2016	Brendon Fitzgerald 1991-92-93	Garrett Fuhrman 2012-13-14-15
Angus Davis 1985-86	Bobby Dixon 1992-93-94-95	Mike Ecklund 1991-92-93	Braxton Evans 2005	Tim Fitzpatrick 1988-89-90	Howard Fulwiler 1913-14-15
Dietrich Davis 2005-06	Toren Dixon 2006-07-08-09	Jeremy Eddington 2010-11-12-13	Corey Evans 1998, 2000-02	Gene Fleming 1962-63-64	• GGG •
George Davis 1965-66-67	William Doak 1978	Dan Edling 1981-82	Ernest Evans 1984-85	Christian Fletcher 2011-12-13	
J.B. Davis 1943	Larry Doolen 1966	Yoncy Edmonds 1992-93-94-95	Rishone Evans 2002	Larry Flournoy 1967 (Manager)	Bruce Gadd 1970-71-72
Joe L. Davis 1997, 1999-2000	J.R. Dormant 1916-17	Isaish Edwards 2016	Jack Everett 1939-40	Sam Flowers 1937	Kevin Gaddis 2009-10
Joe W. Davis 1992-93-94-95	Garrett Dornon 2004	Larry Edwards 1974-75-76	Ricky Evrard 1977	Harris Forbes 1971-72 (Manager)	Phillip Gaines 2009-10-12-13
John Davis 1984-85-86-87 John W. Davis 1992	Brandon Douglas-Dotson 2015-16	Randy Eggemeyer 1973-74-75	• FFF •	John Forbes 1934-35-36 Kevin Ford 2002	Will Galusha 2003 Robert Garbrecht 1952-53
Jowan Davis 2013-14-15-16	Christopher Douglas 2006-07-08 Truman Douty 1931-32	Virgil Eikenberg 1942, 1946-47 Nick Elder 2012-13-14	Mike Falco 2003-04-05-06	Shelburne Ford 2002	Paul Garcia 1952-53
JUWAII DAVIS 2013-14-15-10	Iruinan Douty 1931-32	NICK EIDER 2012-13-14	IVIIKE Faillo 2003-04-05-06	Sheiburne Foru 1958-59	raui GaiCid 19/8-/9

Randy Garcia	1991-92-93	Vernon Glass	1948-49-50	Richard Gray	1980-81-82	W.L. Hale, Jr.	1922-23-24	Dan Hart	1951-52-53	Joey Henke	1982-83
Max Gardner	1970 (Manager)	Earl Glassie	1939	Brandon Green	1999-2000-01-02	Robert Hailey	1965-66-67	Alvin Hartman	1958-59-60	Bruce Henley	1971-72-73
E.L. Garlach	1919	George Glauser	1948-49-50	DJ Green	2014-15-16	James Hairston	2014	Fred Hartman	1938-39-40	Eric Henley	1988-89-90-91
Doug Garland	1977	Steve Gleaves	1975, 1977-78-79	G.M. Green	1917	Barney Haley	1933	Sammy Hartman	1987-88-89-90	Cody Hennessee	2013-14-15-16
Willie Garley	2007-08-09-10	Tommy Godard	1971-72-73	J.R. Green	1937-38-39	Bill Haley	1992	Brice Harvey	1991	Robby Heos	2004-05-06-07
Terrance Garmon	2006-07-08-09	Peter Godber	2014-15-16	T.W. Green	1929	Andy Hall	2003-04-05	Billy Harvin	1998-99-2000-01	Kyle Herm	2000-01-02-03
James Garner	1968, 1970	Byron Godfrey	1994-95-96-97	Buddy Gregory	1984-85-86	Chris Hall	1993	Lou Hassell	1930-31	Adam Herrin	2002-03-04-05
D.R. Garnett	1913-14	Art Goforth	1939-40-41	David Grenardo	1995-96-97-98	Courtney Hall	1985-86-87-88	Mark Hatch	1981, 1983	John Paul Hershey	1970-71-72
Skip Garrett	1977-78-80	Bart Goforth	1970-71-72	David Grice	1988-89	Jerry Hall	1954-55	Clint Hatfield	2001-02-03-04	Randy Hertel	1977-78-79-80
Julius Garrett	1933	Bill Goins	1991-92-93	Anthony Griffin	1997-98-99-2000	Lee Haltom	1915	Ron Hatfield	1962	E.W. Herting, Jr.	1925-26, 1928
Derek Gary	1999-2001	Jimmy Golden	1992-93	David Griffin	1988-89-90-91	Halworthy	1919	Vincent Hawkins	1999-2000-01-02	Charles Hester	1981-82-83-84
Arnaud Gascon-N	adon 2008	Layton Golemon	1952-53-54	Louis Griffin	1975-76	Brandon Hamilton	2012, 14	Dustin Haynes	2002-03, 2005	David Hester	1966-67
Greg Gatlin	1999-2000-01-02	Mike Gonzales	1987-88	Scott Grimes	1996-97-98-99	Robbie Hamilton	2005-06	Tobin Haynes	1970-71-72	Tom Hetherington	1990-91-92-93
Andre Gautreaux	2011-12-13	Mike Goode	1971-72-73	G.E. Grininger	1943-44	James Hamrick	1983-84-85	Donald Hayward	1968-70	J.C. Heyck	1924-25
Donald Gee	1955	Jeramy Goodson	2008-09	L.H. Gripon	1915-16	Paul Hancock	1936-37-38	Bubba Heard	2005-06-07	Jake Hicks	2008-09-10-11
Fred Geisler	1973-74	Buford Goodwin	1922	Dale Grounds	1969-70-71	Bill Haner	1937-38	William Heard	1940-41	Bryan Hill	1978-79-80-81
Eddie Gentry	1981-82-83	Darrell Goolsby	1984-85-86-87	Charles Gulbronso		Wes Hansen	1976, 1978-79	R.H. (Hal) Heath	1917-18-19	Justin Hill	2007-08-09-10
Spencer George	1993-94-95-96	Courtney Gordon	2003-04-05-06	Gerald Gusler	1957-58	C.A. Hanson	1944	Clay Hebert	2010-11	King Hill	1955-56-57
Pat N. Gerald	1961	Keilone Gordon	1995-96-97-98			Parker Hanusa	2016	Jason Hebert	1998-99-2000-01	Louis D. Hill	1930
Pat S. Gerald	1983	Preston Gordon	2015-16	• Hł		Lee Hammett	1930-31-32	W.C. Heflin	1922-24	Malcolm Hill	2011-12-13-14
Nate German	2015-16	Matt Gorges	1955-56-57	Tony Hackebeil	1975-76	Robert Hammond	1968	Joe Heikkinen	1983-84-85-86	Ross Hill	2011
Joel Giddens	1984-85-86-87	Brynton Goynes	1992-93-94-95	Dickie Bob Haddo		Edwin Hander	1930-31-32	Kelly Hejtmancik	2000-01	Glen Hine	1964-65-66
Jared Gilbert	2004-05	Ronnie Graham	1962	C.M. Haden	1943	A.W. Harder	1928	August O. Hein	1930	Glen Ray Hines	1986-87
Trevor Gillette	2010-11-12-13	J.T. Granato	2016	Don Hager	1937-38-39	Jeremy Harper	2003	Greg Heiskel	1983	Jess Hines	1936-37-38
Greg Gillingham	1990-91	Kylen Granson	2016	W.W. Hair	1919-20	Lew Harpold	1953-54-55	John Held	1956	Jimmy Hines	1987-89
Donald Gillis	1955, 1957	Darryl Grant	1977-78-79-80	Frank Hairston	1937-38	Wayne Harpold	1979-80-81-82	Greg Henderson	2001-02-03-04	Garland Hinman	1932
5	1995-96, 1998-99	Charles Grantham		Billy E. Hale	1962-63-64	Archie Harris	1982-83	James Henderson		Eugene Hinyard	1966-67-68
Matt Ginn	2003, 2005	Jerry Graves	1956-57-58	Chris Hale	1968, 1970-71	Jerry Harris	1955-56	Joe Henderson	1967-68-69	Pio Hocate	1991
John Gioffre	2008-09-10-11	Bobby Gray	1992-93-94	Gene Hale	1941	Odis Harris	1930-31-32	Thomas A. Hende		Paul Hochuli	1925-26
Paul Giroski	1949-50	lan Gray	2011-12-13-14		1999-2000-01-02	Tommy Harris	1982, 1984	Tommy Henderso		Howard Hoelscher	1956-57
James Givens	1983-84	Neal Gray	1996-97-98-99	W.R. (Billy) Hale	1930	Henry Harrison	1973-74	Bruce Hendrickso	n 1956	Dick Hoerster	1945-46-47

Jon Hodde	2011-12-13	Gabe Howe	2001-02	R.A. Isaacks	1943	Clint Johnson	1998-99-2000-01	• ккк	K •	Boyd King	1958-59-60
Kevin Hodges	1982-83	Bill Howton	1949-50-51	Larry Izzo	1992-93-94-95	Collin Johnson	2016	E.F. Kalb	1913-14-15-16	Brandon King	2005-06-07-08
Robert Hoffmann	1978-79-80	Will Hubbard	1962, 1964			Connor Johnson	2014-16	Ndukwe Kalu	1993-94-95-96	Gilbert King	1969-70-71
Dana Hogan	1991-92-93-94	Robert Hubble 19	78-79-80-81	• JJ	J •	Danny R. Johnso	n 1973-74-75-76	George Karam	1960-61	Greg King	1987-88-89-90
Michael Holder	1964	John Hudson	1951-52-53	Fred Jacob	1942	David (Kosse) Jo	hnson 1951-52-53	Mike Keavnev	1985	Rufus King	1958-59-60
Lamoine Holland	1954	Ross Huebel	2002-03-04	Broderick Jackson	2012-13	Donald Johnson	1968, 1970	Gene Keel	1940	Randy Kitchens	2007-09-10-11
Donald Hollas	1987-88-89-90	Matt Huelsman	1994	Cedrick Jackson	1994	Doug Johnson	1980, 1982-83-84	Henry Kellogg	1933	Chester Klaerner	1930-31
Hugo Hollas	1965-66-67	John Huff	1965	Clifford Jackson	1989-90-91-92	Eddie Johnson	1983-84	Gordon Kellogg	1953-54	Dylan Klare	2010-11-13-14
Richard Hollas	1971-72-73	Brent Huffman	1995-96-97	Driphus Jackson	2012-13-14-15	Eric Johnson	1984-85-86-87	W.W. Kendrick	1925	Clifford Klindwort	h 1935-37
Shane Hollas	1989-90-91-92	Scott Huffman 1999-	-2000-01-02	Fred Jackson	2013	Freddy Johnson	1979-80	A.R. Kennedy	1917, 1920-21	Cory Klingler	2015-16
Will Hollas	1985-86, 1988	Andrew Hughes 199	95-96-97-98	Jake Jackson	1997-98-99-2000	Kevin Johnson	1994	J.B. Kennedy	1945	Max Kloesel 195	9, 1962 (Manager)
Terry Holley	2001-02-03-04	Arthur Hughes	1935-36-37	Keith Jackson	1989, 1991-92	Preston Johnson	1964	Mack Kennedy	1957	Scott Kloesel	1983-84-85
Ronnie Holliday	1965	Macon Hughes 19	967-68, 1970	Roland Jackson	1959-60-61	Sammy Johnson	1971-72-73	Ross Kennedy	1928-29	H.L. Klotz	1922-23
Ben Hollingsworth	1963	Mario Hull	2011-13-14	Shan Jackson	1995-96-98-99	Robert Johnstor	1959-60-61	Wayne Kennedy	1966-67-68	Brent Knapton	1986-87-88
Michael Holman	2002	Tim Hum	1985	T.H. Jackson	1916	Ronnie Johnstor	n 1969-70-71	Huey Keeney	1945-46-47-48	Charles Knight	1956-57-58
Dwayne Holmes	1981-82-83-84	Weldon Humble 19	941-42, 1946	Richard Jamerson	1930-31	Bush Jones, Jr.	1927-28-29	Gordon Kellogg	1952-53-54	Dewitt Knight	1932
Stephen Holmes	1984-85-86-87	Ted Humphreys 1984-	-85, 1987-88	Vernon James	2005-06-07-08	Chris Jones	2007-08-09-10	David Kelley	1956-57	Joe J. Knipple	1926-27-28
Greg Holloran	1996-97	Cole Hunt	2014-15	Chris Jammer	2008-09-10-11	Donnell Jones	1982, 1984-85	Jerry Kelley	1961-62-63	William Knowles	1977, 1979-80
H.L. Hood	1943	Dan Hunt	1964	Bobby Janisch	2012	E.R. Jones	1929-30	Jim Kellev	1974-75	Marcus Knox	2006-07-08-09
Jeff Hood	1985-86-87-88	Kyle Hunter	1979	A.J. Jarrell	1917	Gene Jones	1956-57-58	John Kelly	1947-48-49	Allen Koch	1986-87-88-89
Mike Hooks	1989-90-91-92	Jeremy Hurd 20	000, 2002-03		1916-17, 1919-20	Jason Jones	1993	John Kelly	1971-72-73	Koenig	1927
W.A. Hooper	1928	V.K. Hurd	1913-14	Jay Jefferson	1982-83	M.A. Jones	1946	Pat Kelly	1972-73	Koty Kothmann	1981-82
J.M. Hopkins	1924		1937-38-39	Keith Jefferson	1989	Mike Jones	1994-95-96-97	Randy Kerbow	1960-61-62	Jordan Kramer	2000, 2002-03-04
Reggie Hopkins	1978		1968-69-70	Lamont Jefferson	1977-78-79-80	Todd Jones	1984-85-86-87	Rick Kern	1975	Michael Kramer	1972
David Hornberger	2001	Elmo Hutzler	1933	Larry Jester	1993	T.R. Jones	1944	David Kevs	1968-69-70	Ronald Kramer	1957
Joe Hornberger	2001	N.E. Hyde	1926-27-28	Randy Jinks	1968	Trevor Jones	2012,14	Steve Kidd	1983-84-85-86	Tommy Kramer	1973-74-75-76
Cary Horton	1990-91-92			George Jinks	1967		1958-59 (Manager)	Bobby Kieswetter	2013	Rolf Krueger II	2003-04-05-06
Brent Hotard	2008-09-10-11	• •		Albert Johnson	1954-55-56	W.B. Joseph	1925-26	L.L. Kilgore	1943	Wes Kubesch	1996-97-98-99
	974, 1976-77-78	J.T. Ibe	2015-16	Cameron Johnson		G.B. Journey	1913-14	Kent Killion	1977-78-79-80	Klein Kubiak	2010-11-12-13
C.C. Howard	1944-45	J.W. Irvine	1922	Carl Johnson	1952-53	John Joyce	1976-77-78-79	Robert Kimbro	1930	J.W. Kucera	1943
Ed Howard	1991-92-93-94	John Isaac	1986-87-88	Cedrick Johnson	1977, 1979-80	Luke Juist	2004-05-06-07	Donald Kindred	1989-90-91-92	Louis Kunetka	1939-40

Michael Kuzler 2011-12-13 Gilbert Leach 1200 Gene Little 1950-51-23 Roddy Magnes 1930 Paine Matiscik 2016 JW. McFarland 1914-15-16-17 Keith Kveton 1977-78-79-80 Michael Lecclier 1998 Bobby Lively 1958-56 Bert Magness 1930 Baymond Mauldin 1955 Gare Little 1919-20-12-20 Bert Magness 1930 Bart Magness 1930 Sam McGuffe 2010-11-12 Sam McGuffe 2010-11-12-13 Gare Little 1919-20-12-20 Gary Laberge 1996 Derivood Lee 1949-44-94 GA. Lokey 1912-20-20-20 Fandon Long 2007-08-09-10 Charles Malmorg 194-12-43 Gare Marks 1933-34-35 H.R. McKaan 1921 Fay Lagow 1931-32-33 KE Lee 1922-29-30 Frevor Long 2007-08-09-10 Kim Malone 1969-70-71 Louis Mazzuran 1933-34-35 H.R. McKaan 1921 Joe Lagow 1931-32-33 KE Lee 1922-233 Bob Loper 1775-77 Mick Malone 1960-7-21 Louis Mazzuran 1393-34-35 H.R. McKanno	Marvin Kunkel	1957	Cory Laxen	2003-04-05	Steve Lister	1983-84	John W. Magee	1942-46-47	Rock Mathis	1983, 1986	E.H. McFarland	1917-18-19
Keith Kveton 1977-78-79-80 Joseph Leary 2007-08 Bobb Lubely 1958-59-60 Bert Magness 1930 Raymond Mauldin 1959 Tabari McCaskey 2013-14-16 • LLL + Tory Labay Nichael Lecclier 1998 Pichard Lockman 1977 Bert Magness 1930 Raymond Mauldin 1959 GA. McGe 1919-20-21-22 Sam McCaskey 2013-14-16 Gary Labay 1965-66 Delwood Lee 1949 GA. Lockwy 1922 Clayton Malcomb 1981-82 James Mayden 2014-16 Sam McCaskey 2010-11-12-13 Joe Lagow 1933-34 E.Lee 1991-92-93-94 Brandon Long 2007-677 Mike Malone 1997-77-77 Kim Maloe 1997-767 Kim Maloe 1997-77-77 Kim Maloe 1997-77-77 Malce 1933-34 Sam McKiney 1982-83-84 Ernie Lain 1937-74-75 Mike Lee 1982-198-45 Terry Lowe 1982-83-46 Brandon Manning 1984-85-86, 198 Jake McArthur 1933-31 Sam McKinnen 1937-37-37 Will. McKclaine 1937-37-37 Will. McClaine			,							,		
• LLL + Michael Lecclier 1998 Kinhard Lockman 1979 Kenny Major 1985-86 Joé Tom Maxwell 1965 G.A. McGae 1912-02-12-22 Tony Labay 1965-66 Delwood Lee 1944-49 G.A. Lokey 1997 Daniel Malin 1961-62 Scott Mayhew 2002-03-04 Brad McKay 1985-86-88 Joic Lagow 1931-32-33 K.E. Lee 1919-29-39-49 Brad DLog 2007-16-07 Kim Malone 1964-70-71 Low Mark McKeever 1997 Joe Lagow 1937-38-39 Lyndon Lee 1995 Trevor Long 2015-16 Kim Malone 1967-77 Mick Malone 1967 Low Mark McKenever 1993-32 Jay Lamy 1992-39-49 Mick Lee 1995 Thomas Lott 2003-40-05 W.A. Malseed 1944 Mark McArthur 1983 Jam McKinnon 1930-32 Jay Lamy 1992-39-45 Mick Lee 1995-70-77 Mick Manolod 1966-76-76 Ross McBrayer 1937 Nath McKinnon 1930-32 Jay Lamy 19942 1984.58 Trevor							, , ,					
• LLL + Richard Ledo 2011 Mark Lodge 1996 Clayfon Malcomb 2016 Lee May 1903 Sam McGuffie 2010-11-12 Tony Labay 1955-66 Delwood Lee 1949 Ed Lofton 1973-74-75 Doug Malcomb 1981-82 James Maylem 2014-11 Taylor Michargue 2010-11-12 Gary LaBerge 1955-66 Jimmy Lee 1992-93-94 Brandon Long 2007-08-09-10 Charles Malmberg 1941-42-43, 46 Sam Mays 1933-34 H.R. McKean 1921 Joe Lagow 1933-34 LaMar Lee 1952-53 Bob Loper 1975-76-77 Mike Malone 1970 Maldem McArthur 1983 Jim McKinnon 1923-83 Jay Lamy 1992-93-94-95 Mike Lee 1982, 1984-85 Terry Lowe 1982-83-46 Brandon Manning 1986-67-68 Ross McCarline 1945, 1948 Soott McLaughlin 1972-37-47 Jay Lamy 1992-93-94-95 Mike Lee 1982, 1948-85 Ross McCarline 1945, 1948 Soott McLaughlin 1997-98 Jay Lamy 1992-93-94-95									,			1919-20-21-22
Tony Labay 1965-66 Delwood Lee 1949 Ed Lofton 1973-74-75 Doug Malcomb 1981-82 James Mayden 2014-16 Taylor McHargue 2010-11-12-13 Gary LaBerge 1959 Derwood Lee 1948-49 GA. Lokey 1922 Daniel Malin 1961-82 Scott Mayhew 2002-03-04 Brad McKay 1985-86-87-88 Fay Lagow 1931-32-33 K.E. Lee 1929-30 Trevor Long 2015-16 Kim Malone 1967-70-71 Louis Mazzurana 1962 Rut McKeever 1973 Joe Lagow 1933-34 LaMar Lee 1925-35 Bob Loper 1975-76-77 Mike Malone 1966 Rut McKeever 1983-84 Ernie Lain 1937-34-39 Mark Lee 2000 R.F. Loughridge 1925-27, 1931 Frankie B. Mandola 1966-67-68 Ross McBrayer 1937 Wilk Landrum 1973-74-75 Tormay Lee 1983-84 Joe Lamy 1994 Rand Lea 1965-70-71 Alex Lowry 2000 Howid Manoid 1966-67-68 Ross McBrayer 1937 Torma McLaughlin	• [[L•	Richard Ledo									
Dick Lagow 1965-66 Jimmy Lee 1991-92-93-94 Brandon Long 2007-08-09-10 Charles Malmberg 1941-42-43, 46 Sam Mays 1933-34-35 H.R. McKein 1921 Fay Lagow 1931-32-33 K.E. Lee 1929-30 Trevor Long 2015-16 Kim Malone 1967-76-77 Louis Mazzurana 1962 Sam McKhuru 1933-34 Sam McKinney 1982-83-84 Ernie Lain 1937-38-39 Lyndon Lee 1995 Thomas Lott 2003-04-05 W.A. Malseed 1944 Mark McArthur 1983 Jim McKinnon 1930-32 Jay Lamy 1992-93-94-95 Mike Lee 1982,848-85 Trev Lowe 1982-83-84 David Manola 1966-67-68 Ross McBrayer 1931 Yunon McKinnon 1938-84 Jay Lamy 1992-93-94-95 Mike Lee 1982-87 Brandon Manning 1998-97 Mult. McKinnon 1983-84 David Manor 1985-87-88 Biake McSrinde 1945-194 Soct McLaughlin 1977-97-97 Mike Landrum 1973-74-75 Tommy Lee 1987 Bason Lucas 1983-84 </td <td>Tony Labay</td> <td>1965-66</td> <td>Delwood Lee</td> <td>1949</td> <td>Ed Lofton</td> <td>1973-74-75</td> <td></td> <td>1981-82</td> <td>James Mavden</td> <td>2014-16</td> <td>Taylor McHarque</td> <td>2010-11-12-13</td>	Tony Labay	1965-66	Delwood Lee	1949	Ed Lofton	1973-74-75		1981-82	James Mavden	2014-16	Taylor McHarque	2010-11-12-13
Dick Lagow 1965-66 Jimmy Lee 1991-92-93-94 Brandon Long 2007-08-09-10 Charles Malmberg 1941-42-43, 46 Sam Mays 1933-34-35 H.R. McKein 1921 Fay Lagow 1931-32-33 K.E. Lee 1929-30 Trevor Long 2015-16 Kim Malone 1967-76-77 Louis Mazzurana 1962 Sam McKhuru 1933-34 Sam McKinney 1982-83-84 Ernie Lain 1937-38-39 Lyndon Lee 1995 Thomas Lott 2003-04-05 W.A. Malseed 1944 Mark McArthur 1983 Jim McKinnon 1930-32 Jay Lamy 1992-93-94-95 Mike Lee 1982,848-85 Trev Lowe 1982-83-84 David Manola 1966-67-68 Ross McBrayer 1931 Yunon McKinnon 1938-84 Jay Lamy 1992-93-94-95 Mike Lee 1982-87 Brandon Manning 1998-97 Mult. McKinnon 1983-84 David Manor 1985-87-88 Biake McSrinde 1945-194 Soct McLaughlin 1977-97-97 Mike Landrum 1973-74-75 Tommy Lee 1987 Bason Lucas 1983-84 </td <td>Gary LaBerge</td> <td>1959</td> <td>Derwood Lee</td> <td>1948-49</td> <td>G.A. Lokey</td> <td>1922</td> <td>Daniel Malin</td> <td>1961-62</td> <td>Scott Mayhew</td> <td>2002-03-04</td> <td>Brad McKay</td> <td>1985-86-87-88</td>	Gary LaBerge	1959	Derwood Lee	1948-49	G.A. Lokey	1922	Daniel Malin	1961-62	Scott Mayhew	2002-03-04	Brad McKay	1985-86-87-88
Joe Lagow 1933-34 LaMar Lee 1952-53 Bob Loper 1975-76-77 Mike Malone 1970 Malden McArthur 1930-31 Stan McKinney 1982-83-84 Ernie Lain 1937-38-39 Lyndon Lee 1995 Thomas Lott 2003-04-05 WA. Malseed 1944 Mark Lee 1930-31 Stan McKinney 1982-83-84 Jay Lamy 1992-93-94-95 Mike Lee 1982,1984-85 Terry Lowe 1982-83-84 David Mangold 1984-85-86,1988 Jake McBride 1945,1948 Scott McLaughlin 1983-84 Joe Lamy 1997-78-75 Tommy Lee 1987 Baul Loya 1983-848 Braul Loya 1983-84 Braul Boya 1983-84 Scott McLaughlin 1997-98-99-2000 Brennan Landry 2002-03-04-05 Wade Lee 1987-88 Braul Loya 1983-84 Bron Manning 1986-87-88 Labouphyous McCaila 1995-96-97-98 Ryan McMillan 1997-98-99-200 Buck Laning 1973,1976 Tanner Leland 2010-11-12-13 Kramer Lucio 2008,200-06 Rosmi Marthy 1967-68-66 Rosi McCaila 1995-96-97-9	Dick Lagow	1965-66	Jimmy Lee	1991-92-93-94	Brandon Long	2007-08-09-10	Charles Malmberg	1941-42-43, 46		1933-34-35	H.R. McKean	1921
Ernie Lain 1937-38-39 Lyndon Lee 1995 Thomas Lott 2003-04-05 W.A. Malseed 1944 Mark McArthur 1983 Jim McKinnon 1930-32 R.L. Lamb 1923 Mark Lee 2000 R.L. Loughridge 1925-27, 1931 Frankie B. Mandola 1966-67-68 Ross McBrayer 1937 WL. McKinnon 1928 Jay Lamy 1992-93-94-95 Mike Lee 1982, 1984-85 Terry Lowe 1982-83-84 David Mangold 1984-85-86, 1988 Jake McBrayer 1937 Scott McLaughlin 1983-84 Joe Lamy 1973-74-75 Tommy Lee 1989 Raul Loya 1983-84-85-86 Brandon Manning 1986-97-90-000 WJ. McCaine 1921 Josh McMillan 1997-98-99-2000 Brennan Landry 1936-37-38 Kenneth Lefner 1967-66-67 Lace Loyd 1988-90 David Manort 1955-56 Wally McCampbell 1984 James McPhail 1944-49 (Manager) Buck Laning 1973, 1976 Tanner Leland 2010-11-12-13 Kramer Lucio 2008-09-10 Casey Marchbanks 2007-08 George McCarble 1928-29-30 Joe McPhail 1949-49 (Manager)	Fay Lagow	1931-32-33	K.E. Lee	1929-30	Trevor Long	2015-16	Kim Malone	1969-70-71	Louis Mazzurana	1962	Rusty McKeever	1973
R.L. Lamb 1923 Mark Lee 2000 R.F. Loughridge 1925-27, 1931 Frankie B. Mandola 1966-67-68 Ross McBrayer 1937 WL. McKinnon 1928 Jay Lamy 1992-93-94-95 Mike Lee 1982, 1984-85 Terry Lowe 1982-83-84 David Mangold 1984-85-86, 1988 Jake McBride 1947, 1948 Scott McLaughlin 1983-84 Joe Lamy 1973-74-75 Tormy Lee 1989 Raul Loya 1983-84 Brandon Manning 1998-99-2000-01 WJ. McCaine 1927.173-74 Josh McMillan 1997-98-99-200 Brandania 1973-74-75 Tormy Lee 1987.88 Bruse Loyd 1983-84 Brandon Manning 1986-87-88 Labouphyous McCalla 1995-09-97-98 Nam McMillan 1997-98-99-200 Buck Laning 1973, 1976 Tanner Leland 2010-11-12-13 Kramer Lucio 2008-09-10 Casey Marchbanks 2007-08 George McCarble 1982-93-30 Joe McPhail 1949-94 Joa McCalle 1932, 1934-35 Walter McReynolds 1962-63-64 Mick Lanza 1946-47-48 Clint Leschber 1996-97-98.99 Lance Luedeker 2013, 205-66 Ronnie Marsh 1967-68-69 John McCau	Joe Lagow	1933-34	LaMar Lee	1952-53	Bob Loper	1975-76-77	Mike Malone	1970	Malden McArthur	1930-31	Stan McKinney	1982-83-84
Jay Lamy 1992-93-94-95 Mike Lee 1982,1984-85 Terry Lowe 1982-83-84 David Mangold 1984-85-86,1988 Jake McBride 1945,1948 Scott McLaughlin 1983-84 Joe Lamy 1994 Randy Lee 1969-70-71 Alke Lowry 2009 Jerry Manning 1972 William McCabe 1972-73-74 Tyrone McLaurin 1987 Mike Landrum 1973-74-75 Tommy Lee 1989 Bruse Loyd 1983-84-85-86 Brandon Manning 1998-99-2000-01 WJ. McCaine 1921 Josh McMillan 1997-98-99-2000 Brennan Landry 2002-03-04-05 Wade Lee 1987-88 Bruse Loyd 1983-84 Ron Manning 1986-87-88 Labouphyous McCalla 1995-96-79-88 Ryan McMillan 1997-98 Buck Laning 1973,1976 Tanner Leland 2010-11-12-13 Kramer Lucio 2008-09-10 Casey Marchbanks 2007-08 George McCarlel 1928-29-30 Joe McPhail 1948-49 (Manager) Josh Lakocca 1991,1993-94-95 Norman Letts 1933-34 Brad Luvender 2013-14-15-16 Ronn Marsh	Ernie Lain	1937-38-39	Lyndon Lee	1995	Thomas Lott	2003-04-05	W.A. Malseed	1944	Mark McArthur	1983	Jim McKinnon	1930-32
Joe Lamy 1994 Randy Lee 1969-70-71 Alex Lowry 2009 Jerry Manning 1972 William McCabe 1972-73-74 Tyrone McLaurin 1987 Mike Landrum 1973-74-75 Tommy Lee 1989 Raul Loya 1983-84-85-86 Brandon Manning 1992-92.000-01 WJ. McCaine 1921 Josh McMillan 1997-98-99-2000 Brennan Landry 2002-03-04-05 Wade Lee 1987-88 Bruse Loyd 1983-84 Ron Manning 1986-87-88 LaDouphous McCailla 1997-98 Ryan McMillan 1997-98-99-2000 Matt Landry 1936-37-38 Kenneth Lefner 1967-66 Jason Lucas 1988-90 David Mantor 1955-56 George McCarble 1928-29-30 Joe McPhail 1948-49 (Manager) Bob Lantrip 1948-49 Lester Lehman 1965-66-67 Lance Luedeker 2003, 2005-06 Ronnie Marsh 1967-68-69 John McCauley 1932, 1934-35 Walter McReynolds 1962-63-64 Nick Lanza 1946-47-48 Clint Leschber 1996-97-98-99 D.B. Lunday 1942 Donny Martin 1979-	R.L. Lamb	1923	Mark Lee	2000	R.F. Loughridge	1925-27, 1931	Frankie B. Mandola	1966-67-68	Ross McBrayer	1937	W.L. McKinnon	1928
Mike Landrum 1973-74-75 Tommy Lee 1989 Raul Loya 1983-84-85-86 Brandon Manning Brandon Manning 198-99-2000-01 W.J. McCaine 1921 Josh McMillan 1997-98-99-2000 Brennan Landry 2002-03-04-05 Wade Lee 1987-88 Bruse Loyd 1983-84 Ron Manning 1986-87-88 LaDouphyous McCalla 1995-96-97-98 Ryan McMillan 1997-98 Matt Landry 1963-37-38 Kenneth Lefner 1967-66 Jason Lucas 1988-90 David Mantor 1955-56 Wally McCampbell 1984 James McMillan 1997-98 Bob Lantrip 1948-47-48 Clint Leschber 1996-97-98-99 Lance Luedeker 2003, 2005-06 Ronnie Marsh 1967-68-69 John McCauley 1932, 1934-35 Walter McReynolds 1962-63-64 Nick Lanza 1946-47-48 Clint Leschber 1996-97-98-99 D.B. Lunday 1942 Donny Martin 1979-80-81-82 Walter McCauley 1985-86-87-88 W.M. McVey 1924 Josh LaRocca 1991, 1993-94-95 Norman Letts 1933-4 Brad Luvender 2013-14-15-16	Jay Lamy	1992-93-94-95	Mike Lee	1982, 1984-85	Terry Lowe	1982-83-84	David Mangold 19	984-85-86, 1988	Jake McBride	1945, 1948	Scott McLaughlin	1983-84
Brennan Landry 2002-03-04-05 Wade Lee 1987-88 Bruse Loyd 1983-84 Ron Manning 1986-87-88 LaDouphyous McCalla 1995-96-97-98 Ryan McMillan 1997-98 Matt Landry 1936-37-38 Kenneth Lefner 1967-68 Jason Lucas 1988-90 David Mantor 1955-56 Wally McCampbell 1984 James McPhail 1948-49 Mames McPhail 1948-49	Joe Lamy	1994	Randy Lee	1969-70-71	Alex Lowry	2009	Jerry Manning	1972	William McCabe	1972-73-74	Tyrone McLaurin	1987
Matt Landry 1936-37-38 Kenneth Lefner 1967-68 Jason Lucas 1988-90 David Mantor 1955-56 Wally McCampbell 1984 James McPhail 1948-49 (Manager) Buck Laning 1973, 1976 Tanner Leland 2010-11-12-13 Kramer Lucio 2008-09-10 Casey Marchbanks 2007-08 George McCarble 1928-29-30 Joe McPhail 1949 Bob Lantrip 1948-49 Lester Lehman 1965-66-67 Lance Luedeker 2003, 2005-06 Ronnie Marsh 1967-68-69 John McCauley 1932, 1934-35 Walter McReynolds 1962-63-64 Nick Lanza 1946-47-48 Clint Leschber 1996-97-98-99 D.B. Lunday 1942 Donny Martin 1979-80-81-82 Wayne McClauley 1932, 1934-35 Walter McReynolds 1962-63-64 Norsa Letts 1933-34 Brad Luvender 2014 Donny Martin 1979-80-81-82 Wayne McClaulad 1985-86-87-88 W. McVey 1922-73-74 Otha Latin 1988-89-90-91 Keith Lewis 1984-85-86-87 Bryan Lyssy 1993-94 R.J. Martin 1944 Johnny M	Mike Landrum	1973-74-75	Tommy Lee	1989	Raul Loya	1983-84-85-86	Brandon Manning 1	998-99-2000-01	W.J. McCaine	1921	Josh McMillan	1997-98-99-2000
Buck Laning 1973, 1976 Tanner Leland 2010-11-12-13 Kramer Lucio 2008-09-10 Casey Marchbanks 2007-08 George McCarble 1928-29-30 Joe McPhail 1944 Bob Lantrip 1946-47-48 Lester Lehman 1965-66-67 Lance Luedeker 2003, 2005-06 Ronnie Marsh 1967-68-69 John McCauley 1932, 1934-35 Walter McReynolds 1962-63-64 Nick Lanza 1946-47-48 Clint Leschber 1996-97-98-99 D.B. Lunday 1942 Kyle Martens 2008-09-10-11 William McClay 1985-86-87-88 W.M. McVey 1924 Josh LaRocca 1991, 1993-94-95 Norman Letts 1933-34 Brad Luvender 2014 Donny Martin 1979-80-81-82 Wayne McClelland 1995 Micah Meador 2002-03-04 Ross Lassley 2000-01-02-03 Msonthi Levine 1984-85-86-87 Bryan Lyssy 2013-14-15-16 Henry Martin 1944 Johnny McCoy 1980-881 Larry Medford 1972-73-74 Otha Latin 1986-85-66 Ryan Lewis 1991-92 • Mare Mare 1972	Brennan Landry	2002-03-04-05	Wade Lee	1987-88	Bruse Loyd	1983-84	Ron Manning	1986-87-88	LaDouphyous McCal	la 1995-96-97-98	Ryan McMillan	1997-98
Bob Lantrip 1948-49 Lester Lehman 1965-66-67 Lance Luedeker 2003, 2005-06 Ronie Marsh 1967-68-69 John McCauley 1932, 1934-35 Walter McReynolds 1962-63-64 Nick Lanza 1946-47-48 Clint Leschber 1996-97-98-99 D.B. Lunday 1942 Kyle Martens 2008-09-10-11 William McClay 1985-86-87-88 W.M. McVey 1924 Josh LaRocca 1991, 1993-94-95 Norman Letts 1933-34 Brad Luvender 2014 Donny Martin 1979-80-81-82 Wayne McClelland 1995 Micah Meador 2002-03-04 Ross Lassley 2000-01-02-03 Msonthi Levine 1984-85-86-87 Bryan Lyssy 1993-94 Henry Martin 1959 Mike McCollum 1971 Jody Medford 1972-73-74 Otha Latin 1986-85-66 Ryan Lewis 1984-85-86-87 Bryan Lyssy 1993-94 R.J. Martin 1944 Johnny McCoay 1980-81 Larry Medford 1971-72-73 Bill Latourette 1967-656 Ryan Lewis 2009 • MMM • Anton Martinkus 1930 <	Matt Landry	1936-37-38	Kenneth Lefner	1967-68	Jason Lucas	1988-90	David Mantor	1955-56	Wally McCampbell	1984	James McPhail 19	948-49 (Manager)
Nick Lanza 1946-47-48 Clint Leschber 1996-97-98-99 D.B. Lunday 1942 Kyle Martens 2008-09-10-11 William McClay 1985-86-87-88 W.M. McVey 1924 Josh LaRocca 1991, 1993-94-95 Norman Letts 1933-34 Brad Luvender 2014 Donny Martin 1979-80-81-82 Wayne McClelland 1959 Micah Meador 2002-03-04 Ross Lassley 2000-01-02-03 Msonthi Levine 1992 Alex Lyons 2013-14-15-16 Henry Martin 1959 Mike McCollum 1971 Jody Medford 1972-73-74 Otha Latin 1988-89-90-91 Keith Lewis 1984-85-86-87 Bryan Lyssy 1993-94 R.J. Martin 1944 Johnny McCoy 1980-81 Larry Medford 1971-72-73 Bill Latourette 1970-71 Kerry Lewis 1991-92 Maxe Lyssy 1993-94 Alton Martinkus 1930 James L Marce Meeks 1999, 2001 Chuck Latourette 1964-656 Ryan Lewis 1973-74, 1976 David Maberry 1985-86-87-88 Kevin Masek 1949-95-96 Dee McCurry	Buck Laning	1973, 1976	Tanner Leland	2010-11-12-13	Kramer Lucio	2008-09-10	Casey Marchbanks	2007-08	George McCarble	1928-29-30	Joe McPhail	1949
Josh LaRocca1991, 1993-94-95Norman Letts1933-34Brad Luvender2014Donny Martin1979-80-81-82Wayne McClelland1959Micah Meador2002-03-04Ross Lassley2000-01-02-03Msonthi Levine1992Alex Lyons2013-14-15-16Henry Martin1959Mike McCollum1971Jody Medford1972-73-74Otha Latin1988-89-90-91Keith Lewis1984-85-86-87Bryan Lyssy1993-94R.J. Martin1944Johnny McCoy1980-81Larry Medford1971-72-73Bill Latourette1970-71Kerry Lewis1991-92Keith Lewis1984-85-86-87Bryan Lyssy1993-94R.J. Martin2014-15-16Clifford L/Graw1957-58Evan Meeks1999, 2001Chuck Latourette1964-65-66Ryan Lewis2009 MMM Anton Martinkus1930James L. McCullough133Mace Meeks1998-87Fred Lauterbach1931-32-33Tommy Lewis1973-74, 1976David Maberry1985-86-87-88Kevin Masek1994-95-96Dee McCurry1972-73-74Weldon Meeks1978-80-82Winston LaVan1990-91-92Ronnie Lillard2008-09Trey Macaluso2005Terry Mason1970John McDonald1946-65Floyd Melcher1933, 1937, 1939	Bob Lantrip	1948-49	Lester Lehman	1965-66-67	Lance Luedeker	2003, 2005-06	Ronnie Marsh	1967-68-69	John McCauley	1932, 1934-35	Walter McReynold	s 1962-63-64
Ross Lassley 2000-01-02-03 Msonthi Levine 1992 Alex Lyons 2013-14-15-16 Henry Martin 1959 Mike McCollum 1971 Jody Medford 1972-73-74 Otha Latin 1988-89-90-91 Keith Lewis 1984-85-86-87 Bryan Lyssy 1993-94 R.J. Martin 1944 Johnny McCoy 1980-81 Larry Medford 1971-72-73 Bill Latourette 1970-71 Kerry Lewis 1991-92 MMM • 1944 Johnny McCoy 1980-81 Larry Medford 1971-72-73 Chuck Latourette 1964-65-66 Ryan Lewis 2009 • MMM • 1930 James L. McCullough 1933 Mace Meeks 1999, 2001 Chuck Latourette 1964-65-66 Ryan Lewis 1973-74, 1976 David Maberry 1985-86-87-88 Kevin Masek 1994-95-96 Dee McCurry 1972-73-74 Weldon Meeks 1978-68-82 Richard Lauterbach 1933 Walter Ligon 1959-60 A.A. Macaluso 1945 J.L. Mason, Jr. 1944-45 Sonny McCurry 1972-73-74 Weldon Meeks 1978-88	Nick Lanza	1946-47-48	Clint Leschber	1996-97-98-99	D.B. Lunday	1942	Kyle Martens	2008-09-10-11	William McClay	1985-86-87-88	W.M. McVey	1924
Otha Latin 1988-89-90-91 Keith Lewis 1984-85-86-87 Bryan Lyssy 1993-94 R.J. Martin 1944 Johnny McCoy 1980-81 Larry Medford 1971-72-73 Bill Latourette 1970-71 Kerry Lewis 1991-92 • MMM • Trey Martin 2014-15-16 Clifford McCraw 1957-58 Evan Meeks 1999, 2001 Chuck Latourette 1964-65-66 Ryan Lewis 2009 • MMM • Anton Martinkus 1930 James L. McCullough 1933 Mace Meeks 1998-87 Fred Lauterbach 1931-32-33 Tommy Lewis 1973-74, 1976 David Maberry 1985-86-87-88 Kevin Masek 1994-95-96 Dee McCurry 1972-73-74 Weldon Meeks 1978-86-87 Richard Lauterbach 1930 Walter Ligon 1959-60 A.A. Macaluso 1945 J.L. Mason, Jr. 1944-45 Sonny McCurry 1949-50-51 Charles Mehr 1933 Winston LaVan 1990-91-92 Ronnie Lillard 2008-09 Trey Macaluso 2005 Terry Mason 1970 John McDonald 1964-65 Floyd Melche	Josh LaRocca	1991, 1993-94-95			Brad Luvender		Donny Martin					
Bill Latourette 1970-71 Kerry Lewis 1991-92 MMM • Trey Martin 2014-15-16 Clifford McCraw 1957-58 Evan Meeks 1999, 2001 Chuck Latourette 1964-65-66 Ryan Lewis 2009 • MMM • Anton Martinkus 1930 James L. McCullough 1933 Mace Meeks 1986-87 Fred Lauterbach 1931-32-33 Tommy Lewis 1973-74, 1976 David Maberry 1985-86-87-88 Kevin Masek 1994-95-96 Dee McCurry 1972-73-74 Weldon Meeks 1978-80-82 Richard Lauterbach 1930 1990-91-92 Ronnie Lillard 2008-09 Trey Macaluso 1945 Jal. Mason, Jr. 1944-45 Sonny McCurry 1949-50-51 Charles Mehr 1933 Winston LaVan 1990-91-92 Ronnie Lillard 2008-09 Trey Macaluso 2005 Terry Mason 1970 John McDonald 1964-65 Floyd Melcher 1937, 1939	Ross Lassley				Alex Lyons						,	
Chuck Latourette 1964-65-66 Ryan Lewis 2009 • MMM • Anton Martinkus 1930 James L. McCullough 1933 Mace Meeks 1986-87 Fred Lauterbach 1931-32-33 Tommy Lewis 1973-74, 1976 David Maberry 1985-86-87-88 Kevin Masek 1994-95-96 Dee McCurry 1972-73-74 Weldon Meeks 1978-80-82 Richard Lauterbach 1933 Walter Ligon 1959-60 A.A. Macaluso 1945 J.L. Mason, Jr. 1944-45 Sonny McCurry 1949-50-51 Charles Mehr 1933 Winston LaVan 1990-91-92 Ronnie Lillard 2008-09 Trey Macaluso 2005 Terry Mason 1970 John McDonald 1964-65 Floyd Melcher 1937, 1939			Keith Lewis		Bryan Lyssy	1993-94		1944		1980-81		
Fred Lauterbach 1931-32-33 Tommy Lewis 1973-74, 1976 David Maberry 1985-86-87-88 Kevin Masek 1994-95-96 Dee McCurry 1972-73-74 Weldon Meeks 1978-80-82 Richard Lauterbach 1933 Walter Ligon 1959-60 A.A. Macaluso 1945 J.L. Mason, Jr. 1944-45 Sonny McCurry 1949-50-51 Charles Mehr 1933 Winston LaVan 1990-91-92 Ronnie Lillard 2008-09 Trey Macaluso 2005 Terry Mason 1970 John McDonald 1964-65 Floyd Melcher 1937, 1939												,
Richard Lauterbach 1933 Walter Ligon 1959-60 A.A. Macaluso 1945 J.L. Mason, Jr. 1944-45 Sonny McCurry 1949-50-51 Charles Mehr 1933 Winston LaVan 1990-91-92 Ronnie Lillard 2008-09 Trey Macaluso 2005 Terry Mason 1970 John McDonald 1964-65 Floyd Melcher 1937, 1939			,									
Winston LaVan 1990-91-92 Ronnie Lillard 2008-09 Trey Macaluso 2005 Terry Mason 1970 John McDonald 1964-65 Floyd Melcher 1937, 1939			,	,								
									, ,			
Mendel Laviage 1955 Andy Lindblade 1984-85 Alastair MacPhail 1989-90 Travis Mason 2006-07-08-09 Mike McDonald 1970 Terrence Melton 1995-96-97-98					.,							,
	5		.,									
D.C. Lawrence 1921, 1923 Preacher Lindsay 1917, 1919 Odis Mack 1978-79-80 Wayland Mason 1984-85-86-87 Vance McDonald 2009-10-11-12 Jeff Mercer 1992-93-94		. ,		. ,								
F.A. Lawrence 1943-44 James Liska 1973-74-75 Dicky Maegle 1953-54 R.D. Mathias 1915 Calvin McDougle 1939-40-41 Michael Merrick 2002-03-04	F.A. Lawrence	1943-44	James Liska	1973-74-75	Dicky Maegle	1953-54	R.D. Mathias	1915	Calvin McDougle	1939-40-41	Michael Merrick	2002-03-04

182 · RICE FOOTBALL · LETTERMAN LIST

	1000.00	DustuManaa	10(5	Manua a sud Mallines a	1070 00 01 02	De de su Neutra	1070 70 74 75	Danaia Daula	2012 12 14	Current Determore	2014
Willie Merritt	1998-99	Rusty Morgan	1965	Wayneard Nellums Chad Nelson		Rodney Norton	1972-73-74-75	Dennis Parks	2012-13-14	Grant Peterson	2014
Albert Metzler	1933-34	W.O. Morgan	1928-29-30		1994-95-96-97	Andrew Novak	2006	Tyler Parish	2008-09-10-11	Jae Phae	2016
Keith Meyer	2000-01-02	Alex Morris	1995-96-97	K.O. Nelson	1945	Robert Nowlin	1942	Don Parrish	1975-76-77-78	Virgil Phelps	1964-65
Brian Mica	1981-82	Joe Morris	1934-36	Paki Nelsno	1995	Bobby Nunez	1982-83-84-85	D.P. Parrish	1943-44	Bryan Phillips	1977-78-79-80
Harold Mickelson	1931-32-33	Matt Morris	2016	Rudolph Nelson	1978	Martin Nwakamma		George Parry	1962-63	Dickie Phillips	1967-68
Middleton	1917	Russell Moses	1984-85-86-87	Bob Nemir	1944-45	Cameron Nwosu	2010-11-12	Cedric Parson	1987	Donald Phillips	1956-57
Charles Miller	1963	Max Moss	1987, 1989	Horton Nesrsta	1951-52-53		•	Clint Parsons	1987-88-89-90	Mike Phillips	1969-70-71
Chris Miller	1990-91-92	Mitch Moss	1989, 1991	Jack Neubauer	1970	• 00	-	Tom Parsons	1947-48	Tucker Phillips	1993-94-95-96
Deron Miller	1981-82	Will Moss	2005-06-08	Eric Neuhaus	2007	Eric Ober	1994-95	Alden Pasche	1930-31	James Phorne	1983-84-85-86
Gene Miller	1957-58-59	Anthony Mowry	2000-01	Alfred R. Neumann	1949-50	David Odem	1963	Steve Pasterchick	1978-79	Joe Phy	1971-72-73
Jimmy Miller	2005-06-07-08	Stuart Mouchantaf	2012-13, 15	Jesse Neves	1973-74	Jeff Odom	1997	Zach Patt	2011-12-13-14	Pike Pickett	2001
Ralph Miller	1934	Darrell Mouton	1977-78-79-80	Joe Neveux	1930-31	Steve Ogletree	1971-72	Brian Patterson	1981-82-83	Pascual Piedfort	1966-67-68
C.H. Mims	1929	Dwane Moyer	1975-76-77-78	Rodd Newhouse	1994-95-96-97	J.M. Ogg	1925, 1927	Connor Patterson	2013-16	Randy Piel	1974-75-76
John Mims	1961-62-63	Dwight Moyer	1975-76-77-78	Danny Newman	1976-77-78	Michael O'Grady	1965	Michael Patterson	2009-10-11	Sam Pierce	2015-16
George Miner	1944, 1946	Bert A. Mueller	1930, 1933	H.J. Nichols, Jr.	1943-44, 1946	Gilbert Okoronkwo		William Patterson	1959	Clenzie Pierson	1980-81-82
Julius Mitchell	2000-01	Jim Murphy	1989	Johnny F. Nichols	1959	1	1998-99-2000-01	Kenny Paul	1952-53-54	Kenneth Pinkston	1990-91-92
Osby Mitchell	1980-81	Ralph Murphy	1946-47-48-49	Johnny H. Nichols	1961-62-63	Larry O'Neal	1973-74-75	L.L Payne	1927-28	Paul Piper	1962-63-64
Reid Mitchell	2016	T.R. Murphy	1945	Howard Nicholls	1934-35	G.W. Oprea	1945	C.W. Pearce	1945	James Pitman	2002-03-04
Scott Mitchell	2007-08-09-10	G.H. Murray	1925, 1927	Douglas Nicholson	1965-66-67	John Orsak	1959	Hart Peebles	1956, 1958	Rashard Pittman	1998-99-2000-01
Todd Mohr	2006-07-08	Virgil Mutschink	1955	Gordon Nicholson,	Jr. 1931-32	Travis Ortega 1	1997-98-99-2000	Tommy Peel	1970	Bobby Plaster	1966-67-68
Phillip Money	1980-81-82-83	Robert Myer	1930-31-32	N.L. Nicholson	1945, 1947	Bryan Ottmers	1974	Thadis Pegues	2002, 2004-05	Gary Poage	1960-61
Ben Montgomery	1994-95-96			Scott Nimmons	2008	Kerry Overton	1983-84-85-86	David Perkins	2004-05-06-07	Dennis Pokluda	1973-74
Wright Moody	1969-70-71	• NN	N •	Pinky Nisbet	1953-54-55	Cheta Ozougwu	2007-08-09-10	Hal Perkins	1974	Charles Pollard	1957-58-59
Bobby Moore	1950-51-52	Jerry Nacarrato	1970-71	Chris Nixon 1	985-86-87, 1989			Robert Perkins	1942	C.O. Pollard	1918
Charlie Moore	1935-36-37	James Nall	1942	Ralph Noble	1946-47	• PP	P •	Michael Perry	1995-96-97-98	Darrion Pollard	2013-14-16
Donte Moore	2010-11-12-13	Jim Nance	1936-37	Andy Nobles	1938	Blain Padgett	2015-16	Vince Pershing	1989-90	Ryan Pollard	2013-14-15
Joe Moore	2001-02-03-04	P.E. Nash 1	917, 1919-20-24	Stephen Noh	2011	Harold Palmer	1937-38-39	Edwin Peters	1959	Ryan Pontbriand	1999-2000-01-02
Lynwood Moore	1959	Stefan Nazar	2010	Kim Noland	1975-76	Jarrett Palmieri	1989-90-91-92	James Peters	1954-55	Kevin Pool	2010
Norman Moore	1952 (Manager)	Billy Neal	1973-75-76	Brian Nordstrom	2013-14	Bryce Parker	1937	Turner Petersen	2010-11-12-13	Bendy Poole	1959
Steve Moore	1973-74-75-76	John Neece	1935-36-37	Matt Nordstrom	2008-09-10-11	E.M. Parker	1945-46-47-48	Archie Peterson	1963	Paul Porras	2010-11-12-13
G.O. (George) Morga	n, Jr. 1922-23-24	Terry Neely	1981	Wil Norris	2007	Richard Parker	1965	Jon Peterson	1972-73-74	Tom Posey	1940
									1		

Nate Poss	1973-74-75-76	Josh Rahman	2015-16	Joel Rios	1981-82-83	Mike Ruff	1994-95-96	R.J. Schroeder	1951-52-53	Eric Shaw	1985-86-87
J.P. Potts	1916, 1919	Brian Raines	2005-06-07-08	Jav Riviere	1954-55	Larry Ruffin	1996-97-98-99	Charlie Schuchard	1971-72 (mgr.)	Jimmy Shaw	2003
G.B. Powell	1919-20	Patrick Randolph	2007-08-09-10	Billy Robb	1937, 1939	Alvin Runnels	1979-80-81-82	Max Schuebel	1951-52-53	M.W. Sheffield	1943-44
Frank Power, Jr.	1927-28-29	Don Rather	1958-59	Houston Robert	2016	Carl Russ	1944, 1946-47	George Schulgren	1965-66-67		1999-2000-01-02
Paul Power	1984-85	R.H. Ray	1922-23-24	S.J. Roberts, Jr.	1947-48-49	Russ Russell	1970	Randall Schultz	1991	R.L. Shelton	1945
Calvin Powitsky	1965-66	Eddie Rayburn	1954-55	Charles Robinson	1968-69-70	T.N. Russell	1929	Ronald Schultz	1959, 1961	Robby Shelton	1966-67-68
Michael Poynter	2012	Lance Redmon	2001	Melvin Robinson	1981-82-83-84	Deric Rutherford	1991-92-93-94	Robert Schulze	1932-33	Terry Shelton	1966-67
Kyle Prater	2011-12	Claude Reed	1974-75	Merritt Robinson	1987-88-89	Don Rutledge	1976-77-78-79	Joe Schwab	1984-85	Ja'Corey Shephere	2005-06-07-08
Chad Price	2003-04-05-06	Sam Knox Reed	1967-68-69	Allen Rodgers	1959	Frank Ryan	1956-57	Carl Schwartz	1947-48-49	John Thomas Sheph	
Herman Price	1936-37	Tommy Rees	1961	Erik Rodriguez	1994	Leroy Rysa	1965	Paul Scire	1981	Michael Shirk	1991-92-93
Jack Price	1946-47-48-49	Scott Reeves	1986-87-88-89	Jimmie Rogers	1936-37-38			Dexter Scott	1985-87	Chris Shoppa	1980-81-82
Joe Price	1939-40-41	Andrew Reue	2012-13-14-15	Ernie Rogers	1976-77-78	• S	5S •	Jack Scott	1929	Tanner Schuck	2008-09-10-11
Steven Prichard	1966-67-68	D.J. Reneaux	1945	Page Rogers	1954-55	Nick Sabula	1999-2000-01-02	Kelly Scott	1932	Dan Shuford	1956
Verlan Prichard	1940-41	Alvin Rettig	1982-83	Roger Roitsch	1968-69-70	Adrian Sadler	1997-98-99-2000	Marc Scott	1983-84-85-86	Mark Shupak	1983
Alan Pringle	1973-74	Atwood Reynolds	1925	Kurt Roper	1992-93-94	Mitchell Sadler	1941	Scraeder	1927	Matt Sign	1989-90-91-92
Atchley Procter	1953-54	Rashad Reynolds	1995-96-97-98	Quentis Roper	1985-86-87-88	William D. Sadler	1932, 1934-35	Jared Scruggs	2003-04-05	Gene Silver	1950-51
Michael Procter	1965	Don Rhoden	1950-51-52	Mark Roquemore	1976	Kenneth Sam	1980-81	W.F. Scruggs	1943-44	Gerald Simila	1970
Rex Procter	1949-50	Kyle Rice	1979-80-81-82	I.B. Rose	1945	Eric Sampson	1981-82-83-84	Ted Scruggs	1941-42, 1946	Matt Simonette	2012-13-14
Tim Procter	1977-78	Robert Rice	1963-64	Jeff Rose	1974-75-76	Alfred Sanders	1975-76	Josh Seale	2000-01	Billy Simmons	1958-59-60
Steve Pruitt	1971-72-73	Nate Richards	2012-13	Joey Roseborough	1987, 1989	Tim Sanders	1979-80-81-82	Edward Searcy	1957-58	Kennett Simmons	
Chris Ptaszek	2005-06-07-08	Barry Richardson	1965-66-67	Charles Ross	2009-10-12-13	Aaron Sandoval	1997-98-99, 2001	John Searcy	1959	Jack Simms	1942-43
Oather Pugh	1949	Chad Richardson	1996-97-98-99	Tobin Rote	1946-47-48-49	Herbert Sawyer	1929-30	Bryan Seely	1974-75-76	Ryan Simonak	2003-04
Frank Pustka	1966-67-68	Dan Richardson	1932	Kent Rowald	1983-84-85	A.C. Sauer	1926	Ardie Segars	1973-74-75-76	John Simonton	1993
Richard Pustka	1968	Darrell Richardson	1991-92	Kenneth Roy	1974-75-76	Graysen Schantz	2014-16	Richard Segina	1987-88-89-90	Bill Simpson	1922
	•	Ernest Richardson	1965-66	Laney Royal	1977-78	A.P. Schoenfield	1927-28	Andrew Sendejo	2006-07-08-09	David Simpson	1971-72
• QQ		Walter Richardson	1969-70	Roy Royall	1934-35	Jake Scheuhle	1936-37-38	D. Senuta	1945	Jim Simpson	1984-85
Stone Quillian	1940-41-42	Rod Rickett	1980-81	Will Rub	1977-78-79-80	Jon Schnable	1958-59	Marc Seguin	1980-81	Ed Singletary	1937-38-39
	•		1967 (Manager)	Leo Rucka	1951-52-53	Charles Schoultz	1939 (Manager)	Corey Seymour	1989-90-92-93	Tommy Siragusa	1954-55
• RR		Reggie Riggs	1980-81-82	Marcus Rucker	2003-04-05-06	Bobby Schrader	1988-89-90	Hosam Shahin	2010-11-12	Brandon Skeen	2000-01-02-03
James Radcliffe	2011-12-13-14	Teddy Riggs	1950-51	Rudd	1916-17	Karl Schraer	1986	C.R. Shaw	1919	Josh Skinner	2011-13
Gene Raesz	1959-60-61-62	Harold Riley	1947-48-49	Mike Ruehman	1983-84	Rudy Schrieder	1964	Doug Shaw	1991	Doak Slay	1981-82

Buck Sloan	1939-40-41	Jeff Sowells	1992-93-94-95	Larry Stewart	1962-63	P.D. Swatzell	1943	Jeff Thomas	1984-85-86-87	Clemente Torres	1992-93-94
W.O. Smiley, Jr.	1925	Clifford Sparks	2001-02-03-04	Samuel Stewart	2015-16	Ahmad Sweenev	2008	Paul Thomas	1996-97	Jacque Torres	1988-89
Corbin Smiter	2006-08-10	Gordon Speer	1957-58-59	Pat Stidham	1974-75-76	Carl Swierc	1971-72-73	Rickey Thomas	1977-78-79-80	M.J. Towns	1944
Bencil Smith	2005-06-08	Steve Spicer	1979-80-81	Elliston Stinson	1984-85	John Sword	1971	Cameron Thomps	on 2007-08	Orville Trask	1954-55
C.M. Smith	1945	Nick Spillios	1974-75-76	Harold Stockbridge	1941, 1946-47	James Sykes	1973-74-75-76	Carl Thompson	2015-16	Drew Travis	2013
Frank Smith	1961	Mark Spinner	1994-95-96-97	David Stockwell	1968-69-70	John Syptak	2002-03-04-05	Charles Thompsor	າ 1955-56	W.C. Treadway	1951-52-53
H.W. Smith	1922-23-24	James Spruill	1942, 1947	John Stoerkel	1966-67	John Sylvester	1933-34-35	J.P. Thompson	2015-16	Robert Tresch	1940-41-42
J.D. Smith	1956-57-58	Mike Spruill	1969-70-71	Bill Stone	1987-88-89-90	John Sylvester	1961-62-63	Joe Bob Thompson	1998-99-2000-01	Kevin Trigg	1981-82-83
Joel Smith	1965-66	Seaman Squyres	1930-31	Bryant Stone	1954-55	Brian Symonette	1989-90	Kenneth Thompso	on 2014-15	Lyndal Trout	1973, 1975-76
Judd Smith	1996-97-98-99	Brian Stacey	2008-09-10-11	Morris Stone	1952-53-54			Larry Thompson	1994-95-96	Dwain Turner	1983-84-85-86
Kenny Smith	1998-99-2000-01	Joe Staley	1939-40	Lee Stonestreet	1949-50	• 11		Preston Thompson		Jon Turner	2004-05-06-07
Kyle Smith	1981-82-83	W.M. Standish	1913-14-15	J.A. Stoppel	1928	Chance Talbert	2006-07-08-09	Roy Thompson	1985-86-87	Luke Turner	2012-13-14
LonDee Smith	1997-98-2000	John Stanfield	1973-74-75-76	Fred Stovall	1985	Brad Tally	1971-72	Steve B. Thompso		Melvin Turner	1987-88-89
Michael Smith	2008-09-10-11	Aaron Stanley	1993-94-95-96	Paul Strahan	1968-69-70	H.D. Tate	1943-44	Steve M. Thompso		R.R. Turner, Jr.	1944
P.A. Smith	1929	Spencer Stanley	2013-14	Russell Streeter	1994-95-96	Gene Taubert	1966-67-68	Todd Thompson	1988-89-90-91	Shane Turner	2008-09
Parker Smith	2015-16	Reinhardt Stanzel	1937-38-39	John Stroman	1975, 1977-78	Carl Taylor	2005-06-08	Travis Thompson	2000-01-02	Jamie Tyler	1998-99-2000-01
Quinton Smith	2004-05-06	C.H. Starin	1945	Randolph Strong	1930-31-32	Charlie Taylor	1975-76-77-78	Terry Thornton	1988-89-90-91	Mike Tyler	1969-70-71
R.C. Smith	1943-44	E.Y. Steakley, Jr.	1936-37-38	David Stroud	1975-76	Jordan Taylor	2011-12-13-14	John Thrasher	1930-31-32	Jackson Tyner	2016
Raymond Smith	1934-35	Charles Stearns	1950	Max Stroud	1959-60	Mac Taylor	1953	Jack Throckmorto		Thomas Tyner	1965-66-67
Robert Smith	1939	Frank Steen	1934, 1936-37	Mark Stuart	1982-83	William Taylor	1946-47-48-49	Raphael Tillman	1995, 1999		
Roland Smith	1983	Tyler Stehling	2014-15-16	Larry Stuppy	1990-91	Randolph Teakell	1977	Kenneth Tilton	1959	• Ul	
Ryan Smith	1999-2000-01	Thomas Stellman	1959-60	Joe Suggs	1971	Trey Teichelman	1988-89-90-91	James Timmons	1951-52	C.J. Ugokwe	2006-07-08
Tyler Smith	2009-10-11	R.B. Stelzer	1943	Douglas Sullivan	1937-38	Richard Terrell	1924	Bobby Tincher	1977	Ronald Ulbrich	1963
Brannan Smoot	1985-86-87	Ben Stephens	2000-01-02-03	R.S. Sullivan	1917, 1922	Matt Terrill	2016	Douglas Tipton	1939-40	Kent Ulm	1968
C.C. Snell	1914	Travis Stephenson	2004	Pete Sultis	1942, 1946	Arthur Terry	1993-94-95-96	Haden Tobola	2015-16	Ulrich	1923
David Snellings	1971-72-73	Sean Sterle	1986	Don Suman	1939	Thurman Terry	1958		1979, 1981-82-83	F.W. Underwood	1924-25-26
Mark Snyder	1978	Henry Stern	1937	Robert Summerlin	1989-90	Tracy Terry	1971	Jericho Toilolo	1980, 1983	J.A. Underwood, Jr	
Ronnie Sollock	1967	Don Stephens	1942	Robert Susen	1975-76	Jeremy Thigpen	1993-94-95-96	Brandon Tolbert	2007-08	Nick Uretsky	2014-15-16
Scott Solomon	2007-08-09, 11	John Stephenson	1959	Jeff Swab	1977	Cole Thomas	2014-15-16	A.M. Tomforde	1913-15	Martin Uwah	2010
Mike South	1977-78	Stevens	1915	Jim Swanson	1964-65-66	E.F. Thomas	1929	Steve Tomkins	1984-85		
Bryan Soward	1991-92-93	Hugh Stevens	1938-39-40	Swartz	1921-22-23	Jamael Thomas	2010-11-12	Charles Torello	1995-96-97-98		

• VV	٧•	Donahue Walker	1981-83	Russell Wayt	1962-63-64	Jesse Whittenton	1973, 1976	Greg Willig	1989-90-91-92	C.H. Wooten	1913-14
	- 993, 1995-96-97	Gene Walker	1963-64-65	Gerald Weatherly	1945, 1947-48-49	Charlie Wiesbusch	2007-08	M.C. Willis	1923	Mike Wooten	1984
G.D. Vance	1916	Jeff Walker	1987-88	David Webb	1959	Ben Wiggins	2002-03-04	Luke Willson	2009-10-11-12	R.E. Wortham	1954-55
David Vandiver	1971-72-73	Malcolm Walker	1962-63-64	Max Webb	1958-59-60	Bobby Wilburn	1979	Derras Wilmington	1993, 1995-96	Bill Wright	1950-51
Jeff Vanover	2000, 2002-03	William Walker	1963-64-65	Xavier Webb	2008-09-10-11	I.M. Wilford	1922-23-24	Antonio Wilson	1989-90-91-92	Bobby Wright	1958
Dan Van Winkle	1966-67	John Wall	2005	Matt Webber	1998-99-2000-01		1963 (Manager)	Don Wilson	1953-54-55	Brady Wright	2015-16
Ron Vaughn	1973-74-75	Bill Wallace	1932, 1934-35	T.A. Weems	1940	Roe Wilkins	2016	Frank Wilson	1977-78-79-80	C.T. Wright	1944
Edgar Vega	2002-04	Brandon Wallace	2000-01	Bob Weisberg	1970 (Manager)	Austin Wilkinson	2005-06-07-08	Greg Wilson	2001-02-03-04	J.M. Wright	1943
Lester Veltman	1957-58	John Wallace	1930-31-32	John Welch	2006-07-08-09	Jim Willard	1981	Mike Wilson	1993-94-95	Lance Wright	2015-16
Jeff Venghaus	1994-95	Newell Wallace	1977-78-79-80	Doyle Weldon	1950	Aaron Williams	2007-08-09-10	John R. Windrow	1958-59	Zach Wright	2014-15
Simon Verret	1950	Larry Walling	1970-71-72	Clark Wells	1941	Adam Williams	1997-98-99	Tim Winn	1988, 1990-91	Ben Wulf	1997, 1999-2000
Jack Vestal	1937	Glenn Walls	1949-50-51	Darrick Wells	1984-85	Alonzo Williams	1989-90-91-92	Jason Winship	1993-94-95-96	Gordon Wyatt	1948-49-50
Richard Vestal	1940	George Walmsley	1944-45-46-47	Denzel Wells	2010-11	Bobby Williams	1956-57	Robert Winship	1949-50	Mike Wylie	1989-90
Cameron Vester	2009	Aston Walter	2015-16	Robbie Wells III	2013-14-16	Bobby Williams, Jr.		Ross Winship	2012-13-14-15	William Wyman	1947-48-49
Tom Vickers	1935-36-37	Austin Walter	2015-16	Todd Wernet	1977-78	Byron Williams	1934-35	Leland Winston	1966-67-68	10	
Donell Victorian	1998-99	Dale Walters	1980-81-82-83	Ben Westcott	1996	Caleb Williams	2012-13-14-15	O.C. Winston	1925	•	
Mike Vietor	1995-96-97-98	R.L. Walters	1922	Joey Wheeler	1989-90-91-92	C.D. Williams	1929	Harry Witt	1933-34-35	Michael Yelin	1966 (Manager)
J.L. Vilbig	1918	C.A. Ward	1928	Paul Wheeler	1984	Derrick Williams	1993-94-95	Jack Wolcott	1948-49	Brandon Yelovich	2008-09-10
Randy Vincent	1959	Sam Ward	1952	Brownie Wheless		James (Froggy) Williar		Brian Womac	2015-16	Dwayne Young	1969-70
Stahle Vincent	1969-70-71	Taylor Wardlow	2006-07-08-09	Aubrey White	2004-05-06-07	Jared Williams	2009-10-11-12	Benji Wood	1996-97	Victor Young	1997-98-99
Jim Vining	1963-64-65	Justin Warren	2011-13	Claude White	1956-57	Kenneth Williams	1955-56-57	Joe Don Wood	2002-03-04-05	James O. Younts, J	r. 1930
Charles Volz	1973	Michael Warren Jr.	2012	Destri White	2014-15-16	Mark Williams	1970-71-72	J.P. Wood	1939		_
		Sean Washington	1991-92-93	John White	2000-01-02	Richard A. Williams		Michael Wood	1964	• 77	
• WW	'W •	Terrence Washingto		Johnson White	1990, 1992-93	Richard C. Williams		Philip Wood	1969-70-71	Eric Zammit	1976-77
Ron Waedemon	1969-71-72	Tony Washington	1996-97	Julius White III	2011-12-13-14	Rodney Williams	1980-81	Stephen Wood	2003-04-05	Whitlock Zander	1939-40-41
Brett Wagner	1980-81-82	Halie Washington	1987	Sean White	1999-2000-01-02	R.P. Williams	1919-20-21	William Wood	2003-04-05-06	R.F. Zelsman	1943-44-45
Daniel (Hans) Wagr	ner 1951-52	Ronald Waters	1959	Al Whitfield	1978-79-80-81	S.J. Williams, Jr.	1924-25	Dickie Woods	1960-61	Ray Zimmerman	1940-41
Kurt Wagner	1993	Chandler Watkins	2013-14	Jamey Whitlock	1994-95-96	Travis Williams	1985-86	G.A. Woods	1924-26	Paul Zipperlen	1955
Ronnie Waldo	1964	Joe Watson	1946-47-48-49	Kenneth Whitlow		Walter Williams	1936-37-38	Ryan Woods	1994-95-96	John Zurita	1986-87-88
Emmett Waldron	1991-92-93-94	Ted Watson	1950	Larry Whitmire	1955-56-57	Windell Williams	1942, 1946	Bob Woolbright	1954	Adam Zylman	1993-94-95
Cornelius Walker	1972-73-74	Robert Wayt	1959-60-61	Donald Whittake	1952	Robert Williamson	1976-77-79-80	Adrian Woolcock	1994-95		

186 · RICE FOOTBALL · LETTERMAN LIST

RICE ALL-TIME RESULTS

PHIL ARBUCKLE	1914 (3-2-3)	1916 (6-1-2, 1-1 SWC)	1918 (1-5-1, 1-1 SWC) - T 3 RD	1920 (4-2-2, 2-2-1 SWC) - 4™
(1912-17, 1919-23) Arbuckle was the first athletic director and coach at the Rice Institute in 1912, coming from Southwestern University in Georgetown. He coached the Owls for 11 seasons, inter- rupted only by Army service in 1918 during World War I. His overall record was 52-30-8 (8-15-2 SWC).	O10 Southwestern W 12-7 O17 at Texas L 41-0 O24 TCU T 0-0 O31 Daniel Baker W 13-7 N9 Texas A&M L 32-7 N14 Oklahoma State T 13-13 N20 Baylor W 14-13 N26 at Austin College T 0-0	O13 Austin College W 40-0 O21 Southwestern W 24-0 O27 at TCU T 7-7 N4 Texas A&M (SWC) W 20-0 N11 Tulane W 23-13	Coach: John Anderson L 10-0 05 Camp Logan L 10-0 019 Park Place Flyers L 7-0 026 Camp Logan T 0-0 N2 Kelly Field L 28-0 N9 Park Place Flyers L 3-0 N16 at Texas L 14-0 N30 SMU W 13-0	O9 Baylor (SWC) W 28-0 O16 at Tulane T 0-0 O23 Southwestern W 19-0 O30 Texas (SWC) L 21-0 N6 at SMU (SWC) W 10-0 N15 at Texas A&M (SWC) L 7-0 N19 Texas State W 48-0 N25 Arkansas (SWC) T 0-0
1912 (3-2) O26 at Houston HS W 7-6 O30 at Orange HS W 13-0 N9 at Sam Houston State W 20-6 N15 at Southwestern L 32-0 N28 at Austin College L 81-0 1913 (4-0) U17 Signal Corps Co. B W 14-0 O25 Houston HS W 7-0 N18 Southwestern W 53-14 N27 at Trinity W 7-0	1915 (5-3, 1-2 SWC) O2 Trinity W 46-0 O8 Baylor (SWC) L 26-0 O16 at Texas (SWC) L 59-0 O23 Daniel Baker W 28-0 O30 TCU W 33-0 N8 Texas A&M (SWC) W 7-0 N17 LSU W 6-0 N27 Notre Dame L 55-2	O6 Illinois Medics W 31-0 O13 TCU W 26-0 O19 Austin College W 53-13 O27 at Texas (SWC) W 13-0 N3 Haskell Institute W 55-13 N10 Southwestern W 34-13	1919 (8-1, 3-1 SWC) - 2 ND O4 Trinity W 12-0 O11 at Baylor (SWC) W 8-0 O18 Southwestern W 22-0 O24 Austin College W 54-0 N1 at Texas (SWC) L 32-7 N8 SMU (SWC) W 19-7 N15 University of South W 19-7 N21 Howard Payne W 7-0 N27 Arkansas (SWC) W 40-7	1921 (4-4-1, 1-2-1 SWC) - 6 TH O1 Louisiana-Lafayette W 54-0 O8 at Baylor (SWC) L 17-14 O15 Tulane L 7-6 O22 Southwestern W 28-0 O29 at Texas (SWC) L 56-0 N5 SMU (SWC) W 7-0 N11 Texas A&M (SWC) T 7-7 N18 at Trinity W 28-14 N24 Oklahoma L 27-0

1922 (4-4, 1-4 SWC) - 7 TH O7 Sam Houston State W 23-3 014 Baylor (SWC) L 31-0 021 at Oklahoma State (SWC) L 21-0 028 Southwestern W 28-6 N4 Texas (SWC) L 29-0 N11 Arkansas (SWC) W 31-7 N18 at Texas A&M (SWC) L 24-0 N25 Arizona W 14-7 1923 (3-5, 1-4 SWC) - 7 TH O6 Sam Houston State W 10-0 013 at Arkansas (SWC-Little Rock) L 23-0 020 Oklahoma State (SWC) L 13-0 027 Texas State L 19-6 N3 at Texas (SWC) L 27-0 N10 Southwestern W 12-0 N17 Texas A&M (SWC) W 7-6 N29 TCU (SWC) L 6-0	JOHN HEISMAN (1924-27)Heisman became Rice University's first full-time football coach in 1924. His four-year record was 14-18-3 (4-11-1 SWC) He later became athletic director of the Downtown Athletic Club in New Vork, which named its annual award to the na- tion's best college football player after him. HEISTORMAN OVA Sam Houston State O11 SouthwesternW22-6 CO11O11SouthwesternW20-6O18LSUL12-0O25at TCU (SWC)W7-3N1Texas (SWC)W19-6N7Austin CollegeL6-22N15at Texas A&M (SWC)L13-66N27Baylor (SWC)L17-9 HPEE (4-4-1, 1-2-1 SWC) - 6TH S26Stephen F. Austin StateW33-0O3Sam Houston StateW33-0O3Sam Houston StateW33-0O3Sam Houston StateW33-0O3Sam Houston StateW32-0O3Sam Houston StateW32-0O3AttrintyL13-0O10TrinityL13-0O117Arkansas (SWC)W13-9O24at Texas (SWC)L27-6O31SouthwesternW19-0	N14 Texas A&M (SWC) L 17-10 N26 Baylor (SWC) T 7-7 1926 (4-4-1, 0-4 SWC) - 7TH S25 Stephen F. Austin State W 25-0 O2 Sam Houston State W 20-0 O9 Trinity T 6-6 O16 St. Edward's W 19-0 O23 Texas (SWC) L 20-0 O30 Southwestern W 7-6 N6 SMU (SWC) L 20-0 N12 at Texas A&M (SWC) L 20-0 N25 Baylor (SWC) L 20-0 N24 at Loyola-New Orleans L 13-0 O1 Sam Houston State W 20-13 O8 St. Edward's T 0-0 O14 at S	O6 St. Edward's L 31-0 O13 Trinity W 20-6 O20 at SMU (SWC) L 53-13 O27 Texas (SWC) L 13-6 N3 Southwestern L 14-6 N10 TCU (SWC) L 7-0 N16 at Texas A&M (SWC) L 19-0 N29 Baylor (SWC) L 25-14 JACK MEAGHER (1929-33) The five season Meagher spent at the Rice helm were highlighted by consecutive shutout victories against Texas (1930-31). His overall record was 26-26 (-20 SWC) before leaving to coach at Auburn. 1929 (2-7, 0-5 SWC) - 7 TH S28 Loyola-New Orleans L 33-0 O5 Sam Houston State W 7-2 O12 Southwestern W 14-7 O26 at Texas (SWC) L 39-0 N2 S1 Edward's L 20-7 N9 at TCU (SWC) L 24-0 N16 Texas A&M (SWC) L 26-6	N30 Baylor (SWC) L 19-0 1930 (8-4, 2-4 SWC) - 6 TH S20 Southwestern W 32-6 S27 Sam Houston State W 13-12 O4 St. Edward's W 20-0 O11 Arizona W 21-0 O18 at Arkansas (SWC) L 7-6 O25 Texas (SWC) W 6-0 N1 University of South W 12-0 N8 TCU (SWC) L 20-0 N15 at Texas A&M (SWC) W 7-0 N22 SMU (SWC) L 32-0 N29 at Baylor (SWC) L 35-14 D6 Iowa State W 13-7 1931 (6-4, 3-3 SWC) - 6 TH 519 Texas A&M-Kingsville W 37-0 S26 Sam Houston State W 32-0 03 at Oklahoma L 19-6 O10 at Caxas (SWC) W 7-0 7-0 7-0 7-0 O3 at Oklahoma L 19-6 2
		1928 (2-7, 0-5 SWC) - 7 TH Coach: Claude Rothgeb		

1932 (7-3, 3-3 SWC) - 3 RD S24 Texas A&M-Kingsville W 20-0 O1 LSU W 10-8 O8 at SMU (SWC) W 13-0 O15 Loyola-New Orleans W 14-7 O22 Texas (SWC) L 18-6 O29 Creighton W 41-7 N5 at Arkansas (SWC) U 12-7 N11 at Texas A&M (SWC) L 14-7 N19 TCU (SWC) L 16-6 N26 at Baylor (SWC) W 12-0 1933 (3-8, 1-5 SWC) - 7 TH S23 Texas A&M-Kingsville W 7-0 S30 at LSU L 13-0 O7 Loyola-New Orleans W 13-0 O14 SMU (SWC) L 13-7 O21 at Creighton L 14-13 O28 at Texas (SWC) L 13-0 O14 SMU (SWC) L 13-0 O21 at Creighton L 14-13	JIMMMY KITTS (1934-39) Kitts opened his Rice coaching career with a bang, winning the Institute's first Southwest Conference title in 1934. He added another crown in 1937 along with a 28-14 win over Colorado in the second Cotton Bowl, the Owls' first bowl appearance. His six-year record was 33-29-4 (16-18-2 SWC) before leaving to coach at Virginia Tech. 1934 (9-1-1, 5-1 SWC) - 1 ST S22 Loyola-New Orleans W 12-0 S29 LSU T 9-9 O6 at Purdue W 14-0 O13 SMU (SWC) W 9-0 O20 at Creighton W 47-13 O27 Texas (SWC) W 20-9 N3 Texas A&M-Kingsville W 27-0 N10 at Arkansas (SWC) W 7-0 N17 at Texas A&M (SWC) W 25-6 N24 TCU (SWC) L 7-2 D1 at Baylor (SWC) W 32-0 1935 (8-3, 3-3 SWC) - T 3RD S21 St. Mary's (Texas) W 38-0 S28 at LSU W 10-7 O5 Duquesne W 27-7	O12CreightonO19at SMU (SWC)O26at Texas (SWC)N2at George WashingtonN9Arkansas (SWC)N16Texas A&M (SWC)N23at TCU (SWC)N30Baylor (SWC) 1936 (5-7, 1-5 SWC)S19at Texas A&M-KingsvilleS26at LSUO2at DuquesneO10Texas A&M (SWC)O17at GeorgiaO24Texas (SWC)O31George WashingtonN7at Arkansas (SWC)N14Sam Houston StateN21TCU (SWC)D25SMU (SWC)D5SMU (SWC)O2at OklahomaO9LSUO16Tulsa	W 33-0 L 20-7 L 14-0 L 3-0 W 13-6 W 7-0 W 12-6 L 20-14 W 34-7 L 13-0 L 10-7 L 9-0	O23 at Texas (SWC) O30 #12 Auburn N6 #16 Arkansas N13 Texas A&M (SWC) N20 at TCU (SWC) N27 Baylor (SWC) D4 at SMU (SWC) J1 vs. #16 Colorado (Cotton Bowl) 1938 (4-6, 3-3 SW0 O1 Oklahoma O8 at LSU O15 at Tulane O22 Texas O29 Auburn N5 at Arkansas (SWC) N12 at Texas A&M (SWC) N19 #2 TCU (SWC) D3 SMU (SWC) D3 SMU (SWC) D3 SMU (SWC) D3 SMU (SWC) D4 At LSU O7 Centenary O14 at LSU O21 Sam Houston State	L 7-6 L 3-0 L 26-17 W 13-7 W 14-0 W 3-0 L 27-0 L 29-7 L 27-6 W 25-14	O28at Texas (SWC)L26-12N4at FordhamL13-7N11Arkansas (SWC)T12-12N18at #2 Texas A&M (SWC)L19-0N25at TCU (SWC)L21-0D2Baylor (SWC)L10-7D9at SMU (SWC)L13-6JEESS NEELY (1940-66)Neely and Rice football were synonymous for 27 seasons. The Tennessee gentleman won or tied for Southwest Conference championships in 1946, 1949, 1953 and 1957. The Owls also won two Cotton Bowl games under Neely (1950 and 1954) as well as the 1947 Orange Bowl. Neely was 144-124-10 (86-75-6 SWC) and finished his career as the athletic director at his alma mater, Vanderbilt.
---	---	--	---	--	---	--

, 3-2-1 SWC) - T 3 RD
ston State W 46-0
L 26-13
ern California L 7-0
(SWC) L 33-7
/C) L 20-7
ech W 14-7
as (SWC) W 25-6
&M (SWC) W 28-6
C) W 21-7
(SWC) T 7-7
1, 6-0 SWC) - 1 st
W 33-7
L 14-7
ico W 55-0
IU (SWC) W 41-27
(as (SWC) W 17-15
(,
(SWC) W 14-0
W (SWC) W 13-0
WC) W 20-14
(SWC) W 21-7
rth Carolina W 27-13
owl)
u J W T IS A ((r -) N N N N N N N N N N N N N N N N N N

1950 (6-4, 2-4 SWC) - T 5™	1952 (5-5, 4-2 SWC) - 2 [№]	1954 (7-3, 4-2 SWC) - T 3 RD	1956 (4-6, 1-5 SWC) - 6™	1958 (5-5, 4-2 SWC) - T 2 [№]
S30 Santa Clara W 27-7	S27 Texas Tech W 34-7	S18 Florida W 34-14	S22 Alabama W 20-13	S20 LSU L 26-6
O7 LSU W 35-20 O14 at Pittsburgh W 14-7 O21 #3 SMU (SWC) L 42-21 O28 #7 Texas (SWC) L 35-7 N4 Texas Tech W 13-7 N11 at Arkansas (SWC) W 9-6 N18 at #12 Texas A&M (SWC) W 21-13 N25 TCU (SWC) L 26-14 D2 at Bavlor (SWC) L 33-7	O4 LSU L 27-7 O11 at #11 UCLA L 20-0 O18 SMU (SWC) L 21-14 O25 #20 Texas (SWC) L 20-7 N1 #18 Wisconsin L 21-7 N8 at Arkansas (SWC) W 35-33 N15 at Texas A&M (SWC) W 15-6 N22 TCU (SWC) W 12-6 N29 at Baylor (SWC) W 20-14	O2 Cornell W 41-20 O9 at #3 Wisconsin L 13-7 O16 SMU (SWC) L 20-6 O23 Texas (SWC) W 13-7 O30 Vanderbilt W 34-13 N6 at #4 Arkansas (SWC-LR) L 28-15 N13 at Texas A&M (SWC) W 29-19 N20 TCU (SWC) W 6-0 N27 at #9 Baylor (SWC) W 20-14	O6 LSU W 23-14 O13 at Florida L 7-0 O20 SMU (SWC) L 14-13 O27 Texas (SWC) W 28-7 N3 Utah W 27-0 N10 at Arkansas (SWC) L 27-12 N17 at #5 Texas A&M (SWC) L 21-7 N24 #18 TCU (SWC) L 20-17 D1 at #15 Baylor (SWC) L 46-13	S27 at Stanford W 30-7 O4 #14 Purdue L 24-0 O11 at Arkansas (SWC) W 24-0 O18 at #16 SMU (SWC) W 13-7 O25 #4 Texas (SWC) W 34-7 N8 #3 Army L 14-7 N15 Texas A&M (SWC) L 28-21 N22 #7 TCU (SWC) L 22-10 N29 at Baylor (SWC) W 33-21
D2 at Baylor (SWC) L 33-7 1951 (5-5, 3-3 SWC) - T 3 RD S29 Clemson L 20-14 O6 at LSU L 14-6 O13 Navy W 21-14 O20 at #15 SMU (SWC) W 28-7 O27 at #10 Texas (SWC) L 14-6 N3 Pittsburgh W 21-13 N10 #20 Arkansas (SWC) W 10-0 N17 Texas A&M (SWC) W 6-0 N24 at TCU (SWC) L 22-6 D1 #9 Baylor (SWC) L 34-13	N29 at Baylor (SWC) W 20-14 1953 (9-2, 5-1 SWC) - T 1 ⁵ T S19 #15 Florida W 20-16 O3 at Cornell W 28-7 O10 Hardin-Simmons W 40-0 O17 at SMU (SWC) L 12-7 O24 at Texas (SWC) W 18-13 O31 #19 Kentucky L 19-13 N7 Arkansas (SWC) W 47-0 N14 Texas A&M (SWC) W 34-7 N21 at TCU (SWC) W 19-6 N28 #17 Baylor (SWC) W 41-19 J1 vs. Alabama W 28-6 (Cotton Bowl) W 28-6	N27 at #9 Baylor (SWC) W 20-14 1955 (2-7-1, 0-6 SWC) - 7 TH S24 Alabama W 20-0 O1 LSU T 0-0 08 #16 Clemson W 21-7 O15 at SMU (SWC) L 20-0 O22 at Texas (SWC) L 32-14 O29 at Kentucky L 20-16 N5 Arkansas (SWC) L 10-0 N12 #9 Texas A&M (SWC) L 20-12 N19 at #7 TCU (SWC) L 35-0 N26 Baylor (SWC) L 15-7		N29 at Baylor (SWC) W 33-21 1959 (1-7-2, 1-4-1 SWC) - 6 TH S19 at #1 LSU L 26-3 O3 at Duke L 24-7 O10 #17 Florida T 13-13 O17 #15 SMU (SWC) T 13-13 O24 at #3 Texas (SWC) L 28-6 O31 #12 Clemson L 19-0 N7 #16 Arkansas (SWC) L 14-10 N14 Texas A&M (SWC) W 7-2 N21 at #10 TCU (SWC) L 35-6 N28 Baylor (SWC) L 23-21

1960) (7-4, 5-2 SWC)	- T 2 ND	1962	2 (2-6-2, 2-4-1 SW	(C) - 6™	196	4 (4-5-1, 3-3-1 SW	c) -	T 4™	^н 1966 (2-8, 1-6 SWC) - 8 ^{тн} 1967 (4-6, 2-5 SWC) - 7 ^{тн}	
S24 #	#13 Georgia Tech	L 16-13	S29	at #5 LSU	T 6-6	S26	LSU	Ĺ	3-0	0 S24 LSU W 17-15 S23 at LSU L 20-14	ł
01 T	Tulane	W 10-7	06	#4 Penn State	L 18-7	03	West Virginia	W	24-0	0 O1 at #10 Tennessee L 23-3 S30 Navy W 21-7	/
08 v	vs. #18 Florida (Miami)	W 10-0	013	Oregon	L 31-12	010	at Stanford	L	34-7	7 08 #2 UCLA L 27-24 014 Northwestern W 50-6	5
O15 a	at SMU (SWC)	W 47-10	O20	at SMU (SWC)	L 15-7	017	at SMU (SWC)	W	7-6	6 O15 at SMU (SWC) L 28-24 O21 SMU (SWC) W 14-10)
O22 #	#16 Texas (SWC)	W 7-0	027	#1 Texas (SWC)	T 14-14	024	#6 Texas (SWC)	L	6-3	3 O22 Texas (SWC) L 14-6 O28 at Texas (SWC) L 28-6	5
O29 T	Texas Tech (SWC)	W 30-6	N3	Texas Tech (SWC)	W 14-0	031	Texas Tech (SWC)	Т	6-6	6 O29 Texas Tech (SWC) L 35-19 N4 at Texas Tech (SWC) L 24-10)
N5 a	at #16 Arkansas (SWC-LR)	L 3-0	N10	at #6 Arkansas (SWC)	L 28-14	N7	at #4 Arkansas (SWC)	L	21-0	0 N5 at #8 Arkansas (SWC-LR) L 31-20 N11 Arkansas (SWC) L 23-9)
N12 T	Texas A&M (SWC)	W 21-14	N17	Texas A&M (SWC)	W 23-3	N14	Texas A&M (SWC)	W	19-8	8 N12 Texas A&M (SWC) L 7-6 N18 Texas A&M (SWC) L 18-3	5
N19 T	TCU (SWC)	W 23-0	N24	TCU (SWC)	L 30-7	N21	TCU (SWC)	W	31-0	0 N19 TCU (SWC) W 21-10 N25 at TCU (SWC) L 14-10)
N26 a	at #19 Baylor (SWC)	L 12-7	D1	at Baylor (SWC)	L 28-15	N28	at Baylor (SWC)	L	27-20	0 N26 at Baylor (SWC) L 21-14 D2 Baylor (SWC) W 27-25	,
J1 v	vs. #3 Mississippi	L 14-6									
(9	(Sugar Bowl)		196	3 (6-4, 4-3 SWC) - 3 RD	196	65 (2-8, 1-6 SWC) -	T 7™	H BO HAGAN 1968 (0-9-1, 0-7 SWC) - 8 TH	
1961	(7-4, 5-2 SWC)	- T 3 RD		LSU	W 21-12	S18	Louisiana Tech	Ŵ		0 (1967-70) S21 at Washington T 35-35	
	#5 LSU	W 16-3	05	at Penn State	L 28-7	S25	at #7 LSU	L	42-14		
	at Georgia Tech	L 24-0	012	Stanford	W 23-13	02	Duke	L	41-21	1 sity's backfield coach before succeeding O5 #15 Tennessee L 52-0	
	Florida	W 19-10	019	SMU (SWC)	W 13-7	016	SMU (SWC)	L	17-14	4 Jess Neely as head coach and athletic O19 at SMU (SWC) L 32-24	
	SMU (SWC)	W 10-0	026	at #1 Texas (SWC)	L 10-6	023	at #5 Texas (SWC)	W	20-17	director in 1967. His 1970 team won its final three seasons to finish at 5-5 for the	
	at #3 Texas (SWC)	L 34-7	N2	at Texas Tech (SWC)	W 17-3	030	at Texas Tech (SWC)	L	27-0	Numeral la servíci forma de la cara de la ca	
	at Texas Tech (SWC)	W 42-7	N9	Arkansas (SWC)	W 7-0	N6	#2 Arkansas (SWC)	L	31-0	0 (7-21 SWC) N9 at #14 Arkansas (SWC) L 40-21	
	Arkansas (SWC)	L 10-0	N16	Texas A&M (SWC)	L 13-6	N13	Texas A&M (SWC)	L	14-13	N16 at Texas A&M (SWC) L 24-14	
	Texas A&M (SWC)	W 21-7	N30	Baylor (SWC)	L 21-12	N20	at TCU (SWC)	L	42-14	N23 TCU (SWC) L 24-14	
	at TCU (SWC)	W 35-16	D7	at TCU (SWC)	W 33-7	N27	Baylor (SWC)	L	17-14	N30 at Baylor (SWC) L 16-7	
	Baylor (SWC)	W 26-14					•				
	vs. Kansas	L 33-7									
	(Bluebonnet Bowl)										

1969 (3-7, 2-5 SWC) - T 6 TH S20 Virginia Military W 55-0 S27 LSU L 42-0 O4 at California L 31-12 O18 SMU (SWC) L 34-14 O25 at #2 Texas (SWC) L 31-0 N1 at Texas Tech (SWC) L 24-14 N8 #4 Arkansas (SWC) L 30-8 N15 Texas A&M (SWC) W 7-6 N22 at TCU (SWC) L 21-17 N29 Baylor (SWC) W 34-6 1970 (5-5, 3-4 SWC) - T 4 TH S19 Virginia Military W 42-0	BILL PETERSON (1971) "The Coach of Coaches" spent just one year at Rice following a successful tenure at Florida State. After the 1971 season, Pe- terson was named head coach of the NFL'S Houston Oilers. His coaching tree consists of legends Bobby Bowden, Joe Gibbs, Bill Parcells and Don James. 1971 (3-7-1, 2-4-1 SWC) - 6 TH S11 Houston L 23-21 S18 #17 Southern California L 24-0 S25 Tulane W 14-0 O2 at #16 LSU L 38-3	AL CONOVER (1972-75) One of Rice's most colorful coaches, Conover led the Owls to a 4-3 SWC mark in 1973, a conference record that was un- equaled until 1994. His 1972 team finished 5-5-1, including the Owls' first win over Houston. His four-year record was 14-28-1 (10-18 SWC). 1972 (5-5-1, 3-4 SWC) - T 4TH S9 Houston W 14-13 S23 Clemson W 29-10 S30 at Georgia Tech T 36-36 O7 #8 LSU L 12-6	1973 (5-6, 4-3 SWC) - 3 RD S15 at #18 Houston L 24-6 S22 Montana W 21-10 S29 at #10 LSU L 24-9 O13 #9 Notre Dame L 28-0 O20 SMU (SWC) L 27-16 O27 at #19 Texas (SWC) L 55-13 N3 at #15 Texas Tech (SWC) L 19-6 N10 Arkansas (SWC) W 17-7 N17< Texas A&M (SWC) W 24-20 N24 at TCU (SWC) W 14-9 D1 Baylor (SWC) W 27-0 1974 (2-8-1, 2-5 SWC) ST ^H	1975 (2-9, 1-6 SWC) - 7 TH S13 at Houston W 24-7 S20 Vanderbilt L 9-6 S27 at LSU (Shreveport) L 16-13 O11 Mississippi State L 28-14 O18 SMU (SWC) W 28-17 O25 at #8 Texas (SWC) L 41-9 N1 at Texas Tech (SWC) L 28-24 N8 Arkansas (SWC) L 20-16 N15 #3 Texas A&M (SWC) L 33-14 N22 at TCU (SWC) L 28-21 N29 Baylor (SWC) L 25-7
O3 California W 28-0 O17 at SMU (SWC) L 10-0 O24 #2 Texas (SWC) L 45-21 O31 Texas Tech (SWC) L 3-0 N7 at #7 Arkansas (SWC) L 38-14 N14 at Texas A&M (SWC) W 18-17 N21 TCU (SWC) W 17-15 N28 at Baylor (SWC) W 28-23	O16 SMU (SWC) L 16-10 O23 at #16 Texas (SWC) L 39-10 O30 at Texas Tech (SWC) W 9-7 N6 #16 Arkansas (SWC) T 24-24 N13 Texas A&M (SWC) L 18-13 N20 at TCU (SWC) L 20-19 N27 Baylor (SWC) W 23-0	O21 at SMU (SWC) L 29-14 O28 #10 Texas (SWC) L 45-9 N4 #18 Texas Tech (SWC) L 10-6 N11 at Arkansas (SWC-LR) W 23-20 N18 at Texas A&M (SWC) W 20-14 N25 TCU (SWC) W 25-21 D2 at Baylor (SWC) L 28-14	S21 Cincinnati L 28-21 S28 #17 LSU T 10-10 O12 at #6 Notre Dame L 10-3 O19 at SMU (SWC) L 19-14 O26 #13 Texas (SWC) L 27-6 N2 Texas Tech (SWC) W 21-7 N9 at Arkansas (SWC) L 25-6 N16 at #10 Texas A&M (SWC) L 37-7 N23 TCU (SWC) W 26-14 N30 at #16 Baylor (SWC) L 24-3	Homer Rice and Tommy Kramer combined for the school's most explosive offense in 1976, finishing among the nation's leaders in passing. Rice's two-year record was 4-18-0 (2-14 SWC). He retired as the athletic director at Georgia Tech in 1997.

1976 (3-8, 2-6 SWC) - T 7 [™]	RAY ALBORN	1979 (1-10, 0-8 SWC	:) - 9™	1981 (4-7, 3-5 SWC	() - Т б ^{тн}	1983 (1-10, 0-8 SW	/C) - 9™
S18 Utah W 43-22	(1978-83)	S8 at SMU (SWC)	L 35-17	S12 at #8 Texas (SWC)	L 31-3	S1 Houston (SWC)	L 45-14
S25 at #15 LSU L 31-0	Alborn was the first Rice graduate to become	S15 Tulane	W 21-17	S19 at Missouri	L 42-10	S10 Minnesota	L 21-17
O2 Texas (SWC) L 42-15	head coach at his alma mater. The highlight	S22 at LSU	L 45-3	S26 at LSU	L 24-14	S17 LSU	L 24-10
O9 at TCU (SWC) W 26-23	of his six-year tenure was a 5-6 season in 1980	S29 #3 Oklahoma	L 63-21	O3 Tulane	W 20-16	S24 Louisiana-Lafayette	W 22-21
O16 #10 Texas Tech (SWC) L 37-13	during which the Owls won at TCU, Texas	O6 at #4 Texas (SWC)	L 26-9	O10 TCU (SWC)	W 41-28	O1 at #2 Texas (SWC)	L 42-6
O23 at Texas A&M (SWC) L 57-34	A&M, Arkansas and Houston. Alborn's overall	O13 TCU (SWC)	L 17-7	O17 at Texas Tech (SWC)	W 30-23	O8 TCU (SWC)	L 34-3
O30 at #14 Arkansas (SWC) L 41-16	record was 13-53 (9-39 SWC). He retired from	O20 at Texas Tech (SWC)	L 30-7	O24 Texas A&M (SWC)	L 51-26	O15 at Texas Tech (SWC)	L 14-3
N6 SMU (SWC) W 41-34	coaching in 2002 as head coach at Lamar Consolidated High School in Rosenberg.	O27 Texas A&M (SWC)	L 41-15	O31 #20 Arkansas (SWC)	L 41-7	O22 Texas A&M (SWC)	L 29-10
N13 Baylor (SWC) L 38-6	Consolidated High School in Rosenberg.	N3 #9 Arkansas (SWC)	L 34-7	N7 at #10 SMU (SWC)	L 33-12	O29 at Arkansas (SWC-LR)	L 35-0
N20 at Florida L 50-22	1978 (2-9, 2-6 SWC) - 8™	N17 at #20 Baylor (SWC)	L 45-14	N14 at Baylor (SWC)	W 17-14	N5 at #8 SMU (SWC)	L 20-6
N27 #7 Houston (SWC) L 42-20	S9 #20 lowa State L 23-19	D1 #10 Houston (SWC)	L 63-0	N28 Houston (SWC)	L 40-3	N12 at Baylor (SWC)	L 48-14
1977 (1-10, 0-8 SWC) - 9 TH S10IdahoW 31-10S17#19 FloridaLS24at LSUL77-0at #8 Texas (SWC)L72-15CS5-1508TCU (SWC)L35-15at #15 Texas Tech (SWC)L22#12 Texas A&M (SWC)L2828-14029#8 Arkansas (SWC)L30-7N5at SMU (SWC)L41-24N12at Baylor (SWC)L24-14N26Houston (SWC)L51-21	S16 #7 Texas (SWC) L 34-0 S23 at #3 Oklahoma L 66-7 S30 #11 LSU L 37-7 O14 at TCU (SWC) W 21-14 O21 Texas Tech (SWC) L 42-28 O28 at Texas A&M (SWC) L 38-21 N4 at #17 Arkansas (SWC) L 38-21 N4 at #17 Arkansas (SWC) L 58-0 N18 Baylor (SWC) W 24-10 D2 at #9 Houston (SWC) L 49-25	1980 (5-6, 4-4 SWC) S13 at Clemson S20 at Tulane S27 LSU O4 #5 Texas (SWC) O11 at TCU (SWC) O18 Texas Tech (SWC) O25 at Texas A&M (SWC) N1 at Arkansas (SWC-LR) N8 #18 SMU (SWC) N15 #12 Baylor (SWC) N29 at Houston (SWC)	- T 4 TH L 19-3 L 35-20 W 17-7 L 41-28 W 28-24 L 10-3 W 10-6 W 17-16 L 34-14 L 16-6 W 35-7	1982 (0-11, 0-8 SW S11 Louisiana-Lafayette S18 at Tulane S25 at LSU O2 #15 Texas (SWC) O9 at TCU (SWC) O16 Texas Tech (SWC) O23 at Texas A&M (SWC) O30 at Arkansas (SWC) N6 #2 SMU (SWC) N13 Baylor (SWC) N27 at Houston (SWC)	/C) - 9TH L 21-14 L 30-6 L 56-13 L 34-7 L 24-16 L 23-21 L 49-7 L 24-6 L 41-14 L 35-13 L 28-21		

(1984-85) 012 120 The older brother of former Texas coach Mack Brown, Watson brought more offensive fireworks during his two-year tenure at Rice. The highlights of his reign included SWC wins over TCU and Texas Tech. Brown's two-year record was 4-18 (2-14 SWC). 012 120 1984 (1-10, 0-8 SWC) - 9TH S8 at Minnesota L 31-24 S22 Lamar W 36-19 S29 at #16 Miami (Fla.) L 38-3 O6 #1 Texas (SWC) L 38-13 O13 at TCU (SWC) L 30-10 O27 at Texas A&M (SWC) L 38-14 N3 at Arkansas (SWC-Little Rock) L 28-6 N10 #17 SMU (SWC) L 38-14 N3 at Arkansas (SWC-Little Rock) L 28-6 N10 #17 SMU (SWC) L 38-14 N3 at Arkansas (SWC-Little Rock) L 28-6 N10 #17 SMU (SWC) L 38-14 N3 at Arkansas (SWC-Little Rock) L 28-6 N10 #17 SMU (SWC) L 38-14 N3 at Arkansas (SWC-Little Rock) L 28-6 N10 #17 SMU (SWC) L 38-14 N3 at Arkansa (SWC-Little Rock) L 28-6 N10 #17 SMU (SWC) L 38-14 N3 at Arkansa (SWC-Little Rock) L 28-6 N10 #17 SMU (SWC) L 38-14 N17 Baylor (SWC) L 46-40 S1 at Houston (SWC) L 38-26 1986 S6 S6 Lam S13 SM S20 Tex S21 at Air Force L 59-17 O25 at at 100	t #20 Texas (SWC) L 44-16 CU (SWC) W 34-27 t Texas Tech (SWC) W 29-27 exas A&M (SWC) L 43-28 14 Arkansas (SWC) L 30-15 t SMU (SWC) L 40-15 t #17 Baylor (SWC) L 34-10 louston (SWC) L 24-20 RY BERNDT C-888) S 1987 squad produced one of the ensive totals at the time in Rice his- rndt notched a 6-27 record in his sars at Rice (2-20 SWC). After Rice, an assistant coach at Missouri until in 1999. (4-7, 2-6 SWC) - 6 TH amar W 28-14 MU (SWC) L 45-3 exas State L 31-6 exas (SWC) L 17-14 tTCU (SWC) K 37-31 exas State L 49-21 t #10 Texas A&M (SWC) L 45-10 t #13 Arkansas (SWC) L 45-10	N29 at Houston (SWC) N 1987 (2-9, 0-7 SWC) - S5 Lamar - S12 at Indiana - S19 at #7 LSU -	 W 34-30 L 35-13 L 49-16 W 38-28 L 45-26 L 30-16 L 59-7 L 34-21 L 38-14 L 34-31 L 45-21 	N19North TexasL $33-17$ N26at #14 Houston (SWC)L $45-14$ FRED GOLDSMITH (1989-93)Goldsmith began the current resurgence in Rice Football. His first game, a $35-6$ win over SMU in 1989, broke an 18-game losing streak. His 1992 and 1993 teams went $6-5$, Rice's first winning seasons since 1963. Goldsmith's four- year record was $23-31-1$ (14-24 SWC). He now coaches at Division II Lenoir Rhyne College. 1989 (2-8-1, 2-6 SWC) - T 6TH S2at SMU (SWC)W35-6 structT 17-17OT at Texas (SWC)L1989 (2-8-1, 2-6 SWC) - T 6THS2at SMU (SWC)W 35-6S9at TulaneL20-19S23Louisiana-LafayetteL17-17OT at Texas (SWC)L30-16O21at Texas TechL43-10O14TCU (SWC)L30-16O28#12Texas A&M (SWC)L43-50O28#12Texas A&M (SWC)L43-70W	1990 (5-6, 3-5 SWC) - T 4 TH S1Wake ForestW 33-17S8TulaneL 21-10S22NorthwesternW 31-14S29at #13 Houston (SWC)L 24-22O6Texas (SWC)L 26-10O13at TCU (SWC)L 38-28O20Texas Tech (SWC)W 42-21O27at Texas A&M (SWC)L 41-15N3at Arkansas (SWC-LR)W 19-11N10SMU (SWC)W 30-28N17Baylor (SWC)L 17-16 1991 (4-7, 2-6 SWC)- 8 TH S14at NorthwesternW 36-7S21at Texas (SWC)L 28-27O5at Texas (SWC)L 28-27O5at Texas (SWC)L 39-28O26at Texas Tech (SWC)L 40-20N2#12 Texas A&M (SWC)L 38-21N9at SMU (SWC)W 31-10N16Houston (SWC)L 41-21N23at Arkansas (SWC-LR)L 20-0
---	---	---	--	---	---

1992 (6-5, 4-3 SWC)	- T 2 ND	KEN HATFIELD	1995 (2-8-1, 1-6 SWC) - T 7 [™] 1			1997	(7-4, 5-3 WAC) - T 2	ND MTN. DIV.	1999 (5-6, 4-3 WAC) - 4™			
S5at Air ForceS19at DukeS26Sam Houston StateO3Texas (SWC)O10SMU (SWC)O17at #5 Texas A&M (SWC)O24at TCU (SWC)N7Texas Tech (SWC)N14Baylor (SWC)N21Navy	L 30-21 L 17-12 W 45-14 L 23-21 W 28-13 L 35-9 W 29-12 W 34-31 W 34-31 W 27-22	(1994-2005) Hatfield followed his former aid, Fred Goldsmith, as the Owls' head coach. Like Jimmy Kitts some 60 years before him, Hatfield won an SWC title in his first season. It was Rice's first conference title since 1957 and was highlighted by a 19-17 victory over Texas. The Owls' previous win over Texas came in 1965. Hatfield ushered the Owls into the WAC and his 1996 and '97 teams both went 7-4. It was the Owls'	S2 S16 S23 S30 O7 O14 O21 O28 N9 N18	UNLV Tulane at #18 LSU at Army at #20 Texas (SWC) TCU (SWC) at #25 Texas Tech (SWC) at SMU (SWC) #18 Texas A&M (SWC) at Baylor (SWC)	W 38-0 L 17-15 L 52-7 T 21-21 L 37-13 L 33-28 L 31-26 W 34-24 L 17-10 L 34-6	S6 A S13 a S20 a S27 T O4 a O11 # O18 a N1 a N8 T N15 a	Air Force (WAC) at Tulane at Northwestern Texas at Tulsa (WAC) #21 BYU (WAC) at New Mexico (WAC) at SMU (WAC) TCU (WAC) at Utah (WAC)	L 41-12 W 30-24 W 40-34 L 38-31 W 42-24 W 27-14 W 35-23 L 24-6 W 38-19 L 31-14	S4 S11 S18 S25 O2 O9 O16 O23 O30 N6	at Houston at #6 Michigan at Texas Navy at Tulsa (WAC) at Hawai`i (WAC) San Jose State (WAC) TCU (WAC) at SMU (WAC) at Fresno State (WAC)	L 28-3 L 37-3 L 18-13 W 20-17 W 20-10 W 38-19 W 49-7 W 42-21 L 27-2 L 47-18	
 N28 at Houston (SWC) 1993 (6-5, 3-4 SWC) S4 at #18 Ohio State S11 Tulane S18 Sam Houston State S25 lowa State O2 at Texas (SWC) O9 TCU (SWC) O16 at Texas Tech (SWC) O23 #11 Texas A&M (SWC) N6 at SMU (SWC) N13 at Baylor (SWC) N26 Houston (SWC) 	L 61-34 L 34-7 W 34-0 W 14-13 W 49-21 L 55-38 W 34-19 L 45-16 L 38-10 W 31-24 L 38-14 W 37-7	first consecutive seven-win seasons since 1960-61. ln 2001, the Owls' 6-1 start was their best since 1949. The Owls were 55- 78-1 under Hatfield. 1994 (5-6, 4-3 SWC) - T 1 ST S10 Tulane L 15-13 S17 at Kansas State L 27-18 S24 at lowa State W 28-18 O8 Texas Tech (SWC) W 19-17 O16 #12 Texas (SWC) L 7-0 O29 at TCU (SWC) L 27-25 N5 SMU (SWC) W 17-10 N12 Baylor (SWC) L 19-14 N19 at Navy L 29-17 N26 at Houston (SWC) W 31-13	D2 199 S7 S14 S21 S28 O5 O19 O26 N2 N9 N16 N23	at UTEP (WAC) #20 Utah (WAC) at #12 BYU (WAC)	L 18-17 ND MTN. DIV. L 70-7 W 21-14 L 34-7 L 45-17 W 38-21 W 35-17 W 48-21 W 51-10 L 49-0 W 30-17 W 42-14	1998 S5 S S12 a S19 N S26 a O10 a O17 1 O24 a O31 0 N7 a N14 U	UTEP (WAC) (5-6, 5-3 WAC) - T = SMU (WAC) at Purdue Northwestern at Texas at San Jose State (WAC) Tulsa (WAC) at Wyoming (WAC) Colorado State (WAC) at TCU (WAC) uNLV (WAC) at #20 Air Force (WAC)	W 31-13 RD MIN. DIV. OTW23-17 L 21-19 L 23-14 L 59-21 L 20-17 W 14-10 L 34-24 W 35-23 W 14-12 W 38-16 L 22-16	200 S2 S9 S16 S23 S30 O5 O21 O28 N4 N11	UTEP (WAC) D0 (3-8, 2-6) - T Houston at #3 Michigan Tulsa (WAC) at #17 Oklahoma at San Jose State (WAC) Fresno State (WAC) Hawai`i (WAC) at #11 TCU (WAC) SMU (WAC) at UTEP (WAC) at Nevada (WAC)	L 30-29 6 TH OTW30-27 L 38-7 L 23-16 L 42-14 L 29-16 L 27-24 W 38-13 L 37-0 W 43-14 L 38-21 L 34-28	

200)1 (8-4, 5-3 WAC) - T 4™	20	03 (5-7, 3-5 WAC)) - Т 4 ^{тн}	200	5 (1-10, 1-7 C-USA) -	T 5 ^{TH WEST}	200)6 (7-6, 6-2 C-US	A) - T 2 [№]	200	7 (3-9, 3-5 C-USA) -	T 3 ^{RD WEST}
S1	at Houston W 21-14	A30	• • •	, L 48-14	S10	• • •	L 63-21	S2	Houston (C-USA)	L 31-30	S1	Nicholls State	L 16-14
S8	Duke W 15-13	S13	at Duke	OTL 27-24	S17	at #2 Texas	L 51-10	S9	at UCLA	L 26-16	S8	at Baylor	L 42-17
S20	at #4 Nebraska L 48-3	S20	#13 Texas (Reliant)	L 48-7	01	at UAB (C-USA)	L 45-26	S16	#8 Texas (Reliant)	L 52-7	S15	Texas Tech	L 59-24
S29	at Hawai`i (WAC) W 27-24	S27	at Hawai`i (WAC)	L 41-21	08	at East Carolina (C-USA)	L 41-28	S23	at #18 Florida State	L 55-7	S22	at #7 Texas	L 58-14
06	Boise State (WAC) W 45-14	04	San Jose State (WAC)	W 28-24	015	Tulsa (C-USA)	L 41-21	S30	at Army	W 48-14	03	at Southern Miss (C-USA) W 31-29
013	at Navy W 21-13	018	Navy	L 38-6	022	Navy	L 41-9	07	at Tulane (C-USA)	L 38-24	013	at Houston (C-USA)	L 56-48
O20	Nevada (WAC) (OT)W 33-30	025	at Fresno State (WAC)	L 31-28	029	UTEP (C-USA)	L 38-31	014	UAB (C-USA)	W 34-33	020	Memphis (C-USA)	L 38-35
027	at Louisiana Tech (WAC) (OT)L 41-38	N1	Nevada (WAC)	W 52-42	N5	at SMU (C-USA)	L 27-7	021	at UCF (C-USA)	W 40-29	027	at Marshall (C-USA)	L 34-21
N3	at Fresno State (WAC) L 52-24	N8	Tulsa (WAC)	L 31-28	N12	Tulane (C-USA)	W 42-34	N4	at UTEP (C-USA)	W 37-31	N3	UTEP (C-USA)	W 56-48
N10	Tulsa (WAC) W 59-32	N15	at SMU (WAC)	W 41-20	N19	UCF (C-USA)	L 31-28	N11	at Tulsa (C-USA)	20TW41-38	N10	at SMU (C-USA)	W 43-42
N17	UTEP (WAC) W 27-17	N22	UTEP (WAC)	W 45-14	N26	at Houston (C-USA)	L 35-18	N18	East Carolina (C-USA)	W 18-17	N17	Tulane (C-USA)	L 45-31
N24	at SMU (WAC) L 37-20	N27	at Louisiana Tech (WAC)	W 49-14				N25	SMU (C-USA)	W 31-27	N24	Tulsa (C-USA)	L 48-43
					TO	DD GRAHA	Ν	D23	vs. Troy	L 41-17			
200	D2 (4-7, 3-5 WAC) - T 6 [™]	20	04 (3-8, 2-6 WAG	.) - 9™	(7	006)			(New Orleans Bowl)		200	8 (10-3, 7-1 C-USA)	- T 1 ^{ST WEST}
A31	Houston L 24-10	S5	Houston (Reliant)	W 10-7		am's one season at Rice pr	oved to he				A29	SMU (C-USA)	W 56-27
S7	at #15 Michigan State L 27-10	S18	Hawai`i (WAC)	W 41-29		son to remember. The Ow		DA	AVID BAILIF	F	S6	at Memphis (C-USA)	W 42-35
S21	at Nevada (WAC) L 31-21	S25	at #5 Texas	L 35-13		start to win six straight ga		(20	007-PRESENT)	S13	at Vanderbilt	L 38-21
S28	Fresno State (WAC) L 31-28	02	at San Jose State (WAC)	L 70-63	earn	their first bowl bid since 1	961.		f enters his 1th season at		S20	at #7 Texas	L 52-20
05	Louisiana Tech (WAC-Reliant) W 37-20	09	SMU (WAC)	W 44-10				2008,	, the Owls posted their fi	rst 10-win	S27	North Texas	W 77-20
012	at Navy W 17-10	016		L 35-10				1	on since 1949 and in 201	,	04	at Tulsa (C-USA)	L 63-28
019	at UTEP (WAC) L 38-35	023		L 14-13				1	ond, along with Rice's fir	5	018	Southern Miss (C-USA)	W 45-40
026	SMU (WAC) W 27-15	030	at Tulsa (WAC)	L 39-22				1	erence title since 1957. B record stands at 56-69 (3	5	025	at Tulane (C-USA)	W 42-17
N2	at Tulsa (WAC) W 33-18	N6	Fresno State (WAC)	L 52-21				yeari	190010 Starius at 50-09 (5	9-41 C-USA).	N1	at UTEP (C-USA)	W 49-44
N9	at Boise State (WAC) L 49-7	N13	at #23 UTEP (WAC)	20TL35-28							N8	Army	W 38-31
N16	Hawai`i (WAC) L 33-28	N29	Louisiana Tech (WAC-Reliar	nt) L 51-14							N22	Marshall (C-USA)	W 35-10
		1			I			1			1		

N29 Houston (C-USA) W 56-42	2010 (4-8, 3-5 C-USA) - T 4 ^{TH WEST}	2012 (7-6, 4-4 C-USA) - T 3 ^{RD WEST}	2013 (10-4, 7-1 C-USA) - CHAMPION	2014 (8-5, 5-3 C-USA) - T 2 ^{ND WEST}
N29 Houston (C-USA) W 56-42 D30 vs. Western Michigan (Texas Bowl) W 38-21 2009 (2-10, 2-6 C-USA) - 5 ^{TH WEST} S5 at UAB (C-USA) L 44-24 S12 at Texas Tech L 55-10 S19 at #16 Oklahoma State L 41-24 S26 Vanderbilt L 36-17 O3 Tulsa (C-USA) L 27-10 O8 Navy L 63-14 O17 at East Carolina (C-USA) L 49-13 O24 UCF (C-USA L 49-7 N7 at SMU (C-USA) L 31-28 N14 Tulane (C-USA) W 28-20 N21 UTEP (C-USA) W 30-29 N28 at #25 Houston (C-USA) L 73-14	2010 (4-8, 3-5 C-USA) - T 4 ^{TH WEST} S4 #5 Texas (Reliant) L 34-17 S11 at North Texas W 33-32 S18 Northwestern L 30-13 S25 Baylor L 30-13 O2 SMU (C-USA) L 42-31 O9 at UTEP (C-USA) L 44-24 O16 Houston (C-USA) W 34-31 O23 at UCF (C-USA) L 41-14 N 6 at Tulsa (C-USA) L 64-27 N13 at Tulane (C-USA) L 54-49 N21 ECU (C-USA) W 62-38 N28 UAB (C-USA) W 28-23 2011 (4-8, 3-5 C-USA) - T 4 ^{TH WEST} S3 at Texas L 34-9 S10 Purdue W 24-22 224 24 4#17 Baylor L 56-31 S11 at Southern Miss (C-USA) W 28-6 015 at Marshall(C-USA) W 28-6 O15 at Marshall(C-USA) L 24-20 222 24-	2012 (7-6, 4-4 C-USA) - T 3 ^{RD WEST} A30 UCLA L 49-24 S8 at Kansas W 25-24 S15 at Louisiana Tech L 56-37 S29 Houston# (C-USA) OT L 54-51 S29 Houston# (C-USA) L 14-10 O13 UTSA W 34-14 O20 at Tulsa (C-USA) L 28-24 O27 Southern Miss (C-USA) L 28-24 O27 Southern Miss (C-USA) W 44-17 N3 at Tulane (C-USA) W 36-14 N24 at UTEP (C-USA) W 33-24 D 29 Air Force W 33-14 (Armed Forces Bowl) # Reliant Stadium	2013 (10-4, 7-1 C-USA) - CHAMPION A31 at #7 Texas A&M L 52-31 S14 Kansas W 23-14 S21 Houston # L 31-26 S28 Florida Atlantic (C-USA) W 19-14 O5 at Tulsa (C-USA) W 30-27 O12 at UTSA (C-USA) W 27-20 O19 at New Mexico St. W 45-7 O31 at North Texas (C-USA) W 52-14 N16 Louisiana Tech (C-USA) W 52-14 N21 at UAB (C-USA) OT W 37-34 N30 Tulane (C-USA) W 42-24 D31 Mississippi State L 44-7 (Liberty Bowl) # Reliant Stadium % % C-USA Championship Game Hampionship Game Hampionship Game	2014 (8-5, 5-3 C-USA) - T 2 ^{ND WEST} A30 at Notre Dame L 48-17 S13 at Texas A&M L 38-10 S20 Old Dominion (C-USA) L 45-42 S27 at Southern Miss (C-USA) W 41-23 O4 Hawai'i W 28-14 O11 at Army W 41-21 O25 North Texas (C-USA) W 41-21 N1 at FIU (C-USA) W 31-17 N8 UTSA (C-USA) W 17-7 N15 at Marshall (C-USA) W 31-13 N29 at Louisiana Tech (C-USA) L 76-31 D24 Fresno State W 30-6 (Hawai'i Bowl) K K K
	S24 at #17 Baylor L 56-31 O1 at Southern Miss (C-USA) L 48-24 O8 Memphis (C-USA) W 28-6 O15 at Marshall(C-USA) L 24-20			

ALL-TIME SERIES RECORDS

-	5 (5-7, 3-5 C-USA) - T 3 ^{RD WEST} Wagner W 56-16					AL	L-TI	ME	SER	RIES REC	OR	DS					
S5 S12 S19	at Texas L 42-28 at North Texas (C-USA) W 38-24	Opponent	W-L-T	First Game	Last Game	Opponent	W-L-T	First Game	Last Game	Opponent	W-L-T	First Game	Last Game	Opponent	W-L-T	First Game	
S26	at #5 Baylor L 70-17	Alabama	3-0-0	1953	1956	Duquesne	1-1-0	1935	1936	Kansas State	0-2-0	1994	1996	Nevada	2-3-0	2000	2004
03	Western Kentucky (C-USA) L 49-10	Air Force	2-5-0	1985	2012	East Carolina	2-2-0	2005	2010	Kentucky	0-2-0	1953	1955	Nicholls State	0-1-0	2007	-
010	at Florida Atlantic (C-USA)W 27-26	Arizona	4-0-0	1916	1931	Florida	4-3-1	1953	1977	Lamar	4-0-0	1984	1987	North Carolina	1-0-0	1949	-
O24 O30	Army W 38-31 Louisiana Tech (C-USA) L 42-17	Arkansas	29-35-3	1919	1991	Florida Atlantic	2-1-0	2013	2016	Louisiana-Lafayett	e 2-3-0	1921	1989	North Texas	4-3-0	1998	2016
N6	at UTEP (C-USA) L 24-21	Army	4-2-1	1958	2016	FIU	1-0-0	2014	2014	Louisiana State	14-36-5	1915	1995	Northwestern	4-3-0	1967	2011
N14	Southern Miss (C-USA) L 65-10	Auburn	2-0-0	1937	1938	Florida State	0-1-0	2006	-	Louisiana Tech	4-6-0	1965	2016	Notre Dame	0-4-0	1915	1988
N21	at UTSA (C-USA) L 34-24	Austin College	3-2-1	1912	1924	Fordham	0-1-0	1939	-	Loyola-New Orlean	s 3-2-0	1927	1934	Ohio State	0-2-0	1993	1996
N28	Charlotte (C-USA) W 27-7	Baylor	30-49-2	1914	2016	Fresno State	1-6-0	1999	2014	Marshall	2-4-0	2007	2014	Oklahoma	0-7-0	1921	2000
		Boise State	1-1-0	2001	2002	George Washington	n 2-0-0	1935	1936	Memphis	2-2-0	2007	2012	Oklahoma State	0-3-1	1914	2009
201	6 (3-9, 2-6 C-USA) - T 5 ^{TH WEST}	BYU	1-1-0	1996	1997	Georgia	1-0-0	1936	-	Miami (Florida)	0-2-0	1984	1985	Old Dominion	0-1-0	2014	2014
S1	at WKU (C-USA) L 46-14	California	1-1-0	1969	1970	Georgia Tech	0-2-1	1960	1972	Michigan	0-2-0	1999	2000	Oregon	0-1-0	1962	-
S10	at Army West Point L 31-14	Centenary	3-1-0	1927	1941	Hardin-Simmons	1-0-0	1953	-	Michigan State	0-1-0	2002	-	Penn State	0-2-0	1962	1963
S16	#Baylor L 38-10	Charlotte	2-0-0	2015	2016	Haskell Institute	1-0-0	1917	-	Minnesota	0-2-0	1983	1984	Pittsburgh	2-0-0	1950	1951
S24	North Texas (C-USA) L 20T42-35	Cincinnati	0-1-0	1974	-	Hawai'i	5-2-0	1999	2014	Mississippi	0-1-0	1960	-	Prairie View A&M	1-0-0	2016	-
01	at Southern Miss (C-USA) L 44-28	Clemson	3-4-0	1949	1980	Houston	11-29-0	1971	2013	Mississippi State	0-2-0	1975	2013	Purdue	2-2-0	1934	2011
015	UTSA (C-USA) L 14-13	Colorado	1-0-0	1937	-	Howard Payne	1-0-0	1919	-	Missouri	0-1-0	1981	-	St. Edward's (Texas)	2-2-1	1926	1930
022	Prairie View A&M W 65-44	Colorado State	1-0-0	1998	-	Idaho	1-0-0	1977	-	Montana	1-0-0	1973	-	St. Mary's (Texas)	1-0-0	1935	-
029	at Louisiana Tech (C-USA) L 61-16	Cornell	2-0-0	1953	1954	Indiana	0-2-0	1987	1988	Navy	6-6-0	1951	2009	Sam Houston State	16-1-0	1912	1993
N5	Florida Atlantic (C-USA) L 42-25	Creighton	3-1-0	1932	1935	Iowa State	3-2-0	1930	1994	Nebraska	0-1-0	2001	-	San Jose State	2-3-0	1998	2004
N12	at Charlotte (C-USA) W 22-21	Daniel Baker	2-0-0	1914	1915	Kansas	2-1-0	1961	2013	New Mexico	3-0-0	1949	1997	Santa Clara	1-1-0	1933	1950
N19 N26	UTEP (C-USA) W 44-24 at #24 Stanford L 41-17	Duke	1-5-0	1957	2003					New Mexico St.	1-0-0	2013	2013	Univ. of the South	2-0-0	1919	1930

GAME-BY-GAME SERIES

Onnonont	WIT	First		Onnonont	WIT	First		Army (4-2-1)			N27, 1982	L	28-21	Astrodome				Stadium
Opponent	W-L-T		Game	Opponent	W-L-T	Game		N8, 1958	L	14-7	Houston	S1, 1983	L	45-14	Rice Stadium	S2, 2006	L	31-30	Rice Stadium
Southern Cal	0-2-1	1947	1971	UTEP	13-7-0	1996		S30, 1995	Т	21-21	West Point, N.Y.	D1, 1984	L	38-26	Astrodome	013, 2007	L	56-48	Robertson
Southern Miss	4-3-0	2007	2016	UTSA	3-2-0	2012	2016	S30, 2006	W	48-14	West Point, N.Y.	N30, 1985	L	24-20	Rice Stadium				Stadium
SMU	41-48-1	1916	2012	Utah	3-1-0	1956	1997	N8, 2008	W	38-31	Houston	N29, 1986	W	14-13	Astrodome	N29, 2008	W	56-42	Rice Stadium
Southwestern (Texa	s)16-5-0	1912	1946	Vanderbilt	1-4-0	1939	2009	011, 2014	W	41-21	West Point, N.Y.	N28, 1987	L	45-21	Rice Stadium	N28, 2009	L	73-14	Robertson
Stanford	3-2-0	1957	2016	Virginia Military	2-0-0	1939	1975	024, 2015	W	38-21	Houston	N26, 1988	L	45-14	Astrodome				Stadium
Stephen F. Austir	n 1-1-0	1925	1926	Wagner	1-0-0	2015	-	S10, 2016	L	31-14	West Point, N.Y.	D2, 1989	L	64-0	Rice Stadium	O 16, 2010	W	34-31	Rice Stadium
Tennessee	1-2-0	1946	1969	Washington	0-0-1	1968	-					S29, 1990	L	24-22	Astrodome	O 27, 2011	L	73-34	Robertson
Texas	21-72-1	1914	2015	Wake Forest	1-0-1	1989	1990	FIU (1-0)				N16, 1991	L	41-21	Rice Stadium				Stadium
Texas A&M	27-52-3	1914	2014	WKU	0-2-0	2015	2016	N1, 2014	W	31-17	Miami	N28, 1992	L	61-34	Astrodome	S 29, 2012	L	35-14	Reliant
Texas A&M-Kingsvill	le 6-0-0	1931	1940	Western Michigan		2008	_					N26, 1993	W	37-7	Rice Stadium				Stadium
TCU	35-41-3	1914	2000	West Virginia	1-0-0	1964	-	Houston (1	1-29)			N26, 1994	W	31-13	Astrodome	S21, 2013	L	31-26	Reliant
Texas State	2-2-0	1920	1987	Wisconsin	0-2-0	1952	1954	S11, 1971	L	23-21	Rice Stadium	D2, 1995	L	18-17	Rice Stadium				Stadium
Texas Tech	20-27-1	1942	2009	Wyoming	0-1-0	1998	-	S9, 1972	W	14-13	Rice Stadium	S4, 1999	L	28-3	Robertson				
	5-1-1	1942	1927	wyonning	0-1-0	1990	-	S15, 1973	L	24-6	Astrodome				Stadium	Louisiana Te	ech (4	4-6)	
Trinity (Texas)				0				S14, 1974	L	21-0	Rice Stadium	S2, 2000	W	30-27 ^{ot}	Rice Stadium	S18, 1965	W	14-0	Rice Stadium
Troy	0-1-0	2006	2006	Overall		W-L-T		S13, 1975	W	24-7	Astrodome	S1, 2001	W	21-14	Robertson	027, 2001	L	41-38 °	t Ruston
Tulane	20-15-1	1916	2013	College Oppone		57-573-	31	N27, 1976	L	42-20	Rice Stadium				Stadium	05,2002	W	37-20	Rice Stadium
Tulsa	8-10-1	1937	2013	Other Opponent	ts	8-7-1		N26, 1977	1	51-21	Rice Stadium	A31, 2002	I.	24-10	Rice Stadium	N27, 2003	W	49-14	Ruston
UAB	3-2-0	2005	2013	All Opponents	4	65-581-	32	D2, 1978	-	49-25	Astrodome	A30, 2003	-	48-14	Robertson	N29, 2004	1	51-14	Reliant Stadium
UCF	1-3-0	2005	2010					D1, 1979	ī	63-0	Rice Stadium	130,2005	-	10 1 1	Stadium	S 15, 2012	ī	56-37	Ruston
UCLA	0-4-0	1952	2012					N29, 1980	Ŵ	35-7	Astrodome	S5, 2004	W	10-7	Reliant Stadium	N 16, 2012	Ŵ	52-14	Rice Stadium
UNLV	2-0-0	1995	1998					N28, 1981	i	40-3	Rice Stadium	N26, 2004	1	35-18	Robertson	N 29, 2014	1	76-31	Ruston
								1,20,1901	-	10 5	nice studium	1120, 2005	-	55 10	100010011		-	/0.51	haston

O30, 2015	L	42-17	Houston	Stanford (3	-2)			N21, 2009	W	30-29	Houston
029, 2016	L	61-16	Ruston	05, 1957	W	34-7	Houston	O9, 2010	L	44-24	El Paso
				S27, 1958	W	30-7	Palo Alto	N11,2011	W	41-37	Houston
North Texa	s (4-3)		012, 1963	W	23-13	Houston	N 24, 2012	W	33-24	El Paso
N19, 1998	L	33-17	Houston	010, 1964	L	34-7	Palo Alto	O 26, 2013	W	45-7	Houston
S27, 2008	W	77-20	Houston	N26, 2016	L	41-17	Palo Alto	N 21, 2014	W	31-13	Houston
S11, 2010	W	33-32	Denton					N6, 2015	L	24-21	El Paso
031, 2013	L	28-16	Denton	UAB (3-2)				N 19, 2016	W	44-24	Houston
025, 2014	W	41-21	Houston	01,2005	L	45-26	Birmingham				
S19, 2015	W	38-24	Denton	014, 2006	W	34-33	Houston	UTSA (3-2)			
S24, 2016	L	42-35 ²	otHouston	S5, 2009	L	44-24	Birmingham	O 13, 2012	W	34-14	Houston
				N 27, 2010	W	28-23	Houston	O 12, 2013	W	27-21	San Antonio
Old Domini	on (0	-1)		N21, 2013	W	37-34 ^{ot}	Birmingham	N 11, 2014	W	17-7	Houston
S20, 2014	L	45-42	Houston					N21, 2015	L	34-24	San Antonio
				UTEP (13-7))			015, 2016	L	14-13	Houston
Pittsburgh	(2-0)			026, 1996	W	48-21	El Paso				
014, 1950	W	14-7	Pittsburgh	N22, 1997	W	31-13	Houston				
N3, 1951	W	21-13	Houston	N13, 1999	L	30-29	Houston				
				N11, 2000	L	38-21	El Paso				
Southern N	liss (4	-3)		N17, 2001	W	27-17	Houston				
O3, 2007	W	31-29	Hattiesburg	019, 2002	L	38-35	El Paso				
018, 2008	W	45-40	Houston	N22, 2003	W	45-14	Houston				
O 1, 2011	L	48-24	Hattiesburg	N13, 2004	L	35-28 ²⁰	t El Paso				
0 27, 2012	W	44-17	Houston	O29, 2005	L	38-31	Houston				
S27, 2014	W	41-23	Hattiesburg	N4, 2006	W	37-31	El Paso				
N14, 2015	L	65-10	Houston	N3, 2007	W	56-48	Houston				
01,2016	L	44-28	Hattiesburg	N1, 2008	W	49-44	El Paso				

RICE ALL-TIME COACHES RECORDS

		Overall	Conf. Only
	Years	W-L-T	W-L-T
Phil Arbuckle (Southwestern)	1912-17, 19-23	52-30-8	9-8-2
John Anderson	1918	1-5-0	1-1-0
John W. Heisman (Pennsylvania)	1924-27	14-18-3	4-11-1
Claude Rothgreb	1928	2-7-0	0-5-0
Jack Meagher (Notre Dame)	1929-33	26-26-0	9-20-0
Jimmy Kitts (SMU)	1934-39	33-29-4	16-18-2
Jess Neely (Vanderbilt)	1940-66	144-124-10	86-75-6
Harold "Bo" Hagan (South Carolina)	1967-70	12-27-1	7-21-0
Bill Peterson (Ohio Northern)	1971	3-7-1	2-4-1
Al Conover (Wake Forest)	1972-75	14-28-1	10-18-0
Homer Rice (Centre)	1976-77	4-18-0	2-14-0
Ray Alborn (Rice)	1978-83	13-53-0	9-39-0
Watson Brown (Vanderbilt)	1984-85	4-18-0	2-14-0
Jerry Berndt (Bowling Green State)	1986-88	6-27-0	2-24-0
Fred Goldsmith (Florida)	1989-93	23-31-1	14-24-0
Ken Hatfield (Arkansas)	1994-2005	56-89-1	44-57-0
Todd Graham (East Central Univ.)	2006	7-6	6-2
David Bailiff (Texas State)	2007-	56-69	39-41

OWLS IN THE AP POLL

The Associated Press first began polling sportswriters and broadcasters to create its weekly ranking NCAA football teams in 1936 and one year later Rice made the first of its 15 apperances in the AP poll.

The 2008 Texas Bowl Champion Owls were the most recent team to end the year receiving votes in the final AP poll, picking up eight after completing the second 10-win season in school history.

Year	# Weeks	High	Final	Coach	Notes
1937	3	15	18	Jimmy Kitts	Cotton Bowl Champions
1941	1	12	NR	Jess Neely	
1946	8	5	10	Jess Neely	Orange Bowl Champions
1947	6	15	18	Jess Neely	
1949	7	5	5	Jess Neely	Cotton Bowl Champions
1950	2	15	NR	Jess Neely	
1951	2	18	NR	Jess Neely	
1952	1	17	NR	Jess Neely	
1953	9	6	6	Jess Neely	Cotton Bowl Champs (2 1st place votes
1954	8	11	19	Jess Neely	
1955	4	11	NR	Jess Neely	
1957	8	8	8	Jess Neely	Cotton Bowl
1958	3	13	NR	Jess Neely	
1960	6	10	NR	Jess Neely	Sugar Bowl
1961	2	7	T-17	Jess Neely	Bluebonnet Bowl-
2008	-	-	-	David Bailiff	Texas Bowl (8 votes in final poll)

THE OWLS IN RICE STADIUM

	AI	l Gam	es	Co	nfere	nce	Home			I	AI	l Gam	es	Co	nfere	nce			
Season	W	L	Т	w	L	Т	Attend.	Avg.	Largest Home Crowd	Season	W	L	т	w	L	т	Attend.	Avg.	Largest Crowd
1950	3	3	0	0	3	0	310,000	51,667	SMU, Texas (70,000)	1972	3	3	0	1	2	0	232,693	38,782	Texas (65,000)
1951	4	2	0	2	1	0	256,000	42,667	Navy, Texas A&M (58,000)	1973	4	2	0	3	1	0	177,909	29,652	Notre Dame (50,000)
1952	2	4	0	1	2	0	253,000	42,167	Texas (66,000)	1974	2	3	1	2	1	0	204,001	34,000	Texas (56,500)
1953	5	1	0	3	0	0	270,000	45,000	Baylor (68,000)	1975	1	5	0	1	3	0	145,475	25,109	Texas A&M (67,000)
1954	5	1	0	2	1	0	281,500	46,917	Texas (71,000)	1976	2	4	0	1	4	0	145,349	24,224	Texas (57,000)
1955	2	3	1	0	3	0	281,500	46,971	Texas A&M (68,000)	1977	1	5	0	0	4	0	153,000	25,500	Texas A&M (57,500)
1956	4	2	0	1	2	0	275,000	45,833	Texas (67,000)	1978	1	5	0	1	3	0	176,500	29,417	Texas (62,000)
1957	4	2	0	3	0	0	291,000	48,500	Texas A&M (72,000)	1979	1	5	0	0	4	0	164,800	27,133	Oklahoma (48,000)
1958	1	5	0	1	2	0	343,000	57,167	Texas (72,000)	1980	1	4	0	0	4	0	152,000	30,400	Texas (52,000)
1959	1	3	2	1	2	1	230,000	38,333	SMU (65,000)	1981	2	3	0	1	3	0	121,266	24,245	Texas A&M (52,000)
1960	5	1	0	4	0	0	248,000	41,333	Texas (72,000)	1982	0	5	0	0	4	0	130,000	26,000	Texas (50,000)
1961	5	1	0	3	1	0	267,000	44,500	LSU (73,000)	1983	1	5	0	0	3	0	134,000	22,333	Texas A&M (40,000)
1962	2	3	1	2	1	1	235,000	39,167	Texas (73,000)	1984	1	4	0	0	4	0	114,256	22,851	Texas (56,047)
1963	4	2	0	2	2	0	273,000	45,500	LSU (64,000)	1985	2	4	0	1	3	0	106,112	17,685	Texas A&M (41,195)
1964	3	2	1	2	1	1	252,000	42,000	Texas (73,000)	1986	2	5	0	0	4	0	105,500	15,071	Texas (31,000)
1965	1	5	0	0	4	0	185,000	30,833	Arkansas (46,000)	1987	2	4	0	0	4	0	90,400	15,067	Texas A&M (32,500)
1966	2	4	0	1	3	0	243,500	40,583	Texas (67,500)	1988	0	5	0	0	3	0	84,500	16,900	Texas (35,000)
1967	4	2	0	2	2	0	205,867	34,311	Texas A&M (58,000)	1989	0	5	0	0	4	0	92,700	18,540	Texas A&M (30,900)
1968	0	5	0	0	3	0	180,635	36,127	Texas (68,500)	1990	4	3	0	2	2	0	153,100	21,871	Texas (34,800)
1969	3	3	0	2	2	0	176,919	29,487	LSU (55,000)	1991	0	4	0	0	3	0	121,700	30,425	Texas A&M (42,600)
1970	3	2	0	1	2	0	135,547	27,109	Texas (70,500)	1992	5	1	0	3	1	0	142,800	23,800	Texas (41,100)
1971	2	4	1	1	2	1	219,133	31,305	Houston (62,000)	1993	5	1	0	2	1	0	143,000	23,833	Texas A&M (46,800)
										I									

	AI	l Game	es	Co	nferen	ce			
Season	W	L	т	W	L	т	Attend.	Avg.	Largest Crowd
1994	3	2	0	3	1	0	112,900	22,580	Texas (34,700)
1995	1	4	0	0	3	0	126,800	25,360	Texas A&M (39,500)
1996	4	1	0	4	0	0	100,850	20,170	Utah (23,250)
1997	3	2	0	3	1	0	177,547	35,509	Texas (53,811)
1998	4	1	0	4	0	0	110,573	22,115	SMU (42,674)
1999	3	1	0	2	1	0	101,200	25,300	Navy (44,217)
2000	3	2	0	2	2	0	95,885	19,177	Hawai'i (22,521)
2001	5	0	0	4	0	0	84,617	16,923	Tulsa (29,317)
2002	1	3	0	1	2	0	100,344	20,069	Houston (30,747)
¹ 2003	3	2	0	3	1	0	77,307	15,461	Navy (27,832)
² 2004	2	1	0	2	1	0	41,883	13,961	Fresno State (18,407)
2005	2	3	0	2	2	0	50,362	10,072	Navy (12,714)
³ 2006	3	1	0	3	1	0	59,041	14,760	Houston (23,352)
2007	1	5	0	1	4	0	80,118	13353	Texas Tech (21,543)
2008	6	0	0	4	0	0	121,074	20,179	Houston (35,534)
2009	2	4	0	2	2	0	81,309	13,552	Vanderbilt (19,753)
⁴ 2010	3	3	0	3	1	0	108,549	18,091	Houston (26,342)
2011	4	1	0	3	1	0	86,643	17.329	Purdue (25,371)
*2012	3	3	0	2	1	0	101,623	20,325	UTSA (28,677)
2013	6	0	0	5	0	0	112711	18,785	Kansas (22,974)
2014	4	1	0	3	1	0	92812	18,562	UTSA (21,195)
2015	3	3	0	1	3	0	116034	19,339	Army (24,409)
2016	2	4	0	1	3	0	128551	18,785	Baylor (27,047)
Totals	176	188	7	110	132	4	10,998,775	29,646	Several (73,000)

¹2003 attendance figure does not include Texas game (47,764) played at Reliant Stadium ²2004 attendance figure does not include Houston & LaTech games (27,726 & 8,307) played at Reliant ³2006 attendance figure does not include Texas game (40,069) played at Reliant Stadium ⁴2010 attendance figure does not include Texas game (70,445) played at Reliant Stadium *2012 attendance figure does not include Houston game (32,718) played at Reliant Stadium 2013 attendance figure does not include Houston game (34831) played at Reliant Stadium

RICE ALL-TIME CAPTAINS

1912	R.E. Cummings	1 936	Johnnie Frankie, J.W. Friedman	1959	B. Bucek, D. Rather, B. Simmons		D. Rutledge	1997	A. Clifton, C. Nelson, M. Spinner,
1913	George Journey	1937	Charlie Moore	1960	R. King, B. Lively, M. Webb	1980	K. Kveton, C. France, D. Darr,		B. Wood
1914	Oliver Garnett	1938	Jess Hines	1961	R. Alborn, J. Burrell, R. Jackson		M. Downs	1998	Terrence Melton, Charles Torello
1915	W.M. Standish	1939	Ed Singletary	1962	Billy Cox, Gene Raesz	1981	R. Hubble, A. Whitfield,	1999	Neal Gray, Chad Richardson,
1916	W.E. Brown	1940	Ken Whitlow	1963	Jerry Kelley, Johnny Nichols		H. Fortune, B. Hill, R. Williams		Judd Smith
1917	J.W. McFarland	1941	Buck Sloan	1964	M. Walker, W. McReynolds,	1982	C. Pierson, R. Gray, D. Martin	2000	R. Beavan, J. Jackson, T. Ortega,
1918	LeRoy Bell	1942	Bob Tresch		B. Hale	1983	-NA-		B. Wulf
1919	Shirley Brick	1943	Charles Malmberg	1965	G. Walker, J. Vining, D. Ferguson	1984	T. Harris, D. Johnson,	2001	Dan Dawson, Jason Hebert,
1920	Jim Dain	1944	H.J. Nichols	1966	H. Dearing, C. Latourette,		S. McLaughlin, M. Robinson		Matt Webber
1921	Eddie Dyer	1945	Bob Nemir		G. Hine	1985	E. Evans, P. Power, D. Turner,	2002	G. Gatlin, B. Green, V. Hawkins
1922	Fred Boettcher	1946	Weldon Humble, Charles Malmberg	1967	Jay Collins, Larry Darling		D. Wells	2003	Robbie Beck, Kyle Herm,
1923	Charles Swartz	1947	Virgil Eikenberg	1968	Robby Shelton	1986	Marc Scott, Dwain Turner		Jeff Vanover
1924	Harvey Smith	1948	Huey Keeny, Ed Parker	1969	S. Bradshaw, L. Davis, S. Reed	1987	Russell Moses, Jeff Thomas	2004	E. Bailey, J. Calahan, T. Holley,
1925	F.W. Underwood	1949	Gerald Weatherly, Froggy Williams	1970	B. Allshouse, R. Roitsch,	1988	Courtney Hall, William McClay		G. Wilson
1926	F.W. Underwood	1950	L. Stonestreet, V. Glass, I. Nuemann		B. Wheless	1989	O.J. Brigance, Donald Hollas	2005	Adam Herrin, John Syptak
1927	Merle Comstock	1951	B. Howton, B. Burkhalter, G. Walls	1971-73	-NA-	1990	O.J. Brigance, Donald Hollas	2006	C. Clement, J. Dillard, A. Downs,
1928	Jon Knippel & George Murray	1952	B. Crockett, D. Rhoden	1974	Cullie Culpepper,	1991	T. Cobb, E. Henley, T. Teichelman		B. Raines
1929	Bush Jones	1953	R. Chapman, L. Rucka, J. Hudson		Cornelius Walker	1992	Trevor Cobb, Greg Willig	2007	C. Clement, J. Dillard, B. Raines,
1930	Bill Morgan	1954	Kenny Paul	1975	L. Brune, R. Eggemeyer,	1993	B. Emanuel, H. Crowe &		A. Sendejo
1931	Lou Hassell & Pud Hammit	1955	Marshall Crawford,		R. Norton, E. Lofton		T. Hetherington	2008	C. Clement, J. Dillard, B. Raines,
1932	Tom Driscoll		Eddie Rayburn	1976	M. Bockeloh, D. Johnson,	1994	Byron Coston, Emmett Waldron		A. Sendejo
1933	Fred Lauterbach	1956	James Briggs, Jerry Harris		T. Kramer, J. Rose	1995	Larry Izzo, Josh LaRocca	2009	T. Garmon, M. Knox, A. Sendejo,
1934	Percy Arthur	1957	M. Gorges, K. Hill, L. Whitmire	1977-78	-NA-	1996	N. Kalu, S. George, T. Phillips,		S. Solomon
1935	Sam Mays	1958	B. Dial, G. Jones, R. Chilton	1979	B. Broeren, E. Cooper, JJoyce,		J. Thigpen	2010	T. Bradshaw, J. Hicks, J. Hill,

ALL-TIME HAMPSHIRE HONOR SOCIETY MEMBERS

C. Ozougwu, P. Beasley 2011 T. Bradshaw, J. JHicks, S. Solomon, T. Smith, J. Allen P Gaines, V McDonald, 2012 J Williams, L Willson C Bauer, P Gaines, M Kutlzer, 2013 T. McHargue, T Peterson, 2014 G Baker, M Hill, D Jackson, M Simmonette, J Tavlor 2015 A Lyons, D Jackson, S Mouchantaf, A Reue, L Turner, 2016 E Ellerbee, A Lyons, T Martin, Z Wright

2008 Lute Barber Bio Benibo Jonathan Carv **Robby Heos** 2009 David Berken James Miller **Bencil Smith** 2010 Clark Fangmeier Terrance Garmon Andrew Sendejo 2011 Brandon Long Kramer Lucio Cheta Ozougwu

2012 Justin Allen Travis Bradshaw John Gioffre James Hicks Matt Nordstrom Scott Solomon 2013 Jamael Thomas 2014 Tanner Leland Klein Kubiak Michael Kutzler Paul Porras 2015 Dvlan Klare **Brian Nordstrom**

2016 James Farrimond Ryan Pollard Caleb Williams

2017 Darik Dillard

RICE BOWL HISTORY

1938 Cotton Bowl 1947 Orange Bowl 1950 Cotton Bowl 1954 Cotton Bowl 1958 Cotton Bowl 1961 Sugar Bowl 1961 Bluebonnet Bowl 2006 New Orleans Bowl 2008 Texas Bowl 2012 Armed Forces Bowl 2013 Liberty Bowl 2014 Hawai'i Bowl Jan. 1, 1938 Jan. 1, 1947 Jan. 1, 1950 Jan. 1, 1954 Jan. 1, 1958 Jan. 2, 1961 Dec. 16, 1961 Dec. 22, 2006 Dec. 30, 2008 Dec. 29, 2012 Dec. 31, 2013 Dec. 24, 2014 Dallas, Texas Miami, Fla. Dallas, Texas Dallas, Texas Dallas, Texas New Orleans, La. Houston, Texas New Orleans, La. Houston, Texas Ft. Worth, Texas Memphis, Tenn. Honolulu, Hawai'i Rice 28, Colorado 14 Rice 8, Tennessee 0 Rice 27, North Carolina 13 Rice 28, Alabama 6 Navy 20, Rice 7 Ole Miss 14, Rice 6 Kansas 33, Rice 7 Troy 41, Rice 17 Rice 38, Western Michigan 14 Rice 33, Air Force 14 Mississippi State 44, Rice 7 Rice 30, Fresno State 6

CONFERENCE CHAMPIONSHIPS

Southwest Conference 1934, 1937, 1946, 1949, 1953-T, 1957, 1994-T

Conference USA 2013

2017-18 CONFERENCE USA BOWL PARTNERS

Date	Bowl	Matchup	Location	Time	Network
Dec. 16	R+L Carriers New Orleans Bowl	C-USA vs. Sun Belt	New Orleans, La.	12 p.m.	ESPN
Dec. 16	Gildan New Mexico Bowl	C-USA vs. Mountain West	Albuquerque, N.M.	3:30 p.m.	ESPN
Dec. 19	Boca Raton Bowl	C-USA vs. American	Boca Raton, Fla.	6 p.m.	ESPN
Dec. 21	St. Petersburg Bowl	C-USA vs. American	St. Petersburg, Fla.	7 p.m.	ESPN
Dec. 22	Bahamas Bowl	C-USA vs. MAC	Nassau, Bahamas	11:30 a.m.	ESPN
Dec. 26	Zaxby's Heart of Dallas Bowl	C-USA vs. Big 12	Dallas, Texas	TBA	ESPN
Dec. 27	Camping World Independence Bowl	C-USA vs. ACC/SEC	Shreveport, La.	12:30 p.m.	ESPN

All Times Central and Subject to Change



2017 RICE HONOR JERSEYS

This season, two Owls will continue the tradition of honoring past Rice Football greats by changing their jersey numbers. The Honor Jersey program began in 2012.



TREVOR COBB

SAMUEL STEWART

He was a consensus All-American in 1991 and went on to be named the 1992 Southwest Conference Offensive Player of the Year. He completed his career ranked second on the SWC career rushing list with 4,948 yards, which ranked eighth on the NCAA career list at

that time and now ranks 22nd in NCAA history. In addition to his career rushing total, Cobb holds Rice season and career marks for rushing attempts (306/1,091), and all-purpose yards (1,844/6,512) in addition to the career mark for rushing touchdowns (38).

AATT SIGN



Sign twice earned All Southwest Conference honors at nose guard despite his 5-10, 220 pound frame. He led Rice linemen in tackles in each of his four seasons and he ranks fifth on the Rice career chart with 36 tackles for loss and sixth with 14 sacks. He won the Lipscomb Award in 1989 as the Outstanding Freshman and shared the first "Bloody Joe" Davis Award in 1991. A sport management major, Sign worked for Florida Citrus Sports

(FCS) which produced the Champs Sports Bowl and the Gridinon Classic College All-Star Game and in 2005 he was named the Chief Operating Officer of the National Football Foundation.

		Previous Honor Jerseys			
ND Kalu - Christian Covington (2014)	40	Bucky Allshouse - Gabe Baker (2013)	78	Richard Chapman - Nico Carlson (2014)	
Stahle Vincent - Charles Ross (2013)	57	O.J. Brigance - Cameron Nwosu (2012)	90	Rodrigo Barnes - Cody Bauer (2013)	
David Houser - Zach Wright (2016)	58	Donald Bowers - Emmanuel Ellerbee (2016)	97	Jeff Rose - Stuart Mouchantaf (2015)	
Mike Tyler - Paul Porras (2013)	73	Leland Winston - Andrew Reue (2015)			
King Hill - Turner Petersen (2012)	73	Ray Alborn - Peter Godber (2016)			
	Stahle Vincent - Charles Ross (2013) David Houser - Zach Wright (2016) Mike Tyler - Paul Porras (2013)	Stahle Vincent - Charles Ross (2013) 57 David Houser - Zach Wright (2016) 58 Mike Tyler - Paul Porras (2013) 73	ND Kalu - Christian Covington (2014)40Bucky Allshouse - Gabe Baker (2013)Stahle Vincent - Charles Ross (2013)57O.J. Brigance - Cameron Nwosu (2012)David Houser - Zach Wright (2016)58Donald Bowers - Emmanuel Ellerbee (2016)Mike Tyler - Paul Porras (2013)73Leland Winston - Andrew Reue (2015)	ND Kalu - Christian Covington (2014)40Bucky Allshouse - Gabe Baker (2013)78Stahle Vincent - Charles Ross (2013)57O.J. Brigance - Cameron Nwosu (2012)90David Houser - Zach Wright (2016)58Donald Bowers - Emmanuel Ellerbee (2016)97Mike Tyler - Paul Porras (2013)73Leland Winston - Andrew Reue (2015)	ND Kalu - Christian Covington (2014)40Bucky Allshouse - Gabe Baker (2013)78RIchard Chapman - Nico Carlson (2014)Stahle Vincent - Charles Ross (2013)57O.J. Brigance - Cameron Nwosu (2012)90Rodrigo Barnes - Cody Bauer (2013)David Houser - Zach Wright (2016)58Donald Bowers - Emmanuel Ellerbee (2016)97Jeff Rose - Stuart Mouchantaf (2015)Mike Tyler - Paul Porras (2013)73Leland Winston - Andrew Reue (2015)97Jeff Rose - Stuart Mouchantaf (2015)

	2017 RICE	FOOTBALL	SCHE	DULE	
AUG. 26	VS. STANFORD	SYDNEY, AUSTRALIA	9 P.M.	ESPN	ESPN
SEPT. 9	AT UTEP *	EL PASO, TEXAS	77 p.m.		
SEPT. 16	AT HOUSTON	HOUSTON, TEXAS	7 p.m	ESPN 3	ESPNB
SEPT. 23	FIU *	RICE STADIUM	6: 3 0 p.m.		Stadium
SEPT. 30	AT PHIISBURGH	PITTSBURGH, PA.	TBA		
OCT. 7	ARMY WEST POINT	RICE STADIUM	5:30 p.m.	bein P	eIN SPORTS
OCT. 21	AT UTSA *	SAN ANTONIO, TEXAS	ര് ഉംണം	or on the	
OCT. 28	LOUISIANA TECH spi	RICE STADIUM	2:30 p.m.		
NOV 4	AT UAB *	BIRMINGHAM, ALA.	TBA		
NOV. 11	SOUTHERN MISS $*$	RICE STADIUM	2:30 p.m.		Stadium
NOV. 18	AT OLD DOMINION [®]	NORFOLK, VA.	1 p.m.	ESPN 3	ESPNB
NOV. 25	NORTH TEXAS spi	RICE STADIUM	12 p.m.	ESPN 3	ESPN3
	NES CENTRAL AND SUBJ	ect to change * - (DENOTES CO	U EDKERERIK	ISA GAME